SEPTEMBER 1992 ISSUE #384 USA \$2.95 CAN \$3.95 A WGI Publication International Edition

HF Longwire Get gain with no pain

2 Meter Yagi Compact and lightweight performer

Wideband RF Baluns
Everything you need to know


NiCd Charger Restore those unchargable cells

73 Reviews
Comet CX-224 Triband Mobile Antenna
MAX System's 5 Element Quad



More of what you buy a radio for





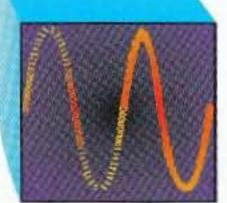
More Punch!

Our dynamic **Speech Compressor** increases transmitter output signal strength, to punch through crowded bands and lessthan-perfect conditions.




More Clarity!

All other radios in this price class use double conversion circuitry. ICOM uses **Triple Conversion** to improve in-coming signal quality and suppress interference.



More Speed!

Band Stacking Register snaps you back to the last frequency you were on — for contesting, multi-banders. Direct Digital Synthesis means fast digital T/R.



More Selectivity! You won't find PassBand

You won't find PassBand
Tuning at twice the price! PBT
lets you narrow the IF passband
width, to zero in on just the signal
you want to hear.

IC-728 HF All-Band Transceiver

More of what you buy a radio for! The entry-level IC-728 lets you hear and be heard better than any other transceiver in its class... because if offers high-performance features previously available only on higher-priced models.

IC-729 HF All-Band Plus!

The NEW IC-729 offers every features of the IC-728, plus 6-meters, AM/FM, and a tone encoder! It's like getting the best 6-meter radio for approximately \$300! Attention NoCoders: the IC-729 means you can learn on the best, then expand your world as you upgrade your license!

Now Available! The AT-160 Antenna Tuner

Fast, compact, simple & smart, the CPU-controlled AT-160 matches your 160M-10M antenna in less than 3 seconds, even when switching bands! Designed as a component, it lets you customize your station. The compact AT-160 mounts directly to the transceiver, forming one integrated unit, automatically controlled from the transceiver.



For more information, call 1-800-999-9877

CIRCLE 179 ON READER SERVICE CARD

Experience the Quality

ICOM America, Inc., 2380-116th Avenue N.E., Bellevue, WA 98004

All stated specifications are subject to change without notice or obligation. All ICOM radios significantly exceed FCC regulations limiting spurious emissions. 728692

Larsen Dual Band Antennas Offer One Option Our Competitors Don't:

More Options.

Why do so many amateurs choose Larsen dual band antennas? Because nobody offers more choice than Larsen. Amateurs from around the world are tuned in to our professional quality.

Permanent mount models handle 100 watts of power; on-glass, 50 watts. Frequency range is 144-148 MHz on VHF and 442-448 MHz on UHF. Each is factory preset to guarantee optimal performance. No tuning required.

At the heart of our popular NMO model is a precision engineered air-wound coil, fully soldered for increased tuning accuracy. The shell is made from super-strength Makroblend plastic (available in stealth black or gray/chrome) which is tapered to ensure water runoff. The net result is superior electrical performance and lasting durability.

If you want the best choice of dual band antennas, Larsen is your only option. For a data sheet on our new on-glass KG 2/70: call 800-426-1656 (USA); 800-663-6734 (Canada). Or write: P.O. Box 1799, Vancouver, WA 98668.


Formats include: on-glass; portable; and NLA, NMO, and PO mobile mounts.

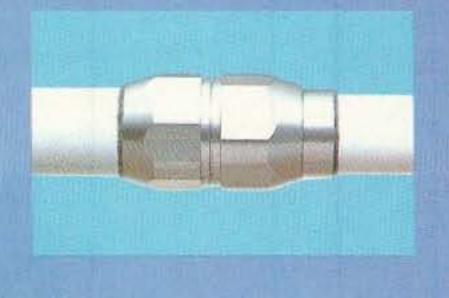
CIRCLE 60 ON READER SERVICE CARD



BASE/REPEATER ANTENNAS







X series

X-500HNA DUAL-BAND REPEATER VERSION

X-500NA DUAL-BAND REPEATER VERSION

X-200A DUAL-BAND REPEATER VERSION

X-50A DUAL-BAND REPEATER VERSION

PART #	FREQ	GAIN(dB)	PWR(W)	LENGTH(FT)	CONNECTOR	WIND RATING	ELEMENT PHASING
X-500HNA	2m/70cm	8.3/11.7	200	17.2	N	90	2m:3-5/8λ,70cm:8-5/8λ
X-500NA	2m/70cm	8.3/11.7	200	17.2	N	90	2m:3-5/8λ,70cm:8-5/8λ
X-200A	2m/70cm	6.0/8.0	200	8.3	UHF	112.5	2m:2-5/8λ,70cm:4-5/8λ
X-50A	2m/70cm	4.5/7.2	200	5.6	UHF	135	2m:6/8λ,70cm:3-5/8λ

U series VHF/UHF MULTIBAND

U-5000A

I	PART #	FREQ	GAIN(dB)	PWR(W)	LENGTH(FT)	CONNECTOR	WIND RATING	ELEMENT PHASING
	U-300A	70cm/23cm	8.6/13.2	150	8.3	N	110	70cm:4-5/8λ, 23cm:10-5/8λ
	U-5000A	2m/70cm /23cm	4.5/8.3 /11.7	150	6.0	N	135	2m:6/8λ,70cm:3-5/8λ, 23cm:7-5/8λ

F series VHF/UHF MONOBAND

F-23A


PART#	FREQ	GAIN(dB)	PWR(W)	LENGTH(FT)	CONNECTOR	WIND RATING	ELEMENT PHASING
DP-GH62	6m	6.0	200	21.0	UHF	78	2-5/8λ
F-22A	2m	6.7	200	10.5	UHF	112	2-7/8λ
F-23A	2m	7.8	200	15.0	UHF	90	3-5/8λ
F-142A	1 1/4m	5.5	200	6.0	UHF	110	2-5/8λ
F-718A	70cm	11.5	250	15.0	N	90	18-1/2λ
F-1230A	23cm	13.5	100	10.5	N	90	25-1/2λ

FEATURES

- WIDE-BAND performance
- VSWR 1.5:1(nom.)
- Factory adjusted, no tuning required
- Weatherproof
- Stainless steel radials & hardware
- UPS shippable

- Rugged fiberglass radome(DP-GH62 thick-wall aluminum)
- Wind speed ratings in excess of 90MPH





*F-718L:420~430MHz,F-718J:430~440MHz

THE TEAM

PUBLISHER/EDITOR Wayne Green W2NSD/1

ASSOCIATE PUBLISHER David Cassidy N1GPH

MANAGING EDITOR Bill Brown WB8ELK

PRODUCTION EDITOR Hope Currier

EDITORIAL ASSOCIATES Sue Jewell Joyce Sawtelle

CONTRIBUTING EDITORS

Mike Bryce WB8VGE David Cowhig WA1LBP Michael Geier KB1UM Jim Gray W1XU/7 Chuck Houghton WB6IGP Arnie Johnson N1BAC Dr. Marc Leavey WA3AJR Andy MacAllister WA5ZIB Joe Moell KØOV Carole Perry WB2MGP Jeffrey Sloman N1EWO

ADVERTISING SALES REPRESENTATIVES

Dan Harper Sue Colbert 1-603-924-0058 1-800-274-7373 FAX: 1-603-924-9327

GRAPHIC DESIGN Rachel Timper

GRAPHIC SERVICES

FilmWorks, Inc. Hancock NH

TYPESETTING

Linda Drew Alice Scofield

CIRCULATION MANAGER Harvey Chandler

To subscriba: 1-800-289-0388

WAYNE GREEN, INC.

Editorial Offices 70 Route 202N Peterborough NH 03458 1-603-924-0058; FAX: 1-603-924-9327

Subscription Services 1-800-289-0388

Colorado/Foreign Subscribers 1-303-447-9330

Reprints: The first copy of an article \$3.00 (each additional copy \$1.50). Write to: 73 Amateur Radio Today, Reprints, 70 Route 202N, Peterborough NH 03458.


73 Amateur September 1992 Radio Today

TABLE OF CONTENTS

FEATURES

- 8 The Raser A novel wire antenna system.W2OZH
- 18 My Longwire Antenna Cheap, no-fuss, and it's got gain!.....NH6XK
- 20 Wideband RF Baluns A practical guide to the perfect match......K8IHQ
- 24 NiCd Restorer/Charger Don't throw old NiCds away!N7APE
- 30 High Performance 2 Meter Yagi Improve your signal with this compact design.W3HMI
- 36 Common Audio and Speaker Bus Control noise pollution chaos.W6WTU
- 50 ATV Transmitter, Part II Get on ATV easily and quickly.KA2CWL, K2MQJ

60 A Simple Rooftop Vertical An inexpensive and easy-to-build 40 to 10 meter antennas.....NØLRF



Build a rooftop vertical . . . see page 60.

DEPARTMENTS


Issue #384

- 80 Above and Beyond
- 89 Ad Index
- 64 Ask Kaboom
- 66 ATV
- 100 Barter 'n' Buy
- 74 Circuits
- 99 Dealer Directory
- 17 Feedback Index
- 85 Ham Help
- 76 Hams with Class
- 72 Hamsats
- 70 Homing In
- 6 Letters
- 4 Never Say Die
- 44 New Products
- 104 Propagation
- 84 QRP
- 7 QRX
- 78 Packet & Computers
- 104 Random Output
- 68 RTTY Loop
- 86 73 International
- 96 Special Events
- 102 Uncle Wayne's Bookshelf
- 59 Updates

REVIEWS

- 26 The Comet CX-224 Triband Mobile Antenna Operate 144, 222 and 440 MHz with one antenna......WB6IGP
- 41 The MAX System 5-Element Quad Easy to assemble and very portable......WB6NOA
- 58 The "Super Guy" Tower Guy A simple method for tower support......W3BMW

Cover: The Comet CX-224 Triband mobile antenna. See the review on page 26. Photo by David Cassidy N1GPH.



It's like being there-right here in our offices! How? Just take advantage of our FEEDBACK card on page 17. You'll notice a feedback number at the beginning of each article and column. We'd like you to rate what you read so that we can print what types of things you like best. And then we will draw one Feedback card each month for a free subscription to 73.



Editorial Offices 70 Route 202N Peterborough NH 03458 phone: 603-924-0058

Advertising Offices 70 Route 202N Peterborough NH 03458 phone: 800-274-7373

Circulation Offices 70 Route 202N Peterborough NH 03458 phone: 603-924-0058

Manuscripts Contributions in the form of manuscripts with drawings and/or photographs are welcome and will be considered for possible publication. We can assume no responsibility for loss or damage to any material. Please enclose a stamped, self-addressed envelope with each submission. Payment for the use of any unsolicited material will be made upon publication. A premium will be paid for accepted articles that have been submitted electronically (CompuServe ppn 70310,775 or MCI Mail "WGEPUB" or GEnie address "MAG73") or on disk as an IBMcompatible ASCII file. You can also contact us at the 73 BBS at (603) 924-9343, 300 or 1200 baud, 8 data bits, no parity, one stop bit. All contributions should be directed to the 73 editorial offices. "How to Write for 73" guidelines are available upon request. US citizens must include their Social Security number with submitted manuscripts.


73 Amateur Radio Today (ISSN 1052-2522) is published monthly by Wayne Green Inc., 70 Route 202 North, Peterborough, New Hampshire 03458. Entire contents @1992 by Wayne Green Inc. No part of this publication may be reproduced without written permission from the publisher. For Subscription Services, write to: 73 Amateur Radio Today, P.O. Box 58866, Boulder CO 80322-8866, or call 1-800-289-0388. In CO call 1-303-447-9330. The subscription rate is: one year \$24.97; two years \$39.97. Additional postage for Canada is \$7.00, and for other countries \$19.00 surface and \$37.00 airmail per year. All foreign orders must be accompanied by payment in US funds. Second class postage paid at Peterborough, New Hampshire, and at additional mailing offices. Canadian second class mail registration number 9566. Canadian GST Registration #125393314. Microfilm Edition-University Microfilm, Ann Arbor MI 48106. Postmaster. Send address changes to: 73 Amateur Radio Today, P.O. Box 58866, Boulder CO 80322-8866.

Audit Bureau of Circulations (ABC) membership applied for.

Contract: By merely glancing at this fine print you have just become legally bound to the staff and management of 73 to provide us with one new subscriber within the next 30 days. If every one of you fulfills this obligation, the size of 73 will double! That means more great construction articles, reviews, antenna articles and great columns for you.

NEVER SAY DIE

Wayne Green W2NSD/1



Green For President

When Perot dummied out on the presidency, I got a pile (two) of letters asking why don't I run for the job. Well, there are several good reasons. First, I don't have a hundred million. Second, it's a lousy job. Third, I'm 70 years old and thus very likely to drop dead any day now. Fourth, the media would have a ball interviewing my enemies— and I've got a bunch.

I get to thinking about my enemies every now and then. I don't think you'll find one that I've screwed. The intensity of the hate that I generate seems to be proportional to the depth that I've been screwed. My biggest enemy took me for about \$100 million. That's enough to hate anyone for, I suppose. Of course I can look on the bright side—this has kept me from running for the presidency, with all that aggravation. The people who only took me for a few hundred thou are only moderate enemies.

Surely I'm exaggerating, right? I'm laughing, but it's a bitter laugh. I figure as long as I can make more money than people can steal, what the heck. And yes, I'm careless with both money and my things. I'm careless with people too, lending money to almost anyone who asks. One chap borrowed \$25,000 to start a tape business . . . another \$5,000 to start a computer art gallery . . . another \$5,000 to set up a psychological therapy business . . . another \$5,000 to help a newspaper grow . . . another \$5,000 to keep a small magazine afloat. Then there was about \$250,000 to set a chap up in a new software business. And \$350,000 for a computer protection system. \$250,000 in computer inventory got swiped from my stores and about \$300,000 from my warehouse. One chap swiped about \$10,000 in CDs to start a CD business. No, I don't think the media would have any problem finding endless testimony against me. How about the employee who sold himself 40 computers from our lab at scrap prices and resold them for around \$100,000? He went to work for a competitor and died of a heart attack, so the Enquirer will have to get his story via a psychic. I'll bet even the ex-employee who broke into the ham shack recently and cleaned it out hates me now.

People aren't geared to take someone for a bundle without projecting the guilt. They don't want to feel guilty about what they've done to me, so they hate me and then it's okay.

Yes, it's a lot more difficult now to pry money out of me to start new businesses. You know, I've never yet had anyone pay me back. But then I've always just handed them the money without all sorts of contracts. I figured if I got it back I'd be able to help someone else. One chap did repay a little, but that ended after about two small payments. The others stopped calling or writing . . . or answering my letters.

I'm happy doing what I'm doing. I don't need or want the aggravation that comes with public office. And I don't know for sure how I'd react to the temptations. When you're a senator or representative it's easy to threaten one special interest after another and reap tons of money in lobbyist donations to keep you off their backs. Say, I wonder if you noticed that Senator Gore has consistently been one of the top recipients of PAC lobby donations? Talk about special interests having friends in high places, what with him aiming at the veep spot! That's not going to stop the money rolling in, I'll bet. Indeed, that could have been a strong factor in his being selected for the non-job.

I'm having fun helping performers get known via my record companies. Cabo Frio, a jazz group, is now on full rotation on the key radio stations in nine of the top markets and is about to go on a national tour as a result. Marty Balin has had a similar success with his "Better Generation" release on my Green With Envy label. He is also going on tour as a result. "Kukuruza," the Russian bluegrass group's release on my Greener Pastures Records, has been a hit in country circles, so they're coming back for another American tour this year-and will do another CD for us in my studios. And Scott Kirby has been in great demand for ragtime festivals, which is probably the closest there is to a tour in that field.

I'm also having considerable success in helping to get independent music to sell via my Adventures In Music series of CDs. We're up to about 75 of those now and turning out three to five new releases a month. In the ham field Radio Fun has been doing fabulously. I've never seen anything like it in this field. The new subscriptions are coming in by the ton and renewals have set publishing records. The only fly in the ointment is the reluctance of some larger advertisers to change their old habits of doing all their advertising in QST. Well, that won't stop us, it just makes the publication a little smaller than I like and gives their competitors a substantial added advantage over them when it comes to selling to this huge newcomer market.

If you're into music you'll want to at least check out my new Secret Guide to Music—it's great fun. It's packed with reviews of music I, the editors and readers think you'll want to know about. I have some sneaky plans we're testing which, if they work out as expected, we'll also do with Radio Fun.

I'm not getting enough time for skiing or scuba diving. I've got to stop getting off on tangents like the book I've just finished on how to fix America's most serious problems. As I've mentioned, it came about as a result of my reports to the New Hampshire Economic Development Commission. I put 'em all together and am putting the book into New Hampshire bookstores to see how it's received. If it goes well we'll try for national distribution. You've read a lot of it in my 73 editorials over the last 20 years or so, so not much of it will surprise you unless your retention is poor.

Learning The Code

There still seems to be a good deal of confusion about this. Let me explain this as simply as I can. If you go about it the right way you can learn the code in a few days. If you go about it the wrong way it can take you months. Or worse, it can totally frustrate you.

The normal approach (the absolutely wrong approach, naturally) is to start by learning the letters and numbers. Then you start slowly and gradually building up your speed. Wrongo! Bummer! Totally wrong approach right from the start.

A far better way is to get a tape . . . or set up your computer to generate random letters, numbers and punctuation . . . and sit down to listen. You don't have to know the code for the

letter B or Q. All you have to do is take pencil in hand, relax and listen for a dit to go by. Write down an E. Pretty soon you'll be able to listen to the tape and write E's down while you are talking with someone. It'll be automatic. Step two, listen for a dash. That's a T. As you listen for T's you'll continue writing down the E's as they go by. Once you get the T's automatically, you start listening for dit-dits and writing I's. And so it goes. You never hear a dah-ditdit-dit and have to stop and think . . . oh yes, that's a B. By the time you're through the whole alphabet, numbers and punctuation, you'll know what dah-dit-dit is because you've just written it.

About that time you can graduate to words, starting with dah diddle-dit-dit dit (THE) and so on. I suggest you learn the letters in the order of their frequency of use in English . . . E-T-A-I-O-N-S-H-R-D-L-U. That half of the alphabet makes up about 90% of the letters you'll be using, so it pays to give them priority and the most use in your practice.

Ya got that? Learn sounds, not dots and dashes. And start with the sounds, not the letters.

What speed? It takes about the same length of time to learn the code at 13 per as it does 20 per, so if you're going to head for Extra, why not start out at 20 and not waste time on 13? The sound patterns just sound different. Completely different.

Now doesn't that make a lot more sense than starting with the dots and dashes, setting up a lookup table in one side of your brain, listening to the sound with the other, sending the code group over to the lookup table, finding the right combination, and then sending back the letter to be written down? Keep it all on one side of the brain so you won't be stopped dead by the shuttle speed of the brain . . . which bogs you down at about 10 wpm. It just can't go faster, so to hit 13 per you have to start all over anyway. Your brain isn't like a computer where you can plug in a faster microprocessor to speed things up.

If you don't have a good computer program for generating random characters, there's always my Uncle Wayne's tapes. We've been selling a ton of 'em lately . . . and getting wonderful testimonials from happy nocoders who've moved on to higher grade licenses.

We're Homophobes!

The latest Lambda club newsletter accuses 73 of being anti-homosexual. Why? Because 73 didn't publish a news item about their club suing the ARRL because QST refused to print an ad for them. So, in addition to being a minority with precious little tolerance by society, now they're busy kicking their biggest ham radio supporter in the . . . er . . . unmentionables.

Well I have a news flash for them. I did editorialize about their incredibly stupid law suit. Apparently even ho-

Continued on page 92

4 73 Amateur Radio Today • September, 1992

SUPER TOUCH

Kenwood—the hallmark of quality in handheld communications

FREE

SMC-33 Speaker Microphone with purchase! A \$49.95 retail value. See your Kenwood dealer for details.

TH-78A FM Dual Band HT

For professionals in any field, there's no substitute for the genuine article. And when it comes to handheld communications, there's no beating Kenwood's TH-78A (144MHz/440MHz)—the smallest dual-band transceiver in the world. Packed with leading-edge technology, the TH-78A combines simplicity of operation with a multiplicity of features: built-in DTSS and paging functions, alphanumeric memory and message paging, dual-frequency receive (including VHF+VHF & UHF+UHF), plus double-band scan. And its distinctive ergonomic design incorporates a sliding keypad cover.

TH-28A/48A

FM Handheld Transceivers

Equally impressive are Kenwood's new FM handheld single-band transceivers: the TH-28A (144MHz) and TH-48A (440MHz). Their state-of-the-art features include a dual-band receive capability, supporting sub-band receive and semi-duplex cross-band operations (TH-28A↔TH-48A). There's also the ability to store both alphanumeric and frequency data in non-volatile memory, and alphanumeric message paging—as well as DTSS and pager functions. Plus, you have the option of increasing the memory channels to 240.

CENWOOD U.S.A. CORPORATION COMMUNICATIONS & TEST EQUIPMENT GROUP CO. BOX 22745, 2201 E. Dominguez Street Long Beach, CA 90801-5745

VFO

SHOW

(ENWOOD ELECTRONICS CANADA INC. 070 Kestrel Road, Mississauga, Ontario, Canada L5T 1S8

600

M DUAL BANDER TH-784

OTES & MESSAGE PAGING SYSTEM

KENWOOD
...pacesetter in Amateur Radio

LETTERS

From the Hamshack

Patrick Thomas KG5TK, Corpus Christi TX Wayne, I love your editorials-they keep my faith. I work with kids and ham radio but shy away from clubs as they turn off my guests. Sad but true. Honestly, I have not met with them for a few years but the leaders are the same.

I am a recent (four years) ham and had a great elmer but felt the testing for code was harsh and very uninviting. The volunteers were not helpful nor encouraging in San Antonio or Corpus. I went out of town, to a smaller town, and was treated royally. It spurred me on to Advanced and I now send everyone to them for testing. I feel this is a critical area which is not discussed . . . the attitude of the testing unit is evident and, in most cases, is the only picture of our hobby that the large majority of hams see. I have no desire to associate with negative egos.

Rodney Jackson WA9NZF, Jacksonville IL I have been reading 73 Magazine since it was 73 cents, so you know I am not a new reader. In addition, I was not a young engineering or mathematical wonder. At the ripe old age of 22 I made the decision to enter into the ranks of amateur radio. My elmer was a 16-year-old boy who thought I might show some promise as a student. I have held every license from Novice through Advanced. Yes, I learned the code, as did everyone. No, I did not "love it" as many profess to today. I never really enjoyed it. And, I rarely used it. After all, what was the most important thing as a ham, anyway? Talking to other hams!

Now, you have really begun to get under my skin lately with your editorials. Why? Well, you seem to feel that all of us over the age of 50 ("Old-Timers"): revere the code, cry about tube days, love AM, never made (or make) anything, don't know anything about the newer communication activities and, worst of all, are incapable of communicating anything meaningful to another person on amateur radio. Well, Wayne, you are wrong. If you would stop listening to 14.313 and K1MAN and "kerchunking vacant repeaters" while your wife plays with Prodigy (QSOs on a commercial land-link computer system . . . really now, Wayne), you might find real communicators. She'd better make more contacts on the Prodigy system than you do with your "kilowatt and full-sized 3-element beam"! I have never owned a kilowatt, yet my walls and files are full of cards from meaningful communications. Yep, you probably won't find too many communicators during contests, nor will you find them on 2m either, unless you try a new nocode ham. They do like to communicate. They haven't learned the bad habits from the other bands yet.

How does one communicate on amateur radio these days? Well, Wayne, I would suggest you take that cute little Macintosh Notebook ("Made in Japan," by the way) away from your wife and unplug it from the telephone. Plug it into a TNC and your 2m handie and switch to the digital modes. Now, before you get up in the air about packet racket, at least someone is there who will be able to communicate with you, and it sure beats kerchunking repeaters for the weekend. Computers . . . for kids? Heck no. I started in computerdriven digital communications about four years ago with a VIC-20, and, I still have it. Do I use an IBM clone? Heck no. Why should I? I use a great little Commodore

64. I have meaningful communications every time I make or answer a CQ, no matter which digital mode, packet, AMTOR or Baudot. We keyboarders enjoy communicating. I have had great talks with fellows all over the world. Yes, there are DX stations on digital communications that also enjoy more than the quickie QSO exchange.

Have you tried to learn a new language lately? Why not? Must we American hams continue to be so egotistical to insist everyone use English? There are a number of books available which allow the ham to communicate well with amateurs in almost any foreign language. One of them, Rose, is one of your advertisers. Rose Publications now has four books in print covering languages from Spanish to Japanese, from Korean to Chinese and from French to Serbo-Croation. Now, how in the world do you communicate in those languages? Easy. Use digital modes. Type it into the computer. Response from foreign hams? Outstanding. Much more interesting than QTH, WX, RIG, RST, NAME . . . 73!!!

So, good editor, please try to remember that there are those of us who are over 50, do communicate, do use computers, do enjoy the technology of today, and yes, sometimes remember the old days when this was not all possible, and praise the advances of our day.

As soon as it was possible to send printed messages I was doin' 'em. I started in 1949 with the Model 12 TTY and my homemade terminal-still have it out in the bam—about a dozen 6SN7GTs—complete with auto-start/stop.

I started out with this on 147.96, when that was the only band where FSK or AFSK was permitted. I helped W2BFD set up the first 2m repeater in NYC on top of the Municipal Building in 1950. I pioneered RTTY on 11m. Worked all around the country on 80m with make/break while we were fighting the ARRL to get FSK allowed on the low bands. You're preaching to the choir.

OK, so there are a few old hams who aren't spending what's left of their lives making things miserable for as many people as possible. A few . . . Wayne

Marshall Welch Jr. W3JBJ, Williamsport PA I thought long and hard before writing this letter. I almost didn't bother but I think I have a valid point which I don't think you can easily argue.

I have been reading your editorials where you constantly bitch, cry, whine, bellyache, complain, etc. about how badly we need more new (preferably younger) hams. We need to double, even triple our numbers, you say.

While at the Dayton Hamvention I found myself in several situations where, had you been nearby, I would have liked to slap your ears off. One situationstanding in a long line to use the bathroom-I waited 10 minutes. My bladder ached and felt like it would burst. WE NEED MORE HAMS!, I tell myself (Wayne says so). Heck, with proper bladder control I should be able to wait 20 minutes.

Another situation—a 20-minute wait in line to get a sandwich. WE NEED MORE HAMS!, I tell myself. (I didn't stand in line . . . I guess I really didn't want that sandwich anyway.) So, instead of a burger, I'll

go check out the ICOM and Kenwood booths. What a mistake! It was a nightmare. WE NEED MORE HAMS! I finally get somewhere near these two exhibitors and I'm trapped. I can't move forward, backward, left or right. I can't move anywhere, let alone look at any of the new equipment displayed. What if someone had a medical emergency? What if there was some sort of a panic and a stampede? WE NEED MORE HAMS! If the fire marshall had been asleep, he would have woken up in a hot sweat and known why.

I arrive home and figure I'll give the HF rig a workout. I tune across 20 meters; maybe I'll call CQ. The band is so crowded I give up even trying to find a clear spot. Oh well, maybe I'll pop open a beer. (Wayne says NO!) Maybe I'll see what's on the boob tube. (Wayne says NO!) WE

NEED MORE HAMS!

My point, Wayne, is that sometimes you are extremely biased and often wrong. A good example is this bull about how we gotta get a lot more hams. Why don't you loosen up a bit? Sometimes I think some of your ideas are as old as you are. Besides, most youngsters could care less about ham radio. If they want in, GREAT! By all means, elmer, encourage, and welcome them. But maybe they want to play with computers. Or, with girls!

Wayne, ham radio is doing just fine and growing at an acceptable rate, and it will continue to prosper long after you are gone. Take your panic button and discon-

nect it, OK?

I thought I was wrong once but I made a mistake . . . Wayne

Pete Bartholomey KD4GKQ, Jacksonville FL I just wanted to pass on a note concerning the direct frequency conversion for the Ramsey FX-146 article by Cecil Moore KG7BK in your June 1992 issue.

I bought his EPROM kit for my Ramsey FX-146 and when it arrived it was an improved version with excellent features but lacked the frequency coverage as outlined in the article. Since I was interested also in receiving the NOAA weather broadcasts on 162.550 MHz, I sent him a letter with that request.

Well, I must say he bent over backwards to find a solution. He sent me several sets of EPROMs with different solutions, the last one being the best and simplest to set up. Now I can tune all the NOAA frequencies instead of just one, plus all of the 2 meter frequencies and their offsets. It's apparent to me that he has a sensitivity to a reader's problem and was eager to help. My goal was met and I am very pleased with the article and his service.

As a brand-new Tech my very first amateur project was the Ramsey FX-146 transceiver as described by Rick Littlefield K1BQT in the December 1991 issue. I had a few problems but all were resolved.

73 Magazine is an inspiration, involving me in the inner workings of my gear and promoting the hobby as a whole. I look forward to similar articles in the future.

Ken Getzin, Rancho Palos Verdes CA A few weeks ago, during my once-in-everydecade peak of interest in amateur radio, I wandered into the local bookstore to buy a copy of QST. Alas, they had none and the only publication which had any promise of fulfilling my urge for information was your publication, the June issue of 73. With some reluctance (after all, it was second choice), I made my purchase and retired to my home front to catch up on the past 10 years.

I was surprised! I found a well-written

and edited publication, with information of interest to me. But what I really found to be of primary interest was your column, Wayne, "Never Say Die." As I implied earlier, I have a peak of interest in ham radio about every 10 years. This has been going on since I was in grammar school and, as I am approaching retirement, it has been a long time. Something always seemed to get in the way of getting my ticket. This time the breaks seem to be going my way. I had heard about the "nocode" license but had not taken this possibility seriously as I expected that such a license would just relegate me to operation on unpopular bands with low power. But after reading your magazine I found, to my delight, that I could indeed operate over a wide spectrum of useful bands and that equipment has improved to the point where, for a reasonable investment, I could almost immediately participate in the ham fraternity.

A second break I received was in the form of a notice I saw from the amateur radio club at work, W6VPZ/6, which was offering lunch-time classes for prospective codeless Technician licensees. I immediately signed up and by the time you read this letter I should have passed my test and will be awaiting my ticket. You mentioned the unfriendliness of some clubs to the codeless Technicians. I want to hold this club up as an example of the spirit of ham radio, as per part 97, as they want to help bring new hams into the fold, work hard to do it, and will continue to do so. Even though I won't have my license by then I expect to participate in the next Field Day at the end of the month (June), even if I am just a grunt helping to move the big delta they will be using for their QRP work.

This sort of brings me to the next break. Now that my appetite is whetted, I need to move on to the next step: "THE CODE." Here your editorial was also inspiring. For the first time I felt that there was a chance not only to get to 5 wpm but to 20 and beyond. I see an Extra ticket by a year from now. The ideas you recommended in your editorial relative to learning the code are quite interesting and if it works as you say it is a major breakthrough not only in the teaching of code but maybe even foreign languages. I would hope that you will expand upon your proposed teaching method in a future publication. In the meantime, I will take the challenge, and under separate cover I will be ordering your set of tapes and diving into the code.

Angus McLeod 8P6SM, Bridgetown, Barbados I think 73 Amateur Radio Today is the best of the pack and I enjoy your "Never Say Die" editorial tremendously, but you really should take a leaf from your own book. I have just been rereading your editorial in the June 1992 issue and you finish with the suggestion that articles about digital audio and digital signal processing would be welcome. Why don't you stop skipping "that digital crapola" and give us the articles?

If by digital audio you mean hi-fi, it might be a little out of place in a publication intended for amateur radio but I for one would be generally interested. More so if a radio-related application could be devised. And I for one would be absolutely thrilled by an in-depth series followed by a regular column on DSP techniques. I own a DSP-12 and would love some tips on how to make it sit up and beg.

So, let's hear less about how the OTs would react. By definition, they will all be dead soon anyway. Give us the goods, Wayne, and let's see what happens next.

73 Awards Program Scam

A situation has been brought to our attention regarding 73's former awards program.

Many years ago, 73 Magazine ran an extensive awards program, with different awards for working different areas of the world. This program has not been active for many years, yet many people continue to send the administrative fees and applications to the former awards manager (who does not work at the 73 offices in New Hampshire). It appears that this person, who we have been unable to contact, has been receiving applications and keeping the money.

THE ONLY AWARD CURRENTLY AUTHO-RIZED AND SPONSORED BY 73 AMATEUR RA-DIO TODAY IS THE DX DYNASTY AWARD, AND THE MAILING ADDRESS FOR THAT AWARD IS THE SAME AS OUR EDITORIAL OFFICE (PE-TERBOROUGH, NEW HAMPSHIRE).

If you know of anyone who is active in certificate hunting, please pass along this information.

Text Released on Proposed "No-Business" Rule

The FCC released their Notice of Proposed Rule Making to lessen restrictions on permissible communications that amateur stations may transmit. In a nutshell, the Commission proposed to permit greater flexibility for public service and personal communications.

This proposal strikes at the very heart of ham radio since it details new directions in amateur communications. It is the most important proceeding since the codeless Technician matter.

Section 97.113 would be revised as follows:

- 97.113 Prohibited Transmissions
- (a) No amateur station shall transmit:
- Communications for hire or for material compensation, direct or indirect, paid or promised except as otherwise provided in these rules;
- (2) Communications in which the station licensee or control operator has a pecuniary interest including communications on behalf of an employer. Amateur operators may, however, notify other amateurs of the availability for sale or trade of apparatus normally used in an amateur station provided that such activity is not conducted on a regular basis;
- (3) Music; Communication to facilitate a criminal act; Message in codes or ciphers intended to obscure the meaning thereof, except as otherwise provided herein; Obscene, indecent, or profane words or language; or false or deceptive messages, signals or identification;
- (4) Communication on a regular basis which could reasonably be furnished alternatively through other radio services.
- (b) An amateur shall not engage in any form of broadcasting. Nor may an amateur station transmit one way communications except as specifically provided in these rules; nor shall an amateur station engage in any activity related to program production or newsgathering for broadcasting purposes except that communications directly related to the immediate safety of human life or the protection

of property may be provided by amateur stations to broadcasters for dissemination to the public where no other means of communication is reasonably available before or at the time of the event.

- (c) A control operator may accept compensation as an incident of a teaching position during periods of time when an amateur station is used by that teacher as a part of classroom instruction at an educational institution.
- (d) The control operator of a club station may accept compensation for the periods of time when the station is transmitting telegraphy practice or information bulletins provided that
- (1) The station transmits the telegraphy practice and information bulletins for at least 40 hours per week;
- (2) The station schedules operations on at least six amateur service MF and HF bands using reasonable measures to maximize coverage;
- (3) Where the schedule of normal operating times and frequencies is published at least 30 days in advance of the actual transmissions; and
- (4) Where the control operator does not accept any direct or indirect compensation for any other service as a control operator.
- (e) No station shall retransmit programs or signals emanating from any type of radio station other than an amateur station, except propagation and weather forecast information originating from United States government stations, and communications originating from United States government stations, and communications originating on United States government frequencies between a space shuttle and its associated Earth stations. Prior approval for such retransmission must be obtained from the National Aeronautics and Space Administration. Such retransmissions must be obtained from the National Aeronautics and Space Administration. Such retransmissions must be for the exclusive use of amateur operators. Propagation, weather forecasts and shuttle retransmissions may not be conducted on a regular basis but only occasionally as an incident of normal amateur radio communications.
- (f) No amateur station, except in auxiliary, repeater or space operation may automatically retransmit the radio signals of other amateur stations. TNX W5YI Report, Vol. 14, Issue #14, July 15, 1992.

New Radio Technology in Japan

The JARL (Japan Amateur Radio League) reports that Tohoku Electric Power Corp. has developed new radio technology that permits single frequency, two-way simultaneous radio communications. The end result is telephone-like audio because both sides of a voice conversion can be heard at the same time on a single frequency.

Most business radio stations use only one frequency; therefore a dispatcher and the receiver can not talk simultaneously. Each party must press the "push-to-talk" button whenever he or she wishes to speak and release the button to hear the other party.

The newly-developed radio system divides the operator's voice signals into 0.2-second sound segments and compresses them into half the time before transmission. The other half of the time is allocated to receiving similar messages from the

other party. This allows both voices to be effectively transmitted at the same time on a single frequency.

JARL says the new technology can be utilized in other radio services—including amateur radio. TNX W5Yl Report, Vol. 14, Issue #14, July 15, 1992.

"Let's Talk Radio Network" Sold; Now Operating from Los Angeles

Jim Bass has sold his satellite-delivered "Let's Talk Radio Network" to a consortium of media-re-lated hams headed up by Blair Alper KA9SEQ and Frank Collins N6TAF. The LTRN service, which features programs geared toward ham, SWL and satellite dish owners, is delivered over the GTE Spacenet III (S3) communications satellite via Transponder 21, on the 6.2 MHz wideband audio subcarrier.

The new LTRN will be operated by a Board of Directors that includes Alper, Collins, Vern Jackson WAØRCR of the Gateway Net, Walt Garrett NØMAL of Ham Stuff and the Ham Radio Business Council, Hap Holly KC9RP of the Radio Amateur Information Network, and Bill Pasternak WA6ITF of Newsline. Other influential hams are being recruited as well.

The Let's Talk Radio Network is currently operating on the following schedule: Friday starting at 5 p.m. Eastern time continuously through 2 a.m. Sunday; Monday through Thursday, every evening from 5 p.m. through 1:30 a.m. Eastern time.

Among the wide array of communications-related programs there are several shows of specific interest to amateur radio operators. Every Tuesday night at 7 p.m. you can tune into the RAIN (Radio Amateur Information Network) Spotlight by Hap Holly KC9RP and at 8 p.m. you can listen to a show called the Elmer Classroom of the the Air that teaches amateur radio via the satellite. The Amateur Radio Weekly show airs every Saturday afternoon at 5 p.m. Eastern time. Hosted by Frank Collins N6TAF, this two-hour live segment offers amateur radio news items along with live interviews.

If you're interested in obtaining satellite air time, contact Frank Collins N6TAF or Blair Alper KA9SEQ at (800) 952-9810. TNX Steve Coletti, Westlink Report No. 628, June 30, 1992 and Frank Collins N6TAF for the info.

Three New Astronaut-Hams

Three more NASA astronauts have passed their Technician class examinations. All three took the test at the HamCom Convention in Houston the weekend of June 6th and are scheduled to join Pilot Ken Cameron KB5AWP on a shuttle mission in March of next year.

The three new ham-astronauts are Ellen Ochoa, Mike Foale and Ken Cockrell. Foale is reported to have bought a 2 meter rig at the convention and is gnashing his teeth waiting for his ticket to arrive. Ken Cameron KB5AWP last flew on STS-37 in April 1991. TNX ARRL, Westlink Report No. 628, June 30, 1992.

TNX . . .

... to all our contributors!

The RASER

A novel wire antenna system.

by James E. Taylor W2OZH

The length of a high-gain antenna for the 1 75 meter band is often limited by the available space. For example, my lot measures somewhat over 200 feet in the northsouth direction and I would like to improve signal strength (gain) in the east-west direction. Conventional wisdom would dictate that I'm stuck with a half-wave dipole (length ~120 feet) because there isn't sufficient space available for a collinear two halfwaves in phase (~240 feet). I would like to add length in the center of the dipole (where the radiation is greatest) in increments much less than 120 feet and still have the currents remain in-phase so as to increase the gain in the east-west direction.

Design details will be shown for two such enhanced dipoles. Both are fed with coaxial cable without the need for a separate tuner. One is end-fed and its development is described in some detail. The other is centerfed and it is covered at the end of this article. In each of the antennas the power gain relative to a dipole is a factor of two, with a length of less than 210 feet.

The Franklin/CCD Antenna Concept

Those who are familiar with the history of radio may know of the Franklin antenna, named after its inventor. This concept involves the modification of current distribution in the elements of an antenna by the introduction of series capacitors. General descriptions of early applications of the concept may be found in H. Jasick's Antenna Engineering Handbook, First Edition, pp. 4-35 and 4-36, McGraw-Hill publisher; or F. Terman's Radio Engineers' Handbook, First Edition, pp. 773 and 774, McGraw-Hill. Harry Mills W4FD and others have adapted the concept to the ham bands in the form of resonant dipoles or loops fed with high impedance line. Mills developed a resonant radiating system which, for 80 meters, was made up of 48 self-resonant sections, each 70 inches long-a total length of 280 feet. See H. Mills & G. Brizendine, "Antenna Design: Something New!," 73 Magazine, Oct. 1978, pp. 282-289. Kaplan & Bauer developed calculations for "stretched" resonant radiators made up of multiple tuned sections where the series tuning capacitance is half that needed to resonate the wire in each section, the other half being used to resonate the

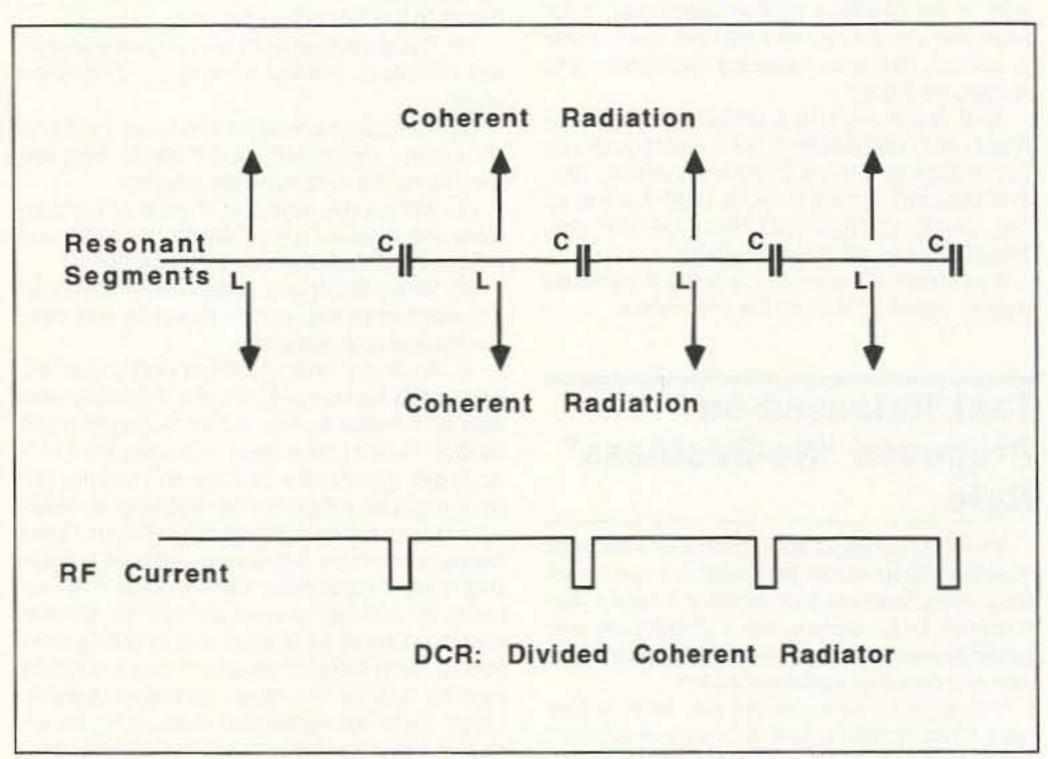


Figure 1. Divided coherent radiator

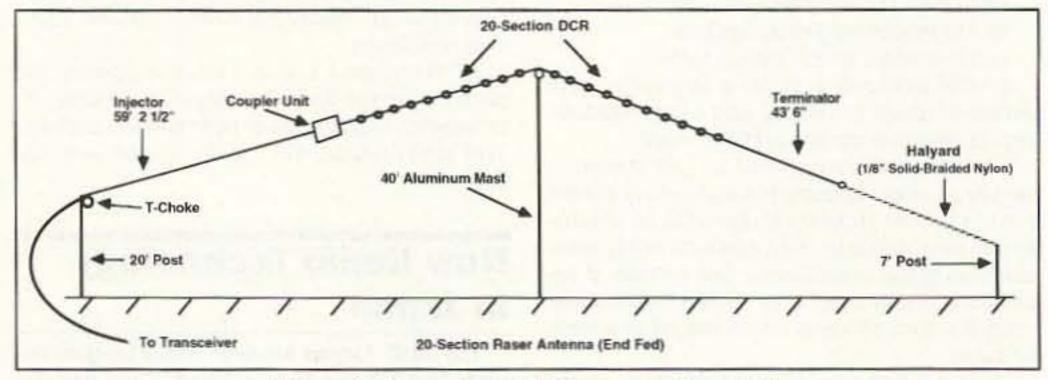


Figure 2. 20-section RASER antenna (end-fed).

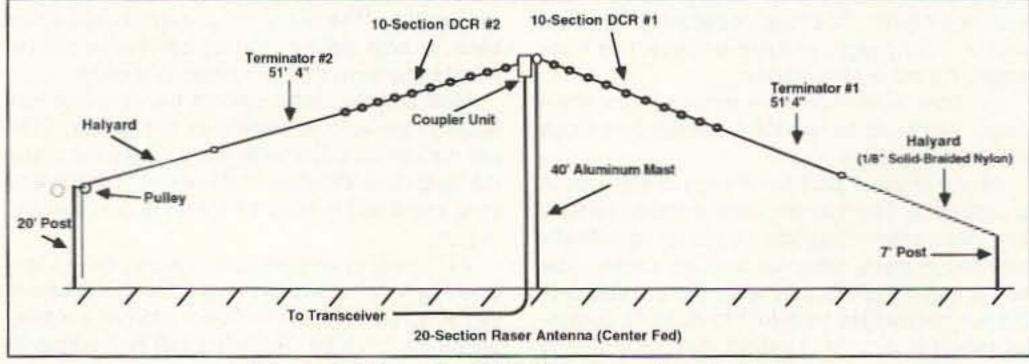


Figure 3. 20-section RASER antenna (center-fed).

...The Perfect Solution

If you're living in an area with antenna restrictions, if you're tired of hassling with huge multi element yagis or if you're just looking for a compact, rugged, easy-to-use portable antenna that really works, the 150 watt IsoLoop 10-30 (MHz) HF Antenna is the Perfect Solution to your antenna problems.

he IsoLoop 10-30 has been redesigned to provide greater durability, lower SWR and extended frequency coverage. Because the loop is isolated from the feedline, your radiated power goes into the antenna, not into the shack. Efficiency is maximized because the new design has no mechanical joints and no assembly is required.


No ground plane or antenna tuner needed!

The IsoLoop comes fully assembled complete with LC-2 Loop Controller (including signal strength LEDs) and 50 feet of control cable in a UPS shippable package.

his HF antenna goes where I few others have gone before!

ee the IsoLoop 10-30 today at your favorite AEA dealer.

or a complete specification sheet on this or any other AEA product, call the toll-free AEA Lit-Line at 1-800-432-8873.





Advanced Electronic Applications, Inc.

P.O. Box C2160/2006 196th St. S.W. Lynnwood, WA 98036-0918 Technical Support (206) 775-7373 Office (206) 774-5554 BBS (206) 234-5678 CompuServe user ID 76702, 1013

All specifications subject to change without notice or obligation. © AEA, Inc. 1991. All Rights Reserved.

system. In this case, care must be exercised to avoid compromising the phase and, therefore, the coherence of the radiation from the separate sections (see S. Kaplan & E. Bauer, "The Controlled Current Distribution Antenna," ARRL Antenna Compendium, Vol. 2, pp. 132-135).

This project uses a different approach. Here we insert series self-resonant sections into a resonant dipole antenna. This results in a coherent (in-phase) radiator for 75 meters, having extended length with a corresponding increase of gain and aperture. A simple empirical method is given to accomplish this without complicated computations. In the past such an arrangement has been referred to by the acronym CCD: Controlled Current Distribution. However, that acronym is now almost universally accepted to mean Charge-Coupled Device. Thus, I prefer to use the less confusing term "DCR": Divided Coherent Radiator.

The Divided Coherent Radiator Concept

If we consider a short length of wire carrying RF current, it has an inductance which can be readily calculated. If the current is to be essentially constant along the wire, its length must be a small fraction of a wavelength-for example, a fiftieth of a wavelength. For a chosen frequency the value of series capacitance required for resonance can then be calculated. At this frequency the tuned circuit is, of course, non-reactive; that is, essentially, it acts like an element of pure radiation resistance. If we place several of these tuned sections in series, as in Figure 1, their currents will be in-phase and the resulting radiation will be coherent, i.e. mutually reinforcing. Note that we are placing the DCR elements of pure radiation resistance in the center of a dipole which is then trimmed for resonance, rather than demanding that the entire multi-tuned structure be self-resonant.

The RASER Configurations— End-Fed and Center-Fed

This antenna is called a RASER because of its broad functional commonality with the LASER-both utilize multiple coherent radiating elements to achieve gain. Two RAS-ER configurations were developed in response to needs generated by different site restrictions. The first, for end-feed, is derived from the RFD design ("RFD-1 and RFD-2: Resonant Feed-Line Dipoles," by J. Taylor, QST, August 1991, pp. 24-27). A second configuration, for center-feed, is reviewed briefly. Both use coaxial feedline. Neither design requires an antenna tuner and each provides an excellent impedance match with adequate bandwidth for normal amateur use. Figure 2 shows the final dimensions of the end-fed RASER and Figure 3 shows the center-fed arrangement. Of course, the heights above ground may vary for other locations.

Increasing the Aperture

Figure 4 is a diagram of the basic RFD-1

antenna system (shown in QST, August 1991, pp. 24-27, ref. above). Here I have labeled the input branch of the dipole radiator the "Injector" and the output branch the "Terminator." To develop this antenna, I first resonated the RFD-1 in the normal fashion, then introduced as many DCR sections as desired between the injector and the terminator. Since the RFD-1 is a resonant dipole antenna it continues to function as such even after the essentially non-reactive DCR sections are inserted, but with increased aperture and gain. [Ed. Note: Due to the sinusoidal distribution of current in the dipole, the principal radiation will be from near its center. For example, the distance between the 6 dB power points (current 1/2 the maximum value) will be \(\lambda\)3 for 75 meters, about 80 feet. This is a measure of the aperture over which the radiated wavefront is approximately plane. Thus, if we can add a DCR effectively equal to this length we will have doubled the aperture of the antenna.] Residual mutual inductive and capacitive effects within the radiating system are compensated for by shortening both the DCR sections and the terminator. Simple coupler units (see Figures 5 & 10) assures accurate impedance matching at the desired resonant frequency.

Determination of DCR Design Parameters

The optimum lengths of the tuned sections of the DCR were determined by first calculating the inductance of a λ/50 length, then calculating the capacitance required for resonance (see F. Terman's, Radio Engineer's Handbook, First Edition, p. 48ff.). These simple calculations do not take into account mutual inductance and capacitance among the adjacent sections of the DCR. These effects were conveniently compensated for experimentally. The resulting parameters are shown in Table 1. Values for other frequencies can be scaled from these values.

These values are of key importance in the scaling of future RASER antennas for other frequencies. During the development of the design, I used, successively, DCRs having segments of several different numbers of sections which were mechanically separable by coaxial connectors. This was to derive and confirm the parameters of coupling and the optimum lengths of the sections and of the terminator as described above. However, now that the parameters have been determined, these tests need not be repeated in the future. I decided on a 20-section RASER because my lot is only about 220 feet from front to back. However, you can use more or fewer sections, depending on site dimensions—only the terminator dimensions and the coupler constants need be appropriately readjusted (see Table 1) to compensate. Alternatively, the RASER can be bent around the site, but with a less predictable pattern. Nevertheless, the increased aperture will still be beneficial, as will the other advantages cited by Kaplan and Bauer, including: improved directivity, reduced end effects and attendant losses, improved flexibility of

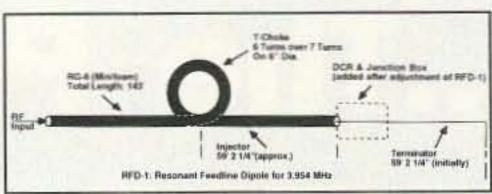


Figure 4. Resonant feedline dipole for 3.954 MHz

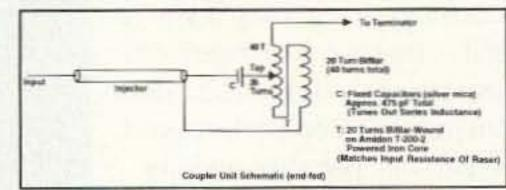


Figure 5. Coupler unit schematic (end-fed).

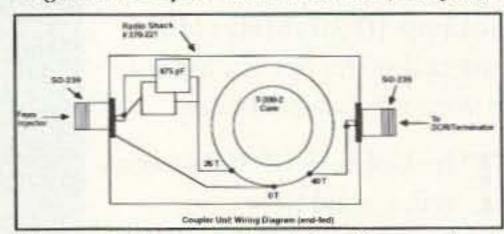


Figure 6. Coupler unit wiring diagram (endfed).

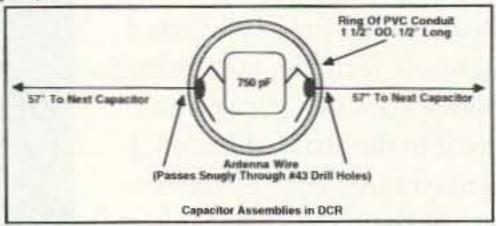


Figure 7. Capacitor assemblies in the DCR.

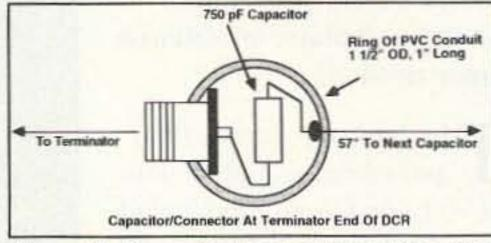


Figure 8. Capacitor/connector at the terminator end of the DCR.

scaling its length, broadband characteristics, and better operation close to the earth.

Coupling to the RASER

The addition of the DCR to the RFD-1 antenna increases the input impedance from the 50 ohm resistive value. This is because of the added radiation resistance and also because of any residual mutual reactance introduced. Several approaches were considered but the simplest and most satisfactory involved the use of a powdered iron toroidal autotransformer with a selected, fixed, series capacitor at its input, as shown in Figure 5. The bifilar transformer serves, primarily, to match the impedance to that of the line; the capacitor tunes out residual series inductance. This simple, compact coupler circuit, housed in a convenient plastic housing, (see the Parts List) enables a precise 1:1 SWR.

Referring to the Parts List, the recommended feedline is RG-8/M (Minifoam) having a total length of 143': (~59' Injector + ~22' T-Choke + ~62' λ /4 Lead-in). The minifoam is chosen for its light weight and the 62' (λ /4) lead-in provides a measure of

BRINGING YOU INNOVATIVE PRODUCTS FOR 18 YEARS

3000 - Our Best Handi-Counter®

10Hz - 3GHz Multifunction Counter, includes: •Bargraph •6 Functions • ± 1PPM TCXO •NiCads & Charger \$375. (options: BLB30 \$75, TXCO30 \$100.)

8030 - Bench/Portable Multifunction Counter

10Hz - 3GHz Extremely High Sensitivity, High Resolution and Accuracy, includes: •Bargraph • ± 1PPM TCXO •Two Inputs •Adustable Trigger Level •Trigger Variable Hold Button

\$579. (options: BLB90 \$75, TCXO9 ± .1PPM TCXO \$135.)

Sant

46.599495 MHz

APS104

0.0000000

Our Active Preselector will unbelievably boost your counter's ability to detect frequencies up to 10 times the distance. Tunable over 5 octaves. \$995.



YOU CAN'T HIDE IT'S COMING IN THE FALL OF '92

PC10 PC Based **Multifunction Counter**

Operates under Windows 3.1. ("C" Library available) Instantly tunes a receiver •Data Logging •10 Digit •10Hz - 2.4GHz \$199. (options: AP10H - Dual High Impedance Amplifier Head Unit \$199.) Both PC10 & AP10H \$379.

Factory Direct Order Line 1-800-327-5912

(305) 771-2050 · FAX (305)771-2052 30 Day Money Back Guarantee

5821 NE 14th Ave. • Ft. Lauderdale, FL 33334 5% Shipping Handling, (Maximum \$10) U.S. & Canada. 15% outside continental U.S.A. In Florida add 6% sales tax Visa and MasterCard accepted.

CIRCLE 95 ON READER SERVICE CARD

added isolation. For convenience, I have used coaxial connectors at strategic spots. Two SO-239s are mounted in the two ends of the coupler box which contains the autotransformer and the fixed capacitor(s), C, as shown in Figures 5 and 6. Final adjustments are described below. The T-choke is wound on a plastic spool. The spools which I used were the red plastic items which wire suppliers have. The winding channel is 6" diameter x 2-1/4" wide. The T-choke comprises seven turns close-wound with six turns wound back in a second layer so that turn #13 is adjacent to turn #1. This coil is adjusted using a noise bridge or an SWR bridge. A supporting rope is tied around the spool and the T-choke is raised for final adjustment of the RFD-1.

Fabrication of the DCR Sections

The DCR sections were designed for strength, lightness of weight and low wind resistance. Cut 20 lengths of the antenna wire to 57" each. The 750 pF capacitors are each contained in 1/2" long rings cut from the PVC tubular conduit. The rings can be neatly cut using a rotary copper tubing cutter. I did it best by supporting the conduit internally using a plastic fitting (available at the plumbing distributor) slipped inside. The cutter was clamped in a bench vice and the tubing was rotated to produce a clean cut. (The DCRs should be tested in the system before the potting compound is applied.) The capacitor assemblies are shown in Figures 7 and 8. The leads of the capacitor and the stranded wire are bent for stress relief. An excess of solder is used here to reinforce these joints as there can be considerable torsion during high winds. The terminator was initially measured to be 59' 2-1/4" long after allowance for the end insulator which is, conveniently, one of the 1/2" long rings of conduit. This terminator length was used for initial adjustments of the Tchoke in the RFD-1. After these adjustments, the terminator length was reduced to the final value of 43-1/2' (for the 20-section RASER).

Construction of the Supporting Mast

As with any low frequency antenna system, all parts of the RASER should be mounted as high as possible above ground. At W2OZH I have, for a number of years, used a 2-element phased array (see J. Taylor, "An 80m Phased Array," 73 Magazine, March 1975, pp. 52-54, 56) with the manifest advantages of switchable directivity. I now use two 20-section RASERs in such an array. The arrangement shown in Figure 9 has proved to be quite practical for the two masts supporting the RASER elements. The 4" diameter aluminum pipe is light, easily erected, and it is sufficiently rigid to permit minimal guying. The pivoted cord-reel at the top acts like a huge pulley so that rope, knots, clamps, insulators, etc. can be easily pulled over the top with no trouble-a great advantage both for installation and experimentation.

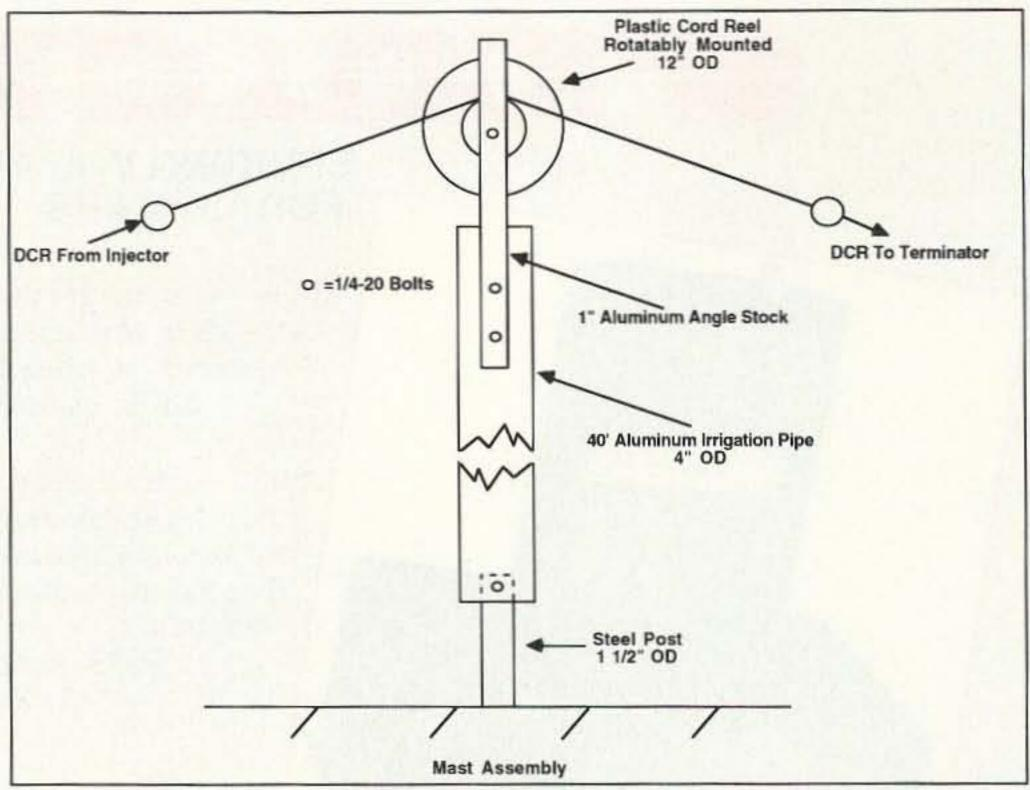


Figure 9. Mast assembly.

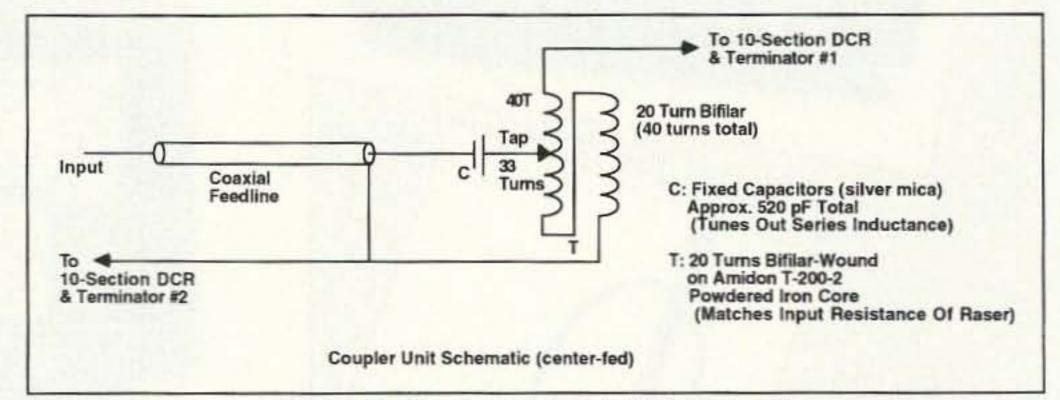


Figure 10. Coupler unit schematic (center-fed).

Resonating the RFD-1

The RFD-1 was assembled as in Figure 4 and adjusted for 50 ohms input resistance as mentioned above (without the DCR and coupler). After the T-choke has been adjusted, the coil is taped in place so that the windings won't shift. We are now ready to adjust the complete RASER.

Adjusting the Coupler

The capacitance and the position of the tap in the coupler are determined after the length of the terminator has been reduced, from Table 1, as appropriate for the number of sections chosen for the DCR. First, the tap and the silver-mica capacitors can be clipped in place and the antenna raised to its normal height before measuring the input impedance, for example, using a noise bridge. From my experience, it should not be necessary to compromise on these values-a precise 1:1 SWR should be attainable. For the two 20-section end-fed RASERS constructed the taps turned out to be at 24 turns and 28 turns and the capacitance 465 pF and 487 pF respectively. Thus, the mean values of 26 turns and about 476 pF should be a good starting point for a speFor another number of sections in the DCR the terminator will be changed appropriately from the initial value from Table 1. The proper tap and capacitor are then determined experimentally. I found a variable capacitor or decade box to be quite valuable for such preliminary measurements, which were first made with the coupler box at stepladder height.

Results

One question which occurs for any antenna is: What is the SWR as a function of frequency? I measured the SWR for two 20-element RASER systems using a Heath SWR bridge at the input to the two-wavelengthlong feedline used. For each, the measured value was 1:1 from 3.900 to 4.000 MHz. The value was less than 1.1:1 from 3.850 to 4.050 and under 1.5:1 from 3.750 to 4.200 MHz. Thus, the system has a relatively broad passband. One other experiment was done to confirm the proper operation of the DCR. A 10-section RASER was erected at stepladder height and the RF current in the DCR sections and in the adjacent injector and the terminator were checked, using an MFJ TNCs for VHF/HF Packet

MFJ-1270B super TAPR TNC clone has a world wide reputation as the most reliable packet TNC in the world! Thousands used as digipeaters, nodes, BBS and in all kinds of commerical applications working 24 hours a day — many work for years without a single failure . . .

· VHF and HF Operation

FREE AC power supply

Mailbox, expandable to 512K

Easy upgrade to 2400 or 9600 baud

Fully TAPR TNC-2 compatible

Net Rom and Rose switch compatible

Host Mode and KISS Interface

WeFAX gives weather maps

The MFJ-1270B super TAPR TNC clone has a world wide reputation as the most reliable TNC in the world!

Thousands are dedicated as digipeaters, nodes, BBS and used in all kinds of commerical applications working 24 hours a day - many work for years without a single failure.

The Most for Your Money

The widely acclaimed MFJ-1270B may not be the cheapest TNC, but it gives you the most for your money. You get features that others just don't have. See for yourself . . .

Fully TAPR TNC-2 Compatible

You get full TAPR TNC-2 compatibility — all software and hardware designed for the TAPR TNC-2 standard works without modification - plus you get many other new features.

You get Net Rom compatibility that turns your MFJ-1270B into a Layer Three and Four networking node and Rose Switch compatibility that gives you another networking option. Both require appropriate EPROMs.

VHF and HF operation

You get high performance VHF and HF modems as standard equipment - lets you double your fun on packet.

You get a true DCD circuit that dramatically reduces sensitivity to noise and dramatically increases completed QSOs.


FREE AC Power Supply

You get a free 110 VAC power suppy at no extra cost. With other brands, the AC power suppy could cost you an extra \$20.95.

MFJ Easy-MailTM Personal Mailbox

You get MFJ's Easy-MailTM Personal Mailbox with soft-partitioned memory so you and your ham buddies can leave messages for each other 24 hours a day. And you have the option to expand the mailbox to an enormous 512K!

WeFAX gives you Weather Maps You get a WeFAX mode that lets you print full



fledged weather maps to screen or printer or save to disk using an MFJ Starter Pack.

2400 or 9600 Baud Modem simply plugs in

You can add MFJ's optional internal 2400 baud (MFJ-2400) or 9600 baud (MFJ-9600) modern just LOWER PRICES!TNC with built-in HF Tuning Indicator by plugging it in and making a few simple connections there's no PC board trace cutting or complicated internal wiring like other brands.

KISS interface and MFJ Host Mode

You get a KISS interface that lets you run TCP/IP and MYSYS and MFJ's Host Mode that makes it easy to write efficient application programs.

MFJ Anti-CollisionTM Technology

You get MFJ's Anti-CollisionTM technology (Prioritized Acknowledgement) that prevents packet collisions to improve performance on busy channels.

NEW Useful Commands

You get MFJ's MFILTER and MNONAX25 commands that makes reading text much easier by suppressing graphics and control characters and non-ASCII packets from Layer Three switches and network nodes.

You get TXUIFRAM command that prevents dumping unsent packets over-the-air if the link fails.

You get BUDLIST and LCALLS commands that let you decide who can connect to or digipeat through you.

Plus more . . .

You also get 32K RAM, IC sockets for easy service, true DCD for HF, 256K ROM, speaker jack, lithium battery backup, RS-232 and TTL serial ports, radio cable (you have to add a connector for your particular radio), Fast-StartTM Manual plus much more. Use 12 VDC or 110 VAC. Measures 9-1/2 X 1-1/2 X 7-1/2 inches.

One Year Unconditional Guarantee

You get MFJ's famous No Matter WhatTM one year unconditional guarantee.

That means MFJ will repair or replace your MFJ-1270B (at our option) no matter what for a full year,

Enjoy Packet for a long, long time

If you want a packet TNC that'll work 24 hours a day without failure - one that has more features than any

LOWER PRICES!

MFJ-1274, with HF tuning indicator \$13995

other — get the ultra reliable MFJ-1270B today and enjoy packet for a long, long time.

MFJ-1274, \$139.95. Same TNC as MFJ-1270B but has precision tuning indicator for HF packet - makes operating HF a pleasure. Just tune your radio to center a single LED and you're precisely tuned in to within 10 Hz — and it shows you which way to tune!

New 2400 baud Turbo models

MFJ-1270BT, \$209.95 and MFJ-1274T, \$229.95 have built-in fast 2400 baud modern. Lets you operate 300, 1200 and 2400 baud packet.

MFJ Starter Packs

An MFJ Starter Pack, \$24.95, gets you on the air instantly. You get interface cable, software on disk and instructions - just plug it all in and start enjoying packet. Order MFJ-1284 for IBM or compatibles, MFJ-1282 for Commodore 64/128 or MFJ-1287 for Macintosh. For VIC-20 or C64/128 with tape drive use MFJ-1283, \$24.95.

MFJ-1289 MulticomTM, \$59.95. Super terminal program for advanced packet operation. For IBM or compatible computers.

Mailbox Memory Expansion Board

For MFJ-1270B, MFJ-1270BT, MFJ-1274, MFJ-1274T. MFJ-1278, MFJ-1278T. MFJ-46, \$49.95, 32K RAM board with firmware. MFJ-46B, \$69.95, 128K RAM board with firmware.

MFJ 9600 Baud Modem

MFJ-9600, \$109.95. G3RUH compatible 9600 baud modem. Plugs in MFJ TNCs and MFJ-1278 for very easy installation. Screw, cable and LED included. Not all radios compatible with 9600 baud.

MFJ 2400 Baud Modem

MFJ-2400, \$89.95. Plugs into MFJ TNCs, MFJ-1278 and TNC-2s. Can be installed in other TNCs.

MFJ's new TNC/Mic Switch . . . lets you switch between your TNC or microphone by pushing a button! MFJ-1272B

The MFJ-1272B \$2 195 is the most popular **TNC/multimode** accessory in ham radio! Why? Because you can switch between

onnect VHF port of KAM. YH models connect HF port of KAM



your microphone and packet TNC or multimode by pushing a button. You won't have to unplug your microphone and plug in your TNC everytime you want to work packet or other digital modes.

Just plug the pre-wired cables into your rig's microphone connector and

Pre-wired Radio-to-TNC cables . . . New pre-wired cables instantly connect your MFJ or other TNC/multi-mode to almost uny radio for only . . . \$14.95 each!

Select cable that matches your radio to your TNC from the chart below.

	All MFJ	PK-232TM	PK-88TM	KAMTM
Icom/Yaesu HTs	MFJ-5024	MFJ-5024X	MFJ-5024Z	MFJ-5024Y
Kenwood HTs	MFJ-5026	MFJ-5026X	MFJ-5026Z	MFJ-5026Y
Yaesu 8 pin radios	MFJ-5080	MFJ-5080X	MFJ-5080Z	MFJ-5080Y4 MFJ-5080YH4
Icom 8 pin radios	MFJ-5084	MFJ-5084X	MFJ-5084Z	MFJ-5084Y ⁴ MFJ-5084YH ⁴
Kenwood/Alinco 8 pin radios	MFJ-5086	MFJ-5086X	MFJ-5086Z.	MFJ-5086Y ⁴ MFJ-5086YH ⁴
does not include ICAVA	2 does not include 2500	3 does not i	nclude 25A & 25	5A 4 Y mode

Works with HF, VHF and UHF radios with 8 pin mic connectors including Kenwood, ICOM, Yaesu, Alinco and others.

into your TNC and you're ready to go -- no more hunting for hard-to-find

Plug-in jumpers let you quickly set-up for virtually any radio. Factory

set for Kenwood and Alinco. Includes easy to follow instructions. Has audio-in and speaker jacks. 3-14 x 1-14 x 4 inches.

MFJ-1272B, \$34.95, for MFJ TNC/multimodes and TAPR TNC-2 clones. MFJ-1272BX, \$39.95, wired with connector for PK-232.

MFJ-1272BY, \$39.95, wired with connector for KAM, VHF Port. MFJ-1272BYH, \$39.95, wired with connector for KAM, HF Port. MFJ-1272BZ, \$39.95, wired with connector for PK-88.


Cables with Pre-Wired Radio Specific Connectors

(no connector on TNC end of cable) MFJ-5082, \$9.95, cable with 8-pin microphone connector

MFJ-5224, \$9.95, cable for Icom/Yaesu handhelds MFJ-5226, \$9.95, cable for Kenwood handhelds

connectors and wiring up complicated cables.

MFJ-5268, \$795, cable with 8-pin modular telephone plug (Yaesu FT-2400H)



Nearest Dealer/Orders: 800-647-1800 Technical Help: 800-647-TECH(8324)

• 1 year unconditional guarantee • 30 day money back guarantee (less s/h) on orders from MFJ • Free catalog

MFJ ENTERPRISES, INC. Box 494, Miss. State, MS 39762 (601) 323-5869; TELEX: 53 4590 EAX: (601) 323-6551; Add \$6s/h.

MFJ . . . making quality affordable Prices and specifications subject to change @ 1992 MFJ Enterprises, Inc.

CIRCLE 86 ON READER SERVICE CARD

Table 1. Raser Parameters—Calculated and Empirical

Assumed frequency: 3.954 MHz

Initial lengths of RFD-1 injector and terminator: 59' 2 1/4"

Wavelength: 249' 1/50 wavelength: ~5'

10

Capacitance for resonance: ~750 pF Calculated self-inductance: 2.15 µH Empirically determined optimum values:

DCR Length: 57" per section

Reduction of terminator per DCR section added: 9.425* Calculated terminator length for 20-section RASER: 43-1/2*

RASER Parts List (For convenience, optional suppliers are indicated)

#200' Antenna wire 143 Coaxial cable Plastic box

7 x #22, stranded, copper-clad (W1JC) RG-8 (minifoam) (Radio Shack) 4" x 2-7/16" x 1-1/16" (Radio Shack)

Assorted Silver-mica capacitors Silver mica capacitors Thin-walled PVC conduit #5'

50 pF to 500 pF (Fertik's Electronics, 5400 Ella St., Philadelphia PA 19120) (Fertik's)


1-1/2" o.d. Foam epoxy potting compound for electronic assemblies Type T-200-2 powdered iron core

(MPT db4PVC1120 at plumbing distributor) (Spray-can insulating foam for plumbing sealing should work.) (Amidon Associates, 12033 Otsego St., N. Hollywood CA 91607)

Parallel bell wire 2 x #20 in plastic sheath (Servistar Hardware Store)

750 pF

Type SO-239 coaxial sockets (Radio Shack)



The Quantum Ham Battery™ may be the last rechargeable battery you'll purchase. Its 12 volt 2.1 amp hour capacity packs up to six times the power of H-T nicad packs.

A simple coiled cord connects Quantum's power to your H-T. If you buy another H-T just get another cord - without the additional cost of new batteries and chargers. The Ham Battery will power all sorts of 12 volt gear

 past, present and future. You'll always know how much power remains. The battery's

status is continuously monitored by a unique L.E.D. display. Its sealed lead cells maintain charge for months and recharge reliably to 100% capacity without the "memory" effect of nicads.

You'll have the power you need when you need it - for emergencies, events, field day, camping, boating, camcorders, cellular phones... even two at once with dual outputs.

Discover what so many other hams have already discovered: the ultimate solution for long lasting

H-T power.

THE QUANTUM HAM BATTERY

Call 1-800-989-0505 for ordering (9 to 5 EST) Call or write for information or a brochure (516) 222-0611

MADE IN USA - DEALERS INVITED



Quantum Instruments Inc., 1075 Stewart Ave., Garden City, NY 11530

MFJ H-Field probe. The meter measured essentially the same reading throughout, indicating the desired constant-current operation of the DCR sections.

The RASER system produces a readily discernible gain over a non-enhanced dipole. Two RASERs used in a switchable phasedarray (see J. Taylor, "An 80m Phased Array," referenced above) gave front-toback ratios as high as 35 decibels. The directivity of each RASER is quite pronounced. Reported signal strengths are outstanding with output power of 100 watts or less. Stations in the preferred E-W direction are worked with uniform superiority, whereas those in the N-S direction are seldom worked-there is no free lunch! The RAS-ER phased array has been in operation at W2OZH for a year now and it has shown clear improvement over the dipole-based array previously used.

Addendum: The Center-Fed RASER (A Double-Edged RASER)

The RASER described, shown in Figure 2, is most suitable for sites which favor an end-fed antenna. For sites which favor center-feed, the version shown in Figure 3 was constructed using the principles already developed. Briefly, it was only necessary to split the 20-section DCR into two equal parts and connect a coaxial feedline into a coupler unit at this point. The injector of the RASER was replaced by a second terminator. Each of the two terminators is 51' 4". The diagrams, Figures 3 and 10, indicate the changes in geometry and coupler constants. The center-fed RASER is currently in daily use in the phased-array at W2OZH, with results which are essentially the same as those experienced for the endfed RASER.

Conclusion

This development project was initiated to satisfy the need for an end-fed dipole antenna system having enhanced gain while retaining the efficiency and simplicity of feed which is characteristic of the RFD approach. The RASER system described above provides the desired enhancement. It offers an excellent match to the transceiver, without a separate antenna tuner, and without a dangling feedline to contend with. The concept is applicable to other bands and, because of its broadband characteristics, all-band operation, using an external tuner, should be possible. For locations where center feed is desired, suitable changes in design values were developed and tested.

Acknowledgments

I wish to acknowledge encouraging telephone conversations with Harry Mills W4FD, and with Gene Brizendine W4ATE, whose joint paper originally triggered my interest. Thanks are also due the numerous 75 meter hams who showed interest and who gave me comparative signal strength reports.

SERVICE

ORDERS

1-800-TRU-HAMM 1-313-771-4711

KENWOOD . LARSEN . MFJ . MIRAGE/KLM .

무

CONCEPTS

EN-TEC

YAESU

血

MIRA

വ

m

J

П

ā

Ш

PTS

OURS CALL CALL CALL

CALL

OURS

CALL

CALL CALL

CALL CALL CALL CALL CALL

CALL

CALL

CALL CALL

CALL

CALL

1-313-771-4712

1-313-771-6546

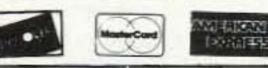
23040 Schoenherr, Warren, MI 48089 OPEN MON-FRI 10-6, SAT 10-4, SUN CLOSED

TERMS:

WANTED: QUALITY USED GEAR, CASH OR TRADE

Prices Do Not Include Shipping. Price and Availability Subject to Change Without Notice

Most Orders Shipped The Same Day COD's Welcome (\$4.00 + shipping)



KENWOOD



SPE

AMERITRON

ASTRON • ALPHA-DELTA

KENWOOD

SPE

ALPHA-DEL









MODEL



LIST



KENWOOD

HT'S			
MODEL	DESCRIPTION	LIST	OURS
TH-225A	2M 5W SCANNG DEL	399.95	CALL
TH-28A	2M 2-5W MICRO 40ME	389.95	CALL
TH-48A	70CM 2-5W MICRO	419.95	CALL
TH-78A	2M/70CM DEL DUAL B	599.95	CALL
MOBILE VHF/U	HF		
MODEL.	DESCRIPTION	LIST	OURS
TM-241A	2M 45W PROG MIC	469.95	CALL
TM-331A	220MHZ 25W PROG MIC	469.95	CALL
TM-441A	440MHZ 25W PROG MIC	479.95	CALL
FM-741A	2M/70CM/7 TRIBANDER	849.95	CALL
TH-641A	2M 25W ALL-MODE	849.95	CALL
rs-790A	2M/70CM SATELLITE	1999.95	CALL
HF EQUIPMENT			
MODEL	DESCRIPTION	LIST	OURS
TS-140S	HF COMP GEN COV	949.95	CALL
TS-690S	HF/6M COMP GEN COV	1549.95	CALL
TS-450S	HF DELUXE COMP	1349.95	CALL
TS-450S/AT	HFDEL COMP TUNK	1549.95	CALL
TS-8505	HF 12V DEL DOS	1699.95	CALL

WE STOCK A FULL LINE OF ACCESSORIES FOR THE KENWOOD LINES, CALL FOR OUR DISCOUNTED PRICES! 1-800-TRU-HAMM

HF 12V DEL TUNA

HF THE DX MACHINES

ADVANCED ELECTRONIC APPLICATIONS

MODEL
ISOLOOP
ISOPOLE144
MM-3
PCB-88
PK-232MBX
PK-88

TS-850/AT

TS-950SDX

DESCRIPTION	LIST	OURS
14-30MHz HF ANTENNA	349.00	CALL
2M BASE VERTICAL	59.00	CALL
TRAINER/KEYER	189.00	CALL
IBM COMP. PLUG-IN BRD	179.00	CALL
ALL-MODE RTTY, CW	379.00	CALL
PACKET TNC 300/1200 BAND	139.00	CALL

1899.95

4499.95

CALL

CALL

MODEL	DESCRIPTION	LIST	OURS
RM-35M	POWSUP 19* RACK 25, 35AC	318.95	CALL
RM-50M	POWSUP 19" RACK 35, 50AC	354.95	CALL
RS-12A	POWSUP 12V, 9A CONT 12SUR	76.95	CALL
RS-12M	12V, 9 C 12S W METERS	104.95	CALL
RS-125	POWSUP 12V 7.5 10C SPKR	112.95	CALL
RS-20A	POWSUP 12V, 16 CON 20 SUR	121.95	CALL
RS-20M	POWSUP 12V 16C 20S W MET	144.95	CALL
RS-205	POWSUP 12V 16, 20C SPKR	138.95	CALL
RS-35A	POWSUP 12V, 25 CON 35 SUR	197.95	CALL
RS-35M	POWSUP 12V, 25C, 35S W MTR	204.95	CALL
RS-60A	POWSUP 12V, 35 CON 50 SUR	285.95	CALL
RS-50M	POWSUP 12V, 35C 50S W MET	314.95	CALL
RS-7A	POWSUP 12V 5A CON 7A SUR	68.95	CALL
VS-20M	16A, 20C MTR VOL/CUR CON	170.95	CALL
VS-35M	POWSUP 12V25C 35S MET VA	238.95	CALL
VS-50M	POWSUP 12V35C 50S MET VA	330.95	CALL

ICOM

IC-02AT	2M 5W 10MEM DTMF	409.00	CALL
IC-2GAT	2M 7W 15MEM DTMF	429.00	CALL
IC-2SAT	2M 2-5W DEL MICRO	439.00	CALL
IC-2SRA	2M/SCANNER HT	599.00	CALL
IC-24AT	2M/70CM DEL MICRO	499.95	CALL
IC-3SAT	220M 2-5W MICRO	449.00	CALL
IC-4SAT	70CM 2-5W MICRO	449.00	CALL
IC-4SRA	70CM/SCANNER HT	599.00	CALL
IC-4GAT	70CM 7W 15MEM DTMF	449.00	CALL
IC-W2A	2M/70CM DUAL MICRO	629.00	CALL
MOBILE VHF/L	JHF		
MODEL	DESCRIPTION	LIST	OURS
IC-229A	2M FM, 25W 20MEM	449.00	CALL
IC-229H	2M FM, 45W 20MEM	479.00	CALL
IC-3220A	2M/70CM 25W 40MEM	659.00	CALL
IC-3220H	2M/70CM 45W 40MEM	699.00	CALL
IC-2410	2M/70CM 45W DEL.	TBA	CALL
HF EQUIPMEN	T. The second second		
MODEL	DESCRIPTION	LIST	OURS
IC-728	HF COMPACT GEN COV	1092.00	CALL
IC-729	HF/6M COMP GEN COV	1412.00	CALL
IC-735	HF DELUXE COMPACT	1149.00	CALL
IC-751A	HF 12V BASE TXCR	1699.00	CALL
IC-765	HF DELUXE TNR,PS	3149.00	CALL
IC-781	HF DX'ERS DELIGHT	6149.00	CALL
	CHARLEST AND STREET, AND STREE		

WE STOCK A FULL LINE OF ACCESSORIES FOR THE ICOM LINES, CALL FOR OUR DISCOUNTED PRICES! 1-800-TRU-HAMM

DAIWA

MODEL	DESCRIPTION	LIST	OURS
CN101	METER 1.8-150 MHz 15/1.5K	100.00	CALL
CN103	140-525 MHz SWR/PWR METER	102.95	CALL
CN410M	3.5-150 MHz SWR/PWR MTR	85.00	CALL
CN460M	140-450 MHz SWR/PWR MTR	85.00	CALL
CN465	METER 140-450 MHz 15/75W	83.50	CALL
CN520	METER 1.8-60 MHz 200/2kW	88.00	CALL
NS660A	METER 1.8-150 MHz 30/3kW	159.50	CALL
NS660PA	METER 1.8-150 MHz 3kW	195.00	CALL
NS663BM	SWR METER BASE UNIT	177.97	CALL
NS663BN	METER 150-525 MHz 300W	167.65	CALL



MODEL DESCRIPTION ANT HF 10/15/20M 3 EL STAI A3S ANT HF 12/17M, 3 EL, BDB, STAI A3W5 A4S ANT HF TRIBANDER 10/15/20 ANT HF 80-10 WARD VERTICAL AP8 AR-10 TEN METER RINGO AR-2/70 2M/70CM BASE VERTICAL 220 MHz VERTICAL ARX-28 VHF 2M VERTICAL HF 20/15/10M VERTICAL AV3 AVS. ANT HF 80/40/20/15/10 VERITICAL HF 20/17/15/12/10 VERTICAL 7, 10, 14, 18, 21, 24, 28M VERTICAL

YAESU

111 00			
MODEL	DESCRIPTION	LIST	OURS
FT-411E	2M 2-5W 50MEM,CTCSS	405.00	CALL
FT-811	70CM 2-5W 50MEM	405.00	CALL
FT-470	2M/70CM 2-5W 50MEM	491.00	CALL
FT-26	2M-5W WITH/DTMS PAGING	349.00	CALL
FT-76	440MHz-5W WITH/DTMS PAGING	359.00	CALL
FT-415	2M 5W HT TXCR	409.00	CALL
FT-815	440 MHz 5W HT TXCR	439.00	CALL
FT-212RH	50W 2M COMPACT MOBILE	405.00	CALL
MOBILE VHF/U	IHF		
MODEL	DESCRIPTION	LIST	OURS
FT-290Ati	2M 25W ALL-MODE	610.00	CALL
FT-690RII	6M 10W ALL-MODE	752.00	CALL
FT-736R	2M/70CM 220//1.2 SAT	1922.00	CALL
FT-5200	2M/70CM DUAL BAND	749.00	CALL
FT-6200	70CM/1.2 DUAL BAND	899.00	CALL
FT-2400H	2M 50W,LCD,CTCSS	419.00	CALL
FT-790RII	70CM 25W ALL-MODE	681.00	CALL
HF EQUIPMENT	,		
MODEL	DESCRIPTION	LIST	OURS
FT-747GX	HF LGTWGT MOBILE	889.00	CALL
FT757GXII	HF COMP GEN COV	1089.00	CALL
FT-767GX	HF 2//220//70C TUNR	2299.00	CALL
FT-990	HF 12V DEL TUNR +	2399.00	CALL
FT-1000B	HF BASIC VERSION	3399.00	CALL
FT-1000D	HF QSL CATCHER!!	4399.00	CALL
FT-890AT	HF DEL MOBILE DOS	1529.00	CALL

WE STOCK A FULL LINE OF ACCESSORIES FOR THE YAESU LINES. CALL FOR OUR DISCOUNTED PRICES! 1-800-TRU-HAMM

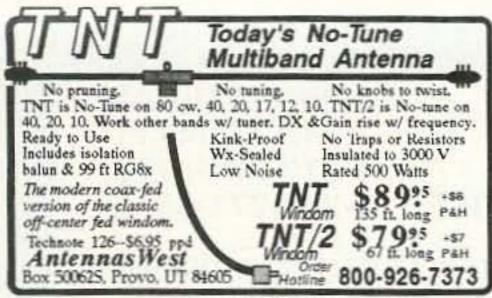
KANTRONICS

MODEL	DESCRIPTION	LIST
DATA ENGINEER	TNC SOFTWARE	49.95
CAM	CW/RTTY/PACKET/FAX TNC	319.95
PC-2	300/1200 BAUD PACKET TNC	169.95
(PC-2400	300/1200/2400 TNC	279.00
PC-4	DUAL PORT VHF PACKET TNC	279.00
	Education of the Control of the Cont	3474/6

MODEL	DESCRIPTION	LIST
2-117	144MHz AMP10WIN 170WOUT	319.0
2-217	144MHz AMP 2WIN 170WOUT	319.0
2-23	144MHz AMP 2WIN 30WOUT	133.0
2-317	144MHz AMP 30WIN 170WOUT	279.0
2-417	144MHz AMP 45WIN 170WOUT	279.0
2/70	DUAL 3-30W 2M/5-20W 440	239.0
2/70G	PREA 3-30W 2M/5-20W 440	269.0
3-112	220MHz 10WIN 120WOUT	319.0
3-211	220MHz 2WIN 110WOUT	319.0
3-22	220MHz AMP 2WIN 20WOUT	129.0
3-312	220MHz 30WIN 120WOUT	279.0
4-110	440MHz AMP 10WIN 100WOUT	368.0
4-310	440MHz AMP 30WIN 100WOUT	341.0
4-32	440MHz AMP 3WIN 20WOUT	178.0
RFC-2/70	DUALBAND AMP SWIN 25WOUT	269.0

	DIAMOND AN I	FININA	
IOOEL	DESCRIPTION	LIST	OURS
R-770H	2M/70CM 3/5 DB MOB ANT	54.95	CALL
FI-770FI	2M/70CM 3/5.5 DB MOB	54.95	CALL
X-100	100 M 1.5-60M 30/300/3kW	165.00	CALL
X-1000	1000 M 1.8-160(-1300)	275.00	CALL
X-200	200 M 1.8-200M 5/20/200W	125.00	CALL
X-400	400 M 140-525M 5/20/200W	145.00	CALL
X-600	600 M 1.8-60/140-525 200W	215.00	CALL
200A	2M/70CM B.3 H 6/8 DB	159.95	CALL
300	2M/70CM 6.5/9 DB	169.95	CALL
500A(N)	2M/70 8.3/11.7 DB	209.95	CALL
-500HNA	HD REPEATER VER X-500	254.95	CALL
50A	2M/70CM 5.6"H 4.5/7.2 DB	119.95	CALL
700	2M/70CM 24'H 9.3/13 DB	409.95	CALL

We Now Stock Rohn Tower 25 G & 45 G



CIRCLE 135 ON READER SERVICE CARD

CIRCLE 150 ON READER SERVICE CARD



MICROWAVE ANTENNAS



Loop Yagis, Power Dividers, Stacking Frames, Complete Array of 902, 910, 1269, 1296, 1691, 2304, 2401, 3456 MHz. For Tropo, EME, Weak Signal, OSCAR, ATV, Repeaters, WEFAX, Commercial point to point. Available in kit form or assembled and tested.

T. 1. 1. 1. 1. 1. 1. 1. 1. 1. 1. 1. 1. 1.		Production of the control of the con	The second second		
3333LYK	33el	loop Yagi Kit	902 MHz	18.5 dBi	\$ 95.00
2345LYK	45el	loop Yagi Kit	1296 MHz	21 dBi	\$ 95.00
2445LYK	45el	loop Yagi Kit	1269 MHz	21 dBi	\$ 95.00
1844LY	44el	loop Yagi (assem.)	1691 MHz	21 dBi	\$105.00
2355LYK	55el	Superlooper Kit	1296 MHz	22 dBi	\$108.00
1345 LYK	45el	loop Yagi Kit	2304 MHz	21 dBi	\$ 79.00
945LYK	45el	loop Yagi Kit	3456 MHz	21 dBi	\$ 79.00
		TANK IN COLUMN AND ADD			

Other models available. Call or write for catalog. DOWN EAST MICROWAVE

Now in stock- VHF & UHF Yagi's by Rutland Arrays

Bill Olson, W3HQT Box 2310, RR1 Troy, ME 04987

VISA

(207) 948-3741 FAX: (207) 948-5157



TODAY'S THE DAY

Stop Smoking.



American Heart Association

THIS MONTH'S GOODIE FROM THE CANDY STORE

RDC

YAESU FT-747GX UNDER \$659.90



Similar Savings On Yaesu, Astron, Kenwood, Hy-Gain, Alinco, Etc. All L.T.O. ASTRON RS20A

Over 9039 Ham Items in Stock, all Prices, Cash FOB Preston.
More Specials in HAM-ADS. Looking for Something not Listed?

Call Today (208) 852-0830
ROSS DISTRIBUTING COMPANY
78 S. State Street, Preston, ld. 83263

CIRCLE 254 ON READER SERVICE CARD

ORP EXCITER/TRANSMITTER

Hours Tue.-Fri. 9-6 - 9-2 Mondays. Closed Sat. & Sun.

Equip your station with the latest versions of low power (QRP) medium and short-wave exciter/transmitters built by Ryan Com-



munications. Built in the USA, these QRP transmitters represent the ultimate in quality and construction.

Features include: zener regulated crystal oscillator (HC/6U or HC 33/U user supplied)—Other types possible, tuned driver stage, 2N3019 PA stage with DOUBLE Pi Toroid output filter allowing no-tune broadband operation into 50 ohm load or antenna, 75-2 to 2½ watts RF output at 10-16 VDC respectively. Reverse polarity protection. On board crystal socket. Mating terminals supplied. Silver mica capacitors used in tuned circuits. 2"x4"x1/16" G-10 circuit board. One year factory warranty. Comprehensive manual.

Fully assembled—just add battery or power supply, crystal, key and antenna for instant land, mobile or marine operation.

Meter Band:		Special	Introductory Price
SW1-160M	(1.8-2.0		\$34.95
SW1-80/75M	(3.5-4.0	Mhz)	\$26.95
SW1-40M	(7.0-7.5	Mhz)	\$24.95
SW1-30M	THE SHEET HAS BUILDING ST	5 Mhz)	\$23.95

To order: Specify meter band desired and include check or money order for correct amount. Also include \$2.50 (Foreign orders add 20%) for shipping and handling. PA residents add 6% sales tax to price of unit(s).

RYAN COMMUNICATIONS,

Box 111E Camelot Rd., Portersville, PA 16051, USA (412) 368-3859

BATTERIES

You've bought our replacement batteries before...
NOW YOU CAN BUY DIRECT FROM US, THE MANUFACTURER!



ICOM

CM2, BP2 7.2v @ 500 MAH CM5, BP5 10.8v @ 500 MAH

SUPER

7S 13.2v @ 1200 MAH 8S 9.6v @ 1200 MAH (base charge only—1" longer) ICOM CHARGERS AVAILABLE

FOR THE MONTH OF SEPTEMBER

10% OFF


ON ALL KENWOOD
REPLACEMENT
BATTERY PACKS ONLY



KENWOOD PB-3 7.2 v @ 1200 MAh

Look for October's Special of the Month.

Monthly discounts applicable to End-users ONLY.



CUSTOM MADE BATTERY PACKS & INSERTS

Made to your specifications Introductory Offer!

KENWOOD INSERTS

PB-25 PB-21 PB-26 PB-24 ICOM INSERTS

BP-3 BP-7 BP-5 BP-8







NYS residents add 81/4 % sales tax. Add \$3.50 for postage and handling.



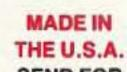
SOURCE FOR ALL YOUR COMMUNICATION
BATTERY REPLACEMENT NEEDS.

W & W ASSUCIATES

29-11 Parsons Boulevard, Flushing, N.Y. 11354

WORLD WIDE DISTRIBUTORSHIPS AVAILABLE. PLEASE INQUIRE.

In U.S. & Canada Call Toll Free (800) 221-0732 • IN NYS (718) 961-2103 • Telex: 51060 16795 • FAX: (718) 461-1978



SEND FOR FREE CATALOG AND PRICE LIST

CIRCLE 191 ON READER SERVICE CARD

FEEDBACK

In our continuing effort to present the best in amateur radio features and columns, we recognize the need to go directly to the source-you, the reader. Articles and columns are assigned feedback numbers, which appear on each article/column and are also listed here. These numbers correspond to those on the feedback card opposide this page. On the card, please check the box which honestly represents your opinion of each article or column.

Do we really read the feedback cards? You bet! The results are tabulated each month, and the editors take a good, hard look at what you do and don't like. To show our appreciation, we draw one feedback card each month and award the lucky winner a free one-year subscription (or extension) to 73.

To save on postage, why not fill out the Product Report card and the Feedback card and put them in an envelope? Toss in a damning or praising letter to the editor while you're at it. You can alos enter your QSL in our QSL of the Month contest. All for the low, low price of 29 cents!

- Never Say Die
- Letters
- QRX
- The Raser
- My Longwire Antenna
- Wideband RF Baluns
- NiCd Restorer/Charger
- Review: The Comet CX-224
- High Performance 2 Meter Yagi
- Common Audio and Speaker Bus
- Review: The MAX System 5-Element Quad
- **New Products**
- ATV Transmitter, Part II
- Review: The "Super Guy" Tower Guy
- Updates
- A Simple Rooftop Vertical
- Ask Kaboom
- ATV 18
- RTTY Loop 19
- Homing In
- Hamsats
- Circuits
- Hams with Class
- Packet & Computers
- Above and Beyond
- QRP 26
- Ham Help
- 73 International
- Special Events
- Dealer Directory
- Barter 'n' Buy
- Random Output
- Propagation

Don't Miss an Issue!

See Aug. 73, page 72 for details.

\$29.95/yr. US \$45.00/year Foreign Air Mail

VISA / MC 800-524-9285 FAX 415-726-0118



SPREAD SPECTRUM SCENE

P.O. BOX 2199, El Granada, CA 94018-2199

CIRCLE 97 ON READER SERVICE CARD

\$1,995

\$2,195

\$349

S-1325

* Dual Trace

* 6" CRT

TV Sync

1mV Sensitivity

X-Y Operation

Call



FAX (613) 345-7264 • Phone (613) 345-1537

CIRCLE 242 ON READER SERVICE CARD

TO ORDER

CALL TOLL FREE

1-800-292-7711

1-800-445-3201 (Can.)

48 HOUR SHIPPING

VC-6023 - 20MHz, 20MS/s

VC-6024 - 50MHz. 20MS/s

VC-6025 - 50MHz, 20MS/s

VC-6045 - 100MHz, 40MS/s

VC-6145 - 100MHz, 100MS/s

comfort of analog and the power to digital

Hitachi RSO Series

(Portable Real-time Digital Storage Oscilloscopes)

RSO's from Hitachi feature roll mode, averaging, save

memory, smoothing, interpolation, pretriggering, cursor measurements. These scopes enable more accurate,

simplier observation of complex waveforms, in addition to such functions as hardcopy via a plotter interface and

waveform transfer via the RS-232C interface. Enjoy the

25MHz Elenco Oscilloscope

ELENCO & HITACHI PRODUCTS AT DISCOUNT PRICES

SPECIAL BUY V-212 - 20MHz Scope \$409

Hitachi Portable Scopes DC to 50MHz, 2-Channel, DC offset function, Atternate magnifier function

V-525 - CRT Readout, Cursor Meas.	\$995
V-523 - Delayed Sweep	\$975
V-522 - Basic Model	\$875
V-422 - 40MHz	\$775
V-223 - 20MHz delayed sweep	\$695
V-222 - 20MHz deluxe	\$625

PRICE BREAKTHRU


20MHz Digital Storage Oscilloscope Analog/Digital Scope DS203 2K word per channel memory 10MS/s sampling rate \$775 State-of-art technology

Includes probes S-1360 60MHz Delay Sweep \$775 HITACHI COMPACT SERIES SCOPES

This series provides many new functions such as CRT Readout, Cursor measurements (V-1085/1065A/665A), Frequency Ctr. (V-1065), Sweeptime Autoranging, Dalayed sweep and Topper Lock using a 6-inch CRT You don't feel the compactness in terms of performance and operation

V-660 - 60MHz, Dual Trace	\$1,149
V-665A - 60MHz, DT, w/cursor	\$1,345
V-1060 - 100MHz, Dual Trace	\$1,395
V-1065A - 100MHz, DT, w/cursor	\$1,649
V-1085 - 100MHz, QT, w/cursor	\$1,995
V-1100A - 100MHz, Quad Trace	\$2,195
V-1150 - 150MHz, Quad Trace	\$2.695

Elenco 40MHz Dual Trace



 X-Y Operation Includes (2) 1x, 10x Probes

All scopes include probes, schematics, operators manual and 3 year (2 yrs for Elenco scopes) world wide warranty on parts & labor. Many accessories available for all Hitachi scopes. Call or write for complete specifications on these and many other fine oscilloscopes. 1x, 10x Scope Probes: P-1 65MHz \$17.95, P-2 100MHz \$21.95

B + K TEST EQUIPMENT All Models Available

Call for special price



(2) 1x, 10x Probes included



HT-200 \$44.95 Tells you it VHS head is defective OF WORR A must for VCR work

COMPUTER INTERFACE TRAINER \$139.95

Convert your IBM PC/XT or compatible

Color Convergence Generator SG-250 \$89.95

Kit \$69.95 Finest in the industry


10 rock steady patterns RF & Video output

Digital Capacitance Meter CM-1550B \$58.95



9 Ranges 1pt-20.000utd 5% basic accy Zero control w/ Case Big 1" Display





Big 1" Display



Digital LCR Meter LC-1801 \$125 Measures Colls 1uH-200H Caps 1pt 200ut Res. 01-20M



Multimeter with Capacitance &

XP-620

2 to 15V @ 1A.

-2 to -15V @ 1A

Kit \$50

Transistor Tester \$55 CM-1500B Reads Volts, Ohms Current, Capacitors. Transistors and Diodes / with case

computer into a trainer

XK-450

FLUKE MULTIMETERS (All Models Available Call) Scopemeters

Model 93 70 Series Model 95 \$1,395.00 Model 70II \$65.00 Model 97 \$1,695.00 Model 771 \$145.00 \$169.00 10 Series Model 79II Model 10 \$62.95 80 Series \$289.00 \$79.95 Model 12 Model 87

XP-580 Quad Power Supply

\$69.95 2-20V @ 2A 12V @ 1A 5V @ 3A -5V @ 5A

Fully regulated and short circuit protected

GF-8016 Function Generator

Assembled \$75

Triple Power Supply

(or 4 to 30V @ 1A) All the desired features for doing experiments. Features short circuit protection, all supplies

#9600

Function Generator

AM/FM Transistor Radio Kit with Training Course

> \$26.95 14 Transistors + 5 Diodes Makes a great school project



Digit Multimeter M-700T \$135 05% DC Accuracy

1% Resistance

Data Hold

with Freq Counter

True RMS 4 1/2

\$249 \$28.95



Sine, Square, Triangle Pulse, Ramp, .2 to 2MHz Freq Counter, 1 - 10MHz int/Ext operation GF-8015 without Freq. Meter \$179

Learn to Build and Program Computers with this Kit includes. All Parts, Assembly and Lesson Manual Model



similar machine language as IBM PC.

WE WILL NOT BE UNDERSOLD

UPS SHIPPING 48 STATES 5

OTHERS CALL

IL RES 2 5 . TAX -53 mon 510 mae-

Micro Master trainer teaches you to write into RAMs.

ROMs and run a 8085 microprocessor, which uses

MM-8000 \$129.00

Starting from scratch you build a complete system. Our

SG-9000 \$129 SG-9500 w/ Digital Display &



Provides sine, triangle, square

Wide Band Signal

wave from 1Hz to 1MHz

AM or FM capability

Generators

RF Freq 100K-450MHz AM Modulation of IKHz Variable RF output 150 MHz built-in Counter \$249

C&S SALES INC.

1245 ROSEWOOD, DEERFIELD, IL 60015

FAX 708-520-0085 • (708) 541-0710

LASER KITS

Model AM/FM 108

Build your own laser. This great kit includes all parts needed to build a class II laser. Safe to use, output is under one milliwatt. Kit includes a new He Ne 1 125 dia x 5.75° long laser tube. Comes with building instructions, schematic and all parts

Model LK-1 \$79.95

Specifications LK-1 input voltage 12VDC @ 1.25 amp Output voltage 2-3KV @ 3-4 5MA 6-8KV Trigger voltage 1 milliwatt Laser power helium - neon Laser tube type Laser tube size 1.125" dia x 5.75" long



Mirror & Motor Kit

This unique kit allows you to project laser patterns on the ceiling or walls. You change the patterns by varying the speed of the motors. The kit comes complete with 2 motors, 2 front surface mirrors, 2 motor brackets and 1 power rheostal control to vary speed of the motor

Model LM-1 \$19.95



15 DAY MONEY BACK GUARANTEE 2 YEAR WARRANTY WRITE FOR FREE CATALOG

CIRCLE 180 ON READER SERVICE CARD

73 Amateur Radio Today • September, 1992 17

My Longwire Antenna

Cheap, no-fuss and it's got gain!

by Dean Frazier NH6XK

There are instances when a ham wants propagation in several general directions, with gain, on more than two or three bands, to take advantage of different propagation conditions at different times of day. Living in Hawaii, almost all of my HF work is off-island DX, across water, for very long hauls. It is very enjoyable to be able to operate all bands through the day and into the night as each band "comes in" and subsequently "goes dead"-early morning 20 meters to Africa/Europe; 10 meters in the day to the U.S. mainland, VK-land, and Asia; 12, 15, and 17 to Oceania; 20 again to South America, as well as 15 meters, in the afternoon; 30 meter CW in the evening to almost anywhere; 40 meters in the evening to VK, ZL, and the U.S. mainland; and 80 meters also to the big "Big Island."

My longwire puts signals on all of these bands, just about centered in each of the directions I wish to propagate. It's a cheap, nofuss antenna (it's a piece of wire!), and it's got gain.

The Longwire

My end-fed longwire runs 414 feet eastwest, and averages 20 or so feet above the ground, a modest setup indeed. But, contrary to what all the books say, I don't experience RF in the shack, as would be expected from an unbalanced antenna, but this is probably because of the way I feed it.

The radio output, either direct or through my linear (after low-pass filtering), runs through a simple random wire tuner (L/C "Box"), and then out the window for about 100 feet on RG8 coax. The antenna, covered with #12 wire PVC, takes off from the center conductor of the coax, and terminates in an insulator which is tied off to a bush, with nylon line. The antenna starts at the rear peak of the house, crosses the backyard in the clear, and then disappears into a forest to the east. Fully three-quarters of the antenna is literally "buried" in the forest, which slopes down into a rather deep gulch. I consistently receive amazing signal reports from the U.S. mainland and South America.

The coax itself is air RF choked at both ends, just past the random wire tuner and just before the feed point, with six turns of the coax wrapped tightly to a diameter of six inches, taped together. I clamp quarter-wave counterpoise wires for all of the bands to the braid side of the coax at the feedpoint, and fan the wires out on the roof.

In the directions of the primary lobes of the antenna, it beats my dipoles, my R5, and horizontal-half-wave inductively-loaded "baby" loops. And it's inconspicuous—tow-

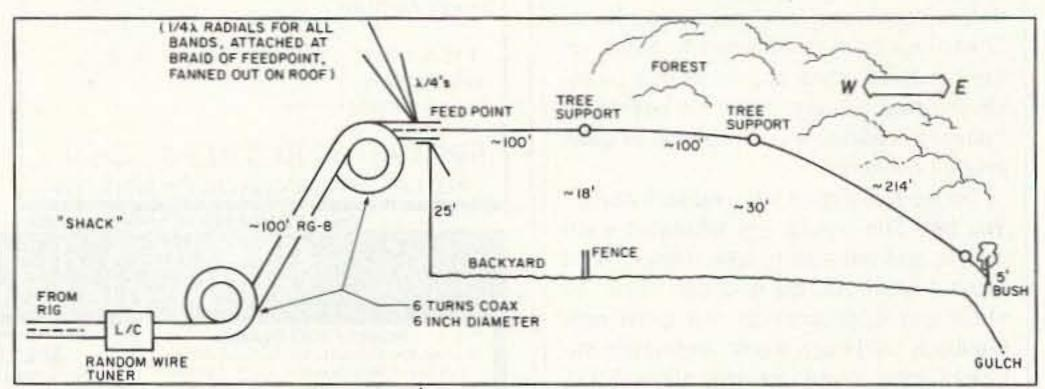


Figure. NH6XK's longwire antenna (414' east-west).

ers/beams etc. are not allowed in the planned community on Oahu where I live. On 10 meters, for example, when the background noise level is very high, as it is now as Cycle 22 takes a swan dive and few stations are heard, I have been told by hams on the mainland that my S9+ signal is a "real crusher."

With a wire this long, the antenna impedance will be on the order of 500 to 600 ohms at average heights above ground. This presents a mismatch of about 10- or 12-to-one at the radio. But via the tuner in my TS-440S (balun about 3 or 4 to 1) and the L/C box itself (another 3 or 4 to 1), the mismatch is easily compensated for, e.g., 3:1 x 4:1 = 12:1.

Pertinent data concerning my antenna is given in the sidebar.

Recall that a gain of 3 dB is equivalent to doubling your power; 6 dB gain is a double-double, i.e., 100 watts becomes 400 watts; and a 9 dB gain is a double-triple, or 800 watts equivalent for 100 watts.

You don't need this much wire (414 feet) to realize gains; I just happen to be fortunate enough to be able to put out this much. Even a modest 68 feet will give you some gain over a dipole, and access to four bands.

Here are longwire lengths which I have

tried, with their expected performance:

Length	Bands Covered	Gain (dBd)
(Feet)	(Meters)	on 20 Meters
68	10, 15, 20, 40	1/2
137	10, 12, 15, 17, 20, 30, 40, 80	1-1/2
206	10, 12, 15, 17, 20, 30, 40, 80	2
275	10, 12, 15, 17, 20, 30, 40, 80, 160	3
372	10, 12, 15, 17, 20, 30, 40, 80, 160	4-1/2
414	10, 12, 15, 17, 20, 30, 40, 80, 160	5

NOTE: Gains will be in excess of these figures on higher frequency bands—as you have more waves on the wire, the shorter the wavelength. The converse is true of lower frequency bands.

The Figure shows how I have set up my longwire.

The bottom line is that if you are looking for a simple antenna which will cover all the bands, costs next to nothing to make, and has gain and directionability, a simple longwire may be hard to match, except by two of them (called a rhombic), of course. And there's no need to be put off by admonishments that you'll get "RF in the shack"—just choke off antenna currents as described.

If you've never tried a longwire, you have missed an opportunity to discover how simple and inexpensive an antenna can be, and still be very, very effective.

	N	IH6XK's Longwire Ant	enna	
Band Meters	Number of Full Waves on Wire	Horizontal Angle Of Major Lobes, From Wire Axis, Degrees	Radiation Angle, Degrees	Gain dBd
10	12	15	18	9
12	10-1/2	16	23	8
15	9	17	27	7
17	7-1/2	18	30	6
20	6	20	30	5
30	4-1/2	22	30	4
40	3	28	30	3
80	1-1/2	42	30	2
160	7/8	57	30	1

Courteous Service - Discount Prices - Fast Shipping

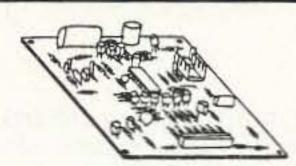
Mail Order Electronic Parts And Supplies

P.O. Box 567 • Van Nuys, CA 91408

PIEZO ELEMENT


3 Wire Piezo Element. Taiyo Yuden Co. # CB35BBKR4. Self-excited piezo electric diaphram. 1.40" diameter x 0.021" thick. Resonant resistance: 400 ohms. 5" color-coded leads. CAT# PE-12 \$1.00 each • 10 for \$8.50 100 for \$65.00

MOTOR SPEED CONTROL AND TIMER



With a minimum of external wiring, this PC board will control the speed and duration of a 120 Vac motor or other load up to 300 watts. When activated, motor will operate for 10, 20 or 40 minutes or continuously at high, medium or low speed. To simplify hook-up we recommend using our membrane keypad, CAT# KPM-12 which, with slight modification, works well with this device, Instructions included. CAT# MSC-5 \$3.00 each


DIGITAL VOICE MODULE



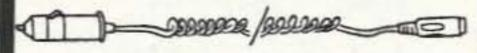
Ming# DVM-108. Digital recording moduleespecially suited for reproducing verbal messages. Ideal for HAM contesting, memo recorder, verbal alarm system etc. Requires a minimum of external wiring. Up to 8 different phrase channels. Built-in 200 mW audio amp. 1 Mega-bit of DRAM memory, for up to 32 seconds of recording. Condenser or dynamic mike input. Board size: 3 3/4" X 2" X 1" high. Includes memory chips which require installation. Microphone and other external components not included. CAT# DVM-108 \$25.00 each

12 VDC STEPPER MOTOR

Airpax# A83712-M1 12 Vdc, 36 ohm coil, 15 degree/step. 2.25° dia, X 0.95° thick. 0.25" shaft X 0.6" long. CAT# SMT-9 \$6.00 each



Car Lighter Coil Cord



Automotive cigar lighter plug with replaceable 5 amp fuse. Quality, retractable coil cord extends to approximately 6 feet. Terminates with a 5 pin DIN plug which can be cut-off. Ideal for battery charger or running 12 Volt devices from a car battery. CAT# CLP-18 10 for \$12.50

TOLL FREE ORDER LINES 1-800-826-5432

TERMS: Minimum order \$10.00. Shipping and handling for the 48 continental U.S.A. \$3.50 per order. All others including AK, HL PR or Canada must pay full shipping. All orders delivered in CALIFORNIA must include state sales tax (7.25%, 7.5%, 7.75%, 8.25% 8.5%). Quantities Limited. NO C.O.D. Prices subject to change w/out notice.

Call or Write For Our FREE 64 Page Catalog (Outside The U.S.A. Send \$2.00 Postage) ALL ELECTRONICS CORP.

P.O. Box 567 • Van Nuvs. CA • 91408



The Texas BugCatcher

HF Mobile Antenna System

- Hi Q air-wound coils
- . Minimum SWR excellent performance on all HF bands
- · Easy assembly to meet almost any configuration
- Fits standard 3/8-24 SAE mounts
- Various length base masts & whips

SEND FOR A FREE BROCHURE!

Henry Allen WB5TYD 800-LUV-BUG-1 Toll Free order line 903-527-4163 For Information

GLA Systems PO Box 425 Caddo Mills, TX 75135

New! 146/220/446 MHz MOBILE TRIBANDER!

The first VHF/UHF Tribander with gain!

GAIN: 146 MHz 2.15dB 222 MHz 3.2dB 446 MHz 5.5dB

Designed for use with the Kenwood TM-741A and Icom IC-901A

Triplexer also available!

CIRCLE 124 ON READER SERVICE CARD

Contact Your Advertisers Easily, Use Your Reader Service Card

MULTIPLE CONTROL HEADS! HF SSB TRANSCEIVER

Most hams would never subject our SG-2000 all frequency HF transceiver to the kind of extreme conditions we designed it for. You'd likely be satisfied having 150 watt output, 644 ITU channels, 100 user defined (bam) frequencies in memory plus a direct entry VFO with 10 Hz stability, full frequency coverage, CW with sidetone and a superb 2:1 IF shape factor. Features such as FCC Type Approval, made with pride in America, direct Weatherfax support, up to 8 control beads and full performance from -22F to +140F might seem a bit extreme and for under \$2000. But if you've ever chewed the rag on 20 meters in a Force 9 Artic gale, you'll appreciate that there's a difference between extreme performance and performance in the extremes.

EXTREME PERFORMANCE



Wideband RF Baluns

A practical guide to the perfect match.

by Carl Markle K8IHQ

A few years know that many articles have appeared in various magazines and publications describing balun RF transformers. Much of this material has been written with very little practical applications information. Most articles either contain just enough information to allow the reader to construct (monkey see, monkey do), or go to the other extreme and include involved mathematical and theoretical explanations. Most readers want middle-of-the-road information with appropriate references to answer the more technical or application-type questions.

This article will answer some of the basic questions: What is a balun transformer? When does an application require a balun? How do you construct an efficient balun transformer? Where can you purchase component parts? I will also provide cost, performance, and technical information.

What is a Balun?

The word balun is an acronym describing a transformer. The letters "bal-un" stand for balanced-to-unbalanced impedance matching. This is to say that either the balanced or unbalanced windings may be used for input or output; the device will match unbalanced-to-balanced or balanced-to-unbalanced devices. Applications might include coax-to-ladder line, antenna arrays, and multiband antenna systems. The ratio required for a given application can be from 1:1 up to 1:16.

When to Use Baluns

The most obvious use is in matching a 50 or 75 ohm coax transmission line to an antenna system. This is especially true if it is a multiband antenna system.

One example is when connecting to a center-fed dipole antenna with a 1:1 ratio balun. Both sides of the dipole will provide equal half-power RF lobes, thus providing an undistorted figure-eight pattern. The second advantage of the unbalanced-to-balanced match in this situation is minimization of the TVI interference caused by the radiation of the coax shield instead of the dipole antenna. You will also notice that the SWR meter will start telling the truth about the actual standing waves present on the coax. Regardless of what is said, a low SWR is desirable because

it ensures against high RF voltage breakdown on the coax line. It also gets all the RF power to the radiating antenna system, not allowing the feedline to radiate. In the chapter listing coax cable losses, *The ARRL An*tenna Handbook explains that the foam-type coax cable has very low breakdown voltages, which is not the case with the solid types. Some of these values are as low as 600 volts.

When using baluns at low frequencies, from 1.8 through 7.0 MHz, it is obvious that a coax-type balun would be physically very large and heavy and not practical. The second type of balun to be considered is the airwound type. Because of the large number of turns required, it too would be a very poor choice. The most practical choice to cover this frequency spectrum is a ferrite or iron core wideband RF transformer. This core could be either a rod or the toroidal type. These types of baluns are the most practical type of matching device for transmitting uses to match the antenna to the transmission line. This is particularly true when multiband, i.e. 160, 80, 40 meter operation, is anticipated. It would be quite difficult, if not impossible, to mount an antenna tuner beThe remote tuning system would be expensive and very difficult to use because it would require retuning on each band before using. The wideband RF balun transformer is the most practical solution to this problem.

When selecting an appropriate core, consider its A_L factor (the inductance index) since the higher the A_L, the less the number of turns that are required to provide the inductance necessary at 1.8 MHz. Again, the use of a rod or toroidal core is a matter of the builder's choice. I chose the iron toroidal cores over the ferrite rod and toroidal types. The T-200-2 (2" o.d.) type of iron core is a good choice because it has an inductance index (A_L) of 49 and a permeability (μ) of 10.. With 14 turns of AWG14 magnet wire, the center resonant point falls into approximately 3.5 MHz, where 10 turns falls in at about 15 MHz.

The difference between iron and ferrite is usually only two turns, and certainly not a good trade-off in favor of ferrite. I discourage using ferrite because tests have proved that if high SWR occurs, heating of the core will also occur. High power core saturation can also cause heating of the core. If heating

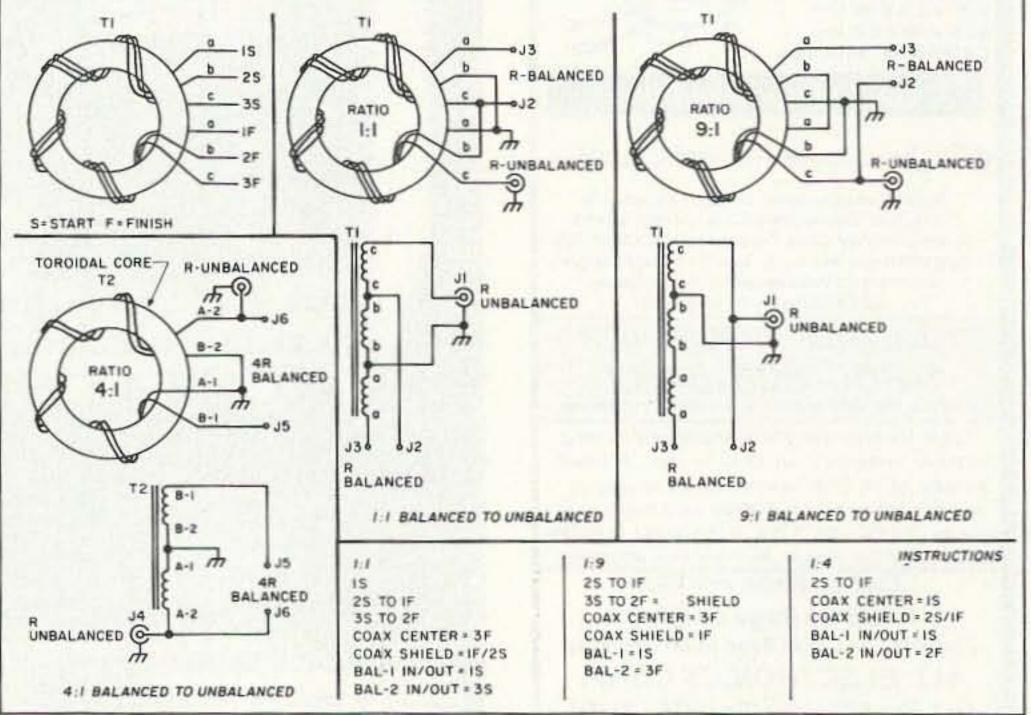


Figure 1. Balun winding instructions.

WE SHIP WORLDWIDE

ectronics Corp.

Your one source for all Radio Equipment!

For the best buys in town call: 212-925-7000 Los Precios Mas Bajos en Nueva York WE SHIP WORLDWIDE!



Lewis W2BIE, Kitty WA2BAP, Jan KB2RV Specialist in RADIOS; Business marine aviation, ham radios and scanners.

CONTACT US FOR THE LATEST IN BUSINESS AND HAM RADIOS, SHORTWAVE RECEIVERS & SCANNERS, MOTOROLLA, YAESU, ICOM, KENWOOD, MAXON, SONY, ETC.

PDRSI

belts- in stock

ONV Safety



IC-R71A, 751A, 781, 229H, R-7000, IC-765, IC-726, 3230H, 729 &728, IC-901, R-7100, IC-2410A/2500A, R-1, R-72, R-100, P2/P4AT



ANTENNAS A-S, AES, Cushcraft, Hy-Gain, Hustler, KLM, METZ, Urban, MODUBLOX, TONNA, Butternut, Multi-Band

TS450S/AT, R-5000, TS-850S, TM 241/A/ 441A, TR-751A, Kenwood Service Repair, TS140S, TS690S, RZ-1, TS-790A, TS950SD, TH-78A, TH28/48A, TM-941A, TM-741A. TM-732A, TM-641A

MARINE RADIOS ICOM M7, M11, M56, M700TY, M800 AVIATION PORTABLE ICOM A-21 MOTOROLLA MARINE KING KX 99

GEOCHRON

World Time Indicators

Amplifiers & 5/8 \ HT Gain

VoCom/Mirage/Alinco

Antennas IN STOCK

G&G ELECTRONICS ART1.

Air Disk, SWL, Morse Coach

anasonic

Shortwave Radios/Marine

Budwig ANT. Products

AOR-AR900, 1000, 2500, 2800. FLUKE 77, 83, 85, 87 Multimeters | 3000-wide range scanners



IC-H16/U16 IC-W2A

FT411E-811-911 IC02AT/2SRA FTH-2008/7008 IC2/4GAT/24AT IC-A21/U16

KITTY SAYS: WE ARE NOW OPEN 7 DAYS A WEEK.

Saturday 10-5pm/Sunday 11-2pm

Come to Barry's for the best buys in town

YAESU

FT-767GX, FT-890, FT-747GX, FT-990,

FT-5200, FT-2400, FT-470, FT-411E

YAESU ICOM

FT-23R/26/76 IC2/3/4SAT

FRG-8800, FT-736R, FT-1000D, FT-415/815

Monday-Friday 9 to 6:00 PM

MOTOROLA RADIUS COMMERCIAL RADIOS

AUTHORIZED

SONY

DEALER

DIGITAL FREQUENCY COUNTERS

OPTOELECTRONICS model 1300 H/A, 0-1300MHz

2300, 2210 H, 0-2200 MHz, 2600H, UTC-3000, 2810

Long-range Wireless

MOTOROLA

Landmobile HT's ICOM: U16, H16, V100, U400 MAXON, MOTOROLA, YAESU: FTH 2008/7008 UNIDEN, REGENCY, KING. MARINE ICOM: M7, M56, M700 AVIATION ICOM: A21 H.T., TAD



TH-78A FT-470


AMPLIFIERS

STOCKED:

RF Concepts

Mirage

TE Systems



CES + CONNECT SYSTEMS (CSI) Private Patch V, Duplex 8200 CS800

Simplex Autopatch SDI-50 will patch FM Transceiver to your telephone. Great for patching calls from cities to remote areas. Simple to use. SDI-50

TUNERS STOCKED: NYE MBV-A 3 Kilowatt Tuner



Covercraft/Coaxseal Stocked SHORTWAVE RECEIVERS STOCKED

MOTOROLA AUTHORIZED DEALER KACHINA COMMUNICATIONS DEALER

MFJ-1274, MFJ-1224, AEA PK-88, MFJ-1278T, PK-232 MBX W/FAX, DRSI PRODUCTS

Wide selection of SW & Amateur

Publications

VoCom/Mirage/TE SYSTEMS Computer Interfaces Stocked: MFJ-1270B,

190 12 DAIWA

& HAM REPEATERS STOCKED. WRITE FOR QUOTES

COMMERCIAL

Kantronics KAM, KPC II, KPC IV, Data Engine, DVR 2.2, KPC-3

Radios for Business, Gov't, 2-way, etc. Stocked & Serviced,

Call for Great Prices!

COMET ANTENNAS STOCKED

We stock: AEA, ARRL, Ameco, Ameritron, Antenna Specialists, Astatic,

Astron, B&K, Belden, Bencher, Bird, Butternut, CES, Cushcraft, Daiwa,

Elmac, Henry, Heil, Hustler, Hy-Gain, Icom, KLM, Kantronics, Larsen, MFJ, Mirage, Nye, Palomar, RF Products, Shure, Tempo, TUBES,

Yaesu, Vibroflex, Duplexers, Repeaters, Scanners, Radio Publications,

HEIL EQUIPMENT IN STOCK

for cellular and regular phones, \$299.00 each

MHz), Isoloop.

Telephone scramblers

Phillips DC-777 FM, MW, LW, SW Cassette Car Stereo

Alpha Delta **Products** Stocked **AEA** Isopoles (144, 220, 440 EIMAC 3-500Z 572B, 6JS6C 12BY7A & 6146B

BIRD Wattmeters & Elements In Stock



Telephone for export in stock BENCHER PADDLES. BALUNS, LOW PASS FILTERS

IN STOCK MIRAGE AMPLIFIERS **ASTRON POWER SUPPLIES** Belden Wire & Cable, Int'l Wire

OPTO KEYERS STOCKED

JRC NRD-525. JST135,

NRD-535D

STANDARD. Hy-Gain Towers

will be shipped direct to you FREE of shipping cost.

IIX Towers, Antennas, Mobile Radio mounts stocked. Call.

AMERITRON AUTHORIZED DEALER

MAIL ALL ORDERS TO: BARRY ELECTRONICS CORP., 512 BROADWAY, NEW YORK CITY, NY 10012 (FOUR BLOCKS NORTH OF CANAL ST., BETWEEN SPRING AND BROOME ST.)

LARGEST STOCKING HAM DEALER **New York City's** COMPLETE REPAIR LAB ON PREMISES

"Aqui Se Habla Espanol"

BARRY INTERNATIONAL TELEX 12-7670

Monday-Friday 9 A.M to 6:00 P.M. Saturday & Sunday 10 A.M. to 5 P.M. (Free Parking)

IRT/LEX-"Spring St. Station". Subways: BMT-"Prince St. Station". IND-"F" Train-Bwy Station" Bus: Broadway #6 to Spring St. Path-9th St./6th Ave. Station.

COMMERCIAL RADIOS STOCKED: ICOM, Motorola, MAXON, Standard, Yaesu. We serve municipalities, businesses, Civil Defense, etc. Portables, mobiles, bases, repeaters...

ALL SALES FINAL

Technical help offered upon purchase

WE NOW STOCK COMMERCIAL COMMUNICATIONS SYSTEMS HAM DEALER INQUIRES INVITED PHONE IN YOUR ORDER & BE REIMBURSED COMMERCIAL RADIOS stocked & serviced on premises. Amateur Radio Courses Given On Our Premises, Call Export Orders Shipped immediately. TELEX 12-7670

FAX: 212-925-7001

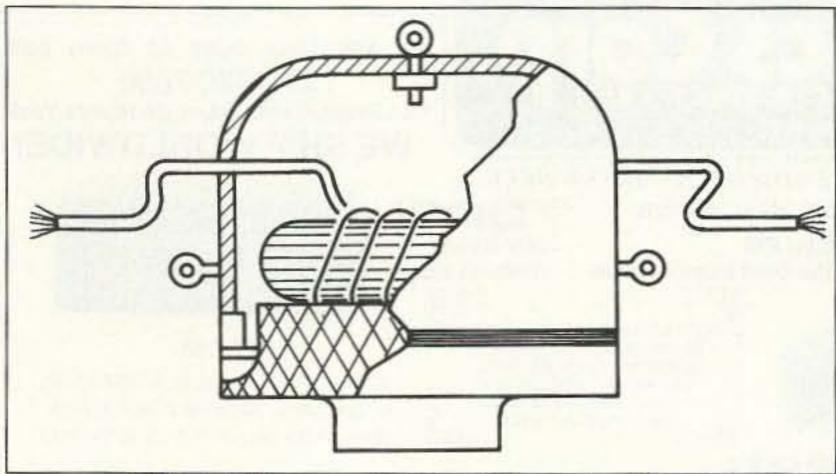


Figure 2. Cutaway drawing of the complete balun.

occurs on an iron powder core, the core will recover after cooling, whereas the ferrite will change A_L(μ) and not ever recover. Another consideration is that ferrite is very fragile and is prone to break if physically stressed (dropped to the ground during installation or damaged by a storm). Even water build-up can damage or fracture the core if it freezes in cold weather. Hairline cracks, visually hard to detect, can cause considerable performance problems. Also, note that ferrite is electrically a nonlinear material, very unlike the linear powdered iron cores. In general, I feel that ferrite should not be used for outdoor or transmitting applications.

Again, when to use baluns depends on the application. Practical winding ratios are 1:1, 1:2, 1:4, 1:6 and 1:9. If a ratio of 1:16 is needed, two 1:4 devices should be used. Table 1 lists some situations where baluns are necessary.

I highly recommend using these balun transformers to match line-to-load impedance differences (high SWR) over the 1:1 through 1:9 range if you expect maximum efficiency and power transfer. The second consideration is that unbalanced lines/loads can be matched to balanced lines/loads over a broad frequency range without tuning out the impedance differences which usually exist over a broad frequency range in a high Q situation. Since the balun is a low Q broadband device, there will be no large impedance differences caused by the change of frequency. This subject has been covered in many ham magazine articles.

In comparing the use of toroidal baluns from 14-50 MHz, the only construction difference is that 10 turns of AWG14 are required, although 14 turns would not be objectionable up to 30 MHz. The 10 turns of AWG14 enameled magnet wire on a T-200-2 (µ=10) core provides a center frequency of approximately 15 MHz. Of course, this is what is desired for 80 through 10 meters, the bands of most interest. This is the ideal balun to be used to match 50/75 coax to a 136'l off-center-fed multiband Windom antenna. Complete coverage on 80, 40, 20, and 10 meters can be used without an antenna tuner. Multiband quad-driven elements can be driven from one balun, thus making only one coax cable necessary to feed the system.

Don't forget that 50-ohm coax is usually fed through a short Q-section of 75-ohm coax to form a single frequency 1:2 balun for quad and delta loop antenna designs. Use of a 1:4 balun to feed all driven loop elements at once will re-

sult in no coax balun and a single coax feedline.

Multiband verticals can be made that don't require tuning when using a toroidal balun. Windings can be made to make unbal-unbal configurations useful in feeding verticals with multiband capability built in.

How to Build It

How is always the place where the true amateurs and the appliance operators separate. Most appliance operators will become ham operators sooner or later. The idea is that practical, easy-to-follow instructions, reasonable cost, and readily available materials must be used to encourage construction attempts by inexperienced hams. They must have the fear of failure reduced to a minimum. That is the objective of this article. This project should not take the novice more than a weekend to complete, so it will encourage the amateur to take on more difficult projects.

Schematics and pictorials of the three most popular baluns are provided. There are no critical or tricky items involved. If you just plain follow the instructions, success will follow. Decide on one of the projects and wind the proper ratio for the application.

Parts Sources and Prices

Where to purchase parts? I am sure that there are as many sources of materials as there are varied prices. There are handling/shipping charges, taxes, etc. This type of aggravation has caused many a do-it-yourselfer to just put his hands in the air and give up. I have been tempted many times myself. But, as a very determined person, as well as a ham from the vacuum tube days, I take great pride in displaying home-brew items which perform as well as those expensive imported items.

Costs? The bill for the materials will be the same regardless of what ratio or configuration you choose. It is important to use one of the sources listed below, since all manufacturers do not produce the item in the same physical size. Bargain store or hamfest parts could take all the fun out of the project. A list of sources and relative costs are included in the Parts List.

Testing can be done by connecting a 100W electric light bulb to the balanced out-

put. Connect the transmitter to the balun coax input. Apply less than 100W of RF power at 7.0 MHz and observe the light bulb lighting up. Ensure that the SWR indicates less than 2:1 using 17 feet of coax feedline or less. Two or more of the baluns, regardless of winding ratios, can be connected back-to-back in conjunction with a standard 50 ohm dummy load to check SWR and performance at the 1 kW power level. SWR should read 1.3:1 or less during this test. Always test the feedline connected to the dummy load or 100W light bulb to insure that the line is good and there is an SWR of 1.0:1.

Construction

Always consider the high RF voltages which might occur if the SWR gets greater than about 3:1. This high voltage can break down between windings or short out to the iron core. Follow these steps:

Wind the T200-2 core with glass tape.
 Make sure that all the surface is covered.
 Overlap the tape slightly to insure that adequate coverage is present.

 Even though it's not necessary, I always spray the core at this point with polyurethane. Any brand, such as Varathane, may be used.

3. Take all two or three (3 feet each) lengths of #14 AWG magnet wire and simultaneously wind all three wires: 10 turns for a 15 MHz center frequency or 12 turns for a 3.5 MHz center frequency.

 Configure the windings for the desired ratio as outlined in Figure 1.

5. It's not necessary, but I always spread a little RTV insulating gel between the winding connections. This insures against high voltage breakdown between windings. Additional glass tape could be used instead of the RTV compound.

6. Prepare the S0239 receptacle by soldering two 6" wires to the center and shell of the connector. Place RTV compound freely around the back side of the connector. Place the connector into the 1-1/4" bushing. Allow about one hour for the RTV to set up.

7. Place the S0239 connector/bushing assembly in the 2" reducer. Coat the surface with PVC cement or other adhesive. A thin coat of RTV may also be used for this purpose, although the cure time is quite long.

8. Place this assembly face down and level. Pour the rest of the epoxy into the rear of the assembly. Bring the level up to the lip of the 2" reducer. Now take the prepared balun transformer and place it into the epoxy on top of the 2" reducer assembly. When the epoxy cures the balun will become permanently attached, thus forming an assembly.

When the assembly has cured (approximately two hours) you will be able to handle
it. Strip and attach the SO239 wires to the
correct windings by soldering.

 Attach the other two 12" #14 insulated wires to the proper windings again with solder.

11. Drill 1/8" holes at the top of the cap to

Table 1. When to Use Baluns

1:1	Unbal-Bal	Matches 50 or 75 ohm coax to center-fed dipoles and 2-element quads.
1:2	Unbal-Bal	Matches 50 or 75 ohm coax to multi-element quad and yagi antenna systems.
1:4	Unbal-Bal	Matches 75 ohm coax to 300 ohm twin-lead and off-center-fed multiband Windom antennas. Also, they can be used in low frequency antenna stacking arrays.
1:6	Unbal-Bal	As in (3), except for 50 ohm coax.
1:9	Unbal-Bal	Matches 50 ohm coax to 450 ohm open ladder line. Provides an extremely low-
1:1.5	Unbal-Unbal	loss transmission line for antenna arrays from 15 to 50 MHz. (See Figure 2.) Matches 50 ohm coax to vertical antennas.

allow the 12" balanced wire connections to exit the housing.

- 12. Cut a piece of the #14 AWG insulated wire to fit around the edge of the 2" reducer. This will form a gasket seal when the cap is placed over the balun assembly.
- 13. After electrically testing the balun for correct operation, place the assembly together. Bring the insulated wires through the cap exit holes. Force the assembly into the cap. Place the insulated wire gasket between the cap and assembly. I recommend using PVC cement to help provide mechanical strength.
- 14. Place the assembly in a vice, carefully squeezing it together. Finish drilling the 1/8" holes into the assembly, being careful not to drill into the connector. Only epoxy and PVC is removed.
- 15. Drill one hole at a time, screwing the eye hooks into the housing. This provides a weatherproof assembly. Suspension is generally by way of the antenna system, i.e. dipole wire. The balun acts as a center insulator in this case. The coax (RG58A/ RG59A, etc.) will make the assembly hang properly when suspended. The coax connection will then be protected from the weather.

Note: In the case of 1:9 baluns used as 450 ohm ladder line transformers, the ladder line connects to the eye bolts and the coax will provide the required in-line mechanical support.

I recommend that the unit be sprayed with polyurethane to protect it from ultraviolet ray deterioration. This is not necessary, but it is desirable. Unprotected, the housing will last in excess of seven years.

Refer often to the figures and instructions to keep from making a mistake. Mistakes in winding connections can be corrected with less difficulty before final assembly. An ohmmeter should be helpful in determining the beginning and ending of the various windings.

Again, the effort here is on practical construction and not on design information. Pick a project and build a balun or two. Applications include delta loops, quad loops, dipoles, slopers, G5RV(Zep), multiband windom dipoles, low-loss coax to ladder line transformation, etc.

Contact Carl Markle K8IHQ at 8385 Locust Dr., Kirtland OH 44094. Please enclose an SASE.

		Parts List			
Item	Description	Part No.	Qty.	Cost	Source
Toroid core, 2" o.d.	iron powder (μ=10)	T200-2 (1 kW) T200A-2 (2 kW)	1	\$3.60 \$4.25	Amidon, Palomar
5*-wide electrical tape AWG-14 magnet wire	glass cloth 9' (2kV)	Scotch (3M) #27	2'	\$4.50	Amidon—66' roll
	thermoleze	wire	9'	\$0.90	Amidon
Coax conn.	receptacle	SO239 (flange)	1	\$1.29	Radio Shack, Hosfelt, hamfests
Eye hooks AWG-14	NI-CAD 3/16 PVC strand	none insulated	2	\$0.26	local hardware store
	stranded	machine wire	3'	\$2.00	(\$2.00 per spool)
Ероху	epoxy resin	FHR4	1	\$4.95	local auto store Permatex 1-pt.
1.25" x 1.5" bushing	white PVC plastic	Univ. No. 437-167	1	\$0.65	local plumbing store; NIBCO or Colonal only
2.0" x 1.5" DWV reducer	white PVC plastic	Univ. No. 4801-2F	1	\$0.69	local plumbing store; NIBCO or Colonal only
2" DWV domed cap	white PVC plastic	Colonal 447-020	1	\$0.86	local plumbing store; Colonal only

Sources:

Amidon Associates, 12033 Otsego St., Hollywood CA 91607. Palomar Engineers, P.O. Box 462222, Escondido CA 92046. Radio Shack/Tandy: Local stores; Part No. 278-201. Hosfelt Electronics, 2700 Sunset Blvd., Steubenville OH 43952.

Pico-J rolls up and hides in his 4-ounce pocket-sized holder, waiting like the Genie in a bottle till you need full-quieting signal punch.

Call him forth and his glistening black weather sealed lines reveal a sleek end-fed halfwave antenna ready to hang anywhere. Suspend in the apartment closet or patio doorway. Attach Pico-J to window glass or

curtain rod. He needs no radials for broadband low-angle omni halfwave gain. Carry Pico-J with you for emergencies. Hang

in the motel when on the road. He improves range, boosts reception, saves batteries. Pico-J comes ready for work with 72" isolated coaxial feedline and gold pin BNC. Typical

edge-to-edge SWR under 1.2:1. Hand-crafted in the U.S.A.

Info \$1 Box 50062-D 2 Meters Provo, UT 84605

Models 440 MHz Dual Band add \$6 800-926-7373

AntennasWest Order Hotline

CIRCLE 89 ON READER SERVICE CARD

1992 CALL DIRECTORY

(On Microfiche)

Call Directory Name Index . Geographic Index..... All three — \$25

Shipping per order \$3 **BUCKMASTER PUBLISHING** Route 4, Box 1630 Mineral, VA 23117 703: 894-5777 800: 282-5628

CIRCLE 170 ON READER SERVICE CARD

Nickel-Cadmium, Alkaline, Lithium, Sealed Lead Acid For Radios, Computers, Etc. And All Portable Equipment

YOU NEED BATTERIES? WE'VE GOT BATTERIES!

CALL US FOR FREE CATALOG



E.H.YOST & CO.

7344 TETIVA RD. SAUK CITY, WI 53583 (608) 643-3194 FAX 608-643-4439

CIRCLE 114 ON READER SERVICE CARD



TOLL FREE ORDER LINE 1-800-344-3144

SALES AMATEUR RADIO SERVICE

5730 Mobud

San Antonio, TX 78238

NiCd Restorer/Charger

Don't throw old NiCds away!

by Ed C. Miller N7APE

Amateurs have about the same batterypowered devices around the home as
most other people. But we also have numerous pieces of ham equipment, test equipment, and other electronic gear that use
rechargeable NiCd batteries. Around my
shack, most of them are either C or AA
cells.

Recently, I rounded up all the NiCd batteries I had that wouldn't take a charge. Seven of them were C's. It was time to build a NiCd restorer/charger. The circuit in Figure 1 restored all but one of the batteries (it had an internal open condition). Most of them were restored in an hour or less, except for one with an internal short, which required four hours.

Why NiCds Won't Charge

NiCd batteries stop recharging because small bits of metal slough off inside the cell and become lodged between the battery's plates. This causes the cell to short. To restore the battery, the short must be removed.

The restorer/charger does just that: It breaks down the internal short by briefly applying high current pulses to the defective battery. When the short is removed by this action, the unit becomes a standard charger. Since it becomes a charger at the right time, all you have to do is insert a C or AA battery and come back 24 hours later. In most cases, you will come back to a fully charged and restored battery.

A Straightforward Circuit

Twelve VDC is applied through a 47 ohm resistor to the parallel 2200 µF capacitors. U1a monitors the rising voltage on the capacitors. At a prescribed level of charge, U1a fires the SCR, discharging the capacitors through the power transistor into the defective battery.

When the discharge is complete, the procedure is repeated. U1b monitors the average voltage at the battery terminals, and when it exceeds about 0.3 volt, the SCR is switched on continuously to produce about 150 mA of steady charging current.

Although the restorer was intended primarily for C size cells, you can also use it for the AA size. The charge current is suitable for a standard charge of the C size and a quick charge of the AA size. Charge time for AAs should be about five hours. For C's, charge time is 24 hours, as noted above.

PC layout is generally not critical, but it's important to keep the charging current path resistance low. Using wide traces on the board and reasonably thick wire to the battery terminals helps accomplish this. Al-



Photo A. The home-brew NiCd restorer /recharger can save you money.




Photo B. Inside the charger/restorer.




Photo C. From beneath, showing the soldered PC board.

though the current pulses applied during restoration are of very short duration, they may exceed 20 amps.

Components and Parts

Easily obtained components are used throughout, and none of them are particularly critical. An LM358 is used as a dual comparator: The output of U1a goes positive when C1 and C2 are nearing full charge, enabling the SCR, and in turn the pass transistor, which discharges C1 and C2 through the battery.

Section U1b compares the average battery voltage with the reference set by R13. When this voltage exceeds about 0.3 volts, the output of U1b goes positive, locking U1a ON, and lighting the LED. In this condition, the battery is on a steady charge. The charging current is determined primarily by R1 and the supply voltage under load.

Almost any high current NPN power transistor may be used for Q1. Although an ECG-181 provided slightly more burst current, the circuit worked very well with a 2N2055 and an RCA 40411. The SCR should be a sensitive gate type, and have characteristics similar to the GE 103 series.

I used a standard 1.75VA, Class 2 utility transformer rated at 6—8 VAC, but the unit may also be powered by a DC supply of 10—15 volts with a current rating of at least 100 mA. It is best that the voltage across C1 exceed 8 volts under load (i.e., with C1 and C2 shorted). Of course, somewhat higher AC or DC voltages may be used if only C and D

Continued on page 28

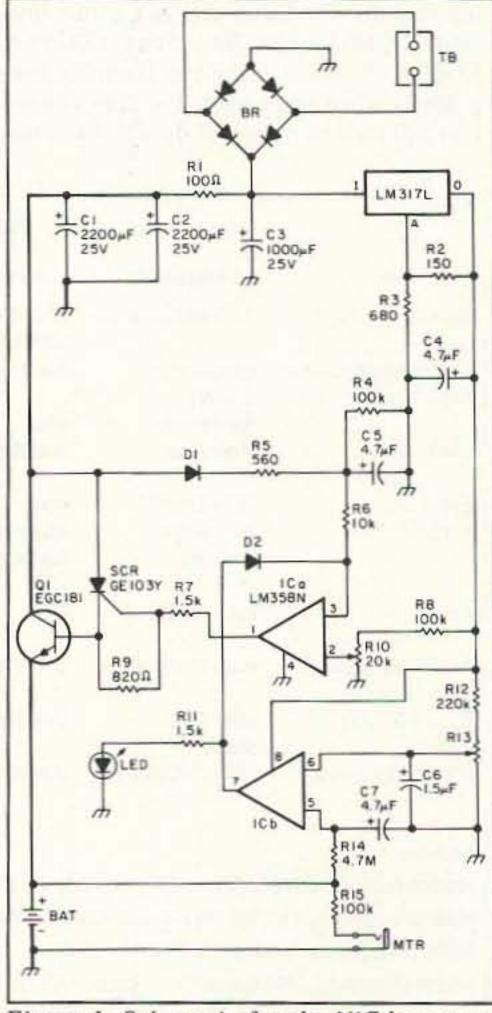
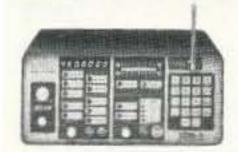


Figure 1. Schematic for the NiCd restorer/ charger.

24 73 Amateur Radio Today • September, 1992

RAMSEY ELECTRONICS



COM-3 \$279500

2 WAY RADIO SERVICE MONITOR

COM-3, the world's most popular low-cost service monior. For shops big or small, the COM-3 delivers advanced apabilities for a fantatic price-and our new lease proram allows you to own a COM-3 for less than \$3.00 a day. eatures *Direct entry keyboard with programmable nemory *Audio & transmitter frequency counter *LED bar graph frequency/error deviation display •0.1-10.000 μV sutput levels . High receive sensitivity, less than 5 µV •100 kHz to 999.9995 MHz •Continuous frequency coverige *Transmit protection, up to 100 watts *CTS tone incoder, 1 kHz and external modulation.



SYNTHESIZED SIGNAL GENERATOR

Finally, a low-cost lab quality signal generator-a true alternative to the \$7,000 generators. The RSG-10 is a hard working, but easy to use generator ideal for the lab as well as for production test. Lease it for less than \$3.00 a day. Features •100 kHz to 999 MHz •100 Hz resolution to 500 MHz, 200 Hz above • - 130 to + 10 dBm output range *0.1 dB output resolution *AM and FM modulation *20 programmable memories *Output selection in volts, dB, dBm with instant conversion between units *RF output reverse power protected *LED display of all parameters-no analog guesswork!

FREQUENCY COUNTERS

CT-70 7 DIGIT 525 MHz

CT-90 9 DIGIT 600 MHz

CT-125 9 DIGIT 1.2 GHz







Ramsey Electronics has been manufacturing elecronic test gear for over 10 years and is recognized for ts lab quality products at breakthrough prices. All of our counters carry a full one-year warranty on parts and labor. We take great pride in being the largest nanufacturer of low-cost counters in the entire J.S.A. Compare specifications. Our counters are fulleatured, from audio to UHF, with FET high mpedance input, proper wave shaping circuitry, and furable high quality epoxy glass plated-thru PC poard construction. All units are 100% manufactured in the U.S.A. All counters feature 1.0 ppm accuracy.

NEW CT-250 2.5 GHZ

ACCESSORIES FOR COUNTERS

Telescopic ship antenna-BNC plug, WA-10	\$11.95
High impedance probe, light loading, HP-1	\$16.95
Low-pass probe, audio use, LP-1	\$16.95
Direct probe, general purpose use, DC-1	\$16.95
Tilt bail, elevates counter for easy viewing, TB-70	\$ 9.95
Rechargeable internal battery pack, BP-4	\$8.95
CT-90 oven timebase, 0.1 ppm accuracy, OV-1	59.95

FM WIRELESS

ALL COUNTERS ARE FULLY WIRED & TESTED

MODEL	FREQ. RANGE	SENSITIVITY	DIGITS	RESOLUTION	PRICE
CT-50	20 Hz-600 MHz	< 25 mV to 500 MHz	8	1 Hz, 10 Hz	\$189.95
CT-70	20 Hz-550 MHz	< 50 mV to 150 MHz	7	1 Hz, 10 Hz, 100 Hz	\$139.95
CT-90	10 Hz-600 MHz	< 10 mV to 150 MHz < 150 mV to 600 MHz	9	0.1 Hz, 10 Hz, 100 Hz	\$169.95
CT-125	10 Hz-1.25 GHz	< 25mV to 50 MHz < 15 mV to 500 MHz < 100 mV to 1 GHz	9	0.1 Hz, 1 Hz, 10 Hz	\$189.95
CT-250	10 Hz-2.5 GHz typically 3.0 GHz	< 25 mV to 50 MHz < 10 mV to 1 GHz < 50 mV to 2.5 GHz	9	0.1 Hz, 1 Hz, 10 Hz	\$249.95
PS10B Prescaler	10 MHz-1.5 GHz, divide by 1000	< 50 mV	Convert your existing counter to 1.5 GHz		\$89.95



SPEED RADAR \$89.95 complete kit

ew low-cost microwave Doppler dar kit "clocks" cars, planes, boats, orses, bikes or any large moving obct. Operates at 2.6 GHz with up to 4 mile range. LED digital readout splays speed in miles per hour, kiloeters per hour or feet per second! arphone output allows for listening to ctual doppler shift. Uses two 1-lb cofe cans for antenna (not included) nd runs on 12 VDC. Easy to build-I microwave circuitry is PC stripline. BS plastic case with speedy graphs for a professional look. A very use-I and full-of-fun kit.

BROADBAND PREAMP



Boost those weak signals to your scanner, TV, shortwave radio or frequency counter. Flat 25 dB gain, 1 to 1000 MHz. 3 dB NF. BNC connectors. Runs on 12 VDC or 110 VAC. PR-2, wired, includes AC adapter

\$59.95

2M POWER AMP

Easy to build power amp has 8 times. power gain, 1W in, 8W out, 2W in, 16W out, 5W is for 40W out. Same amp as featured in many ham magazine articles. Complete with all parts, less case and T-R relay. PA-1, 40W pwr amp kit \$34.95

MIKE KITS



FM-3 SHOWN

Pick the unit that's right for you. All units transmit stable signal in 88-108 MHz FM band up to 300' except for hi power FM-4 that goes up to

FM-1, basic unit \$5.95 FM-2, as above but with added mike preamp \$7.95 FM-4, long range, high power with very sensitive audio section, picks up voices 10' away \$14.95 MC-1, miniature sensitive mike cartridge for FM-1,2,4 \$2.95

TR-1, RF sensed T-R relay kit \$11.95

MUSIC MACHINE ICROWAVE **ITRUSION ALARM**

Neat kit that will produce 25 differreal microwave Doppler ent classical and popular tunes, ensor that will detect a huplus 3 doorchime sounds. Lots of an as far as 10 feet away. perates on 1.3 GHz, and is frances, car horn, music boxes, etc. ot affected by heat, light, or Runs on 9V battery or wall transbrations. Drives up to 100 former. Excellent speaker volume A output, normally open or and adjustable tempo and pitch. osed, runs on 12 VDC Add our case set for a handsome omplete kit MD-3 \$19.95 finished look.

Complete kit, MM-5 \$24.95 Case + knob set, CMM-5 . \$12.95

PACKET RADIO

Two new versions are available for the Commodore 64 (P-64A) or the IBM-PC (P-IBM). Easy asfun for doorbells, shop, or store en- sembly "NO TUNING". Includes FREE disk software, PC Board and Full Documentation.

P-64A P-IBM \$59.95 CASE CPK \$12.95

LO NOISE PREAMPS

Make that reciever come ALIVE! Small size for easy installation with Hi-Q tuned input for peak performance. Excellent gain and noise figure-guaranteed to improve reception! Specify band: 2M-PR-10, 220 MHz-PR-20, 440 MHz-PR-40. Each kit \$17.95

NEW

SPEAKER PHONE

Talk on the phone hands-free, great to put in

shop or shack, press the button to answer-no

actual phone needed. Works same as commer-

cial units. Talk from anywhere in room, phone

line powered-no battery needed. Super for

family and conference calls or buy two for

hands-free intercom! Add our case set for a pro

VOICE ACTIVATED DNE DECODER

complete tone decoder a single PC board. Feares: 400-5000 Hz adstable range via 20-turn t, voltage regulation, 567 Useful for touch-tone est detection, FSK, etc. in also be used as a sta-3 tone encoder. Runs on

o 12 volts.

VDC. implete kit, TD-1 \$6.95

shocking kit! Blinkg LED attracts vicns to pick up innoant-looking canou watch the fun! eal for office desks, arties, nosey know-

CKLE STIK

3-4 kit \$9.95

SWITCH Voice activated

switch kit provides switched output with Self-powered from current capability up to 100 mA. Can drive relays, lights, LED, or even a tape recorder motor. Runs on 9

VS-1 kit. \$6.95

LIGHT BEAM

COMMUNICATORS Transmits audio over infrared beam up to 30 -use simple lenses to go up to 14 mile! Hum free, uses 30 kHz carrier. Great for wireless earphones or undetectable "bug." Transmitter + receiv er set, LB56 . \$19.95 FR-1 kit.

FM RADIO

phone!

TELEPHONE

TRANSMITTER

Mini-sized with profes-

sional performance.

phone line, transmits

in FM broadcast band

up to 1/4 mile. Installs

easily anywhere on

phone line or inside

PB-1 kit. \$14.95

Full-fledged superhet, microvolt sensitivity, IC detector and 10.7 MHz IF. Tunes Std. FM broadcast band as well as large portions on each end. Ideal for "bug" receiver, hobby experiments or even as FM radio!

\$19.95

SUPER SLEUTH

SP-1 \$29.95

A super sensitive amplifier which will pick up a pin drop at 15 feet! Great for monitoring baby's room or as general purpose amplifier. Full 2W rms output. Runs on 6 to 15 volts, uses 8-45 ohm speaker.

BN-9 kit


\$6.95

BROADBAND

Case-CSP \$12.95

PREAMP Very popular sensitive all-purpose preamp. ideal for scanner. TVs. VHF/UHF rigs. counters. Lo noise, 20 dB gain, 100 kHz-1 GHz, 9V-12 VDC operation. SA-7 kit \$14.95

2 METERS •223 MHz •440 MHz



\$14995

FANTASTIC FM TRANSCEIVERS SYNTHESIZED—NO CRYSTALS

Ramsey breaks the price barrier on FM rigs! The FX is ideal for shack, portable or mobile. The wide frequency coverage and programmable repeater splits makes the FX the perfect rig for Amateur, CAP or MARS applications. Packeteers really appreciate the dedicated packet port, "TRUE-FM" signal and almost instant T/R switching. High speed packet?

No problem. Twelve diode programmed channels, 5W RF output, sensitive dual conversion receiver and proven EASY assembly. Why pay more for a used foreign rig when you can have one AMERICAN MADE (by you) for less. Comes complete less case and speaker mike. Order our matching case and knob set for that pro look.


FX-146 kit (2 Meters)		\$149.95
FX-223 kit (11/4 Meters)	(1 1 1 1 1 1 1 1 1	\$149.95
FX-440 kit (3/4 Meters)	************	\$169.95
CFX matching case set		. \$ 24.95

2 MTR & 220 BOOSTER AMP

Here's a great booster for any 2 meter or 220 MHz hand-held unit. These power boosters deliver over 30 watts of output, allowing you to hit the repeater's full quieting while the low noise preamp remarkably improves reception. Ramsey Electronics has sold thousands of 2 meter amp kits, but now we offer completely wired and tested 2 meter, as well as 220 MHz, units. Both have all the features of the high-priced boosters at a fraction of the cost.

PA-10 2 MTR POWER BOOSTER (10 X power gain) Fully wired & tested \$89.95 PA-20 220 MHz POWER BOOSTER (8 X power gain)

Fully wired & tested\$89.95



HAM RECEIVERS QRP TRANSMITTERS

20, 30, 40, 80M **CW TRANSMITTERS**



20, 30, 40, 80M **All Mode RECEIVERS**

Join the fun on QRP! Thousands of these mini-rigs have been sold and tons of DX contacts have been made. Imagine working Eastern Europe with a \$30 transmitter-that's ham radio at its best! These CW rigs are ideal mates to the receivers at right. They have two-position variable crystal control (one popular QRP XTAL included), one watt output and built-in antenna switch. Runs on 12VDC. Add our matching case and knob set for a handsome finished look.

\$29.95 Your choice of bands (Specify band: QRP-20, 30, 40 or 80) Matching case & knob set, CQRP \$12.95

E-Z KEY CMOS KEYER

Send perfect CW within an hour of receiving this kit! Easy-to-build kit has sidetone oscillator, speed control and keys most any transmitter. Runs for months on a 9V battery. 28-page manual gives ideas on making your own key for extra savings. Add our matching case set for complete station look.

ACTIVE ANTENNA

Cramped for space? Get longwire performance with this desktop antenna. Properly designed unit has dual HF and VHF circuitry and built-in whip antenna, as well as external jack. RF gain control and 9V operation makes unit ideal for SWLs, traveling hams or scanner buffs who need hotter reception. The matching case and knob set gives the unit a hundred dollar look!

Matching case & knob set, CAA\$12.95

SPEECH SCRAMBLER

Communicate in total privacy over phone or radio. Kit features full duplex operation using frequency inversion. Both mike and speaker or line in/out connections. Easy hookup to any radio, and telephone use requires no direct connection! Easy to build 2 IC circuit. Can also be used to descramble many 2-way radio signals. Finish your kit off with the handsome case & knob set. SS-7 kit......\$29.95 Matching case & knob set, CSS \$12.95

SHORTWAVE RECEIVER



Fantastic receiver that captures the world with just a 12" antennal Can receive any 2 MHz portion from 4-11 MHz. True superhet has smooth varactor tuning, AGC, RF gain control, plenty of speaker volume and runs on a 9V battery. Fascinating Scout, school or club project provides hours of fun for even the most serious DXer. For the car, consider our shortwave converter. Two switchable bands (in 3-22 MHz range), each 1 MHz wide-tunable on your car radio dial. Add some interest to your drive home!

Shortwave receiver kit, SRI Matching case set for SCI,CSC \$12.95

TERMS: Satisfaction guaranteed. Examine for 10

days. If not pleased return in original form for re-

fund. •Add 53.75 for shipping, handling and in-

mail. •COD (U.S. only), add \$5.00. • Orders

under 520, add \$3.00, *NY residents add 7%

sales tax. •90-day parts warranty on kit parts.

*1-year parts & labor warranty on wired units.

surance. *For foreign orders add 20% for surface

Build your own mini ham station. Sensitive all-mode

AM, CW, SSB receivers use direct conversion design

with NE602 IC as featured in QST and ARRL hand-

books. Very sensitive varactor tuned over entire band.

Plenty of speaker volume. Runs on 9V battery. Very

EASY to build, lots of fun and educational-ideal for

beginner or old pro. New 30-page manual. Add the case

(Specify band: HR-20, HR-30, HR-40, HR-80)

Matching case & knob set, CHR \$12.95

2, 6, 10 MTR, 220

FM RECEIVERS

set for well-fitted professional look.

Your choice of bands



Keep an ear on the local repeater gang, monitor the cops, check out the weather or just plain listen around. These sensitive superhet receivers are just the ticket. They tune any 5 MHz portion of the band and have smooth varactor tuning, dual conversion with ceramic IF filters, AFC, adjustable squelch and plenty of speaker volume. Runs on 9V battery and performance that rivals the big rigs! For a complete finished pro look, add our matching case and knob set with screened graphics.

Specify band: FR 146 (2m), FR6 (6m), FR10 (10m), FR-220 (220 MHz)

Matching case & knob set, CFR\$12.95

FM STEREO TRANSMITTER

Run your own stereo FM station! Transmit a stable signal in the standard FM broadcast band throughout the house, dorm or neighborhood. Connects easily to line outputs on CD player, tape decks, etc. Runs on 9V battery, has internal whip antenna and external antenna jack. Add our case set for a "station" look!

FM-10 kit\$29.95 Matching case set, CFM\$12.95

AIRCRAFT RCVR



Hear exciting aircraft communications—pick up planes up to 100 miles away! Receives 110-136 MHz AM air band, smooth varactor luning superhet with AGC, ceramic filter, adjustable squetch, excellent sensitivity and lots of speaker volume. Runs on 9V battery. Great for air shows or just hanging around the airport! New 30-page manual details pilot talk, too. Add case set for "pro" look.

Matching case set, CAR \$12.95

716-924-4560 FAX 716-924-4555 RAMSEY ELECTRONICS, INC. 793 Canning Parkway, Victor, NY 14564

PHONE ORDERS CALL

CIRCLE 34 ON READER SERVICE CARD

by C. L. Houghton WB6IGP The Comet CX-224

Triband Mobile

Antenna

Operate 144, 222 and 440 MHz with one antenna.

have tried several different types of antennas over the years and have at times been quite pleased with their operation. I was not aware of a triband VHF/UHF antenna on the market until I heard about Comet's new triband mobile antenna, the first on the market as far as I can tell.

I set several goals for evaluating the Comet triband mobile whip antenna. First, what improvements were made by Comet in comparison to the basic mobile antenna in use today? Second, what advantages or disadvantages were noted during the evaluation test period? Third, how sturdy is the construction and what is the longevity of the product? Will it hold up to the weather and to mobile operation? With those main questions in place I set out with an open mind to evaluate Comet's new threeband antenna.

Installation

My installation consisted of the CX-224 Comet antenna, along with their RS-21 Prestige trunk and hatchback mount, and their CFX-324 Triplexer (Model CFX-324A has coax UHF connectors with leads, and Model CFX-324B is terminated in UHF connectors). In actual use the triplexer is not necessary if you intend to use only one band at a time. In a single radio mode all you have to do is switch the coax cable to the other transceiver.

With the triplexer the coax cable can be attached to each individual radio or to each input/output of a three-band radio. It worked superbly on all bands with the triplexer and triband antenna. My three single-band HTs were used singly and in concert with each other when I switched to the triplexer for mobile operation. It was quite something having the triplexer and operating on all three bands at the same time: 144, 222, and 440 MHz.

To those not familiar with a triplexer, it's a passive bandpass filter with individual coaxial ports for each band and one combined output to connect to your antenna system, in this case to the three-band antenna. There are three frequency ranges for the Comet CFX-324 triplexer: Input 1 is rated for 1.3 to 150 MHz; Input 2 for 200 to 320 MHz, and Input 3 for 390 to 500 MHz. Power handling capability for the unit is 600 watts PEP, and the VSWR was less than 1.5 on all bands. Loss through the triplexer was also very low.

Since the Comet antenna is a single antenna resonant on all three bands (144 MHz, 222 MHz and 440 MHz) the triplexer and antenna are a natural pair. Operation can be carried out with three different radios, each connected to and operating on the same antenna at the same time. Transmit or receive, it does not matter how you use it. That's the concept.

Road Test

I decided to try this out in actual operation. In my test I used my normal mobile radios, all single-band handie-talkies on the 144 (2 meters), 222 (1-1/4 meters) and 440 MHz (3/4 meter) bands. See the Figure for details.

The antenna mount was positioned on the luggage rack of my station wagon. A comparison antenna (quarter-wave) was mounted on the other side of the car for each band, one at a time. In test comparisons on 2 meters (146 MHz) the antenna showed about 2 dB gain over the test antenna. On 1-1/4 meters (222 MHz) gain was slightly higher, just over 3 dB, and on 3/4 meters (440 MHz) gain was noted at just over 5 dB. The gains may have actually been slightly higher, considering connector wobble during the test, switching and timing between measurements. Also, I did not have attenuators in fractional values to exactly duplicate results, so I had to settle for 1 dB increments. In any case, performance was as advertised in this portion of the test.

On transmit I measured the system SWR which was quite flat (1.5 to 1 SWR) over each band. I have seen dual-band antennas before and tried to construct one (which, by the way, is quite tricky to get working right.) But for a three-band antenna to perform so well and be matched throughout the band, to say I was pleasantly surprised is quite mild! I was very impressed with Comet's antenna and their attention to detail. I was skeptical at first, trying to keep an open mind, but after lots of mobile operation it proved to be a real joy to use.

The setup is nothing—there are NO adjustments to make. There's no element to change length-just screw the base of the antenna onto its coax feeder/mount and you are ready to go right out of the box. Quite impressive! Comet really did their homework for us in making the antenna "goof proof." In extended operation with the triplexer no degradation in signal performance was noted, with three different frequency radios connected all at the same time (my HTs), and the large triband rig.

Photo. The Comet CX-224 triband mobile antenna.

I suppose, in the case of my HTs, you could give a different radio to two other amateurs in your car and all operate at the same time. Normally you would operate on one frequency and monitor or scan the other bands. This mode worked very well in practice and allowed me to keep up with several frequency-hopping friends. I did test two radios at one time and did not notice any interaction or degradation ever, even between the 2 meter and its harmonic-related 3/4 meter radio (simultaneous transmit and receive). There was no apparent loss of sensitivity on one band while transmitting on another band.

Lots of Good Points

There are so many applications, advantages and improvements it's hard to know where to start desribing them. First, the ready-out-of-the-box aspect makes a vast difference. Operation with the triplexer is so easy it requires no intervention to start operation-you just connect the coax cable.

How sturdy is the system? Well, the mechanical construction of the antenna is quite durable and has handled its brushes with low-hanging tree limbs quite well. The antenna is well made and should have a long life, even with some harsh treatment, and should survive even bad weather for a long time. All elements to tune the antenna are sealed in a plastic/epoxy

molded enclosure around the main element, also very strong.

All exposed metal used in the antenna is stainless steel. The mount only was covered with a hard black enamel finish. The hardware is very substantial, making it a rigid mount.

The trunk hatchback mount was adaptable and easy to apply to many different surfaces of my station wagon. All you need is a thin metal strip, like the top of your auto door or trunk lid, to fasten the Continued on page 28

Number 8 on your Feedback card

NCG

1275 N. Grove St. Anaheim CA 92806

Telephone: (714) 630-4541; (800) 962-2611

Price Class: CX-224 Triband

Antenna: \$80

CFX-324A Triplexer

(with leads: \$100;

w/o leads, CFX-324B: \$95)

RS-21 Mobile Mount: \$30 3D4M; 13.5 feet of low-loss

coax w/ connectors: \$23

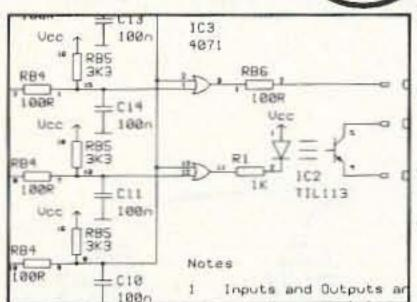


PCB and SCHEMATIC C.A.D.

EASY-PC

\$195

EASY-PC



- Runs on PC/XT/AT/286/386 with Herc, CGA, EGA, VGA.
- Design Single sided, Double sided and Multilayer boards.
- **Provides Surface Mount** support.
- Standard output includes Dot Matrix / Laser / Inkjet Printers, Pen Plotters, Photo-plotter and N.C. Drill.
- Award Winning EASY-PC is now in use in over 13.000 Installations in 70 Countries World-wide.
- Much easier than Lightbox and tapes.
- SUPERBLY EASY TO LEARN AND USE.
- Not Copy Protected.

Options:- 1000 piece symbol library \$75.00, Surface Mount library \$112, Gerber Import facility \$195.00

For full info', write, fax, call or use Inquiry #

Number One Systems Ltd.

REF: 73s, HARDING WAY, ST.IVES, HUNTINGDON, CAMBS., ENGLAND, PE17 4WR.

Telephone:

Intnl:- +44-480-61778

UK :- 0480 61778

· Organize your station

Utilize vertical space

· Consolidate components

Fax:

USA: 011-44-480-61778. USA:011-44-480-494042 Intnl:- +44-480-494042


UK :- 0480 494042

BRITISH DESIGN DRAWA

AMEX, VISA, MasterCard Welcome

CIRCLE 1 ON READER SERVICE CARD

Our New COMMUNICATIONS DECODER Is A MUST For All Serious FM'ers!



Introductory


THE MODEL CD-1 DECODES & DISPLAYS:

- 104 DCS CODES (Digital)
- 50 CTCSS TONES (Analog)
- 16 DTMF DIGITS (Touchtone)

The CD-1 reveals everything you need to know to operate any open repeater or phone patch. Simply connect the CD-1 to your base, scanner or mobile radio.

When someone uses a system, the CD-1 decodes and displays the CTCSS or DCS code and in addition any DTMF codes that were used to control the system. (Including phone patch access codes and the phone number dialed). DTMF sequences are stored and automatically replayed just in case you missed something important. Use the CD-1 to learn police and fire codes too!


> Toll Free (800) 545-1349 Phone (805) 642-7184 • FAX (805) 642-7271



Connect Systems Inc.

2064 Eastman Ave. #113 Ventura, CA 93003

CSI is a registered trademark of Connect Systems Inc. CIRCLE 12 ON READER SERVICE CARD



Ideally Suited For Setting Up a Satellite Data Reception System

Full Range of Rack Mount CPU Equipment

Also Available - Stinger SCA-1 Chassis The Ultimate in RFI Containment & Functionality

General Specifications

386, 486, ISA, EISA Motherboards Mounts Full and Baby Boards Up to 6 HH Drives 110CFM Cooling Fan Optional Expansion Slot Fan Front Switches/Locks/LEDs 300W Switching Pwr Supply Low Noise Regulators

- · Convert current CPU to rack
- · Easy access for servicing · Configure to your needs



A-R-C SYSTEMS

The A-R-C is a family of high quality, low price rack mount computing platform, specifically suited to the needs of the Amateur Radio community. With its flexible storage and scalable processing capabilities, the A-R-C is a perfect central control system for your "shack." Available in "chassis only" form, the A-R-C is a perfect way to convert your CPU to 19" rack mount. Or, you can order a custom A-R-C Kit with all the parts you need - the way you want it at a price you can live with.

Also available is the industry-proven Stinger Family of rack enclosures. The Stinger is the ultimate enclosure for RFI containment, storage capability, ruggedness and role application.

You see, BSI is a true Systems Integration House whose commitment is Performance and Compatibility - not just empty words. We design like other folks only dream of. Whether you need a superior quality chassis to build on or upgrade to, or one of our fully configured systems, BSI is your source for quality 19" rack computer equipment.

> If you haven't heard about us, maybe its time you did. Give us a call.



Crafted with pride in the USA.

U.S. patents pending.

\$1992 Bestway Systems, Inc. All rights reserved.

Trademarks belong to respective owners.

1 800 477-UNIX



Bestway Systems, Inc. 999 Central Park Avenue Yonkers, NY 10704 In New York State dial: 914 968-9491 Fax: 914 968-9523

CIRCLE 74 ON READER SERVICE CARD

Comet Three-Band Antenna

Continued from page 26

mount. It has four Allen screws to fix it securely. The big advantage to this type of mount is that it's a real wife-pleaser, a no-hole installation on your car. I managed a no-scratch mounting demonstration for my wife! The mount is provided with a pad to prevent scratches on the car's finish when mounting or removing it.

The bottom surface is where the four Allenhead screws fix the mount to your trunk or door. For a trunk application, the mount is normally positioned straight up in all adjustments. If you took the mount off the trunk and mounted it on the door the antenna would be horizontal. However, by a simple adjustment on the multi-angle mount you can right the antenna to vertical in moments. As I said, very versatile.

The antenna can be removed quickly with a few twists from the mount for theft prevention when parking your car. I usually place external antennas inside the car's trunk to keep them out of sight. For all-day parking, a mobile antenna on display is a red flag for someone on a "shopping spree." Placing it in the trunk and

out of sight took only a few seconds.

Another feature that took me by surprise was the base-to-antenna-mount portion of the antenna itself. It is connected to an internal spring-type mechanism that permits the antenna to be folded over in a hinging action. It does not disconnect at this joint but can be folded over in one section so you don't have to drag it through your open garage door. Fold it over and then just park in your garage—a nice additional feature from Comet.

My overall rating for this antenna from Comet is one of high marks in all categories. They have done an excellent job making three-band mobile operation on one antenna quite easy and cost effective. What seems to be a complex antenna system is actually very simple to put into operation. I feel this product was engineered and delivered to fill a real void, especially when you consider that you are getting one complete ready-to-use antenna system for the three prime VHF/UHF amateur bands in use today: 144 MHz (2 meters), 222

feed one three-band radio or three individual radios, with one radio per band. All may transmit or receive at the same time.

Comet CX-224
144/220/440 MHz
Antenna

RG-58

Triplexer

for the three prime VHF/UHF amateur bands in use today: 144 MHz (2 meters), 222 highly recommend this antenna to anyone MHz (1-1/4 meters), and 440 MHz (3/4 meters). I searching for a good system for these bands.

NiCad Restorer Charger

Continued from page 24

size cells are to be restored or charged. It's important to limit the charging current to the maximum recommended for the cell size.

The battery compartment was made from aluminum, with a small aluminum insert for use with AA size batteries. If the builder wishes, a commercial holder for a C, and one for an AA (wired in parallel), can be used instead.

The LM317L low current voltage regulator powers the op amp, as the supply voltage fluctuates considerably while C1 and C2 are being charged. Without the regulator, the op amps might lose some of their stability.

The two mini-pots may be replaced with 18k ohm resistors if the power transformer is equivalent to the Western Electric 2012A.

Any case will do. I used a stock Radio Shack item.

Adjustments

There are only two of these, and they are interrelated. R10 sets the bias on U1a so that its output will go positive just before C1 and C2 reach full charge. R13 is set to enable

U1b positive output when the voltage across the battery being restored reaches about 200 or 300 mV. A battery sustaining that voltage between restoration pulses is usually free of internal shorts.

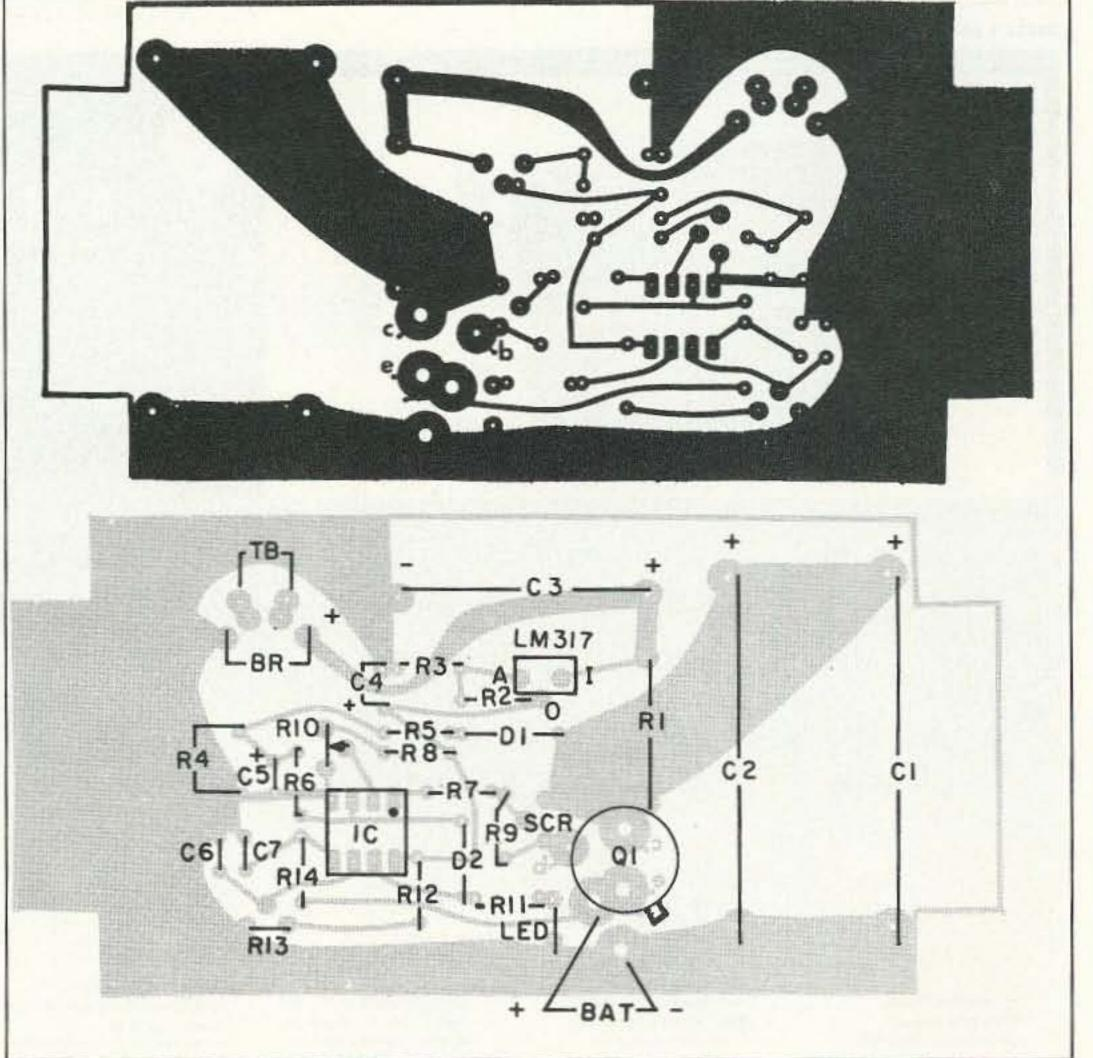



Figure 2. (a) The PC board and (b) parts layout.


	Parts List					
C6 U1 1 Q1 U2 R1 R2	1 amp 2200 uF, 25V 1000 uF, 25V 4.7 uF, 15V 1.5 uF, 15V LM358N standard ECG-181 LM317L 100 ohm, 2W 150 ohm, 1/4W	bridge rectifier electrolytic electrolytic tantalum tantalum IC LED or 2N2055 or 40411 regulator carbon carbon				
R3 R4,8,15 R5 R6 R7,11 R9 R10,13 R12 R14	820 ohm, 1/4W 20k 220k, 1/4W 4.7 megohm, 1/4W	carbon carbon carbon carbon carbon carbon trimpots carbon carbon carbon scarbon				



3222P \$16.95 Softcover



3710-XX \$32.95 Counts as 2




3632P \$10.95 Softcover



3365P-XX \$24.95 Counts as 2/Softcover



2653P \$13.95 Softcover




3345P \$26.95 Softcover



3825 \$26.95




3438-XX \$39.95 Counts as 2



3610 \$28.95



3627P \$19.95 Softcover



3777-XX \$32.95 Counts as 2



2790P \$15.95 Softcover





PRACTICAL



Select any 5 books

when you join the Electronics Book Club™


(values up to \$140.75)



3268 \$19.95



2701P \$19.95 Softcover



037504-XX \$39.95 Counts as 2



3362 \$22.95



Softcover Softcover



2655P \$17.95 Softcover



4075 \$27.95

As a member of the Electronics Book Club . . .

. . . you'll enjoy receiving Club bulletins every 3-4 weeks containing exciting offers on the latest books in the field at savings of up to 50% off of regular publishers' prices. If you want the Main Selection do nothing and it will be shipped automatically. If you want another book, or no book at all, simply return the reply form to us by the date specified. You'll have at least 10 days to decide. And you'll be eligible for FREE books through our NEW Bonus Book Program. Your only obligation is to purchase 3 more books during the next 12 months, after which you may cancel your membership at any time.

A shipping/handling charge and sales tax will be added to all orders. All books are hardcover unless otherwise noted. (Publishers' Prices Shown) \$1992 EBC

If coupon is missing, write to: Electronics Book Club, Blue Ridge Summit, PA 17294-0810

> Your most complete and comprehensive source for the finest electronics books



Blue Ridge Summit, PA 17294-0810

YES! Send the 5 volumes listed below, billing me just \$4.95 plus shipping/handling & tax. Enroll me as a member of the Electronics Book Club according to the terms outlined in this ad. If not satisfied, I may return the books within ten days and have my membership cancelled. A shipping/hand-

it and a least or had	Laboratoria de Carbairos más	a the back number is one boy and VV in the ne
if you select a boo	k that counts as 2 choices, writ	e the book number in one box and XX in the ne
	k that counts as 2 choices, writ	e the book number in one box and AA in the ne
	k that counts as 2 choices, writ	e the book number in one box and XX in the ne
lame	k that counts as 2 choices, writ	e the book number in one box and XX in the ne
Name	k that counts as 2 choices, writ	State

High Performance 2 Meter Yagi

Improve your signal with this compact design.

by Bill Robertson W3HMI

It never ceases to amaze me that with 40 milliwatts of RF power into a yagi antenna, I could bring up a 2 meter repeater 30 miles away. But it happened. The report I got was of a "... raspy background but clear copy." Another incident that proves there is no substitute for a good antenna.

2 Meter Yagi Design

The antenna shown in Figure 1 has the characteristics listed in Table 1, which were taken from my old engineering notebook.

It is interesting to note that on the handdrawn pattern of Figure 3, the E-plane pattern is skewed about 5 degrees off center. This skew is caused by the gamma matching element. The side of the radiator with the gamma element tends to be the side of the positive skew. Reversing the gamma element reverses the skew. When mounting the yagi vertically, it is best to have the gamma element on the upward side so the pattern will tend to point 5 degrees upward.

Super Portability

Transmitter hunters will find this antenna an asset because of its size, weight, mounting and operation ease. It can be mounted either horizontally or vertically.

After a look at Figure 1, it is evident that this yagi appears to be a little different from run-of-the-mill yagi antennas. The driven element is close to the reflector, and the reflector itself looks considerably longer than normal. The full size boom length is just under one wavelength.

The gain measured in the lab on a 20 to 1 model using a standard gain horn was 13.8 to 14.1 dBi over a 3 percent bandwidth. The beamwidth at the half power point is about 37 degrees in the E-plane (vertical plane, with the antenna mounted vertically), and about 42 degrees in the H-plane (horizontal plane). The VSWR (Voltage Standing Wave Ratio) with the gamma set as shown in Figure 2 is 1.5:1 or less at 145—148 MHz. You can get a larger bandwidth by changing some components in the gamma matching element. I have found that the combination shown fits my needs.

I always refer to this antenna as the "Stu Henderson Yagi," after the guru who developed all of its basic parameters, which he based on his original design for a folded dipole TV antenna. Stu spent many hours experimenting with this antenna design. My part in the design consists of the matching device and the construction technique.

Even though the antenna described here is for 2 meters, the same parameters work just as well for any frequency. See Table 2.

Wood or Metal?

The antenna and supporting mast are all metal with the tolerances held as close to within 1/16 of an inch as possible. Using metal for all the antenna parts does not affect the performance.

In several articles I have read lately, the beam antennas have wooden booms and masts. However, in most cases, the added protection of all-metal mast elements is worth more than the minor benefits of insulated booms and masts.

One of the things I measured in the lab on

the models was the effect of metal with the antenna, vertically or horizontally polarized, mounted on the supporting mast. No measurable difference could be detected on the patterns or gain when comparing wood versus metal mast and boom element.

Making the Boom

The first and most important task is to correctly drill all the holes in the boom. See Figure 1. Getting this right is very important because it affects the accuracy as well as the appearance of the antenna. The boom requires 72-1/4 inches center-to-center from the reflector element to director number 3. Therefore, I had to purchase two booms because they only came in 72-inch lengths. See Table 3.

At the same store, I purchased a 1-inch diameter wooden dowel. A 3-inch long section of the dowel was wrapped with one layer of aluminum foil, and forced 1-1/2 inches in-

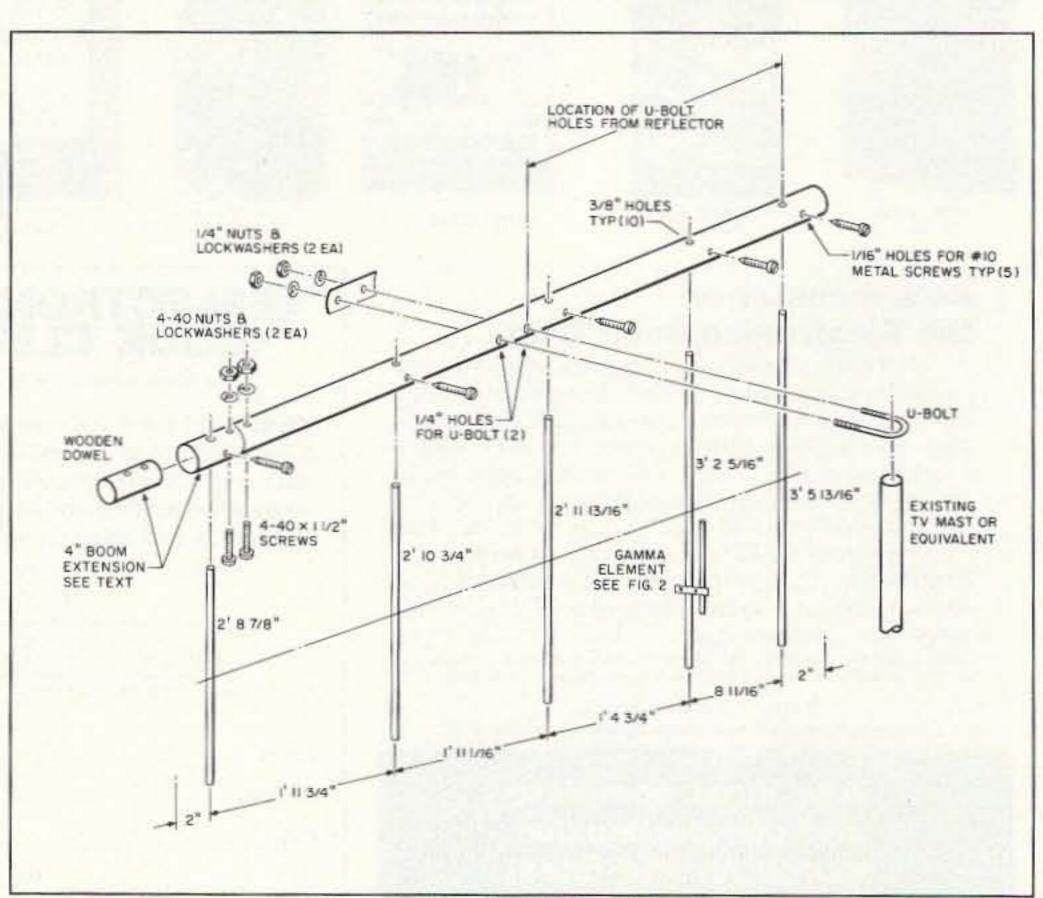


Figure 1. An exploded view of the yagi.



MODEL VS-50M

ASTRON POWER SUPPLIES


. HEAVY DUTY . HIGH QUALITY . RUGGED . RELIABLE .

SPECIAL FEATURES

- SOLID STATE ELECTRONICALLY REGULATED
- FOLD-BACK CURRENT LIMITING Protects Power Supply from excessive current & continuous shorted output
- CROWBAR OVER VOLTAGE PROTECTION on all Models except RS-3A, RS-4A, RS-5A, RS-4L, RS-5L
- MAINTAIN REGULATION & LOW RIPPLE at low line input Voltage
- . HEAVY DUTY HEAT SINK . CHASSIS MOUNT FUSE
- THREE CONDUCTOR POWER CORD except for RS-3A
- . ONE YEAR WARRANTY . MADE IN U.S.A.

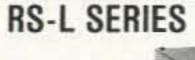
PERFORMANCE SPECIFICATIONS

- INPUT VOLTAGE: 105-125 VAC
- OUTPUT VOLTAGE: 13.8 VDC ± 0.05 volts (Internally Adjustable: 11-15 VDC)
- RIPPLE Less than 5mv peak to peak (full load & low line)
- All units available in 220 VAC input voltage (except for SL-11A)




MODEL Colors Continuous ICS* Size (IN) Shipping H × W × D Wt. (Ibs.)

• LOW PROFILE POWER SUPPLY SL-11A • • 7 11 23/4 x 75/6 x 93/4 11






MODEL	Continuous Duty (Amps)	ICS* (Amps)	Size (IN) H × W × D	Shipping Wt. (lbs.)
 POWER SUPPLIES 	WITH BUILT IN CIGA	ARETTE LIC	GHTER RECEPTACLE	
RS-4L	3	4	31/2 x 61/8 x 71/4	6
RS-5L	4	5	31/2 x 61/8 x 71/4	7



RM SERIES MODEL

MODEL RM-35M

 19" RACK MOUNT POW 	ER SUPPLIES	12 CM C-1001		
MODEL	Continuous Duty (Amps)	ICS* (Amps)	Size (IN) H × W × D	Shipping Wt. (lbs.)
RM-12A	9	12	$5\frac{1}{4} \times 19 \times 8\frac{1}{4}$	16
RM-35A	25	35	$5\% \times 19 \times 12\%$	38
RM-50A	37	50	51/4 × 19 × 121/2	50
RM-60A	50	55	$7 \times 19 \times 12 \frac{1}{2}$	60
. Separate Volt and Amp Meter				
RM-12M	9	12	$5\frac{1}{4} \times 19 \times 8\frac{1}{4}$	16
RM-35M	25	35	$5\% \times 19 \times 12\%$	38
RM-50M	37	50	$5\% \times 19 \times 12\%$	50
RM-60M	50	55	$7 \times 19 \times 12 \frac{1}{2}$	60





MODEL RS-7A

11111 00111			00			
	Co	lors	Continuous	ICS.	Size (IN)	Shipping
MODEL	Gray	Black	Duty (Amps)	(Amps)	$H \times W \times D$	Wt. (lbs.)
RS-3A			2.5	3	$3 \times 4\% \times 5\%$	4
RS-4A			3	4	3% × 6½ × 9	5
RS-5A			4	5	$3\frac{1}{2} \times 6\frac{1}{3} \times 7\frac{1}{4}$	7
RS-7A	•		5	7	$3\frac{3}{4} \times 6\frac{1}{2} \times 9$	9
RS-7B			5	7	$4 \times 7\frac{1}{2} \times 10\frac{3}{4}$	10
RS-10A			7.5	10	$4 \times 7 \frac{1}{2} \times 10^{3/4}$	11
RS-12A		•	9	12	$4\frac{1}{2} \times 8 \times 9$	13
RS-12B			9	12	$4 \times 7\frac{1}{2} \times 10\frac{3}{4}$	13
RS-20A			16	20	5 × 9 × 10½	18
RS-35A			25	35	5 × 11 × 11	27
RS-50A			37	50	6 × 13¾ × 11	46

RS-M SERIES



MODEL RS-35M

MODEL	Continuous Duty (Amps)	ICS*	Size (IN) H × W × D	Shipping Wt. (lbs.)
 Switchable volt and Amp meter RS-12M 	9	12	4½ × 8 × 9	13
 Separate volt and Amp meters RS-20M 	16	20	5 × 9 × 10½	18
RS-35M	25	35	5 × 11 × 11	27
RS-50M	37	50	6 × 13¾ × 11	46

VS-M AND VRM-M SERIES



MODEL VS-35M

 Separate Volt and Amp Meters • Output Voltage adjustable from 2-1 	5 volts • Current	limit adjustable from	n 1.5 amps
to Full Load		200	TELL Y

	207	ontinuou		ics.	Size (IN)	Shipping
MODEL		uty (Amps @10VD	C @5VDC	(Amps) @13.8V	$H \times W \times D$	Wt. (lbs.)
VS-12M	9	5	2	12	$4\frac{1}{2} \times 8 \times 9$	13
VS-20M	16	9	4	20	5 × 9 × 10½	20
VS-35M	25	15	7	35	5 × 11 × 11	29
VS-50M	37	22	10	50	6 × 13¾ × 11	46
· Variable rack mo	ount power supplies					
VRM-35M	25	15	7	35	51/4 × 19 × 121/2	38
VRM-50M	37	22	10	50	$5\% \times 19 \times 12\%$	50

RS-S SERIES



Built in speaker

	Co	lors	Continuous	ICS*	Size (IN)	Shipping
MODEL	Gray	Black	Duty (Amps)	Amps	$H \times W \times D$	Wt. (lbs.)
RS-7S	•		5	7	4 × 7½ × 10¾	10
RS-10S			7.5	10	4 × 7½ × 10¾	12
RS-12S			9	12	$4\frac{1}{2} \times 8 \times 9$	13
RS-20S			16	20	$5 \times 9 \times 10\%$	18

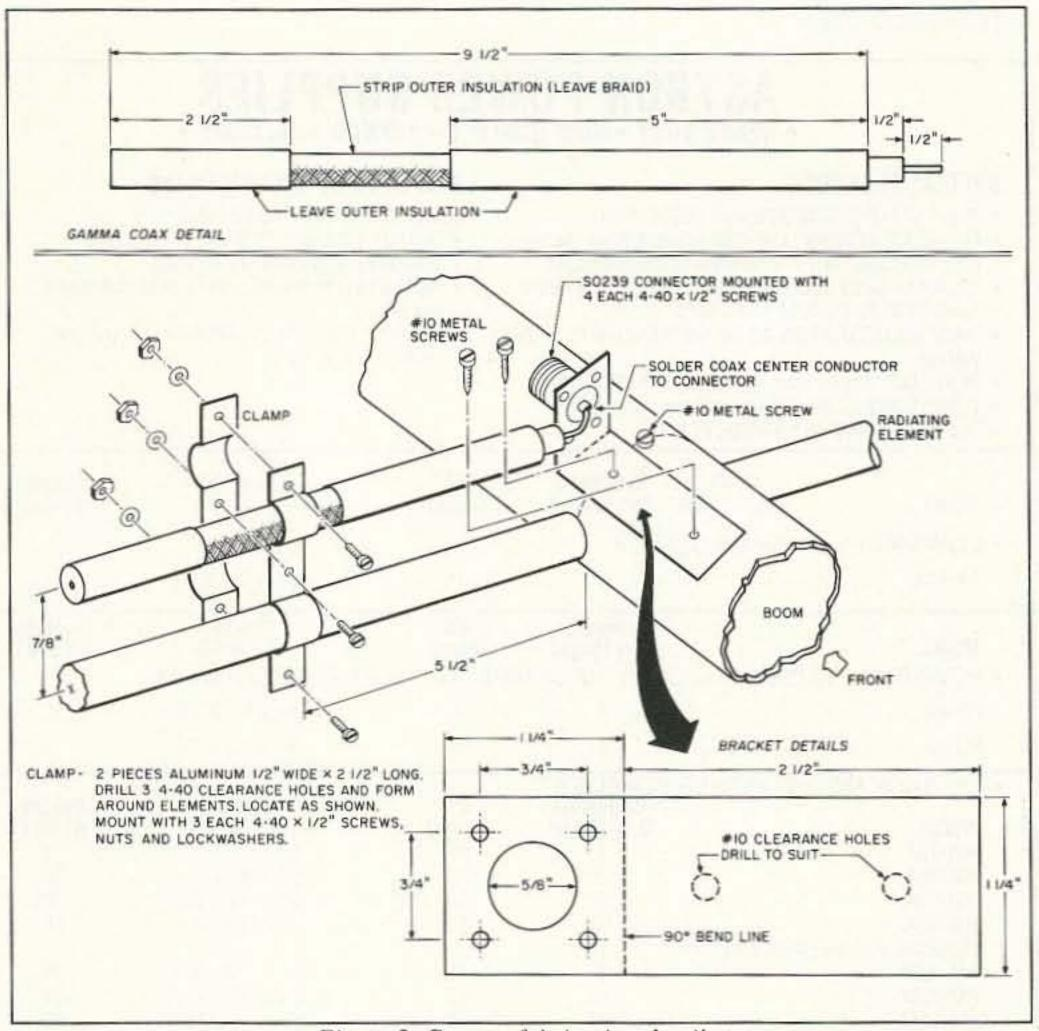


Figure 2. Gamma fabrication details.

side the 1-1/4-inch outside diameter aluminum tubing. This allows an extension to be made to the boom. I added a 4-inch piece, making the total length 76-1/4 inches. Two holes were then drilled through the metal and the wood for the two #4-40 x 1-1/2-inch screws. (Aluminum pipe in longer lengths is available at some stores.)

A bench vice was used to hold the boom in a fixed horizontal position. I used a plumb line to find the top point on both ends of the boom. Then I scribed a line running the length of the boom. Along this line I measured out the element spacing, and centerpunched each one. Before punching, however, I double-checked each element spacing for an accuracy of as close to 1/16 of an inch as possible.

At each element measurement, I scribed a line around the boom diameter. If you use a drill press to make the holes, all this will be unnecessary. I used an electric hand drill, so I wanted to find the bottom hole as accurately as possible, and drill from both sides, rather than taking a chance on holding the hand drill straight.

To accomplish this, I cut a strip of paper and wrapped it around the diameter. With this strip of paper marked properly, I could accurately find each 180 degree point for every element measurement.

After marking the paper strip for one boom diameter, you just lay it out flat and measure and mark the halfway point. Then wrap it around the diameter, and the halfway mark will be the 180 degree point. After centerpunching them, you can drill the holes. Using a 3/8-inch drill bit on the hand drill, I drilled each element from both sides of the diameter towards the center of the boom.

Next, I drilled the 1/16-inch holes at 90 degrees to the large holes for the #10 metal screws. These holes are for securing the elements once they have been installed. I located the proper 90 degree point with the same paper technique as before.

Now you can locate the U-bolt holes and use the same technique with the paper to center the 1/4-inch clearance holes. Drill from opposite sides again to get the holes straight.

Assemble the elements by cutting them to the correct length, as listed in the design parameters. I found it was easier to center the elements during installation by first measuring each element and marking the center point, then second, measuring from the center point in either direction 5/8 of an inch, and third, scribing a circle around the diameter of the element. Then you can push the elements into the 3/8-inch diameter holes, as shown in Figure 1, until the scribed circle is flush with the boom.

If enough care has been taken drilling the holes, you may be able to drive the elements in and not have to use the #10 screws to hold them in place. If the fit is sloppy, use the screws and tighten them until they touch the elements. (Flatten the screws on the tip with a file before insertion—this makes them fit against the elements a little better than a

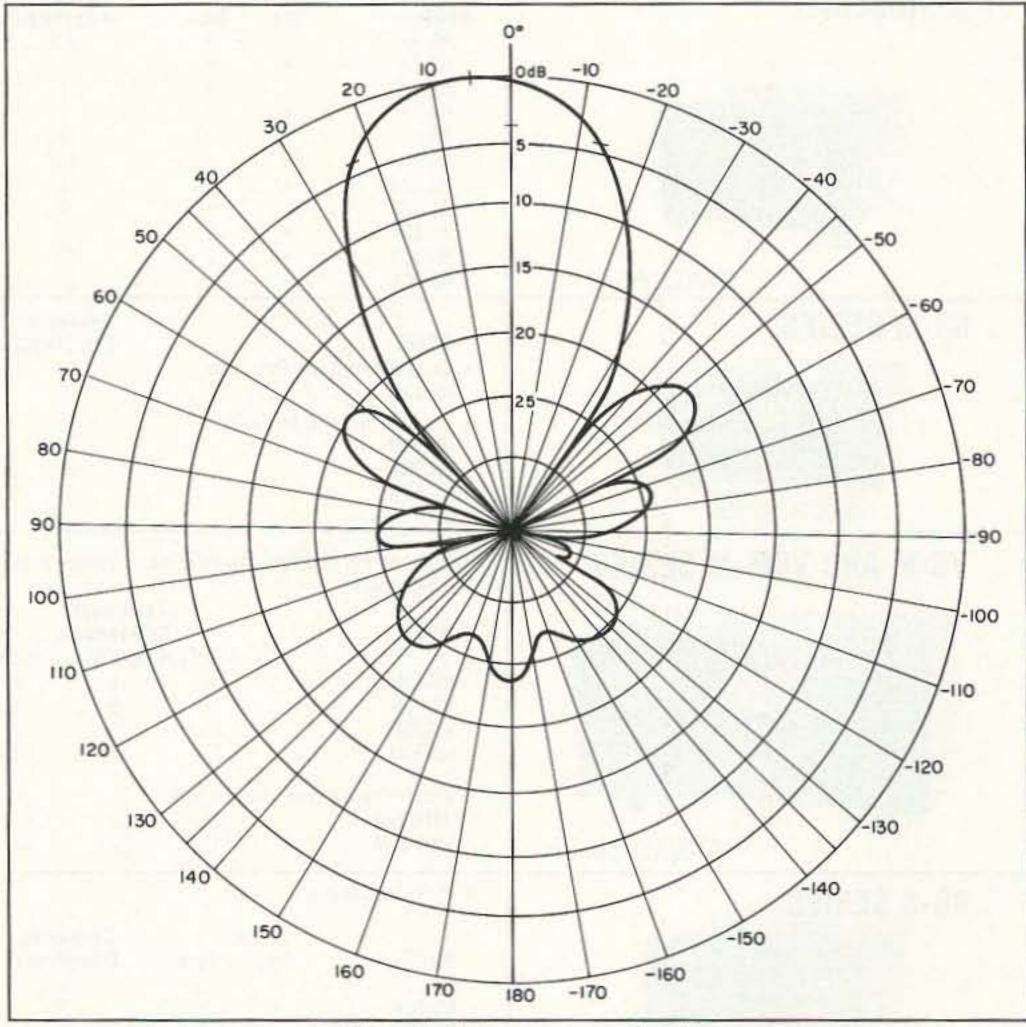


Figure 3. E-plane pattern sketch.

VERSATILITY! MEASURE POWER FROM 2mW to 10kW WITHIN 5% OF READING.



balancing bridge detecting scheme that permits fast, accurate readings from 2mW to 10kW over frequencies from 200 kHz

who else but


able, AC and battery portable, rechargeable portable, or AC and battery rack mount. Carrying case optional.

30303 Aurora Rd., Cleveland OH 44139 U.S.A. • (216) 248-1200 • TLX: 706898 Bird Elec UD • FAX: (216) 248-5426

© Copyright 1991 Bird Electronic Corp.

CIRCLE 176 ON READER SERVICE CARD

ELIMINATE NI-CAD BATTERY PROBLEMS!



WITH Ready

DECHARGING SYSTEM

READY-PAK JR. restores Ni-Cads to their "FULL CAPACITY" by properly decharging cells and packs. Automatically stops discharge at proper level, then balances and equalizes cell voltages! For AAA thru D cell groupings, or packs which are between 70 MaH and 1200 MaH. HTs, cellular phones, RC hobby, metal detectors, cordless phones and tools etc. all use Ni-Cads ...get'em back in shape with READY-PAK JR.!

- MADE IN USA -



Chk., M.O. (FL add sales tax)

Each Unit Only \$44.95

EACH UNIT COMES WITH THESE CONNECTION SYSTEMS:

Alligator clips, 9v battery snap, and Adjustable Velcro system to fit all X-ceiver and cellular flat packs.

CREDIT CARD ORDERS ONLY!

1-800-392-8374 24 Hrs. 7 Days FAX (904) 562-8209 (P.O. # only)

CAMCORDER OWNERS! ask about READY-PAK II for 6v, 9.6v and 12v packs

CHOOSE FROM 3 MODELS!

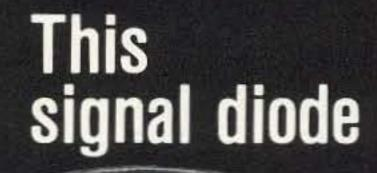
Original Unit for 3.6, 4.8, 6, 7.2 Volt

Low Range Unit for 7.2, 8.4, 9.6, 10.8 Volt

High Range Unit for 9.6, 10.8, 12, 13.2 Volt

SIAR ELECTRONICS

237 Pond Pine St. Tallahassee, FL 32310-9081 For More Information: 8 am to 8 pm EST Mon-Fri (904) 575-1207





survived a 20,000 **AMPERE** Lightning Strike and a

1KV/NS EMP Pulse.

It was protected by a USA made, Patented, coaxial protector that has low **VSWR** < 1.1 to 1 and < 0.1 dB loss.

No other protector in the world works better.





- For 50 to 93 ohm systems.
- For coax to 6 GHz and to 50 KW.
- For telephone and data lines.
- For Power Mains 3Ø 480VAC.
- For chemical ground rods.

"To Keep You Communicating... We Changed Blitz To Bliss"



2225 Park Place P. O. Box 9000 Minden, NV 89423-9000 (702) 782-2511 • (800) 325-7170 FAX: (702) 782-4476

CIRCLE 49 ON READER SERVICE CARD

Table 1. Center Design Yagi on 146 MHz

Gain: 14 dBi Bandwidth for 1.5 to 1 VSWR: 3 MHz Beamwidth E-plane 37 degrees Beamwidth H-plane 42 degrees Front-to-Back Ratio: Greater than 20 dB Sidelobes: Greater than 15 dB down Length 76-1/4 inches Weight Less than 2 pounds

sharp point.) Double-check the fit by pulling and pushing on the elements. Tighten as necessary, but do not over-tighten, as this will distort the element and could tear the thin skin of the boom.

Gamma Construction

Fabricate the gamma parts as shown in Figure 2. The gamma is simple and very effective. The length of coax provides the series capacitance, and the slider provides the inductive adjustment. The combination provides the resistive component. Cut a 10-1/2-inch length of RG-8, RG-9, RG-213, or RG-14 cable. All will work because they naturally have a capacitance of about 29 pF per foot.

Trim two 1/2-inch segments at one end as shown in Figure 2, one all the way down to the center conductor, and the other through the outer insulation and braid. Cut the outer insulation only from a 2-inch section that will be in contact with the gamma slider. The total braid left on the coax piece should be 9-1/2 inches for about 23 pF series capacitance.

Table 2. The "Stu Henderson Yagi" for 146 MHz

Reflector length	=509/f	3' 5-13/16"
Space #1	= 106/f	8-11/16"
Radiator length	= 466/f	3' 2-5/16"
Space #2	= 204/f	1' 4-3/4"
Director #1 length	= 436/f	2' 11-13/16"
Space #3	=280/f	1' 11-1/16"
Director #2 length	=423/f	2' 10-3/4"
Space #4	= 289/f	1' 11-3/4"
Director #3 length	=400/f	2' 8-7/8"
Where f is in megahertz.		

Fabricate the connector bracket and mount the SO-239 connector. Align the bracket on the boom at 45 degrees from the elements, and drill the mounting holes for the #10 metal screws. Solder the coax piece to the connector and mount the remainder of components.

Final Adjustments

Fabricating the antenna to the dimensions specified, and holding the tolerance to 1/16 of an inch, should get you very close to the design parameters. I moved the gamma slider in about 1/4 of an inch, and that is the only adjustment I had to make on the first try.

For the VSWR adjustments, I mounted the yagi on a 10-foot section of TV mast and leaned it against a 4-foot chain link fence. This allowed me to make changes easily. I then mounted the yagi on an existing TV mast and measured the VSWR again. One adjustment of about 1/8 inch was all I needed, and I was close enough on the second try.

Table 3. Materials List for the 2 Meter Yagi

1-1/4" dia., 76" long, 0.05" wall thickness 2 booms 3/8" dia., 6-foot long 3 elements solid or thin wall 1 piece scrap 3" x 4", 1/16" thick

I think the yagi is an easy antenna to build. I have built at least 10 antennas for different frequencies, plus all the models during the design phase in the antenna lab.

The total cost for the antenna, including the connector, U-bolt, and all hardware, is less than \$30. If you also buy a 20-foot mast, a roof support bracket, and 50 feet of coax with two connectors, the cost is still less than \$70. You can buy the necessary materials, hardware, and connectors at most hardware stores and Radio Shack.

Less expensive methods for mounting the antenna are available. One economical approach is to use two chain link fence rails as masting, and a roof bracket. The rails are 10 feet long, interlock with each other, and are about \$6.00 each. The roof bracket can be installed to hold the rails at the roof level. On most houses there will still be adequate antenna space on the mast above roof level.

The yagi described here will work well if fabricated to the specified guidelines. Many variations can be applied, and the results would be just as good or better. Don't hesitate to experiment!



P.O. Box 6522 220 N. Fulton Ave. Evansville, IN 47719-0522

Store Hours MON-FRI: 8 AM - 5 PM SAT: 9 AM - 3 PM **CENTRAL TIME**

SEND A SELF ADDRESSED STAMPED (2 STAMPS) ENVELOPE (SASE) FOR NEW AND USED EQUIPMENT SHEETS.

WARRANTY SERVICE CENTER FOR: ICOM, KENWOOD, YAESU

FOR SERVICE INFORMATION CALL (812) 422-0252 MONDAY - FRIDAY

TERMS:

Prices Do Not Include Shipping. Price and Availability Subject to **Change Without Notice** Most Orders Shipped The Same Day COD's Welcome











PK-232MBX Multi-Mode Controller PK-88 RS-232 Packet Controller PCB-88 Packet Board—IBM Isopole 144—2 Meter	134.95 164.95
ALINCO (HUGE INVENTORY-PLEAS) DR-599T 2M/440 MHz Deluxe Mobile. DR-570T 45W 2M/35W UHF DR-119T 50W 2 Meter DJ-F1 2M, 5W HT DJ-580T 2M/440 HT DJ-162TD Delux 2M, HT	\$639.95 CALL CALL CALL
ALLIANCE HD-73 Rotator U-105	\$175.00
AMERITRON AL-811 three 811A Tubes	. 974.95
ASTRON RS-20A 16-20 Amp. RS-35A 25-35 Amp. .RS-20M 16-20 Amp. w/Meters RS-35M 25-35 Amp. w/Meters RS-50M 37-50 Amp. w/Meters	144.95 114.95 159.95
BUTTERNUT HF6VX 6 Band Vertical A17-12 17 & 12 Meter Kit TBR-160S 160M	48.95
800 New Interconnect	
COMET CA-2x4MAX 2M/440 4.5/11.9 18 '4". CA-2x4FX 2M/440 4.5/2.2 5 '11"	

CX-224 2M/220/440 Triband Mobile ... 66.95

CUSHCRAFT	20-25 12-2
A4S HF Tribander	\$379.95
A3S 10,15,20M Tribander	319.95
R7 Sever: Band Vertical	369.95
DIAMOND	
X-200 6/8 db 8.3 ' 2M/440	\$134.95
X-500NA 8.3/11.7db 17.2 ' 2M/440 .	179.95
HEIL	
Boom MIC Set (Wired)	\$77.95
ICOM	
IC-728 New HF Transceiver	CALL
IC-765 Gen. Cov. Xcvr/PS/Tuner	CALL
IC-751A Gen. Cov. Xcvr	CALL
IC-735 Gen. Cov. Xcvr	CALL
IC-725 Gen. Cov. Xcvr	
IC-2410 VHF/UHF 45W/35W	CALL
IC-229H 50W FM	CALL
IC-228 2M Mobile	CALL
IC-901 Fiber Optic	
IC-W2A 2M/440 Handheld Xcvr	
IC-P2AT 2.5W 2M Handheld Xcvr	
IC-2GAT 7W 2M Handheld Rec	
IC-2SRA 2M, HT w/50kHz-905MHz Xo	VI CALL
KANTRONICS	
KAM All Mode	\$279.95
KPC-2 Packet Controller	159.95
KENWOOD	
TS-950SDX Delux Digital Xcvr	CALL
TS-850SAT Xcvr w/Receiver, Tuner	CALL
TS-450SAT Compact Xcvr	CALL
TM-741A 50W, 2M/440MHz	CALL
TM-641A 2M/220MHz, FM Xcvr	CALL
TM-241A 50W, 2M, FM, HT	CALL
TM-732A New 2M/440 Mobile	The second second
TH-28A New 2 Meter Handheld	
TH-78A New 2M/440 Handheld	CALL
LARSEN	
2M, 440 MHz Mag Mount Antenna	\$62.95

	MFJ (LARGE STOCK-COMPETITIVE I	PRICES)
	989C 3KW PEP Antenna Tuner	
	986 3KW PEP Antenna Tuner	
	921 300W, 2M/220 Tuner	
	949D 300W Mtr/DL/Switch/Bln	129.95
	207 HF SWR Analyzer	89.95
	4228 Keyer/Paddle Combination	124.95
	815B 1.8-30 MHz RMS/PEP	59.95
	1214 Color Fax, RTTY, CW, ASCII	149.95
	1278T Turbo Multi-Mode Cntr	
	1278 Multi-Mode Controller	
	1274 Packet Controller	139.95
	1270B TAPR TNC-2 Clone	119.95
	247 SWR Analyzer W/Freq. Counter	169.95
	346 LCD Frequency Counter	159.95
	RF Concepts	
	2-23 2/30W 2M Amp w/Pre-amp	\$119.95
	2-317 30/170W 2M Amp	
	4-110 10/100W 440MHz Amp	
	2/70G 3/30-5/20W 2M/440 Amp	234.95
	STANDARD	
	C558A 2M/440 MHz HT w/CTCSS	\$519.95
	C528A 2M/440MHz HT w/CTCSS	
	C168A 2M Sub-Mini Deluxe HT	
	TEN-TEC	
	Omni-VI New HF w/DSP	CALL
	VALOR	- Unit
	PA-555 2M/440 Base Antenna	150.05
		125000
	YAESU (LARGE STOCK—PLEASE C	
	FT-1000D 200W Deluxe HF Xcvr	
	FT-1000 200W HF Xcvr	
	FT-990 100W HF Xcvr	
	FT-890 High Performance HF Xcvr	
	FT-767 Gen. Cov. Xcvr/PS/Tuner	
	FT-747GX HF Xcvr	GALL
	FT-5200 2M/440 50/35W	
	FT-2400H 2M 50W	CALL
	11-415 Delux ZM, H1	UALL
)	MENT	

LARGE STOCK OF USED EQUIPMENT.

ORDERS & PRICE CHECKS

800-729-4373

NATIONWIDE & CANADA

LOCAL INFORMATION 812-422-0231

FAX 812-422-4253

GaAs FET **PREAMPS**

at a fraction of the cost of comparable units!

LNG-(*) **ONLY \$59** vired/tested



FEATURES:

- Very low noise: 0.7dB vhf, 0.8dB uhf
- High gain: 13-20dB, depends on freq
- Wide dynamic range resist overload Stable: low-feedback dual-gate FET
- *Specify tuning range: 26-30, 46-56, 137-150, 150-172, 210-230, 400-470, 800-960 MHz



ONLY \$29 kit, \$44 wired/tested

· GaAs FET Preamp similar to LNG, except designed for low cost & small size. Only 5/8"W x 1-5/8"L x 3/4"H. Easily mounts in many radios.

*Specify tuning range: 25-35, 35-55, 55-90, 90-120, 120-150, 150-200, 200-270, 400-500 MHz.



 GaAs FET Preamp with features similar to LNG series, except automatically switches out of line during transmit.

25W. Tower mounting brackets incl. *Specify tuning range: 120-175, 200-240, or 400-500 MHz.

Use with base or mobile transceivers up to

HELICAL RESONATOR **PREAMPS**

GaAs FET preamps with 3 or 4 section helical resonators reduce intermod & cross-band interference in critical appli-MODEL HRG-(*), \$80 vhf. cations. \$110 uhf. *Specify tuning range: 142-150, 150-162, 162-174, 213-233, 420-470 MHz.



RECEIVING CONVERTERS

Low noise converters to receive vhf and uhf bands on a 10M receiver. Choice of kit with case & BNC jacks, kit less case \$49, kit w/case \$74, w/t in case \$99. Request catalog for complete listings.

- VHF input ranges avail: 136-138, 144-146, 145-147, 146-148 MHz.
- UHF input ranges avail: 432-434, 435-437, 435.5-437.5 MHz.

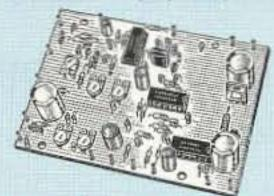
TRANSMITTING CONVERTERS

XV2 for vhf and XV4 for uhf. Models to convert 10M ssb, cw, fm, etc. to 2M, 432, 435, and for atv. 1W output. Kit only \$89. PA's up to 45W available. Request catalog for complete listings.

ACCESSORIES



ENCODER. Adjustable for any tone. Designed especially for repeaters, with remote control activate/deactivate provi-.kit \$29, wired/tested \$69




COR-3 REPEATER CONTROLLER.

Features adjustable tail and time-out timers, solid-state relay, courtesy beep, and local speaker amplifierkit \$49

CWID. Diode programmed any time in the field, adjustable tone, speed, and timer, to go with COR-3kit \$59



COR-4 kit. Complete COR and CWID all on one board for easy construction. CMOS logic for low power consumption. Many new features. EPROM programmed; specify call kit \$99, w/t \$159




TD-2 TOUCH-TONE DECODER/CON-TROLLER kit. Full 16 digits, with toll-call

restrictor, programmable. Can turn 5 functions on/off. Great for selective calling, too!kit \$89, wired/tested \$149

AP-3 AUTOPATCH kit. Use with above for repeater autopatch. Reverse patch and phone line remote control are stdkit \$89, wired/tested \$149

AP-2 SIMPLEX AUTOPATCH Timing Board kit. Use with above for simplex operation using a transceiver kit \$39



MO-202 FSK DATA MODULATOR kit.

Run up to 1200 baud digital signals through any fm transmitter with full handshakes. Radio link computers, telemetry gear, etc.kit \$49, w/t \$79

DE-202 FSK DEMODULATOR kit. For receive end of link.kit \$49, w/t \$79

9600 BAUD DIGITAL RF LINKS. Lowcost packet networking system, consisting of new MO-96 Modern and special versions of our 220 or 450 mHz FM Transmitters and Receivers. Interface directly with most TNC's. Fast, diode-switched PA's output 15 or 50W.

If you always thought a microprocessor-controlled repeater had to be expensive, LOOK AGAIN! You could easily spend this much just for a controller.

REP-200 REPEATER

A premium repeater with autopatch and many versatile dtmf control features at less than many charge for a bare-bones repeater! We don't skimp on rf modules, either! Check the features on R144 Receiver, for instance: GaAs FET front-end, helical resonators, sharp crystal filters, hysteresis squelch.

Kit \$1095; w/t only \$1295!



REP-200V Economy Repeater Kit. As above, except uses COR-4 Controller without DTMF control or autopatch. Kit only \$795. REP-200N Repeater with no controller. For use with external controller, such as those made by ACC. Kit only \$695, w/t \$995.

- Available for the 143-174, 213-233, 420-475, 902-928 MHz bands. FCC type accepted for commercial service (vhf and uhf).
- Rugged exciter and PA, designed for continuous duty.
- Power out 15W (25W option)143-174 MHz; 15W 213-233; 10W uhf or 902-928MHz.
- Accessory add-on PA's available with power levels up to 100W.
- Six courtesy beep types, including two pleasant, sequential, multi-tone bursts.
- AUTOPATCH: either open or closed access, toll-call restrict, auto-disconnect.
- Reverse Autopatch: two types, auto-answer or ring tone on the air.
- Pulse (rotary) dial option available.
- DTMF CONTROL: over 45 functions can be controlled by touch-tone. Separate 4-digit control code for each function, plus extra 4-digit owner password.
- Owner can inhibit autopatch or repeater, enable either open- or closed-access for repeater or autopatch, and enable toll calls, reverse patch, kerchunk filter, site alarm, aux rcvr, and other options, including two auxiliary external circuits.
- . The cwid message, dtmf command codes, and owner-specified default parameters for cor and cwid timers and tones are burned into the eprom at the factory.
- . Cw speed and tone, courtesy beep and tail timers, and courtesy beep type can all be changed at any time by owner-password-protected dtmf commands.
- Auxiliary receiver input for independent control or cross linking repeaters.
- Many built-in diagnostic & testing functions using microprocessor.
- Color coded led's indicate status of all major functions.
- Welded partitions for exciter, pa, receiver, and controller. PEM nuts hold covers.
- 3-1/2 inch aluminum rack panel, finished in eggshell white and black.

HIGH PERFORMANCE XMTRS & RCVRS FOR REPEATERS, AF & DIGITAL LINKS, TELEMETRY, ETC.

FM EXCITERS: 2W continuous duty. TCXO & xtal oven options. FCC type accepted for com'l high band & uhf. TA51: 143-174, 213-233

MHz ...kit \$109, w/t \$189. TA451: 420-475 MHz ...kit \$109, w/t \$189. TA901: 902-928 MHz,

(0.5W out); w/t \$219. VHF & UHF AMPLIFIERS.

For fm, ssb, atv. Output levels from 10W to 100W. Several models starting at \$99.

FM RECEIVERS:

 R144/R220 FM RECEIVERS for 143-174 or 213-233 MHz. GaAs FET front end, 0.15uV sensitivity! Both crystal & ceramic if filters plus helical resonator front end for exceptional selectivity: > 100dB at ±12kHz (best available anywhere!) Flutter-proof hysteresis squelch; afc tracks drift. ...kit \$149, w/t \$219.

 R451 FM RCVR, for 420-475 MHz. Similar to above. ...kit \$149, w/t \$219.

 R901 FM RCVR, for 902-928MHz. Triple-conversion, GaAs FET front end. ...\$169, w/t \$249.

 R76 ECONOMY FM RCVR for 28-30, 50-54, 73-76, 143-174, 213-233 MHz, w/o helical res or afc. ...Kits \$129, w/t \$219.

R137 WEATHER SATELLITE RCVR for 137 MHz. Kit \$129, w/t \$219.

 For complete info, call or write for free catalog. Send \$2 for overseas air mail. For casual interest (U.S. only), check reader service; allow 3-4 weeks.

- Order by mail, fax, or phone (9-12, 1-5 eastern time).
- Min. \$5 S&H charge for first pound plus add'l weight & insurance.
- Use VISA, Mastercard, check, or UPS C.O.D. (\$5100).

OUR 30TH YEAR! hamlronics, inc.

65 MOUL RD. - HILTON NY 14468-9535 Phone 716-392-9430 - FAX 716-392-9420

Common Audio and Speaker Bus

Control noise pollution chaos.

by Hugh Wells W6WTU

If your ham shack is like mine, you have accumulated a number of receivers to monitor all of the frequencies and local activities you're interested in. This can cause a couple of problems, beginning with noise pollution. Also, after becoming addicted to listening to these frequencies, you want to be able to monitor them when you're in a different part of the house. I've solved both problems by installing a common audio bus around the shack and remote speakers throughout the house.

With each receiver blaring away, it was next to impossible to hold a conversation with someone, either in person or on the air, without turning down the volume control on each receiver. I wanted to have a common volume control for all of them, and an audio bus system as shown in Figure 1 was the solution to this problem.

Later, I wanted to monitor the receivers, using remote speakers at several
locations in the house. Each remote
speaker needed an independent volume
control that wouldn't affect the bus volume. Figure 2 shows my solution for
this. Although I've used both circuits in
my audio bus system, the two could be
combined into one system by using the
circuit shown in Figure 2. One speaker
and its volume control could be placed
in the shack, and the remote speakers
placed at convenient locations in the
house.

In my application, the solution to the common bus system required two independent bus impedance values. Also, one receiver and the remote amplifier had to be powered up and down by remote control along with the receiver's audio being distributed by the bus.

Common Audio Bus

The common audio bus (Figure 1) from all of the receivers had to be high impedance in order to isolate, to a degree, each receiver's output from the bus. Without isolation, bus audio would be driven back into each receiver's out-

put circuit. Assuming a common audio bus of any relatively high impedance, each receiver would inject a small audio signal voltage into the bus. Current/power into the bus was of little concern, and I preferred to keep it at a low value. Because the output from each receiver was taken from the 8 ohm headphone/speaker jack, a nearly correct load impedance was need-

ed for each receiver to maintain performance. I found that a 10-ohm, 1/2-watt carbon resistor worked well as a load since it was not necessary to develop very much audio power in order to drive the bus.

I used a high input impedance amplifier to receive the bus audio voltage and provide speaker audio for the shack. The amplifier was capable of

producing about four watts of audio power, which was more than adequate. I've not specified here any particular amplifier circuit for use with the bus as almost any tubed or solidstate amplifier would work in the system. However, I have a preference for the LM383 IC, which is capable of providing up to 8 watts of audio.

Some attention was required in

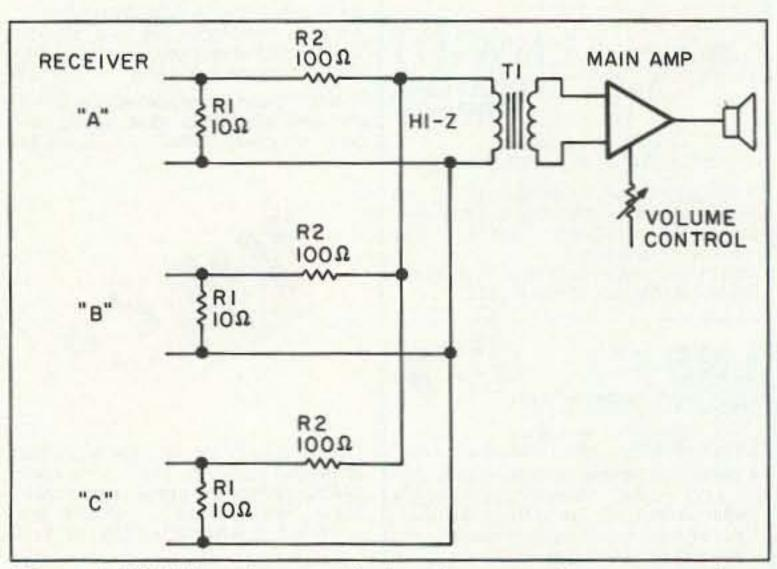


Figure 1. High impedance audio bus for connecting many receivers to a single amplifier.

matching the bus-to-amplifier impedance. I found it desirable to use a coupling transformer between the amplifier and the bus to provide DC isolation, as a hum problem developed through a ground loop between one receiver and the amplifier. The hum problem was easily solved by installing a 600/600-ohm line transformer at the input of the amplifier. It could just as easily have

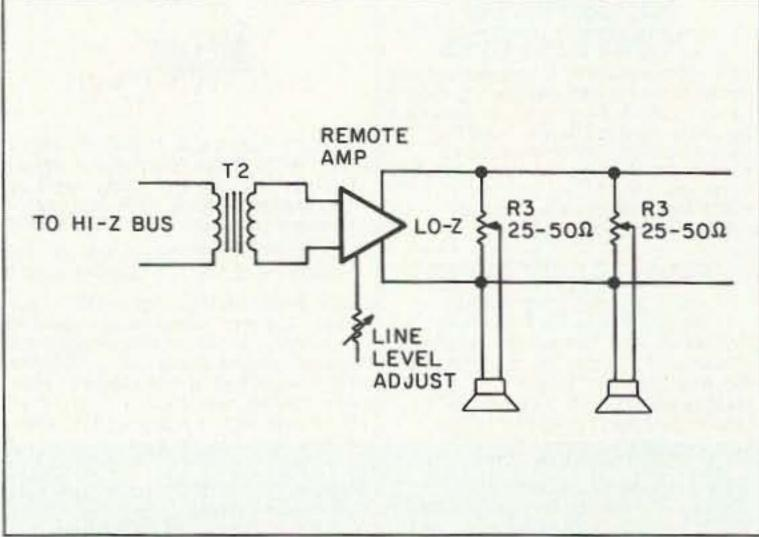



Figure 2. Low impedance audio bus for driving passive remote speakers.

36 73 Amateur Radio Today • September, 1992



FANGE - MHZ

RF SIGNAL BAR GRAPH

HIGH SENSITIVITY 1.5 GHZ RF COUNTER

1500000

DOT

BATT

15-BG

GATE

MED

SLOW

STARTEK

FREQUENCY COUNTERS

MODEL 15-BG

ULTRA HIGH SENSITIVITY RF DETECTOR - COUNTER 2 INCH LED BAR GRAPH

Regular \$220. value !!

\$169.

SPECIAL LIMITED TIME OFFER
PLEASE MENTION THIS AD FOR SPECIAL PRICE

STANDARD FEATURES FOR ALL 6 MODELS

- 3 to 5 HOUR BATTERY PORTABLE OPERATION
- NI-CAD BATTERIES & 110VAC ADP/CHARGER INC.
- 1 PPM TCXO TIME BASE WITH EXTERNAL ADJ.
- 3 GATE TIMES, AUTO DECIMAL PLACEMENT
- HOLD SWITCH (WORKS PROPERLY- NO GATE CHG)
- 9-12VDC AUTO-POLARITY POWER INPUT
- StarCab™ QUALITY ALUMINUM CABINET
- COMPUTER AIDED CIRCUIT DESIGN
- TOP QUALITY COMPONENTS SOCKETED IC's
- COMPATABLE WITH MFJ-207/208 ANT. ANALYZERS
- FULL YEAR PARTS & LABOR LIMITED WARRANTY
- DESIGNED & ASSEMBLED IN THE USA

ACCESSORIES:

AC-CHG

#CC-90 BLACK VINYL CARRYING CASE \$12.00 #TA-90 TELESCOPING BNC ANTENNA 12.00 #P-110 PROBE, 200 MHZ, 1X-10X 39.00 #M207IC CABLE FOR MFJ-207/208 10.00

STARTEK INTERNATIONAL INC. FT. LAUDERDALE, FL. USA

STARTEK Bar Graph counters are simply the best for

finding frequencies, testing, adjusting, repairing or locating

RF devices. Superior sensitivity, longer battery operation,

high quality USA construction and sub-compact size are just a few of the reasons to select a STARTEK counter.

SAME DAY SHIPMENT


& specifications subject to change without notice or obligation.

FACTORY DIRECT ORDER LINES Orders & Information 305-561-2211

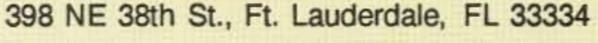
Orders only

800-638-8050 FAX 305-561-9133

TERMS: Shipping-handling charges for Florida add \$4 + tax, US & Canada add 5% (\$4 min - \$10 max), others add 15% of total. COD fee \$4. VISA, MC or DISCOVER accepted. Prices







STARTEK INTERNATIONAL INC

SELECT YOUR STARTEK POCKET COUNTER" TODAY !



1350 1 MHZ - 1300 MHZ QUALITY & ECONOMY (REPLACES #1500A) \$129

15-UHS

1 MHZ - 1500 MHZ

ULTRA HIGH SENSITIVITY
(REPLACES #1500HS)

2500 10 HZ - 2400 MHZ HI-Z INPUT - LO RANGE HIGH SENSITIVITY *#4400 SEGNEZ PREOLENCY COUNTER

SANCE

SANCE TO MARK HOLE

AND TO MARK HOLE

SECOND

3500 10 HZ - 3500 MHZ HI-Z INPUT - LO RANGE HIGH SENSITIVITY \$250



15-BG 1 MHZ - 1500 MHZ ULTRA HIGH SENSITIVITY 2 INCH BAR GRAPH \$SPECIAL\$



35-BG 1 MHZ - 3200 MHZ ULTRA HIGH SENSITIVITY 2 INCH BAR GRAPH \$265

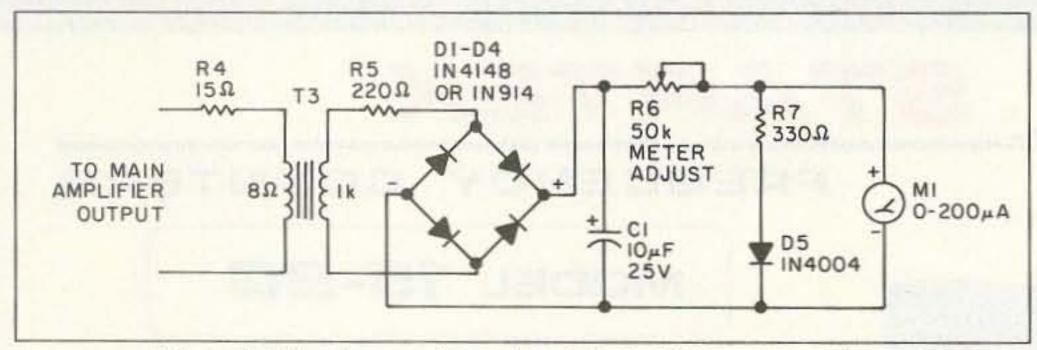


Figure 3. VU-style meter for setting audio levels on a common bus.

been installed at the output of the receiver. Further, the bus system is unshielded, unbalanced and works well as long as noise doesn't develop through ground loops, etc. The bus was made using #24 (paired) speaker wire strung along the shelves in the shack with terminal blocks attached periodically to accept receiver output.

I also tried an 8/500-ohm transistor radio output transformer for matching the bus to the amplifier input. It worked well, but the voltage step-up ratio required more amplifier input attenuation than I wanted for my application.

As an aside, I did notice some frequency response changes, though, while experimenting with different transformer input impedance values. Specifically, when using a 4/10k-ohm impedance ratio followed by a resistor attenuator to reduce the signal voltage, I observed a loss of low frequencies. It was necessary to bypass the attenuator with a capacitor to regain some low frequency response. Of course, the attenuation ratio changed, too. The use of a 1:1 ratio transformer solved the response and signal voltage problems.

Once the audio bus was operating to my satisfaction, I soon wanted to extend the system into the house for remote monitoring. Rather than modifying the first system, I developed a low impedance bus for remote speakers, as indicated in Figure 2. I wanted a single amplifier to drive all of the remote speakers rather than having an amplifier installed at each speaker, which would have required an added power bus. Again, a 4-watt amplifier was transformer-coupled to the high impedance audio bus and the output of the amplifier wired to the remote speakers. Each remote speaker consisted of a 2-inch/16ohm transistor radio speaker mounted into a box, along with a 20-50-ohm pot used as a volume control. The actual pot resistance value was not found to be critical and values from 15 to 150 ohms worked well. Note that the pot wiper was connected to the speaker, not the bus. The object was to vary the audio power in the speaker without affecting the audio level on the bus. Rarely was it necessary to use more than about 250 mW at a re-

mote speaker, therefore the pot usually stayed below the midpoint.

Frequency response and intermodulation distortion on the audio bus was not a problem. It seems that most amplifiers have a fairly linear sine wave response in the audio spectrum, preventing noticeable mixing products from being created when several audio signals are simultaneously present.

VU Meter

When setting the audio level at each receiver, I found it convenient to have a meter (VU-style) connected to the bus to observe the average signal level from each receiver. (See Figure 3.) I connected the meter circuit to the output of the "main" amplifier, adjusted the output of one receiver to a comfortable level and adjusted pot R6 to provide a mid-scale pointer swing. The output level of each receiver was adjusted to provide the same amount of pointer swing. Because the meter worked so well, it remains connected to my system to provide a continuous VU-style indication for received signals.

The VU-style meter obtains its power directly from the audio output of the "main" amplifier. To obtain sufficient voltage to swing the meter, I used a stepup transformer and rectified the output to provide DC. Because of pointer ballistics, a 10 µF capacitor was used to provide a long time constant to dampen the otherwise rapid pointer movement. I attached a series-connected diode and resistor across the meter to create a squarelaw non-linear pointer movement. The purpose was to reduce the pointer velocity as it approached the upper mechanical pointer stop, but yet provide an adequate swing below mid-scale. In theory, as the voltage across the meter rises to 0.7 volts, the 330-ohm resistor is shunted across the meter coil, reducing the meter sensitivity and slowing upward pointer movement. Almost any meter having a sensitivity from 50 µA to 200 µA works well in the circuit. A 0-1 mA could also be used, but cir-cuit values would have to be adjusted to accommodate the higher meter current value.

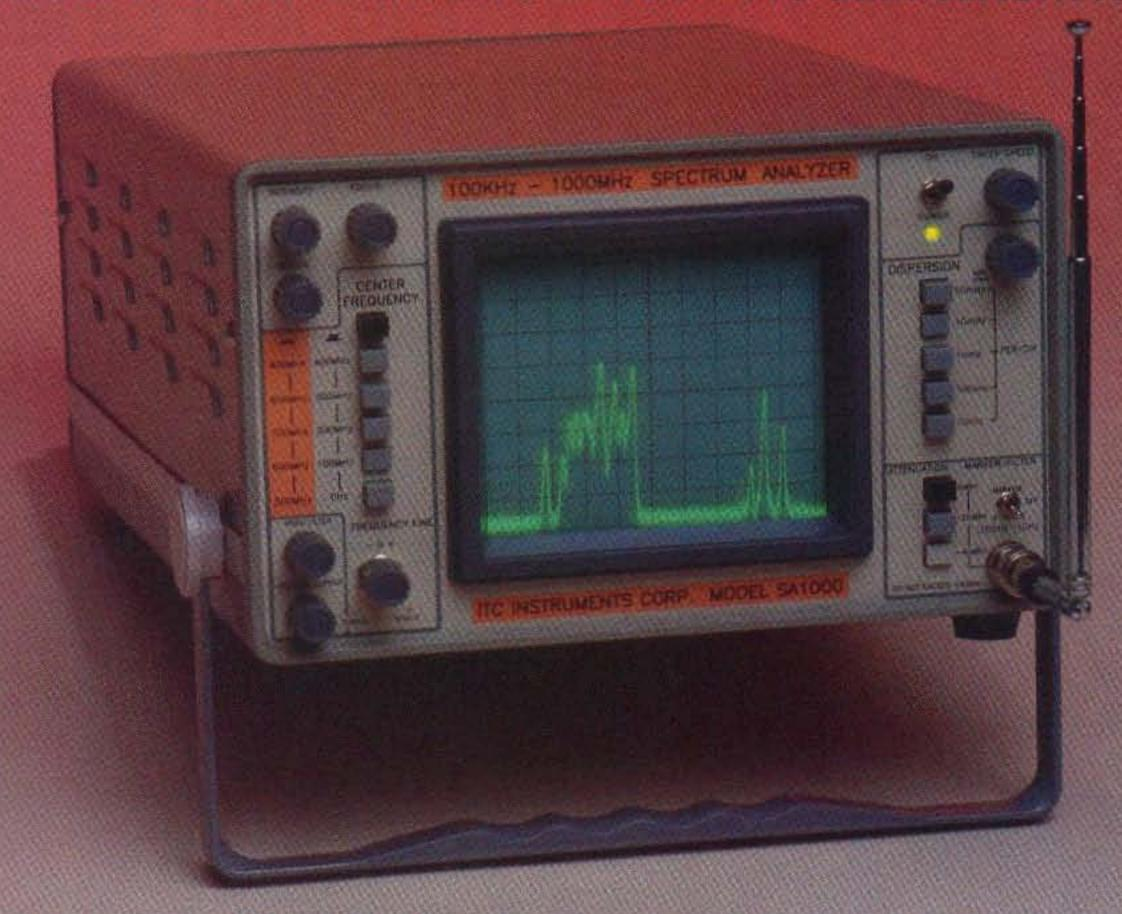
Since installing the common audio bus in my shack, I've been able to free up several independent speaker enclosures for use elsewhere in addition to combining the audio output of several receivers into a common speaker. I've also met my objective of having a single volume control for all of the sounds emanating from the receivers. If your shack needs some audio organization, consider trying a common audio bus system.

	F	Parts List	
C1	10 uF 25V electrolytic cap	Radio Shack	272-1013,1025
D1,4	1N4148 or 1N914 diode	Radio Shack	276-1122
D5	1N4001-1N4004 diode	Radio Shack	276-1101, 1102, 1103
R1	10 ohm 1/2 watt		
R2	100 ohm 1/2 watt		
R3	25-50 ohm pot	Radio Shack	271-265
		All Electronics	#POTS-50
R4	15 ohm 1/2 watt		
R5	220 ohm 1/2 watt		
R6	50k ohm pot	Radio Shack	271-1716
		All Electronics	LTP-50K
R7	330 ohm 1/2 watt		
T1, 2	1:1 turns ratio transformer	Radio Shack	273-1374
		All Electronics	600/600 ohm #TCTXS
			600/600 ohm #TCTX-1
			300/300 ohm #CPTX-2
ТЗ	8/1k ohm audio output trans	Radio Shack	273-1380
M1	Any 50-200 μA panel meter		

(Minimum order is \$10.) Phone: (800) 826-5432.

INTRODUCING THE FIRST AFFORDABLE OOO MHz SPECTRUM ANALYZER

80 Db ON SCREEN DYNAMIC RANGE - 110 dbm SENSITIVITY



QUALITY - PERFORMANCE - BEST DOLLAR VALUE

A MUST FOR EVERY SHOP: Perfect for every Ham Shack, RF Lab, EMI Test Lab, TV-AM-FM Broadcast Station, and Radio Service Shop...SA Series Analyzers are just the right instruments to use as a Pan Adaptor for your HF rig. Tune up an HT radio...Tune Filters, Duplexers, Cavities, Mixers and recievers... CATV/MATV/Satellite systems.. Check RF cables, RF amps. and Connectors...Check and adjust Security Transmitters and Recievers... Evaluate all RF based Systems ... All this in a single Instrument for only \$1295.00 Model SA500 / \$1495.00 Model SA1000 (suggested list price)

EASY TO USE...NO FRILLS: ITC SA series Analyzers provide unsurpassed performance, with just a dozen easy to operate well organized controls...The SA Series controls are simple to understand and use, even if you never used a Spectrum Analyzer before you will be on line in no time.

FEATURES...FEATURES:
The Baseline Clipper controls the low end noise to signal ratio...The Video

Filter can be used at any frequency and dispersion setting...The Vertical Position control calibrates the vertical position and sets the Baseline reference point... The input attenuator control sets the reference points at 0 dBm, -20 dBm or -40 dBm... 5 Center Frequency select pushbutton switches, a ten turn Fine Frequency control, combined with A 50 MHz Crystal Oscillator Marker that places a marker at each 50 MHz point from 50 MHz to 1000 MHz, making frequency identification very easy when using the SA1000 or SA500. The DC to 50 MHz per/div. pushbutton dispersion control, allows full 80 dB on screen

MODEL SA500



dynamic range from DC to 50 MHz dispersion settings with out degradation of the on screen dynamic range, plus a continuously variable dispersion control.

PERFORMANCE and LOW COST:

The SA Series Spectrum Analyzers have been designed utilizing a revolotionary new proprietary Log Amplifier, which provides -110 dBm senitivity (.7 microvolts)...And up to 80 dB on screen dynamic range with a Vertical Amplitude Accuracy: of +/- 2 dB over 70 dBm, +/-3 dB over 80 dBm... Frerquency Range of 2 Mhz to 1000 MHz SA1000 and 2 MHz to 600MHz SA500... A 5" Display with 10 dBm per/div. on 8 Vertical Fixed Divisions, DC-50 MHz per/div. on 10 Horizontal Fixed Divisions... Dimensions 6"H x 12"W x 17" D, Weight 15 LB...Plus all these features at one third the cost of most low cost Spectrum Analyzers on the market today...The Model SA1000 and SA500 Spectrum Analyzers offer you the best performance to price ratio in the market today and it's MADE IN THE USA. If you need a truely high performance Spectrum Analyzer at a truely low price order an ITC Analyzer today.



SPECIAL INTRODUCTORY OFFER SAVE UP TO \$400 VALUE CALL FOR INFORMATION OR TO ORDER 1-800-232-3501



ALL PRICES AND SPECIFICATIONS ARE SUBJECT TO CHANGE WITHOUT NOTICE OR OBLIGATION. M/C, VISA, AE, DISCOVER, CHECK, MONEY ORDER OK.
PRICES INCLUDE SHIPPING AND INSURANCE VIA UPS GROUND (USA). CA. RESIDENTS PLEASE ADD SALES TAX. DEALER INQUIRES WELCOME.

Distributed By Navtec 1303 Avocada Ave., Suite 193 Newport Beach, CA 926622 714-721-8085 FAX 714-721-8085



JR1-2000F

Fully Automatic MOSFET HF LINEAR AMPLIFIER

- 1 kW No-Tune Power Amplifier
- 48 MOSFET'S SINGLE ENDED PUSH-PULL (SEPP) DESIGN
- BUILT-IN AUTOMATIC ANTENNA TUNER
- HIGH-EFFICIENCY SWITCHING POWER SUPPLY



The JRL-2000F is the world's first MOSFET HF linear amplifier, designed using the same high technology found in JRC's professional high-power radio transmitters. Featuring a heavy-duty power amp that incorporates 48 RF power MOS-FETs to ensure low distortion and clean output up to 1,000 watts (100% duty cycle, 24 hour) SSB/CW, plus a

high-speed automatic antenna tuner with memory capacity of 1820 channels for instant QSY. Plus a high efficiency switching power supply (80V-264V) with power factor correction to supress AC line currents, an automatic antenna selector for up to four antennas and a wireless remote control unit.



JRC Japan Radio Co., Ltd.

430 Park Ave, 2nd Floor New York, NY 10022 Phone: (212)355-1180 Fax: (212)319-5227 Telex: 961114 JAPAN RADIO NYK CIRCLE 159 ON READER SERVICE CARD

73 Review

by Gordon West WB6NOA

The MAX System 5-Element Quad

Easy to assemble and very portable.

Cellular Security Group 4 Gerring Road Gloucester MA 01930 Telephone: (508) 281-8892; (800) 487-7539

Price: \$59.95, plus \$4 S & H

come unique and interesting antennas Oare available from the Cellular Security Group. Now, I realize that this name may seem a little strange for a company that builds antennas, but their PVC-based antennas are distinctly unique. I have their little telescopic PVC ground plane, and it works super for class demonstrations and portable work. With all the little ground plane elements pushed in you can get up as high as 450 MHz. Fully extended, you are down around 130 MHz. I can't think of anyone else with a collapsible VHF/UHF ground plane!

Quad antennas for 2 meters VHF have the distinct advantage of portability and quick assembly. The 5-element quad from this manufacturer uses sturdy white PVC tubing pre-drilled for the boom and the Fiberglas spreaders, and an extra PVC tube for a push-on attachment to support the boom.

Assembly

The 2 meter quad is great for newcomers because everything is pre-assembled. The stranded copper wire elements are clearly marked for the three directors: one driven, and one reflector placement. The wire has soldered-on spreader caps that simply pop on to each spreader assembly. The wire element is one total wavelength long, with each side a quarter wavelength. Directors are about five percent smaller than the driven element, and the reflector is approximately five percent larger.

The quad takes about five minutes to assemble. The spreader simply pushes into the holes on the boom. Red-tip spreaders are for the reflector, blue for the director, and black for the driven elements. Cellular Security Group's new improved version of their original 5-element quad also features cotter pins for the exact placement of each Fiberglas rod. The rods behave just like Fiberglas should, and are quite flexible.

As you attach the copper caps with the wire element pre-soldered on, there is gentle pressure that bows the elements either forward or backward. It makes no difference which way you bow the elements-just make sure that each set of spreaders is bowed in the same direction.



Photo A. The Cellular Security Group's 5-element quad comes complete with a PVC mast.

The driven element features a matching network which is mounted on the horizontal wire element for long-range, 2 meter, SSB horizontal polarization, or on the vertical side for 2 meter repeater communications. And for fox hunting, you can quickly add in attenuation when you get close to the hidden transmitter by simply going from one




Photo B. The sturdy PVC design keeps the boom from sagging. Be sure to bow all of the spreaders in the same direction.

polarization to the other by swinging the quad on its side.

Performance

Once the quad was assembled we looked at its resonant bandwidth on the handy MFJ SWR analyzer. We backed up our findings with a Bird Model 43 wattmeter. With the antenna held safely above our heads, the SWR was a perfect 1:1.1 at 145 MHz, and at band edges 1:1.4 to 1. This makes it plenty broadband for use just outside the 2 meter ham band by Coast Guard auxiliarists, Civil Air Patrol operators, and MARS operation.

When we elevated the antenna to rooftop level of a single story house, the SWR minimum shifted down slightly 1 MHz. We were still well below 1:1.4 to 1 at the top of the band.

Since this lightweight portable quad makes a handy transmitter-hunting antenna, we were curious to examine what effect hand-holding the boom might have on the directivity of incoming signals, as well as on the overall performance of the antenna. As

Never Call CQ Again!


The WB2OPA LogMaster Plus/Plus

HF Logging System for PC Compatibles

- QSY and Send DX Spots From DX PacketCluster Window.
- Generate Custom Reports Without Having To Learn A Programming Language - Completely Menu Driven.
- Auto "Needs" Indicator As You Enter Log Information.
- Used By The Gordon West Radio School.
- Voice Keyer Support Included for the DCI-100 Audio Board (available for \$199.95).
- 30 Day Money Back Guarantee.

\$69.95 Complete

Demo Disk \$5.00 (Refundable With Purchase)



Sensible Solutions

P.O. Box 474, Middletown, NJ 07748, U.S.A, Tel: 1-800-538-0001 Outside Of U.S. (908) 495-5066

VISA And MasterCard Accepted "Professional Software For The Radio Amateur - The Difference Is Clear To See"

European Distributor: L.E. Reimers Box 213, S-261 23 Landskrona, Sweden Tel: 0418-14174

POWER AMPLIFIERS ATV - SSB - FM - CW - PACKET - REPEATER / 2 Meters - 1.2 Ghz.

	PD-144N	144-148 Mhz.	Preamp.	Incl.	FM	4-5 watts = 35 W	T/R	\$129.
	PD-144-3	144-148 Mhz.	Preamp.	Incl.	Linear	4-5 watts = 35 W	T/R	139
	PD-144N-2F					COLOR OF WALES	urice	-
		144-148 Mhz.	Preamp.	Yes	FM	4-5 watts = 60 W	T/R	175.
	PD-220N	222 Mhz.		No				
	PD-440N	420-450 Mhz.		No	Linear	1/2 or 4-5W = 18W		
	PD-440N	420-450 Mhz.		Yes	100000000000000000000000000000000000000	1/2 or 4-5W = 18W		
	PD-440N-1	*		No		1/2 or 4-5W = 35W		
	PD-440N-1	:	W	Yes		1/2 or 4-5W = 35W		
	PD-440N-2	*		No		1/2 or 4-5W = 60W		
	PD-440N-2R	*	4	And the last		a care access	0.00	199.
	PD-440N-3	*		No	:	3-4W = 60W	T/R	
	PD-440NM	41		No	**	1/2 W = 6W	(23.23	75.
	PD-440NM			No	*	1/2 W = 6W	T/R	
	PD-900N	902-928 Mhz.	. #	No	FM	1/2 W= 10W	200	65.
	PD-900N	902-928 Mhz.	*	No			T/R	90.
	PD-33LHP	902-928 Mhz.	.00	No	Linear		200	265
		902-928 Mhz.		No	-11	1 W= 16W	T/R	299.
	PD-33LP	#	in-	No		1 W= 16W 1 W= 6.5W		119.
	PD-33HP			No		6 W= 15W		125.
	PD-33VLP-I	*			Hybrid	5mw. =8W		123.
	PD-33VLP	*			Linear			59.
	PD-33 Doub	ler 70 cm. = 33	cm.			1/2 W = 1/2 W		65.
	PD-33 Doub	ler 70 cm. = 33	cm.			3/2W =1.0W		85.
	PD-1200N	1.2 Ghz.	Preamp	No	*	1 W= 18W		149
	PD-1200N-2	1.2 Ghz. 1.2 Ghz.		No		1 W= 16W		
	P*1.3-1.218304-1	P. C. BARLE		Years		1 W= 16W	T/R	299.
	PD-1200N-1	1.2 Ghz.		No.		3 W=36W	1000	285
	THE PROPERTY OF					\$25.00 - 139.00		
•								

VHF-UHF MICROWAVE PRODUCTS Preamplifiers / Power Amplifiers 144 Mhz. - 2.3 Ghz.

P. A. for repeater or commercial use. Outputs: 1.5 watt to the 65 watt range. We will custom build if desired. Power amps. for use in the 900 mhz. region using the "HOME VIDEO" system transmitters. Ex: GEMENI VC-2000. ATV line samplers for ATV use. Power Meter included. Interdigital Filters: 70 cm. & 33 cm. Aluminum Welded 7 pole, \$170.00 and up. ANTENNA SWITCH BOXES: 20-300 watts, 2 mtrs.-2.3 Ghz. Prices reasonable. Made in the U.S.A. All products are warranted. Call or write for catalog.

210 Utica St., Tonawanda, NY 14150 (716) 692-5451

All Aluminum

Chassis Kits

Cabinet Kits Assembled Cabinets

Slope Box Kits UHF & VHF Antenna Power Divider Kits

Rack Shelves

Rack Equipment Cabinets Antenna Grounding Kits

Tower Mounted Box Kits Dipole Hangers Other enclosures

Small sheets Aluminum and Brass

Byers Chassis Kits

Charles Byers K3IWK 5120 Harmony Grove Road, Dover, PA 17315 Phone 717-292-4901

> Between 6PM and 9:30PM EST. Eves. "Distributorship Available"

> > CIRCLE 222 ON READER SERVICE CARD

The Best Value TWO METERS!

Ground Plane 3 Element Quad 39.95

Antennas 5 Element Quad 59.95

> 1-800-487-7539 ORDERS Master Card & VISA Accepted

508-281-8892 508-768-7486

FAX

US Shipping \$4.00 MA add 5%

Send Orders To: Cellular Security Group 4 Gerring Road Gloucester, MA 01930





O ICOM

Let's Talk Radio 7 days a week 6 pm to 12 pm Spacenet-3 Transponder 21 6.2 Audio



9:00 am - 5:30 pm weekdays

Weekends and evenings by appointment.

280 Tiffany Avenue Jamestown, New York 14701 Wasteen New York's finest ... assateur radio deales! PH. (716) 664-6345 (800) 752-8813 for orders only

CIRCLE 14 ON READER SERVICE CARD

FCTRONIC OMPONENTS

Whether you order 1 part or all 39,504...MOUSER stocks and...can ship today!!

> CALL (800) 992-9943



for your FREE CATALOG

2401 Hwy 287 N. Mansfield, TX 76063

MOUSER ELECTRONICS

Sales & Stocking Locations Nationwide

CIRCLE 64 ON READER SERVICE CARD

Say you saw it in 73!

Why buy a TNC? PC HF FAX + PC SWL \$179.00

SPECIAL COMBINATION OFFER

For a limited time, if you order PC HF FAX \$99 (see our other ad in this issue), you can add our new and improved PC SWL 3.0 for \$80.00 instead of our regular low price of \$99.00.

PC SWL contains the hardware, software, instructions and frequency lists needed to allow you to receive a vast variety of digital broadcasts transmitted over shortwave radio. All you need is any IBM PC or compatible computer and an SSB shortwave receiver. The product consists of: Demodulator

Digital Signal Processing Software 200 Page Tutorial Reference Manual World wide Utility Frequency List **Tutorial Audio Cassette with Samples**

PC SWL automatically decodes Morse code, RTTY, AMTOR, SITOR, NAVTEX and ASCII.

PC SWL lets you tune in on world press services meteorological broadcasts, ham radio operators, coastal shore stations, aviation telex and much more digital action on the shortwave bands. Why pay for another expensive box when a simple interface and your PC can do the job? ADVANCED FEATURES:

Tuning Oscilloscope Digital Waveform Presentations Auto Calibration and Code Recognition Continuously Tunable Filter Frequencies Variable Shift Adjustable CW Filter Sensitivity Unattended Capture and Printing Integrated Text Editor Integrated Log and Database

Shell to DOS applications Seamless Integration with PC HF Facsimile Call or write for our complete catalog of products.

Visa & MasterCard welcome. Software Systems Consulting 615 S. El Camino Real, San Clemente, CA 92672

Tel:(714)498-5784 Fax:(714)498-0568

CIRCLE 244 ON READER SERVICE CARD




Photo C. The copper end caps at the corners of each quad loop slide over the ends of the spreader arms allowing you to quickly and accurately assemble the quad.



Photo D. Close-up of the feedpoint assembly.

long as you keep your fingers off of the antenna wires you can't tell the difference. However, we would never suggest holding the antenna by the boom when transmitting-even with flea-powered hand-held transceivers. Rather, use the supplied vertical PVC mast, and you will be assured of low SWR and a good clean forward lobe. It is advertised as an 11 dB forward gain antenna, probably 11 dBi. This is a pretty healthy figure for a boom length of only 5 feet, so I would simply go on record in saying that the quad is very directional, with very noticeable signal attenuation off the sides and off the back. Its front-to-back ratio is listed as 25 dB, but again, the testing we were doing was only with observed incoming and outgoing signal strengths.

Because the unit is so lightweight, it's ideal to take along on a VHF 2 meter mountaintop expedition. You can pack the spreaders and the wire elements inside the PVC tubes for safekeeping. Some little end

caps keep everything in place, and a couple of extra pounds in your backpack is next to nothing on a local hiking trip. You supply your own coaxial cable harness, and we recommend RG8X so as not to distort the wire element attached to the matching network. If you're going to leave this unit out in the open air for some time you would want to seal up the PL259 connection with Coax Seal™ available from Universal Radio, Reynoldsburg, Ohio.

I did work some fantastic DX on this little antenna during the June VHF/UHF contest. An SSB station 400 miles away down in Mexico was able to hear our tropo signals just about as well as nearby operators running long boom yagis with plenty more gain. This proves the point that once a 2 meter path is open, a good directional antenna may really pick up signal strengths at both ends of the circuit.

The MAX System Quad will give you a terrific-performing setup for under \$60. Best of all, everything is color-coded. So, even if you immediately lose the instructions, it would be tough to put this thing together wrong. And since the spreaders are made of Fiberglas-like materials, there's not that age-old problem of pulling down on the wire elements and having a wood dowel suddenly snapping in half. The element end caps are also smoothed out for safety protection, so with a little care this antenna should be safe around everyone on a mountaintop expedition. For added safety at moderate power use you could even coat the bare-stranded wires with a non-conductive, flexible compound available at most hardware stores.

And while assembling this little antenna in less than two minutes isn't much of a chore, it is sort of a kick to let the kids put it together, and to communicate from an antenna akin to a home-brew array.

RF POWER AMPLIFIERS

NEW! 400 WATTS AVG. 44-148 MHz

AIV			4	10	144-148 MHz)
Model	Pin (W)	Pout (W)		Gain/NF dB) (dB)	(13.8 V) Type
50 MHz- 0503G 0508G 0508R 0510G 0510R 0550G 0550RH 0552G 0552RH	1-5 1 10 10 5-10 5-10 25-40 25-40	10-50 170 170 170 170 375 375 375 375	6 28 28 25 25 60 60 55 55	15/0.6 15/0.6 -/- 15/0.6 -/- 15/0.6 -/-	LPA Standard Repeater Standard Repeater HPA Repeater HPA HPA Repeater HPA
144 MHz 1403G 1403G 1409G 1409R 1410G 1410R 1412G 1412R 1452G 1452RH 1452G 1452RH 1454G 1454RH	1-5 25 2 10 10 25-45 25-45 5 5 25 25 5 50-100 50-100	10-50 100 150 150 160 160 160 350 350 350 350 350	6 12 25 24 25 24 20 19 56 56 50 40 40	15/0.6 15/0.6 15/0.6 -/- 15/0.6 -/- 15/0.6 -/- 15/0.6 -/- 15/0.6	LPA Standard Standard Repeater Standard Repeater Standard Repeater HPA Repeater HPA HPA Repeater HPA HPA Repeater HPA Repeater HPA Repeater HPA
220 MHz 2203G 2210G 2210R 2212G 2212R 2250G 2250RH 2252G 2252RH 2254G 2254RH	1-5 10 10 30 30 5 5 25 25 75 75	10-40 130 130 130 130 220 250 220 250 220 250	6 20 19 16 15 40 40 36 36 32 32	14/0.7 -/- 14/0.7 -/-	LPA Standard Repeater Standard Repeater HPA Repeater HPA HPA Repeater HPA HPA Repeater HPA
440 MHz 4403G 4410G 4410R 4412G 4412R 4412R 4448G 4448R 4450G 4450RE 4450RE 4452G 4454G 4454RE	1-5 10 10 20-30 20-30 5 5 5-10 5-10 25 25 75 75	7-25 100 100 100 100 100 175 175 175 175 175	4 19 18 19 18 22 22 34 34 29 29 25 25	12/1.1 12/1.1 	LPA Standard Repeater Standard Repeater HPA Repeater HPA HPA Repeater HPA HPA Repeater HPA HPA Repeater HPA
MO MO	DEL 1410	1	1	MODEL 1	1 450G

All amplifiers (non-rptr) are linear, all-mode with fully automatic T/R switching and PTT capability. The receive preamps use GaAs FET devices rated at .5 dB NF with +18 dBm 3rd order IP. LPA, Standard and HPA amps are intermittent duty design suitable for base and mobile operation. Repeater amps are continuous duty, class C.

Amplifier capabilities: High-power, narrow or wideband; 100-200 MHz, 225-400 MHz, 1-2 GHz, Military (28V), Commercial, etc. — consult factory. A complete line of Rx preamps also available.

RX Preamplifiers NF Gain (dB) Connector Band Model (dB) 25 25 24 0520B BNC 50 MHz 0520N 50 MHz BNC 144 MHz 1420B 24 22 144 MHz 1420N N BNC 220 MHz 2220B 22 18 220 MHz 2220N GNC 4420B 440 MHz 18 440 MHz 4420N 14 BNC 1020B 1.2 GHz 1020N 14 1.2 GHz

Consult your local dealer or send directly for further product information. All Products Made in USA.



TE SYSTEMS TEL. (310) 478-0591 P.O. Box 25845 FAX (310) 473-4038 Los Angeles, CA 90025

Number 12 on your Feedback card

NEW PRODUCTS

Compiled by Hope Currier



NYE ENGINEERING

Nye Engineering has announced a new and unique digital field strength meter for amateur and commercial use. The FS73 "Signal Cube" is a heavy duty model, 2.5" square and 2" deep, with a splash-proof cast aluminum case and has a large 3-1/2 digit LCD display indicating RF amplitude. It is broadband (0.1 to 450 MHz) and can be used for absolute or relative readings. A calibration chart on the back of the unit can be used to determine actual volts per meter, up to 150 MHz. The unit uses a standard 9V transistor battery

and will operate for two months if the battery switch is left on (a low battery message shows on the display).

The FS73 Signal Cube has many uses, including checking radiation patterns of antennas at relatively great distances, and checking RF levels and detecting sources. It is priced at \$159. For more information, contact Nye Engineering Co., Inc., 4020 Galt Ocean Dr. #606, Fort Lauderdale FL 33308; (305) 566-8560, Fax: (305) 537-4711. Or circle Reader Service No. 201.



CONNECT SYSTEMS

The new Model CD-1 from Connect Systems Inc. decodes and displays 104 DCS codes, 50 CTCSS codes and all 16 DTMF digits. The CD-1 is intended to be used with service monitors to provide important additional capabilities. However, it can also be connected to any receiver or scanner to check radios or to monitor shared repeaters and display the current user's DCS/CTCSS code. The CD-1 also displays DTMF

codes such as ANI, access codes, phone numbers, etc. DTMF sequences are automatically replayed just in case you missed it in real time or the sequence was too fast to observe.

For prices and more information, contact Connect Systems Inc., 2064 Eastman Ave., Suite 113, Ventura CA 93003; (805) 642-7184, Fax: (805) 642-7271. Or circle Reader Service No. 205.

RABUN LABS

Rabun Labs, Inc. has announced a new product line that is a revolutionary new concept in electrical and electronic equipment protection technology. The Incipient Lightening Detection and Protection System (ILD/P Series) detects the presence of lightning when a storm is typically 5 to 10 miles away and protects equipment by automatically disconnecting power sources, telephone lines and coax cables. The system automatically restores all

power and other connections after the storm is out of the area. Various models are available for amateur radio and two-way communications equipment, satellite receiving systems, computer and data processing equipment, well pump motors and air conditioning compressors.

For prices and more information, contact Rabun Labs, Inc., P.O. Box 790, Clayton GA 30525; (800) 788-1824. Or circle Reader Service No. 202.



JAPAN RADIO

Japan Radio Company, Ltd. has announced their newest product, the JRL-2000F HF linear amplifier, the world's first MOSFET linear amplifier for the ham radio market. JRC has developed several MOS-FET transmitters for commercial HF applications up to 10 kW, all using the same single-ended push-pull circuit design found in the JRL-2000F. The JRL-2000F's 48-MOS-FET power amplifier offers lower IMD and harmonic distortion than convention bipolar-type transistor amplifiers, a higher output power margin, higher efficiency, greater final device durability, and better linearity across wide frequency ranges. It features a built-in automatic antenna tuner and four anten-

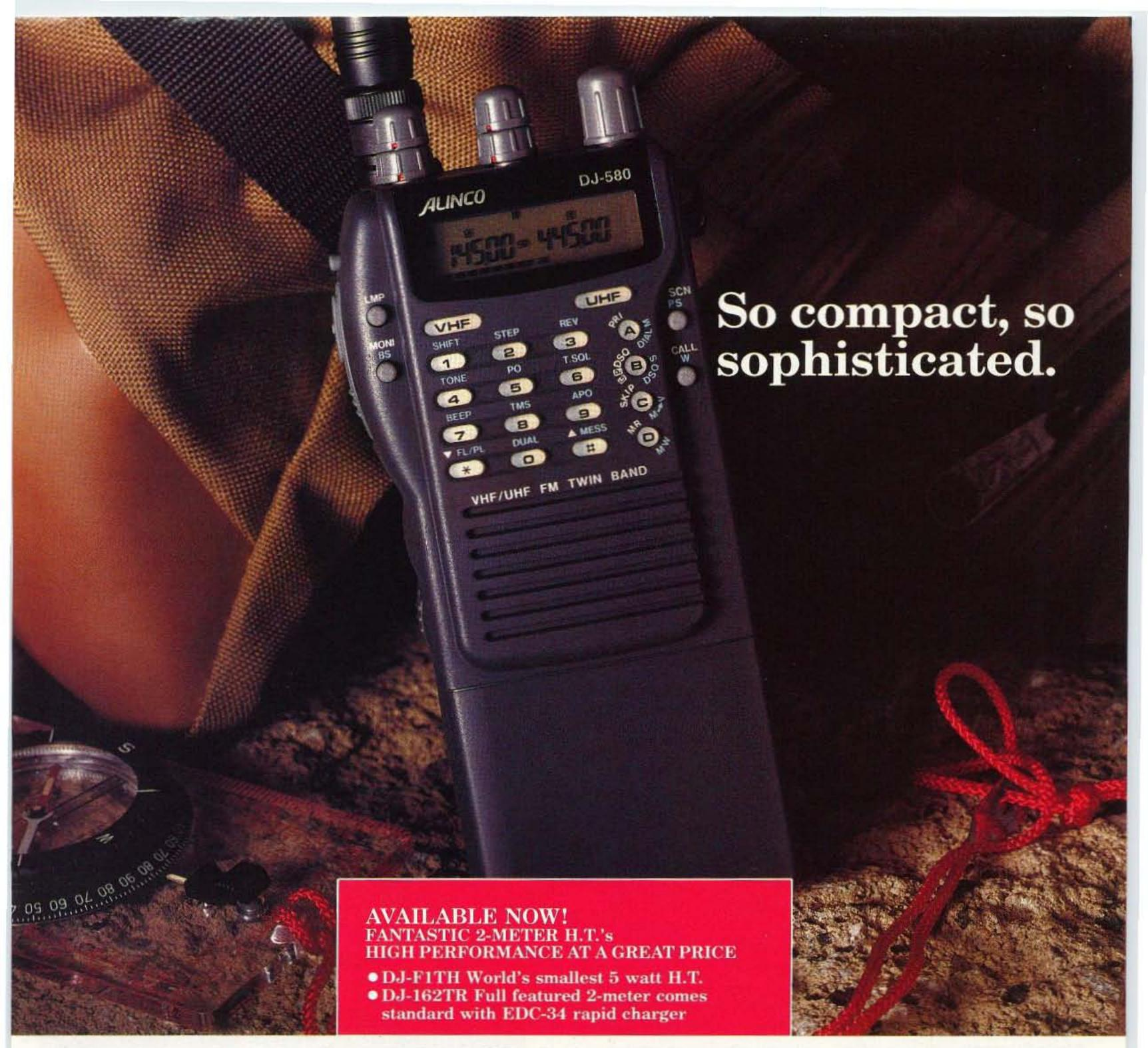
na output connectors. Any exciter can be used; the unit senses the input RF and automatically tunes the amp to the operating frequency. The internal CPU stores band, tuner and antenna settings to one of 1,820 memory channels for fast recall. A built-in switching power supply utilizes a unique power factor correction (CFC) circuit to improve efficiency and reduce power consumption.

The suggested retail price for this amplifier is \$4,899. For more information, contact Japan Radio Co., Ltd., 430 Park Avenue, New York NY 10022; (212) 355-1180, Fax: (212) 319-5227. Or circle Reader Service No. 204.

ANTENNAS WEST

The Pico-J from Antennas West is a sleek, tough end-fed half-wave antenna ready to hang anywhere. It can be attached to window glass or curtain rods, or suspended in an apartment closet, in a patio doorway, in a motel window, or from a light fixture. When not in use it rolls up and fits into a 4 oz. pocket-sized holder.

The Pico-J doesn't need radials for broadband low-angle omidirectional half-wave gain. It improves received signals, stretches simplex range, reaches far-away repeaters, and saves your pack. Priced at \$19.95 ppd., it comes ready for work with 72" isolated coaxial feed-line and a gold pin BNC. For more information, contact Antennas West, 1500 N. 150 W., Provo UT 84604; (801) 375-4664, (800) 926-7373, Fax: (801) 373-8425. Or circle Reader Service No. 203.



New Model DJ-580T

RATED # 1 IN JAPAN, NOW AVAILABLE IN THE U.S.

A super-compact handheld, the tiny DJ-580T is a powerful, feature-packed twin bander. This super-compact HT is the smallest you'll find, and literally fits in the palm of your hand.

Ergonomic design, combined with excellent sensitivity and unbelievable great sound, sets a new standard for miniature HT's.

New MCF function allows you to set the 40 memory channels regardless of which channels you want for VHF or UHF. Any combination is possible.

Alinco's DJ-580T has Full-Duplex Cross Band Operation and Cross Band Repeater Functions with real world power and excellent sensitivity. Airband receive with simple modification.

If the battery is depleted to less than 5 volts, Alinco's Patented <u>Super Low Battery Consumption Function</u> is automatically activated. You can continue to operate the radio all the way down to 3.5 volts. This feature is effective with dry cell batteries only.

This unit has built in DSQ for paging, CTCSS encode and decode standard, various scanning functions, 3 power level selections for each band, bell function, and an illuminated keypad.

Check out the affordable technology of the 90's. Check out ALINCO.



ALINCO ELECTRONICS INC.

438 Amapola Avenue, Unit 130, Torrance, CA 90501 Tel. (310) 618-8616 Fax (310) 618-8758

Two Year Limited Warranty.

Specifications and features are subject to change without notice or obligation.

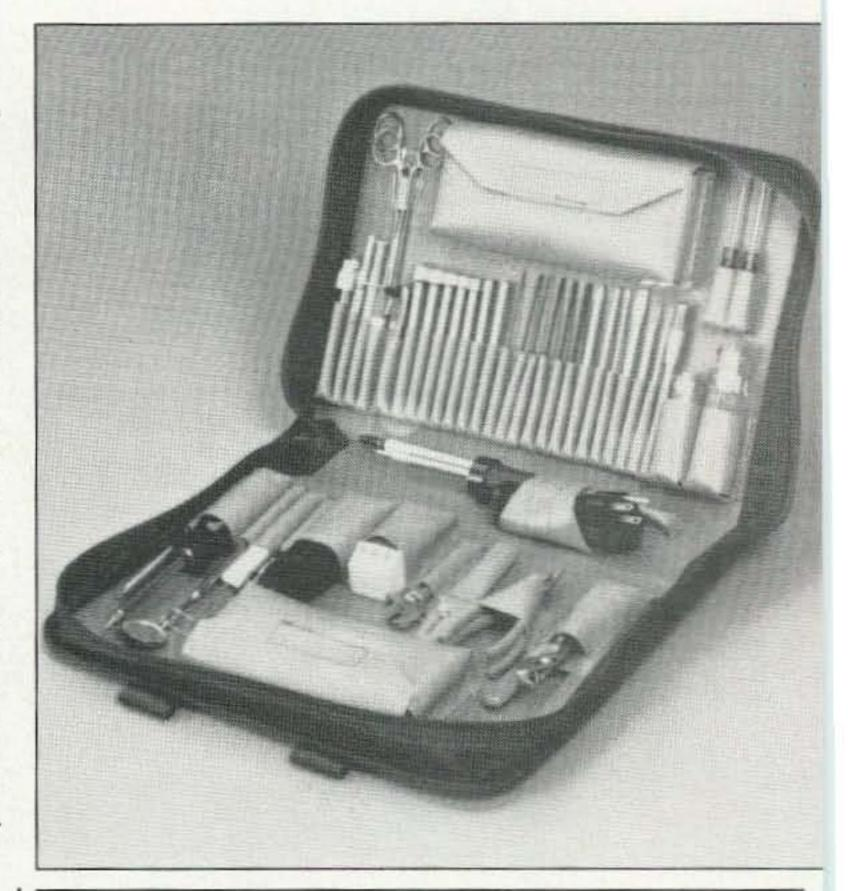
CIRCLE 67 ON READER SERVICE CARD

NEW PRODUCTS

CONTACT EAST

The 68-piece Workstation Specialist Kit from Contact East is designed for specialists servicing PCs, file servers, workstations and I/O devices. It contains commonly needed tools plus special tamper-proof fastener tools needed to access computers and monitors. Included are testers for duplex power outlets and telephone jacks and extractors. Three case styles are available: Model 68-TCD2 with a single compartment, brown Cordura case; Model 68-CDS2 with two compartments (one for documents), in a khaki Cordura Plus case with leatherlike trim and a detachable shoulder strap; and Model 68-CDS3, 100% ESD-safe, with staticconductive foam, grounded through a common point grounding snap, made of specially treated static-dissipative gray Cordura Plus fabric, with a 5-foot ground cord and 5-foot coiled cord and adjustable wrist strap. All cases have three outside pockets.

Prices range from \$235 to \$323. For more information, contact Contact East, 335 Willow Street, N. Andover MA 01845; (508) 682-2000. Or circle Reader Service No. 206.




ELECTRON PROCESSING

Electron Processing has introduced a simple means to put a linked repeater or bi-directional link on the air quickly and without excessive expense. Ease of use and low cost make the BRI-2-DUAL and BRI-2-RB ideal for HT range extension, mobile/ portable repeaters or dual frequency linking operation. The BRI-2-DUAL provides a bi-directional link configuration when connected to two transceivers. In this configuration, all signals received by one radio are transmitted on the other and vice versa. The BRI-2-RB is configured to provide a standard duplex repeater operation with connection to another transceiver in "remote base" type operation. The repeater is then linked to whatever repeater or frequency the second transceiver is tuned to.

No internal modification of your equipment is needed as it connects to the external speaker output of your receivers and the mike jack of your transmitters. All the basic necessities of repeater or relay operation are provided. Audio Isolation and PTT transmitter keying using a VOX circuit makes connection to your equipment simple-just wire your microphone plug! A five-second "hang" time and a three-minute "timeout" timer are both provided (and can be disabled). Both units are powered by 12 VDC.

The BRI-2-DUAL and the BRI-2-RB each sell for \$85, plus a \$5 shipping/handling charge. For more information, contact *Electron Processing*, *Inc.*, *P.O. Box* 68, Cedar MI 49621; (616) 228-7020.

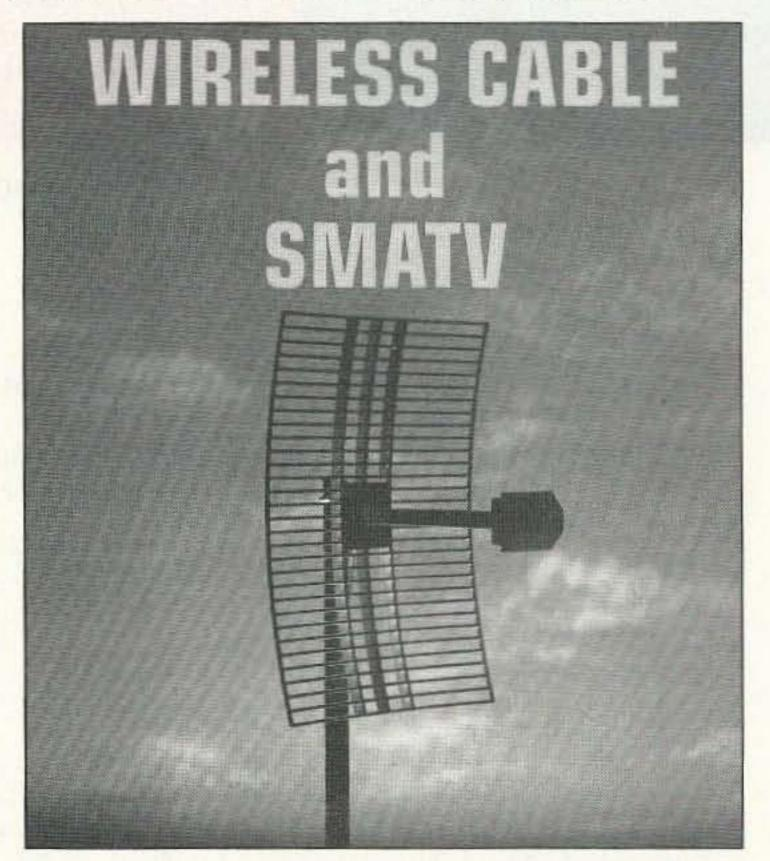


BAYLIN PUBLICATIONS

Baylin Publications has announced a new book, Wireless Cable and SMATV. This 400-page, 8-1/2" x 11" publication expands upon an earlier work, Satellite, Off-Air and SMATV and includes a completely new 170-page section on wireless cable/MMDS systems, as well as a chapter on private cable security systems. It has over 200 pho-

tos and illustrations that support the goal of allowing even a nontechnical person to develop a comprehensive understanding of wireless cable and SMATV.

Wireless Cable and SMATV is priced at \$50, plus \$4 shipping and handling. Contact Baylin Publications, 1905 Mariposa, Boulder CO 80302. Or circle Reader Service No. 207.



46 73 Amateur Radio Today • September, 1992

Handy ONER



POWERFUL

- 12 Volt 6.5 AH PowerPack.
- Boosts H-T to 5/7 watts output.
- 15 times H-T nicad pack.



- MODULA
- Modular mounts for accessories.
- Carries H-T & adapters in one.
- Standard cigarette socket.



PORTABLE

- · Built-in handle & strap.
- · Always ready, no overcharge.
- · For emergency, field day, etc.

"Communications coverage for 10 hours without coming ashore for recharge!"

Robert Walters LakeRidge, VA NO4K

"The PowerPack was flawless and was still working when our (emergency) drill ended."

CE "Jim" Ware W6VKF/7

Concrete, WA

HAM KIT

INCLUDES



POWER PACK

DC PowerPack—Sealed lead acid cell rechargeable up to 1,000 times. Wt. 6.8 lbs., size 7" X 3" X 10". Powers other DC products too.

DC Charger—Recharges in vehicle in 1 to 3 hours.

AC Charger—Recharges at home in 8 to 10 hours.

Modular Clip Holder-Holds H-T, or anything with a belt clip.

Modular Storage Pouch—Carries accessories & adapters.

Modular Light-Constant/flashing light for night or emergency. Powers 8 watts up to 8 hours.

Double Socket—Powers two 12 volt products.

















Optional Solar Charger Kit

Recharges in remote areas in 8 to 10 hours (sunny day). Powers H-T in emergency (sunny day). 15 volt, 6.8 watts, wt.4.5lb., size 12"X18"X1/4".



For order call toll free:

1-800-955-5014 /Dept. 7329/24hr.

30 day money back guarantee. I year factory limited warranty. For technical information contact factory at 1-800-544-4124 / M-F / 9-4 / CA time

Power Products Marketing

17291 Mt. Herrmann Street, Fountain Valley, CA 92708

DC PowerPack/HAM KIT #06-3110

List Price \$142.70 Your Price

Optional Solar Charger Kit #06-8191 List Price \$151.40 Your Price

\$9.95 S&H*


\$9.95 S&H*

*S & H in continental USA. Extra cost for others. CA residents add tax \$7.75/Kit. Allow 2-4 weeks for delivery. Extra charge for 2nd day express.

©1992 PPM

MODERN, MULTI-BAND ANTENNA SYSTEMS

For COMET Customer Service: Call NCG Company



РНОТО А

714/630-4541 System to

COMET developed the Super Linear Converter (SLC) System to increase the actual gain of Dual/Triband antennas.

- A completely pre-formed phasing coil and phosphorus copper element eliminates additional components and gain loss. (Photo B)
- The SLC is electrically very efficient, providing a low angle of radiation directly to the horizon, for maximum performance. (Photo B)
- COMET sectional antennas use ABS (Transparent to RF) connecting joints for the finest pattern and easiest assembly. (Photo A)

COMET DUALBAND ANTENNAS

MODEL#	BANDS	GAIN	MAX PWR Watts	CONN	WEIGHT Lbs' oz"	LENGTH Ft' In"	MAX WIND SPEED MPH
	Duali	Band Base S	tation/Rep	eater An	tennas		
GPX-2010 SLC	2M/70cm Nylon G	9.5/13.2 uys Included. I	200 Highest Gain	SO-239 Dualbande	7'14" r in the Wor	23'4" rid!	65 w/a guys 90 w/guys
CA-2x4MAX SLC	2M/70cm	8.5/11.9	200	SO-239	5"11"	17'8"	90
CA-2x4WX SLC	2M/70cm	6.5/9.0	200	SO-239	3'8"	10'5"	90
CA-2x4FX SLC	2M/70cm	4.5/7.2	200	SO-239	2'12"	5'11"	112
NCG-1422B	2M/220MHz	2.15/3.4	200	SO-239	2'8"	3'8"	112
CA-350DB	10M/6M	2.15/6.5	100 FM	SO-239	7'8"	22'7"	65
CA-1243Z	70cm/23cm	9.4/12.8	150/50	N-Female	3'8"	7'5"	90
CA-1243E	70cm/23cm	6.0/8.4	150/50	N-Female	1'13"	3'4"	112
STE E	NEW B-Se	DualBan ries BLACK	d Mobile A ANODIZED		Appeara	nce	
B-10	2M/70cm	-/2.15	50	PL-259	+	12"	-
B10NMO	2M/70cm	-/2.15	50	NMO	-	12"	-
B-20	2M/70cm	2.15/5.0	50	PL-259	-	30"	=
B20NMO	2M/70cm	2.15/5.0	50	NMO	=	30"	15.4
NEV	V F Series: Th	e Highest Q	uality Dual	Band Ant	enna You	Can Buy	/!
FL-62S	2M/70cm	3.6/6.0	150	PL-259	-	3'5"	
FL-67S	2M/70cm	4.5/7.2	150	PL-259		4'11"	
CA-2x4MB	2M/70cm	4.5/7.0	150	PL-259		4'11"	
CA-2x4SR	2M/70cm	3.8/6.2	150	PL-259	-	3'4"	-
CHL-23J	2M/70cm	2.15/3.8	100	PL-259	-	20"	-
CHL-21J	2M/70cm	-/2.15	100	PL-259		12"	2
NCG-1422M	2M/220MHz	2.15/3.4	100	PL-259		3'0"	2
CHL-350	10M/6M	-/2.15	200	PL-259	11-11	7'0"	-


COMET TRIBAND ANTENNAS

MODEL#	BANDS	GAIN	MAX PWR Watts	CONN	WEIGHT Lbs' oz"	LENGTH Ft' In"	MAX WIND SPEED MPH
	TriBa	ind Base Sta	ation/Repo	eater Ant	ennas		
CX-725	6M/2M/70cm	2.15/6.2/8.4	200	SO-239	2'15"	7'11"	90
CX-902 SLC	2M/70cm/23cm	6.5/9.0/9.0	200	N-Female	3'3"	10'0"	90
CX-903	2M/70cm/23cm	6.5/9.0/13.5	100	N-Female	3'6"	9'8"	90+
		TriBand	Mobile An	tennas			
CX-702	6M/2M/70cm	2.15/6.0/8.4	120	PL-259	_	6'10"	
CX-801	2M/70cm/23cm	3.0/6.8/9.6	100	N-Male	-	3'3"	
FL-95SN	2M/70cm/23cm	2.8/6.0/8.4	80	N-Male	-	2'7"	
	NEW! The H	lighest Gain 21 Available fro	· · · · · · · · · · · · · · · · · · ·			rid!	EF.
CX-224	2M/220/70cm	2.15/3.6/6.0	150	PL-259		3'1"	-
CX-224NMO	2M/220/70cm	2.15/3.6/6.0	150	NMO	11-	3'1"	
NEW! QUAD-B	AND Mobile Ant By Adding HF C	Children of a second or the second of the se		The state of the s	The second secon	A STATE OF THE PARTY OF THE PAR	e Constant.
CA-HV	40/(20)/15/ 10/6/2Meters	HF-/2.15/3.4	120SSB	PL-259	MAX 1'3"	MAX 6'3"	
L-14	Optional 20M load	ding coil for the C	CA-HV.				



РНОТО В





CFX-431



CF-416



CA-2x4MB

CA-2x4SR

1S-80 **RS-81 RS-21 RS-9** 34M Standard CK-5M Deluxe ible assembly. cable assembly.

COMET HIGH-POWER DUPLEXERS AND TRIPLEXERS

Zinc-Alloy, Die-Cast, Twin-Cavity. Low Input-Loss, High-Isolation, and HIGH-POWER. Modernize Your Station with COMET Antenna Products.

MODEL#	PORT	Freq MHz	CW Watts	PEP Watts	Loss dB	Isol dB	Mix Conn	Port Conn
CF-416A (2M/70cm)	LPF HPF	1.3-150MHz 400-540MHz	450 300	800 500	0.15 0.25	60dB 60dB	SO-239	PL-259 w/leads PL-259 w/leads
CF-416C (2M/70cm)	LPF HPF	1.3-150MHz 400-540MHz	450 300	800 500	0.15 0.25	60dB 60dB	N-Female	PL-259 w/leads N-Male w/leads
CF-4160I (2M/70cm)	LPF HPF	1.3-150MHz 400-540MHz	450 300	800 500	0.1 0.2	60dB 60dB	SO-239	PL-259 w/o leads N-Male w/o leads
CF-4160K (2M/70cm)	LPF HPF	1.3-150MHz 400-540MHz	450 300	800 500	0.1	60dB 60dB	SO-239	PL-259 w/o leads PL-259 w/o leads
CF-413A	LPF	\$1.3-150MHz 350-500MHz	450 300	800 500	0.25 0.25	55dB 55dB	N-Female	N-Male w/leads
(70cm/1.2GHz) CF-413B	LPF	\$40-1.4GHz \$1.3-150MHz	100 450	800	0.4	55dB 55dB	N-Female	N-Male w/leads PL-259 w/leads
(70cm/1.2GHz)	HPF	(350-500MHz 840-1.4GHz	300 100	500 200	0.25	55dB 55dB		N-Male w/leads
(70cm/1.2GHz)	LPF	(1.3-150MHz (350-500MHz 840-1.4GHz	450 300 100	800 500 200	0.2 0.2 0.3	55dB 55dB 55dB	N-Female	N-Maie w/o leads N-Maie w/o leads
CF-350 (10m/6m)	LPF HPF	1.3-30MHz 50-240MHz	350 350	600 600	0.2	40dB 40dB	SO-239	PL-259 w/leads PL-259 w/leads
NCG-1422D (2m/220MHz)	LPF HPF	144-148MHz 220-225MHz	50 50	100	0.5 0.5	40dB 40dB	SO-239	PL-259 w/leads PL-259 w/leads
CFX-431A	LPF	{1.6-60MHz 100-150MHz	600 450	1KW 800	0.2	50dB 50dB	N-Female	PL-259 w/leads
(2m/70cm/1.2)	BPF HPF	350-500MHz 840-1.4GHz	300 100	500 200	0.3 0.4	50dB 50dB		N-Maie w/leads N-Maie w/leads
CFX-4310B	LPF	1.6-60MHz 100-150MHz	600 450	1KW 800	0.15 0.25	50dB 50dB	N-Female	PL-259 w/o leads
(2m/70cm/1.2)	BPF HPF	350-500MHz 840-1.4GHz	300 100	500 200	0.25	50dB 50dB		N-Male w/o leads N-Male w/o leads
CFX-4310C (2m/70cm/1.2)	LPF BPF HPF	\$1.6-60MHz 100-150MHz 350-500MHz 840-1.4GHz	600 450 300 100	1KW 800 500 200	0.15 0.25 0.25 0.3	50dB 50dB 50dB 50dB	N-Female	PL-259 w/o leads PL-259 w/o leads N-Male w/o leads
CFX-514 (6m/2m/70cm)	LPF BPF HPF	1.3-90MHz 130-200MHz 380-500MHz	450 450 300	800 800 500	0.2 0.25 0.3	55dB 55dB 55dB	SO-239	PL-259 w/leads PL-259 w/leads PL-259 w/leads
CFX-514J (6m/2m/70cm)	LPF BPF HPF	1.3-90MHz 130-200MHz 380-500MHz	450 450 300	800 800 500	0.15 0.2 0.25	55dB 55dB 55dB	SO-239	SO-239 w/o leads SO-239 w/o leads SO-239 w/o leads
CFX-324A (2m/220/70cm)	LPF BPF HPF	1.3-150MHz 200-320MHz 390-500MHz	350 350 350	600 600 600	0.2 0.25 0.3	40dB 40dB 40dB	SO-239	PL-259 w/leads PL-259 w/leads PL-259 w/leads
CFX-324B	LPF BPF	1.3-150MHz 200-320MHz	350 350	600 600	0.2 0.25	40dB 40dB	SO-239	PL-259 w/o leads PL-259 w/o leads
(2m/220/70cm)	HPF	390-500MHz	350	600	0.3	40dB		PL-259 w/o leads

COMET MOBILE MOUNTING SYSTEMS

COMET has a wide selection of mobile mounts, choose the mount and Coax Cable Assembly that best fits your personal needs. All COMET cables have detachable connectors.

MODEL#	DESCRIPTION
3D4M 3D4N	Standard coax assy. 13ft low loss coax w/UHF Connectors. Standard coax assembly with N-Conns. 13ft low loss coax.
CK-5M CK-5N	13ft VERY low loss cable + RG-188. Avoids cable damage upon vehicle entry, UHF Conns. 13ft VERY low loss cable + RG-188. Avoids cable damage upon vehicle entry. N-Conns.
5D4N	13ft VERY low loss cable assy. For 1.2GHz N-Connectors
Th	e Following Mounts are w/o Coax. Choose from the Cable Assemblies Above.
RS-80 RS-81 RS-21 RS-9	Heavy-Duty Gutter Mount, Black w/Dial lock. Heavy-Duty Trunk Lip Mount, Black w/Dial lock. Multi-Purpose Mount, Trunk-Lip/Hatch-Back, Black, Adj. to any position. Trunk Lip Mount, Black. For small antennas. (B-10, B-20, CHL-23J, etc.)
MS-3FVMM	Mag Mount, 13ft low-loss cable. 12 pole magnet. UHF Connectors
MS-5LXMM MS-5LXNN	Mag Mount, 13ft low loss cable + 10" RG-188 to avoid water leak/cable damage, Mag Mount, 13ft low loss cable + 10" RG-188, N-Connectors
TS-103MM TS-106NN	16.5ft low loss cable and trunk Lip mount, UHF Conns 16.5 VERY low loss coax + 10" RG-188, N-Connectors.



Detachable Connector

All Comet assemblies use this connector for easy installation.

COMET SWR/POWER METERS

MODEL #	DESCRIPTION
CD-270	Bench Meter, illuminated, 140-525MHz Pwr Range: 15/60/200W Low Inser. loss UHF Connectors, 50 Ohm impedance, Measure and Monitor, SWR Fwd AND Ref Power.
СОМ	ET Minimeters: Measure SWR 1.0-5:1 Imped: 50 Ohm Weight: 5 oz.
CM-200	140-150MHz PWR Range: 15/50 Watts
C11 200	220-240MHz PWR Range: 15/50 Watts
CM-300	- CEO ENOUGH LE
Maria Cara Cara Cara Cara Cara Cara Cara	430-450MHz PWR Range: 15/50 Watts
CM-300 CM-400 CM-420	

ATV Transmitter, Part II

Get on ATV easily and quickly.

by Rudolf F. Graf KA2CWL and William Sheets K2MQJ

[Last month we looked at the theory of operation and the circuitry involved to build a compact I-watt ATV transmitter for the 70cm band that operates with a 9-volt supply. In this final segment, we'll show you how to complete the assembly and test the circuit. Keep in mind that you will need the appropriate amateur license to operate ATV on 70cm (Technician or higher) and you must stay within the amateur band frequency limits.—Ed.]

n emember that this transmitter is basical-I ly an AM transmitter with very wide modulator frequency response. Construction of the transmitter board should pose no special problems as long as you take care to duplicate the prototype as closely as possible.

Assembly Hints

Some precautions to take are:

1. Use only G10 0.062" thick epoxy Fiberglas board material. Other materials and thicknesses could be used, but may result in different tuning conditions and stray capacitances. However, do not use paperbase phenolic material-it is too lossy at the high frequencies present in this transmitter.

2. Q12 must be heat-sinked. A possible 3watt dissipation makes some form of heatsinking mandatory. The method shown in Figure 7 has proved adequate if at least oneounce copper is used. If possible, use 0.040 copper or brass, but this is not absolutely necessary. Q7 is adequately heat-sinked, if the metal case is soldered to the PC board ground plane, for a normal transmit-receive duty cycle (one minute on, one minute off). For continuous operation use a clip-on heat sink that encircles the can of Q7 (use the type that has spring fingers) and, if possible, add a few fins to this, or bolt this clip-on heat sink to a larger piece of aluminum or copper (preferred), or even the mounting case, if possible.

3. Solder as many component leads as possible, on top of the board, that pass through the ground plane to both the top and the bottom of the board. In particular, the ground lugs on all trimmer capacitors should be soldered on both sides. The same is true for most of the resistors that have one side connected to ground. The idea is to ground as much of the ground plane (shield top side) to the ground foil on the component side, in as many places as possible. This is especially important around Q4 through Q7.




Photo. The 1-watt ATV transmitter.

Use only those components specified, no substitutions.

5. Keep all components as close to the PC board as possible, and the leads as short as possible.

6. Take care to make coils as accurately as possible. While some error can be tolerated, accurate work will make tune-up easier and assure duplication of results. Expect that some coils (L1, L2, L3, L14) may require addition or subtraction of a turn.

Construction is started by first installing all resistors and then D1 and D3. (Do not forget ferrite beads on R15, R17, R19, and R21.) Next, install all disc ceramics 0.01 μF and 470 pF. The NPO capacitors are installed next. After the NPO capacitors are installed, install potentiometers R22, R32, and R33. Solder the grounded sides of R22 and R33 to both sides of the PC board.

Next, install all the trimmer capacitors. Note that C18 and C40 are different from the rest. Solder ground tabs of all the trimmers to both the top and the bottom of the PC board. Next, install Q1 through Q5 and Q8 through Q11. Do not install Q6, Q7 or Q12 yet. Now, wind and install L1 through L9, and L14. Last, install chip capacitors C22, C24, C44, and C20 and make sure to omit C22.

Check all of the PC board for shorts, solder bridges, and trim away any excess foil with a sharp knife (X-acto[™] type or equal). Make sure any excess foil on the top side

4. Use chip capacitors where specified. isn't touching any component leads not in-Do not substitute ordinary leaded capacitors. tended to be grounded. Slight misregistration of the top foil may cause this. Simply trim excess foil away with an X-acto knife. Note that Q6 and Q7 and associated circuitry is best installed after the remainder of the board is completed and tested. Now install Q12 and heat-sink per Figure 7 and also Figure 3. Note that the heat sink also serves as an RF shield for the Q6 and Q7 power amplifier. Be sure to solder the heat sink to the top foil side (ground plane), on each side of the heat sink where it butts against the PC board. Note that Q12's case should be insulated from the heat sink. Use a TO-220 insulator (cut to size) or a scrap of mica, mylar, polyethylene, or teflon tape (used in plumbing work). You are now ready to test the main part of the board. Q6, Q7 and associated components will be installed after testing the rest of the PC board.

After checking for shorts and opens and solder bridges, measure the DC resistance between B+ and ground. It should measure greater than 100 ohms. If it's lower, check for the cause before proceeding further.

Next, install the slugs in L1, L2, and L3 if you have not already done so. The slugs should be initially set fully inside the coils. Set R22, R32 and R33 about halfway between extremes of rotation. Set C40 halfway meshed (see Figure 3). Set all other trimmers to half mesh. Final settings will depend on operating frequency, coil construction technique, and application. (Refer to Figure 3 for location.)

EASY ORDER 1-800-582-4044



EASY FAX 1-800-582-1255

HI-MOUND TELEGRAPH KEYS



ADJUSTMENTS

· Knob Position · Pressure · Gap

FEATURES

MK802 - Hand Key Type

The MK802 has good harmony on a classic wooden base with a brass handpiece.

- Dimensions (LxW): 5.12" x 2.76"
- Total Length (incl. keyer): 7.36"

MK831 - Deluxe Compound Key

The MK831 features unified manipulator and vertical key. Operating lever width of manipulator can be adjusted. Soft or hard operational sense can be chosen.

- Dimensions (LxW): 5.12" x 5.71"
- *Total Length (incl. keyer): 7.28"

The MK831 compound key is without a doubt the finest example of the radiotelegrapher art. This beautifully designed and finished key set would be the pride of any well equipped station, and a joy for the operator. The fully adjustable features allow custom tuning to the operator's fist. A wonderful gift or a most appreciated presentation item.

MK831

The MK802 is a true instrument, not just another "straight key". This well designed key is fully adjustable so you can custom tune it for your fist. This

finely crafted, beautifully finished key was machined, not stamped or cast as a mass produced item.

Order # Price Description Weight

1K802	230.00	Telegraph Hand Key	2.5 lbs.
011	101 = 1	51/5D 1414D	C IAMEDI

SINGLE LEVER IAMBIC

W

FEATURES

- Gold plated contacts
- ·Black and chrome color
- •3 binding posts for connection
- Fully adjustable for contact gap and tension
- Dimensions (LxW): 6.06" x 3.31"

Single lever key designed for use with an electronic keyer. It provides circuits for dot and dash (SPDT), and is mounted on a heavy base with rubber inserts so that it won't "walk" around your desk. It features dual-point, frictionless ball bearing pivot suspension with preload adjustment.

Order #	Price	Description	Weight
MK701	68.95	Straight Telegraph Key	2.1 lbs.

IAMBIC KEY

MK706 Shown With Base

FEATURES:

144MHz

VM2HP

- ·Silver and chrome color
- 3 binding posts for connections
- •Fully adjustable for contact gap and tension
- MK706 mounted on 5/16" steel base-plate with rubber feet
- Dimensions (LxW): MK704–3.31" x 2.6"
 MK706–3.94" x 3.54"

Double lever iambic key designed for use with an electronic keyer provides simultaneous dot and dash contacts. It features dual-point, frictionless ball bearing suspension with preload adjustment.

1	Order #	Price	Description	Weight
1	MK704	47.50	lambic Telegraph Key w/o Base	8 oz.
1	MK706	64.50	lambic Telegraph Key w/ Base	.1.9 lbs.

144/440MHz

MORSE TRAINER TAPES

ARRL Morse Trainer Tapes

When it comes to the code, whether you're just starting out or you're working on your Extra Class upgrade, practice makes perfect!

The ARRL produces five sets of Morse code tapes to get you from 0 to 22 words per minute. Each set includes two C-90 cassettes.

Introduction to Morse Code, a cassette program for beginners makes learning the code fun. It teaches you all the characters and provides plenty of practice.

Order #	Price	Description	Weight
AR3487	10.00	Introduction to Morse Code.	3 oz.
AR2227	10.00	Set 1 - Practice Tapes 5-10wpm	3 oz.
AR2235	10.00	Set 2 - Practice Tapes 10-15wpn	3 oz.
AR2243	10.00	Set 3 - Practice Tapes 15-22wpn	13 oz.
AR2251	10.00	Set 4 - Practice Tapes 13-14wpn	n3 oz.

MOBILE ANTENNAS

144/440MHz

FEATURES - HG1100

- •Dual Band: 144/440MHz
- •Connector: UHF Plug
- Coreless matching coil
- Heavy gold plated connector pin

FEATURES - VM2HP

- •Connector: UHF Plug
- Coreless matching coil
- Triple bright finish element
- Heavy gold plated connector pin

FEATURES - VM720B

- Dual Band: 144/440MHz
 Connector: UHF Plug
- Coreless matching coil
- ·Smooth bright black finish

Universal hatch/trunk mount


- •12' RG58 type cable with 8" RG188 1/8" dia. cable at the mounting end (won't damage
- VM720B car's weather strip) Weight Order # Price Description Hi-Power Mobile Antenna8 oz. 69.50 HG1100 2 Meter Mobile Antenna......9 oz. VM2HP 43.50 Dual Band Mobile Antenna1.06 lbs. VM720B 49.50 VM720K 99.50 Mobile Antenna & Cable Set2.06 lbs. Mobile Mount & Cable Set Only......1 lb. SS3B 59.50

HG1100

EAST ECHT

VISA





2917 Bayview Drive Fremont, CA 94538

EASY ORDER:

1-800-582-4044 1-800-582-1255

EASY FAX: INTERNATIONAL FAX:

CUSTOMER SERVICE:

1-510-770-2346 1-510-770-2345

Monday-Friday, 7am - 5pm (PST)/10am-8pm (EST)

V COD (USA only) - No personal checks, US funds (\$5.00 Surcharge)

V USPS V UPS V Federal Express V Airborne
For UPS Ground – Add \$4.00 for the first 2 lbs, and \$.50 for
each additional pound.

Shipping charges based on weight.

CALL OR WRITE TODAY FOR YOUR FREE COPY OF OUR 64 PAGE CATALOG

California residents, add appropriate sales tax.
12 month warranty on all EasyTech products.
30 day money back guarantee.
We reserve the right to substitute manufacturers.
Prices subject to change without notice.

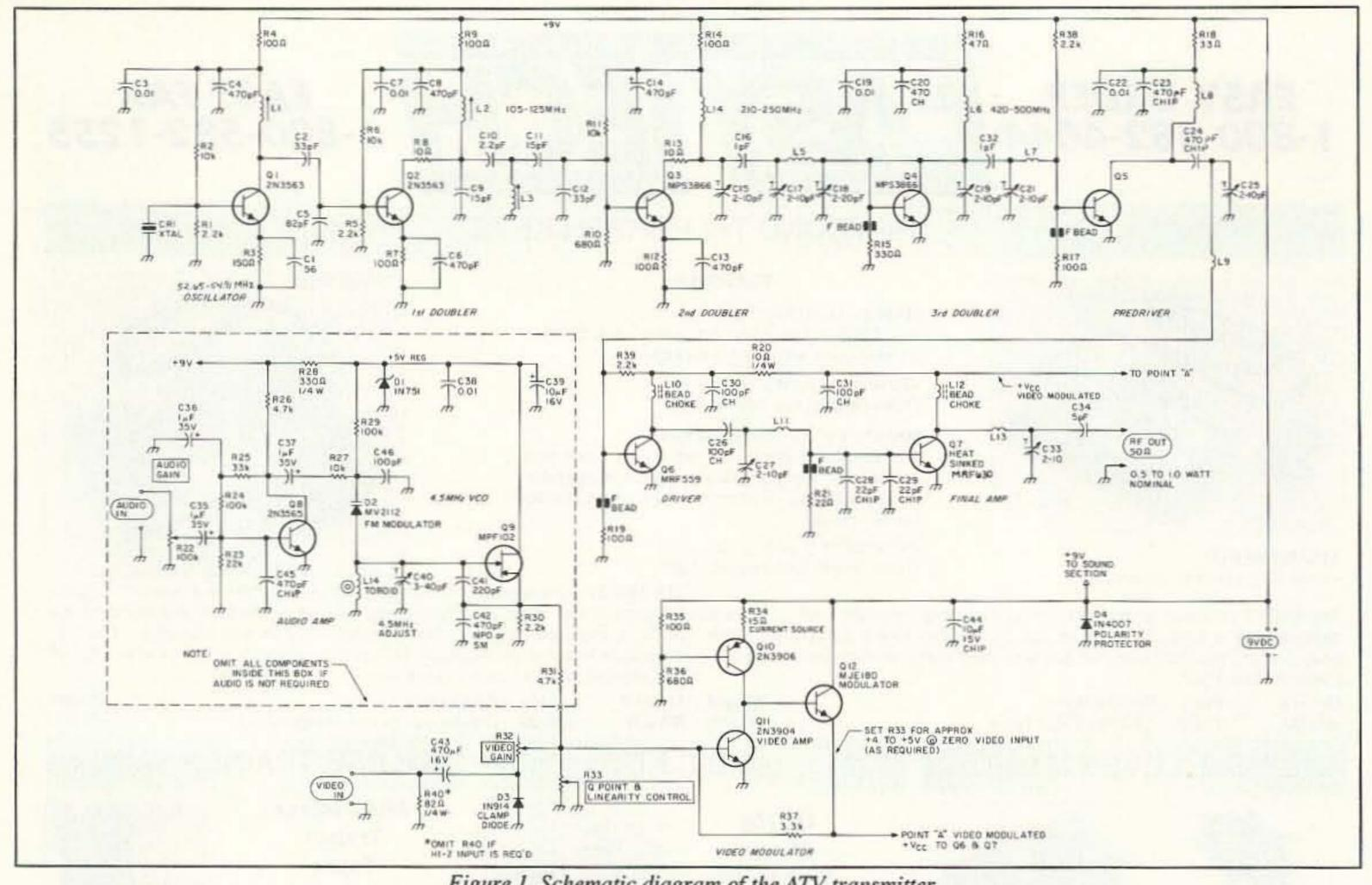


Figure 1. Schematic diagram of the ATV transmitter.

Final Test

Next, apply +9 volts to the B+ line after connecting the negative supply lead to the ground plane of the PC board. Immediately observe the power supply current. If it's over about 150 mA there may be a problem. If anything smokes or gets hot, immediately remove the power and find the problem before proceeding.

If all seems OK, connect a VOM (analog meters are easier to use for this test, but a DVM is OK) across R3 and then R7. You should read about 2 volts DC (1.5 to 3VDC is OK). Next, connect the VOM to Q3's emitter. You will probably read 1 volt or less. Now, connect the VOM to point A (Q12's emitter) and ground. Verify that adjusting R33 through its full range can vary the voltage at point A between less than 3 volts to greater than 8 volts. Set R3 for full voltage (>8V) at point A for now. Next, measure the voltage at Q8's collector. About 3 volts is OK. Next, measure voltage across D1 (1N757A). It should be between 5 and 5.2 volts DC. Significantly more or less indicates a problem in Q8, Q9, or associated circuitry. Check for 5 to 5.5 volts across D2. If it reads less than 1 volt, D2 is either installed backwards or is shorted. Make sure C37 has the (+) lead connected to R27.

If it is OK, install crystal CR1. Connect the VOM across R7. Apply +9 volts. Now slowly back the slug of L1 out of the winding. You will find that the voltage across R7 will suddenly increase, then slowly decrease as the slug in L1 is tuned. Adjust the slug for maximum voltage (2 to 4 volts is typical) and then back out the slug for about a 10% drop. This will ensure stable oscillation. As a check, a frequency counter connected to the junction of C2 and C5 should indicate the crystal frequency. An unstable reading indicates possible problems in that the crystal is not controlling the frequency. If this is the 52 73 Amateur Radio Today • September, 1992

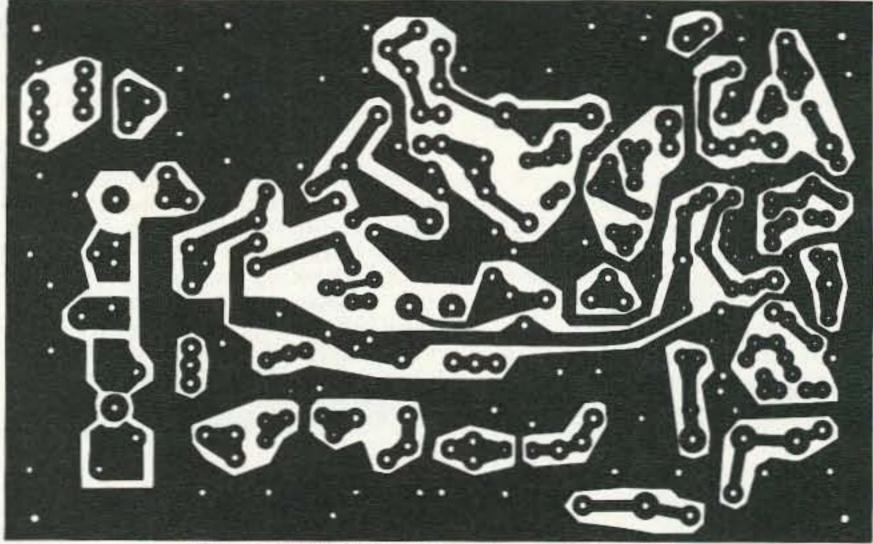


Figure 2. PC board foil pattern (solder side).

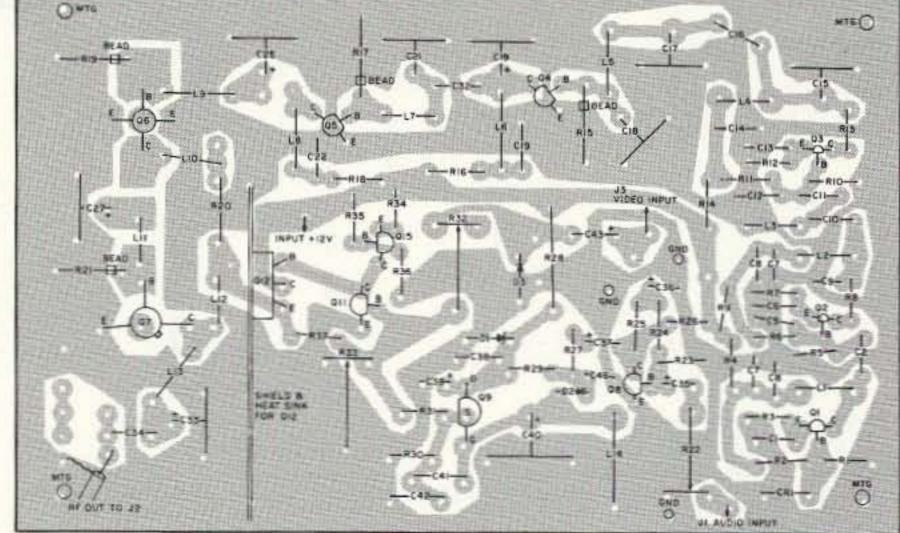


Figure 3. Parts placement (component side).

QUALITY, FACTORY DIRECT

BUY VALUE PRICED, INNOVATIVE HIGH TECHNOLOGY



HF600-QSK LINEAR AMPLIFIER

Tabletop Amplifier with WARC bands & optional QSK, 850 W most bands, 1,250 W PEP output. Price \$1,399, NOW \$1,350 delivered in U.S.




VECTOR 500 AMP, HFT-1500 TUNER



FILTERS AND DUMMY LOADS

A wide range of HP, LP Filters & Dummy Loads from 40 to 2,500W.




300 WATT ANTENNA TUNERS

VC-300 Basic Tuner ,...\$129...NOW.....\$119 VC-300DLP With D.L. \$149, NOW \$139 VC-300D With Dummy Load & Digital Bargraph........\$185,.NOW.....\$175




TR-50 Watt compact TRANSCEIVER

CW/SSB, compact, 3 Band, 8 pole filter. AC/DC input voltage. 50 Watts CW/SSB. Price .. (pick any 3 bands, 1.8-30 MHz).... \$699



SWITCHING POWER SUPPLY

Compact, 30 Amps. PS400......\$225 LINEAR SUPPLIES, 21 A. cont. 30 max PS-30VM metered..\$199, PS30F....\$179



PM-3000 True PEP WATTMETER

Microprocessor based Analog & Digital displays with variable hold times.

Price: \$399.

Vectronics Corp. Inc.

31 Estate Drive, Scarborough, Ont. Canada M1H 2Z2 Phone: (416) 289-4637 FAX: (416) 289-4638

ORDER FACTORY DIRECT SHIPPING IS FREE IN USA



Call us Toll Free: 1 (800) 267-5354

ASK FOR FREE CATALOG

CIRCLE 70 ON READER SERVICE CARD




Figure 4. PC board foil pattern (component side shield layer). Solder leads on both side of the PC board where necessary.

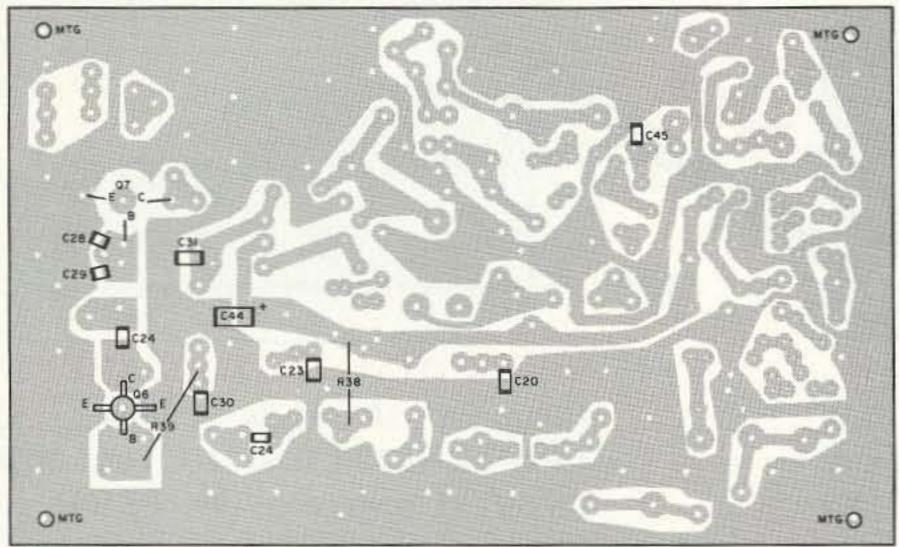


Figure 5. Parts placement of the components that need to be mounted on the solder side of the PC board (the opposite of the component side).

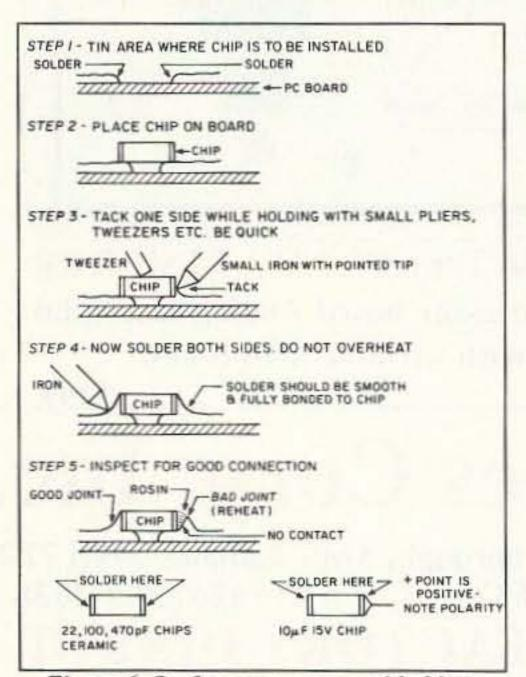


Figure 6. Surface mount assembly hints.

case, try readjusting L1. If you have installed more than one crystal and a switch, adjust for the higher frequency crystal. Next, connect the VOM across R12. Adjust L2 and L3 for maximum voltage. This will be 1 to 2 volts. If the slugs in either L2 or L3

have no definite peak, add or subtract a turn from that coil as required, after first checking C9, C10, C11 and C12 for the correct value. Adjust for all crystals if applicable. A compromise may be needed. In this and any following, tuning adjustments of crystal frequencies are such that >5 MHz of output frequency spacing is required.

If less than 1.5V is obtained, check dimensions L2 and L3 (often L2 wants to be one turn less than L3). Usually, L2=3-1/2T and L3=4-1/2T.

If you cannot get these results, go back and find the problem. DO NOT PROCEED FURTHER.

If everything is OK, connect the VOM across the junction of R16 and C20. (+LEAD) and GND (-). Tune C15, C17, and C18 for minimum voltage (this will initially be around 9V and should drop below 6 volts or so). If this is OK, next connect the VOM across the R18 positive lead to a 9V supply, the negative lead to JCT C23 and R18, then tune C19 and C21 for maximum voltage drop across R18 (typically ≥ 2V DC). Readjust C15, C17, and C18 until no further drop is seen across R18. Check with all crystals, if applicable. If the drop is small, try readjusting C18. It may help to go back and re-

peak all stages Q3 and Q4 for best results.

Next, if all the previous tests are successful, you can install the components in the power amplifier sections of the transmitter PC board. First, install resistors associated with Q6 and Q7. Install Q6 and Q7 (watch the orientation and refer to Figure 3), install L10, L11, L12, and L13.

Last, install chip capacitors C26, C28, C29, C30, and C31. See Figure 3 for correct chip placement. Do not overheat the chips. Make sure the PC board is tinned in the areas where chips are installed. The best way to install them is to first tack-solder one side of the chip capacitor. Then, solder the other side. Now, resolder the first (tack-soldered) side. See Figure 5. Do not overheat. Use a 25-watt iron with a pointed tip. Small finepoint needle-nose pliers or tweezers should be used to manipulate the chip capacitors. C44 is somewhat large, but C28 and C29 are tiny. Finally, install C34 and a suitable length of small 50-ohm coax cable to J2. Check all joints for solder bridges. Make sure that the metal case of Q7 is soldered to the top ground plane (top side). Q7 has a reverse pinout-the emitter is internally connected to the case. Install Q7 and connect leads to the underside of the PC board using as short lead lengths as possible. Q7 must be flush with the ground plane. Check all connections, and then connect the PC board to a 50-ohm load or, ideally, a 50-ohm wattmeter reading 0-5 watts if you have one good at 450 MHz. Connect the power supply and apply 9V. Adjust R33 for maximum voltage (≥ 8 volts) at point A (Q12's emitter). Now watch the power supply current (now at about 100-150 mA). Adjust C25 for maximum current draw, then adjust C27 for further current increase-this will go to 300-600 mA.

Now, adjust C25, C27, and C33 for maximum RF output from Q7 at J2. You should be able to get about 1 watt of RF out. Adjust R33 to bring RF output down to 0.2 to 0.3 watt. Connect a counter between emitter Q12 and ground. Adjust C40 for a 4.500 MHz frequency. (5.500 MHz for PAL use. Skip this step if you omitted audio circuitry.) Do not apply any video or audio. Verify the transmitter output frequency with a counter. Adjust L1 as required. Readjust all tuning adjustments for optimum performance. Check all crystal frequencies for proper operation.

Battery Operation

This transmitter is intended to operate from a nominal 9V source. A maximum of +10V is recommended and a minimum of 7.5 volts. The appropriate "end point" of performance is about 6.5 volts, below which output drops very rapidly. A seven-cell NiCd pack of 8.4V (actually about 9.8V full-charge) will allow efficient utilization. Also, six alkaline batteries (your typical AA cell is good for about 1.5 ampere-hours) makes a good supply. Remember that, in general, batteries tend to lose effective "ampere-hour" ratings at very high or very low

COMMODORE/AMIGA

REPLACEMENT CHIPS, PARTS, UPGRADES AMICA

COMMODORE	
6526A,PLA/906114,6567 VIC,6561 SID,	
6510/8500 CPU	9.95 ea
All 901/225-226-227-229 ROMs	9.95 ea
C64 Keyboard (new)	19.95
Original REU 1750 512K Expander unit by Commodore	99.95
Computer Saver C64 protection system for spikes &	
power supply overload. Installs in seconds	17.95
NEW C64 Repairable Power Supply! Higher	
amperage (1.8) runs cool (1 year warranty)	24.95
4.3 amp version for C64 includes Commodore	
Diagnostician. Perfect for packet	37.95
AMIGA	
8520A CIA (Most problematic for failed chip)	9.95
1.3 Kickstart ROM	
2.0 ROM chip only	39.95
8372A 1 Meg Agnus. Inc. "Final Test" diagnostic	
diskette/New "Goliath" chip puller	44.95
8373 Super Denise (Enhanced Chip Set)	
8362 Denise	
8364 Paula	18.95

"Final Test" diagnostic diskette. 288.50 A500 200 watt Big Foot Universal Switching Pwr.Sup./fan....83.95 129,50 A2000 Power Supply/200 watt fan. .54.50 Amiga A500 keyboard (new, exact replacement) ... 89.95 A2000 keyboard (new, exact replacement). Switch-Itt electronic Rom selector switch/ Complete

compatibility with all software now with ROM speaker.... McCoy Burndy PLCC Agnus chip puller14.95 Advanced Amiga Analyzer: Checks status of all data transmissions/signals, disk drive, parts, buffer chips, alignment, joystick & mouse, read/write errors and tells what



5719 Gary .

1 x 4/80 SC ZIP (A3000).

A500 PC Motherboard (populated and tested) .

MegaChip 2000/2 Meg. Agnus/Rockwell chip puller/

THE GRAPEVINE GROUP

chips are bad (hardware & software)79.95

3 Chestnut Street, Suffren, NY 10901



19.95

99.95

32.95

ORDER LINE 1-800-292-7445 CUSTOM SERVICE: 914-368-4242



914-357-242 Hours 9-6 ET M-F Fax: 914-357-6243 We Ship Worldwide 15% Restocking Prices Subject to Change

CIRCLE 192 ON READER SERVICE CARD

Personal Autopatch

Make and receive telephone calls from your mobile or HT with your own personal autopatch. Just plug the SDP-600 Smart Patch into any RJ-11 phone jack and connect to



any transceiver's microphone/speaker jack.

- · Selectable full duplex or simplex mode.
- Turnaround beeps on simplex.
- · User programmable access codes and toll call restriction.
- Automatic CW identification.
- Computer controlled timeout protection.
- T/R switch controlled by audio or carrier detection.
- Regenerated DTMF for reliable dialing.
- External relay or repeater control output.
- 12 volt power supply included.
- 1.5"Hx4.6"Wx5.05"D RF shielded metal cabinet.

Personal Autopatch SDP-600 \$199.95 Shipping & handling5.00

Foreign orders \$10 shipping



30 day money back guarantee.



Call or write for free catalog.

j•Com· Box 194T· Ben Lomond CA 95005 (408) 335-9120 FAX 335-9121

CIRCLE 55 ON READER SERVICE CARD

UAI-10 AND UAI-20 UNIVERSAL REPEATER/LINK **AUDIO INTERFACE**



Detailed application manual Low power operation, 19ma @ 12v CTCSS decoder on the UAI-20 only Assembled, tested, one year warranty Link monitor-mix/monitor mute control Adjustable repeater/link/DTMF audio outputs Selectable DTMF mute on repeater and link audio Repeater, link, auxiliary and control audio inputs

UAI-10 \$44.00 **UAI-20**

\$89.00

CREATIVE CONTROL PRODUCTS

3185 Bunting Avenue Grand Junction, CO 81504 (303) 434-9405



CIRCLE 146 ON READER SERVICE CARD

TOUCH TONE DECODER:



Decodes DTMF tones from audio source, (tape, phone, radio). Displays numbers on LCD display, 200 Digit memory. \$169 ppd. USA

T-2000

SURVEILLANCE/-COUNTERSURVEILLANCE catalog \$5.

EMCOM 10 HOWARD ST., BUFFALO, NY 14206 (716) 852-3711 Made in U.S.A.

SCARED OF THE CODE?

IT'S A SNAP WITH THE ELEGANTLY SIMPLE MORSE TUTOR ADVANCED EDITION FOR BEGINNERS TO EXPERTS—AND BEYOND

Morse Code teaching software from GGTE is the most popular in the world-and for good reason. You'll learn quickest with the most modern teaching methods-including Farnsworth or standard code, on-screen flashcards, random characters, words and billions of conversations guaranteed to contain every required character every time—in 12 easy lessons.

Sneak through bothersome plateaus in one tenth of a word per minute steps. Or, create your own drills and play them, print them and save them to disk. Import, analyze and convert text to code for additional drills.

Get the software the ARRL sells and uses to create their practice and test tapes. Morse Tutor Advanced Edition is approved for VE exams at all levels. Morse Tutor is great-Morse Tutor Advanced Edition is even better-and it's in user selectable color. Order yours today.

For all MS-DOS computers (including laptops). Available at dealers, thru QST or 73 or send \$29.95 + \$3 S&H (CA residents add 7.75% tax) to: GGTE, P.O. Box 3405, Dept. MS,

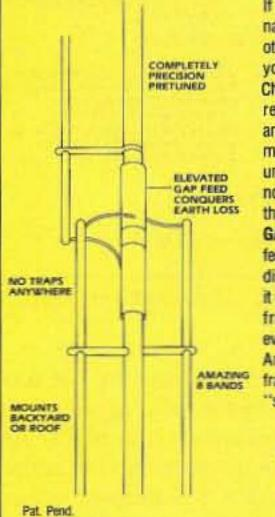
Newport Beach, CA 92659 Specify 514 or 31/2 inch disk (price includes 1 year of free upgrades)

CIRCLE 193 ON READER SERVICE CARD

An Antenna with No Earth Loss?

Yes... the answer is GAP'S revolutionary technology.

THE ANSWER IS GAP TECHNOLOGY • THE ANSWER IS GAP TECHNOLOGY



If you're looking for an antenna that can out perform the others and give you the edge, you're looking for a GAP. The Challenger DX-VIII is the revolutionary design that answers your demands for multi-band operation and unequaled efficiency with low noise. This is the technology that eliminates Earth Loss. GAP delivers from an elevated feed; your power doesn't disappear into the ground. Put it up. Turn it on. No tuning. No frustration. GAP delivers everything but the hassles. And — GAP delivers at a fraction of the cost of the "so-called" competition.

The Challenger DX-VIII 80m 40m 20m 15m 12m 10m 6m 2m

phis shipping

All out efficiency. All out performance. GAP gets it ali out.



6010 Bidg. B N. Old Dixie Hwy. Vero Beach, FL 32967 (407) 778-3728

Commercial Prequencies Available

HE ANSWER IS GAP TECHNOLOGY . THE ANSWER IS GAP TECHNOLOGY

CONTACT ADVERTISER DIRECTLY







VIDEO I.D. BOARD



- Custom Graphics with your Call Sign
- 4 Screens (2 Hi-res/2 color bar)
- 12 VDC Operation
- Instant Video ID
- Video Relay for switching in Live Camera Video
- *Built-in Automatic Sequencer-Timer (steps through all four screens)

VDG-1 with pre-programmed calls: \$99

Call or write for catalog of available graphics


ELKTRONICS

12536 T.R. 77 · Findlay, OH 45840 (419) 422-8206




ELKTRONICS 2536 T.R. 77 Findlay, OH 45840

KA8MLV







CIRCLE 8 ON READER SERVICE CARD

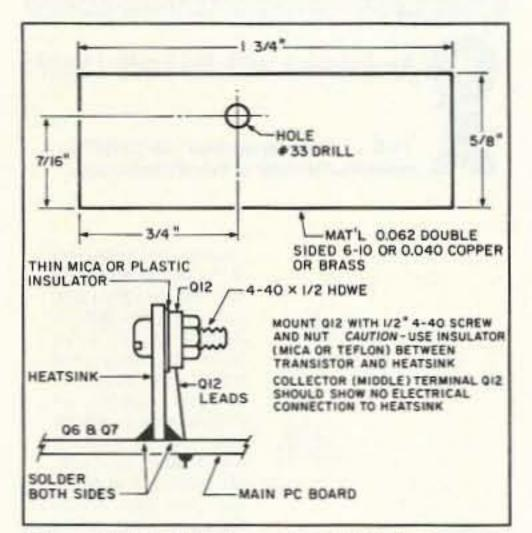


Figure 7. Fashioning a heatsink for transistor Q12.

discharge rates. A 100 mA-hour 9V NiCd of the type used in transistor radio applications will last 10 to 20 minutes. This is OK for R/C model airplanes where a short duration flight is contemplated. A 9V alkaline battery will go about one half hour. AA NiCds (six) will run this transmitter 45 minutes to an hour on a charge. Large "D" size 4Ah NiCds should run the transmitter eight to 12 hours. The choice of battery is a compromise between the size and weight allowable and the

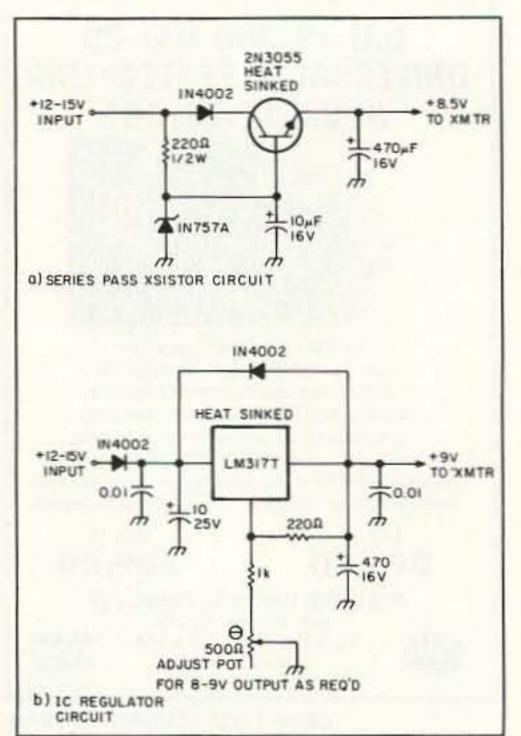


Figure 8 (a). A series pass transistor regulator circuit for use with power supplies between 12 to 15 volts. (b). An alternative IC voltage regulator circuit.

expected longevity expected in a particular application.

Operating From a +12 VDC Source

Often, a 12V DC source for the main station, such as an auto or boat battery, a power pack, or a 12V supply, is available. The 9V transmitter can be operated from these sources using a regulator circuit. Two approaches are shown. One uses a simple pass transistor and zener diode regulator. The other uses an IC regulator circuit. While the pass transistor and zener should prove adequate, purists will probably prefer the IC regulator. Both circuits require the regulator element (2N3055 or LM317T) to be heat-sinked, since a possible 5-watt dissipation could occur with a +15V maximum input voltage. This would produce a 6V drop with a 0.5A drain. Figure 8 shows two such circuits that would be applicable. Do not use 9V "wall transformers;" they have poor regulation and may damage the transmitter or produce video hum at 60 to 120 Hz.

The World of ATV

Whether you use the ATV transmitter for mobile, portable or home station operation, you will find it to be a stable and reliable performer. Hopefully it will provide you with a glimpse into the fascinating world of Amateur Television.

۲a	ns	L	IST
_		_	

Resistors: 1/8 or 1/10		Capacitors:		Semiconductors:	32 VW = 1
P/N R1,R5,R38,R39,R30 R2,R6,R11,R27 R3 R4,R7,R9,R12,R14, R17,R19,R35 R8,R13 R10,R36 R15 R16 R18 R20 R21 R22 R23 R24,R29 R26,R31 R27 R28 R32,R33 R34 R37	Value 2.2k ohm 10k ohm 150 ohm 10 ohm 680 ohm 330 ohm 47 ohm 33 ohm 10ohm 1/4W 22 ohm 100k pot 22k ohm 100k ohm 4.7k ohm 10k ohm 10k ohm 10k ohm 330 ohm 1/4W 1k ohm 330 ohm 1/4W 1k ohm pot 15 ohm 3.3k ohm	Capacitor C1 C2,C12 C3,C7,C19,C22,C38 C4,C6,C8,C13,C14 C5 C9,C11 C10 C15,C17,C19,C21, C25,C27,C33 C16,C32 C18 C20,C23,C24,C45 C26,C30,C31 C28,C29 C34 C35,C36,C37 C39 C40 C41 C42	Type 56 pF NPO 33 pF NPO 0.01 disc 470 disc 82 pF 15 pF 2.2 pF 2-10 trimmer 1 pF NPO 2-18 trimmer 470 pF chip 100 pF chip 100 pF chip 5 pF mica 1 μF/(35 or 50V) electrolytic 10 μF/16V electrolytic 3-40 trimmer 220 pF NPO 470 pF NPO	Q1,Q2 2N3563 Q3,Q4,Q5 MPS3866 Q6 MRF559 Q7 MRF630 Q8 2N3563 Q9 MPF102 Q10 2N3906 Q11 2N3904 Q12 MJE180 D1 1N757 D2 MV2112 D3 1N914 D4 1N4007 Miscellaneous 1 toroid 76T188 6 ferrite beads 3 blue slugs (Cambior 1 PC board 1 T0220 insulator 1 4-40 screw, nut, lock 1 8-32 screw 1" (for w	cwasher
R40	82 ohm 1/4W	C43 C44	470 μF/16V electrolytic 10 μF/15V chip tantalum	2 ft. #22 enameled wire 2 ft. #22 tinned wire	A DESCRIPTION OF STREET OF STREET
Inductors:	Table in Part I of the Article.	C46	100 pF NPO	2 ft. #32 enameled wir 1 crystal 52.5 - 55 MH	

NOTE 1: Kits consisting of the PC board and all parts that mount on the board are available from North Country Radio P.O. Box 53H, Wykagyl Station, New Rochelle NY 10804.


The 1-watt ATV transmitter kit + crystal for 439.25 MHz is available for \$112 + \$3.50 postage/handling. Crystals for 434.0, 426.25 or 421.25* MHz are an additional \$7.50 each.

A 12-volt version of the ATV transmitter capable of a 2 watt output (similar in design to the 9-volt version - see the June/July '89 issues of Radio Electronics for details) is available for \$110 + \$3.50 p/h with ATV crystal.

A metal case (5-1/2" x 3" x 1-1/4") suitable for the 9-volt or 12-volt versions of the transmitter complete with one power, one BNC and two RCA connectors is also available for an additional \$15. To help you assemble a complete ATV station, two other items are also available: an ATV linear amplifier to boost your output power for \$79.50 + \$3.50 p/h and a low noise (1.5 dB typical) ATV downconverter kit to enable reception of ATV signals using a standard TV set for \$59.50 + \$3.50 p/h.


A complete catalog of all products is available. Please send an SASE (with 52 cents postage).

*NOTE 2:Operation on 421.25 MHz requires use of a VSB (Vestigial Sideband) filter (not available from North Country Radio but supplied by others) to prevent LSB components from being radiated outside of the band limits.



We just struck gold with a miniature, high quality and very reliable DTMF decoder at a rock bottom price of \$59.95. Our DTD-1 will decode 5040, 4 digit codes with the security of wrong digit reset. It contains a crystal controlled, single chip DTMF decoder that works great in bad signal to noise environments and provides latched and momentary outputs. Why carry that heavy gear when its size is only 1.25 x 2.0 x .4 inches and it comes with our etched in stone, legendary, one year warranty.

Instead of sifting through the field...searching, use our super quick one day delivery and cash in on a rare find.



COMMUNICATIONS SPECIALISTS CA 92665,4296

426 W. Taft Ave., Orange, CA 92665-4296 Local (714) 998-3021 • FAX (714) 974-3420 Entire U.S.A. 1-800-854-0547



73 Review

by Ed Karsin W3BMW

The "Super Guy" Tower Guy

A simple method for tower support.

Foresight Products, Inc. 6430 East 49th Dr. Commerce City CO 80022 Information: (800) 325-5360 Price Class: \$10 each

Many of us have tried to use an earth screw anchor to guy our towers. It's reasonably priced and simple enough to install. I attempted to install one but, after penetrating two feet of soil, I struck shale and became disheartened. I realize that the earth screw anchor has its place. Unfortunately, its place and my property have little in common. I had to find an answer somewhere or my two beams would be spending the stormy weather on the rear patio, rather than up on the 40-foot tower.

An obvious alternative at this point would have been to dig three holes distanced from the tower at the appropriate 120 degree locations, pour in the concrete, and install guy wire holding rods. The concrete could then be covered with the loosened soil and compacted for strength. But the thought of that much digging made me search for an easier method of guying.

With luck and a little research I found the answer, and just possibly your answer to the ground guy wire attach point problem. It's called a Duckbill® anchor. This simple, inexpensive, easy-to-install device is one of the best-kept secrets in hamdom. It really is a "Super Guy" ground level attach point for your tower's guying system. The photographs give a clear indication of its simplicity. Yet, the Duckbill's capabilities and strength approach the unbelievable.

The Duckbill

The Duckbill anchor is manufactured by Foresight Products of Commerce City, Colorado, but many distributors of the product are located throughout the country. One need only glance at the photographs to recognize how the device received its name. The Duckbill is used in numerous ways by nurseries and building contractors as it offers tremendous holding power for its size and small cost.

Feeling quite pleased with my "find," I ordered six Duckbills, along with an installation Duckbill Drive Rod, Model DR-3. Within the week, the Duckbills and drive rod were delivered by the famous "Black Truck."

The model I selected was the 88DB-1 Duckbill Anchor/3000, priced at \$9.98 each. Basically, the 3000 indicates the approximate amount of pound pull the device will withstand. Under certain circumstances, one can easily assume that guying the tower at the triangular top will offer a 9,000-pound resistance to the wind forces at that point, given a correct guy wire tension on each guy, and of course, soil consistency. Surprisingly enough, the greater the soil's sand content, the greater the holding power of the Duckbill.

Note, however, that the actual calculations of how much pull or

force is exerted in your particular case should be determined by using one of the many computer programs that are available on the computer market today. They are fairly accurate and will give you the actual forces, pulls, etc. for the wind surface area of your particular installation at a given wind factor. Knowing this information is vital in determining the distance to place your Duckbills and guy wires from the tower base to insure the greatest holding power. You could also engage the talents of a physics major who just happens to be a friend, and talk him or her into performing the necessary calculations. I did both.

Foresight Products also offers a 5,000 pound Duckbill (Model 138-DB-1) for those of you who are lucky enough to have the space for a "Monster Quad." Needless to say, the holding power here would be 15,000 pounds. A few computer calculations indicated three of these 5,000 pounders would easily handle a 25-square-foot wind surface area antenna at 70 feet, with about a 3,000 pound safety factor. Again, your particular soil conditions must be taken into account.

Some might question the need for a 9,000or 15,000-pound hold-down anchoring or guying system. I ran some figures through a few
computer programs I had available. Unbelievably, a 40-foot-high tubular tower offers a projected 60-square-foot wind surface area, without the beam, rotor, or masting installed!
Adding a beam five feet above the tower, or a
total antenna system possessing a wind loading factor of only 15 square feet, causes some
fairly heavy forces to be exerted upon the system. We are talking about thousands of
pounds, not hundreds, of forces both horizontal

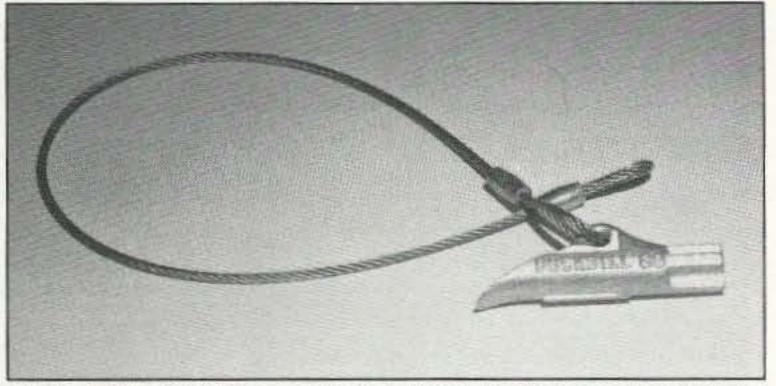


Photo A. The Duckbill anchor, when driven into the ground, provides a heavy-duty attachment point for your tower's guy wire.

and downward in direction, with an 80-mile-perhour wind blowing.

These thousands-of-pounds figures can be quite unnerving, especially when that beam system is bouncing around during those 85 to 90 mph "hurricane" winds we're not supposed to have in Pennsylvania, or the "tropical storms" you do have in Florida, that we Pennsylvanians call hurricanes. Therefore, you can rest easily if you give yourself at least a 30% safety factor above whatever you calculate or the computer digitizes out.

Installation

Now that you've become a believer, let's discuss the Duckbill installation process. The Duckbill has an arrow forged into its body to indicate the side that is placed toward the earth (which is not the pointed side). Simple enough. The Drive Rod, Model DR-3 for use with only the Anchor/3000, and priced at \$22.79 (only one drive rod is needed and will suffice for numerous installations), is inserted into the bill's body. The rod is then positioned to allow the bill to be angled toward the tower. You then use a sledgehammer to drive the 88-DB-1, Anchor/3000 into the ground at the proper spacing from the tower base. Foresight Products states that this is easily accomplished, even through shale.

However, if you decide upon the Model 5000, Foresight recommends that you rent a jackhammer for the installation of the Duckbills. Electrically-operated jackhammers are available at most retail rental outlets for a few dollars a day, and a small deposit. (Now you know how I really installed my smaller Model 3000 anchors.) Additionally, a heavier model drive



Photo B. The Duckbill can be driven into place with a sledgehammer and the DR-3 drive rod.

rod, GR-2 is required when installing the Model 5000 Duckbills.

In either case, the anchor is driven into the earth as shown until the loop is just a few inches above ground. An automobile jack can then be used to exert the necessary force to pull upon the bill's cable, making the bill rotate underground into its proper, horizontal holding position.

During the final rotation process, I used an automobile jack as the 3000's loop fit directly onto my jack safely and I was certain it wouldn't slip off.

Number 15 on your Feedback card

The object here is to exercise extreme care to prevent the cable from slipping and causing bodily harm. The jack is pulling upward upon the anchor cable with a tremendous force—probably over 3,000 pounds!—but it is necessary to insure the bill's proper installation.

Once the Duckbill is in place, and it will be when you've pulled the cable three to four inches out of the earth, you're all set to install the first guy wire, turnbuckle, non-conducting ca-




Photo C. The Duckbill is driven into the ground until the guy wire attachment loop (on the end) is just a few inches above the ground.

ble, etc. The choice is yours from here on. Fortunately, you are now free from worrying about whether or not your tower installation is going to weather the next severe wind.

For more information, or to find your closest distributor, contact Foresight Products Incorporated, 6430 East 49th Drive, Commerce City CO 80022. They also have a toll free number: 1-800-325-5360

Happy "Super Guying"!

UPDATES

UIUAIL

Letters

Refer to the July 1992 "Letters" column, p. 2. The callsign for Joseph P. Esposito (the second letter) should read N2NEO instead of N2NSO. TNX to William E. Woolverton N2NSO for the correction.

MONTHLY ELECTRONICS SHOW/SALE FREEPORT MARKET PLACE

FREE PARKING • AT NOVA PARK
•FREE ADMISSION•

SEPTEMBER 18 19 20 SEPTEMBER 18 19 20

FRIDAY SATURDAY SUNDAY

6-9 PM 9AM-4PM 11-5 PM

PUBLIC WELCOME

\$50 CASH PRIZE - GOOD FOOD

WANTED****WANTED

ELECTRONICS & HAM BUFFS
INDOOR SPACE \$25/WKND WITH RESERVATION

NEW/USED COMMUNICATIONS-COMPUTERS-ELECTRONICS
RADIO-TV-STEREO-ARCADE GAMES
ELECTRONIC PARTS-PINBALL ROBOTICS
CALL 412 295 3544 FAX 412 295 4444

AUCTION ELECTRONICS AUCTION QUALITY CONSIGNMENTS

FOR FUTURE SUNDAY AUCTIONS

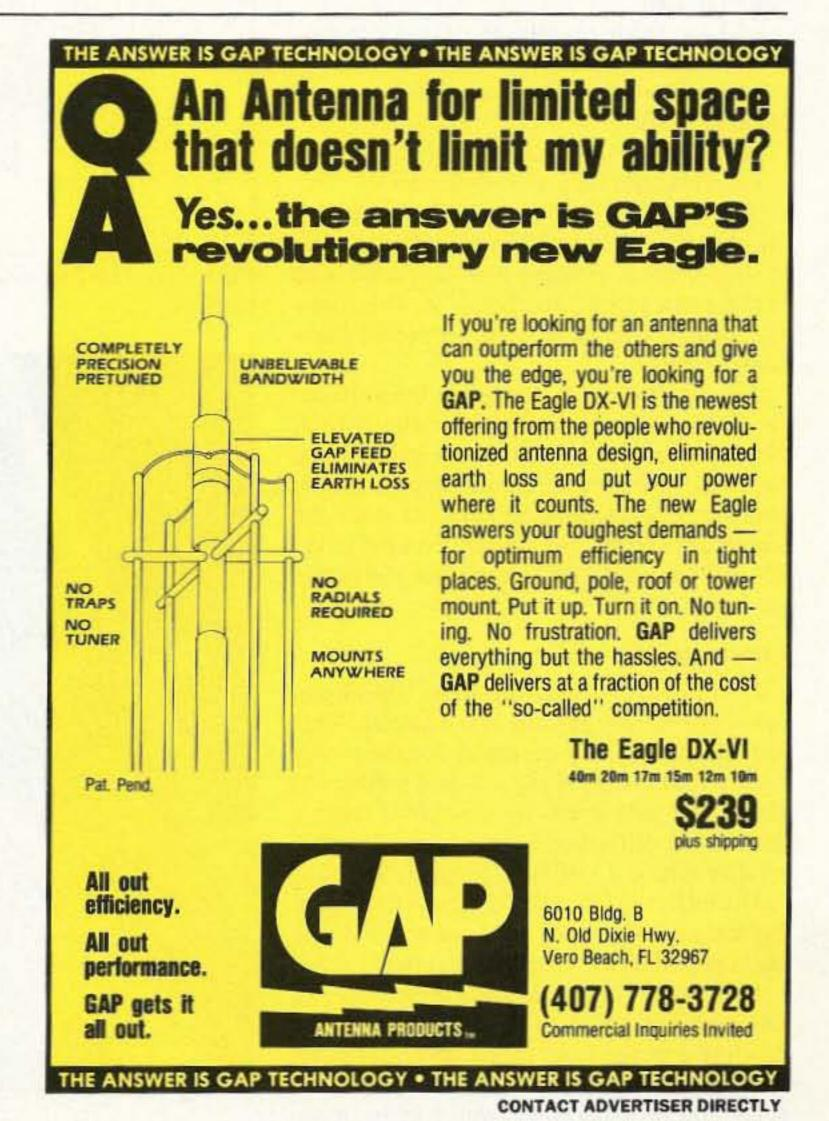
BEING ACCEPTED NOW

RANDY ATKINSON-AUCTIONEER-AU002700
TURN EXCESS & UNWANTED ITEMS TO CASH
NEXT SHOW OCTOBER 16 17 18 CHECK FOR AUCTION
DIRECTIONS

PA TURNPIKE TO EXIT 5
ROUTE 28 NORTH TO EXIT 17
ROUTE 356 S- 3 MILES, CROSS RIVER AT FREEPORT
FREEPORT MARKETPLACE ON LEFT @ NOVA PARK

CIRCLE 226 ON READER SERVICE CARD

You Can Subscribe to 73 by phone. Call 1-800-289-0388.



A Simple Rooftop Vertical

An inexpensive and easy-to-build 40 to 10 meter antenna.

by Paul Stump NØLRF

If you don't have the real estate for wire antennas, or if you want to try vertical polarization for DX contacts, give this project a try. The only drawback is that it requires an antenna tuner to resonate on all HF bands, 40 through 10 meters. This is really an advantage, however, since the antenna can be band-tuned from the shack—instead of at the base of the vertical like some antenna designs. There are many tuners on the market and many more home-brew circuits in numerous publications. If you plan to experiment with antennas, sooner or later, you'll be glad you've got one.

The design criteria were:

- Reasonable cost: less than \$60
- Visually unobtrusive: no guy wires or large supports
- Made from readily available components: hardware store
- Ease of construction: no special tools or talent required
 - · Maximum height above ground: rooftop
 - Lightweight for safe installation

This antenna is best described as a vertical dipole. It is centerfed at the base of the rooftop vertical element with a ground wire running to a ground rod below it. This looks electrically similar to a conventional horizontal dipole.

All materials were purchased from the local hardware store except for the tripod, which came from a Radio Shack store. Some hardware stores carry these tripods, too. If your local hardware store does not stock the aluminum tubing, they should be able to order it. I know that ACE hardware stores can get it.

Construction

It is important that the three aluminum tubes fit closely within one another. This provides the rigidity necessary for the tubing to be one self-supporting unit and unlikely to kink under side loads. By close fit, I mean a diametrical difference (larger tube i.d. minus smaller tube o.d.) of approximately 0.020 to 0.030 inches. They should clamp easily using the stainless steel hose clamps and one hacksaw cut down the end of the larger tube.

Refer to the tube clamping detail and slot the medium and largest aluminum tubes down two inches from their upper ends using a standard hacksaw. With a pencil, mark the small and medium tubes twelve inches from

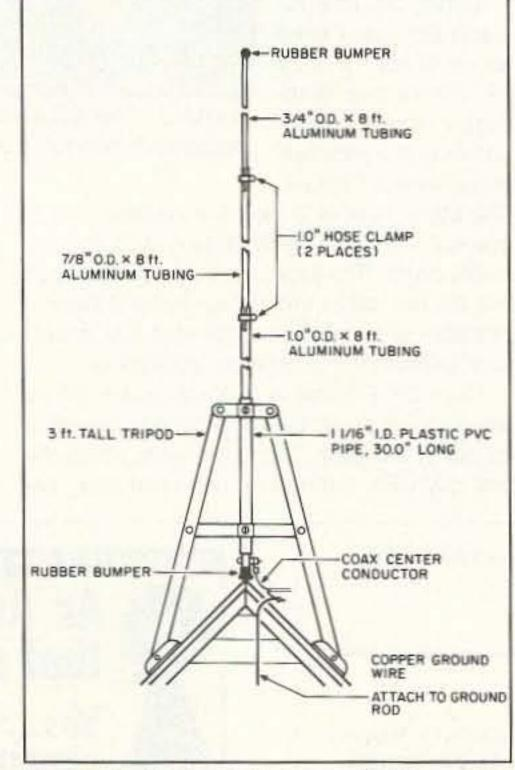



Figure 1. Overall diagram of the rooftop vertical.

Photo A. The simple rooftop vertical.

their lower ends. Insert these into the medium and the largest tube to the pencil mark. Be sure to use hose clamps with hex-head adjusting screws. Clamp the three tubes together very securely using a ratchet and socket or a nut driver. Don't use a screwdriver to tighten the clamps because it will inevitably slip out of the screw slot and impale your other hand.



Now drill a hole in the lower end of the largest tube, about two inches above the bottom. This hole should be just slightly larger than your brass screw. The coax center conductor will attach here later, but don't install




Photo B. Close-up view of the coax feedpoint.

NOPROBLEMO

You want a bargraph & a full range counter – Optoelectronics can deliver!

This Offer Can't Last!

No discounts, No trade-ins.

Now for a limited time only, \$160. off the list price. for our Full Range Model 2810 with bargraph – plus:

- Full range -10Hz to 3GHz.
- LCD display (daylight visibility).
- True state-of-the-art technology with the high speed ASIC.
- NiCads & Charger included.
- Ultra-high sensitivity.
- 4 fast gate times.
- Extruded metal case.
- Compatible with MFJ207.

Suggested options

TA100S:

Telescoping Whip Antenna\$	12
CC30	I Ales
Vinyl Carry Case\$	15
BL28:	
EL Backlight for use in roomlight and	ow
light\$	45
TCXO 30:	
Precision ±0.2ppm 20 to 40°C temp.	

Made in the USA



Universal
Handi-Counter™
Model 3000, \$375. and
Bench Model 8030, \$579.
Both offer frequency,
period, ratio and time
interval.

compensated time base\$100.

THO ELECTRONICS

Call for free catalog - Factory Direct Order Line:

NDI-COUNTER DEL 2810

145.0095590

GATE

1-800-327-5912

FL (305)771-2050 • FAX (305)771-2052

5821 NE 14th Ave. • Ft. Lauderdale, FL 33334 5% Ship/Handling (Max. \$10) U.S. & Canada. 15% outside continental U.S.A. Visa and Master Card accepted.

CIRCLE 172 ON READER SERVICE CARD

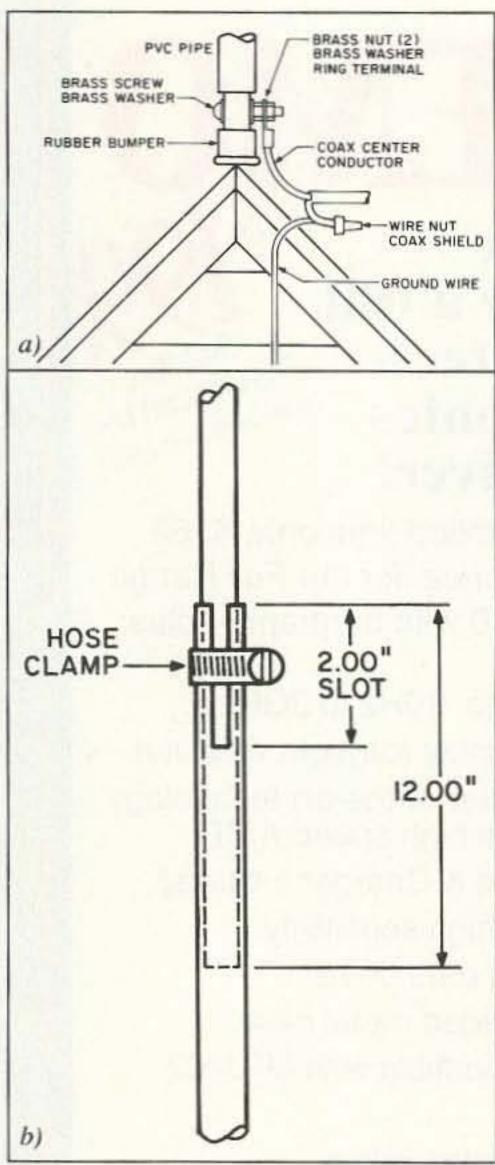


Figure 2.(a) Coax connection detail. (b) Tube clamping detail.

the screw yet. Install the rubber bumpers on both ends of the completed assembly. Be sure to drill a moisture drainage hole in the bottom bumper. This hole can be the same diameter as the screw hole you just drilled. You should now have a combined length of tubing (the driven element) 22 feet long.

Refer to the antenna assembly drawing. The assembled three tubes will float inside the plastic PVC pipe which is clamped into the tripod. This allows the driven element to flex enough to withstand the 50 to 70 mph winds we often experience here in Kansas. (Who says Chicago is the windy city?) With the PVC pipe clamped in the tripod and using a level to check for vertically plumb conditions, secure the tripod to the roof using galvanized or brass three-inch screws, two per leg. Adjust the height of the PVC pipe in the tripod so that it is about three inches above the roof to allow coax connection below.

Insert the aluminum tubing assembly in the PVC/tripod assembly from above. Remember, the aluminum tubing does not fasten to anything structurally—gravity holds it down. The lower rubber bumper rests against the roof. Insert the brass screw and one brass washer through the hole you drilled in the lower end of the antenna.

Tighten the other brass washer and one brass nut on it.

I have found that you get what you pay for in many purchases. This is especially true when buying coax. Use only enough high-quality, 50-ohm coax (RG-8 or RG-8X) to reach inside the house and to your rig (maybe six feet extra inside). If this runs over three feet outside the house, somehow attach it to the house at three-foot intervals so that the wind does not whip it and damage it. Use coax staples or nails and tywraps. If you don't, the XYL will be greatly disturbed by the noise it creates in windy weather.

Meanwhile, back at the antenna, strip back three inches of the coax and crimp a ring terminal on the center conductor. Coat the coax with RTV or silicone bathtub caulk around the area where you have separated the center conductor and shield. Then cover this area with electrical tape or heat-shrink tubing. This is to prevent moisture from wicking into the coax. Attach the ring terminal to the brass screw with the remaining brass nut. Refer to any ARRL Handbook for proper coax connections and care.

Using a common household variety wire nut, attach the coax shield to a length of 12- or 14-gauge wire (solid or stranded), long enough to drop straight down the side of the house. Connect the ground end to a good ground rod (eight feet in the ground, if possible). Ty-wrap the the antenna end of the coax and the ground wire to a leg of the tripod to provide strain relief. As with the coax feeder run, attach the ground wire to a ground plane.

the house every three feet or so. Install a PL-259 coax plug at the rig end of the coax and connect it to your antenna tuner antenna jack.

Safety

Now, let's jump start your common sense. Stay away from electrical services to your house—this thing is 22 feet long. Although the aluminum assembly is lightweight (less than 6 pounds), it is a bit awkward to manipulate on top of the roof. Therefore, practice on the ground lifting it up three feet as if you were inserting it into the tripod on the roof. Determine the best places to hold it and get a feel for its balance. Make sure your ladder is in good shape and be sure of your footing at all times.

Final Notes

I have not had much luck using the builtin antenna tuner in my rig with this antenna. However, I suspect one could adjust the length of the elements to find a compromise which would play with the limited capabilities of an automatic tuner. I have had great signal reports on 40 through 10 meters using an MFJ-989C tuner. This tuner will even resonate the vertical on 80 meters.

Although I haven't tried it yet, this might make a good portable antenna for Field Day, as the elements telescope into one another for transport. You might try using long gutter nails to fasten the tripod to the ground. Another application could be to mount it to the bed of a pickup truck and use the bed as a ground plane.

	Parts List
Qty.	Description
1	3-foot-tall rooftop tripod
30"	1.063" i.d. PVC pipe
8'	1.000" o.d./0.900" i.d. (18-gauge) aluminum tubing
8'	0.875" o.d./0.775" i.d. (18-gauge) aluminum tubing
8'	0.750" o.d./0.650" i.d. (18-gauge) aluminum tubing
2	0.75" to 1.00" stainless steel hose clamp with hex head adjustment screv
1	0.75" i.d. rubber bumper
1	1.00" i.d. rubber bumper
1	10-24 x 1.50* brass screw
2	10-24 brass nut
2	#10 brass washer
1	8' ground rod
1	14 AWG/#10 ring terminal
6	3.00" galvanized or brass screw
1	12-gauge wire nut
1	PL-259 coax connector
AR	12 or 14-gauge ground wire
AR	RG-8 or RG-8X coax
AR	RTV or silicone caulk
3"	electrical tape or heat-shrink tubing
AR	coax staples
AR	ty-wraps
(AR = As Required)	
Required tools:	
	Hacksaw
	Pencil
	Measuring tape
	Electric drill
	0.201 diameter drill bit for brass screw
	Wrenches for tripod bolts & brass nuts
	Ratchet & socket or nutdriver for hose clamps
	Screwdriver for brass screw
	Level with 90-degree plumb bubble
	Crimp tool for crimp terminal



HF Equipment IC-781 Xcvr/ps/tuner/scope.....

Regular SALE \$6395.00 4899



\$2800.00 2239 IC-765 Xcvr/ps/keyer/tuner



IC-751A 9-band xcvr/SW rx \$1440.00	1159
PS-35 Internal power supply 228.00	
FL-63A 250 Hz CW filter (lst IF) 59.00	
FL-52A 500 Hz CW filter (2nd IF) 115.00	10995
FL-53A 250 Hz CW filter (2nd IF) 115.00	10995
FL-70 2.8 kHz wide SSB filter 59.00	
IC-735 HF xcvr/SW rcvr/mic 1064.00	85995
PS-55 External power supply 228.00	
AT-150 Automatic antenna tuner 446.67	38995
FL-32A 500 Hz CW filter 69.00	
EX-243 Electronic keyer unit 64.67	
UT-30 Tone encoder 18.67	



AH-3 Automatic antenna tuner 488.33 IC-726 10-band xcvr w/6mD 1283.00	429 ⁹⁵ 1058
HF Accessories: Regular IC-2KL HF solid state amp w/ps \$2079.00 IC-4KL HF 1 kw amp w/ps 7275.00	SALE 1679
PS-15 20A external power supply 183.00 PS-30 Systems p/s w/cord, 6 pin plug 363.00	279 ⁹⁵ 169 ⁹⁵
SP-3 External speaker	
SM-6 Desk microphone	
AT-500 500w 9 band auto ant tuner 589.00	52995
AH-2 8-band tuner w/mount & whip 780.00	68995

Accessories for IC-781/765/765/726/725 • CALL









ICOM

OLD PRICES + Bonuses Extended! (Indicates Special Prices for a Limited Time.



	441111111	
VHF/UHF Base Transceivers	s Regular	SALE
IC-275H 100w 2m FM/SSB/CW	\$1455.00	1179
IC-475H 100w 440 FM/SSB/CW	1665.00	1359
IC-575A 25w 6/10m xcvr/psD	0 1455.00	1158
IC-575H 25w 100w 6/10m xcvr		
IC-1275A 10w 1.2GHz FM/SSB/CW	91923.00	1559




	STATE OF THE PARTY	
VHF/UHF FM Transceivers	Regular	SALE
IC-229A 25w 2m FM/TTP mic	\$392.00	31995
IC-229H 50w 2m FM/TTP mic	425.00	34995
IC-38A 25w 220 MHz FM xcvr	0 409.00	33995
IC-449A 35w 440FM xcvr/TTP	473.00	38985
IC-1201 10w 1.2GHz FM/SSB/CW	11 12 0 A 11 V 29 20 V	70995
Dual band FM Transceivers	Regular	SALE
IC-2410A 25w 2m/440 FM/TTP mic	The second secon	72995
IC-2410H 45w 2m/35w 440 FM/TTP		76995
IC-3220A 25w 2m/440 FM/TTP micD		56995
IC-3220H 45w 2m/ 35w 440 FM/TTPD		58995
IC-2500A 35w 440/10w 1.2GHz FMD	- CADGE OF THE	8295
Multi-band FM Transceiver	Regular	SALE
IC-901 50w 2m/35w 440 FM xcvr	and the second s	82995
UX-R91A Broad band receiver unit		34995
UX-19A 10w 10m unit		26995
UX-59A 10w 6m unit	363.00	32995
UX-S92A 2m SSB/CW module		54995
UX-39A 25w 220MHz unit	363.00	32995
UX-129A 10w 1.2GHz unit	571.00	49995
UX-49A 440MHz module for IC-900	363.00	31995
IC-970A 25w 2m/430MHz xcvr/ps	2409.00	1939
IC-970H 45w 2m/430 MHz xcvr	2567.00	2099
UX-R96 50-905 MHz receive unit	405.00	34995
UX-97 1.2GHz band unit	. 1039.00	86995
VHF/UHF Mobile Antenna	Regular	SALE
AH-32 2m/440 Dual Band mobile ant	\$39.33	
Larsen PO-K Roof mount	23.00	
Larsen PO-MM Magnetic mount	28.75	
VHF/UHF Repeaters	Regular	SALE
RP-1520 2m 25w repeater	\$2319.00	1909
RP-2210 220MHz 25w repeater	1715.00	1409
RP-4020 440MHz 25w repeater	2392.00	1959
RP-4020/50W 440MHz 50w repeater.	2599.00	2149
RP-1220 1.2GHz 10w repeater	2703.00	2229
We stock the entire ICOM line, but		
the state of the state of the	had in thi	



A-20 aircraft HT w/VOR 625.00

A-21 Navicom Plus Aircraft HT 660.00 49995





46995



Shortwave Receivers Regul	ar SALE
R-1 100kHz-1.3GHz AM/FM pocket • \$533.	00 449
R-71A 100kHz-30MHz rcvr 1019.	00 829=
RC-11 Infrared remote controller 71.	00
FL-32A 500 Hz CW filter 69.	00
FL-44A SSB filter (2nd IF) 178.	
EX-257 FM unit	
EX-310 Voice synthesizer	
CR-64 High stablity oscillator xtal 79.	
R-72 30kHz-30MHz SW receiver 972.	



Accessories for R-1/R-72/R-100/R-9000 CALL



R-100 100kHz-1.856GHz AM/FM, 12v 707.00 57995 R-7000 25MHz-2GHz receiver...... 1221.00 96900 RC-12 Infrared remote controller...... 71.00 EX-310 Voice synthesizer 59.00 SP-3 External speaker 65.00 CK-70 (EX-299) 12V DC option....... 13.00 R-7100 25MHz-2GHz receiver1383.00 1169 R-9000 100kHz-2GHz all mode rec \$5677.00 4599

Effective July 1st, ICOM announced some Drastic Price Increases, however, all AES stores will honor the Old Prices & Bonuses until our present old inventory is exhausted.

Order Toll Free: 1-800-558-0411

FAX: (414) 358-3337

MATEUR ELECTRONIC SUPPL

5710 W. Good Hope Road; Milwaukee, WI 53223 • Phone (414) 358-0333

limitations some items are not listed in this ad,

AES® BRANCH STORES

28940 Euclid Avenue Phone (216) 585-7388 1-800-321-3594 621 Commonwealth Ave. Phone (407) 894-3238 1-800-327-1917

WICKLIFFE, Ohio 44092 ORLANDO, Fla. 32803 CLEARWATER, Fla. 34625 LAS VEGAS, Nev. 89106 1898 Drew Street Phone (813) 461-4267 No Toll Free Line

1072 N. Rancho Drive Phone (702) 647-3114 1-800-634-6227

Watch for Future AES® Branch Store Openings!

The Tech Answer Man

Michael J. Geier KB1UM c/o 73 Magazine 70 Route 202-N Peterborough NH 03458

Pick A Rig

So, those flashy magazine ads have finally gotten to you, huh? Now you're itchy to replace that 1974 HF rig with its drifty VFO and weak receiver. Well, today's rigs certainly are a whole lot better! And, despite their higher prices, they're a lot cheaper, too.

What? Sounds pretty contradictory, right? Well, consider this: In real dollars, you are getting far more radio for your bucks than you did when you bought that old one. Sure, the new ones cost from \$700 to \$3,000, but the old ones cost from \$300 to \$800 and that money was worth a great deal more back then. And did your old radio have the stability of digital synthesis, a speech processor, automatic antenna tuner, memories, built-in dual VFOs, split frequency operation and all those other nifty features we've come to take for granted? Of course not!

OK, today's rigs are pretty neat. And they do cost lots of money. So, before you plunk down your precious cash, it pays to do some research, in order to be sure you get the radio you really want at a price you can afford. Let's take a look at what features and specs are typical of today's rigs, and how they differ among the various price levels.

Gimme Power

Most rigs produced today put out 100 watts of power. There are some expensive ones which can produce 150 watts and one or two which put out more than 200 watts. Does it matter?

Usually not. The difference between 100 and 200 watts is 3 dB, or one-half of an S-unit! And the difference between 100 and 150 watts isn't enough to notice at the receiving end. Far more important is the ability to control the amount of power. Some rigs have power output controls that work in all modes, while others let you adjust the output power only in CW, AM and FM, relying on the mike gain control to control it in SSB. Unfortunately, that method makes it very hard to keep the power below the level you want, because voice peaks can still drive the output quite high. But why do you care?

Gimme More Power

You care because you might want to add a linear amplifier one of these days, and most require maximum drive power to be less than 100 watts. Especially if you want to run the amp at less than its maximum power (to prolong the life of the amp or reduce TVI), you need to be able to control the output of your rig. If you think you might ever buy an amp, be sure to get a radio with an all-mode RF power output control. Yes, you can control maximum output using the ALC line which runs from the amp back to the radio but, unless the amp has adjustable ALC, you may not be able to set it where you need it. Also, ALC voltage and polarity are not standardized, and some amps don't control some radios very well. Some combinations don't work at all. In fact, many hams don't even connect the ALC line, although you should if you can, because it really helps avoid flattopping distortion and all the woes that brings.

Tuner Up

Nearly all new rigs have solid-state RF power amps. The convenience of being able to change operating frequencies without retuning the finals has made the tube final obsolete. Transistor finals have many advantages, but just one drawback: They cannot match a wide range of antenna impedances. If you have a great antenna system with a low SWR across all the bands you want to use, then it's no problem. If, however, you live in the real ham world and have a 3:1 SWR on 75m and want to use your 20m dipole on 17, then you need some method of matching the rig to the antenna. Today's solution is the automatic antenna tuner.

Sure, you can buy a manual tuner for under \$100. You can even build one for much less. But now you're back to the old annoyance of retuning every time you move more than a few kHz. Heck, you might as well have stuck with tube finals! A much better approach is to buy a rig with an internal automatic tuner. With such a setup, you need only press one button and your rig will be matched in a second or two. Although you can purchase external autotuners, it is far nicer to have the unit built into the rig. While some radios come with the tuner as a standard feature, most offer it as an option. Buy it installed when you get the rig; it'll cost you a great deal more if you want it later. Typically, a rig costs about \$200 more with the tuner, but the tuner alone costs \$300 or more, and you still have to install it or pay someone else to do it.

The lowest-priced radios don't offer autotuners at all, leaving you with the necessity of getting some kind of external tuner. If you really need to save money, you can buy or build a small tuner and just live with the required knob twiddling. Heck, some hams, especially those raised on tubes, actually

enjoy doing the adjustments. For me, it's just an annoyance. And I've seen more than a few tube diehards converted after five minutes of playing with an autotuned rig.

Can I Hear You?

Perhaps the single most important characteristic of any transceiver is the quality of its receiver. All of today's receivers have more sensitivity than you need on the ham bands, so don't quibble over the difference between 0.2 and 0.16 microvolts! But sensitivity is just one aspect of a receiver's quality. Far more important are selectivity, AGC smoothness, resistance to overload, and phase noise. All of these things contribute to the overall sound you'll be listening to. Is there really a noticeable difference between modern receivers?

You bet your sweet dipole there is. Even among similarly priced radios, you'll find tremendous differences. Some rigs are smooth-sounding and lovely to listen to, while others may distort voice peaks because of lousy AGC. Still others sound muddy and can literally give you a headache, thanks to phase-noisy synthesizer designs. Unfortunately, there's no easy way to tell from the published specs whether or not you'll like any particular receiver. The very best way to find out is to actually try the rig before you decide to buy it. Ham radio stores are a great way to do this, because often you can perform A/B comparisons, since the radios are lined up right next to each other. If you don't live near a store, though, you may still be able to try a radio out simply by asking around on your local repeater. If it's new, you can bet some local ham has one and can't wait to show it off.

Beware

Take brand advice with two grains of salt. Nearly every ham loves the brand of rig he or she owns and thinks it is better than the other brands. One ham will tell you that ICOM is the greatest, while another will swear by his Ten-Tec. The truth is, the satisfaction you will get from your radio can vary, not only by brand, but by various models within a given brand. In other words, you may love one Kenwood or Yaesu and hate another one. The only time it really pays to listen to anecdotal advice is when it concerns repair problems. If several hams tell you that their model XJ-1200 has had lots of PLL problems, it pays to avoid that rig, even if you get a good deal on one.

General vs. Specific

Most new radios have general coverage receivers. If you like shortwave listening, the wide coverage (typically 150 kHz to 30 MHz) will give you countless hours of pleasure. Having been a shortwave listener most of my life, I can heartily recommend that you give it a try. Some of the best news coverage in the world comes from the BBC. And if you have a multimode digital controller, you can copy news

photos, weather maps, RTTY traffic and lots more.

There's a small price, however, to having a general coverage receiver: The overload rejection and some other receiver characteristics are not quite as good as they can be on a good receiver designed only for the ham bands. In my experience, though, general coverage receivers perform more than well enough; I've never had a problem. I suppose if I were a contester I might feel differently.

Bells and Whistles

Today's rigs have lots of knobs and buttons on them, with each new model attempting to outdo the last. If you're used to an old Swan, you're in for quite a shock! Looking at my TS-940, I count 47 switches and 19 knobs. Yikes! Do we really need all this stuff? Perhaps not, but a lot of it is really nice to have, even if you use it only once in awhile. Some of it is just pure marketing: "They've got it so we'd better have it too." The ease with which a new radio can be learned and used, however, does not directly depend on the number of controls it has. Far more important is the philosophy behind its "user interface." In other words, the locations of the various controls and the sequences you must perform in order to carry out the operations. The user interface varies tremendously from manufacturer to manufacturer. The only way to know if you like it (and believe me, you will like some and hate others) is to try it. If you don't live near a radio store, try out a friend's rig. Even if it isn't the same model, its interface probably will be similar as long as it was made by the same company. Let's take a look at some of the available features and how much you need them:

RIT: Nearly all rigs have it. Some have a separate control, while others use the main tuning knob in conjunction with a button. The separate control is preferable.

XIT: Many rigs have it, although some low-priced ones don't. For normal, non-contest use, you really don't need it.

Notch Filter: Very useful. Lets you take out tuner-uppers and other heterodynes. If you really like a rig, though, and it doesn't offer a notch filter, don't pass the radio up on that account. You don't use the filter that often.

Attenuator: Lets you knock down the receiver's front-end gain. Sometimes useful on 75m in high-QRN conditions. You can live without it.

RF Gain: Lets you adjust the IF gain. Works somewhat differently than an attenuator. Some folks use 'em, but I never do; I just leave it all the way up.

Adjustable AGC: Handy. Most offer Fast/Slow selection, while a few also offer a medium setting or are continuously adjustable. Usually, you leave it in the slow position, turning it to fast only for CW and digital modes. Some

Continued on page 68

DURA-FLEX® shock mounts silence spring-generated RF noise.

- the
- DURA-FLEX neoprene elastomer significantly advances antenna shock absorption technology.
- Eliminates RF noise in duplex radio systems from metal-to-metal contact in conventional steel springs.
- Drastically cuts whip vibration which can damage or break antennas with steel springs on high-vibration vehicles.
- Solid brass adaptors molded into neoprene; braid totally isolated through center cavity.
- Field-proven against heat, cold, humidity and abrasion extremes.
- Models for roof, trunk or magnetic mounting. 2 meter, 220 MHz or UHF.

the antenna specialists co.



a member of **The Allen Group Inc.** 30500 Bruce Industrial Parkway Cleveland, OH 44139-3996 216/349-8400, Telex: 4332133, Fax: 216/349-8407

"helping the world communicate"

CIRCLE 6 ON READER SERVICE CARD

Measure Up With Coaxial Dynamics Model

83000A RF Peak Reading Wattmeter

Take a PEAK with Coaxial Dynamics "NEW" Model 83000A, designed to measure both FWD/RFL power in CW

and FM systems simply and quickly. Then with a "FLIP" of a switch, measure "PEAK POWER" in most AM, SSB or pulse systems. Our Model 83000A features a complete selection of plug-in-elements plus a 2 year warranty. This makes the Model 83000A an investment worth looking at. So go ahead, take a "PEAK", you'll like "WATT" you see!

Contact us for your nearest authorized Coaxial Dynamics representative or distributor in our world-wide sales network.



DYNAMICS, INC.

15210 Industrial Parkway Cleveland, Ohio 44135 216-267-2233 1-800-COAXIAL Fax: 216-267-3142

Service and Dependability . . . a Part of Every Product



CIRCLE 186 ON READER SERVICE CARD



1-800-426-2891

YAESU



FT-1000D 200w, 160-10m, tuner FT-990 160-10m, 100w, PS, tuner FT-767 GX Gen. Cvg Xcvr FT-890/AT 10-160 100w, FT-747 G Gen C LIST 4399.00 Call \$ 2399.00 Call \$ 2069 Call \$ Call \$ Call \$

un

Call S

FT-2400 50w FT-212RH 45w FT-470 2m, 4 FT-411E 2mFM FT-811 70cm,FN WT FT-26R 2m, FM W HH FT-415 2m, 2w FM HT

49 00 Call \$
355,00 Call \$
394.00 Call \$
299.00 Call \$
409.00 Call \$

COM



IC-781 Deluxe HF w/scope IC-765 Ge. Cvg Xcvr IC-735 Gen. Cvg Xcvr IC-728 New Transdelver IC-729 New Transdelver IC-R7000 5 MHz P IC-71A 100 Z LIST 6523.00 Call \$ 2856.00 Call \$ 1145.00 Call \$ 092 Call \$ 4 0 Call \$ Call \$

Fall Fun IC-765

IC-W2A 2m 4 IC-24AT 2m 70 IC-2SAT 2m, 10 IC-P2AT New 2m In ... IC-3SAT 220MH W/TT H 31 00 Call \$ 41200 Call \$ 357.00 Call \$ 392.00 Call \$



Alinco Butternut Hustler Lakeview

AEA Cushcraft KAM Larsen Standard Astron
Daiwa
Kantronics
MFJ
Vibrofiex

Digital KLM/Mirage R.F. Concepts Comet



1-800-426-2891 METRO: (612) 786-4475 2663 County Rd. I Mounds View, MN 55112

Super Minnesota Watts 1-800-279-1503

ATV

Bill Brown WB8ELK c/o 73 Magazine 70 Route 202 North Peterborough NH 03458

The Flight of SPECTRA III

On March 21, 1992 at 7 a.m., the Franklin Community High School (Franklin, Indiana) Aerospace class launched their third high altitude balloon experiment. These experiments were part of a continuing school sponsored program aimed at teaching weather and communication satellite techniques. The students actually got a chance to design and build their own "satellites" and launch them to the edge of space with balloons to simulate the real thing.

Two Separate Flight Experiments

Two separate balloon payloads were launched from the baseball field at the school. The first balloon package carried aloft an actual aircraft transponder (donated by TERRA transponders of Albuquerque, New Mexico) and a 2 meter 300 milliwatt FM beacon (built by Dan N9KZH) with a tone-modulated CW ID. The second balloon package consisted of a Wyman Research ATV transmitter on 439.25 MHz with on-carrier sound, a 2 meter FM receiver, a 10 meter FM transmitter on 29.6 MHz, and a 100 milliwatt CW transmitter on 28.322 MHz. Anyone heard coming in on the 2 meter uplink would be repeated out on the ATV on-carrier sound frequency as well as the 10m FM output. The idea was to link up a number of classrooms across the midwest using the balloon as a crossband repeater. In addition to the amateur radio payload, a separate Samsung AF-SLIM camera was attached loaded with special infrared film. The camera was set up to take a picture automatically every 10 minutes. Thanks to the special film, a series of very detailed and spectacular photographs were obtained throughout the flight.

Liftoff

The first balloon (with the transponder) was filled with just enough helium



Photo A. The Spectra III ATV payload.

Ham Television

to lift the payload and barely left the ground when it was released. It finally headed leasurely up towards the edge of space. The second balloon was filled with an abundance of helium and had plenty of excess lift. At liftoff, it zipped up at over 1500 feet/minute, almost as if it were helped along by a rocket.

Since the second balloon carrying the ATV gear and the crossband repeater was zipping along much faster than the transponder balloon, it reached its maximum altitude (about 90,000 feet) in about 1.5 hours. Along with spectacular aerial views of Indiana and the Ohio River, the crossband voice repeater saw a good deal of activity. Since the ATV transmitter operated with on-carrier sound (FM voice modulation of the center carrier) anyone with a 440 MHz HT could tune into the voice activity just by tuning into the center carrier of the ATV signal. At least three schools were able to work through the repeater and over 50 individual stations in a several state area were able to establish contact with the student-operated communications center at Franklin High School.

Recovery

The ATV balloon burst over extreme southeastern Indiana and the package plummeted back to earth when the parachute fouled up. Fortunately, the payload managed to just make it over the Ohio River to land near Warsaw, Kentucky. The payload was found just over an hour after the landing in reasonably good shape considering its rapid descent. Good ATV reception was reported in several Midwestern states and one school in Olds, Alberta, Canada, re-

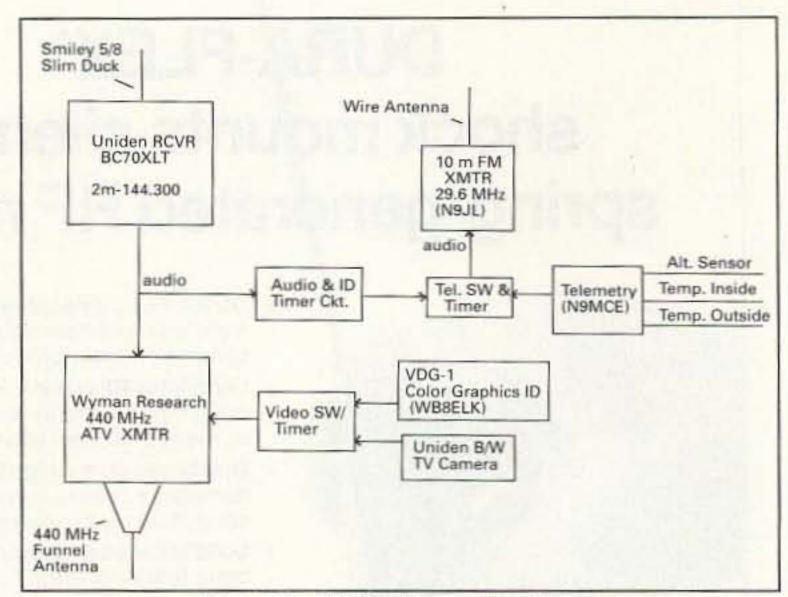


Figure. The FCHS balloon system diagram.

ported receiving not only the 10 meter transmissions but the 70 cm on-carrier output of the balloon repeater as well (a remarkable distance of 1500+ miles on UHF). The 10 meter CW ID was heard by Bill WA6YPE in Glendora, California, even after the landing (the 10m dipole was draped over two bushes).

Long after the ATV package had landed, stations from across the Midwest reported hearing the very strong 2 meter FM output from the first balloon. Since the balloon was filled with very little positive list, it took over 3-1/2 hours to complete the flight.

Due to the increased flight time, the payload drifted across most of Kentucky and landed near the town of Isonville, Kentucky (over 180 miles from the launch site). The intrepid Indianapolis foxhunters finally located the payload hanging 70 feet up in a tree around 11 p.m. After numerous theories of the proper method for payload removal from the tops of trees, a local resident,

Mr. Julian Fyffe, came up with the solution. He said, "If I were you, I'd chop that tree down!" Julian disappeared for a couple of minutes and reappeared with a chainsaw. He chopped down the balloon-eating tree in no time at all. All the chase crew had to do was walk up to the top of the tree and pluck the package from the formerly lofty branches. I understand that chainsaws are now standard equipment on any balloon chase.

A special thanks go out to the following flight sponsors: Wyman Research, Avex Portable Battery, Samsung Cameras, Terra Transponders, Milo & Assoc., Inc.

Thanks to Chuck Crist WB9IHS for the information in this month's column. His continuing support and advice to the Aerospace class at FCHS (as well as the many area hams who pitch in to launch and recover the payloads) has made this a very exciting program for the students. In fact, the design and launch of payloads is now part of the class curriculum. If you have any questions about starting a similar venture with your local school, feel free to contact Chuck at 6455 Madison Ave., Indianapolis IN 46227 (please enclose an SASE).



Photo B. The launch team inflates the first balloon. (I to r): Chuck WB9IHS, Pat WB9IQI, Seth KB4BGV and Darren Rasmussen.




Photo C. Inside view of the Spectra III payload. All components were mounted on a triangular-shaped inner core which fit inside the styrofoam package.



Photo D. (I to r): FCHS students Andreas Sohmlein and David Smithers ready the Spectra III ATV package for liftoff.

The FCHS Balloon Team

Doug Craig Chuck Crist WB9IHS Pat Crowe WB9IQI Ron Hamilton KA9VWR Dave Distler KN9E Steve Smith WA4VWV John Goolby WJ9U **Bob Rogers** Rick Tyre N9HLL Mike Sercer WA9FDO Seth Rossman KB9BGV John Lutz N9JL Darrell Sego KM9S Dave Latsch N9MCE Mike Crist Mike Rosemark KA9VMR Ron Pogue KD9QB Ken Jessup Dan Trogglin N9KZH

Chase Team:

440 MHz

Tom Curran N9DZJ Cliff Vaught N9FHF Bernie Hefferman KB9AWS Larry Oaks WB9YAJ

2 meters

Dan Trogglin N9KZH Malcolm Mallette WA9BVS Paul Bohrer W9DUU J.R. Denney N9GWD

Project Manager Project Director Asst. Project Director Flight Communications Launch Program Director 40 meter net coordination 10 meter net coordination FAA tracking/communications ATV downlink director Video records Launch team coordinator Technical advisor (10 meter payload) Technical advisor (2 meter payload) Telemetry coordinator Balloon fill/launch coordinator Weather coordinator Chase plane Pilot of chase plane 2 meter transmitter beacon

Darren Rasmussen
Sandi Winter
Tim Smock
Randy Miller
Kelly Puckett
David Smithers
David Young
Brian Ferris
Heather Kuntz
Jenny Reed
Chris Williams
Andy Bayliss
Lorrie Whisler
Bob Bufton

Andreas Sohmlein

Chad Lamasters

Students:


EDCO

A NEW GENERATION . . . THE EMOTO & CREATE FAMILY!

EMOTO is out to set high standards! EMOTO

supplies over 60% of the Japanese market with many innovative features. EMOTO also has an AZ-EL rotator with computer I/O ports, for those working satellite or EME Moon Bounce.






CREATE Rotator Featrues: RC5

Cast and machined aluminum gearing, worm drive brake gearing, auto, mast clamp guides, preset (on 3 models), water tight connector, circle overlay available for USA, long term reliability.

CLP5130-1 This high gian, wideband VHF/UHF antenna is excellent for DXing, Amateur Radio, FM broadcast, scanners, VHF/UHF television, government, cellular and business band use.



ROOF TOP TOWERS		max. wind	max. wind max. vert.		
model	height	base width	load ft.2	load lbs.	weight
CR18	5"10"	31 1/2"	21@90mph	440	18
CR30	9'10"	39"	27@90mph	1,322	33
CR45	14'9"	39"	23@90mph	881	57

EDCO

Electronic Distributors Co. 325 Mill St. N.E. Vienna, VA 22180 Ph. 703-938-8105 FAX 703-938-6911

Call Your Favorite Dealer Today!

AMATEUR TELEVISION

GET THE ATV BUG CATE



New 10 Watt Transceiver Only \$499

Made in USA Value + Quality from over 25years in ATV...W6ORG

Snow free line of sight DX is 90 miles - assuming 14 dBd antennas at both ends. 10 Watts in this one box may be all you need for local simplex or repeater ATV. Use any home TV camera or camcorder by plugging the composite video and audio into the front phono jacks. Add 70cm antenna, coax, 13.8 Vdc @ 3 Amps, TV set and you're on the air - it's that easy!

TC70-10 has adjustable >10 Watt p.e.p. with one xtal on 439.25, 434.0 or 426.25 MHz & properly matches RF Concepts 4-110 or Mirage D1010N-ATV for 100 Watts. Hot GaAsfet downconverter varicap tunes whole 420-450 MHz band to your TV ch3. 7.5x7.5x2.7" aluminum box.

Transmitters sold only to licensed amateurs, for legal purposes, verified in the latest Callbook or send copy of new license. Call or write now for our complete ATV catalog including downconverters, transmitters, linear amps, and antennas for the 400, 900 & 1200 MHz bands.

(818) 447-4565 m-f 8am-5:30pm pst.
P.C. ELECTRONICS
2522 Paxson Lane Arcadia CA 91007

Visa, MC, COD Tom (W6ORG) Maryann (WB6YSS)

RTTY LOOP

Amateur Radio Teletype

Marc I. Leavey, M.D. WA3AJR 6 Jenny Lane Baltimore MD 21208

As fall falls, and Labor Day lumbers by, let's take a dip in the "RTTY Loop" mailbag and see what we come up with.

The Rev. James Barton WØKNJ, of Colome, South Dakota, writes in response to the column last December regarding interfaces for VIC-20 and C-64 computers. Jim relates that for most of his 40 years in ham radio he was concerned with building gear that did not always function according to plan; or, if it did, may have not been the most presentable!

Just getting into computers, Jim picked up a VIC-20, and trotted down to his local Radio Shack to ask about computers and ham radio. Their recent push into ham equipment notwithstanding, Jim says that the look he received made him feel as though he were "some present-day Rip Van Winkle."

Well, Jim, we remain happy to be an alert and awake source of RTTY information. As you suggested in your letter, the G & G line of interfaces featured in

the December column may be just the ticket for someone such as yourself who wants to put a VIC-20 or C-64 onto RT-TY. I would not suggest you trash the VIC-20 for a C-64 just yet, though. Go ahead and put the VIC-20 online first, and see if it meets your needs. With a suitable interface and software you may well be perfectly happy. After getting on the air, let your interest level and desires dictate whether or not you want to move into the more complex equipment.

For those who may have missed the December 1991 issue, G & G Electronics offers the old Microlog line of interfaces for the VIC-20 and C-64 computers. Contact them here in Maryland at (301) 258-7373. Be sure to relate the source of your knowledge, OK?

Another puzzler is supplied by Bill Barbee AA5ZR of Grenada, Mississippi. Bill states that he has "been running RT-TY for a few months now and have a problem with my set-up. I am using a Heath SB-1400 transceiver, MFJ-1224 interface for RTTY and CW, the MFJ-1265 software 9.1 April 1984, a C-64 computer, and a Commodore MPS-801 matrix printer. I have been using the C-

64 and the MFJ-1224 interface to send and receive RTTY with my monitor. I have just purchased the Commodore MPS-801 matrix printer.

"My problem: I can't get the printer to print online when the RTTY signal is being received. I can get the print on my monitor, but the printer will not print simultaneously. After the buffer fills up, the buffer will dump the print on the printer. When this happens, the RTTY online information is lost. It will not receive and print at the same time.

"Is there something I can do to get the printer to copy online a RTTY signal? I love RTTY and I like to copy AR-RL bulletins, but my printer will not print instantaneously."

Well, Bill, I have no current information, but seem to recall a similar problem with the C-64 and an earlier setup years ago. Could this be a design flaw of the system? I turn it open to the readership, and look forward to passing along whatever information I receive.

Speaking of information, a letter received from Lance Miller, Ph.D., AB4LP addresses the needs of quite a few of you. He writes, "I see by your column, in the August issue of 73, that there is renewed interest in the old ASR-33. I have fond memories of this noisy, smelly, electro-mechanical marvel, and not-sofond memories of attempting to discover information-any information-that would help me get the damn thing hooked up and functioning. I have empathy for anyone, especially neophytes, in the position of owning one of these gadgets, and attempting to use and maintain it. I'm convinced that more 33s have hit the garbage dump for lack of information than any other reason.

"There is a point. I have, on my bookshelf, the complete Teletype Corporation service manuals for the ASR/KSR-33, resplendent in their original blue binders. I will make these available to all who reimburse me for copying and shipping costs. One potential drawback-there are about 400 pages of material, and one never knows where the answer will be found in the manuals. In my case, I simply found the proper page and followed instructions. I'm not an expert on the 33, quite the contrary, so I can't answer specific questions; but the books are available, and they are complete.

"I haven't investigated copying costs yet. If anyone's interested, I'll shop around and get the best deal. This is a not-for-profit enterprise, but it's not a loss-leader either. I just hope that I can make life easier for some poor soul who is flailing around trying to get a 33 on-line."

This is a generous offer, Lance, and I am quite certain from the letters I have received in the past that there will be several folks willing to take you up on your offer. Drop Lance a line at 3123 Baird Avenue, Lakeland, Florida 33805-2118. Lance, thanks for you proposition, and please let us know further details as they become available.

While IBM compatibles and older Commodore computers take up much of our interest, one cannot forget that there are other systems out there. Dave Ventura KEØNA of Burnsville, Minnesota, has one of them. He writes, "I have been trying to find references or articles that would help me interface an AEA CP-1 to my Apple IIc computer. The CP-1 manual mentions that Apple II computers were once supported. I called AEA with the hope that the software and interface cable are still available, but they are not. A call to Kantronics and requests in local BBS systems also proved fruitless.

"I was hoping that you would be able to point me to any resources or references that may be helpful in my quest to get on RTTY with my Apple IIc and Yaesu FTDX560."

Well, Dave, I will throw the question out to the readers of this column. My experience has been that they often have the answer when conventional sources fail. Stick with us for a few months, and let's see if someone comes up with it.

Last month, Rick Arzadon posed a question about DesqView and running packet. Via CompuServe, Doug Stracener KA5YSY of Baton Rouge, Louisiana, relates that "DesqView is great, and runs much better than the Windows environment; i.e., it is faster and does not consume the memory or processor time. As to the question of what can handle simultaneous multimode contacts, I can highly recommend the Kantronics KAM and the Hostmaster Il software. The Hostmaster II has a logging system and many other nice goodies, not the least of which is the ability to watch a DX cluster-spotting net and also be running RTTY, AMTOR or any other mode on HF port too. Since he asked the question about configuration, mine is as follows: 386/20 MHz IBM clone, 4 mB RAM, 105 Mb hard disk. My software is MS-DOS 5.0, DesqView with QEMM 386; the usual logger for me is Aries 2, which is a great terminal program with logging built in and is crashproof during contests. I also run Instant Track for the satellites, the Bearing program (which is an option with the Aries-2), and several other programs simultaneously. If Rick really wanted to get crazy, two KAMs into two COM ports would give the ability to run four different QSOs at one time on four different frequencies. Of interest to all is the fact that one of the built-in features of DesqView is the ability to cut and paste information between programs. This is a great feature if you need it."

Doug, I appreciate the information, and I am sure Rick does as well. Once again, the readers of this column come through.

Is there any interest in putting an old Flesher terminal unit to use with one of the popular RTTY programs? One scheme has showed up here, and I would be inclined to pass it along, if there is any curiosity.

I look forward to your input, as always, via mail, at the above address, or electronically via various services. Doug used CompuServe, my ppn is 75036,2501; others have used Delphi or America Online, my identifier on either is Marc WA3AJR. I look forward to hearing from each and every one of you this month.

Ask Kaboom

rigs do it automatically, some don't. Some even let you turn the AGC off. Now and then that can be nice with a weak CW station, but most of the time it isn't useful.

IF Shift, Variable Bandwidth Tuning, Slope Tuning: These all are methods for narrowing your IF passband to eliminate QRM from adjacent stations. An absolute must. VBT and slope tuning are better than IF shift, but that's OK too. I own a radio with no shift control, and it drives me nuts. For a while, there was a patent dispute in Japan which prevented some new radios from having the feature, but it has since been resolved, so newer models should have it.

All-Mode Power Output Control: As I discussed above, this is very useful if you are planning to get an amplifier. You can live without it, though, especially if you intend to keep your station "barefoot."

All-Mode Squelch: Occasionally handy, but not very often. Not worth worrying about.

Memories: They all have 'em. The more the better if you're an SWL. Otherwise, just a few will do fine.

Memory or Band Scanning: Absolutely pointless on HF. Don't waste your

Noise Blanker: Very useful in mobile situations or high-static base station locations. Some are better than others. Some offer an extra blanker for the "woodpecker" noise which used to emanate from Soviet over-the-horizon radar. The woodpecker no longer exists, but I suppose it could be used again in the future. An adjustable noise blanker is best,

Continued from page 64

but some fixed ones work pretty well.

Speech Processor: Very useful. This can make your transmitter seem much stronger than it is. The RF or IF type of processor is best, but some audio processors are quite effective. Like noise blankers, adjustable processors are best, but fixed ones are OK too.

Monitor: This lets you hear your own signal after it has passed through the RF chain. Very nice for adjusting your speech processor. Otherwise not too handy unless your station develops a problem of some kind. Then it's a god-send.

Audio Peak Filter: This is the opposite of a notch filter—it peaks up a desired audio pitch while rejecting everything else. Great for CW, useless for anything else. Some peak filters "ring" and sound muddy, while others don't.

Full Break-In: If you're a big CW op, you may want it. Otherwise, probably not worth worrying about.

VOX: Some people love it. I hate it. I think it sounds annoying on the air. Are we really too lazy to press the TX switch?

Split-Frequency Operation: Needed for 10m FM, nice for some DX work. Most rigs have it, a few don't.

FM Capability: By law, only used on 10m. Since 10 is going "thataway" with the reduced sunspots, you'll have very little opportunity to use FM for a number of years. By the time the sunspots come around again, you may not even still own the radio! But, when the band is open, FM is a blast! Decide for yourself.


Whew, that was a long one! See you all next month.

For High Performance in Repeater Technology, Go with the Leader—

SPECTRUM S-7R Basic Repeater



- 10-40 Watt Units
- 2M, 222, 440 MHz
- Super Sensitive/Selective Receivers
- Unusually Good Repeat Audio
- Proven Performance throughout the World!



REPEATER W/150 WT. 2M Amp & 30A POWER SUPPLY. (All items available separately)

Shown in optional cabinet.

Call or write today for details and prices! Get your order in A.S.A.P. Sold Factory Direct or through Export Sales

For that new Machine-Spectrum makes 2 lines of Repeaters—the Deluxe SCR1400 and the new basic low cost S-7R line.

The S-7R Repeaters maintain the quality of design, components and construction which have made Spectrum gear famous throughout the world for years.

However, all of the "bells & whistles" have been eliminated—at a large cost savings to you! The S-7R is a real "work-horse" basic machine designed for those who want excellent, super-reliable performance—but no frills! For use as a complete "stand-alone" unit, or with a controller.

Of course, if you do want a Full Featured/Super Deluxe Repeater with Full panel metering and controls, and a complete list of 'built-in' options, then you want our SCR1400-the new successor to the "Industry Standard" SCR1000/4000.

Available with Autopatch/Reverse Patch/Landline Control; TouchTone Control of various repeater functions; 'PL'; "Emergency Pwr./ID; High/Low TX Power; Tone & Timer Units; Sharp RX Filters; Power Amps, etc.

■ Complete Line of VHF/UHF Rcvr. & Xmtr. Link Boards & Assemblies also available. Plus ID, COR, DTMF Control Bds., Antennas, Duplexers, Cabinets, etc. Inquire.

■ New-6m Receivers

Reps. only.

SPECTRUM COMMUNICATIONS CORP.

1055 W. Germantown Pk, S4 • Norristown, PA 19403 • (215) 631-1710 • FAX: (215) 631-5017 **CIRCLE 51 ON READER SERVICE CARD**

REMEMBER ... A LOW COST POWER PACK WITHOUT PERIPHEX'S QUALITY IS NO BARGAIN

PERIPHEX POWER PACKS FOR LONGER

SUPER PACKS FOR **ICOM 2/4SAT, 24AT & W2A**




BP-83S 7.2V 750mah \$43,50 BP-84 7.2V 1000mah \$57.00 BP-84S 7.2V 1400mah \$63.00 BP-85S 12V 800mah \$76.00

BP-114S 12V 800mah \$79.00

SAVE ON THESE POPULAR PERIPHEX POWER PACKS BP-7S 13.2V 1200mah ... BP-8S 9.6V 1200mah ...

CALL FOR OUR SPECIAL OFFERS



FNB-2 10.8V 500mah \$22.50 FNB-12 12V 500mah \$45.95 FNB-14S 7.2V 1400mah \$59.75 FNB-26 7.2V 1000mah \$60.00

GREAT YAESU VALUES!


FNB-27S 12V 800mah \$65.00

NEW BATTERIES AVAILABLE. CALL!

KENWOOD

PB-8S 12V 800mah \$59.00 PB-13S 7.2V 1200mah \$49.75 PB-25/26S 8.4V 900mah

\$65.00



Manufactured in the U.S.A. with matched cells, these Super Packs feature short circuit and overcharge protection, and a 12 month warranty. All inserts and packs in stock or available from authorized dealers. CALL US TO DISCUSS YOUR BATTERY REQUIREMENTS.







115-1B Hurley Road, Oxford, CT 06478

800-634-8132

In Connecticut 203•264•3985 - FAX 203•262•6943

HOMING IN

Joe Moell, P.E., KICENI/0OV PO Box 2508 Fullerton CA 92633

T-Hunting in the Beef State

For many hams, weekends mean uninterrupted hours in the ham shack working DX, contesting, packeting, or building new gadgets. But for many of my ham friends, weekends mean taking to the open road in a vehicle full of radio direction finding (RDF) equipment. Whether it's called hidden transmitter hunting, foxhunting, or T-hunting, the idea is the same: Find the hidden ham station with minimum time or mileage, to be the champion competitor of the weekend.

Mobile T-hunting started decades ago, but it's more popular now than ever, partly because of regular coverage in 73 Amateur Radio Today. I hear from RDF enthusiasts all over the country, and it isn't hard to find hunters and hunt opportunities wherever I go. Such was the case in May when my wife April and I visited family and friends in eastern Nebraska.

One important stop was Lincoln, home of our alma mater (the University of Nebraska) and one of the most active ham clubs in the state. We had been invited by huntmaster Roger Hansen NØLIA to compete in the monthly Sunday afternoon transmitter hunt.

Times Change, for the Better

When I was a member of the Lincoln Amateur Radio Club (LARC) 25 years ago, there were no pocket handhelds or VHF repeaters. Nebraska hams kept in touch with each other on 75 meter single sideband, mobile and base. Statewide nets were held morning, noon, and night. That band was also where hidden transmitter hunts were held, but they were rare events.

A few of us college students, wanting to be "high-tech," tried out 2 meter FM using surplus RCA CarFones and GE "Pre-Progs." (This was before Wayne discovered it.) Their low-sensitivity 6AK5 front ends and battery-hogging vibrator power supplies made these sets as awkward as our 75 meter rigs, so no one dreamed of T-hunting on 2 meters back then.

New technologies have made great changes in ham radio life in Nebraska since then, but one LARC attribute remains constant—its members still show Midwestern friendliness and hospitality. As we got on repeaters and chatted with Lincoln hams, it was hard to believe over two decades had passed since we had moved to California. These folks have a way of making newcomers and visitors feel right at home.

Monthly 2 meter RDF contests have been going on in Lincoln for only a couple of years, so many hunters are still learning the ropes. I saw no dopplers or dual-whip RDF sets during my visit. Everyone used a yagi or quad. Simple through-the-window mast mounts (Photo A) were most common.

The most elaborate setup of the day belonged to Scott McCullough NØNID (Photo B). His home-brew quad uses a wooden boom and spreaders. The element spacing is adjustable to eke out the absolute best gain and pattern. It's

Radio Direction Finding



Photo A. Roger Hansen NØLIA came up with this novel idea for an armrest mount. The mast turns freely, but it took some filing to keep the fittings from sticking.

too long for window mounting, so he built a wooden platform and pulley drive system to put it above the center of the roof (Photo B). Nice work!

There is no requirement that the hidden T be in a vehicle, so contestants must be prepared for on-foot "sniffing." Most brought some sort of sniffing gear, such as KØGND's special yagi (Photo D).

Novel Rules

To win the LARC hunt, you must be the first to arrive at the hidden site. That's a common requirement for hunts everywhere, of course, but the Cornhusker hams have added a few interesting twists to the rules. For example, you are not considered to have found the T until you touch its microphone.

All members of the hunting team must touch the mike at the same time. Why all the togetherness? It prevents large teams from having an advantage over a single hunter in a sniffing situation. A car full of hams could be more efficient by scattering and doing a visual search. This rule encourages them to stay together and follow the RDF set's indications.

Another unusual provision in the rules helps hunters with inadequate means of attenuating strong signals. The hider must begin using reduced power when requested by one hunter. From then on, each two minute transmission is full power for the first minute, then low power for the remainder.

To keep interest high throughout the year, LARC invented a special scoring system. Fifteen points are awarded to the winners of each hunt, ten points for second, seven for third, five for fourth, three for fifth, and one for sixth and later.

If there are several hams on a team, each one gets the points. The club newsletter (called "The Lincoln Log," of course) regularly prints a running total of points for the year. This encourages everyone to keep participating and raise their standings.

The points are allocated to the hid-




Photo B. Scott McCullough NØNID shamelessly sought recognition in this column by proudly wearing his 73 tee shirt. (It worked!) His RDF setup is a real eye-catcher.

ing team at the start of the hunt, then awarded by the hiders to the hunters as they come in. For instance, if four teams are hunting, the hider starts with 37 points (15 + 10 + 7 + 5).

If any teams do not find the T, they get zero points. Their points are kept by the hiders. Continuing the example, if two of the four teams are skunked, the hiders keep the 12 third/fourth place points. If all teams find the T, the hider gets only one point for his efforts—a consolation prize.

To get the most points, hiders work hard to keep from being found by anyone. Time is on their side because the hunt lasts only 60 minutes, maximum. Each transmission is two minutes long, then there is silence for three minutes. As RDFers know, you can make a lot of mistakes in those three-minute off periods.

Stealthy Signals

Another advantage for the hiding team is the unusual hearability rules. In

the LARC hunt, there is no requirement that the fox's signal be copied at the parking lot of the Red Cross building, where hunters gather to start.

First contact is made on a repeater located two miles northeast of the start point. The T must be copyable through that repeater. Hiders get the names and calls of the hunting teams via the repeater, then they give the "go" signal. Hunters take off for their favorite nearby listening posts and listen on 146.52, awaiting the fox's first official transmission, which occurs five minutes later.

The fox can't make any changes to his setup when he QSYs to 146.52. But if the hidden signal can hit the sensitive repeater receiver without being heard near the Red Cross building, the hunters will face a serious dilemma. Running flea power and hiding close to the repeater will do it. But that's an obvious ploy—hiders will usually head for the repeater site right away if they don't get a direct signal at the start.



Photo C. Here's a closer look at NØNID's quad. The home-brew belt drive uses a bicycle inner tube.




Photo D. Reynolds Davis KØGND says this yagi was carefully designed to have the perfect pattern for sniffing out the fox.

In Southern California, where there are 5,000-foot mountains within the boundaries of many hunts, hiders can use the terrain for shielding. But there is barely a hundred feet of elevation change within the 80-square-mile boundary of the LARC hunt, so terrain shielding is hard to do.

On the day of our visit, the hiders tried a different scheme. KBØEK and NØQEC hid near the southeast boundary corner. They used a very low power T feeding a long quagi antenna, pointed at the repeater (Photo E). They elevated the beam, hoping to hit the high repeater receiving antenna with the lower part of the beam's forward lobe, without giving any signal to the mobiles at ground level.

The trick was a partial success Teams with sensitive gear such as long beams and GaAsFET preamps were able to get a smidgen of signal near the Red Cross building. On the other hand, one team with only a two-element quad drove for the duration of the hunt without ever hearing the T.

TBOX Update

TBOX, the multi-featured fox controller, was described in "Homing In" for October 1991. Judging by the mail, it has been one of the most popular pro-

jects to appear in this column. An improved PROM BIOS code (version 0.8) is available on the 73 landline BBS. It has additional tone sequence modes and improved keyboard interrupting. The new BBS phone number is (603) 924-9343. Look in File Area 1 for TBOX08.ZIP.

As with all microprocessor-based devices, hardware and software upgrades can make a good thing even better. Designer Ron Seese N6MBR has developed a number of improvements and enhancements. You can add a Dallas Semiconductor Smart-Watch socket to program TBOX to turn on at a future time and date.

On/off timing and tone sequences can be changed remotely by a control link receiver and DTMF tones. There is a new mode to allow you to talk through the hidden T via the control link. A new version (revision B) of the printed circuit board is available from N6MBR.

Ron's mini-kit includes the board, a programmed PROM (v1.4), and the hard-to-find EEPROM. I just got it and I'm headed to the local jobber for the rest of the parts. For more information on TBOX enhancements and kit prices, send an SASE to Ron Seese N6MBR, 6136 Landino Drive, Westlake Village CA 91362.



Photo E. Hidden operators David Bunger NØQEC and Daniel Cowell KBØIEK (speaking) took pains to minimize extraneous signal leakage by putting RF chokes in the coax shield and covering the transmitter with a screen. Their long quagi antenna is on the sawhorse.



Fast & Easy to Bulld . Double Size G5RV \$59.95 Fail-Safe visual instructions 204 ft 160-10 Dipole · No measuring or cutting \$39.95 · Full Size G5RV · Everything included 102 fr 80-10 Dipole * Finish antenna in minutes Quality Components \$29.95 · Half Size GSRV 51 ft 40-10 Dipole Presoldered Silver Fittings \$25.95 Quarter Size G5RV . Kinkproof QuietFlex wire 26 ft 20-10 Dipole . Fully insulated, wx sealed, ReadyMade 102 ft G5RV \$50.00 no-corrode, low noise design ReadyMade 51 ft G5RV/2 \$40,00 Tune Al! Bands Incl WARC . 200' Ducron 250# line 511.95 Order Hot-Line: Add \$5 P&H Want Plans, Patterns, Data?


CIRCLE 296 ON READER SERVICE CARD

1-800-926-7373





rder TechNote #124-D \$6,95 ppd USA



ALSO AVAILABLE RA4-50, RA7-50, RA8-2UWB, FO12-144, FO12-147, FO15-144, FO16-222, FO22-432, FO22-ATV, FO25-432, FO33-432, FO11-440 STACKING FRAMES POWER DIVIDERS

We supply those hard to find parts for the home builder 3/16" Detrin insulators \$18.95/100, Stainless keepers \$15.50/100 Add \$4 UPS S/H for each antenna, \$6 west of Mississippi PA residents add 6% state sales tax.

1703 Warren St. * New Cumberland, PA 17070 (717) 774-5298 7-10 pm EST DEALER INQUIRIES ARE INVITED CALL OR WRITE FOR OUR NEW CATALOG!

CIRCLE 71 ON READER SERVICE CARD





in North America contact: OUTBACKER ANTENNA SALES 330 Cedar Glen Circle Chattanooga, TN 37412 (615) 899-3390 faxphone

Worldwide contact: TERLIN AERIALS unit 2,3 Yampi Way Willetton W.A. 6155 AUSTRALIA tel. (011)6194576238 fax (011)6194577737

CIRCLE 262 ON READER SERVICE CARD

CABLE T.V. CONVERTERS

Jerrold", Oak, Scientific Atlantic, Zenith, & many others. "New" MTS stereo add-on: mute & volume. Ideal for 400 & 450 owners.

1-800-826-7623



All Coils are Pre-wound

B&BINC.

4030 Beau-D-Rue Drive, Eagan MN 55122

CIRCLE 21 ON READER SERVICE CARD

QRP CW TRANSCEIVER KIT

- Available on 20M or 40M band
- Superior superhet design
- · Single-signal receiver
- CW crystal ladder filter
- . VFO tuning with vernier dial
- RIT w/center detent control
- Very effective AGC
- Selectable audio filter
- Sidetone oscillator
- 2-3 watts of RF output
- Semi break-in
- 12VDC operation
- Custom pre-painted, punched & silkscreened cabinet
- 100% complete kit with instructions
- Measures (HWD): 2¼ " X 6¼ " X 6"
- Weight: 24 oz.
- \$149.95 + \$4.50 shipping & handling. Michigan residents add 4% sales tax.

At your favorite dealer, if not order direct. For free catalog call or write



OAK HILLS RESEARCH

QRP HEADQUARTERS 20879 MADISON STREET BIG RAPIDS, MI 49307 (616) 796-0920



24 HR. FAX-(616) 796-6633

CIRCLE 82 ON READER SERVICE CARD

73 Amateur Radio Today • September, 1992 71

HAMSATS

Amateur Radio Via Satellite

Andy MacAllister WA5ZIB 14714 Knightsway Drive Houston TX 77083

AMSAT-OSCAR-13 has been performing extremely well. Signals from
our high-orbit, multi-transponder hamsat have been as strong as they were
when the satellite was launched over
four years ago. More DX stations have
been heard operating through this
satellite than ever. After completing
my DXCC a few months ago, I am still
working "new ones" without following
the DX news. It is not uncommon to
hear a relatively rare DX station that
would be swamped on 20 meters, calling "CQ" for several minutes on the
satellite before getting a reply.

AMSAT-OSCAR-10 inspired many DX stations to try satellite communications, but A-O-13 has surpassed A-O-10's popularity. Many DXpeditions have taken equipment along for at least Mode B (70cm up and 2 meters down) operation and some have been heard on Mode J (2 meters up and 70cm down) and even Mode L (23cm up and 70cm down).

Over time the orientation of A-O-13 with respect to the sun is modified to keep the solar panels fully illuminated. These changes require changes to the transponder-mode schedule. Table 1 shows the current operating timetable as provided by G3RUH, DB2OS and VK5AGR. The "MA" numbers refer to A-O-13's position in orbit and stand for mean anomaly. A MA of 0 or 256 is perigee, the satellite's closest location with respect to the earth. A MA of 128 is apogee, when A-O-13 is farthest from the earth. The terms Alon and Alat refer to the orientation of the satellite at apogee. When Alon and Alat are 150/0, the satellite is aimed at the earth before apogee. The best pointing angles (orientation of the satellite's gain antennas with respect to earth observers) correspond closely with Mode L and S (70cm up and 13cm down) operating times. This is necessary due to the narrow beam patterns of the satellite's microwave antennas. An experimental schedule with mode changes based on the day of the week in addition to MA counts was not well received earlier this year.

Table 2 presents the calendar of events for the control of A-O-13 through the end of the year and Table 3 is an element set for A-O-13, good for about six months. These orbital elements have been averaged from 10-element sets over a 90-day period by James G3RUH and provide excellent long-term accuracy.

As mentioned in previous columns, A-O-13 is scheduled to re-enter the atmosphere in late 1996 due to the gravitational effects of the sun and moon on the orbit. Until then we can expect excellent communications and a continued rise in DX and other activity through the transponders.

Field Day on A-O-13

This year's Field Day provided many newcomers an opportunity to observe and participate in satellite chasing via A-O-13. Long-time satellite enthusiasts forget the many hurdles they have overcome to get quality satellite communications. Equipment used on Field Day, from the antennas to the power source, represents the simplest configuration needed for contacts. All of the system components are usually out in the open for inspection by future satellite operators.

This year provided superior conditions for A-O-13 operation. The Mode B passband sounded like 20 meters. Excellent signal levels on 2 meters were heard by all during Saturday's evening hours.

Our group in South Texas used the call K5ERP (Effective Radiated Power) to make several dozen contacts on A-O-13 using the Cushcraft AOP-1 satellite antenna package, a Yaesu FT-736R transceiver, RG-8 coax and amplifiers from RF Concepts and TE Systems. Signals through the transponder were weaker than expected. Troubleshooting the system revealed some problems requiring immediate attention.

The Yaesu rig did not work well when voltages dropped below 12 VDC. The radio and amplifiers were on the same battery. Output was low and the SSB signals sounded garbled. This was cured by wiring radio power to a separate deep-cycle marine battery. Signals got better, but close inspection of the amplifier battery showed continued low-voltage levels. When a generator was brought online and connected to a power supply providing 13.8 VDC, power output increased substantially and quality voice contacts were pursued in earnest.

Experiments were performed with a Lightning Bolt 7-element quad for 70cm Mode B uplink activity. The Cushcraft 416-TB 70cm crossed yagi (wired for right-hand circular polarization, RHCP) was temporarily removed from the array to allow some quick comparisons. The small quad (described in last month's column) performed well. Received signal levels were within a few dB of those heard when using the crossed yagi. No spin modulation was noted. The small quad cannot be expected to exceed the performance of the larger RHCP yagi, but for simple portable work it is a good option.

Other Hamsats on Field Day

A-O-13 wasn't the only active satellite available for Field Day 1992. Many stations were heard and worked through Mode B on A-O-10, the Mode




Photo A. The Cushcraft AOP-1 satellite array was mounted to a short tripod for satellite operation at K5ERP on Field Day in South Texas.



Photo B. Bob N5LCO modifies the Field Day satellite/packet station while Dave K5ERP works HF and Victor N5VPC observes.




Photo C. Some of the crew at K5ERP on Field Day 1992. From left to right down the table: KB5NZK, K5ERP, N5EM, N5XGW, N5RPQ and WA5LHM.

A transponder (2 meters up and 10 meters down) on RS-10, the analog J transponder on Fuji-OSCAR-20 and the digital modes of the PACSATS.

For a lucky few, voice contacts were made with KB5SIW on the Space Shuttle Columbia during mission STS-50. Dick operated the Shuttle Amateur Radio Experiment (SAREX) on 2 meters FM. His class and section were announced as "2C SPACE."

Continued on page 74

Portable Power/Charger Only \$ 79.95*

- Multi Output at 3, 6, 9 or 12VDC
- Charge from AC or 12vdc source Automatic shutoff at full charge (12v recharge less than 3 hrs)
- Built-in Voltage Charge Meter
- Sealed lead acid 6.5 AH battery Supplied with 12 VDC cigarette
- plug and UL listed AC adapter Weight: 8 lbs, LWH: 7" x 4" x 8"



Window Mount BWM-1 Only \$ 13.95*



Get your rubber duck outside with the BWM-1 Window Mount. This handy mount clips over your car's window and lets your antenna get out and above the car roof giving you better range into your local or distant repeater. High quality BNC to BNC connector can be used on your own coax or with optional 6'

50 ohm, Model BC 6-174 Cable, priced at only \$ 10.95* You can buy both the mount and the 6' cable for \$23.00* (cable and antenna shown in photo are extra cost options)

* prices do not include CA sales tax or shipping & handling Add \$2.50 S&H per order • Master Card & Visa welcome Send for our monthly flyer on radio and computer specials

Trionics PO Box 1434

Rancho Cordova, CA 95741 Phone/ fax: (916) 366-7408

CIRCLE 166 ON READER SERVICE CARD



Unobtrusive Easily Concealed

 Snaps on Handheld
 Weighs only 1/3 oz. Adds No Bulk or Height Antennas West

· Improves both Receive and Transmit · Raises Low Power Performance Saves your Battery Pack

Range Extender for

2 meter Handhelds Boosts Signal from Flex


& 1/4 wave Antennas

Lowers Radiation Angle

Order Hotline Box 50062-9. Provo. UT 84605 -800-926-7373

CIRCLE 107 ON READER SERVICE CARD

See and Hear the Difference



HamCall / CD-ROM

500,000 HAMS plus 1,000's of Public Domain Amateur Radio Programs and Data Now with International

Shipping (per order)

SUCKMASTER Publishing Route 4, Box 1630 Mineral, VA 23117 703:894-5777 - 800:282-5628



CIRCLE 56 ON READER SERVICE CARD

CB-TO-10 METERS

We specialize in CB radio modification plans and hardware. Frequency and FM conversion kits, repair books, plans, highperformance accessories. Thousands of satisfied customers since 1976! Catalog \$2.

CBC INTERNATIONAL

LOU FRANKLIN/K6NH - Owner P.O. BOX 31500X, PHOENIX, AZ 85046

SUPER PACKS FOR ICOM 2/4SAT & 24AT

BP-83 7.2V 600mah								.\$33.50
BP-83S 7.2V 750mah.								
BP-84 7.2V 10000mah				,				.\$50.00
BP-84S 7.2V 1400mah								.\$60.00
BP-85S 12V 800mah	*	*						.\$60.00

SPECIALS

Sanyo 600mah AA NiCad\$	1.25
Sanyo Sub C NiCad	2.00
Gel Cell 12V 6.5AH1	5.00
Yaesu FNB-2 Insert	8.00
Yaesu FNB-4 Insert2	2.00
ICOM BP-3 Insert	
ICOM BP-5 Insert	9.00
ICOM BP-8 Insert	
KENWOOD PB25/26 Insert1	5.00

*Add \$3.00 Shipping FREE Catalogue VISA MasterCard Discover

TNR Your Battery Store 279 Douglas Ave., Suite 1112 Altamonte Springs, FL 32714 1-800-346-0601

CIRCLE 62 ON READER SERVICE CARD

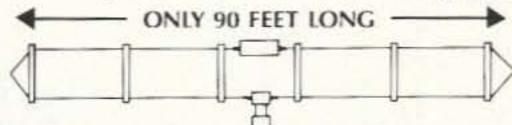
from **BARKER & WILLIAMSON** BWD 1.8 - 30 ANTENNA

Continuous coverage from 1.8 - 30 MHz

- S.W.R. less than 2:1 from 2 28 MHz (may be slightly higher below 2 and above 28 MHz depending upon installation).
- · Completely assembled. Balun terminated with SO-239 connector, 'N' type supplied on special order.
- Power: 1 KW 2 KW PEP ICAS Higher power models available

• 50 Ohm Input

MADE IN USA



SHIPPING & HANDLING ADD \$4.00

BWDS 1.8-30 WITH #14 STRANDED STAINLESS STEEL WIRE

SHIPPING & HANDLING U.S. Patent No. 4,423,423 ADD 54.00



BARKER & WILLIAMSON

ALL OUR PRODUCTS MADE IN USA

At your Distributors. Write or Call. 10 Canal Street, Bristol, PA 19007


(215) 788-5581

VISA

TALK WITH THE KNOWLEDGEABLE PEOPLE AT



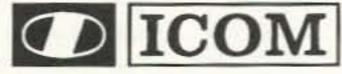
FEATURING AN EXTENSIVE LINE OF ICOM PRODUCTS



ALL MODE HF **BASE STATION**

\$2399⁰⁰

#IC-765



IC-12 GAT	1.2 GHZ HT	\$324.00
IC-R1	WIDEBAND RECEIVER	\$519.00
IC-R100	WIDEBAND RECEIVER	\$599.00
IC-735	ALL MODE HF TRANSCEIVER	\$899.00
IC-725	ALL MODE HF TRANSCEIVER	\$799.00
IC-3SAT	220 MHZ HT	\$319.00
IC-726	ALL MODE HF TRANSCEIVER	\$1089.00



1000 S. BASCOM AVENUE SAN JOSE, CA 95128 Call us at (408) 998-5900

Since 1933

Table 1. A-O-13 Transponder Schedule for 17AUG92-21SEP92

Mode-B	: MA	0 to	40	from 1992 Aug 17 until Sep 21
Mode-S	: MA	40 to	50	- S transponder; B trsp. is OFF!
Mode-LS	: MA	50 to	55	- S beacon + L transponder
Mode-JL	: MA	55 to	70	This schedule operates
Mode-B	: MA	70 to	256	every orbit, every day.
Omnis	: MA	160 to	10	Alon/Alat 150/0
Please DC	N'T up	link to Mo	ode B MA	40-50—this interferes with Mode S.

PERSONAL PROPERTY AND PERSONS ASSESSED.	CHANGE WATERWAY TO THE		
Table 2 Cale	ndar of Events	for A-0-13 f	or Remainder of 1992
I able 2. Cale	nual of Evenis	5 IUI M-U-13 II	or pennamoer or 1992

Date	Event	Modes
1992 Jul 20 [Mon]	Move to 150/0	В
1992 Aug 17 [Mon]	JLS ON	B JL S
1992 Sep 21 [Mon]	Move to 180/0	B JL S
1992 Nov 23 [Mon]	Move to 210/0	B JL S
1992 Dec 14 [Mon]	JLS OFF	В
1992 Dec 28 [Mon]	To be announced.	

Table 3. Smoothed G3RUH Element Set for A-O-13

(Good for at least six months.)

Satellite	OSCAR-13 Smoothed
Epoch year	1992
Epoch time	151.596991 days
Inclination	57.0387 deg
R.A.A.N.	22.3910 deg
Eccentricity	0.730235
Arg perigee	287.1693 deg
Mean anomaly	10.1596 deg
Mean motion	2.097182 rev/d
Decay	0.0 rev/d/d
Revolution	3033
Semi major axis	25781.821 km
Perigee height	576.90 km

For those who didn't try satellite operation, there's always next year. A satellite station is a "free" transmitter for any group operating at least two HF rigs. In addition to the 100 point bonus for a single satellite

many as a few hundred contacts with a well-managed station through the many hamsats in the sky.

CIRCUITS

Number 22 on your Feedback card

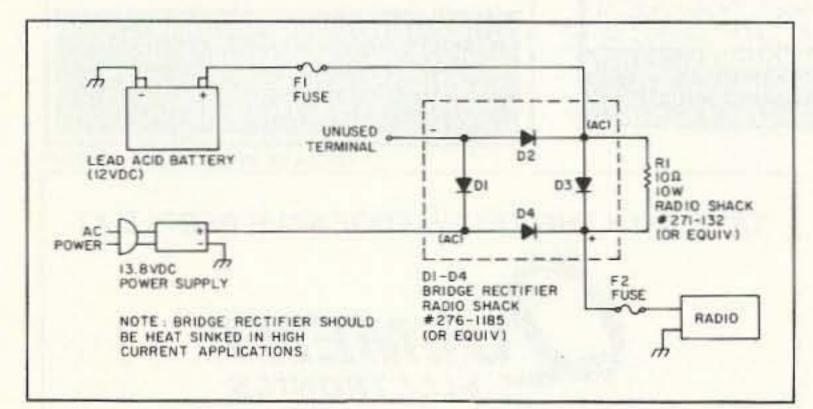


Figure 1. Solid -state emergency backup supply.

Solid-State Emergency Backup Supply

This circuit will allow any 12-volt radio or related equipment to continue to operate when commercial power is interrupted to the DC power supply. In addition, it will maintain a charge on the auxiliary power source. See Figure 1.

The bridge rectifier, F1 and F2, must be large enough to supply the maximum current drawn by the radio. R1 supplies a trickle voltage across the reverse biased section of the bridge while the power supply is in operation. This provides a continuous charge to the lead acid battery. Although a small voltage drop will be observed when supplying a radio through the circuit, satisfactory operation should result. Uninterrupted operation will be realized even in the event of a commercial power outage, without the radio "dropping out" at all. This circuit is being used in commercial radio installations with excellent results.

> Butch Herring KE5V Jonesboro AK

Adaptable Monophonic Output

Here's one that the foreign manufacturers are starting to use on portable receivers so that one may plug either a mono earphone or the now-popular stereo headsets into the same jack without an adaptor. Audio is provided to both tip and ring of the stereo plug, and the mono plug receives audio even though it shorts the ring connection to ground. Insertion of any plug disables the loudspeakers. A switchtype stereo jack (of any size desired) must be used for this adaptable monophonic output. See Figure 2.

Ron Johnson WA5RON Austin TX

"De-Rippler" Eliminates Hum in Older Equipment

This "de-rippler" can be added to older unregulated power supply circuits to eliminate hum. Unlike a voltage regulator, it doesn't change the voltage much, and thus is suitable for adding to existing equipment. All parts are available at Radio Shack.

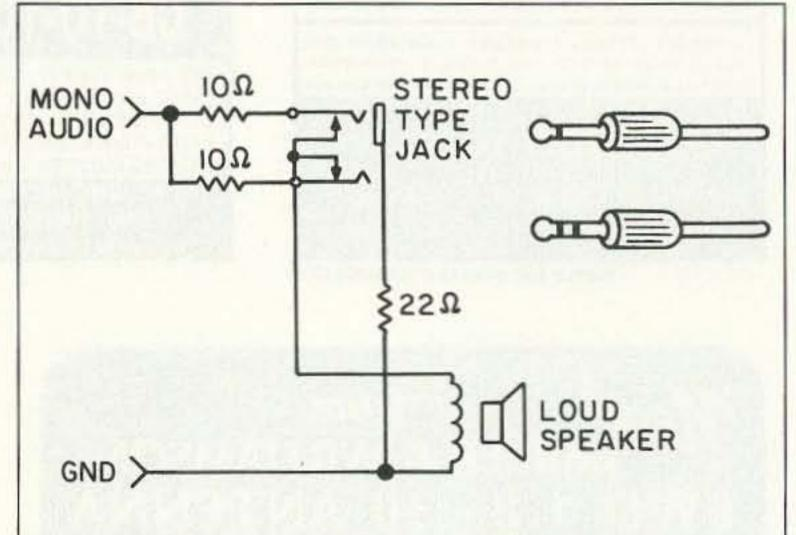


Figure 2. Mono or stereo type headphones may be used. Speaker is disabled when plug is inserted.

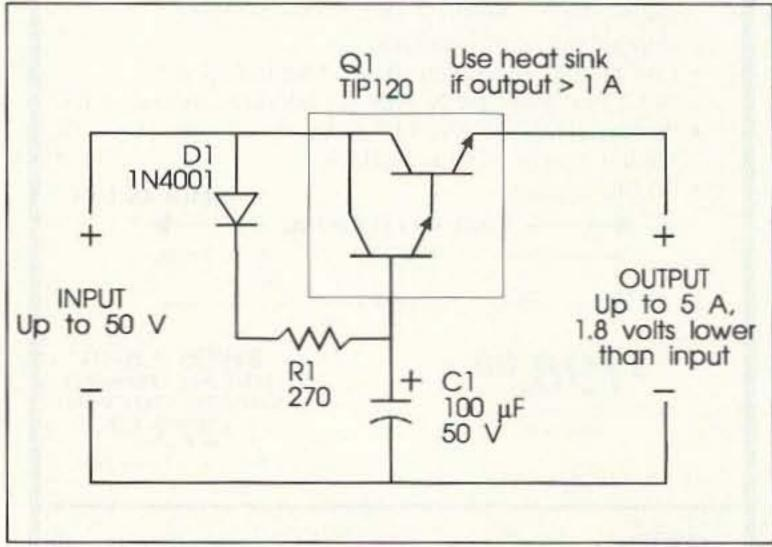


Figure 3. The "de-rippler."

Ripple must already be less than 1.8V peak-to-peak. If ripple is less than 1.2V p-p, D1 can be replaced by a direct connection, and the volt-

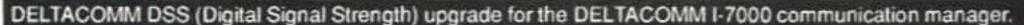
age drop will then be only 1.2V. See Figure 3.

Michael Covington N4TMI Athens GA

Digital Signal Strength Option For Your ICOM R7000

DELTACOMM I-7000 and your MS-DOS computer gives you a custom interface integrated with optimized software that will not just control but will maximize the potential of your R7000.

- CYBERSCAN function allows scan file tracking control of systems employing frequency hopping techniques.
- Spectrum log at speeds in excess of 1300 channels/min. while automatically generating a histogram of activity.
- ☐ Birdie log during frequency search automatically characterizes your R7000, then locks out those frequencies.
- Automatic detection and storage of active frequencies during search and spectrum log operations.



- Innovative interface design allows digitizing and storing the R7000 signal level information with 8-bit accurary via your computer's game port.
- ☐ DSS allows user programmable upper and lower signal level detection limits during DELTACOMM I-7000's spectrum log function.
- Log signal strength information to printer or disk file while DELTACOMM I-7000 is scanning.

DELTACOMM I-7000 communication manager program includes all cabling, manual, UL listed power supply and Delta Research custom interface for \$299.00 + \$8.00 (U.S.) or \$25.00 (foreign) S&H. The DELTACOMM DSS interface upgrade comes complete with easy to follow NO SOLDER installation instructions, all cabling and 8-bit DSS A/D converter module for \$99.00 + \$8.00 (U.S.) or \$25.00 (foreign) S&H and is available as an upgrade option to registered I-7000 users.



Box 13677 - Wauwatosa, WI 53213 - FAX/Phone (414) 353-4567

CIRCLE 257 ON READER SERVICE CARD




CAN YOU SPOT THE ANTENNA?

Neither can your neighbors. At last, a solution to antenna restrictions. The Ventenna™ quickly slips over your existing vent pipe, and your signal really gets out! It's nearly invisible and the most rugged antenna made.

And Now, introducing the VT-27 dual-bander for 2m and 440! Order your VT-27 for only \$74.95

The 2m, 220, 440, and scanner versions are only \$49.95



P.O. Box 445, Rocklin, CA 95677 Orders: 1-800-551-5156 General: 1-916-624-7069

Now available at Ham Radio Outlet and Amateur Electronic Supply.

The **Forbes** Group





Please add \$4.50 for shipping and handling. Dealer inquiries invited.

Enjoy NEVER CLIMBING YOUR TOWER AGAIN

Are you too scared or too old to climb? Never climb again with this tower and elevator tram system. Voyager towers are 13 and 18 inch triangular structures stackable to any height in 7 1/2', 8 3/4' or 10' section lengths. Easy to install hinge base, walk up erection. Next plumb tower with leveling bolts in base. Mount rotor and large heavy beams on Hazer tram and with one hand winch to top of tower for normal operating position. Safety lock system operates while raising or lowering. At last a cheap, convenient and safe way to install and maintain your beam. This is a deluxe tower system that you can enjoy today.

SPECIAL TOWER PACKAGE: 50 ft. high by 18" face tower kit, concrete footing section, hinged base, HAZER kit, Phillystran guy wires, turnbuckles, earth screw anchors, 10' mast, thrust bearing, tool kit, ground rod and clamp, rated at 15 sq. ft. antenna load @ 100 MPH, \$1974.95.

HAZER KITS

HAZER 2 for Rohn 25-hvy duty alum 12 sq ft wind load 324.95 HAZER 3 for Rohn 25-std alum 8 sq ft wind load 232.95 HAZER 4 for Rohn 25-hvy galv stl 16 sq ft wind load 303.95 TB-25 Ball thrust bearing 21/2" max mast dia

Satisfaction guaranteed. Call today and order by Visa, M/C or mail check. immediate delivery.

Glen Martin Engineering, Inc.

Dept. A RR 3, Box 322, Boonville, MO 65233

816-882-2734

FAX: 816-882-7200



CIRCLE 72 ON READER SERVICE CARD

EVERY ISSUE of 73 on microfiche!

The entire run of 73 from October, 1960 through last year is available.

You can have access to the treasures of 73 without several hundred pounds of bulky back issues. Our 24x fiche have 98 pages each and will fit in a card file on your desk.

We offer a battery operated hand held viewer for \$75, and a desk model for \$220. Libraries have these readers.

The collection of over 600 microfiche, is available as an entire set, (no partial sets) for \$285 plus \$5 for shipping (USA). Annual updates available for \$10.

Your full satisfaction is guaranteed or your money back. Visa/MC accepted.

BUCKMASTER PUBLISHING

"Whitehall" Route 4, Box 1630

Mineral, VA 23117

703-894-5777 800-282-5628

CIRCLE 168 ON READER SERVICE CARD

HAMS WITH CLASS

Carole Perry WB2MGP Media Mentors, Inc. P.O. Box 131646 Staten Island NY 10313-0006

Teaching the Teachers

For the past 12 years most of the teachers at my school would slow down their pace a little as they approached my room in order to better hear what was going on in "The Radio Room." If my eyes accidentally made contact with theirs, they would smile and quickly move on for fear of being invited to "come on in." Those few brave souls who were daring enough to cross the threshold into this unique classroom were rewarded with many surprising experiences. They've all been back many times since their first encounters. But, many of the teachers at Intermediate School 72 in Staten Island, New York, were afraid to inquire further about the ham radio program because they were intimidated by the unknown and were afraid of seeming ignorant.

Finally, this year, I got the chance I had been waiting for. Our school district sponsored a professional growth project and asked me to teach a course about how to use ham radio in the classroom. I knew the importance of this kind of exposure, so I really did my homework.

The course was to be given in two parts. The first session was designed to make the teachers feel comfortable in my room with the radio equipment, and to introduce them to the different aspects of amateur radio. I bombarded them with lots of handouts I got from the education department at the ARRL. Teachers always love to leave a workshop with lots of reading material that they can peruse later.

During the first session I also gave each teacher an outline of lessons that could be used to enrich their respective curriculum areas through the use of ham radio. At my workshop there were teachers from various departments of the school. We had social studies, science, language arts, ESL (English as a second language), art, and journalism teachers in attendance. I was able to give each one of them a highly motivational idea to incorporate in a unit of study through ham radio curriculum.

I left some time to do a live radio demo. They all enjoyed listening to various hams check in on the 2 meter repeater, but no one would volunteer to come to the mike. It has been my experience that adults are more reticent than children to get on the air for the first time. Well, after two or three lively conversations with some terrific hams who gave encouraging greetings to the teachers in my room, one brave soul, Larry Orange, a social studies teacher, went right up to the

microphone for his first QSO. He was graciously welcomed on board by the ham he was in contact with. We all applauded him, and a great time was had by all!

As they left my room they were able to view some of my students' projects which were on display. Of course I made sure to have all the different disciplines represented in the exhibit. They were really amazed at the many applications there are in every major subject area. The interdisciplinary approach to education has always been the way I bring in the different areas of study. The 6th, 7th and 8th graders in my program are eager to learn the material because it's on a need-toknow basis. Geography isn't taught as an isolated collection of facts. In my room, the children race to the big wall map, or scramble for the atlas or globe to find out where the voice they're listening to on the radio is coming from. I firmly believe that this kind of learning is very meaningful because it is relevant to something they are interested and involved in.

I was pleased to see that there was animated discussion going on amongst the group as the teachers left my room. I told them to begin looking for opportunities to creatively use ham radio in a unit of study in their classes. One of the best comments I overheard was, "Now I see why the kids love coming here." I knew that these teachers were starting to see the possibilities of bringing some fresh approaches into their lessons for the students to have fun with.

The Second Session

During the second session I spent some time giving out information about the FCC license structure, and in discussing the various reference and study materials that are available. I also showed the ARRL video "The New World of Amateur Radio" so they could get a good overview of the myriad of activities ham radio has to offer. I spoke about my love for ham radio as a hobby and the great personal satisfaction I've gotten out of it.

Next, I showed them a video of the children in my classes having fun with ham-radio-related activities. The teachers of course recognized many of the students in my video ("Reading, 'Riting and Radio"). They were impressed with the way that even the "more reluctant learners" of our school were genuinely interested and involved in various projects with the radio. I pointed out that ham radio has something for everyone. The material can be adapted to be both appropriate to the slow learner and challenging enough for the more gifted.

Several special education teachers had joined our group, and were especially interested in the hands-on ap-




Photo A. Teachers having fun in the ham workshop. Left to right: Bill Flick, art; Larry Orange, social studies; Robin Gerstel, special education; Theo Zalantis, language arts.

proach for teaching skills needed in the learning of Morse code. Amateur radio in the classroom affords the teacher the chance to use a multimedia approach to the curriculum. Supplying the students with code practice oscillators is a terrific hands-on activity. I have found that the special education students especially truly enjoy handling the oscillators and adjusting the tone and volume knobs. The special ed teachers were really excited about the way I explained how I teach auditory skills with the oscillators. Every child is forced to listen only to the student sitting right next to him. When 20 keys are all going on at the same time, it's no easy task to pick out the single tone you're listening for. It is truly amazing to observe the progress of the students as their listening skills improve through the term.

I demonstrated each teacher's name in code, and then had them identify it on the board. Just as I do with the children, I made sure it was a fun experience. By the time they left the room that day, several teachers were already planning how they would be studying Morse code in teams. As a homework assignment, I asked each teacher to write up a lesson plan based on something they had learned in the ham radio workshop.

The Results

Arrangements were made for me to work with the social studies classes when the teachers would be introducing different regions of the world. We all agreed that it was a lot more exciting to be able to speak directly with a citizen of a specific area in the world than to just read about it in a book. One of the teachers, Norman Pianko, said he would be planning on working on interview skills so that his classes would be prepared to ask questions about the culture and background of the people his students could speak with on the radio. Another social studies teacher, Larry Orange, saw the immediate advantage in the area of current events with the radio. He was excited about the possibilities of speaking live with people who are in the midst of events like hurricanes, earthquakes, floods or plane crashes. He was intrigued as I told him how we had spoken with children in Los Angeles on the CQ All Schools net right after they had experienced a minor earthquake. He saw the advantage of children speaking directly to the victims or participants of a disaster, and then comparing their accounts to the media reports later on. Lots of good lessons to learn in this area.

The ESL teacher was fascinated by the obvious highly motivational opportunity to have a non-English-speaking child sit at the radio and listen to the different dialects and various languages that can be heard on the air. Peggy Koutsantonis said that her ESL students would probably love the idea of using Morse code to communicate with others. She could encourage them to give oral and written reports about hams they would be able to contact. She plans on doing lots of exchange lessons with me next term.

Iris Sweig and Theo Zalantis are language arts teachers who immediately saw the application to skills that they teach to the need to instruct children to speak clearly and succinctly on the radio. They loved the idea of having the kids exchange videos and letters with the other children they meet on the air. We all agreed that every teacher should be teaching good communications skills, no matter what their subject area may be.

Even if each teacher who attended that workshop includes just one unit relating to ham radio, it was all worth it. The teachers were challenged to incorporate new ideas and approaches into their curriculum. It was stimulating to consider new ways of motivating the children. I hope to have the opportunity to do more of these workshops.

If each of us can convince one teacher to enrich a lesson by using ham radio material, we will truly be making a difference in the learning of children. Please let me know how your attempts work out.

NOW YOU CAN AFFORD THE BEST!

Engineered for the Ham, the finest in Crank-Up, Free-Standing or Guyed Towers is from Tri-Ex. For over 30 years, the INDUSTRY standard-backed with Defense and Aerospace technology.

LM SERIES

TM SERIES

"W" brace motorized

antenna loads. Models at

37', 54', and 70' heights.

Tubular construction for

larger antenna loads at

motorized operation.

70, 90' and 100' heights. Free standing, with

TO ORDER CALL

800-328-2393

TECH SUPPORT

209-651-7859

FAX - 209-651-5157

tower. Holds large

MW SERIES

Self-supporting when attached at first section will hold normal Tri-Band beam; 25', 33', 50', and 65' heights.

W SERIES

Aerodynamic tower designed to hold 9 sq. ft. in a 50 MPH wind at 36' and heights. 67' tower rated



7182 Rasmussen Ave. Visalia, CA 93291

TOWER CORPORATION

Quality Structures since 1954

CIRCLE 22 ON READER SERVICE CARD

SDEAKEASY-4

AUTOMATIC TALKER FOR DX-ING, CONTEST-ING, OR JUST CALLING CQ



SPEAKEASY-4 is a voice recording and playback unit for DX and contest use. It records messages that are normally repeated over and over, then transmits them at the push of a button. Records from the station mic or off the air. Installs between the microphone and the transceiver. No soldering required. mic Uses 8 pin connectors.



474 CHARLOTTE STREET LONGWOOD, FL 37250 TOLL FREE 800-633-3750

CIRCLE 100 ON READER SERVICE CARD

NOW!

DSP NOISE REDUCTION NEW LOWER PRICE!

The NIR-10 provides reduction of white/pink noise, powerline noise, ignition noise, etc. from received audio. The unit also

filter to remove multiple moveable bandpass filter 250Hz, 600Hz, or 1800Hz Performance with Digital 40MHz.



provides a spectral notch heterodynes, and a mode, with selectable SHARP filters. Premium Signal Processing (DSP) at

NIR-10

NIR-10: Was \$395.00

Now \$349.95

If you only need to remove multiple heterodynes, use our NF-60 DSP Notch Filter, still only \$149.95. For 115VAC to 12VDC Adapter add \$12. Charge to MC or Visa. Allow 1 week for personal checks. COD extra. We pay surface shipping in the Continental United States. NC residents add 6% sales tax.



JPS Communications, Inc.

TOLL FREE ORDER LINE 1-800-533-3819

P.O. Bx 97757 Raleigh, NC 27624 Technical Info 1-919-790-1048 FAX 1-919-790-1456

Number 24 on your Feedback card

PACKET & COMPUTERS

Jeff Sloman N1EWO c/o 73 Amateur Radio Today 70 Route 202 North Peterborough NH 03458

Tuning Up Your Packet Station

So you've got the TNC connected to the radio and the computer, and it works—sort of. You are starting to wonder whether part of the packet hobby is watching the LEDs on the TNC's front panel go on and off—'cause you sure spend lots of time doing that, compared to actually reading stuff from the computer's display. Well, don't despair, there are some things that you can do to tune up your station so that you can spend more of your packet time reading messages instead of LEDs.

You Are a Node on a Network

Many of the performance problems packet users experience are related to the LAN (Local Area Network) on which they are a node. To understand how this can come about, let's take a look at some of the base technology of packet radio. Amateur packet radio is based on a data exchange protocol (set of rules) called AX.25, for Amateur X.25. AX.25 is based on a principle called CMSA/CD—Carrier Sense Multiple Access/Collision Detection. Breaking down this important sounding term will make its meaning very obvious.

Carrier Sense: Any ham who has worked phone knows what this means: Just as you wouldn't try to talk over someone who was using a repeater, the TNC doesn't try to transmit if it hears someone on frequency. For some TNCs, this will mean any time the squelch breaks. Others provide better performance by listening for actual data and ignoring noise. This technique is called DCD, for Data Carrier Detect.

Multiple Access: This just means that more than one network node will use the data channel. While this may seem obvious from the radio point of view, when it was invented it was revolutionary. Think of the serial cable that runs from your TNC to your terminal—prior to schemes for multiple access, this is how all data communications was done, one-to-one.

Collision Detection: While the TNC will listen to the channel to avoid transmitting over another station, there are at least a couple of conditions where two stations will transmit at the same time. The most common situation is where two stations can't hear each other. In this case the TNC will assume that the frequency is clear, and will transmit whenever it has a packet to send. A third station, say a PBBS, can hear both stations—and so a collision occurs. This is sometimes referred to as "hidden transmitter syndrome."

The second situation is where two stations that can hear each other find the frequency clear and decide to transmit at exactly the same time.

AX.25 can detect collisions because

part of the data packet-from which packet radio gets its name, but more properly called a frame-is a checksum. A checksum is the result of a mathematical operation performed on all the data in the frame. The receiving station performs the same calculation, and if the received checksum is not the same as the calculated one the packet is discarded. The receiving station then requests a retransmission of the packet, repeating the process until a complete packet arrives. On a wire, a collision is just about the only thing that can damage a packet. On the air, noise, fading, and collisions can all damage packets. These retries are one of the biggest channel and time wasters in the packet world.

Because you are a network node, what you do affects everyone else. It is very important to keep in mind that the LAN is a resource shared by everyone, and anything you can do to improve your station's performance helps everyone else, too.

Speak Up, and Listen Carefully

Many of us use a hand-held radio for our packet station. It is convenient, and besides, it's a good excuse to go out and buy a newer model to carry around. There is nothing wrong with using a hand-held radio, but keep in mind that the ideal situation for the packet LAN is that every station hear every other station. Think about your handheld: Is it three watts? Five? It is not just important that the PBBS hear you-remember the Carrier Sense part of CMSA/CD. If the PBBS hears you, but other stations don't, you are a hidden transmitter!. Ever wonder why your station sometimes times out with a "retry count exceeded" message? Hidden transmitters! You can't hear them but your PBBS can and, being a very polite sort of PBBS, it is going to wait until the channel is clear before sending you an ACK (AC-Knowledgement). It waits so long, in fact, that your poor TNC figures it's gone, and disconnects. Hidden transmitters are one of the biggest problems for the packet LANs around the US.

To keep your station from being a hidden transmitter there are a few steps that you can take. First, put up the best omnidirectional antenna you can manage. While a beam may let you hear the PBBS—and it hear you—really well, remember the point of the discussion above: It is just as important that the other LAN users hear you, too.

A nice antenna that can be had cheap is a J-pole. It is easily built from almost any sort of metal tubing and works very well. You'll find plans for J-pole antennas in nearly any antenna book, and in back issues of 73. If you don't feel like building an antenna, and you don't mind spending a bit of money, antennas like the AEA IsoPole or the Cushcraft Ringo Ranger are available from any amateur radio dealer and work very well. Whatever antenna you use, put it up high. VHF communication is pretty much a line-of-sight affair; the higher you get that antenna,

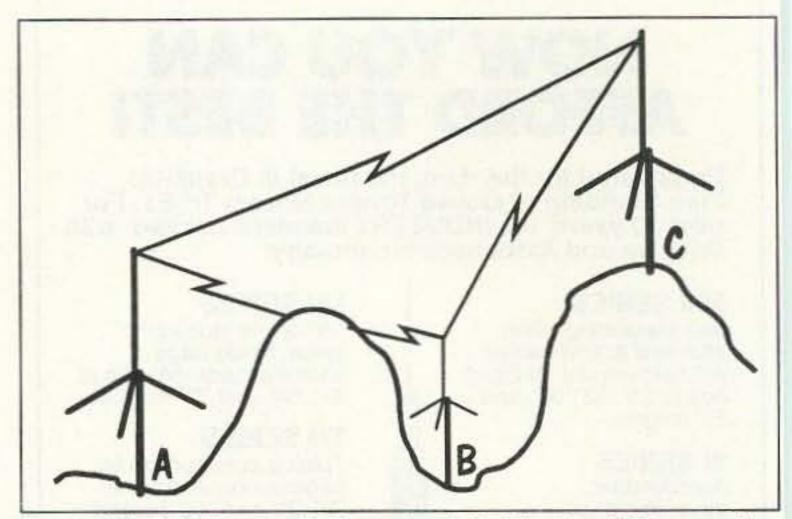


Figure 1. While the PBBS—at station C—can hear both stations A and B, they cannot hear each other. Since each is hidden from the other, they cannot tell if they are interfering with each other's transmissions (Carrier Sense). If the station at C were a repeater, A and B would not compete, blindly, for the frequency. See the text for more information.

the farther you can talk.

Once you get yourself the best possible antenna, it may be time to consider an amplifier. Depending upon the area covered by your LAN, it may be necessary to run more than the five watts your handheld can manage. You might also consider getting a used mobile rig at a hamfest, but if you do, try to get something relatively new. The switchover time between transmit and receive on older rigs may make them difficult to interface with the TNC. Once you have a good signal out there you can consider some other factors that might effect your packet performance.

Cooperation

Because packet depends on all of the LAN's users to get good performance, local cooperation is very important. Even if you have a wonderful signal, a single hidden transmitter can ruin your packet day. This is where local packet organizations come in. If you have one, join it. If you can, and are so inclined, get on the technical committee. Help packet newcomers to get a good signal on the air. There are some things that a group can do to help make things better for everyone. For example, there are some parameters available in the TNC-2 firmware which were developed by Phil Karn KA9Q. These parameters—PPersist and Slotime—help make the stations acquire the channel more randomly, reducing collisions, but this only works if everyone uses them.

Repeaters

A repeater—like the kind used for voice operation—makes an enormous improvement in LAN performance by effectively eliminating hidden transmitters in its service area. Even low power stations are heard by everyone since they go through the repeater.

For packet, a system that regenerates the digital information is actually better than a normal audio repeater. This type of repeater is almost identical to a voice repeater but instead of just passing the audio from the input to the output, it reads the digital information on the input and regenerates it—transmits its own clean version of the bits—on the output. This is very similar to what some repeaters do

with DTMF and CTCSS tones.

If repeaters are so great for packet, why aren't there more of them? I'll give you a one-word answer: money. For some reason we are perfectly happy about-in fact, often insist upon-giving money to support our local voice repeater. Yet somehow, when it comes to packet, we expect the sysops to foot the bill. Think about it: When was the last time you wrote out a check for the local repeater organization? Your PBBS sysop? Why not send ten or twenty bucks to the guy who spends lots of time and money to make sure that you can read your packet messages and mail? If we can make it normal to pay for packet access, then maybe we can start putting up repeaters and getting serious about our LANs. The money is not going to magically appear-it's got to come from you.

Portable Packet

I get involved in helping during disasters whenever I can, so portable packet stations are of great interest. How many of you are doing portable-or mobilepacket? N1EWO/M consists of a Heath HK-21 portable TNC and a Yaesu FT209-RH handheld. The terminal is variously a TRS-80 Model 100 and a number of different notebook computers that move through here. It has two battery options. First is the normal NiCd pack for the radio and a 12-volt pack that I built for the TNC (the internal battery was too expensive). The second is based on Gates Cyclon battery packs. These are sealed lead-acid batteries-not GelCells-with some really exceptional properties. One of these 5 Ah batteries will run the station for several days of intermittent use. If you are doing portable packet, what is your station like? How do you power it? I am very interested in what people have come up with.

Talk to Me

I really want to make this column what you—the readers—want it to be. Don't be shy; tell me what you like and don't like about it. I really need your feedback to make this an information resource for 73 readers. I am interested in any questions, or ideas for future topics, that you might have. Thanks for reading and 73 de N1EWO.

AMATEUR RADIO EQUIPMENT

CALL



800-942-8873 For Your Best Price

Authorized dealer for Icom, Kenwood, Yaesu, ASTRON, Belden, Bencher, AEA, Cushcraft, MFJ, RF Concepts, Hustler, Kantronics, Wilson, Diamond, Ham-10, Larsen, Wm. M. Nye, B&W, ARRL, Ameritron, Epson, Farr Corner, DTK

1057 East 2100 South, Salt Lake City, UT 84106 801-467-8873

CIRCLE 156 ON READER SERVICE CARD

ATV CONVERTERS . HF LINEAR AMPLIFIERS

EB63 140W # 88.65

EB104 600W \$448.15

AR305 300W \$383.52

HF AMPLIFIERS per MOTOROLA BULLETINS



AN758 300W \$160.70 AN762 140W \$ 93.25 AN779L 20W 1 83.79 AN779H 20W \$ 93.19 AR313 300W \$403.00

ATV3 420-450 (GaAS-FET)

AUDIO SQUELCH CONTROL for ATV # 39.95 Kit

2 METER VHF AMPLIFIERS 35 Wett Model 335A 75 Watt Model #75A. Available in kit or wired/tested

ATV4 902-928 (GaAS-FET)

NEW! 1K WATT 2-50 MHz Amplifier

\$ 44.95 Kit 2-J0MHz \$ 49.95 Kit 600 Wett PEP 2-Port.... \$ 59.95 Kit 1000 Watt PEP 2-Port 1200 Watt PEP 4-Port 100 WATT 420-450 MHz PUSH-PULL LINEAR AMPLIFIER - SSB-FM-ATV

POWER SPLITTERS and COMBINERS

\$ 79.95 Kit KEB67-PK (Kit) \$119.95 Kit KEB67-PC8 (PC Board)

For detailed information and prices, call or write for our free catalog.

in the MOTOROLA Bulletine. Described UNIVERSAL DIGITAL FREQUENCY READOUT


EB27A 300W \$139.20 HEAT SINK MATERIAL

Model 99 Heat Sink(6.5x12x1.6) CHS-6 Copper Spreader(6x6x1/4) \$ 18.00

We also stock Hard-to-Find parts

CHIP CAPS-Kemet/ATC METALCLAD MICA CAPS-Unelco/Semco RF POWER TRANSISTORS MINI-CIRCUIT MIXERS SBL-1 (1-500Mz)..... SBL-1X (10-1000Mz).... ARCO TRIMMER CAPACITORS VK200-20/4B RF Choke 56-590-65-38 Ferrite Bead Broadband HF Transformers

Add \$ 3.50 for shipping and handling.





508 Millstone Drive * Xenia, Ohio 45385 * (513) 426-8600

FAX 513-429-3811



WE SHIP WORLDWIDE

CIRCLE 99 ON READER SERVICE CARD

Manufacturers of Quality Communications Equipment

- Repeaters
- Links
- Remote Base
- .VHF,UHF
- Receivers
- Transmitters

My. Antennas

WITH 2-YEAR WARRANTY

Repeater

 Standard and Computerized Controllers

 Standard and Computerized **Auto Patches**

Duplexers

 THIS SYSTEM CAN BE EXPANDED AT TIME OF PURCHASE OR CAN BE AN AFTER-PURCHASE ADD ON. THE ADD ONS ARE—HIGHER POWER, 110/220 VAIC POWER SUPPLY IDENTIFIER AUTO PATCH, OR COMPUTER CONTROLLERS, IN ADDITION TO THESE ADD ONS AN ADDITIONAL RECEIVER AND TRANSMITTER CAN BE MOUNTED INTERNALLY FOR USE AS CONTROL LINKS, REMOTE BASE OR DUAL BAND OPERATION, EYE

WRITE OR CALL FOR OUR COMPLETE CATALOG

MAGGIORE ELECTRONIC LAB

600 Westtown Rd. West Chester, PA 19382 Phone (215) 436-6051 FAX (215) 436-6268 Telex 499 0741 MELCO


CIRCLE 230 ON READER SERVICE CARD

RC-1000 REPEATER CONTROL

- · Autopatch · Patch Re-encode Dialing
- Reverse Patch User Programmable CWID
- & Codes . Intelligent CWID . Remote Base
- 3 Auxiliary Outputs
 Complete Interface
- · Control Rcvr Input · Programmable Tailbeeps . DTMF Decoder w/muting

Also - RC-100: BASIC REPEATER CONTROL

w/Remote Base • User Programmable w/DTMF



42 Page Manual w/Schematics

RC-1000 Wired & Tested \$239.95 Optional Enclosure



Micro Computer Concepts 513-233-9675 T069-G2 Taylorsville Road • Dayton, OH 45424

ALL ADD ONS ARE AVAILABLE FROM THE COMPANY AND ARE COMPLETE INCLUDING INSTRUCTIONS



CIRCLE 160 ON READER SERVICE CARD

KE2AM's VOICE ID'er/ REPEATER CONTROLLER


COMPLETELY SELF CONTAINED-just add radios, power, mic, and you have a repeater. Record any voice into battery backup Non-Volatile RAM. On-board timers take care of ID, squelch tail, and time-out timing. Mixer for receiver and ID'er audio. Muting of receive audio during squelch tail. COR or squelch activated. All buffered I/O.

VER B FEATURES

- VOICE ID'er AUDIO MIXER 2v p-p
- 400ma TX DRIVE
- +8 TO 15v OPERATION TIME-OUT, ID, TIMERS
- SMALL SIZE 3.2" X 3.4"
- SQUELCH, COR KEYED
- MADE IN U.S.A.
- HIGH QUALITY
- LOW PRICE BATTERY BACKUP RAM
- SCHEMATICS INCLUDED **GET-TECH** 201 Riley Road New Windsor, NY

12553

(914) 564-5347



SEE REVIEW OF (VER A) 73 MAG JUNE 91

ORDER BY PHONE OR MAIL. IN U.S.A ADD \$5 FOR SHIPPING AND HANDLING COD CHARGES ARE ADDITIONAL

LOWEST PRICES

MFJ, B&W, COMTEK, JPS, BENCHER, VIBROPLEX "FLEXWEAVE"™ 168 STRAND COP., DACRON ROPE, BALUN, OPEN WIRE FEED, FREQ. COUNTERS, DSP AF&NF FILTERS.

DAVIS RF Co. POB 230-E, Carlisle, MA 01741. CATALOG \$1. 1-800-484-4002. CODE 1356.

BUILD YOUR OWN ANT'S COAX - ROPE - WIRE

Contact Advertisers Easily Use Your Reader Service Card

Silent Solar Power




repeater on the air 'round the clock or powers your 100w HF station 60 hrs a month. Control circuit speeds charge, protects gel cells & sealed batteries. Fully assembled, QRV, portable. Easily expanded. Add \$10 S&H AntennasWest

CIRCLE 236 ON READER SERVICE CARD

GIVE YOUR 2510 HR-2600 the same features as the

- 30 Memory Channels
- Automatic Repeater Offset Programmable Transmit Timeout
- Programmable Seek/Scan (5 Khz,etc)
- Programmable Mike/Channel Buttons
- Programmable Transmit Freq. Limits
- Extended Frequency Range (10 to 12 meters) **Priority Channel**
- Split Frequency
- Many More Features



All these features by replacing your radio's existing "CPU" chip!
(Priority Channel requires optional hardware)

\$59.95 (Optional Chip Socket \$7.50) Includes Operator's and Installation Manuals

4773 Sonoma Hwy. Suite 132 Santa Rosa, CA 95409-4269

Write or call (707) 539-0512 for free information Quantity prices available, Dealer inquires welcome

CIRCLE 265 ON READER SERVICE CARD

Number 25 on your Feedback card

ABOVE & BEYOND

VHF and Above Operation

C. L. Houghton WB6IGP San Diego Microwave Group Badger Lake Ave. San Diego CA 92119

Surplus Equipment 10 GHz Amplifier

Last month I covered component parts and a 12 GHz LNC modified for the 10 GHz amateur band. One question surfaced concerning that column. Just what is the difference between an LNA and an LNC?

An LNA is just an amplifier for the frequency in use, hence Noise Amplifier (LNA). An LNC (Low Noise Converter) is an amplifier, mixer and converter assembly all contained in one remote antennamounted unit. LNAs are common on the 0.7 to 4.2 GHz satellite bands while LNCs are the in thing on the Ku 12 GHz satellite band. LNCs must convert to a lower frequency for transmission on the coaxial feedline to the station equipment. The loss on a length of coax feed cable at 12 GHz would be quite excessive! With that cleared up, let's get on to this month's topic.

This month let's cover another useful microwave component that is available from the surplus market: an Avantek quarter-watt power amplifier. The neat thing about this device is that it can be modified for 10 GHz operation. This item was advertised in the April '92 issue of Nuts and Volts. It was the featured item on the inside of the front cover, titled "14 GHz Satellite Antenna Bits." The downconverter (last month's "Above and Beyond" column), as well as the Avantek amplifier (this month's column), were offered for sale. I hope you did not miss this bargain as I believe Halted Specialty, who ran this ad, was swamped with requests for these items and they ran out of stock on some. I know that the amplifiers are gone and I hear Halted would like to have more to sell.

For those who picked up on this item, you will be pleasantly surprised that both items can be converted to our 10 GHz band with a little effort. Specification wise, the Avantek 14 GHz module, as Halted advertised, is Ku band, 14 to 14.5 GHz, 0.25 watt output with SMA coaxial connectors. The unit has both monitor and power detection outputs. The great part is that it operates on +12 to +15 volts DC. The unit is brand-new and measures 4" x 8" x 1" high. Halted wanted \$24.95 for the unit-what a bargain! I believe the amplifier was designed for satellite service, such as gas pump credit card transactions, and was an early design. Manufacture dates on the units that I obtained varied around 1986, so the design was not too old.

Kerry N6IZW was the first in our San Diego Microwave Group to spot the ad and order an evaluation unit. Kerry was instrumental in retuning the first unit to 10 GHz with the same power output as was normally provided at 14 GHz. Needless to say, we ordered more units. Remember, from the last month's column: Don't jump into something until it's been evaluated. Well, this unit proved so hot we got a daily quantity report from the many different amateurs who were placing orders for it.

We helped spread the word, and it went around so fast we even received some calls alerting us to the item. The word spreads fast when it's a premium useful item available. I heard a rumor that one sale of these amplifiers was for 100 units in one transaction. I don't know where all of these amplifiers went, but the original quantity must have been substantial. Let's get on to the meat and potatoes of this unit.

The Avantek amplifier enclosure is a machined box that has a cover plate fastened with a multitude of screws. The cover can be removed quite easily, but you might have to pry gently with a knife edge to break the seal of the rubber gasket under the cover plate (with the screws removed). With the cover plate off you can see the three-stage power amplifier running along the top of the amp. The bottom compartments contain the power supply and power monitoring circuitry. Differences have been noted on several of the amplifiers we observed. We feel these were due to changes in design. This difference is not of much concern as most of the units noted are the old design.

The difference (old to new) can be verified by looking at the top right side of the amplifier at the circulator, amplifier portion of the circuit pointed up. The old design has a metallic square circulator, while the newer circulator looks like a ceramic device in the same spot. Performance-wise the newer unit can deliver a dB or two more than most of the older units. From the outside of the units, the break in units (old to new) seems to happen around serial number 5600. In reality, both units work well and this is a minor difference.

The first priority before starting modifications is to set up a static-free work station on which to do the actual circuit changes. Use a ground plate to hold the amplifier and ground all instruments to this plate. That includes your soldering iron (low voltage temperature-controlled type desired here). Ground yourself with an approved wrist strap, not a direct connection to ground. Most wrist straps have a megohm or so in the leads to prevent an accidental direct connection between yourself and the common ground. This prevents a high current conduction through you. The idea here is to discharge static, NOT LIGHT UP YOUR LIGHTS.

Back to the modifications. The original adjusting tabs that were used to tune the amplifier (stripline) to 14 GHz need to be removed. These tabs were added at the factory to adjust the unit for peak performance at 14 GHz. When tested after the tabs were cut away with an X-acto™ knife, the amplifiers modified to this point gave between 5 and 10 dB of gain at 10 GHz. The important thing is that there is




Photo A. Original unmodified Avantek quarter-watt power module.




Photo B. Modified Avantek power module, with only the top portion (amp circuitry) modified. No change to the power supply circuit.




Photo C. Outside case of the power amp.

something to see (gain at 10 GHz) before actual modification.

The procedure to retune the amplifier at 10 GHz is made in small steps using wooden toothpick tools. The toothpick tools were made by cutting a flat end on one end of the round toothpick. Superglue a small piece of copper (snowflake size) to this end of the toothpick. Several of these were constructed and graded as to size of the copper snowflake.

Place the tool on the stripline at various points to determine where similarsized permanent copper stubs are to be affixed. Toothpicks in several sizes can be used to find the best copper tab to use for best gain. By having several sizes of copper toothpick tuning tools we can duplicate what size of copper bit is needed on the stripline to adjust to 10 GHz. This optimization is done with power applied, but at reduced input levels (drive) so as to not have the amplifier at full output power.

Kerry used -15 to -10 dB input drive during this adjustment phase. Note the output gain achieved with the toothpick and then remove the DC power/drive. Then, in a static-free involvement, a similar copper snowflake as the toothpick tool had placed on the stripline exactly where previously noted. Solder tack it to the

stripline and retest with low drive power and DC applied. Check for similar power gain as noted before. If it is OK, proceed to the next stage or stripline section and check for gain with the toothpick test tool at this new location until you are satisfied with unit's performance. There will be some interaction with tuning and all must be rechecked for final adjustment. Most amplifiers yielded an overall gain of about 24 dB.

Just where to place the copper bits to retune each amplifier will vary from amp to amp. We have found that the tuning will go something like this for tab insertion, and this too will vary from unit to unit. The input stripline almost at the input connector needs a tab added first. First amp stage: not much to do here. Second stage: nothing noted at the input but requires a large tab on the output right at the device for the best gain at 10 GHz. Third stage (final): has a very thin input line width; needs to be wider and have a tab attached for best gain. The output needs a very wide line/tab added. The output stripline towards the circulator needs to have tabs added about 1" and 2" away from the output stage for final gain adjustments. Be careful when placing tabs and line width copper bits near the

NOW-NO CODE!

The Ham Radio Handbook by Don Stoner gets rave reviews as the best training aid to help you earn the no-code ham license. Over 200 pages, packed with information—all the test questions, correct answers and the theory behind the questions. Only \$9.95 (\$2.00 S&H).

YOU CAN PASS THE CODELESS HAM RADIO TEST AND WE **GUARANTEE IT!**

It's easy and fun with the NARA Education Package. You get Don Stoner's Ham Radio Handbook, IBM or Macintosh compatible software to test your knowledge after you have studied the book; an extensive list of Volunteer Examiners you can contact, the FCC Rules and Regulations for ham radio, a copy of Amateur Radio King of Hobbies, plus a bonus copy of our journal, The Amateur Radio Communicator, by mail. The NARA Education Package is only \$29.95 for the IBM or \$49.95 for the Mac version (\$3.00 S&H).


Join NARA today and enjoy the exciting world of ham radio — and beginners don't need to know the code! A one-year NARA membership & subscription to The Amateur Radio Communicator is only \$10.00.



CALL US TODAY!

P.O. Box 598, Redmond, WA 98073 Orders Only 1-800-GOT-2-HAM Inquiries (206) 869-8052

WEFAX To The Max



PC GOES/WEFAX 3.0 is a professional fax reception system for the IBM PC. It includes an AM/FM demodulator, software, cassette tutorial and 325 page manaul. Check this partial list of our advanced features:

Res. up to 1280x800x256 APT Lat/Lon. Grids Unattended Operation Colorization Zoom, Pan, Rotation Contrast Control Tuning Oscilloscope Photometry/Histograms

Orbital Predcition Frame Looping PCX & GIF Export Grayscale Printing Infrared Analysis Variable IOC & LPM

PC HF Facsimile 6.0 is a complete shortwave FSK fax system for the IBM PC. It includes an FSK Demodulator, software, 250 page manual and tutorial cassette. Call or write for a complete catalog of products.

Software Systems Consulting 615 S. El Camino Real, San Clemente, CA 92672 Tel:(714)498-5784 Fax:(714)498-0568

CIRCLE 250 ON READER SERVICE CARD

Say You Saw It in 73!

2 Meter Performance!

The J Antenna!

REAL GAIN! 2.9 dBd Low SWR! Less than 1.5:1 Weatherproof Aluminum and Stainless construction.

Comes fully assembled and tuned for fast and easy installation.

Made in USA!

Only \$27.50

Add \$4.50 for shipping and handling. COD orders welcome.

Also available Doppler RDF units \$450



S. Douglas RF Devices P.O. Box 246925 Sacramento, CA 95824 (916) 688-5647

CIRCLE 229 ON READER SERVICE CARD

CIRCLE 223 ON READER SERVICE CARD

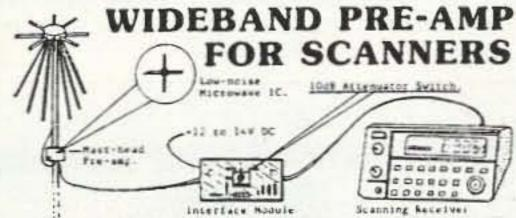
C.M. HOWES Lits COMMUNICATIONS

Townsend Electronics, Inc. P.O. Box 415 Pierceton, IN 46562 219-594-3661 FAX 219-594-5580

010

Build Your Active Antennas

Save Money - Create Quality - Save Space



SPA4 BROADBAND PRE-AMP 4-1300 MC

The HOWES SPA4 is a low noise IC pre-amp covering 4 to 1300MHz for use with wideband passive antennas (discones, etc.). If signals tend to be rather weak in your area, then the SPA4 could be just what you need!

SPA4 Kit: \$26.95 AA4 ACTIVE ANTENNA FOR SCANNERS

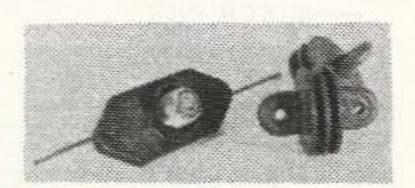
The HOWES AA4 gives full coverage from 25 to 1300MHz in a neat compact package. The antenna is only just over 16 inches long, and is designed to be the answer to space/visibility problems for home or portable operation. A low noise microwave IC is used count, making construction straightforward. Received in the November '90 Short Wave Magazine Excellent performance in a small space! AA4 Kit: #35.95

AA2 ACTIVE ANTENNA for 15kHz to 30MHz

The HOWES AA4 is the active antenna to use for general coverage HF reception. Broadband performance that does not tail off at the higher frequencies. The neat, compact answer for those with limited space, holiday use, mobile operation, etc. Two selectable gain settings, local or coax powering (12 to 14V) IP3 +38dBm. Easy to build and much liked by customers!

AA2 Kit: \$15.95

Active antennas add power to a quickly mounted system to save space speed of installation, for temporary setups or setups in limited space.



HQC 1, HQE 2 BUDWIG HYE-QUE DIPOLE CENTER CONNECTOR & INSULATORS

These make putting up a dipole a piece of cake. Just solder the wire to the center connector, put on the end insulators and screw your PL 259 on the coax to it hang it up. These connectors and insulators are designed to eliminate problems with wet conditions.

Mail Orders: TOWNSEND ELECTRONICS P.O. Box 415 Pierceton, IN 46562

To Order Phone: 1-800-944-3661 or FAX: 219-594-5580

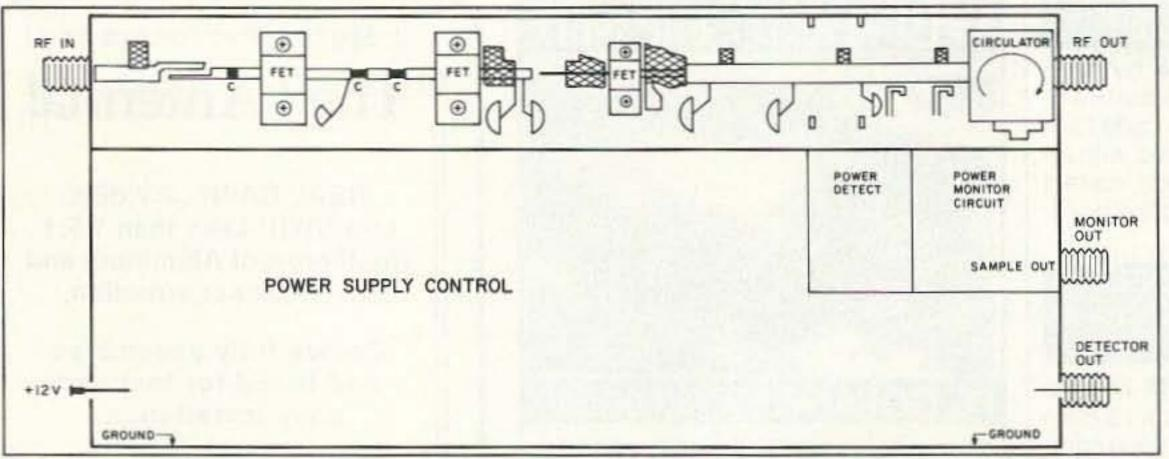


Figure 1. The Avantek microwave power amplifier, originally 14-14.5 GHz, modified to 10.368 GHz. Crosshatched areas indicate the position of the copper "snowflakes" soldered to the stripline. The exact position must be determined by testing.

devices—inspect them before applying power. I suggest using a high power eyepiece to check everything. Remember—
take your time; it's just like cutting a piece of wood. You can measure two or a dozen times but you can only cut once!
GaAsFETS do not like static or shorts with power so be careful.

Soapbox

FRONT CAVITY IRIS PLATE-

I have a friend who runs a computeroriented business in San Diego. He has been very instrumental in getting me up and running on the IBM computer systems and away from my old prehistoric CPM-based systems. He is very high-tech and has offered some memory space on his information retrieval systems which are fax-based. How the system works is quite interesting. Just phone up the system and all operation is totally voice integrated in selection. You confirm direction on the system by touch-tone answers to the system's voice questions.

After selecting the particular document you want you place your fax machine in the receive mode and off it rips at 9600 baud. This system is quite sophisticated. We are not talking text but high quality photographs and schematics, all computer generated, are possible. When time is available we plan to try some artwork transfers. The trial tests look so good they don't even look like the normal faxes I am familiar with. This system is in communication service and I will be glad when it is online assisting our amateur applications.

Some time will be devoted to testing such things as dimensional stability and aspect ratio, and length-to-width scan dimensions. After some testing I hope to have this service up and running for your use. The exciting thing is that this is not a one-line telephone based system, it's multi-line so quite a few users can operate the system at the same time. We're talking a very big system here. More on this later when we have some files set up.

Newsletters from Great Britain

There are several newsletters for microwave operations that have been forwarded to me for information. The first is a monthly newsletter from Lambda House, Cranborne Road, Potters Bar, Hertfordshire EN63JE, England. This is a monthly publication from the Radio Society of Great Britain, edited by G3PHO and G8AAGN. The April '92 edition that I received covered several construction projects. One had modifications to an oscillator board for a multiplier at 2.5 GHz for a 10 GHz transceiver. Another article covered a very unique method of power supply conversion, converting 12 volts to +20 volts at 400 mA. Also, it provides -5 volts bias at 50 mA. Other articles covered news and views from "the world above 1 GHz." Quite a nice newsletter.

The other newsletter is the "VHF/UHF DXer," c/o Dave Hardy G8ROU, Thorn-tree House, Wensley, Matlock, Derbyshire DE42ll, United Kingdom. This newsletter covered microwave kits' availability and news and operations TV DXing, the results of a local noise figure measurements contest and a few construction articles. The cost of this newsletter is \$14 a year for bimonthly distribution.

A U.S.-based newsletter, the "AMRAD Newsletter," is devoted to amateur radio and computer experimenters. They advocate experimental designs and promote ideas and the dissemination of such information through several means, the newsletter and the computer bulletin board. Their BBS is operated by Lawrence Kesteloot N4NTL (703-734-1387) 300, 1200, 2400 baud, 8 data bits, 1 stop bit and no parity. Their newsletter further identifies services to the handicapped and a repeater on 147.81 in 147.21 out that is located in McLean, Virginia. This month's topics, two of my favorites, are lasers and 10 GHz conversion covering the Radio Shack "Flavoradio" which is used in an IF amplifier application for 10 GHz. Membership in AMRAD is \$15 a year. They give honorariums of one-year-free membership for original material accepted for the newsletter. Their address is Editor, "AMRAD Newsletter," P.O. Drawer 6148, McLean VA 22106.

This amplifier conversion is just the application for expanded/detailed information to be placed on the fax system. Let's get it up and running for my applications and I will let you know all the details on its operation. As always, I will be glad to answer questions concerning related topics. Please send an SASE for a prompt reply. 73 Chuck WB6IGP.

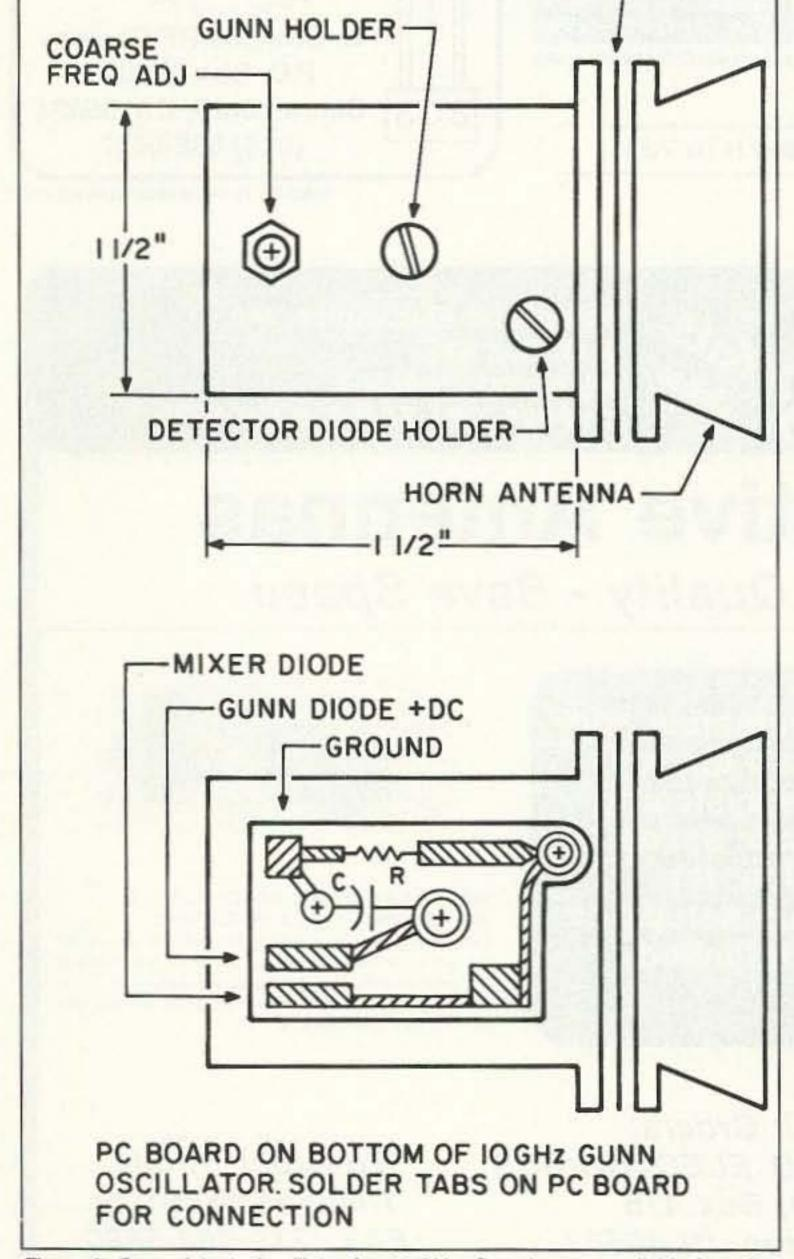


Figure 2. Gunn detector/oscillator for 10 GHz. Samples are available from Emcomm Inc., 10 Howard St. Buffalo NY 14206; (716) 852-3711; cost: \$50 each new.





Photo D. Close-up photo of the driver output, final amp modifications.

SPY ON THE EARTH



See live on your PC what satellites in orbit see

Learn how you can benefit greatly from this exciting new technology. Send \$25 (\$30 air, \$35 overseas) for our fantastic 12 diskette set of professional quality copyrighted programs (IBM type) that does satellite tracking, data acquisition, image processing, file conversion and much more. Diskette package includes all programs, satellite views, C language source code for a popular satellite image acquisition program, hardware schematics, catalog and \$25 discount certificate.

Reception guaranteed Worldwide Absolutely legal No satellite dish needed

For FREE information log on to our bulletin board with your MODEM at (718) 740-3911 or call (718) 468-2720, to place an order. Buy with confidence. We've been in business since 1956.

VANGUARD Electronic Labs Dept. A, 196-23 Jamaica Ave. Hollis, NY 11423



GET THE PICTURE ATV / SSTV

NTSC / PAL Interfaces for PC's

- Use your PC and video camera for high quality images CHROMA Gold Super VGA with 32,768 colors and
- NTSC / S-Video output for just \$369 VIP 640 NTSC / PAL video digitizers with 640x480 resolution and up to 16 million colors from \$129
- One year warranty 30 day money back
- . As seen in August issue of 73

Ventek Corporation

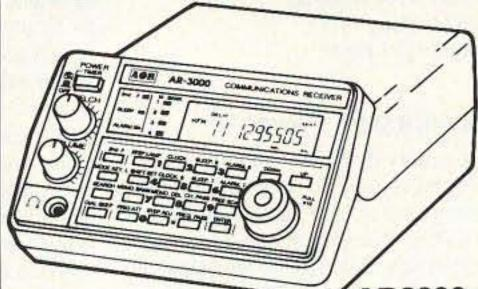
(818) 991-3868 FAX (818) 991-4097 31336 Via Colinas, Suite 102 Westlake Village, CA 91362

CIRCLE 48 ON READER SERVICE CARD

Sell Your Product in 73 Magazine Call Sue Colbert or Dan Harper Today! 1-800-274-7373

New AOR Receiver

400 Channels. 100KHz to 2036MHz



Continuous coverage

· AM, FM, wide band FM, LSB, USB, CW modes.

 4 Scan Banks, Programmable Attenuation

 Tuning increments as low as 50Hz

- ·Search with lock out.
- 15 front end filters.
- RS232 port built in.
- 25 Day Satisfaction Guarantee Full refund if not Satisfied.
- Includes AC/DC power cord. Telescope Antenna.
- Size: 3 1/7"H x 5 2/5"W x 7 7/8"D Wt. 2lb. 10oz.



10701 E. 106th St. Indpls., IN 46256 Toll Free 800-445-7717

Visa and Mastercard (COD slightly higher) FAX (317) 849-8794



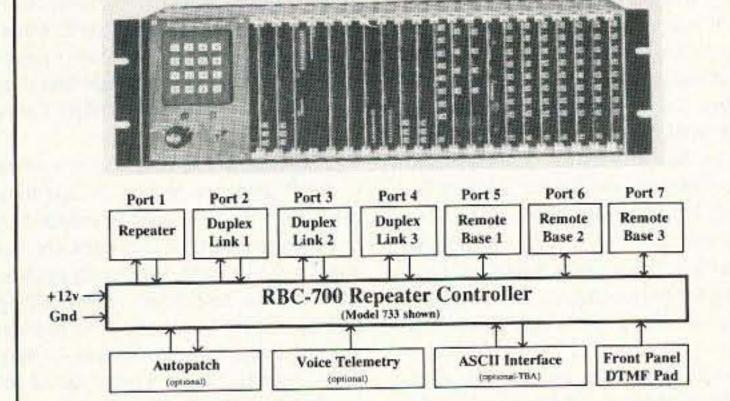
Total Price, Freight Prepaid

(Express Shipping Optional)

CIRCLE 164 ON READER SERVICE CARD

MULTIPLE REPEATER - LINK - REMOTE BASE CONTROLLER

Finally a controller that has solved control and audio interconnect problems between multiple radios. Your radio system can grow to multiple sites and stretch for hundreds of miles - and yet any radio can be fully controlled from any designated input.



The RBC-700 Repeater Controller is designed to support Repeater systems that require multiple radios connected together at a site. The RBC-700 utilizes a true 7 x 7 audio matrix switch which allows several conversations between ports at the same time. In the illustration above the 733 model is supporting a Repeater, 3 Duplexed Links to different sites, and 3 Remote Bases. Using simple commands, a user could tie the Repeater and a Remote Base to one Link, while the other Links are communicating through your site, holding separate conversations. Or, connect all of the ports together - like a big party line !!

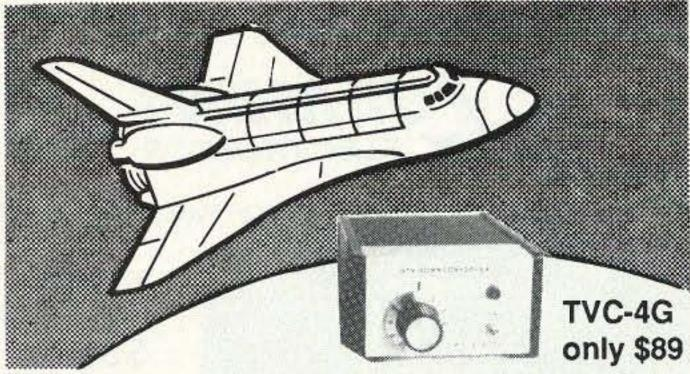
Several models are available and are software configurable to support up to 3 Repeaters, 5 Duplexed Links, and 4 Remote Bases. A group or club can start with the basics and expand their controller anytime by simply adding boards and software. Free software upgrades for one year after delivery. Finally, a real controller for the Linked system operator !

Multiple Independent Repeater control Up to 5 Duplexed Links Up to 4 different Remotes Recorded Natural Speech Telemetry Programmable Macros Connect / Disconnect multiple Ports Internal Receiver Squelch processing

Easy servicing Intergrated Autopatch Expand at any time Programmable Scheduler +10v to +14v Supply Standard 5.25" Rack Mount Card-Cage design

Palomar Telecom, Inc.

300 Enterprise St. Suite E · Escondido, Ca. 92025 · (619) 746-7998 · Fax (619) 746-1610 CIRCLE 264 ON READER SERVICE CARD



SEE THE SPACE SHUTTLE VIDEO

Many ATV repeaters and individuals are retransmitting Space Shuttle Video & Audio from their TVRO's tuned to Satcom F2-R transponder 13. Others may be retransmitting weather radar during significant storms. If it is being done in your area on 70 CM - check page 413 in the 91-92 ARRL Repeater Directory or call us, ATV repeaters are springing up all over - all you need is one of the TVC-4G ATV 420-450 MHz downconveters, add any TV set to ch 2, 3 or 4 and a 70 CM antenna. We also have downconverters and antennas for the 900 and 1200 MHz amateur bands. In fact we are your one stop for all your ATV needs and info. Hams, call for our complete ATV catalog - antennas, transceivers, amplifiers. We ship most items within 24 hours after you call.

(818) 447-4565 m-f 8am-5:30pm pst. P.C. ELECTRONICS 2522-WG Paxson Ln Arcadia CA 91007

Visa, MC, COD Tom (W6ORG)

Maryann (WB6YSS)



Michael Bryce WB8VGE 2225 Mayflower NW Massillon OH 44646

Measuring RF Power

It seems fitting this month to talk about measuring RF power after discussing what a "QRP" is. Just about every QRPer I've ever known has his or her own way of measuring the output of a transmitter. I've used just about every known way myself, and never really found one I think is the best way.

Way back when, some of us hams used RF ammeters in the feedline to indicate maximum RF current. This usually occurs when the feedline is matched to the antenna feedpoint. The RF ammeters are kind of useless at QRP power levels.

One method I use on the testbench to measure RF when designing a transmitter is to read the RF voltage across a resistor. This requires an RF probe and a VTVM or other high impedance meter. I use the 50 ohm resistor in my Cantenna dummy load when using an RF probe. Here's how you do it: Place the RF probe across the dummy load. Apply power and key down the transmitter into the dummy load. Read the resultant voltage on the meter. Now, calculate the power

Low Power Operation

by means of P (watts) = E (rms)² divided by 50 ohms. This works, provided you have a good RF probe and are willing to do the extra work. It's not the method of choice if you're in the mood to check your RF power in the middle of nowhere.

An easier way to get a ballpark figure is to simply measure the input power to the transmitter. This is simple, requires only an ammeter and some simple math. It's not easy to tell if the total amount of current you're reading on the meter is really going to the transmitter. There are buffer stages, oscillators, sidetone generators and other circuits that all require current when the transmitter goes online. If you can cut the VCC line on just the PA transistor, insert an ammeter, then measure the current, you'll get a much more accurate reading of INPUT power. Since power equals current times voltage, it's a simple matter to multiply the two together to find the input power to the transmitter. For instance, if your transmitter is running from a 12.5 volt supply, and is drawing 400 mA, then the input power to the transmitter is 5 watts. Now, the problem here is we really don't know what the OUTPUT power is.

The Bruene Circuit

As a rule of thumb, figure about 50 to 60 percent transmitter efficiency. Moni-

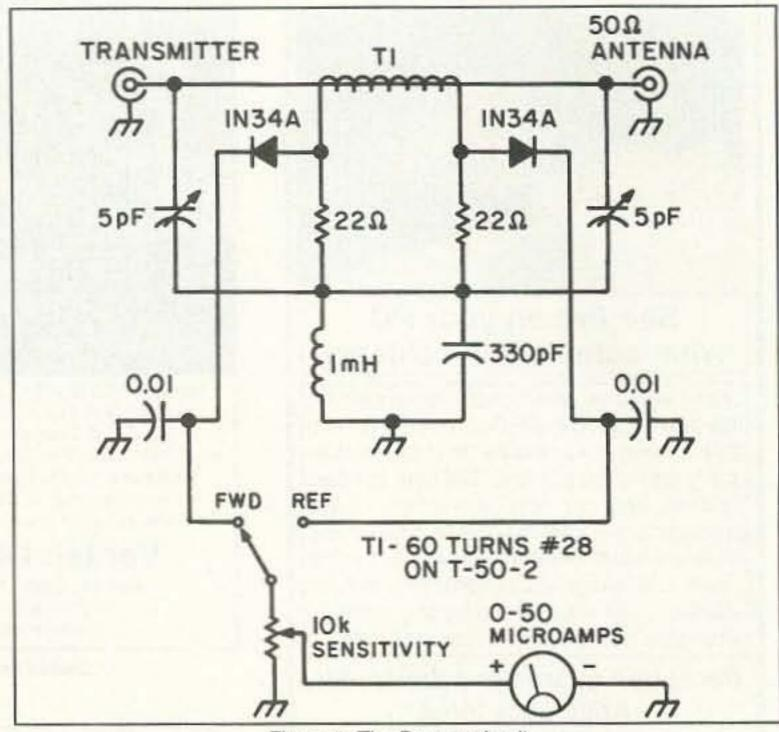


Figure 1. The Bruene circuit.

toring transmitter current can sometimes be a pain in the neck too. Sometimes placing the ammeter in series with the transmitter is either too much trouble or results in a voltage drop across the amp meter itself. The voltage drop may cause the transmitter to put all kinds of critters on the air.

What we need then is an RF wattmeter which will give us a good accurate reading in the 0 to 5 watt range. A classic circuit by Warren Bruene of Collins Radio is shown in Figure 1. There have been many variations of this circuit over the past years. It's still a good performer and you'll see it used commercially in today's transceivers.

In a nutshell, here's how the Bruene circuit works. A toroidal transformer samples the 50 ohm RF line and causes RF current to flow through the secondary winding. Think of this as a simple transformer with the primary side being powered by the RF from the transmitter. On the secondary, two diodes convert the RF into DC to be read by the meter. One diode will read the forward voltage produced and the second diode will read the reflected voltage. This way, the Bruene circuit makes a very good SWR meter.

The Bruene meter circuit needs to be balanced and this is the reason for the two small value trimmer capacitors. Depending on the sensitivity of the meter used, RF power levels under 500 milliwatts will provide full-scale deflection.

Now, the only problem with this sort of metering circuit is in the construction. It should be built on a single-sided PC board and the parts layout needs particular attention. Also, a metal box is a must. This circuit won't behave itself if you put it in a plastic box. You can use some double-sided PC board stock to make an RF-tight box, then put this into a plastic box if required. If you're sloppy in the construction, you won't be able to null out the meter.

Up to a point, the Bruene meter circuit is frequency sensitive. A watt of RF at 3.5 MHz may not be the same amount of power needed to produce the same meter reading on 30 MHz. When building this circuit, calibrate it for the highest band you plan on operating.

Calibration requires either using another wattmeter of known accuracy, or digging out the RF probe and the VTVM. I use the first method and find it works quite nicely.

I've built several versions of the Bruene meter. Most have worked just fine, some were real dogs. There is one thing I did do to change the way it operates and that was to do away with the calibration pot. Now, you'll need this pot when you're doing SWR checks, but for measuring power, I've never been able to reset the calibration pot to exactly the same place every time. I never knew if I had the pot set right and thus was never sure of the reading I was taking.


I fixed this problem by adding a rotary switch to select up to four different trimmer pots. I had one position set for 0 to 1 watt, a second for 0 to 2 watts and the third for 0 to 5 watts. The fourth position gave me the calibration pot for setting SWR sensitivity. I also used this position in the forward reading position for very low RF levels. I found I could sense RF under 100 mW if my basic meter movement sensitivity was 50 micro amps. By using the three positions, I was able to keep the reading on the higher end of the meter's scale, where its internal accuracy is at its best. If one wanted to, a small one-transistor amplifier or a 741 op amp could be used as a DC voltage amplifier to allow use of the common 0-1 mA meter movements. Take it from me, the idea is good, but you'll need a battery to operate the amp. Without fail, the battery will be dead when you need it most.

Next month, I'll show you how to build a directional wattmeter. It's an easy project. A kit is available for those of you who don't want to spend a summer looking for parts.

TALK WITH THE KNOWLEDGEABLE PEOPLE AT



FEATURING AN EXTENSIVE LINE OF YAESU PRODUCTS



BASE STATION
\$369900

#FT1000D

YAESU U.S.A.

FT33R/TTP	220MHZ HT	\$328.00
FT411E	2M HT	\$299.00
FT811	440 MHZ HT	\$339.00
FT470	2M/440 HT	\$404.00
FT911	122 MHZ HT	\$429.00
FT5200	2M/44 MOBILE	\$629.00
FT757GXII	ALL MODE HE PORTABLE	\$929.00

IF YOU'RE IN THE BAY AREA, STOP BY!



1000 S. BASCOM AVENUE SAN JOSE, CA 95128

Call us at (408) 998-5900

Since 1933

CIRCLE 132 ON READER SERVICE CARD

Your Bulletin Board

We are happy to provide Ham Help listings free on a space available basis. To make our job easier and to ensure that your listing is correct, please type or print your request clearly, double spaced, on a full (8/1.2/" x 11") sheet of paper. You may also upload a listing as E-mail to Sysop to the 73 BBS /Special Events Message Area #11. (2400 baud, 8 data bits, no parity, 1 stop bit. (603) 924-9343). Please indicate if it is for publication. Use upper- and lower-case letters where appropriate. Also, print numbers carefully-a 1, for example, can be misread as the letters 1 or i, or even the number 7. Specifically mention that your message is for the Ham Help Column. Please remember to acknowledge responses to your requests. Thank you for your coopera-

Wanted: Wayne's excellent old Hot CoCo magazines for my old Tandy Color Computers, and software for same. Also, how can I use the CoCo as a packet TNC? Charles Scanlon KA1UVE, 2 Eagle Lane, Simsbury CT 06070. Tel. (203) 657-8373.

Needed: Any data, manual, schematic, updated rolls for a Jackson Model No. 648 Dynamic Tube Tester. Does anyone know if there is a successor to Jackson Electric Instrument Co. of Dayton OH? I will pay for copies of above items. Don Jenkins WA6OGH, 5045 Donna, Tarzana CA 91356. Tel. (818) 342-3917; FAX (818) 345-8192.

Needed: Schematic for "St. Clair" VTVM.

No model number or serial number on the case. The Model number on the meter movement is #451—St. Clair Engineering Co., Benton Harbor MI. Meter Ranges: 3v, 10v, 30v, 100v, 300v, 1000v. Ohm Ranges: RX1, RX10,

RX100, RX1000, RX10,000 and RX1 Meg. Circuit Selector: Off, -volts, +volts, AC volts and ohms. Tubes: 6X5, 6H6 and 6SN7. I will pay for copy. Bergen Wilson, 1403 Lyttleton St., Camden SC 29020. Thanks.

I am looking for the complete latest mailing address of a manufacturer of TRICK brand sheet-metal bending machines. Any 73 readers with this info please write to me. Benjamin Tan, UNITED MARKETING, Isabela, Basilan Province, 7300 PHILIPPINES. Thanks

I need operations/maintenance manuals for the following: Radio Receiver R-390A/URR manufactured by Collins Radio; Hewlett Packard Model 608D VHF Signal Generator; Textronix Type 545A Oscilloscope; Test Set Electron Tube, TV-7/U; Audio Oscillator TS-382 D/U. I will pay reasonable copying and mailing costs. Please write or call before shipping manuals. Larry Keith KF8BX, 418 Heritage Drive, Warner Robbins GA 31093. Tel. (912) 329-0030.

Wanted: Young hams (18 and under) wishing to start a club. Please write to David Kukier N8UDP, 620 W. Lewiston, Ferndale MI 48220.

Wanted: A copy of the manual for Heathkit Ignition Analyzer IO-20. I will pay copy cost and shipping. Ship to: Ed Nell WB2OEB, 103 Bar Harbor Rd., Freehold NJ 07728. Tel. (908) 462-8918 eves.

Needed: Schematics for Montgomery Ward scanners made by Bearcat. Model numbers are GED-836A and 835. Clear copies are fine Bob Flesch W3IEZ, 7500 E. Pocono Dr., Iverness FL 32650.

RER

STANDARD AMATEUR RADIOS

Now available - The worlds finest amateur radios. Unsurpassed quality and features make STANDARD the worlds most popular line of amateur radios.

Mini Deluxe HTs:

C168A 2 meter

Call For

Twin Band HTs

C468A 450MHz

C228A 2M/220MHz Call For Price

C628A 440MHz & 1.2GHz

Twin Band Mobile

C5608DA 2M/440MHz

Call For Price

We also have many accessories for these radios and most heath radios. Call 1-800-292-7711 for details.



C & S SALES, INC. • 1245 Rosewood, Deerfield, IL 60015 (708)541-0710 • FAX: (708)520-0085 WRITE FOR FREE CATALOG WE WILL NOT BE UNDERSOLD PRICES SUBJECT TO CHANGE

CIRCLE 184 ON READER SERVICE CARD

1992 GREATER LOUISVILLE HAMFEST / COMPUTER SHOW

AND

ARRL GREAT LAKES DIVISON
CONVENTION

SEPTEMBER 26th & 27th

- COMMERCIAL VENDORS
- FLEA MARKET
- FORUMS
- FCC TESTING
- LADIES PROGRAMS

Location:

COMMONWEALTH CONVENTION CENTER LOUISVILLE, KENTUCKY

ALL INDOORS - AIR CONDITIONED 80,000 Sq. Ft. - 60% Larger than 1991

\$6 ADVANCE, \$8 AT THE DOOR

BELLE OF LOUISVILLE STEAM BOAT CRUISE AVAILABLE SATURDAY NIGHT - \$ 20 EACH

FOR TICKETS OR INFORMATION SEND BUSINESS SIZE SASE TO:

GREATER LOUISVILLE HAMFEST P. O. BOX 34444 - S LOUISVILLE, KY 40232-4444

PHONE (502) 551-4118 TALK-IN 146.28/88

TOLL 1-800-666-0908 FREE PRICING AND ORDERS ONLY

KENWOOD TS-450G/AT TH-77A

Full KENWOOD line Radios & Accessories





Full line of Radios and Accessories

STANDARD.

Full line of Radios and Accessories

Call for All YAESU Radios & Accessories



AEA • ASTRON • COMET • CUSHCRAFT • DIAMOND • KANTRONICS • MFJ • SANGEAN • SONY SHORTWAVE • DRAKE • MANY MORE...

NEW EQUIPMENT PRICING AND ORDERS 1-800-666-0908 OUT OF STATE TECHNICAL, USED GEAR, INFO 203-666-6227 24HR FAX 203-667-3561

LENTINI COMMUNICATIONS INC.

21 GARFIELD STREET. NEWINGTON. CT 06111

Hours: M-F 10-6.

SAT. 10-4

SAT. 10-4

C.O.D.s Same Day

OK Shipping

73 INTERNATIONAL

Amie Johnson N1BAC 43 Old Homestead Hwy. N. Swanzey NH 03431

Notes from FN42

As I am writing this, one of hamdom's annual events is taking place: Field Day in the United States. I usually chat about it in my column because it's one of those events that ALL can take part in and have a good time. Whether you are interested in HF or VHF/UHF contesting, satellite contacts, packet, home-brewing antennas, etc., Field Day has something for everyone, even camping out and cooking.

One thing I have found out in the past is that there has to be at least one contact person to turn chaos into order. Those of us in the Keene, New Hampshire, area were very lucky to have Doug KD1GJ volunteer to coordinate our efforts. Of course there were many others who got involved but won't be mentioned in print here due to lack of space.

Location is another important factor. This effort took place in Wheelock Park, one of the many parks in Keene. We were able to operate, as well as be spectators at many softball games, some that went late into the evening. We even had some of the spectators of the games coming over to our location and watching what we were doing.

We operated 2A (primarily on 40 and 80 meters) with one HF rig hooked to a delta loop antenna hung from one of the tall pine trees surrounding our position. The other HF rig used a five-band vertical antenna positioned in the outfield, behind second base, on an unused softball field. Both rigs and computers, used for logging, were supplied with AC power from a generator which ran very nicely for 24 hours, without ever being shut down.

The last position contained the satellite operation, powered by a battery which had been charged by a solar cell for many days before Field

Day. I think putting the antennas together for the satellite operation brought us the most spectators during the setup.

One thing that I will always remember about Field Day happened several years ago while I was on vacation in Gunnison, Colorado. I was able to operate with some hams there, contacting several stations back here with operators I knew personally. Well, this year I didn't make it to Colorado but I did the next best thing: I was able to contact WØGYV, the group in Gunnison, on 15 meters. The fun thing about it was that I was mobile at the time with my trusty Atlas 21ØX, on my way home for some sleep.

I guess the central theme of my comments in this column, as well as many of my other columns, is that this is a very small world indeed. We are able to make lasting friendships, sometimes without ever meeting the other person. But, many times we get lucky and meet some fantastic people who become our friends for life.

What am I trying to say? Make the best of everything now, cultivate new friendships, and enjoy life to its fullest!—Arnie, N1BAC.

Roundup

Bulgaria From Milen Postadshieff LZ2MP: Just a reminder that the LZ DX Contest will take place on the first Sunday in September from 0000 to 2400 UTC, 3510-3560, 7000-7040, 14000-14060, 21000-21080, 28000-28100 kHz, CW only. Send logs for each band with a summary sheet not later than 30 days after the contest to Central Radio Club, PO Box 830, Sofia 1000, Bulgaria.

Japan From a letter from Frank L. Striegl 7J1AAL/KA2TNZ, President of TIARA: In 1972, a few foreign hams organized TIARA, the Tokyo International Amateur Radio Association. At that time, the world was a different place. Japan did not command the attention and interest that it does now.

Most people outside Japan did not know about sushi and sumo, and Japanese amateur radio equipment was coming into greater use. Amateur radio operation for foreign hams in Japan was also different. Those were the days before reciprocity, when all non-Japanese hams who wished to operate in Japan had only two options: operate a Japanese club station, or pass the Japanese language amateur license examinations.

The founding members could not have foreseen the immense changes that would occur in Japan, nor could they have guessed that TIARA would grow into a major organization with about 100 members.

In the mid-1980s, TIARA club officers were instrumental in facilitating reciprocity agreement negotiations between Japan and the U.S., and now such agreements exist between Japan and the United States, Canada, France, Germany, and Australia. Foreign hams coming to Japan can obtain information from TIARA on operating in Japan and assistance in setting up. Several TIARA members are VEs, and they hold frequent testing sessions for hams who wish to obtain or upgrade U.S. licenses. [That's great!!!-Arnie] In addition to serving the needs of foreign hams in Japan, we work to further comradeship and cooperation between Japanese and foreign hams. The Japan Amateur Radio League (JARL) and TIARA have built a cooperative relationship, and under the sponsorship of JARL, TIARA participates in the annual hamfest at the Tokyo Harumi Fairgrounds.

Japan is complex. It has the largest Asian-language-speaking amateur radio community in the world, with over one million licensed hams. Many of Japan's hams are highly advanced, with sophisticated equipment and technical knowledge. TIARA must function as both a bridge and an outpost; this is a real challenge! Many of our foreign members cannot function in Japanese. High member turnover occurs since many members are here for a short time. We have a few retired members with extensive free time to

dedicate to the club. Also, unfortunately, we tend to be isolated from support from ham communities and associations in our home countries.

So congratulations are due to all members of TIARA, past and present, foreign and Japanese. It is their efforts that have built and sustained TIARA. We hope that during the next 20 years TIARA will continue to be of service to its members, and to the worldwide amateur community . . . de Ron Fenne, 7J1ABE/NA3G.

Weddings are always happy events, but even more so when both bride and groom are hams! Photo A shows the wedding reception of former TIARA Vice-President Keishi Kishomoto JF1BNR, Billett DU1BE, and some of the many invited guests. All but one of the people in the photo are hams! The only non-ham is the XYL (in kimono) of the person taking the photo, JA1SQD. Several of the speeches given during the reception mentioned Keishi's deep interest in ham radio, and how it came to be a key factor in bringing him together with Billette. [Frank L. Striegl 7J1AAL, 4-39-7-503 Kaminoge, Setagaya-ku, Tokyo 158, Japan]

Scotland From John "Paddy" McGill GM3MTH: The Scottish Tourist Board (Radio Amateur) Expedition Group events for September are: GB2NTS at Culzean Castle, Maybole, Ayrshire, and the 4th Annual 8 Nations National Trust Event with 10 stations operating in the UK and Ireland from National Trust Properties on September 19-20. Some of these stations besides GB2NTS are GB2NTU, EI7M/P, EI4DCD, GB2NTW, GB2NTC, GB2NTE, GJ3DVC, and GT3FLH. More information is available from Paddy at 9, Ramsay Place, Coatbridge, Lanarkshire, Scotland, ML5 5RE. The next scheduled event is November 30.

Switzerland From the International Telecommunication Union (ITU) Press: The instrument of accession of the Government of the Republic of Croatia was deposited with the ITU on 3 June 1992, making this country the 169th member of the Union.

Croatia is bounded on the north by Slovenia and Hungary, on the east by Serbia, and on the west by the Adriatic Sea. It covers an area of about 56,500 square kilometers, with a population of approximately 4,764,000 (1991). Its capital is Zagreb.

AUSTRALIA

David Horsfall VK2KFU PO Box 257 Wahroonga NSW 2076 Australia Internet: dave@ips.OZ.AU Packet:

Following further development of amateur radio in Australia, the regulations are about to be significantly overhauled, and the "Code-less Novice" is about to become a reality. Details are sketchy at the moment, but it looks like Novices will gain a part of the

VK2KFU@VK2RWI.NSW.AUS.OC



Photo A. The wedding picture of Keishi Kishimoto JF1BNR and Billette DU1BE.

1691 MHz Weather Satellite System

1691 MHz Hemt Pre-amp. model TS-1691-P.Amp	\$299
1691 MHz Receiver model TS-1691-Recvr	\$450
Decoder Board & Software model TS-VGA-SAT3	\$300
Decoder Board & Software model TS-VGA-SAT4	\$399
Low Loss (microwave) Coaxial Cable with connectors.	
model 1691-coax ass'y	\$55
1691 MHz Loop-Yagi Antenna model 1691-LY(N)	\$99

Demonstration Disc (IBM-PC VGA compatible) of signals recorded from WX-SAT system.

Shipping: FOB Concord, Mass. Prices subject to change without notice.

1691 MHz Loop-Yagi Extension

model 1691-LY-XTN





\$85



SPECTRUM INTERNATIONAL, INC. Post Office Box 1084, Dept. S Concord, Mass. 01742, U.S.A. Phone: (508) 263-2145 Fax: (508) 263-7008

CIRCLE 183 ON READER SERVICE CARD

SUMMER SPECIAL

MOT MICOR ACC: 8F CABLE \$9.00 SPEAKER \$10.00

GE EXECT: 42-50 MHz . 50 WATT, DRAWER UNIT ONLY, \$60.00 EACH:

WITH ACC. GROUP: \$110.00 (NO ELEMENT) 50-MOT MICORS T74RTA 3803BASP 11-ALL ACC., AS IS \$165.00 EACH. MT 500 HB 150-160, 4F TONE, 1 SET ELEMENTS, AS IS \$85.00 T54 MICOR DRAWER, 450-470, \$125.00

T54 MICOR, 470-512, \$50.00 MICOR 45W, 132-150 DRAWER, \$85.00

> CALL OR WRITE FOR CURRENT FLYER. ALL SALES CASH OR CERTIFIED FUNDS SHIPPED BY UPS

C.W. WOLFE COMMUNICATIONS, INC.

1113 Central Avenue Billings, Montana 59102

*FAX *FAX *FAX * (406) 252-9617

*TELEPHONE * TELEPHONE * (406) 252-9220

CIRCLE 20 ON READER SERVICE CARD

Color SSTV for IBM / Clones



Features: Receives 8, 12, 24 and 36 B/W, 36 or 72 and M1, M2, S1, S2 FULL COLOR in REAL TIME, the pictures appear on the screen as received. Transmits 8, 12, 24, and 36 B/W and 36 or 72 COLOR. The software is shareware and was created by John Montalbano, KA2PYJ.

Complete Kit Only . . Assembled & Tested \$ 229.95

CA Residents add 7.75% sales tax. S&H: \$6.50 (insured) Foreign orders add 20%. For catalog send legal size SASE (52¢) to:



& A Engineering



\$5.00

2521 W. LaPalma # K • Anaheim, CA 92801 • 714-952-2114

Say you saw it in 73!

1-800-765-4267 Showroom closed Mondays

SPECIAL SPECIAL

CALL

For This Month's Special-Buy

Some Quantities Are Limited

FREE SHIPPING UPS SURFACE

3900 S. Broadway, Suite 6

Edmond, Oklahoma 73013

Fax (405) 359-9556

Hours of Operation

M-F 10-6

Sat 10-2

Local & Info (405) 359-9554

(on purchases of \$50.00 or more except antennas)

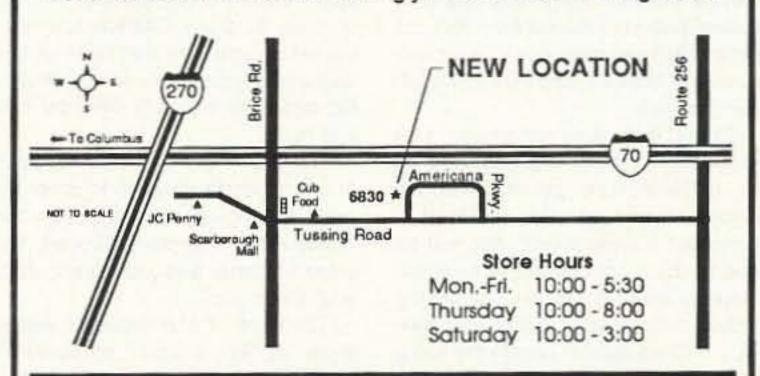
UNIVERSAL RADIO HAS MOVED

C.O.D.

CALL TOLL FREE

1-800-70K-HAMS

Universal Radio has moved four miles to its new expanded location. We are now only 15 minutes from downtown Columbus and the Columbus airport. Visit our big operational showroom. We carry all lines of new and used shortwave and amateur equipment. Get a hands-on look at that new rig you have been thinking about!



HUGE COMMUNICATIONS CATALOG

The new Universal Radio 100 page communications catalog covers everything that is new for the amateur, shortwave listener and scanner enthusiast. Equipment, antennas, books and accessories are all shown with prices. This informative publication is available FREE by fourth class mail or for \$1 by first class mail.



Universal Radio, Inc. 6830 Americana Pkwy. Reynoldsburg, Ohio 43068


800 431-3939 Orders 614 866-4267 Information 614 866-2339 24 Hour FAX


CIRCLE 109 ON READER SERVICE CARD

17th Annual Va. Beach HamFest / Computer Fair™

ARRL Roanoke Division Convention

Sept 19 & 20, 1992 Va. Beach, VA





✓ Amateur Exams & Upgrades

- Special Guest Gordon West, WB6NOA
- DX Forums Technical Forums
- ✓ Major Computer Dealers
- ✓ Excellent Food Service
- Held at the Va. Beach Pavilion
- ✓ Plenty of FREE Parking
- It's still Vacation Time at the Beach!
- Lots of Nearby restaurants, museums, historic sites - Williamsburg, Busch Gardens, Norfolk Naval Base & more!

General Admission - \$5 Advance - \$6 At The Door Tickets Good for Both Days!

Tickets & General Info Manny Steiner, K4DOR 3512 Olympia Lane Va. Beach, VA 23452 (804) 340-6105

Send SASE - Checks Payable to TRC, Inc.

Exhibitor Info Lewis Steingold, W4BLO 3449 Dickens Drive Va. Beach, VA 23452 (804) 486-3800

CIRCLE 278 ON READER SERVICE CARD




Photo B. New URL clubhouse, visitors, and antennas.

70cm band, as well as their current 2m FM privileges, with HF an option.

It is not known whether they will gain a special suffix (there are not a lot of suffix blocks left) or whether callsigns will be issued from the current Novice blocks. There was talk of a special prefix (as distinct from VK), but personally I see no need to distinguish code-less Novices from their CW-qualified brethren.

Packet radio does not appear to be included, but there is pressure to do so. If Novices are permitted to use packet radio (with no CW qualification, hence no access to HF) this will be one of the most significant developments in amateur radio in this country. Packet radio needs an influx of technically-inclined people, usually the same ones who see little relevance in Morse code, and the Novice license is particularly attractive to young people. Let's hope that Novices will be allowed to "trade" CW for packet!

Full details will be available soon and I will summarize the changes next time.

BRAZIL

Carlos Vianna Carneiro PY1CC Afonso Pena, 49/701 20270-240 Rio de Janeiro Brazil

Radio Amateur in RIO-92 Ecology Summit

A few months ago, before the Inter-

national Ecology Summit for Environment and Development took place in
Rio, the Federal University of Mato
Grosso do Sul, in the southwestern
part of Brazil, got in touch with our
LABRE RJ (Rio de Janeiro branch)
and Paulo PT9PDS, Director of Mato
Grosso do Sul's LABRE MS, and
started initiatives so that three or four
students of journalism could come to
Rio and have official facilities for their
stay here.

The day finally came for the three or four students to arrive to cover the most important conference in the world, the Rio Ecology Summit. You know students and journalists, don't you? Or do you?

The three or four expected visitors were, in fact, a noisy group of 25 young girls and boys, all excited by the feverish opportunity of such an experience, their first real contact with responsible journalism!

One by one, all promises for sheltering and nourishing the now 25, instead of the announced three or four, FAILED! And what was left was the bitter reality of a question, WHAT DO WE DO NOW?

The Army's Copacabana Fortress Command offered a "camping solution" using military emergency barracks and a "camping site" inside the fortress. Not bad at all! After all, the students would get safety and Copacabana Beach! After two days of a meager diet, food was guaranteed by the Rector of another university.

The last problem to solve was where the students' headquarters for operation would be. The LABRE RJ opened its doors for them for as long as necessary, and this meant 15 days of wonderful familiarity, boys and girls shuttling to RIO-92 and having their articles sent by packet radio and HF radio twice a day, by at least 1000 and 1500 UTC, and receiving news back from their far distant relatives and loved ones.

The BRA-NET was a Packet Radio Program in Portuguese for BRAZIL, and in English for DX, with Paulo PU1JUD and Edson PU1JTE as editors. LABRE RJ was happy to show one more way radio amateurs can help people, no matter what the subject, in our society.

After 15 days use of LABRE RJ's headquarters, when the Ecology Summit RIOO-92 was over, the students moved back to Mato Grosso do Sul University knowing more about radio amateurs, this almost unknown fantastic helping tool for the development of nations.

LABRE RJ offered them a final farewell cocktail, and this sure was a happy ending to an unusual adventure, joining with university youth, to plant the seeds of our hobby in the wonderful soil of one of our high-class universities.

73 de Carl, PY1CC

CANARY ISLANDS SPAIN

Woodson Gannaway EA8/N5KVB Apartado 11 35450 Sta Madre Guia (G.C.) Islas Canarias Spain

This spring saw the official dedication of what is almost certainly the most beautiful clubhouse in the world. In an earlier report I mentioned that the URL was busily enlarging and remodeling their "shack" in Las Palmas (de G.C.). They took an already nice clubhouse and completely redid it, complete with a second story and new antennas.

Richard Baldwin W1RU and his wife Phyllis came from mainland Spain to participate. As the IARU conference was in session and Richard is the head, they were relatively close. Richard commented that the idea of the clubhouse for the whole family was a Latin phenomenon and that this was by far the nicest one he had seen in his travels. Alfonso and all the club members are justly proud of it.

Although the clubhouse auditorium is ample, it was filled to overflowing for the official dedication. As usual the top government officials attended and participated. As you know, the King of Spain is a ham, and early plans included the possibility of his honoring us with his presence. The skiing accident he suffered ruled out this possibility, but he did honor the club with a personal radio contact during the fes-

packed during that contact but I heard a little from the hall. Afterwards there was a lunch at a nearby restaurant and Canary folk music. Unfortunately I had to leave to attend another meeting but I have no doubt that it was a memorable afternoon. It included fireworks—I saw and heard them from the bus as I went down the hill towards town.

73, Woodson, EA8/N5KVB

ISRAEL

Ron Gang 4X1MK
Kibbutz Urim
D. Negev 85530
Israel
Packet: 4X1MK @ 4X4SV.ISR.EU

UFOs in Eilat

Meir 4X4JP recounted in a regular report from Eilat, Israel's southernmost point, that an unknown amateur who apparently arrived in Eilat got on the local calling frequency 145.55 and called CQ CQ CQ for a week. Meir was overjoyed at the increase in Eilat's amateur population (there are only two hams residing in Eilat), but answering the caller produced no contact. Then Meir thought that the ham might be listening "reverse" and called him 600 kHz down, but still no reply. On and on went the calls CQ CQ CQ from U5MIR, with no regard to Meir's replies. In his report to the HaGAL's editor (the IARC magazine) 4X6LM, Meir thought that perhaps Shlomo knew who U5MIR was. Indeed Shlomo did know, just having finished editing a special issue devoted to satellite communications. U5MIR was, of course, Sergei Krikalov "stranded" on the Russian Mir space station orbiting the earth. Sergei has since returned safely to the earth. Meir's signal was probably lost in the QRM when Sergei came into Israel's skies, calling CQ.

Mark Stern 4Z4KX completed a successful QSO with Sergei in Russian, having been briefed on the procedures by Shlomo who has over the past several years exchanged packet and voice communications with Mir. The trick, says Mark, is to listen on 143.625 MHz when Mir is over your skies. If you hear Russian communication, then Mir is in contact with one of its official ground stations, and they are not listening to the ham band. However, if the frequency is silent, then jump to 145.55 and give them a call on voice or packet.

For about three minutes Mark chatted with Sergei, who told him that they
had just finished dinner up there, and
passed greetings to the Israeli amateurs listening, as he is always happy
to make contact with our country.
Then Shlomo (who Mark calls a "veteran astronaut") came into the QSO to
pass on his greetings.

OD5NG Bites the Bullet!

For many years hams operating the digital modes (RTTY, AMTOR, and packet) have seen the call of "Tom" OD5NG pop up. His bulletins, The

ADVERTISERS

3.5	S.#	page	R.S	6.#	page	R.S	5.#
09	A & A Engineering	87	9	EasyTech	ALCOHOL: THE	64	Mouser Electronics
64	Ace Communications of Indianapoli			Eavesdropping Detection		223	National Amateur Radio
	Advanced Electronic Application	9*	23	Electron Processing		54	
67	Alinco Electronics			Electronic Distributors		85	
94	All Electronics Corporation			Electronics Book Club		1	Number One Systems Ltd
	Amateur Electronics Supply	63*	8	Elktronics		82	
35	Antennas West			Emcom Industries			Oklahoma Comm Center
89	Antennas West		228	Forbes Group		102	ONV Safety Belt
296	Antennas West			Gap Antenna Products			Optoelectronics
07	Antennas West			Get-Tech		172	Optoelectronics
36	Antennas West		193	GGTE		262	Outbacker Antenna Sales
5	Antennas West		72	VEN DATE OF STREET			P.C. Electronics
16	Astron Corporation		192	Grapevine Group		264	Palomar Telecom
21	B & B, Inc			Greater Louisville Hamfest		139	Palomar Telecom
53	Barker & Williamson		57	Hamtronics, Inc			Pauldon
41	Barry Electronics Corporation	21	284	Heights Tower Systems		68	
74	Bestway Systems		179	lcom	Application of the control of the co	249	Phillips-Tech
42	Bilal Company		293	Innotek, Inc.	91	49	Polyphaser
76	Bird Electronics		100	Interconnect Specialists			Power Products Marketing
68	Buckmaster Publishing	75*	77	Interflex Systems		26	Quantum Instruments
70	Buckmaster Publishing	23*	42	Isotron	71	132	Quement Electronics
56	Buckmaster Publishing	73*	3	ITC	39	110	Radio Amateur Satellite
7	Buckmaster Publishing	91*	55	J-Com	55	58	Radio Engineers
22	Byers Chassis Kits	42	159	Japan Radio	40	279	RAI Enterprises
80	C & S Sales, Inc	17	285	JPS Communications	77		Ramsey Electronics
84	C & S Sales, Inc			K-Comm			RF Parts Co
•	CB City International		2	Kawa Productions		134	Rose
	Cellular Security Group			Kenwood USA Corporation	5,CV4		Ross Distributing
65	Chipswitch		60	Larsen Antenna		71	Rutland Arrays
86	Coaxial Dynamics	65	234	Lentini Communications	85		Ryan Communications
56	Commoute Corporation		47	Link-Com	91	229	S. Douglas RF Devices
99	Communication Concepts, Inc		25	Madison Electronic Supply	101	153	Satellite City
10	Communication Specialist		230	Maggiore Electronics Lab		36	Scrambling News
12	Connect Systems			Meadowlake Corporation		95	Sensible Solutions
46	Creative Control Products		86	MFJ Enterprises		167	Sescom, Inc.
	Davis RF Co		162	Michigan Radio		188	SGC Inc.
57	Delta Research		160	Micro Computer Concepts		244	Software Systems
	Down East Microwave		144	Micro Control Specialities		250	Software Systems
14	E. H. Yost		114	Mr. Nicad			Solder World

R.S	5.#	page
64	Mouser Electronics	42
223	National Amateur Radio	81
54		
85	Northwest Communications	101
1	Number One Systems Ltd	27
82	Oak Hills Research	
	Oklahoma Comm Center	87
102	ONV Safety Belt	101
95	Optoelectronics	11
172	Optoelectronics	61
262	Outbacker Antenna Sales	71
	P.C. Electronics	67,83*
264	Palomar Telecom	83
139	Palomar Telecom	90
	Pauldon	42
68	Periphex	69
249	Phillips-Tech	90
49	Polyphaser	33
	Power Products Marketing	47
26	Quantum Instruments	14
132	Quement Electronics	84,73
110	Radio Amateur Satellite	
58	Radio Engineers	
279	RAI Enterprises	
34	Ramsey Electronics	
	RF Parts Co	2
134	Rose	
254		
71	Rutland Arrays	
•	Ryan Communications	
229	S. Douglas RF Devices	
153	Satellite City	
36	Scrambling News	91
95	Sensible Solutions	42
167	Sescom, Inc.	101
188	SGC Inc	11217
244	Software Systems	
250	Software Systems	
158	Solder World	101

7.5	5.#	page
51	Spectrum Communications	69
183	Spectrum International	87
97		
142		
247	Startek	37
232	TE Systems	
	Technitron America	
124	Texas Bug Catcher Antenna	19
6	The Antenna Specialist	65
	The Freeport Marketplace	
	The Ham Center	
131	The Ham Station	34
150	The Radio Works	16
269	Tigertronics	94
	TNR	
299	Townsend Electronics	81
22	Tri-Ex	77
166	Trionics	73
255	Tripp Lite	97
190	U.S. Digital	91
	Universal Radio	87*
	Vanguard Labs	83
70	Vectronics Corporation	53
48	Ventek	83
259	Versatel Communications	90
14	VHF Communications	
278	Virginia Beach Hamfest	87
04	Vis Study Guides, Inc	
91	W & W Associates	
20	Wolfe Communications	87
42	World View Time, Inc	17
	Yaesu Electronics Corporation	

Bold listings are 73's new advertisers this month.

*Advertisers who have contributed to the National Advisory Committee (NIAC).



Radio Fun

"The beginner's guide to the exciting world of amateur radio."

information to help you get more fun out of amateur radio. Basic "how-to" articles will get you up and running on packet, ATV, RTTY, DXing, and the dozens of other activities that make amateur radio such a great hobby. You'll get equipment reviews geared toward the newcomer. We'll help you upgrade to a higher class license with monthly columns designed to teach you what you need to know in a fun

Don't wait another minute. Subscribe today for only \$12.97 for one year. That's 12 issues of the only ham radio magazine that is geared especially for the newcomer, or any ham who wants to get more fun and excitement out of amateur radio-Radio Fun!

and exciting way. You'll find it all, and more, in the pages of Radio Fun.

12 issues for only \$12.97

1-800-257-2346

NAME	CA	LL	
ADDRESS			
CITY		STATE	ZIP
Check	MC	- Vi	sa
CARD#			EXPIRES
Class License	Year licensed	73 :	Subscriber
OST subscr	iber	CO Subsc	riber

Canada add \$7.00 plus .70 GST. Foreign add \$12.00 surface, \$36.00 airmail. Newsstand Rate \$18.00. Basic

OD5NG Hit List, were world reknowned, and through his U.S.A. QSL manager he "confirmed" Lebanon for many DX chasers. He was also no stranger to Israeli hams, exchanging HF digital contacts with them, and corresponding with us in the 4X VHF Packet Net via a HF gateway in Greece. Many may recall "Mike" OD5MA from Nabitiyye in southern Lebanon who contacted us on 2 meters FM, and was even a guest of the Tel-Aviv hams. However, Mike later disappeared, and it was feared indeed from the face of the earth. as was sadly the case with so many in his war-torn land. However, "Tom" OD5NG kept on going from his QTH that he gave as Rashaiyye, also in southern Lebanon, and had no fear of continued contacts with 4X-land. A while ago it became clear as to why "Tom" had been operating from the safest place in Lebanon-mainly in Israel. The following is an excerpt from a bulletin issued by Jim 4X1RU: "Thomas 'Tom' Graham, who was known to use the callsign OD5NG, was forced to curtail his clandestine operations from a small village located in the northern part of Israel. During the first part of February, the Israel Ministry of Communications raided his station and confiscated all of his equipment . . . He had acquired various awards as if he were the single entry from Lebanon, and had worked many stations giving them 'credit' for working Lebanon on



Photo C. Officials at the dedication of the new clubhouse for the URL.

RTTY, AMTOR, and packet . . . "

According to Corinne 4X6VT, "Tom" was an elderly man, and he and his wife were packed up to leave Israel, where they had been living for several years, to go back to his home in South Africa. He was taken into police custody for a few days for guestioning, but was released and allowed to leave the country on the date he had planned to. At any rate, we in the world amateur community had "the wool pulled over our eyes" for many years by this pirate, who had never held a ham license. To quote the immortal Kurt Vonnegut, "So it goes."

Saving The Ozone Layer

Translated from the April issue of HAGAL, the Israel Amateur Radio Club Journal:

Attention Beam Antenna Owners

According to an announcement from the Ministry of the Environment and the Ministry of Communications, beginning April 1st it will be forbidden to use beam antennas for the high frequency bands. This is due to an international decision by the United Nations dealing with the quality of the environment and aimed to prevent the expansion of the hole in the ozone layer. The official notice from the Ministry of the Environment reached the Israel Amateur Radio Club, along with an interesting offer in which beam antenna owners will be able to receive a vertical antenna in exchange for their beam and a nominal fee. Amateurs interested in receiving an alternate antenna are requested to apply no later than the first of April to the IARC membership Services. [WOW! I wonder just how many really did report to the IARC on APRIL 1st to make the exchange. Ron, could you find out for us, please?—Arnie]

Used Commercial Gear

45 Watt GE Mastr II UHF	\$149
30 Watt GE Century II VHF	\$99
40 Watt GE Duplex Exec II UHF	\$225
40 Watt Exec II UHF	\$185
30 Watt EF Johnson VHF	\$49
45 Watt Exec II VHF	\$89
UHF 5 db gain mobile antenna - new	\$15

Versatel Communications Orders 1-800-456-5548 For info. 307-266-1700 P.O. Box 4012 • Casper, Wyoming 82604

CIRCLE 259 ON READER SERVICE CARD

Ultra High Gain 50db(+) . Tuneable 1.9 to 2.7 Ghz. 55-Channel Dish System \$199.95 36-Channel Dish System \$149.95 20-Channel Dish System \$124.95 . Optional Commercial Grid Antenna (not shown) Add \$50.00. · Yagi Antennas, Components, Custom Tuning Available . Call or write (SASE) for "FREE" Catalog PHILLIPS-TECH ELECTRONICS Dish System P.O. Box 8533 • Scottsdale, AZ 85252 (602) 947-7700 (\$3.00 Credit all phone orders) LIFETIME MasterCard . Visa . American Express . COO's . Quantity Pricing WARRANTY

CIRCLE 249 ON READER SERVICE CARD

Quality Microwave TV Antennas

WIRELESS CABLE - IFTS - MMDS - Amateur TV



CIRCLE 5 ON READER SERVICE CARD

ECTOR FINDER

ZERO-IN THE SIGNAL!

HAND-HELD PHASE SENSE ANTENNAS FOR VHF DIRECTION FINDING. USES ANY FM XCVR. COMPASS GIVES DIRECTION.


ARMS FOLD FOR STORAGE. TYPE VF-142 COVERS BOTH 2-MTRS & 220MHZ. OTHER MODELS AVAILABLE. WRITE OR CALL FOR MORE INFO.

\$3.50 SHIPPING & TYPE VF-142 CA. ADD TAX) \$129.95 619-

> RADIO ENGINEERS 3941 MT. BRUNDAGE AVE. SAN DIEGO CA.92111

> > **CIRCLE 58 ON READER SERVICE CARD**

Natural Voice Playback Board



- Repeater Identifiers
- Contest Stations
- Site Alarms
- Remote Telemetry Weather Stations
- Multiple Languages
- Emergency
- Announcements

DataVoice - DV-64

Add a Recorded Natural Voice to your system or equipment. Voice vocabularies or multiple phrases up to 1 minute in a Natural Voice is saved in Non-Volatile E-Prom memory.(If power is removed the recordings will not be lost). We'll record your message(s) in a male or female voice - or - you can record the library by using the optional SDS-1000 development board on an IBM or compatible computer.

Parallel Input Word Select 500 ma Keyline Output 32 Kb sampling rate Multiple Modes 30 sec - 30 minute Time 3

8 ohm Audio output 600 ohm Audio output +9v to +14v Supply Size: 4.00" x 4.25" Connectors Included

Price \$ 169.00 Single Qty (programmed)

Palomar Telecom, Inc. 300 Enterprise St. Suite E (619) 746-7998

CIRCLE 139 ON READER SERVICE CARD

WHY PAY MORE TO GET LESS? No other general logging program offers more.

. Scrolling log . View all records like a logbook . Spreadsheet-style input • 4 world time clocks • lambic memory keyer: 5-40wpm; 9 mem. buffers; Macro keys; Prog. Sn; Standard & Farnsworth; Transparent operation; Sw/adj. tone • 200 yr. calendar • DOS shell • Custom colors . Contest mode/report . Personal database . Hot keys for multiple auto entries & functions * On-screen Help * Trx controller . Prog. auto entries plus country . DXCC, WAS & user prog. awards tracking . Beamheadings . Scrn. memo & notepad w/auto date reminder (keep track of skeds, etc.) . Instant look-up any item . QSL tracking * Prints labels, batch QSL reports & log: all or by sort * Modify any record • 10 min. timer • Much more. Includes documentation & schematic for keyer interface.

AUTOLOG PLUS (less kever & Trx Cntrl) \$22.00*

KEYER INTERFACE for paddle key, TX, and output for control of four external devices \$40.00* Universal Trx Cntrl Interface

· Works with all computer ready transceivers · Selectable (inverted non-inverted) RXD & TXD data I/O . Built into a DB-25 shell. Direct connection to computer eliminates the need for a DB-25 cable.

Trx Cntrl INTERFACE KIT \$40.00* Trx Cntrl INTERFACE (assembled) \$55.00*

*For USA orders add \$3 ship & handling for each item. (Outside USA \$5) AZ orders must include 5.5% state tax. Call sign required with log. For PC/XT/AT 360k free-any monitor-hard drive not required but recommended for Autolog Plus Plus. 5.25 & 3.5 in. floppies.

Note: Trx control is for Kenwood & Icom- others are forthcoming. Trx control automatically disabled when transceiver not detected.

RAI ENTERPRISES, 4508 N. 48th Dr. Phoenix, AZ 85031 USA

CIRCLE 279 ON READER SERVICE CARD

Simplex Repeater System

- Plugs into spk/mic jacks Handie Talkie ready - 32 or 65 Second operation - 32K bit operation
- 2 mode operation. Announce or Repeater Commercial quality 3.2 kHz pass band
 - Emergency coordination tests and drills Club meetings announcements
 - Temporary repeater service's
 - Range extenders
 - Passing traffic
 - Hiking, fishing, back packing, exploring



It's Amazing what Simplex can do Better! US Digital Co Direct

380 Rougeau Ave Winnipeg, MB. Canada R2C 4A2

Radio not included

US Money Order - Prompt Service Certified Cheque - Prompt Service Personal Cheque. Clearing Time phone (204) 661-6859

CIRCLE 190 ON READER SERVICE CARD

QRP 'SHOUP KITS' SUPER EASY TO ASSEMBLE

FOR SERIOUS ORP OPERATING


RX 8040 RECEIVER TX 8040 TRANSMITTER (EACH KIT \$159.95 + \$6.00 S&H)

166.00 +

E.E.

Currency

\$22.50 Optional Leather Case



THE RX 8040 RECEIVER ORP THE TX 8040 TRANSMITTER DUAL BAND 80/40m ° SWITCHABLE AUDIO FILTER, CW/SSB METAL CUSTOM 'MATCHING' CABINETS " NECESSARY BELLS & WHISTLES . CONVENIENT MULTI-PUSH BUTTON SWITCHING FEATURES * Products of the U.S. A.

ADDITIONAL GREAT 'SHOUP KITS'

OPTIONAL "INTERNAL AC POWER SUPPLIES" FOR BOTH RX&TX CRYSTAL CONTROL CONVERTERS FOR RX 8040 FOR 20, 30, 15, 10m. RANDOM WIRE ORP ANTENNA TUNER FOR RX 8040 AND TX 8040 AUDIO FILTER, SWITCHABLE FOR CW/ SSB-FOR EXISTING RIGS WIRELESS FM MONITOR FOR ANY RECEIVER, 500 FT RANGE (FOR 1992 SHOUP-KIT CATALOGUE - PLEASE INCLUDE \$.58 STAMPS)

INTRODUCTORY SPECIAL FOR AUGUST & SEPTEMBER WE WILL INCLUDE A FREE INTERNAL AC SUPPLY KIT WITH EACH ORDER OF OUR RX 8040 RECEIVER - A FANTASTIC \$43.00 SAVING

(DON'T FORGET TO REGISTER FOR NOV '92 - RX 8040 DRAWING)



TECHNITRON

AMERICA

3579 GRANDJEAN RD., ROSE CITY, MI 48654 (517) 685-2322

"Shoup Kits Halmarks"

CIRCLE 149 ON READER SERVICE CARD

MAKE CIRCUIT BOARDS THE NEW, EASY WAY



WITH TEC-200 FILM

JUST 3 EASY STEPS:

- Copy circuit pattern on TEC-200 film using any plain paper copier
- Iron film on to copper clad board
- · Peel off film and etch

convenient 8½ x 11 size With Complete Instructions SATISFACTION GUARANTEED

5 Sheets for \$3.95 10 Sheets only \$5.95

add \$1.50 postage NY Res. add sales tax The MEADOWLAKE Corp.

Dept. SE, P.O. Box 497 Northport, New York 11768

QUICK, EASY, & COMPACT

Flash cards "NOVICE thru EXTRA" theory Key words underlined. Over 2000 sets in use! For beginner, OMs, XYLs & kids.

NOVICE \$11.95 TECHNICIAN \$10.95 GENERAL \$ 9.95 \$15.95 ADVANCED-EXTRA

Shipping 1-\$ 3.00

2 or more -\$ 4.00

Order Today! from

VIS STUDY CARDS P.O. BOX 16646

HATTIESBURG, MS 39404 CLUB DISCOUNTS CIRCLE 104 ON READER SERVICE CARD

NEW ONLINE CALL DIRECTORY

Our new HAMCALL service gives you 494,114 + Hams, via your computer. \$29.95 per year — unlimited use!

BUCKMASTER PUBLISHING Route 4, Box 1630 Mineral, VA 23117 703: 894-5777 800: 282-5628

CIRCLE 7 ON READER SERVICE CARD

SURVEILLANCE

COUNTERMEASURES Electronic Devices Miniature Transmitter Kits.. \$29.95 & up Voice Changers, Vehicle Tracking, Touch Tone Decoders, Phone Scramblers, Phone Recording Systems, Bug & Phone Tap Detectors!

CALL IDENTIFIER device . displays callers phone number, stores phone number with date & time of call...\$49.95 & up

FOR CATALOG SEND \$5.00 TO ... P.O. Box 337, Buffalo, NY 14226 (716) 691-3476

PAY TV AND SATELLITE DESCRAMBLING **ALL NEW 1991 EDITION**

1992 edition updates latest circuits, turn-ons, bypasses, bullets, bags, blackciphers, VCII plus, and B-Mac fixes. Only \$15.95. VCII wizzard hacker's bible includes plus. Tells All. \$15.95. Pay TV and Satellite Descrambling VOL.1 (BASICS), 1989, 1991 Editions are all different. \$14.95 each. MDS Handbook \$9.95. Satellite systems under \$600. \$12.95 (52). Any 3/\$29.95 or 5/\$49.95. Scrambling news monthly will keep you up to date on Plus Breaks. \$24.95/ Yr. Special. Everything we have including Video. \$109.95. New Catalog \$1.

Scrambling News, 1552P Hertel Ave., Buffalo, N.Y. 14216 COD's 716-874-2088 Voice/FAX

CIRCLE 36 ON READER SERVICE CARD

Speak To The

World

Amateur Radio

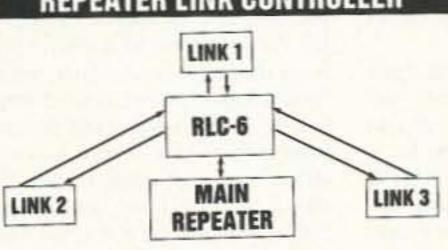
 Language Guide
 Written especially for the ham radio operator
 Hundreds of phrases • Vol. 1—incl. French, Spanish, German, Japanese, Polish • Vol. 2incl. Swedish, Italian, Portuguese, Croatian, Norwegian. Vol. 3—incl. Russian, Danish, Czech, Korean, Hawaiian. ONLY \$10

Send \$10 per vol. in U.S. (outside U.S. \$12.50 per vol.) ROSE, P.O. Box 796, Mundelein, IL 60060-0796

CIRCLE 134 ON READER SERVICE CARD

Sell YOUR used gear in 73 Classifieds . . . Call Sue Colbert 1-800-274-7373

REPEATER LINK CONTROLLER



LINK COMM RLC-6

- ALLOWS 3 HUB OR CHAIN LINKS
- CAN BE INTERFACED TO MOST REPEATER CONTROLLERS
- DIRECT CONNECTION TO S-COMM 5/6 REPEATER CONTROLLERS
- HALF OR FULL DUPLEX LINK
- REQUIRES ONLY 3 LOGIC LINES FOR CONTROL



LINK COMM PO BOX 1071 * BOZEMAN, MT 59771 (406) 587-4085

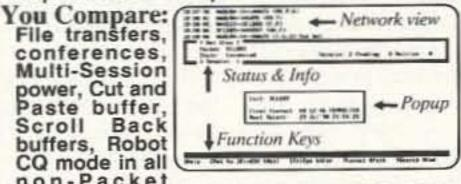
CIRCLE 47 ON READER SERVICE CARD

VISA

GOLD QST

AEA and Kantronics Owners: You need the advanced features in PkGOLD for AEA and KaGOLD for Kantronics. Put away Pakratt, Hostmaster, Lan-Link Acuterm, even TCP/IP. Superior features & performance in all modes.

Multi-Session power, Cut and Paste buffer, Scroll Back buffers, Robot CQ mode in all non-Packet



modes, Logging, Packet and ARQ Quick Connects, Screen blanker, DOS shell, and much more. Requires 8088 to 80486 DOS systems, desk or laptop, 25/43/50 line mode. User selected colors, any serial port, runs in Windows & Desquiew. KaGOLD requires ver 5.0 ROM. PkGOLD runs on any AEA TNC. Easy install, easy to run, powerful features. The install, easy to run, powerful features. The choice of demanding users worldwide.

How to Order: KaGOLD or PkGOLD with Manual, Online Help, Sound Tutor disk, Technical Support, Landline BBS access is only \$79.95, plus \$5 for S&H. CA res add 7.75% sales tax. InterFlex Systems, PO Box 6418, Laguna Niguel, CA 92607-6418. (714) 496-6639. Include your callsign. VISA/MC

CIRCLE 77 ON READER SERVICE CARD

X-BAND TRANSMITTER Miniature (21/4 x 33/4 x

> 1") GaAs microstrip transmitter pro-

vides 10 dBm centered at 10.525 GHz. Integrated microstrip patch antenna eliminates the need for an external antenna. Advanced matching techniques secured good temperature stability with low frequency pulling. Great for long-range testing of radar detectors, calibration of radar receiving equipment, and point-to-point communication links.

Complete Assembled System \$39.00 Parts & Instruction Kit\$29.00

Plus \$2.00 Shipping and Handling

INNOTEK Inc.

P.O. Box 80096, Fort Wayne, IN 46898 (219) 489-1711

Visa · MasterCard · Check · Money Order · COD Money-Back Guarantee

CIRCLE 293 ON READER SERVICE CARD

73 Amateur Radio Today . September, 1992 91

Never Say Die

Continued from page 4

mosexuals do brainlessly dumb things
—I count a lawsuit of amateurs
against amateurs as totally unforgivable—but then to start calling names
when someone objects to their poisoning the amateur radio hobby with their
paranoia almost gets me into writing
something libelous. No, I'm not mad,
just disgusted.

Unless Lambda retracts their lawsuit against the League, repays any expenses they've caused us members, and issues a blanket apology for libeling me, I will put them in my book, as a group, along with K1MAN and KV4FZ as embarrassments to the hobby.

Most of our worst villains are gone. W2OY, W2KR, W1BUD, and W2BIB come immediately to mind. There's a few more that have dropped out of sight, thank heavens. We don't need sewers in amateur radio.

Even Easier Newsletters

When the first practical laptop computer came out in early 1983, I rushed to the nearest Radio Shack and bought one—the first day they were available. That was the trusty old Model 100. It was so useful that I gave some away as gifts, so that others could enjoy the freedom it provided to write just about anywhere.

I've always felt that I had a good deal to do with the conception of the 100. Back in the very early days of microcomputers a Japanese ham, K. Nishi, used to visit me and talk computers and ham radio. I'd already been the first publisher of Byte and was publishing Microcomputing and 73 at the time. I'd been publishing rafts of computer oriented articles in 73 in an "I/O" section. Nishi shared my enthusiasm for these new computers, so he started an I/O magazine in Japan.

On a trip to the US for a computer show Nishi brought me the first LCD calculator I'd seen. It had been released the previous day in Tokyo by Sharp. One look and I saw the future—microcomputers the size of a book, with the screen built into the lid. I described my vision to Nishi—a book-sized computer, complete with an LCD screen, a built-in word processor, BASIC, a modem, and connectors to the telephone line, cassette and disk drives, and a networking bus.

Nishi went to Radio Shack and interested them in the project. Then he went to Kyocera and got them to design the computer itself. He was working with Microsoft at the time, so they did the software development. The result was my dream of a truly portable computer which could be used in one's lap.

The design was a hit. Kyocera made an almost identical unit for NEC, their 8200, and one for Olivetti for European distribution. NEC went Radio Shack a little better by making their unit so more memory could be plugged into one side, greatly expanding its usefulness. They also came out

with a cute (and inexpensive) little printer—fit in a jacket pocket. Radio Shack never seemed to really have much faith in their 100. It was pretty much left to third party firms to supply accessories for it. They did come out with a tiny disk drive—which went with me everywhere, so I could save my work to disk and free up the computer for more work. Added memory modules came from Portable Computing in Seattle, giving me three or four 32K memory banks.

My trusty 100 was in daily use for nine years, going everywhere with me. Oh, I realized that the screen was limiting—only 40 characters across, but it sure was easy to read compared to anything else I could find. Sure, I got carried away by DAK ads now and then and invested in a newer laptop, but after a few days I found myself back using the 100 again.

I set up a simple letterhead in the 100, making it dirt simple to answer my mail. I had no need for a secretary, I did all my own correspondence. A letter doesn't take much longer to type than to dictate, and since I work weird hours—and anywhere I happen to be—this was the perfect answer for me. I'm not into power and prestige, so the home-made letterhead approach reflected my personality perfectly.

Some people collect prestige things. Most of the people who get listed on commissions and committees seem to be in it mostly for the prestige involved. Somehow, when I get on a committee, I soon find that I'm doing all the work. The next thing you know I'm the president. I joined the Peterborough (NH) Chamber of Commerce because I was concerned that the town had no long-range planning. I'd seen what a mess this could lead to with the growth of Nashua and Milford and didn't want that to happen to Our Town (as Peterborough is known). Sure enough, after a couple of years I found myself the president.

I didn't have a lot of success in organizing long-range planning for the town, but I did manage to put a cork on the building of new homes, and I made the Chamber meetings interesting, building the attendance from around 10 to over a hundred.

Now, getting back to laptop computers, my wife is a Macintosh fan. She does her artwork, advertising, newsletters and promotion of her how-to-dance videos (Butterfly Video) all on her Mac. When they brought out their "portable" a couple years ago she bought one immediately. Yes, it's portable, but it's so heavy I had to do most of the carrying for her on our trips.

Then, this year, when Apple announced their new laptop Power-Books, she immediately put in an order for the top of the line, the 170. She's so into the Macs that she went to San Francisco for a Mac show, where she won a PowerBook 100 in one of those business card drawings. She didn't need two of 'em, so I tried out the 100 and quickly discovered

that my old Radio Shack 100 had been replaced.

The Mac 100 is easy to read and moderately easy to use. The old Model 100 was so simple that anyone could master it in 10 minutes. Well, almost anyone. The Mac 100, supported by several inch-thick manuals, is going to take me a long time to really master. But old Never Say Die will prevail. If six-year-old kids can do it, then dammit, so can I.

To give you an idea of the power of this contraption, I've just finished writing a little treatise on repairing our stupid 19th century model educational system. I wrote the whole works on the 100. I then formatted the material in the type of my choice and watched my printer turn out a 44-page book, all ready for printing. I did up a dozen preliminary copies with a photo copier—eleven 11" x 17" pages.

Hey, this is fun! I next did a paper on how to fix the lousy mess in Washington. How to make Congress honest. How to solve the deficit. How to handle the inner-city riots. How to cut down on the bureaucracy and get our civil "servants" into honest work. That printed out in 20 more pages.

I'll redo these pages and add them to my earlier Report to the NH Economic Development Commission. That should bring the whole report to about 380 or so pages. But I just couldn't get over how easy it was to write and get pages ready for printing. This is the answer for small businesses. This is the answer for clubs. This little laptop computer has enormous power. It comes with two meg of RAM memory, but can be expanded to six meg. It has a built-in 20 meg hard drive-expandable to 120 meg. If I keep writing books like this I'm going to need 120 meg. In truth, the 44pager took under 300K of memory. Yet, unlike my old Model 100, I was able to keep this all in one document, and not have to break it up into 32K segments.

The computer automatically numbers the pages. As I get better at using it I'll be able to integrate artwork and photos. I'm not sure what the street price is for the Mac 100, but I'll bet you can get one for well under \$1,000.

If you have anyone in your radio club who knows how to write, urge 'em to get a Mac 100 and get cracking on a club newsletter. It's easy and fun—and it'll help attract more members and get everyone more involved with the club activities. Has anyone ever seen a strong ham club without a newsletter?

If I wasn't so busy with my own work I'd be out looking for contract work to do. I know some people who are doing this with considerable success—all based on doing desktop publishing with the Mac. They're doing newsletters, books, promotions and so on.

A few years ago the ex-wife of an old ham friend of mine bought what was then the state-of-the-art in computer typesetters. She set it up in her New York apartment closet and start-

ed writing books—mostly on contract.

She did very well at it, but the investment at that time was substantial for the equipment—and a good deal of paste-up was still needed.

Now, for under a twentieth of what it cost her, you can get a Mac Power-Book, an Apple LaserWriter printer, and that's all you need. You do the typesetting, layout and paste-up all on the little laptop computer. Then you plug in the printer and minutes later you've got a book.

Ocops, you find a typo on page 27!

Big deal. You go to page 27, make the correction, and print a new page 27. If you decide to add a chapter or paragraph, the whole document automatically repaginates for you. You can even call a miniature version of the pages to your screen and see how they look, two at a time.

By the way, if you can't wait for me to get my book out on how to get America going again, you can get a dump from the 73 BBS. It's a 300+ page book, so this is going to take some time.

Millions of New Hams!

Old-timers will go ballistic over the whole idea of opening up amateur radio to not just a few hundred kids, as we've done lately, but to millions. Lordy, it'll be worse than CBI Well, maybe—if we manage to recruit millions of Southern truck driver kids. Now look here you old turkeys, we have some 95% of our allotted frequencies going begging for activity. No, I just counted it all up and we're actually using far less than one percent of our allotted frequencies for which ham gear is readily available or can be simply built.

Sure, if everyone wants to pile up on a few channels on 20m phone, it's a mess. But way down in the lower reaches of the band it's almost wide open, with a few computer-wielding adventurers going at high speed CW with only their exciters and dipoles or even verticals, working all kinds of DX. QRM? Har-de-har.

Look, you old buzzards, stop your lousy whining and griping and take some interest in something other than yourself. Your country is hurting. Millions of people are in poverty. Millions more are out of work. Well, we now have a darned good idea of why all this has happened-and we know what to do to keep it from continuing. When I say "we" know, I mean that I do, and if you've been reading my editorials, you also have a good idea of what's gone wrong. And it's got almost nothing whatever to do with all that garbage the politicians have been serving up. We don't need to pour more money into the ghettos and expand welfare, we need to attack the whole problem at its roots-and that's where amateur radio will fit in.

Yes, I hear you old bustards (that's a bird, not a misspelling), and you're not always agreeing with me. Sure, if you did agree with me you'd be right and you'd be making some use of your lives outside of filling 75m with

puerile prattle. You'd be elmering newcomers instead of trying your best to
make their lives miserable. In case
you don't know it, the no-code newcomers are the best thing that's hit
amateur radio in 30 years. They're active. They're enthusiastic. They're actually doing things. And, they're buying
equipment like there's no tomorrow,
according to our advertisers in Radio
Fun. This buying splurge is just in time
to help the sagging Japanese economy, which has been in a tail spin recently.

As I've been doing my research for my reports to the New Hampshire Economic Development Commission, I've run into some absolutely amazing things. Suddenly, the other day, the pieces fit together and I could see what's happened-where things have gone so terribly wrong. As I explained in my July editorial, we need to add reschool education to our day-care centers so kids will build the brain networks it takes to read and work on long-term projects. I've proposed a total change in our whole educational system which will not just help America get out of last place in the developed world, but will put us firmly in first place.

As you would know, if you read much, America spends more on education and ends up with stupider kids than just about any developed country. We're also spending far more on health care and getting distressingly poorer results.

If we're able to break this losing streak by changing our educational system along the lines I'm proposing, we'll at least have kids who can learn and who are eager to learn. If we institute the eight-year course in the fundamentals (notice that word starts with the key-fun) of electronics, communications and computers, we'll get millions of kids interested in hamming. I can hardly wait to hear what you old curmudgeons will have to say when our bands start filling up with 8-yearold kids, all talking about the latest digital processing kits they've assembled and how to modify them-and how they're setting up a digital communications network on 10 GHz and bringing out nodes on 2m. It's tough enough trying to deal with 8-year-olds, but when they know far more about technology than you, what then? The historic ham response to that problem has been to exclude the kids from our nets and spend our time bad-mouthing them. Damned wise-assed space cadets.

When I was a kid I used to listen to the old-timer nets on 75m, with most of 'em sporting two-letter calls, and hear 'em ignoring any youngsters who dared to break into their QSOs. W1ZE, Irving Vermillia, on Cape Cod, with his AM kilowatt and loudly ticking alarm clock up next to his mike; W2KR, Mort Kahn, on Long Island; Roland W1ANA, Bill (and Olga) W1IF. Of course that was back before VFOs had been invented and everyone was rock-bound. No kid was dumb enough to buy a crystal for any of the old-timer

net frequencies. Crystals were made by Bliley and they cost around \$70 in today's dollarettes, so we didn't have more than one or two.

Unless we want to see our country falling even further behind in technology, we've got to radically change our educational system and get kids interested in science and engineering. And that's going to mean the sprouting of thousands of school radio clubs and the invasion of our bands by kids. I only hope I live long enough to see and enjoy it.

These kids, being smarter than we are, will not all try to get on 20m phone at the same time and spend their lives cursing each other; they'll head for our microwave frontiers, where there are wide-open spaces. When I look at today's synthesized rigs and computer technology giving us inexpensive RTTY, high speed CW, packet, and so on-and then I compare that to the crystal-controlled rigs we used to build in the 1930s-I wonder what the ham rig of 2050 can possibly look like. I'll never know. I'm doing all I can to try and hold on and see the year 2000.

Well, we know ICs are going to get smaller. Our HTs will shrink. They'll be multiband. They'll let us call any ham in the world selectively. They'll automatically translate from any language for us. They'll store and forward messages, in case we're busy. Well, all that's within the bounds of our current technologies, so they'll probably come to pass. We'll sure be glad our microwave bands didn't get taken away, as they'll be the work-horse bands in the future.

Millions of kids will bring a whole new life to amateur radio. The old-timers who are spending their declining years venting their frustrations on 75m will soon be gone. I hope someone will make tapes of how things are now and put them away so the hams of 2050 will be able to play them and see how things were just 60 years ago. I know I wish we'd had tape recorders 60 years ago so I could have preserved the ham world of the 1930s.

There's always the posibility that I'll fail in my efforts to get American education changed—that the teacher's unions, civil service unions, bureaucrats and other protectors of the status quo—will win and preserve our costly, badly flawed educational system. In that case we won't have to worry about the kids invading amateur radio.

Want To Make Millions?

If I hadn't already helped a few hundred people make millions, you might just pass my little headline off as more hot air from New Hampshire. Well, maybe. But my record of calling the shots is pretty good—just pick up some issues of 73 from 10, 20 and 30 years ago and see how far off my predictions have been. While tens of thousands of my readers have nodded condescendingly over my editorials, a few have paid attention and hit the jackpot.

Okay, outside of my normal self congratulation, what have I got for you. Well, I got to thinking about this coming digital radio stuff. With up to six separate stations on each channel, they're going to need some system to help listeners know what's playing where and when. No problem. All we need to do is send some sub-sonic signals along with the sound and have an LCD screen at the receiver read out the information.

Heck, we don't even have to wait for digital radio to do this. If I had a workshop and the time I'd see what I could do with sending the digital data via phase shifting the carrier a few hertz. The received information would be stored in a memory chip and displayed on the LCD screen. This could show the station call letters-helpful when you're tuning-and information on what's playing, the performer, composer, and so on. This would be a good medium for program schedules, call-in numbers and even some brief commercials. Of course my favorite would be the record number of what's playing so the listeners could call an 800 number and order the music being played.

Back in the early RTTY days, when we had to make all our own equipment, we made our tuned circuits for 2125 and 2975 Hz out of two coupled speaker output transformers. The circuit was designed by John William W2BFD, who did most of the early RTTY design work. He and I also experimented with the 90 and 150 Hz filters out of the old ARN-7 glide-path receivers. Much to our amazement we were able to get them to work just fine at the standard 60 wpm RTTY speed. This wasn't frequency shift as much as phase shift. With today's chips I'll bet the phase shift could be cut down to a few hertz. You'd never hear it.

Of course with FM the data could be put on a subcarrier so it wouldn't be heard. And with digital radio we'd just use one narrow channel for the data. Well, we could widen it a bit and send fax newsletters as well as program information.

I'd hoped that hams would develop the concept and use it on our ham bands. I'd love to tune 20m and see the call of every station as I tune past. DX stations could even include QSL information. One of these days someone is going to decide to give it a try and probably end up with a business the size of Apple or Microsoft. Once it gets going every radio station in the world will be using it and every radio made will have the readout built in.

The next step is obvious—a small computer built into the receiver to check out the call letters being received and let you know when a new country turns up. Or you could have your receiver look for stations you want to reach. That would be a great accessory for contests, automatically hunting up and down the bands for stations you need to get extra points.

Let's see now, if I come up with the system and license it for a royalty of a buck a radio, I'd make millions. But darn it, I'm retired these days, so I don't have the time. You do it.

The American Holy War

In my book I'm asking all Americans to declare war—a holy war—a fundamentalist war—against socialism. Sure, we beat the heck out of socialism in the USSR and Eastern Europe. We've even beat it in Vietnam, if you read the recent article by P.J. O'Rourke on his visit there in Rolling Stone. The one place we haven't beat socialism—the one place it's going the strongest in the world and devastating the country in the process—is right here in America. That's right, here in our US of A.

It was socialism that destroyed Great Britain and it's socialism that is at the heart of what's killing America. How did this pernicious anti-God, anti-life religion get such a powerful hold on the world—and even on America? And how can we fight such a well inculcated religion?

God? Religion? Yep, let me explain.

A religion is defined as a belief upheld or pursued with zeal and devotion.

Well, that's what we have here.

Getting Fundamental

Religious fundamentalism is causing wars all around the world. Perhaps
it's time for us to take a close look at
the fundamentals of life and start fighting for them here in America. So let's
take a close look at what we've been
doing and how it fits in with the most
basic laws of nature. Will you be offended if I suggest that the laws of nature are the laws of God?

Okay, what is the most fundamental law for all living things? What is the most basic law of all? It's staying alive, right? Unless we're really screwed up, we'll fight the hardest of all to stay alive. Indeed, this is basic rule number one. This one is built right into the genetic pattern of every living thing. This built-in law also causes us an enormous amount of trouble, it being at the heart of all our mental illnesses and aberrant behavior. That's one of the problems that always crops up when you have a law which is enforced, no matter how unreasonable the enforcement. This is a law which helps to kill us. That's a strange dichotomy and may be difficult to grasp, but it's logical.

If self-preservation is rule one, what's rule two? The preservation of yourself through your offspring. That's why we have love, lust, and all those other great-feeling things we think about, talk about, and sing about. We're talking a very, very basic law of nature. I hope you'll agree that this qualifies as rule two. This is the rule which we feel driving us every day. This has to do with bikinis, deoderant soap, tight jeans and so on. It also leads to the concept of the survival of the fittest, which we might consider as rule three and the result of rules one and two.

The reason even the smallest of boys tend to fight is in preparation for later life when they are going to have

PERFORMANCE AND VALUE WITHOUT COMPROMISE

KRP-5000 REPEATER

2 METERS-220-440

Word is spreading fast-Nothing matches the KRP-5000

for total performance and value. Not GE, not even Motorola."

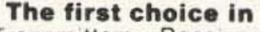
RF performance really counts in tough repeater environments, so the KRP-5000 receiver gives you 7 helical resonators, 12 poles of IF filtering, and a precise Schmitt trigger squelch with automatic threshold switching. The transmitter gives you clean TMOS FET power

Enjoy high performance operation with remote programmabilautopatch, reverse autopatch, 200 number autodial, remote squelch setting status inputs. control outputs, and heldprogrammable Morse messages

Call or write for the full performance story the super value prices

Micro Control Specialties 23 Elm Park, Groveland, MA 01834 (508) 372-3442

FAX: (508) 373-7304



Transmitters - Receivers Repeaters Repeater Controllers Power Amplifiers Voice Mail Systems

ity sequential tone paging

KRP-5000 Repeater shown with PA-100 Amplifier

CIRCLE 144 ON READER SERVICE CARD

- Packet Radio -Portable & Affordable!



- **★ Simple Installation**
- * No External Power
- ★ Smart Dog™ Timer
- ★ Perfect For Portable
- * Assembled & Tested
- ★ VHF, UHF, HF (10M)

Whether you're an experienced packeteer or a newcomer wanting to explore packet for the first time, this is what you've been waiting for! Thanks to a breakthrough in digital signal processing, we have developed a tiny, full-featured, packet modem at an unprecedented low price. The BayPac Model BP-1 transforms your PC-compatible

Made in U.S.A.


computer into a powerful Packet TNC, capable of supporting sophisticated features like digipeating, file transfers, and remote terminal access. NOW is the time for YOU to join the PACKET REVOLUTION!





400 Daily Lane P.O. Box 5210 Grants Pass, OR 97527

1-800-8BAYPAC



CIRCLE 269 ON READER SERVICE CARD

to fight for the choicest girls. It's genetic. Men fight off other men to ensure the survival of their offspring. Women build nests. This survival of the life forms best adapted to winning the battle to propagate has resulted in the survivors we see around us today.

Now let's look at that survival of the fittest concept and think about it. This is where socialism comes in and screws things up. Socialism has as a basic concept the protection of the weak. We see it in welfare payments. We see it in our non-profit institutions. We have hearts. We've been taught to try and go against nature. We see our whole government working on this fundamental basis.

Did democracy win against socialism in Europe? Of course not! It was capitalism that won. Capitalism is the epitome of the survival of the fittest. Socialism is the opposite-to help the weak to survive. Adam Smith's The Wealth Of Nations, written around 200 years ago, describes how capitalism works with an "invisible hand." It ties in closely with rule one, self-preservation. It also ties in with rule two, survival of your genes. No wonder capitalism is winning!

Capitalism is winning everywhere it's permitted. Hong Kong and Singapore are capitalist societies and enormously successful. Neither are democratic, by the way. Vietnam is emerging from the chaos of its war at a record pace because capitalism is going strong there. Capitalism is doing pretty well here in America. It's the socialist systems we still have in place that are making us sick.

Just take a look at our biggest social works-our public schools, the post office, the government bureaucracies, welfare, unemployment benefits, social security and so on. There isn't one single thing that the socialist approach can do that the capitalist approach can't do better and cheaper.

Our public schools cost more than double what our private schools do and provide a lousier educational product. We have teacher's unions to help protect the jobs of incompetent teachers who are making a mess of our kids. Every study of the post office has shown that if the service was allowed to go private we'd get far better service at a fraction of the cost. Well, the same thing holds for virtually every governmentcontrolled service we enjoy.

We know what a cesspool the whole welfare system is. Right here in Peterborough we have people on welfare. I've had employees quit so they could go on welfare. They didn't get as much money, but they never had to work again. One of my employees has a friend who does social work. One of her cases is a 22-year-old woman with two kids. She hasn't worked in years. New Hampshire provides her with an apartment; it provides day care for the older child. None of your economy day care, mind you, we're talking \$90-a-week day care. Plus the state spends \$100 a week to provide taxi service to take the kid to the day care center and drive him back. Plus she gets food stamps.

This woman has no marketable skills, nor is she being encouraged to

develop any. She's supposed to be getting advice from a social worker, but she's refused to talk with the worker. No one knows how screwed up her younger baby is getting at the hands of this mother.

I wish this was just an anomaly, but the more you read, the more exposés you see on TV, the more you know that something is fundamentally wrong in America. What was it about not screwing with Mother Nature? Well, we may have hundreds of millions of people who believe in the Koran, and hundreds of millions more who believe in the Bible, and more believing in the Baghavad Gita, and so on, but when I look for the hand of God, I see it in the fundamental rules of life. I see it clearly waving us on with rule one: self-preservation. With rule two: Continue your life through your children. And I see capitalism in harmony with these dynamics and socialism fighting them-fighting God's will. So that's why I'm preaching fundamentalism. I'm not talking worship or spiritualism. I'm not talking mystical belief. I'm not talking churches and ritual. I'm not talking voodoo or reincarnation. I'm talking the rules which we all can see, feel and experience. I'm talking the rules which make sense.

Are there any more self-evident rules? You bet, it's just that they aren't as all-powerful as number one and two. Our love and protection of family comes under number two. But beyond that we feel a kinship for our extended familyour group. We find there are times when belonging to a group definitely helps with self-preservation. I'm not sure this is a genetic rule. It may be a pragmatic one, but it's one we learn even if it isn't genetic. Like the other rules, this one gets us into all sorts of trouble. You can see it going berserk in Yugoslavia, Czechoslovakia, Northern Ireland, India, Sri Lanka, Timor, Ethiopia, Sudan, and so on. It's doing fairly well here in America, helping keep the blacks, whites and Hispanics at odds.

Yes, we do need government. We just don't need anywhere near as much government. Most of what the government is doing-or perhaps trying to do, but failing-could be done for a fraction of the cost and done infinitely better if we could reject the socialist mind set.

What would our government be like if it was run like a business? Suppose inefficient and arrogant workers could be fired as they are in most for-profit businesses? Yes, we'd have to change our educational system so people would have the skills they need to do the work efficiently. Well, if we can get the government to stop forcing us under penalty of law to send our kids to public institutions, we'd have people with the needed skills and the enthusiasm to use them.

We've made teaching such a lousy profession that it's mainly the poorest students who go for it-the people who don't feel qualified to compete in the capitalist world. And who teaches the next generation of teachers? The lowest 20% of the previous generation. It's no wonder we're spending the most of any developed country on education and

getting the worst results. Why, it's almost enough to make a person think.

Is There An Escape?

Sure there is, but it means war. We civilians just barely outnumber the socialists in America. By the time you add up everyone sucking on the public teat-teachers, postal workers, state and federal civil servants, social workers, school administrators, our labor unions, and the military, you can see why we're paying such high taxes and getting so little for it. Nothing is working well. We're up to here in drugs, in crime, prison problems, clogged courts, welfare, homelessness, riots, failed banks, failed loans, unemployment, lousy sewers, air we can see, polluted water, dying oceans, and so on.

Now, are we game to start fighting back? Have we had enough yet? Or is it hopeless and we should just keep our heads down and avoid trouble as best we can? How many of us are "mad as hell" yet?

Yes, I'm preaching revolution. I'm preaching war. No, not with guns and Molotov Cocktails, I'm talking about fighting first at the state level. I'm talking running for the state legislature and changing your state. I'm talking getting people who will bring change to Washington with a mandate to abolish compulsory education. Once they do that and private schools can compete with public schools, we'll see capitalism take over.

Once a private mail service is permitted the US Mule will blow away, just as Parcel Post has been decimated by UPS. Let's privatize everything we can think of. Let's get bids from private companies to run our prisons, car licensing, and so on.

If we can get education out from under the socialist system we won't need government jobs to take care of underachievers.

The best part is that we should be able to cut the costs of government by around 75% and cut our taxes significantly.

The Choir?

Not quite! With hams tending to be introverts, I'm not preaching to the choir this time. But then, I guess I never have. It took me years to get across the concept of no-code—which is still being angrily fought by far too many of you. Now I want you to become activists and help save our country from the ravages of socialism.

Of course I did have some success in getting hams to go for repeaters. Oh, I got a lot of angry letters at first. But then I got them when I pushed SSB in the late '50s. Damned Donald Duck talk. I've never let angry letters stop me.

It looks to me as if capitalism is an idea whose time has come. It's in line with nature. It's in line with God's rules. We're paying the penalty for fighting Mother Nature—and it's a stiff one. It would be nice if you could talk up revolution on the air, but I know how difficult it is to break the habits of a lifetime—and in our case that's a habit of never saying anything remotely smacking of

thinking over the air. Duuh, the handle here is and so on. Well, perhaps the RTTY and packet chaps will pick up the flag and run with it. Those are our main refuges for intelligent communications. I hope the RTTYers and packeteers won't be too angry at me for letting that cat out of the bag. They've been depending on secrecy to keep their intelligent communications preserve isolated.

The Solutions

In my editorials over the last few years I've tackled many of the problems besetting America (and much of the world, for that matter). I've proposed some fairly simple solutions to miseries such as our inexcusable education system, drugs, high prison costs, the inner city riots, cleaning up the horrible mess we've let Congress get in, the deficit, our bloated government (both state and federal), eliminating college tuition, cutting education costs by around 30%, and so on. As a member of the New Hampshire Economic Development Commission I did further research on these problems and put that together with my past ideas and presented the whole works as my report to the Commission. Urged on by friends (yes, I have a few), I've put the report into book form which I'll be distributing in New Hampshire.

My solutions may not be the best, but they all seem practical and to do what's needed—and most of them aren't all that difficult to implement. We're in a time when everyone seems stunned by the problems and few people are even thinking in terms of solutions. Well, most of our problems have been solved somewhere in the world before, so it's more a question of finding these solutions and applying them here.

With the exception of Barry Goldwater, no hams have done much in politics, so I'm not sure how much of an action base the readers of 73 will make. We know the problems-we have some practical solutions-now what do we do? The sorry fact is that the fox is guarding the hen house. Trying to convince politicians that capitalism is better than socialism calls for a leap of faith few will be able to manage. We've got several politicians on the Commission and I know how deeply ingrained the whole socialist manifesto is with most of them. Private schools? Oh, my God! Get welfare people interested in working? Oh, I forgot to mention, the New Hampshire welfare people put in cable TV for that 22-year old woman so she'd be able to watch more than just the four major channels during her long, empty days sitting at home. That costs \$75 to have installed and I forget how much a month. I hope they're paying extra so she can have the movie channels. And you may be sure that this same outrageous nonsense is going on where you live and that you are paying for it. That comes out of (a) the 25% of your pay you never even see, (b) the other hidden taxes like those on business which make you pay more for products, and (c) the government is borrowing from you to fund the deficit. And that's money



QSL of the Month

To enter your QSL, mail it in an envelope to 73, Wayne Green Inc., 70 Route 202-N, Peterborough, NH 03458. Attn: QSL of the Month. Winners receive a one-year subscription (or extension) to 73. Entries not in envelopes cannot be accepted.

you'll have to work for years to repay. Are you upset yet? What does it take?

Another person I know well has a sister who worked for the post office for a year and a half and then got a phony letter from a doctor saying that she was suffering from stress. She was put on 2/3rds pay and retired at 22. She's been happily living on this for the last 20 years, getting full postal worker medical and retirement benefits, and with no income taxes.

There are endless examples like this-and these are the people who are going to fight any changes in the system. We're supporting these leeches. We're working hard to support them. We have to make do with old worn-out things-buy a cheaper car or rent an apartment instead of buying a homesend our kids to public school instead of a private school, thereby doing them irreparable harm-all so a welfare mother won't have to learn to type and get a job doing data input. It makes you proud to be an American. It makes you want to re-elect the lousy ba . . . er . . . chaps who've been doing this to you, right?

With both the Democrats and the Republicans talking more taxes and neither one talking change, it's no wonder
so many Americans are fed up. And the
challengers to the congressional seats
aren't promising anything different. Most
of them are career politicians and will be
the same as the present crew. Any fear
of not being re-elected will immobilize
them when it comes to making changes
which the postal, civil service or educational unions oppose.

So, as Pogo said, "We've met the enemy, and the enemy is us." We just don't care enough about having our money taken from us. We don't care about the way they waste it. We don't care that we're being screwed. Oh, I suppose we care—a little—but not enough to take time from hamming, watching ball games or having a beer to actually try and do anything about it.

One thing is certain, we can fight nature for a while, but eventually nature will win. The sooner we stop fighting against nature and start fighting for her, the sooner our quality of life as a country will start improving. God has been speaking, but not many have been listening.

Permission is granted to photocopy this editorial and send it to anyone you want to aggravate.

Please advise.

IEEE Screws Up

Alert reader KD5LV sent me a clipping from the June 22nd Electronic Engineering Times with a report that the IEEE has issued a position paper saying, "There is no scientific evidence for the alleged link of police radar with cancer."

Why does this remind me of the tobacco companies and their endless bunch of paid scientists who testified that they could see no link between smoking and cancer? And we saw the same baloney with asbestos. We're also seeing the same stuff with power companies paying scientists to testify that their magnetic fields can't be causing cancer, leukemia in children, miscarriages and so on.

Well, I have a stack of scientific papers about a foot high which back up the danger of magnetic fields and the incidents of cancer in police officers due to their radar units. 60 Minutes recently aired a segment on this. Not that they're always right, but this time they did their homework pretty well.

One of the key research scientists in this field is Ross Adey K6UI, who has given some interesting talks at ham conventions. There are even some videos available—you might try seeing if the ARRL has some for loan to your club.

Shame on the IEEE for this sellout of their members. Oddly enough, the founder of the IRE (now the IEEE) was a good friend of mine. He lived a couple blocks away in Brooklyn and was good friends with my grand parents, so we visited him often. When he died I inherited a huge stack of original patents for early radio devices. I donated them to the IEEE.

We've got enough problems with career politicians who will sell any public interest out for campaign funds without our engineering societies buckling under to special interests.

SPECIAL EVENTS

Ham Doings Around the World

ANNOUNCEMENTS

GRENADA, MS The Grenada Lake ARC conducts VE Exams the 2nd Sat. of each month at 9 AM, at the Bank of Mississippi, downtown Grenada, in the upstairs Conference Room. Please use rear entrance. Directions: From I-55 and Miss. 8, go east into town to the second red light (US 51 and Miss. 8). Turn left, go to second light, turn right. The bank will be on the left about 3/4 mile. Talk-in on 146.700 (-600) rptr. You will need to bring a photo ID, your original FCC license, and a photocopy of it; your original CSCEs and photocopy, and the \$5.40 fee. FCC 610s will be available. Walk-ins welcome. No Pre-registration necessary. Contact: Paul Wood N5UHW, (601) 227-2034; Bill Hunt AB5FI, (601) 227-1047; or Bill Barbee AA5ZR, (601) 226-4014.

SEPT 6

BURLINGTON, IA The Iowa-Illinois ARC Inc. will host Burlington Hamfest '92 from 7:30 AM-3 PM at the Iowa Nat'l Guard Armory, Summer St. Rd. (across from Burlington Municipal Airport). VEC Exams (bring photo ID and photocopy of signed license). Forums. Flights in Amateur Electronic Supply's Starship airplane mobile. Admission S4, children under 12 admitted free with an adult. Tailgaters \$3 additional admission per space. Inside vendors, \$6 per table plus admission fee. AC power limited. Set-up at 6 AM. Talk-in on 146.79 (146.19 input) WØLAC rptr., and 146.52 simplex. New and used dealers and computer stuff. Contact Chuck Gysi N2DUP, Burlington Hamfest '92, P.O. Box 974, Burlington IA 52601-0974, or call (319) 752-3000.

SEPT 12

County R.A.C.E.S. Assn., Inc., will host Hamfest 92 at the County Fairgrounds in Ballston Spa NY, rain or shine. Directions: Interstate Route 87 to Exit 12; follow orange and white hamfest signs. Set-up Fri. from 7 PM-8:30 PM. Limited camping w/hookup Fri. night, \$15 plus tax. Admission \$4 per person (includes 1 tailgate spot). Inside tables \$5 ea, first come, first served (we encourage pre-payment). New and used equipment. Talk-in on WA2UMX rptrs., 146.40/147.00 and 147.84/24. Contact N2FEP, P.O. Box 41, Rock City Falls NY 12863.

DALTON, GA The Dalton ARC will hold the Dalton Trade/Swap Day at Praters Mill on GA Hwy #2, 7 miles north of Dalton. Bring your own tables, chairs, tailgates, etc. Free admission. Members of DARC will be on site Fri. eve. for early arrivals (RVs, campers, etc.). Come as early as you wish and stay as late as you wish. No reservations. Talk-in on 145.230-, 443.000+ PL 203.5. For info call KB4MJW @ (706) 226-2583 anytime.

Lake ARC will sponsor the 10th Annual

Bogue Creek Festival at Duck Hill Community House, next door to the Post Office in Duck Hill MS, from 8 AM-12 PM local CDT. Bring your own swap tables. Walk-in VE Exams at 1 PM; bring original and copy of FCC license, original and copy of any CSCEs, a photo ID and \$5.40. Talk-in on 146.700 (-600). SE Station N5UHW will be in operation. Contact Paul E. Wood N5UHW, P.O. Box 292, Duck Hill MS 38925-0292. Tel. (601) 565-7286.

ELMHURST, IL The 40th annual Convention of W9DXCC will be sponsored by the Northern Illinois DX Assn. (NIDXA). W9DXCC membership includes every holder of DXCC in the 9th call area—about 7,800 active DXers. The program will include talks on recent DXpeditions, new and effective equipment and techniques, DX packet cluster, station aids, etc. For info, contact NIDXA, P.O. Box 519, Elmhurst IL 60126.

ERIE, PA The Radio Assn. of Erie will host Erie Hamfest '92 at Rainbow Gardens, adjacent to Presque Isle State Park, from 8 AM-2 PM. ARRL sanctioned. There will be VE Exams at 8 AM at Room 107, Villa Maria Campus, 2551 W. 8th St. Admission \$4. 12' tables \$8. No tailgating. Talk-in on 146.01/61. For info, contact Tom McClain N3HPR, 3954 Solar Dr., Erie PA 16506. Tel. (814) 833-1640.

LAPORTE, IN The LaPorte ARC Fall Hamfest will be held at LaPorte County Fairgrounds, State Rd. 2 West. Admission S4. Tailgating free. Tables \$5 each. Talk-in on 146.520. For tables and info contact Tom Lewis KA9ZUM, c/o LPARC, P.O. Box 30, LaPorte IN 46350. Tel. (219) 362-6848.

UNIONTOWN, PA The Uniontown ARC will hold their 43rd Annual Gabfest on the Club grounds on Old Pittsburgh Rd., just off route 51 and the 119 by-pass. Talk-in on 147.045/.645 and 145.17/144.57. Contact U.A.R.C., c/o John Cermak WB3DOD, P.O. Box 433, Republic PA 15474. Tel. (412) 246-2870.

SEPT 13

FINDLAY, OHThe Findlay Radio Club, Inc. will hold its 50th annual Hamfest at the Hancock County Fairgrounds, East Sandusky at Fishlock, in Findlay OH. Advance tickets \$4 ea., \$5 at the gate. Reserved tables \$12 for the first (includes admission for 1) and \$8 for each additional table. Make check payable to Findlay Radio Club, Inc. and send with SASE to FRC Tables, Box 587, Findlay OH 45839.

JOLIET, IL The Bolingbrook ARS will host Hamfest '92 and Computer Fair at the Inwood Rec. Center, 3000 W. Jefferson St., Joliet IL, starting at 6 AM. Gymnasium opens 8 AM Sun. Dealer set-up Sat. 6PM-8 PM; Sun. 5 AM. Overnight parking, no hookups. Advance tickets \$4, \$5 at the gate. Reserved dealer tables indoors, \$10. Reserved Flea Market tables indoors, \$6.

Listings are free of charge as space permits. Please send us your Special Event two months in advance of the issue you want it to appear in. For example, if you want it to appear in the January issue, we should receive it by October 31. Provide a clear, concise summary of the essential details about your Special Event. Check Special Events in message Area #11 on our BBS (603-924-9343). for listings that were too late to get into publication.

Any remaining indoor space will be available on a first-come first-served basis. VE Exams, walk-ins welcome. Bring original license and photocopy, ID and photo ID, plus test fee. Novice tests free. Talk-in on 147.33 +0.6, 224.54 -1.6, 146.82 -0.6 MHz. For info call (708) 759-7005. To reserve tickets, mail your check and SAE to Bolingbrook Amateur Radio Society, P.O. Box 1009, Bolingbrook IL 60440. To reserve tables, write to BARS, P.O. Box 1009, Bolingbrook IL 60440. Tel. (708) 759-7005.

SOUTH DARTMOUTH, MA The South Eastern Mass ARA will hold its 5th annual Hamfest/Flea Market from 8 AM-3 PM at the Club grounds, 54 Donald St., South Dartmouth MA. Admission \$2. Tables \$8 in advance, \$10 at the door. Talk-in on 147.00/.60 and 145.49/144.89. Contact Michael Enos, P.O. Box 79604, North Dartmouth MA 02747.

SEPT 19

will hold the 4th annual Fall Foliage Hamfest/Fleamarket inside the Nat'l Guard Armory in Berlin VT. Directions: Exit 7 I-89, turn left at third set of lights. Admission \$2. Tailgating \$4. Inside tables \$6 in advance, \$8 at the door. For table reservations and info, contact *Tom Girardi WA1YNU*, P.O. Box 53, Plainfield VT 05667. Tel. (802) 426-3789. ARRL VE Exams at 1 PM. Talkin on 146.625 W1BD rptr.

CALGARY, ALBERTA, CANADA The 7th annual Calgary Ham Radio Flea Market, sponsored by the Novatel ARC, will be held from 0900Z-1200Z at the Parkhill Community Centre, 4013 Stanley Rd. SW, Calgary, Alberta. Admission \$3. Tables \$3. Talk-in on VE6NRC 146.76 and 146.52 simplex. To reserve a table, send your name, callsign and \$3.00 for each table you would like, to Novatel Amateur Radio Club, 208 Canterbury Pl. SW, Calgary, Alberta, Canada T2W 1P4.

FRANKLIN, PA The Fort Venango Mike & Key Club will hold a Ham Auction-Fest at the Venengo County 4-H Fairgrounds, Route 62 between Polk and Franklin PA. Free parking. Gates open at 8 AM. Auction begins at 10 AM. Admission \$2/person, children 12 and under admitted free. Limited indoor flea market spaces \$5 ea., bring your own tables. Talk-in on 147.12+, 145.23- and 145.19-. Contact Jim Clinefelter N3BAT, (814) 437-1781; or Bruno Wolozyn K3MHB, (814) 677-8694. Or write to Fort Venango Mike & Key Club, RD #1, P.O. Box 591, Cranberry PA 16319.

SEPT 19-20

MILTON-FREEWATER, OR The 46th annual W7DP Hamfest, sponsored by the Walla Walla Valley ARC, will be held from 8 AM-5 PM at the Community Bldg. in Milton-Freewater. Registration/Admission is FREE. Swap tables (radio gear only, please) are \$5. XYL activities. Potluck. AR-

RL Section Meeting. For VE Exams on Sun. afternoon, bring photo ID, a copy of your license, and \$5.40. Talk-in on the 147.28/.88 rptr. Contact Carl Elsner N7PVW, 223 W. Chestnut, Walla Walla WA 99362. Tel. (509) 522-1270.

PEORIA, IL. The Peoria Area ARC will sponsor SUPERFEST 92, its 33rd annual Hamfest, at Exposition Gardens, Northmoor and University. Free parking, wheelchair accessible. Overnight camping. Flea Market opens at 6 AM. Commercial bldgs. open at 8 AM. Admission is \$5 for the weekend. Forums. Manufacturer Reps. Ladies activities on Sat. VE Exams Sun. For info. contact PAARC, P.O. Box 3508, Peoria IL 61612-3508, or call the Club answering machine at (309) 685-6698.

VIRGINIA BEACH, VA Tidewater Radio Conventions, Inc. will hold the 17th annual Virginia Beach Hamfest/Computer Fair in the Virginia Beach Pavilion and Convention Center Sat. from 9 AM-5 PM; Sun. 9 AM-4 PM. Free parking at the doors. Admission \$5 in advance, \$6 at the door (good for both days). The Radisson Hotel is next door to the Pavillion, and the Atlantic Ocean is within walking distance. Gordon West WB6NOA will be the featured speaker. Exhibitors and dealers, contact Lewis Steingold W4BLO, (804) 486-3800. For tickets and info contact Manny Steiner K4DOR, 3512 Olympia Ln., Va. Beach VA 23452. Tel. (804) 340-6105.

SEPT 20

ADRIAN, MI The Adrian ARC will hold its 20th annual Hamfest/Computer Show at the Lenawee County Fair Grounds, North Dean St., Adrian MI, from 8 AM-2 PM. Tickets \$3 in advance, \$4 at the gate. VE Exams, inside Table Sales, outside Trunk Sales. Talk-in on 145.370. For reservations and info, contact Dennis Boydston, 2383 E. Clearview Dr., Adrian MI 49221. Tel. (517) 265-8054 after 4 PM EDT.

BEACH HAVEN, PA The Columbia-Montour ARC will hold its 2nd annual Hamfest/Computer/Electronic Fleamarket at the Beach Haven Carnival Grounds, north of Berwick PA, on RT 11 near the Susquehanna steam electric plant, beginning at 8 AM. Breakfast at 6 AM. General admission \$3, XYL and kids under 16 admitted free. Tailgating \$1 per 8' space plus general admission. Talk-in on 147.225 or 146.52. Vendors: for info call Dave WC3A, (717) 752-6851.

CAMBRIDGE, MA The MIT Electronics Research Soc., the MIT Radio Soc., and the Harvard Wireless Club will hold a Flea Market from 9 AM-2 PM at Albany and Main St. Free off-street parking. Admission \$2. Covered tailgate area. Sellers spaces \$5 in advance (includes 1 admission), \$8 at the gate. Set-up at 7 AM. For space reservations or info, call (617) 253-3776. Mail advance reservations before the 5th to W1GSL, P.O. Box 82 MIT BR., Cambridge MA 02139. Talk-in on 146.52 and 449.725/444.725 - pl 2A W1XM rptr.



AMSAT Has Established Amateur Radio As a Permanent Resident in Space!

From operating any of 12 Amateur satellites circling the globe today to participating in Amateur Radio activities from the Space Shuttle, the benefits of space based Amateur Radio are available to you by becoming an AMSAT member. Our volunteers design, build and launch state-of-the-art satelites for use by Radio Amateurs the world over. We provide educational programs that teach our young people about space and Amateur Radio. Most of all, we provide our members with an impressive array of member benefits including:

- Operating aides such as discounted tracking software and land line BBS.
- An extensive network of volunteers to provide you local technical assistance.
- The AMSAT Journal, your bi-monthly periodical devoted to the Amateur Space program.

It's Fun! It's Easy! It's Exciting!

JOIN TODAY. For more information, call or write for your free information packet. Or send your dues now, check or charge: \$30 U.S., \$36 Canada/Mexico, \$45 all else. (\$15 towards the AMSAT journal.)

AMSAT, P. O. Box 27, Washington, D.C. 20044

(301) 589-6062; Fax: (301) 608-3410

CIRCLE 110 ON READER SERVICE CARD

HIGH PERFORMANCE AND GOOD LOOKS!

With Tripp Lite's DC Power Supplies, you get affordable good looks and high performance features like crowbar protection, excellent regulation and line noise isolation. According to 73 Magazine, it's performance that "never misses a beat."

Tripp Lite's New PR Series DC Power Supplies Complement Your Equipment



Tripp Lite also makes a complete line of power protection products for your microprocessor-based radios and computers, including ISOBAR® Surge Suppressors, Line Conditioners and UPS Systems.



500 N. Orleans, Chicago, IL 60610-4188 (312) 329-1777 • FAX (312) 644-6505

CIRCLE 255 ON READER SERVICE CARD

Have your own repeater or link system!

Easy repeater setup without modification to your radio gear, simply plug in and go! Ideal for emergency or portable/mobile repeaters! The BRI-2 works with ANY receiver (or scanner) and ANY transmitter. Super sensitive VOX operation makes setup quick. Includes Hang and timeout timers. Passive audio interface for clean audio. Only 4.5" x 3.5" x 1.5" and choice of 12 VDC or 9V battery power (please specify when ordering). ORDER BRI-2 \$50.

For to-directional links order our BRI-2-DUAL model which contains two of he above in one box. ORDER: BRI-2-DUAL \$85.


The BRI-1-RB has a built in 'remote base' interface so you can link your repeater with other frequencies or repeaters. Simple and easy to use ORDER BRI-1-RB \$85

MANY MORE PRODUCTS, CALL/WRITE FOR INFO! ELECTRON PROCESSING, INC. (616) 228-7020 P.O. BOX 68 CEDAR, MI 49621

Please add \$5 ship/hand! US, \$8 Canada, AK, HI MI, NY add sales tax also

CIRCLE 23 ON READER SERVICE CARD





he pioneers in aluminum towers bring you higher heights and wind loads than ever before.

- O Self-supporting up to 144 feet at 75 mph winds.
- O Complete tapered and telescoping models.
- Easy to assemble and erect.
- Full range of manually and electrically operated Fold-Over-Kits

Heights offers you unmatched versatility, value and quality in a tower system that has been proved and improved for over 30 years.

For our new brochure giving dozens of combinations of height, weight and wind load, contact:

HEIGHTS TOWER SYSTEMS, LTD.

1721 Indian Rd. · Lapeer, MI 48446 (313) 667-1700

CIRCLE 284 ON READER SERVICE CARD

73 Amateur Radio Today • September, 1992 97

MT CLEMONS, MI The 20th annual L'Anse Creuse ARC Swap and Shop will be held from 8 AM-2 PM at L'anse Creuse High School. Directions: From I-94 take exit 236 onto eastbound Metro Pkwy, then to Crocker Blvd; left onto Crocker, then right onto Reimold to the last school. Admission \$3 in advance (by Sept 8th), \$4 at the door. VE Exams at 11 AM. Contact Don WABIZV, (313) 294-1567. Tables \$10. Trunk sale space \$4 per space at the swap. Vendor set-up at 6 AM. For more info send SASE to Jerry Luh KABQBC, (313) 651-7387, 732 Brookwood Ln., Rochester Hills MI 48309.

PENNSAUKEN, NJ The South Jersey Radio Assn. will sponsor its 44th annual Hamfest/Computer Show at the Pennsauken High School parking lot, rain or shine, from 8 AM-3 PM. Free parking. Tailgating. Swap shop. VEC Exams, all classes; register at 9:30 AM. Advance tickets \$4, \$5 at the gate. Tailgate, 8' space, \$5 (does not include admission). K2AA Talk-in on 145.290 (-600), SJRA rptr. For advance sales, send check and SASE to Alan Sherman KE2VX, 222 Park Ave., Atco NJ 08004. Tel. (609) 768-8380 eves. after 7:30 PM.

SANDY HOOK, CT The Candlewood ARA of Danbury CT will hold its annual Ham Fest at Sandy Hook Fire House, Riverside Rd., from 8 AM-2 PM. Tailgating \$6. Inside Tables \$8 on first-come first-serve basis. Commercial vendors welcome. Talk-in on 147.12/.72 (PL 141.3) Danbury rptr. Contact John N2DVX, (203) 438-6782, or Craig N1ABY, (203) 426-1652.

SEPT 26

BELTON, TX HAM EXP.O. '92, the largest indoor Tailgate Swapfest in Texas, will be held at the Bell County Expo Center. Take I-35 (exit 292). Wheelchair accessible. Free admission. VE Exams. There will be a fully equipped test bench for equipment checks. Set-up at 6 AM. Open to the public 8 AM-3 PM. Seller pre-registration \$8 by Sept. 19th, \$10 after. Your choice of 8' table or indoor tailgate space. Additional tables \$4, \$5 at the door. Electricity \$2. Registration/checks to Temple ARC, 2014 S. 53rd, Temple TX 76504. Contact Mike WA5EQQ, (817) 773-4768.

ELMIRA, NY The Elmira ARA will present the 17th annual International Hamfest at the Chemung County Fairgrounds. Outdoor Flea Market. Indoor Dealer Displays. Gate will be open from 6 AM-5 PM. Tickets available at the gate, or in advance from Dave Lewis, RD1, Box 191, Van Etten NY 14889.

SANTA FE, NM The Northern New Mexico ARC will host the 1992 Northern New Mexico Hamfest at Glorieta Baptist Conference Center, 16 miles southeast of Santa Fe on I-25, exit 299. Flea Market. Free Tailgating for registrants. Overnight camping with hookups at \$9.30 per night. Camping without reservations is on a first-come first-served basis. Contact the Glorieta Baptist Conference Center, P.O. Box 8, Glorieta NM 87535, with remittance, to secure your spot for Fri. and/or Sat. night. Hotel/motel rooms are available—call

(505) 757-6161 for info. Admission is \$5 at the gate. Talk-in on 146.18/.78 and 146.52/.52. Contact Helenrose Burke W5IXS, P.O. Box 73, Ojo Sarco NM 87550. Tel. (505) 689-2367.

WARSAW, IN The American Red Cross ARC of Warsaw will sponsor its 2nd annual Warsaw Hamfest from 8 AM-2 PM at the Nat'l Guard Armory, 2 miles north of Warsaw. Take Ind. 15 North to Co. Rd. 350 N. Turn East. It's just across the tracks. Tickets \$3.50 in advance, \$4 at the door. Tables \$5. Tailgate sales free with admission. W5YI VE Testing. Talk-in on 146.985 or 442.55 rptrs. For info call John Sparks KA9QWV, (219) 269-5187; Harold Dunn KA9TUQ, (219) 269-9652; Paul Van Dyke KB9AVO, (219) 457-5432. Dealers write to ARC2 Hamfest 92, 1516 Maye St., Warsaw IN 46580. Tel. (219) 269-5187.

SEPT 26-27

LOUISVILLE, KY The Greater Louisville Hamfest/ARRL Great Lakes Div. Convention will be held at the Commonwealth Convention Center in downtown Louisville. Advance tickets \$6 with SASE; \$8 at the door. Commercial and flea market spaces available. For tickets or info, mail to P.O. Box 34444-S, Louisville KY 40232-4444. Tel. (502) 551-4118.

WICHITA, KS The Wichita ARC will host the 1992 Kansas State ARRL Convention at the Ramada Hotel at Broadview Place, 400 West Douglas, Wichita KS 67202. For more info contact the Wichita Amateur Radio Club.

SEPT 27

LONDON, ONTARIO, CANADA The London ARC will hold its 15th annual Hamfest at the Pot O'Gold Bingo Palace, Hamilton and Gore Rds, London Ontario from 9 AM-2 PM. \$5 Admission includes door prize ticket. Vendor set-up 8 AM. Tables \$5. Talk-in VE3LON 147.060+. Send reservation payments to London Amateur Radio Club Inc., P.O. Box 82 STN B, London, Ontario Canada N6A 4V3. For info call Jim Hartford VE3NRX, (519) 672-7911.

LONGMONT, CO The Boulder ARC will host its Amateur Radio Electronics and Computer Swap Meet at the Boulder County Fairgrounds Exhibition Bldg., Nelson and Hover Rds., Longmont CO. Free parking. Camp sites and shopping nearby. VE Exams. Set-up at 7 AM. Doors open at 8 AM. Admission \$3. Tables \$7 (chairs available). Call (303) 530-2903 to obtain table reservation forms or make VE testing reservations. Mail table reservations and inquiries to BARCFEST, 1103 South Gay Dr., Longmont CO 80501. Reservation deadline is Sep. 19th. Walk-ins welcome, first-come, first-served.

MILFORD, CT The Coastline Amateur ARA will sponsor VE Exams for all classes at the Fowler Bldg., 145 Bridgeport Ave., Milford CT, starting at 12 noon. Walk-ins. Contact Gary NB1M, (203) 933-5125, or Dick WA1YQE, (203) 874-1014 for more info.

NEW PORT RICHEY, FL The Suncoast ARC will hold the 2nd Pasco County, Florida Hamfest at the New Port Richey Recreation Center from 9 AM-5 PM. Directions: US Hwy. 19 to Main St. in NPR; go east 1.5 miles to Van Buren. Turn left (north) 1 mile on right side. W5YI Exams. Admission \$5 at the door, children under 12 admitted free. YL and XYLs free. Sellers \$15 (pre-registration required). Tables \$15, includes chair and one admission. Electricity is \$5 extra. Talk-in on 145.35 local, and 147.150 distance. Contact Suncoast Amateur Radio Club, P.O. Box 7373, Hudson FL 34676 or call: Ralph N4QIK, (813) 847-4043, or Mitch KM4MU, (813) 848-5526.

YONKERS, NY The Metro 70cm Network will sponsor a Giant Electronic Fleamarket at the Lincoln High School, Kneeland Ave., off Yonkers Ave., from 9 AM-3 PM. Set-up at 7 AM. Ham Gear. Computers. VE Exams. Free parking. Free frequency checks. Admission \$4 each. Kids under 12 free. First table \$15; \$10 each additional. \$1.80 per foot (your table min. \$10.). Full payment in advance. Contact Otto Supliski WB2SLQ, 53 Hayward St., Yonkers NY 10704. Tel. (914) 969-1053.

OCT 3

CHERRY HILL, NJ The Pack Rats (Mt. Airy VHF Radio Club, Inc.) will sponsor the 16th annual Mid-Atlantic States Conference and Banquet on Sat. Oct. 3rd. For more info send #10 SASE to VHF Conference, P.O. Box 311, Southampton PA 18966.

will hold its 41st annual Rock Hill Hamfest at the Charlotte Knights Baseball Stadium just south of Charlotte NC on I-77, from 7 AM-5 PM. Advance tickets \$5, \$6 at the door. One parking space included. Wheelchair accessible. Covered display space. VE Exams. Flea Market. Camping nearby. Talk-in 147.030 (-600). For info and advance tickets contact Tom Lempicke AB4YV, 2129 Squire Rd., Rock Hill SC 29730. Tel. (803) 328-3837. Please SASE.

OCT 3-4

BILOXI, MS The Mississippi Coast ARA, Inc. will hold its 16th annual Ham/Swapfest at the Mississippi Coast Coliseum and Convention Center. VE Exams Sat. at 1 PM, Sun. at 11 AM. Admission \$2. Weekend table rental \$15 by pre-registration only. Free parking. Handicap parking. RV hookups and dump station \$10 per night. No tailgate spaces or outside tables available. No commercial dealers or equipment sales in swap area. Contact Ernie Orman W5OXA, 15625 Little Joe Rd., Biloxi MS 39532. Tel. (601) 392-2816.

OCT 4

CHERRY HILL, NJ Hamarama '92, sponsored by the Mt. Airy VHF Radio Club, Inc., will be held rain or shine at Garden State Park, Rt. 70 and Cornell Ave. from 7 AM-4 PM. Buyers \$4 admission plus \$1 parking. Sellers add \$8 each 10 x 20 parking space (bring your own tables). For info send #10 SASE to Hamarama '92, P.O. Box 311, Southampton PA 18966.

SPRINGFIELD, OH The Springfield Independent Radio Assn. (SIRA) will sponsor the Springfield Hamfest/Computer Expo at Clark County Fairgrounds on State Route 41, just north of I-70, from 8 AM-3 PM. Advance tickets \$4, \$5 at the door. Advance tables \$8, \$10 at the door, if available. Talk-in on 145.45/R(-), 224.26/R(-). For more info, write SIRA, P.O. Box 523, Springfield OH 45501, or call Hamfest Chairman Ralph Pamer WA8KSS, (513) 325-1456.

OCT 11

LIMA, OH The Northwest Ohio ARC of Lima OH will host a Hamfest at the Allen County Fairgrounds, Rt. 309E off I-75 Exit 125A-B. Advance Tickets \$4, \$5 at the door. On-site camper parking, \$7 for electric hook-up. Security guards all night. Gate opens at 6 AM. All areas are wheelchair accessible. Set-up Oct. 10th, 3 PM-11 PM; Oct. 11th, 5 AM. Tables \$8. Send check or money order with SASE at least two weeks in advance to WD8BND, P.O. Box 211, Lima OH 45802. To preregister for VE Exams, send completed 610 form, copy of license, check for \$5.40 made out to ARRL VEC. Send to W8TY, P.O. Box 211, Lima OH 45802. On a separate sheet of paper, please state which elements of exams you wish to take. Cutoff for Exams registration is Oct. 3rd. Talk-in on 146.67, 145.17, 444.925 Std. Splits.

SPECIAL EVENT STATIONS

ANNOUNCEMENT:

UFO/ET Discussion NET Join us every Thurs. evening, 8 PM-11:30 PM on 3.930 MHz, for discussions related to extra-ter-restrial communications and the UFO phenomena. NET controls are Tom KA1DYE, and Kenny N1JVN.

SEPT 2-7

MOUNT PLEASANT, IA The Mount Pleasant, Iowa ARC will operate WØMME at the 43rd Annual Midwest Old Threshers Reunion. Operation will be the bottom 50 kHz of the General 80-10 meter phone subbands plus the 80m, 40m, and 15m Novice bands. For a QSL, send SASE to Dave Schneider WD0ENR, RR #3, Box 307A, Mount Pleasant IA 52641-9803.

SEPT 12

will operate Station N5UHW (and others) in conjunction with the 10th annual Bogue Creek Festival. Time: 0000Z-2400Z. Frequencies: 3.875, 7.250, 14.250, 21.350 and/or 28.350 +/- (depending on QRM, QRN, and propagation). Packet: Rose System 601453 N5UHW-1 (145.07). Talkin on 146.700 (-600). Send QSL and SASE to Bogue Creek Festival, Special Event Station N5UHW, P.O. Box 292, Duck Hill MS 38925-0292 USA. For info contact Paul E. Wood N5UHW, P.O. Box 292, Duck Hill MS 38925-0292. (601) 565-7286.

SEPT 12-13

MONTANA QSO PARTY The Montana H.F. Soc. will sponsor their 1992 Montana QSO Party from 1600 UTC Sat.-0400 UTC Sun. for Class I Single Operator and Class II Single Operator, Mobile (Montana only). Montana stations send QSO number and country. Stations outside Montana send QSO number and state/province/county. Each SSB contact is worth 1 point.

CW, RTTY, AMTOR contacts worth 2 points. Frequencies: 80-10m SSB-3850, 7230, 14280, 21350, 28450. CW band edge plus 25 kHz. Novices use band edge plus 50 kHz. A plaque goes to highest scoring staion out of Montana. Certificates to he highest scoring entry from each state, province, or country, with at east 25 QSOs and contacts with at east 10 diffferent Montana stations. Plaque to highest scoring Montana station, certificates to 2nd and 3rd places, and Top Mobile. Report log and summary sheet listing QSOs and multipliers by band, mode, total contacts, multipliers, claimed score, name, call, mailing address, phone, and a written signed statement of 'Fair and Ethical Operation." Entries with more than 200 QSOs must include dupe sheets. You may submit your entry on disk in lieu of paper ogs. Disk must be MS-DOS format, 5 1/4 inch, 360 K disk only and in an ASCII file containing all of the previous info. A separate summary sheet and signed statement is also required with disk entries. All entries must be postmarked by Oct. 1, 1992. Please mail to The Montana H.F. Society, 1009 Madison Ave., Helena MT 59601. Include a business size SASE for results.

FULELAKE, CA The Keno ARC will nost their 2nd annual Special Event Station, KG7VM, at the Tulelake Fair rom 1600Z-0000Z Sat. and Sun. Operation will be on 10-80m as folows: SSB on lower 20 kHz of the General and Novice portion; CW on he lower 20 kHz of the Novice, and RTTY on the applicable part of the General subbands. For a certificate. send QSL and a business sized SASE to Keno ARC, P.O. Box 653, Keno OR 97627.

SEPT 14-19

ATLANTIC CITY, NJ Southern Counties ARA (SCARA) will operate K2BR from the Miss America Pageant in Atlantic City NJ. Atlantic City is located on Absecon Island, which is IOTA: NA 111. Frequencies: Phone: 25 kHz inside lower General class bandedge. CW: 65 kHz inside ower General class bandedge. Novice: 28.100-28500 kHz. QSL with #10 SASE via SCARA, P.O. Box 121, Linwood NJ 08221. Operation will begin from 10 AM EST on Sep. 14th.

SEPT 18-20

PORT VUE, PA Station KI3R will operate on 40m, 20m, and 10m bands during daylight and evening nours, in celebration of the 100th Anniversary of Port Vue Borough. QSL with SASE to KI3R, 1008 Monroe Ave., Port Vue PA 15133.

SEPT 19

FLAG CENTER, IL The Kishwaukee ARC of Dekalb County IL will nost Station WA9CJN for the Two Rivers Council Boy Scouts to help commemorate the 500th anniversary

of the discovery of America. This fall camporee is being called a "Quintaree." WA9CJN will operate from 1300Z-0300Z with most activity on the Novice portion of 10m. Control operators will be KB9AGV and WB9EEE. For a certificate, send a large SASE to KARC WA9CJN Attn: KB9AGV, P.O. Box 264, Sycamore IL 60178.

SEPT 19-20

VANCOUVER, WA The Heritage Trust Foundation of Clark County WA will sponsor Station W7AIA, possibly operating from the famous Officer's Row at old Fort Vancouver barracks. Operation will be from 1600 UTC-2300 UTC Sat., and from 1700 UTC-2200 UTC Sun., in the lower portion of the General class phone bands, 40m and 20m, and in the 10m Novice/Tech band, conditions permitting. A nice certificate will be available in return for your SASE to CCARC, P.O. Box 1424, Vancouver WA 98668.

SEPT 25-27

PEA PATCH ISLAND, DE The Quad County IRC will operate KD3XN 1400Z-2100Z from historic Civil War Fort Delaware. Operations will be in the General and Novice portions of 10m, 12m, 15m, 17m, 20m and 40m. For color aerial view QSL, send QSL and SASE to the operator worked. Possible IOTA.

SEPT 26

PESHTIGO, WI The Marinette and Menominee ARC will operate Station WJ9X from the site of the 121st Anniversary of North America's most disasterous forest fire. Operations will be from 1500Z-2300Z. Frequencies: Phone 14.271, 21.371, 28.471 and 14.071 CW. For certificate and honorary Peshtigo citizenship, send SASE to William Fluegge, N3280 River Bend Dr., Peshtigo WI 54157.

SEPT 26-27

KINGMAN, AZ The Hualapai ARC will operate Station WA7LAZ to celebrate "Andy Devine Days," an annual event in Kingman AZ, where Andy spent his youth. Andy, most remembered for his character "Jingles" in many western movies, was licensed as W6RER (Red Eyed Rooster). Some of his amateur equipment and other memorabilia is on display in the Mohave Museum. Operating schedule: 1500Z-1700Z, 28.325 MHz; 1700Z-1900Z, 21.325 MHz; 1900Z-2100Z, 14.325 MHz; 2100Z-2300Z, 28.325 MHz; 2300Z-0100Z, 21.325 MHz; 0100Z-0300Z, 14.325 MHz; 0300Z-0500Z, 28.325 MHz. If propagation is bad on any band we will shift to the next lower band. For a certificate suitable for framing, send QSL with contact number, and a 9 x 12 envelope with two units of postage to WA7LAZ, P.O. Box 4364, Kingman AZ 86401, or send \$1.00 with QSL and we will furnish envelope and postage.

OCT 1-2

HUMACAO, PR The Bayamon Central University ARC will operate Station ACTE-KP4 to commemorate the Annual Convention of the Assn. for Educational Communications and Technology, Puerto Rico Branch, in Palmas del Mar Resort, Humacao PR. Frequencies: 145.15, 28.477, 21.137 and 3.737 MHz. Contact the station in one frequency to get a QSL card, two or more frequencies to get a certificate. Send QSL and SASE to Carlos Colon KP4TD, School of Education, U.C.B., Box 1725, Bayamon PR 00957.

OCT 3

ALAMOGORDO, NM The Alamogordo ARC will conduct a special operation, sponsored by the International Space Hall of Fame, to honor new inductees. Station WA5IPS will operate from 1500 UTC-2300 UTC, from atop the Space Hall. Operation will be in the 10m Novice band (around 28.480/.490 MHz) from 1500 UTC-1600 UTC, and on the 15m and 20m General phone bands from 1600 UTC-2300 UTC. Special QSLs will be sent from the Space Hall of

Fame and will be certified by A.A.R.C. members. QSL requests should be mailed to International Space Hall of Fame, Route 2001 -P.O. Box 533, Alamogordo NM 88311-0533. No SASE required. SWL requests will also be acknowledged. For more info, contact Ole Jorgensen WA5IPS, Chairman; Larry Moore WA5UNO, A.A.R.C. President.

OCT 10-11

BOALSBURG, PA The Nittany ARC will operate W3YA from the authentic Columbus Family Chapel historic museum during festivities for the Quincentennial of Christopher Columbus' discovery. Hours: 1500 UTC-0100 UTC Sat. Oct. 10; 1400 UTC-2200 UTC Sun. Oct. 11. SSB: Lower 25 kHz of General 15m, 20m, 40m, 80m phone bands and Novice portion of 10m. CW: lower 25 kHz of General 15m, 20m, 40m code bands and Novice portions of 10m and 80m. Visitors talk-in on 146.76and 146.85-. Send QSL and SASE for QSL card, or QSL and \$1 for flat, unfolded certificate to CC500 Committee, Nittany ARC, P.O. Box 614, State College PA 16804-0614.

Number 30 on your Feedback card DEALER DIRECTORY

DELAWARE **New Castle**

Factory authorized dealer! Yaesu, ICOM, Kenwood, Ten-Tec, AEA, Kantronics, DR-SI Mfg., Ameritron, Cushcraft, HyGain, Heil Sound, Standard Amateur Radio, MFJ, Hustler, Diamond, Butternut, Astron, Larsen, and much more. DELAWARE AMATEUR SUPPLY, 71 Meadow Road, New Castle DE 19720. (302) 328-7728.

NEW JERSEY

Lodi

North Jersey's newest Two Way Radio and Electronics Dealer is now open. Sales of ham, business, marine and CB two way equipment as well as scanners, shortwave, electronic kits, antennas, books, cable boxes and more. Friendly service and low prices. ADVANCED SPECIALTIES, 114 Essex Street, Lodi NJ 07644. (201) VHF-2067.

NEW JERSEY Park Ridge

North Jersey's oldest and finest Shortwave and Ham Radio Dealer, 1 1/2 miles from Garden State Parkway. Authorized Dealers for AEA, Kenwood, Japan Radio Company, ICOM, Yaesu, etc. Ham Sales, Lee WK2T. GILFER SHORTWAVE, 52 Park Ave., Park Ridge NJ 07656. (201) 391-7887.

NEW YORK Manhattan

Manhattan's largest and only ham and business Radio Store. Featuring MO-TOROLA, ICOM, KENWOOD, YAESU,

UNIDEN BENDIX-KING, ASTRON, AEA, SONY, PANASONIC, MFJ, CCTV CAM-ERAS AND MONITORS, BIRD WATTMETERS, OPTOELECTRONICS FREQUENCY COUNTERS, AOR SCAN-NERS, JRC RECEIVERS, KANTRON-ICS, LARSEN, etc. Full stock of radios and accessories. Repair lab on premises. Open 7 days M-F, 9-6 p.m.; Sat. & Sun., 10-5 p.m. We ship Worldwide. For specific information call or write: BARRY ELECTRONICS, 512 Broadway, New York NY 10012. (212) 925-7000. FAX (212) 925-7001.

OHIO Columbus

Central Ohio's full-line authorized dealer for Kenwood, ICOM, Yaesu, Alinco, Japan Radio, Standard, AEA, Cushcraft, Hustler, Diamond and MFJ. New and used equipment on display and operational in our new 10,000 sq. ft. facility. Large SWL Department, too. UNIVER-SAL RADIO, 6830 Americana Pkwy., Reynoldsburg (Columbus) OH 43068. (614) 866-4267.

PENNSYLVANIA

Trevose

Authorized factory sales and service. KENWOOD, ICOM, YAESU, featuring AMERITRON, B&W, MFJ, HYGAIN, KLM, CUSHCRAFT, HUSTLER, KANTRONICS, AEA, VIBROPLEX, HEIL, CALLBOOK, ARRL Publications, and much more. HAMTRONICS, INC., 4033 Brownsville Road, Trevose PA 19047. (215) 357-1400. FAX (215) 355-8958. Sales Order 1-800-426-2820. Circle Reader Service 298 for more information.

DEALERS: Your company name and message can contain up to 50 words for as little as \$420 yearly (prepaid), or \$210 for six months (prepaid). No mention of mail-order business please. Directory text and payment must reach us 60 days in advance of publication. For example, advertising for the April '92 issue must be in our hands by February 1st. Mil to 73 Amateur Radio Today, 70 Rte. 202 N, Peterborough, NH

BARTER & BUY

Turn your old ham and computer gear into cash now. Sure, you can wait for a hamfest to try and dump it, but you know you'll get a far more realistic price if you have it out where 100,000 active ham potential buyers can see it than the few hundred local hams who come by a flea market table. Check your attic, garage, cellar and closet shelves and get cash for your ham and computer gear before it's too old to sell. You know you're not going to use it again, so why leave it for your widow to throw out? That stuff isn't getting any younger!

The 73 Flea Market, Barter 'n' Buy, costs you peanuts (almost)—comes to 35 cents a word for individual (noncommercial) ads and \$1.00 a word for commercial ads. Don't plan on telling a long story. Use abbreviations, cram it in. But be honest. There are plenty of hams who love to fix things,

so if it doesn't work, say so.

Make your list, count the words, including your call, address and phone number. Include a check or your credit card number and expiration. If you're placing a commercial ad, include an additional phone number, separate from your ad.

This is a monthly magazine, not a daily newspaper, so figure a couple months before the action starts; then be prepared. If you get too many calls, you priced it low. If you don't get many

calls, too high.

So get busy. Blow the dust off, check everything out, make sure it still works right and maybe you can help make a ham sure it still works right and maybe you can help make a ham newcomer or retired old timer happy with that rig you're not using now. Or you might get busy on your computer and put together a list of small gear/parts to send to those interested?

Send your ads and payment to the Barter 'n' Buy, Sue Colbert, 70 Rt. 202N, Peterborough NH 03458 and get set for the phone calls.

Deadline for the October classifieds is August 12, 1992.

HAM RADIO REPAIR CENTER, quality workmanship. Solid state or tube, all makes and models. Also repair HF amplifiers. Affordable Electronic Repair, 710 East Thomas Rd., Scottsdale AZ 85251. (602) 945-3908. BNB220

FINALLY HEAR those unreadable signals buried in noise, heterodynes, tuner uppers. The REVOLUTIONARY new JPS audio filter NIR-10, digital signal processing, simple hook up, deep discounted \$329.95 delivered! Authorized dealer: Davis RF Co., P.O. Box 230-S, Carlisle MA 01741. 24-HR. Orders: (800) 484-4002, code 1356.

THE MOST COMPLETE AND COMPRE-HENSIVE RESISTOR COLOR CODE IDENTIFICATION CHART/COIL WIND-ING DATA CHART/L, C, F NOMA-GRAPH. Is your resister identification getting rusty? Don't waste time looking for that old basic electronics book. Have this handy chart posted above your work bench. Chart includes these hard to interpret 5-band precision resistors, includes all known tolerance colors too! Included with the resistor chart is a handy coil winding data chart for RF coil windings. For those who hate to do math calculations, if you know any two of your L, C, or F, you can find the other instantly with this handy L, C, F Nomagraph! Send \$3.00 to TMS ELECTRO DATA INC., 4906 S.E. Mills, Lawton OK 73501. BNB255

QRP KITS IN CANADA! CW Transceivers, Receivers, Communication Headsets, and more. Large SASE or Call: "CQ RADIO KITS," Box 1546, Bradford, Ontario. L3Z-2B8 CANADA. (416)-775-9119. BNB433

QSL CARDS- Look good with top quality printing. Choose standard designs or fully customized cards. Request free brochure, samples (stamps appreciated) from Chester QSLs, 310 Commercial, Dept. A, Emporia KS 66801. FAX (316) 342-4705. BNB434

REVOLUTIONARY HYBRID AERIAL WIRE: 168-strand copper "FLEX-WEAVE" Tm, #14, strong, Ultra Flexible, ties in knots, nonstretch, won't rust/kink like copper weld, \$36.95 first 275' (minimum), \$.13/ft. thereafter, includes shipping! (Radial wire only.) Catalog \$1.00. DAVIS RF Co., P.O. Box 230-S, Carlisle MA 01741. (800) 484-4002, code 1356.

cost, top quality, MilSpec RG-213, \$.38/ft.; RG-8X, \$.19; RG-58, \$.18; LOW LOSS Belden equiv. RG-9913, \$.39; any lengths. Radial wire #16, \$39.50/1000 ft. includes shipping! Immediate shipment. Catalog, \$1.00. DAVIS RF Co., P.O. Box 230-S, Carlisle MA 01741. (800) 484-4002, code 1356.

WANTED: Six Meter Transceivers and Linear Amplifier. Am especially seeking Clegg Venus and Zeus. Must be excellent condition only. Leave message: Jim, 703-922-9789.

BNB563

NEW B&W 40 & 80 MTR TRAP DIPOLE & NEW SHORT 160 MTR DIPOLE, Moving must sell \$60 each. Frank, 2040 Liberty St., Trenton NJ 08629, 609-392-4813. BNB701

RIG REPAIR by 20-year ham. Fast, reasonable. Skip Withrow, 5404 S. Walden Street, Aurora CO 80015. (303) 693-0997. BNB702

IBM PC VIDEO DIGITIZER 640 BY 480 RESOLUTION. 256 gray levels, \$89.98. Demo disk, \$3. Information, \$1. Colorburst, Box 3091, Nashua NH 03061.

BNB703

ROSS' \$\$\$\$ NEW September (ONLY): KENWOOD TH-78A \$500.00, TM-241A \$355.00, ICOM P2AT \$329.90, 229H \$358.00, CUSHCRAFT 13B2 \$94.90, 220-SK \$53.50, TELEX HY GAIN CD-45II \$220.00, EX-14 (395S) \$400.00, YAESU FT-747GX \$659.90, FT-411E/17 \$279.90. ALL LIMITED TIME OFFER CALL OR SEND 2 STAMPS FOR MORE SPE-CIALS. LOOKING FOR SOMETHING NOT LISTED OR HARD TO FIND? CALL OR WRITE. Over 9,000 ham-related items in stock for immediate shipment. Mention ad. Prices cash, F.O.B. Preston. HOURS TUESDAY-FRIDAY 9:00 TO 6:00, 9:00-2:00 P.M. MONDAYS. CLOSED SATUR-DAY & SUNDAY. ROSS DISTRIBUTING COMPANY, 78 SOUTH STATE, PRE-STON ID 83263. (208) 852-0830. BNB707

BIG BOOK OF MODIFICATIONS Amateur, Scanners, and Receivers. Simple to Complex electronic and keyboard modifications. Send \$20.00 US to Mike Poczynek, Fiesta Mall, Box 56074, Stoney Creek, Ontario, Canada, L8G 5C9.

BNB711

GIANT SOLAR PANELS \$44.00 EA! Excellent Prices/Solar Equipment/Acces-

sories. Free Information/Send Stamped Envelope, Catalog \$3.00. To: Pak Rat Electronics, P.O. Box 690073, Houston TX 77269. (713) 893-0313. BNB715

SIMPLEX REPEATERS \$149.00! We manufacture them ourselves. Pak Rat Electronics. (713) 893-0313. BNB716

ELECTRON TUBES: All types and sizes.

Transmitting, receiving, microwave . . .

Large inventory = same day shipping. Daily Electronics, P.O. Box 5029, Compton CA 90224. (800) 346-6667 or (213) 774-1255.

BNB719

WE HAVE IT! AEA, Astron, Bencher, Butternut, Callbook, Comet, Diamond, Hustler, Kantronics, Larsen Antennas, MFJ, Radio Shack, Smiley, antennas, Ten-Tec, Valor antennas, and more. Small town service with discount prices. Dandys, 120 N. Washington, Wellington KS 67152. (316) 326-6314. BNB722

MINIATURE POLICE RADAR TRANS-MITTER one mile range, \$41 assembled, \$31.00 kit, (219) 489-1711. P.O. Box 80096, Fort Wayne IN 46898. BNB725

parts, GROUND RADIAL WIRE, openwire feedlines, copper-weld, insulators, coax, Dacron rope, baluns, etc., LOWEST PRICES. Catalog, \$1.00, DAVIS RF Co., P.O. Box 230-S, Carlisle MA 01741. (800) 484-4002, code 1356. BNB726

HAM RADIO REPAIR Experienced, reliable service. Robert Hall Electronics, 1660 McKee Rd., Suite A, San Jose CA 95116. (408) 729-8200. BNB751

etc., from your photo or black ink artwork.
500 \$28.00, 1,000 \$44.50. Also non-picture cards. Custom printed cards, send
specifications for estimate. Send 2
Stamps for illustrated literature. Generous
sample kit \$2.00, half pound of samples
\$3.00. Raum's RD2, Orchard Road, Coopersburg PA 18036.

BNB756

ALUMINUM HEAVY WALL TUBING. 2"
OD X .25" wall, type 6061-T6. Great for masts, booms, projects! SASE: Doug/WS9W, Box 384, Stoughton WI 53589.

BNB757

wood, Yaesu, Collins, Drake, Atlas, etc. No bandswitching. Business \$.52 SASE. Specify radio. GRAND, POB 3377, Blaine WA 98230. Phone/FAX 604-530-4551.

BNB758

WANTED: HAM EQUIPMENT AND OTH-ER PROPERTY. The Radio Club of Junior High School 22 NYC, Inc., is a nonprofit organization, granted 501 (C) (3) status by the IRS, incorporated with the goal of using the theme of Ham Radio to further and enhance the education of young people nationwide. Send your radio to school, your property donation or financial support would be greatly appreciated and acknowledged with a receipt for your tax deductible contribution. Please look over whatever unwanted equipment you may have, and call us. We will pick up or arrange shipping. You will receive the tax deduction, but most important, the privilege of knowing that your gift really made a difference in the education and upbringing of a child. You are invited to check into the WB2JKJ "22 Crew" CLASSROOM NET, 7 AM EST on 7.238 MHz or on 21.395 throughout the day. First day of school in NYC is Sept. 14. Join us on the Nets and meet the new "22 Crew". These will be just some of the children hoping for your support of EDUCOM. Write us at The RC of JHS 22 NYC, INC., P.O. Box 1052, New York NY 10002. Round the clock HOTLINES: Voice (516) 674-4072 FAX (516) 674-9600.

your receiver audio output. The revolutionary new JPS notch filter, model #NF-60 Digital Signal Processing simple hook up Unlike other Notch Filters, notches ou multiple varying tones. Deep Discounted \$139.50 delivered continental U.S.! (Elsewhere \$150.00 plus shipping.) Authorized JPS dealer: Davis RF Co., P.O. Box 230 S, Carlisle MA 01741. 24-HR orders: (800) 484-4002, code 1356.

SOLAR POWERED HAMS! The Sunswitch is a charge controller to protect your batteries from over charge. Power MOSFETs are used, no relays! Assembled tuned and tested \$39.95 plus \$2.50 shipping. Sunlight Energy Systems, 2225 Mayflower NW, Massillon OH 44647.

BNB774

GET YOUR PL259 CONNECTORS TO-DAY! Only \$.35 each sold in lots of 100 Order now!!! Call or Write Foss Warehouse, 289 Schenk Street, North Tonawanda NY 14120. (800) 488-0525.

BNB810

set \$469.00, unframed \$300.00. ALL PANELS 5 YEAR WARRANTY. Visa/Mastercard. (602) 276-5083. BNB812

73 MAGAZINE INDEX 1960-1990. Book \$15 or software \$20. The world's larges (60,000 reference) amateur radio index 1909-1990. Software \$85. QST, CQ, HR or RADCOM indices \$10-\$20. Write: DI-DAH Publishing, P.O.B. 7368, Nashua NI-03060-7368. (603) 878-3628. BNB813

FREE SHAREWARE AND HAM CATA-LOG for IBM or CoCo. Morse code computer interfaces, \$49.95. Dynamic Electronics, Box 896, Hartselle AL 35640. 205-773-2758. BNB815

DIGITAL SWRandPOWER METER, Assemble, Kit, or Plans, with Alarm and Sel Points.FREE information. RUPP ELECTRONICS,5403 Westbreeze, Fort Wayne IN 46804. 219-432-3049. BNB831

TENTEC 285, and 288 Filter \$45.00/ea. Tentec RM 500 \$10.00 or all three for \$90 Kenwood TS130V for sale call for details 407-277-6249.

BNB834

TELEX HY-GAINAntenna's, Rotors and Replacement rotor parts, Cushcraft, Barker and Williamson, Periphex batteries, AR-RL Books, Pyramid power supplies, GRE scanner amplifiers and converters, Surplus Tubes. Atkinson & Smith, 17 Lewis St. Eatontown NJ 07724. (800) 542-2247. BNB835

RATION RADIOTELEPHONE-RA-DIOTELEGRAPH. Latest home study fast easy audio video. FREE details WPT Publications 1-800-800-7588. BNB840

printed circuit boards-etched, drilled, tin-plated. Single sided \$1.25/sq. inch. No setup charge. Send negative or artwork (\$10.00 for negative). We can generate artwork from your schematic. CHELCO ELECTRONICS, 61 Water St. Mayville NY 147571-800-388-8521.

BNB842

INEXPENSIVE HAM RADIO EQUIP-MENT. Send postage stamp for list. Jim Brady WA4DSO, 3037 Audrey Dr., Gastonia NC 28054. BNB890

FREE Ham BBS. 904-542-3028. BNB899

AMATEUR RADIO REPAIR!! All makes & models, any age. \$20.00 per hour-maximum labor per unit, \$80.00. TELO (Dan), 1302 S. Uplands Dr., Camano Island WA 98292. (206) 387-3558. BNB900

HEATHKIT NOSTALGIA-History in pictures and stories of and by the people involved. 124 page paperback by K8TP. Send \$9.95 (plus tax in WA) to Heath Nostalgia, 4320-196th S.W., Suite B-111, Lynnwood WA 98036. BNB903

COMMUNICATIONS AT ITS BEST! AR-900 \$219.00, AR-1000XC \$399.00, AR-2500 \$439.00, AR-3000 \$969.00, Lowest prices on AOR Radios guaranteed. CB's, Scanners, Radar detectors, and more. Free Shipping Visa/MC/AMEX. Turbo Electronics, P.O. Box 8034, Hicksville NY 11802. Inquiries: 516-938-1946/orders 1-800-33-TURBO. BNB905

ESTATE SALE. Much Ham/Electronic Equipment. Parts, Amps, Antennas, Handhelds, Send SASE Envelope for massive list. Best Bids taken. Box 443 Moses Lake WA 98837. BNB906

PILL BOTTLE ANTENNA TUNER! Really works!! Plans-\$3. DWM ENTERPRISES, 1709 N. West, #103, Jackson MI 49202.

BNB907

EASYTERM, a user-friendly, full featured communications program for the AEA PK232MBX and Kenwood digital radios. For more information on this inexpensive program, call 1-800-336-7796 or write to: EASYTERM, % M.V. Henley's Inc., P.O. Box 2154, Edgartown MA 02539-2154.

BNB909

BATTERY PACK REBUILDING: SEND YOUR PACK / FAST SERVICE, ICOM: BP2/BP3/BP22 \$18.95, BP5/BP8/BP23 \$24.95. BP24/BP70 \$26.95, BP7 \$29.95. KENWOOD PB21 \$14.95, PB21H/PB6 \$19.95, PB25/26 \$22.95, PB2/KNB3 \$29.95. YAESU: FNB10/17 \$22.95, FNB3/4/4A \$34.95. UNIDEN APX650 \$29.95, APX1200 \$39.95; HEATH110 \$26.95. "NEW PACKS": ICOM BP8(800) mAh) \$39.95, (1000) \$49.95, (1200) \$54.95, BP83 \$29.95, BP84 \$42.95, YAE-SU: FNB2(500) \$19.95, (600) \$23.95, FNB10S (1000) \$42.95, FNB12S(600) \$46.95. FNB17(600) \$31.95. FNB4SL(750) \$44.95. SANTEC: 142/1200 \$22.95. "U-DO-IT INSERTS" ICOM: BP3/BP22 \$14.95, BP5 \$20.95, BP8 \$19.95. KENWOOD: PB21H/24 \$14.95. PB25/26 \$17.95. TEMPO/S \$20.95. YAE-SU: FNB10 \$14.95, FNB4/4A \$26.95. AZ-DEN/300 \$14.95. FREE CATALOG. \$4.00

WANTED: BUY & SELL All types of Electron Tubes. Call toll free 1 (800) 421-9397 or 1 (612) 429-9397. C & N Electronics, Harold Bramstedt, 6104 Egg Lake Road, Hugo MN 55038. BNB915

Shipping/order, PA+6%, VISA-M/C

+\$3.00, CUNARD, R.D. 6 BOX 104, Bed-

ford PA 15522. (814) 623-7000. BNB913

COMMODORE 64 HAM PROGRAMS-8 disk sides over 200 Ham programs \$16.95./\$.29 stamp gets unusual software catalog of Utilities, Games, Adult and British Disks. Home-Spun Software, Box 1064-BB, Estero FL 33928. BNB917

ENGRAVING-CALL PINS-Wall/Desk Clocks-Club Award Plaques/Trophies-Desk Holders-Pen Sets-Equipment I.D. Plates. All Prices 30-50% Off Retail. Send \$3.00 For Catalog to: TR Enterprises, Box 36 B, Tyler Hill PA 18469. BNB962

ICOM America, Inc. seeks a full-time sales representative for our Amateur Sales Division. This is an entry level opportunity for an amateur radio enthusiast whose career goal is outside sales. Prior outside selling experience and a four-year degree are preferred. Requires 30%-40% travel. Icom America offers a competitive salary and benefits package. Please send your resume and cover letter to: ICOM America, Inc. Attn: Human Resources NSR, 2380 116th Ave. NE, Bellevue WA 98004. Equal Opportunity Employer.

BNB965

printed curcuit Boards for projects in 73, Ham Radio, QST, ARRL Handbook. List SASE. FAR Circuits, 18N640 Field Ct., Dundee IL 60118. BNB966

KENWOOD TS-820S W. Separ. VFO Mint Cond. \$500.00. Ray 812-876-7989.

BNB967

WANTED TS790A Kenwood, N9HTY, Ray 812-876-7989. BNB968

EPROM PROGRAMMER plans, kits, flier SASE. Sergeant, Box 1613, San Marcos TX 78666. BNB969

AZDEN SERVICE by former factory technician. Southern Technologies Amateur Radio, Inc., 10715 SW 190 St. #9, Miami FL 33157. (305) 238-3327. BNB979

COMMODORE 64 REPAIR Fast turn around. Southern Technologies Amateur Radio, 10715 SW 190th Street #9, Miami FL 33157. (305) 238-3327. BNB982

THE AMAZING UNIVERSAL CABLE TV
AND SATELLITE DESCRAMBLER. Detailed plans, theory, parts list, instructions,
and troubleshooters newsletter. 20 pages.
\$13.95 postpaid. OCTE-D, Box 276, Alburg VT 05440.
BNB985

HOBBY/BROADCASTING/HAM/CD/SUR VEILLANCE transmitters, amplifiers, cable TV, science, bugs, other great projects! For catalog, call/write (916) 534-0417. PANAXIS, Box 130-S9, Paradise CA 95967. BNB991

CELLULAR HACKERS BIBLE- \$54.45.
Cellular Programmers Bible-\$84.45, Cable
Hackers Video-\$39.95, Satellite Hackers
Bible-\$56.95, Scanner Hackers Bible\$34.45. TELECODE, P.O. Box 6426-RF,
Yuma AZ 85366-6426.
BNB993

VIDEOCIPHER/SATELLITE/SCANNER/C ABLE/AMATEUR/CELLULAR. Repair Manuals, Modification Books & Software. Catalog-\$3.00. TELECODE P.O. Box 6426-RF, Yuma AZ 85366-6426. BNB994

ROTOR PARTS ROTOR service, ROTOR accessories: Brak-D-Lays, Quik-Connects, Pre-Set mods. NEW models for sale. Free catalog. C.A.T.S., 7368 SR 105, Pemberville OH 43450.

BNB996

ONV SAFETY BELT CO.

P.O. Box 404 • Ramsey, NJ 07446

800-345-5634 Phone & FAX 201-327-2462

ONV Safety Belt With Seat Harness



OSHA

\$89.95

We Ship Worldwide Order Desk Open 7 Days/Week

ONV Tool Pouch \$15.95

Add \$4.00 For Handling VISA M/C CHECK

ONV Belt W/O Seat Harness \$74.95

CIRCLE 102 ON READER SERVICE CARD

CIRCLE 158 ON READER SERVICE CARD

SOLDER WORLD

PRINTED CIRCUIT BOARDS

It's easy to build PCB's. No camera or dark room are required. All materials, even 4 drills, along with simple instructions to use magazine or other types of artwork are included. All 6 4"x6" boards are precoated with a strong easy to use dry film photoresist. For **FREE** simple, step by step, instructions and catalog or to order the **CIRCUIT BOARD KIT** (\$45.00) call or write: Solder World, Dept. M4, 9555 Owensmouth Ave. #14, Chatsworth, CA 91311. (818) 998-0627 Fax (818) 709-2605

INTERFERENCE FILTERS

Our specialty is eliminating Broadcast Band Interference from your receiver. Antenna and powerline filters stop broadcast energy from reaching your equipment. Also available are receiver front end protectors that prevent damage from static electricity or lightning. Call (503) 923-2540 or write for a FREE information package.

Northwest Communication Laboratories 813 S.W. Highland, Suite C-310 Redmond, OR 97756 (503) 923-2540

CIRCLE 85 ON READER SERVICE CARD

MORSE CODE MUSIC?

New-Powerful-Breakthrough, All 43
Morse Code characters sent with a
rhythmic beat. A fun & easy way to
learn or retain Morse Code skills.
Now the secret is yours! order "THE
RHYTHM OF THE CODE"™ Version
II cassette today!

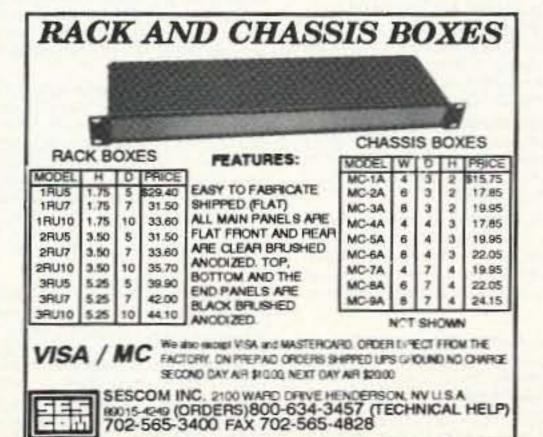
Send \$9.95 and we'll pay the shipping to:

P.O. Box 319-ST. Weymouth, MA 02188.


Check or money order only. We ship all orders within 10 days. Outside U.S.A. please add \$2, for air mail. MA residents please add 5% sales tax.

CIRCLE 2 ON READER SERVICE CARD

Say you saw it in 73



CIRCLE 167 ON READER SERVICE CARD





ORDERS: 1 (800) 231-3057 1 (713) 729-7300 or 729-8800 FAX 1 (713) 729-4766

New and Used Meters, Tubes, Transformers, Filter Capacitors



And More FREE List Call



Madison Electronics 12310 Zavalla Street Houston, TX 77085

CIRCLE 25 ON READER SERVICE CARD

Uncle Wayne's Bookshelf

REFERENCE ===

20N101 Everyday Electronics Data Book by Mike Tooley BA. Information is presented in the form of a basic electronic recipe book with numerous examples showing how theory can be put into practice using a range of commonly available 'industry standard' components and devices. 256 pp. 134 line drawings, \$18.00

20N102 Practical Digital Electronics Handbook by Mike Tooley contains nine digital test gear projects, CMOS, and TTL pinouts and tables or reference data. Introduces digital circuits, logic gates, bistables and timers, microprocessors, memory and input/output devices, before looking at the RS-232C interface and the IEEE-488 and IEEE-1000 microprocessors bases, 208 pp., 100 line drawings, \$14.50

20N103 Electronic Power Supply Handbook by Ian R. Sinclair covcrs many types of supplies—batteries, simple AC supplies, switch mode supplies and inverters. All types of supplies used for electronics purposes are covered in detail, starting with cells and batteries and extending by way of rectified supplies and linear stabilizers to modern switch-mode systems, IC switch-mode regulators, DC-DC converters and inverters. 144 pp., 90 line drawings. \$16.25

20N104 Electronic Test Equipment Handbook by Steve Money is a guide to electronic test equipment for the engineer, technician, student and home enthusiast. Provides a practical guide to widely used electronics instruments and the techniques of measuring a wide range of parameters in electronics systems. 216 pp., 123 line drawings, \$18.00

20N105 Digital Logic Gates and Flip-Flops by Ian R. Sinclair, what they do and how to use them. Seeks to establish a firm foundation in digital electronics by treating the topics of gates and flip-flops thoroughly and from the beginning. For the user who wants to design and troubleshoot digital circuitry with considerably more understanding of principles than the constructor, and who wants to know more than a few rules of thumb about digital circuits. 204 pp., 168 line drawings, \$18,00

02C30 The Commodore Ham's Companion by Jim Grubbs K9E1 160 pages of useful information on selecting a Commodore computer for the ham shack, where to find specialized programs, the Commodore-packet connection, and more! \$9.50

09D22 The World Ham Net Directory by Mike Witkowski New—2nd edition, now over 600 net listings. This book introduces the special interest ham radio networks and shows you when and where you can tune them in. \$9.50

10F091 1992 International Callbook The new 1992 International Callbook lists 500,000 licensed radio amateurs in the countries outside North America. It covers South America, Europe, Africa, Asia, and the Pacific area (exclusive of Hawaii and the U.S. possessions). \$29,95



10D091 1992 North American Callbook The 1992 North American Callbook lists the calls, names, and address information for over 500,000 licensed radio amateurs in all countries of North America, from Panama to Canada including Greenland, Bermuda, and the Caribbean islands plus Hawaii and U.S. possessions, \$29,95

O5H24 Radio Handbook, 23rd Ed. by William I. Orr W6SAI 840 pages of everything you wanted to know about radio communication. Indepth study of AC/DC fundamentals, SSB, antennas, amplifiers, power supplies, and more, \$29.50 hard cover only.

12E76 Basic Electronics Prepared by the Bureau of Naval Personnel. Thoroughly revised in 1972. Covers the important aspects of applied electronics and electronics communications. 567 pp. \$10.95

12E41 Second Level Basic Electronics Prepared by the Bureau of Naval Personnel Sequel to Basic Electronics, thorough treatment of the more advanced levels of applied electronics. Includes microwave receiving and transmitting. Hundreds of excellent diagrams, 325 pp. \$7.50

01D45 The Illustrated Dictionary of Electronics, 5th Ed. by Rufus P. Turner and Stan Gibilisco. Featuring more than 27,000 entries, an exhaustive list of abbreviations, and appendices packed with schematic symbols and conversion tables, this is by far the most comprehensive dictionary of practical electronics and computer terms available. 720 pages \$26.95

04M54 GGTE Morse Tutor From beginner to Extra class in easy selfpaced lessons. Code speeds from 1 to over 100 words per minute. Standard or Farnsworth mode. Adjustable tone frequency. Create your own drills, practice or actual exams. Exams conform to FCC requirements. 5 1/4 floppy for IBM PC, XT, AT, PS/2 or compatibles. \$19.50

04M55 Advanced Edition \$29.95

20N091 Most-Often-Needed Radio Diagrams and Servicing Information, 1926-1938, Volume One compiled by M.N. Beitman An invaluable reference for anyone involved in Vintage Radio restoration. Hundreds of schematics, writing diagrams and parts lists, all from the original sources, \$11.95

20N096 How To Read Schematics (4th Ed.) by Donald E. Herrington Written for the beginner in electronics, but it also contains information valuable to the hobbyist and engineering technician. This book is your key to unlocking the mysteries of schematics, beginning with a general discussion of electronic diagrams, \$14,95

20N097 Radio Operator's World Atlas by Walt Stinson, W0CP This is a compact (5x7), detailed, and comprehensive world atlas designed to be a constant desk top companion for radio operators, and as a replacement for the traditional bulky and outdated atlases. Also included are 42 pages of vital statistics about each country. Popular with DXers worldwide, \$17.95

20N020 Secrets of RF Circuit Design by Joseph J. Carr Written in clear non-technical language, covers everything from antennas to transistors. You will learn the basics of receiver operation, the proper use and repair of components in RF circuits, the principles of radio signal propagation from low frequencies to microwave, and much more! \$19.50

20N109 73 Magazine Index 1960-1990 A complete index to every article published in 73 Magazine through 1990. Eleven major categories, further subdivided into 25 individual subject areas, provides easy access to thousands of articles, and a wealth of technical information. Book \$15.00 IBM software (specify type) \$20.00

20N110 Product Reviews Since 1945 contains an index to 3,400 product reviews that have appeared in QST, CQ, HR, 73 and Radcom, Alphabetically listed by manufacturer, Book \$12,95

SHORTWAVE ____

06S57 1992 Passport to World Band Radio by International Broadcasting Services, Ltd. You can have the world at your fingertips. You'll get the latest station and time grids, the 1992 Buyer's Guide and more. 384 pages. \$16.50

03S11 Shortwave Receivers Past and Present edited by Fred J. Osterman Concise guide to 200+ shortwave receivers manufactured in the last 20 years. Gives key information on each model including coverage, display, circuit type, performance, new value, used value, etc. Photos on most models. The Blue Book of shortwave radio value, 1987, 104 pages, 8 1/2 x 11. \$8.95

07R25 The RTTY Listener by Fred Osterman New and expanded version. This specialized book compiles issues 1 through 25 of the RTTY Listener Newsletter. It containes up-to-date, hard-to-find information on advanced RTTY and FAX monitoring techniques and frequencies. 224 pages. \$19.95

03C09 Shortwave Clandestine Confidential by Gerry L. Dexter Covers all clandestine broadcasting, country by country: tells frequencies, other unpublished information: spy, insurgents, freedom fighters, rebel, anarchist radio, secret radio. Current publication. 84 pages. \$8.50

03M221 US Military Communications (Part 1)
Deals with US Military communication channels on
shortwave. Covers frequencies, background on point to
point frequencies for the Philippines, Japan and Korea,
Indian and Pacific Oceans, and more, 102 pages.
\$12.95

O3M222 US Military Communications (Part2) Covers US Coastguard, NASA, CAP, FAA, Dept. of Energy, Federal Emergency Management Agency, Disaster Communications, FCC, Dept. of Justice, From 14 KC to 9073 KC, 79 pages, \$12,95

O3M223 US Military Communications (Part 3) This part completes the vast overall frequency list of US Military services, from 8993 KC to 27,944 KC. 78 pages. \$12.95

09S42 The Scanner Listener's Handbook by Edward Soomre N2BFF Get the most out of your scanner radio. Covers getting started, scanners and receivers, antennas, coaxial cable, accessories, computer controlled monitoring, more. \$14.95

03S208 Radioteletype Press Broadcasts by Michael Schaay Covers schedules of Press Services by time, frequency, and country broadcasting in English, French, German, Spanish, and Portuguese. Detailed Press Agency Portraits. 120 pp. \$12.95 11T88 Tune in on Telephone Calls by Tom Kneitel K2AES Formatted as a frequency list with detailed description of each service and its location in RF spectrum, Provides basic information for casual listeners getting started and details for ardent enthusiasts. \$12.95

03K205 Guide to Radioteletype (RTTY) Stations by J. Klingenfuss Updated book covers all RTTY stations from 3MHz-30MHz. Press, Military, Commercial, Meteo, PTTs, embassies, and more, 105 pp. \$12.95

11AS10 Air Scan Guide to Aeronautical Communications (5th Ed.) by Tom Kneitel K2AES Most comprehensive guide to monitoring aeronautical communication in the US. Expanded to cover all Canadian land airports and scaplane bases, plus listings for Central America, the Caribbean, North Atlantic, and the Pacific Territories. \$14.95

07A66 Aeronautical Communications Handbook by Robert E. Evans Exhaustive, scholarly treatment of shortwave aeronautical listening. Well organized, up-to-date, 266 pp. \$19.95

07R20 A Radio Journal 1912-1940 by Russ Rennaker W9CRC A fascinating trip through time. Easy to read and informative, educational and entertaining. A trip down memory lane to the early days of radio. \$7.95

11RF13 The "Top Secret" Registry of US Government Radio Frequencies (7th Ed.) by Tom Kneitel K2AES This scanner directory has become the standard reference source for frequency and other important information relating to the communications of federal agencies. 25 to 470 MHz. \$19.95

11F52 Ferrell's Confidential Frequency List, New Revised Edition compiled by A.G. Halligey All frequencies from 4 MHz-28MHz covering ship, embassy, arco, Volmet, Interpol, numbers, Air Force One/Two, more, 376 pp. \$19.50

11SR97 National Directory of Survival Radio Frequencies by Tom Kneitel K2AES Handy and concise reference guide to high interest communications frequencies required by survivalists. Includes chapter on building emergency communications antenna systems, \$8.95

11SM11 Scanner Modification Handbook, Vol. 1 by Bill Creek provides straightforward step-by-step instructions for expunding the operating capabilities of VHF scanners. Filled with interesting text, helpful photos, tables, and figures. \$17.95

11EE06 Guide to Embassy Espionage Communications by Tom Kneitel K2AES Candid and probing examination of worldwide embassy and (alleged) espionage communication systems and networks. Extensive nation-by-nation directory of embassy stations is included. \$10.95

15D91 1992 Shortwave Directory (7th Ed.) by Bob Grove Extensively revised, the new 1992 Shortwave Directory is the consummate DXer's bible for the first 30 MHz of radio spectrum, including up-to-date and accurate VLF information as well. 270 information-packed and illustrated pages in convenient 8 1/2 x 11 format professionally bound. \$21.95

20N093 Vintage Radio 1887-1929 by Morgan E. McMahon Recaptures the excitement of the early days. The authoritative reference book for historians and collectors. \$8.95

20N094 A Flick of the Switch, 1930-1950 by Morgan E. McMahon Here's your chance to recapture the thrill of old-time radio and television. Browse through a thousand photos and fascinating old ads. Discover the fast-growing hobby of radio collecting, and perhaps find a treasure in your own attic or cellar. \$8.95

20N095 World Broadcast Station Address
Book by Gerry L. Dexter a must for the serious shortwave listener. Hundreds of addresses for shortwave
broadcast stations. Special sections with helpful information to increase your QSL percentage. \$8.95

07R26 World Wide Aeronautical Communications by Robert E. Evans This 42 page book was designed to update and augment the frequency lists published in the Aeronautical Communications Handbook-HF Edition. Contents include Aircraft/Air Traffic Control, Aircraft/Company Operations, Aviation Weather Broadcasts, Aeronautical Flight Tests, Worldwide Military Air Forces, Aero Search & Rescue, Aero Law Enforcement, NASA Flight Support, Aero Terms & Abbreviations and Aero Tactical Identifiers, \$6.95

11T89 Scanner Modification Handbook Vol. 2
by Bill Creek Here it is—a companion to Vol. I. In
fact, Vol. 2 has a section that provides improved approaches and updated techniques for the mods in Vol.
1. There's 18 new, exciting modifications for popular
scanners and it is fully illustrated with photos and
schematics, highly detailed step-by-step instructions so
that the average hobbyist can do these performance enhancing modifications. This is an all new book that has
all new mods, \$17.95

(RTTY) New 5th Ed. A comprehensive manual covering radioteletype news monitoring—contains all information—antenna, receiving, terminal units, plus three extensive frequency lists. Covers 65 World Press Services broadcasting in English. "The Original Press Book." 84 pp. \$8.95

03R01 World Press Services Frequencies

VIS Study Cards Advance the easy way with VIS Study Cards. Compact, up-to-date Flash Cards with Key Words, Underlined, Quiz on back. Formulas worked out. Schematics at your fingertips. Used SUCCESSFULLY by ages 6 to 81!

NOVICE	VIS01	\$11.95
TECH	VIS02	10.95
GENERAL	VIS03	9.95
ADVANCED	VIS04	15.95
EXTRA	VIS05	14.95

Lanze Code Programs—(Available on 5 1/4° disk.) Inexpensive complete study guide code programs for both the C64/128 Commodores and the IBM compatibles. Programs include updated FCC questions, multiple choice answers, formulas, schematic symbols, diagrams, and simulated (VE) sample test.

M Pan# C	ommodore	Part#Price
IBM01	COM01	\$14.95
1BM02	COM02	\$14,95
1BM03	COM03	\$14.95
IBM04	COM04	\$19.95
IBM05	COM05	\$19.95
	IBM01 IBM02 IBM03 IBM04	IBM02 COM02 IBM03 COM03 IBM04 COM04

IBM06 COM06 IBM/Commodore Tech No Code—Lanze Code Program contains all the authorized FCC questions and answers used in testing formulas, schematic symbols, diagrams, and sample test for passing the new Technician No Code license. \$24.95

IBM97 Amateur Radio Part 97 Rules (includes updated, revised Commission's Rules, September 30, 1989) 5 1/4" disk IBM compatible only, \$9.95

ARRL BOOKS =====

AR1991 ARRL 1992 Handbook (68th Ed.) 39 chapters, featuring 2,100 tables, figures and charts. The most comprehensive, well organized and affordable source of amateur radio reference material, 1232 pages \$25.00

AR1086 ARRL Operating Manual Packed with information on how to make the best use of your station, including: interfacing home computers. OSCAR, VHF-UHF, contesting \$17.00

AR0194 Antenna Compendium Vol. 1 Materials on verticals, quads, loops, yagis, reduced size antennas, baluns, Smith Charts, antenna polarization, and other interesting subjects, \$10,00

AR2545 Antenna Compendium Vol. 2 42 papers covering verticals, yagis, quads, multiband and broadband systems, antenna selection, and much more. \$12.00

AR2626 Companion Software for Antenna Compendium Vol. 2 5 1/4" MS-DOS Roppy. \$10.00

AR0488 W1FB's Antenna Notebook by Doug De-Maw WIFB Get the best performance out of unobtrusive wire antennas and verticals. Build tuners and SWR bridges, \$8.00

AR0348 QRP Notebook by Doug DeMaw W1FB Presents construction projects for the QRP operator, from a simple 1 watt crystal-controlled transmitter to more complex transceiver designs, \$9.50

AR4141 W1FB's Design Notebook by Doug De-Maw WIFB This plain language book is filled with simple practical projects that can be built using readily available components and common hand tools, \$10.00

AR2200 Antenna Impedance Matching by Wilfred N. Caron Most comprehensive book written on using Smith Charts in solving impedance matching problems.

AR0402 Solid State Design Chock full of good, basic information, circuit designs and applications: descriptions of receivers, transmitters, power supplies, and test equipment. \$12.00

AR3290 Companion Software for Weather Satellite Handbook 5 1/4" MS-DOS Floppy, \$10.00

AR3193 Weather Satellite Handbook (4th Ed.) by Dr. Ralph Taggart WB8DQT Hot off the press! Expanded and revised to reflect today's weather-fax satellite technology, \$20,00

AR3291 Now You're Talking!: Discover the World of Ham Radio Successor to the immensely popular Tune in the World with Ham Radio, Covers everything you need to know to earn your first Amateur Radio license. More than a study quide, this book will help you select equipment for your ham radio station and explain how to set it up-everything you'll need to know to get on the air! An ARRL Publication, \$19.00

AR3292 Your Introduction to Morse Code: Practice Cassettes Companion code course to Naw You're Talking!, this kit includes two 90 minute cassette tapes. Prepares you for the 5 WPM Morse code exam to earn your Novice license or add high-frequency worldwide communications privileges to your code-free Technician license, \$10,00

AR0437 ARRL Repeater Directory 1992-1993 Over 19,000 listings with digipeaters, bandplans, CTC-SS (PL(TM)) tone chart, compilation of frequency coordinators, ARRL special service clubs, and beacon listings from 14 MHz to 24GHz. \$6.00

AR1033 The DXCC Companion by Jim Kearman KRIS spells out in simple, straightforward terms what you need to be a successful DXer. \$6.00

AR1250 Log Book—Spiral \$3.50

ARA341 Interference Handbook Written from an RFI sleuth's perspective. His experience in solving interference problems, \$12.00

AR2197 Data Book Valuable aid to the RF design engineer, technician, radio amateur, and experimenter. Commonly used tables, charts, and those hard-to-remember formulas, \$12.00

AR2960 Transmission Line Transformers (2nd Ed.) by Dr. Jerry Sevick W2FM1 Practical designs and specific information on construction techniques and sources of material. More designs for antenna tuners, hybrids, and for the VHF and UHF bands, 272 pp.

AR0410 Yagi Antenna Design Originally published as a series in Ham Radio, polished and expanded by Dr. Lawson, \$15.00

AR2171 Hints and Kinks Find the answer to that tricky problem. Ideas for setting up your gear for comfortable, efficient operation. \$8.00

AR3169 QRP Classics Collection of articles from last 15 years of ARRL publications on building receivers, transmitters, transceiver, accessories, 288 pp.

ARRL License Manuals All the theory you need to pass your test. Complete FCC question pools with answers.

AR2375 Technician Class

AR2383 General Class \$6.00

AR0166 Advanced Class

AR2391 Extra Class \$8.00

AR3185 The Satellite Experimenter's Handbook, (2nd Ed.) by Martin Davidoff K2UBC Expanded and revised, this 2nd edition of "The Satellite Experimenter's Handbook" is your guide to using and designing satellites, focusing on those built by and for the international radio amateur community, \$20,00

\$6.00

AR0477 Low Band Dxing How to meet the challenges of the differeent forms of 160, 80, and 40 meter propagation with effective antennas, equipment, and opcrating strategies. \$10.00

AR2456 FCC Rule Book (8th Ed.) A must for every active radio amateur, \$9.00

AR2030 Your Gateway to Packet Radio (2nd Ed.) Tells everything you need to know about this popular new mode; how to get started, equipment you need, and more, \$12.00

AR2103 Satellite Anthology The latest information on OSCARs 9 through 13 as well as the RS satellites. Information on the use of digital modes, tracking antennas, RUDAK, microcomputer, and more! \$5.00

AR2898 Space Almanac by Anthony R. Curtis K3KXK Captures the breathtaking recent news from space. Includes information on Amateur Radio satellites. Find almost everything about man's trip to the stars, 960 pp. \$20,00

AR2083 Complete DX'er (2nd Ed.) by Bob Locker W9KNI Learn how to hunt DX and obtain hard-to-get QSL cards, \$12.00

AR2065 ARRL Antenna Book The new 16th Edition represents the best and most highly regarded information on antenna fundamentals, transmission lines, design, and construction of wire antennas. Over 700 pages, over 900 figures. An ARRL Publication. \$20.00

AR3293 Morse Code: The Essential Language by L. Peter Carron Jr. W3DKV has been expanded and revised in its 2nd edition. Peter Carron details its fascinating history as well as sharing practical learning information. Readers will learn how to handle distress calls heard not only on the hambands but on maritime and aircraft frequencies. Copyright 1991, softcover. An ARRL Publication. \$6.00

CODE TAPES ===

One answer to the no-code brou-ha-ha is to make the code so simple to learn that it's a non-problem. Herewith the world's easiest code course-tens of thousands of hams have gotten their licenses this amazing new shortcut way. It's failure-proof. Most people are able to whip through the Novice test after spending less than three hours each on Genesis and The Stickler. People who have given up on other code courses find this one does the job in a jiffy. Going after your General? It's about time. Use the Back Breaker and you'll be there before you know it. A week should do it. Warning: 20 wpm code almost invariably appears to cause irreparable, irreversible, permanent brain damage. Uncle Wayne accepts no responsibility whatever for anything that happens to those who are foolish enough to use the Courageous 20 wpm tape.

73T05 "Genesis" 5 wpm-This beginning tape, takes you through the 26 letters, 10 numbers, and necessary punctuation, complete with practice every step of the way. The ease of learning gives confidence even to the faint of

73T06 "The Stickler"

6+ wpm-This is the practice tape for those who survived the 5 wpm tape, and it's also the tape for the Novice and Technician licenses. It is comprised of one solid hour of code. Characters are set at 13 wpm and spaced at 5 wpm. Code groups are entirely random characters sent in groups of five-definitely not memo-

Item

Title

73T13 "Back Breaker"

13+ wpm—Code groups again, at a brisk 13+ wpm so you'll be really at ease when you sit down in front of a steely-eyed volunteer examiner who starts sending you plain language code at only 13 per. You'll need this extra margin to overcome the sheer panic universal in most test situations. You've come this far, so don't get code shy now!

73T20 "Courageous"

Price

20+ wpm-Congratulations! Okay, the challenge of code is what's gotten you this far, so don't quit now. Go for the extra class license. We send the code faster than 20 per. It's like wearing lead weights on your feet

Total

UW0992

when you run: You'll wonder why the examiner is sending so slowly!

05A95 * Easy-up Antennas for Radio Listeners and Hams by Edward M. Noll Like to learn how to construct low-cost, easy-to-crect antennas? Easy-up Antennas will help you. \$16.50

01A70 * Practical Antenna Handbook by Joseph J. Carr Design, build, modify, and install your own antennas. Carr. a 20-year veteran of technical writing, has a unique ability to present complex technical concepts in an easy-to-understand way. 416 pp. \$21.50

20N108 The Easy Wire Antenna Handbook by Dave Ingram K4TWJ Gct out your roll of wire and your wire cutters, you are ready to go with this new practical and easy to understand book. Gives you all of the needed dimensions for a full range of easy to build and erect "sky wires." Covers all of the many types of wire antennas along with a lot of his antenna secrets and "how-to-do" helps, \$9.50

UHF/VHF/PACKET:

09V11 The Basic Guide to VHF/UHF Ham Radio by Edward M. Noll This book provides a first rate introduction to life on the 2,6 and 1,25 meter bands as well as 23, 33, and 70cm, \$6.50

01P22 The Packet Radio Handbook by Jonathan L. Mayo KR3T "...an excellent piece of work. Well worth reading for both the experienced and the new packeteer...the definitive guide to amateur packet operation."-Gwyn Reedy W1BEL Only \$15.00

20N019 U.S. Repeater Mapbook by William Smith N6MQS The Guide for traveling radio amateurs gives you repeater frequencies, and locations on easy to read state map. Includes all 50 states, and 28-1200 MHz.

03R02 RTTY Today by Dave Ingram K4TWJ Only up-to-date RTTY book in existence. Covers all facets of RTTY. Most comprehensive RTTY guide ever published. Fully illustrated. 112 pages, \$8.50

BOOKS FOR BEGINNERS =

20N018 Technician Class License Manual: New No-Code by Gordon West This book will cover everything you need to become a Technician Class Ham, Every exact question and answer on the examinations is found in this one book covering element 2 and element 3A question pools. Gordon West tells you the right answer and then explains in detail why the answer is correct. Fully illustrated text, frequency chart showing privileges, list of examiners and an FCC Form 610 application, \$9.95

20N092 The Wonderful World of Ham Radio by Riehard Skolnik, KB4LCS This book addresses the plea that something simple, clear, and fun be written to introduce young people to amateur radio. Pick one up for the new ham in your life, \$7.95

20N100 Electronics Build and Learn (2nd Ed.) by RA Penfold combines theory and practice so that you can 'learn by doing.' Full construction details of a circuit demonstrator unit that is used in subsequent clupters to introduce common electronic components. Describes how these components are built up into useful circuits, oscillators, multivibrators, bistables, and logic circuits. 128 pp., 18 photos, 72 line drawings. \$12.50

20N099 Digital Electronics Projects for Beginners by Owen Bishop contains 12 digital electronics projects suitable for the beginner to build with the minimum of equipment. 128 pp., 56 line drawings. \$12.50

AR2073 Novice Antenna Notebook A beginners guide to easy and effective antennas and tuners you can build. \$8.00 An ARRL Publication.

AR2871 W1FB's Help for New Hams by Doug DeMaw W1FB Complete for the newcomer. Put together a station and get on the air. \$10.00 An ARRL

AR2286 First Steps in Radio by Doug DeMaw W1FB Series of QST articles. See components assembled into practical circuits and how the circuits make up your radio gear. \$5.00 An ARRL Publication.

20N021 No Code Ham Radio Education Package Computer software package. Clear, concise, and easy to understand. This package includes computer aided instruction software (IBM compatible), 200 page Ham Radio Handbook, and complete FCC Part 97 Amateur Radio rules and regulations. No prior knowledge of electronics is needed, \$28.95

20N022 Ham Operator Education Package Computer software contains five IBM compatible discs with all questions for all license classes, plus "Morse Academy" code teaching software that takes you from 0-20 wpm. Effortless and uncomplicated, everything is done from easy to understand menus. Review all questions, print out sample tests or take exams administered right at the computer keyboard. \$28.95

Uncle Wayne's Bookshelf Order Form

You may order by mail, telephone, or fax. All payments are to be in US funds. Allow 3 weeks for delivery.

Qty.

	SHIPPING	
SHIPPING U.S. add \$3.00 mail, \$4.00 UPS. Canada add \$4.00 mail. U.P.S. to Canada and all foreigh of Make checks payable to "Uncle W		NH.
Name		
22.0		
Street	State	Zip
Street		200 110
Street City TOTAL \$		200 110
Street City TOTAL \$ AE DMC DV	— □Check/Mon	200 110
	— □Check/Mon	ey Order on Date ——

Mail: Uncle Wayne's Bookshelf, 70 Route 202N,

Peterborough, NH 03458

RANDOM OUTPUT

David Cassidy N1GPH

A few months ago, I wrote in this space that the debate over the codeless license was a moot point—that it had proved itself successful and a positive change for amateur radio. At that time, I said it was time to move on to other matters. It seems that I was wrong, and one more time I feel compelled to beat this dead horse.

I was checking messages on my local packet BBS the other day when I
came across something that shocked
and angered me (I wish I had made a
copy of the message, so I could give it
to you verbatim). The packet message
told a story of an amateur radio club
that restricted its members who were
Technicians by not allowing them to
use autopatch on the club's repeater
and by not letting them vote in club
elections. The writer wanted other people's opinions on whether or not this
was legal.

While the policy of this club may be legal (after all, it is their equipment and organization, and they can do whatever they want), I don't think the legality of their actions is the point. The point (other than why anyone with an ounce of common sense would choose to associate with these self-inflated snobs) is what this group is saying about amateur radio. We are in a hobby that focuses on communications. So, what exactly is this club communicating?

"We think we are better than certain other amateurs."

"We don't care about the future of amateur radio."

"We are boring people, and we could care less about new ideas."

"We're not interested in helping newcomers to this hobby."

"If we don't already know you, stay off our repeater!"

Is this what we want? Is this the spirit of the Amateur Radio Service?

I have something I'd like to say to this club, its officers, and any other group or individual who thinks there is room for this kind of prejudice in amateur radio: We don't need you or your back-of-the-bus mentality. You are hurting amateur radio, and if you can't control your zealous hatred, please do us all a favor and crawl back under the rock from which you emerged. Face it. Amateur radio has a codeless license. Eventually, Morse code will be dropped from all license classes. So why don't you just leave now and let the rest of us work on the future of this hobby?

Phew! I feel a lot better.

If You're Not Part of the Solution . . .

The future of amateur radio is not tied up in whether you or I like or don't like having the Morse code as an element of amateur radio license testing. The future of amateur radio is very much tied up with whether or not we tolerate the kind of regressive, bigoted ignorance displayed by the ham club

mentioned above. If we can't stop living in the past, which includes hanging on to a century-old communications mode as a licensing requirement, how are we going to help pioneer and popularize spread spectrum, digital voice and video, personal satellite communications, etc.?

Do not delude yourself into thinking that we can't help pioneer these technologies, because we must. If we do not find justification for the existence of an Amateur Radio Service by providing advances and testing new communications modes, there will no longer be an Amateur Radio Service. Our frequencies are too valuable (not just to U.S. companies, but to the world), and the old reasons for our existence are no longer valid.

If we are going to enter the 21st Century with anything even resembling amateur radio as we now know it, we have to look towards the future, and guard against the harmful and hurtful attitudes of clubs like the one I mentioned.

A Call to Action

First of all, if you are involved with a club like the one mentioned above, GET OUT! Why should you lend your support to a bunch of ignorant bigots? Stay off their repeater, too. Without a regular infusion of new blood, they will eventually wither up and blow away.

What do you do now? Get a couple of local hams together and start your own club. You don't have to have a fancy clubhouse and a club station and a repeater to start a club. Meet in a different member's home every month. Choose a relatively inactive repeater and make it your home base (that shouldn't be too tough, since most repeaters are inactive). Plan fun and interesting meetings and activities, and the local hams who really care about amateur radio will flock to join your club.

One final thing. I want to hear from you. All of you. I want to know if there are other clubs out there like the one described above. I especially want to hear from new Technicians. Are you experiencing the same thoughtless bigotry?

I want you to name names. I want to know the names of the clubs, and the names and callsigns of the club officers. Don't worry, I'll keep your name out of this. I'll check out any information I get, and if I find clubs like the one above—clubs that are determined to hurt amateur radio—I'll see that the names of the clubs, as well as the names of the club officers involved, get printed in 73 and Radio Fun. We can call it "The Amateur Radio Hall Of Shame."

Write to me c/o 73 Amateur Radio Today, 70 Route 202 North, Peterborough NH 03458.

PROPAGATION

Jim Gray W1XL

Jim Gray W1XU 210 East Chateau Circle Payson AZ 85541

As I write this, June is coming to a close. You may recall in my June forecast the days of June 6th, 10th and 16th were "likely to be the focus of some extreme ionospheric upsets . . . and violent atmospheric storms around these dates." Well, we had the violent atmospheric storms all right, beginning on the 15th and extending to the 20th! A line of tornadoes extending from southwest to northeast marched across the U.S. and hit the states of Illinois, Michigan, Minnesota, Wisconsin and others, with much damage and even some fatalities. This period was considered by the National Weather Service to be the worst in many years. The bands

weren't any too good, either, on the forecast "Poor" dates. On June 25th between 2100 and 2200 hours UTC, all the HF bands went "dead" from a major solar flare at 2042 hours, followed by a satellite proton event at 2045 hours. It takes a short while following eruption of a solar flare for the full effect to reach the earth and influence the ionosphere so drastically. The bands recovered gradually in about two hours and were in full service again on the 26th. It always seems that conditions turn from very poor to very good within a day of a major flare. The Earth's ionosphere is prodded into violent activity by the influx of particles from the sun . . . sometimes even for the better!

What about September—the subject of this report? You may expect similar effects of poor propagation and violent atmospheric and geophysical activity on the days surrounding the 10th, beginning as early as the 8th and possibly extending to the 12th. Early September until about the 15th is likely to show Fair to Poor to Very Poor conditions while the remainder of the month will probably exhibit Fair to Good to Very Good conditions.

September's autumnal equinox is a great time for DX to begin rolling in from all parts of the earth, and this month is likely to be no exception. Whereas the solar flux levels began going down abruptly in June, there is reason to believe that there will be a slight increase and consequent improvement of all HF band conditions from about September 15th to 30th. Magnetic field stability will increase, and the "A" and "K" indexes are likely to be low . . . all good signs for HF propagation. Although the bands above, say, 20 meters will

begin closing at dusk and will not be open far into the night (except on Ver Good days/nights) the bands below 20 meters, all the way down to 160 meters will improve greatly, and can afford all night DX from the USA to some part of the world or other. Short skip will also occur, but not as frequently as in mid summer. September marks the begin ning of excellent fall conditions on the HF bands.

Please let me know through 73 Ama teur Radio Today, or directly, how these forecasts turn out for you. I am alway interested in improving my "batting average" and need your input of comments, suggestions and ideas for this column. Thanks, and see you nex month.

EASTERN UNITED STATES TO:

GMT:	00	02	04	06	80	10	12	14	16	18	20	2
ALASKA	15"	20	20	20	-	-		_	_	-	_	15
ARGENTINA	15	15	20	20	40	-		10	_	_	10	11
AUSTRALIA	10	15	20	20	-	40	20	20	-	-	-	10
CANAL ZONE	15	40	40*	40.	40.	-	20	10	10	10	10	10
ENGLAND	20	40	40	40		-	20	10	10	10	15	2
HAWAII	10	15	20	20	40	40	20	20		_	-	11
INDIA	20	20	-	-	-	-	-	15		-	-	-
JAPAN	15*	20	20	20	-	_	-	-	-	-	-	15
MEXICO	15	40	40*	40	40.	-	20	10	10	10	10	1
PHILIPPINES	-	-	20	20	-	-	20	15*	15"	-	-	-
PUERTO RICO	15	40*	401	40*	40	_	20	10	10	10	10	1
SOUTH AFRICA	40	20	20	20	-	-	-	_	10	10	10	1
U.S.S.R	-	40	20	20	20	_	-	10	10	15	20	2
WEST COAST	10	15	20	20	10/40	m/4	_	_	-	10	10	1

CENTRAL UNITED STATES TO:

ALASKA	10	15	20	20	20	_	-	_	-	_	-	-
ARGENTINA	15	15	20	20	20	_	_	10	-	_	10	1
AUSTRALIA	10	15	15	20	20	40*	40	20	-	_	15	1
CANAL ZONE	15	15	20	20	-	40	40	10	10	10	10	1
ENGLAND	-	-	-	-	-	_	10	10	15	15	20	2
HAWAII	15	15	20	20	40*	40*	40	20	-	_	10	1
INDIA	-	20	-	_	-	_	-	20*	15	_	-	-
JAPAN	10	15	20	20	20	-	-	_		_	-	-
MEXICO	15	15	20	20	-	40	40	10	10	10	10	1
PHILIPPINES	15	-	-	-	-	_	-	20	10	10	-	-
PUERTO RICO	15	15	20	20	-	40	40	10	10	10	10	1
SOUTH AFRICA	20	20	20	-	-	_	-	-	10	10	15"	1
U.S.S.R.	-	_	20	-	-	-	20	15	15	15	20	2

WESTERN UNITED STATES TO:

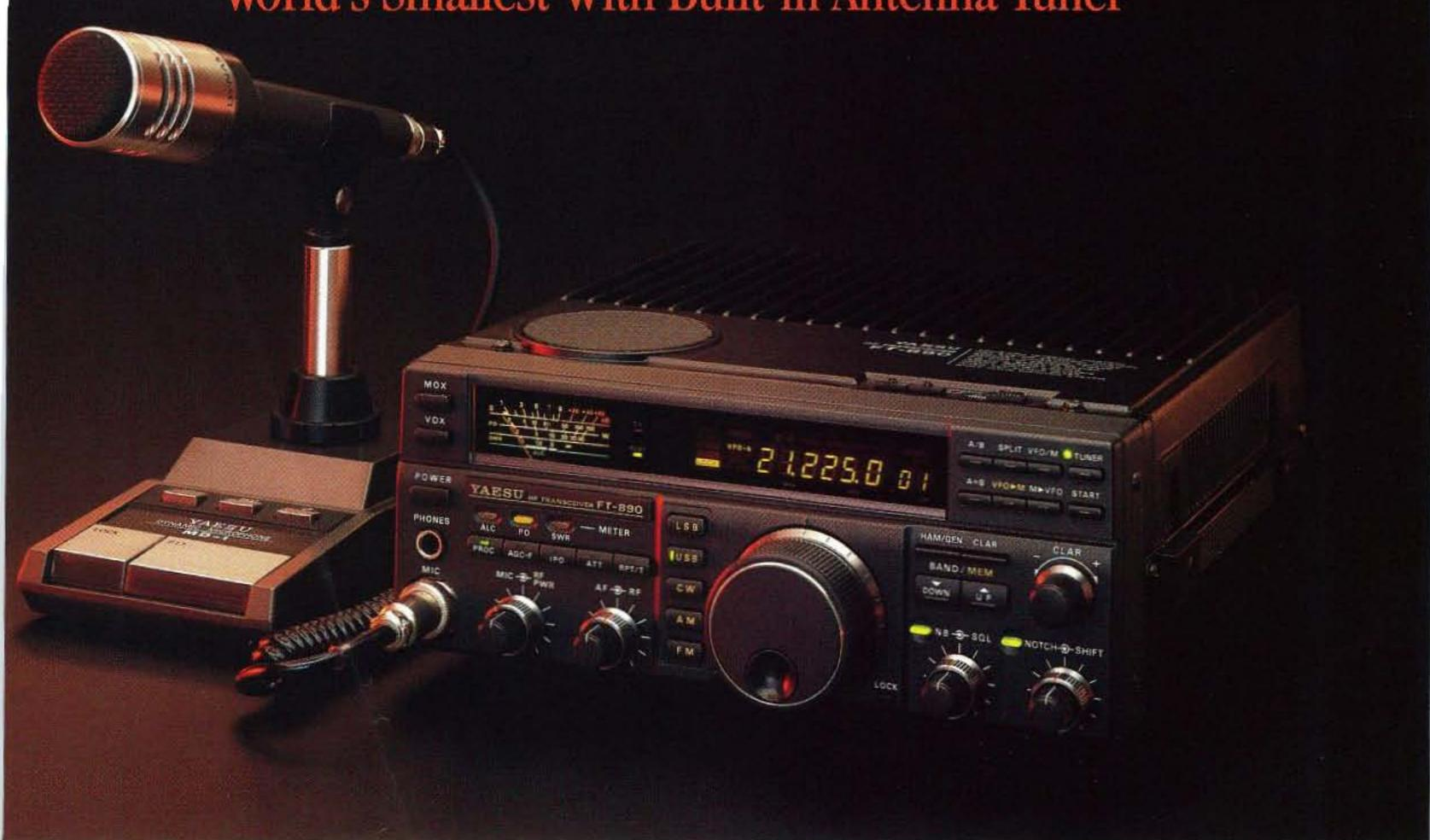
ALASKA	10	15*	-	20	20	20	20	20	20	20	_	1
ARGENTINA	10	15	15	20	20	20	-	-	10	-	10	1
AUSTRALIA	10	15*	15*	201	20	20	40	-	-	-	-	1
CANAL ZONE	10	15	15	w/m	4/20	-	-	-	15*	10	10	1
ENGLAND	-	_	-	-	_	_	-	+	15	20	15	-
HAWAII	10	10	15	20	40	40*	40	40	15	15	-	1
INDIA	-	20,050	-	-	-	-		-	20,551	15"	_	-
JAPAN	10	15"	-	20	20	20	20	20	20	20	-	1
MEXICO	10	15	15	49/30	4/2	-	-	-	15*	10	10	1
PHILIPPINES	10	10	-	-	-	-	-	-	20.	15	15	-
PUERTO RICO	10	15	15	10/m	4/2	-	-	-	15"	10	10	1
SOUTH AFRICA	20	20	-	20	-	_	-	-	-	10	15	1
U.S.S.R.	-	-	-	20	20	-	-	-	15	15	20	2
EAST COAST	10	15	20	20	Bla	E/c		_	-	10	10	1

T | 10 | 15 | 20 | 20 | "/e| "/e| -- | -- | 1 Try nest higher band (1) Officult path

SUN	MON	Septe TUE	FRI	SAT		
		1 G	2 F	3 F	4 F-G	5 G-F
6 F	7 F-P	8 P	9 VP	10 VP	11 VP	12 P
13 P-F	14 F	15 F	16 F-P	17 P	18 P	19 P-F
20 F-G	21 G	22 G-F	23 G-F	24 G	25 G	26 G
27 G	28 G	29 G	30 G			


FT-890AT...Light Years Ahead.

World's Smallest With Built-in Antenna Tuner





Rear Panel: Seldom used controls are located on rear panel allowing clean uncluttered front panel design.



Antenna Tuner: High speed with 31 memories automatically stores most recent antenna matching settings for instant recall while changing operating frequencies.



Mobile Installation: The compact design and built-in antenna tuner makes the FT-890 a great mobile companion, using the optional mounting bracket kit (MMB-20).

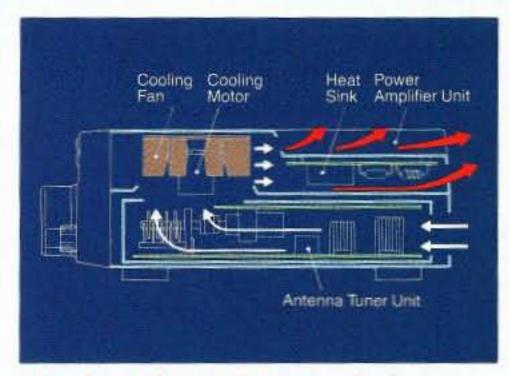
Superior Performance

The FT-890 is an extraordinary achievement, featuring DLT (Digital Linear-phase Tuning) for silky smooth tuning. Including the advanced RF Front End design of the FT-1000 for superior receiving performance. Compare the advantages for yourself, it's ready to go when you are! Call your nearest Yaesu dealer for one of the best DX-pedition radios ever.


YAESU

Performance without compromise.™

Specifications subject to change without notice. Specifications guaranteed only within amateur bands. One Year Limited Warranty on all Amateur Products.



DFCS (Duct Flow Cooling System): This unique system allows 100% duty cycle on FM and RTTY for up to 30 minutes of continuous transmission.



Radio & Matching Power Supply: The FT-890 is ideal for home, mobile or field use with the optional power supply. Significantly smaller and lighter than competing units.

© 1992 YAESU, 17210 Edwards Road, Cerritos, CA 90701

PEAK PERFORMANCE

Kenwood—the hallmark of quality in HF communications

FREE

HS-5 Headphone with purchase! A \$67.95 retail value. See your Kenwood dealer for details.

TS-450S HF Transceiver

Kenwood's TS-450S displays a wealth of engineering expertise derived from years of experience with transceiver technology. Covering all nine amateur bands—in SSB, CW, AM, FM and FSK modes—with powerful 100W outp (40W for AM), the TS-450 can star in virtually any role. Its compact,

lightweight construction and rugged reliability make it especially suited for "DX-peditions." Advanced features incluc Kenwood's Advanced Intercept Point (AII system for improved dynamic range, a Direct Digital Synthesizer for fine (1Hz) tuning, automatic antenna tuner (built-in or optional), and the optional DSP-100 digital signal processor.



TS-850S HF Transceive

POWER OF THE STATE OF THE STATE

Tried and true, Kenwood's TS-850S is the perfect choice the experienced HF operator who wants uncompromising performance plus user-friend convenience. Among the impressive credentials of this top-flight HF transceiver are Direct Digital Synthesizer and digital PLL system to permit ultra-fine (1Hz) tuning, and 1 memory channels with 3 scan modes. Options include the DSP-100 digital signal process and a preprogrammed automa antenna tuner.

KENWOOD U.S.A. CORPORATION COMMUNICATIONS & TEST EQUIPMENT GROUP P.O. BOX 22745, 2201 E. Dominguez Street Long Beach, CA 90801-5745

KENWOOD ELECTRONICS CANADA INC. 6070 Kestrel Road, Mississauga, Ontario, Canada L5T 1S8



...pacesetter in Amateur Radio