
# 73 Amateur Susa \$2.95 USA \$2.95 USA \$3.95 RADECADE OF PACKET



The Next Generation in Digital Communications

73 Reviews the New AEA PK-900 and PC Pakratt for Windows





Icom continues to dominate the industry with exceptional product design and innovation. The IC-24AT firmly established Icom as the leader in dual band technology. Now the IC-W2A gives you the advantage of choosing the dual bander best suited for your needs.

E

The new IC-W2A dual band handheld sets the pace with its sleek design and superior characteristics. Designed for the user who demands the finest features available, the IC-W2A boasts simultaneous dual band receive. Listen to one band while talking on the other! Three tuning systems, high speed scanning with priority watch and 60 memory channels add to the luxurious IC-W2A.

Both the IC-W2A and IC-24AT give you full operation on the two-meter and 440MHz amateur bands with outstanding wideband receive capability.

Each unit features up to five watts of power, programmable scanning, priority watch, a battery saver, DTMF pad for memory channel autopatching, 24 hour clock with timing system, multi-function LCD readouts...the list is infinite. See the IC-W2A and the IC-24AT today at your authorized Icom dealer.

## SETTING THE PACE IN DUAL BAND DESIGN

For full details and specifications on the IC-W2A and IC-24AT, call the Icom Brochure hotline at 1-206-450-6088.

CORPORATE HEADQUARTERS ICOM America, Inc., 2380-116th Ave. N.E., Bellevue, WA 98004

Customer Service Hotline
(206) 454-7619

CUSTOMER SERVICE CENTERS 18102 Skypark South, Suite 52-B, Irvine, CA 92714

3071 - #5 Road, Unit 9, Richmond, B.C. V6X 2T4 Canada

All stated specifications are subject to change without notice or obligation. All ICOM radios significantly exceed FCC

regulations limiting spurious emissions. The ICOM logo is a registered trademark of

ICOM America, Inc. W2A693





### STARTEK INTERNATIONAL INC. FREQUENCY COUNTERS

#### Auto Trigger & Hold

now, for the first time, available on inexpensive, portable counters with our new ATH™ Series. This feature is the most significant improvement ever made to the pocket sized counters! It allows "Hands Free" operation to automatically read & hold a signal as quick as 80 ms or 8% of a second.

Our ATH™ circuitry is super fast because it does not require the time for multiple readings, like digital filtering techniques.

The ONE-SHOT ATH ™ feature is standard on the ATH-30. Using controls and indicators on top of the unit, it will hold the first reading until manually reset. (The ONE-SHOT feature is a \$40 option on the ATH-15.)

#### Say goodbye to random counting & false readings with the ATH™ Series

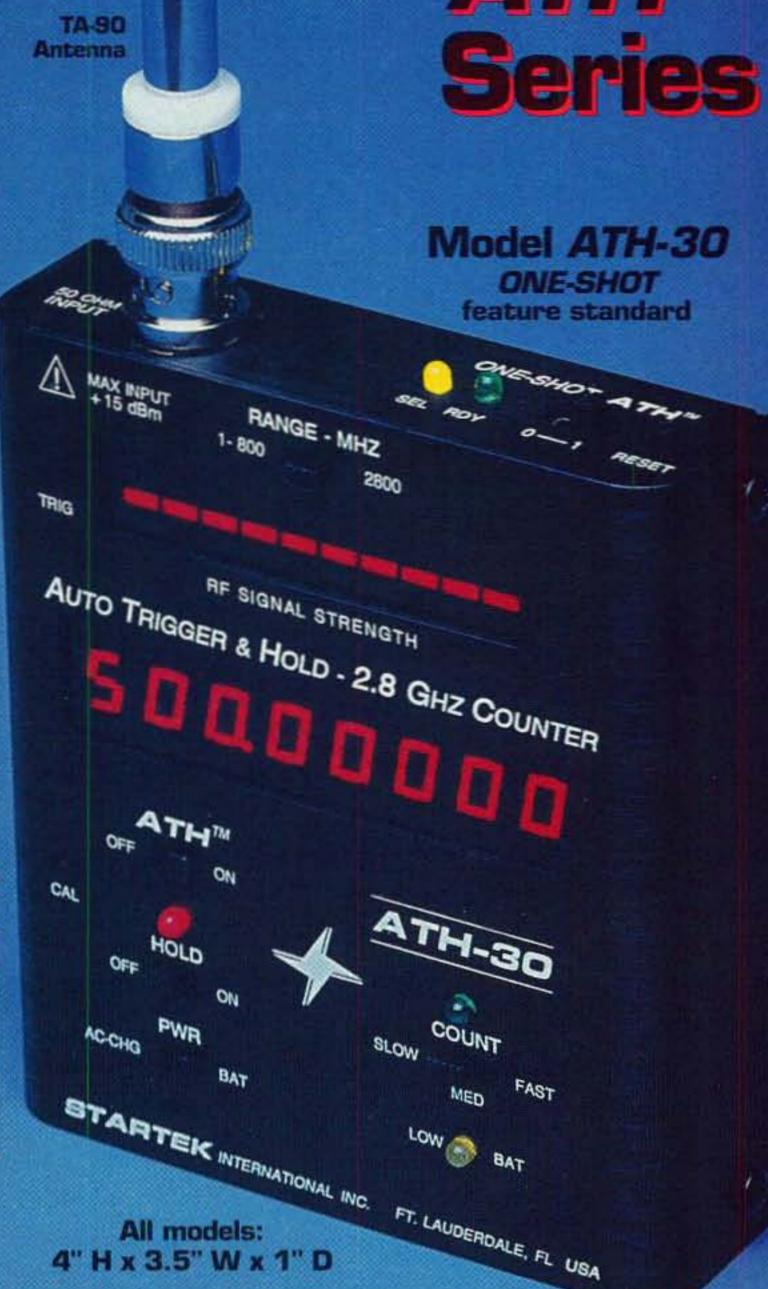
#### ATH™ Series features include:

- Easy to use simple controls
- Ultra fast response time -800% faster
- Extra bright LED digits
- 3-5 hour battery operation
- Automatic clean dropout.
- Maximized sensitivity, <1 mv typical</li>
- 4 GHZ signal strength Bar Graph
- 2 ranges 6 fast gate times
- 9-12V auto-polarity power jack
- StarCab™ aluminum cabinet.



ALL MODELS MADE IN U.S.A.

NEW WARRANTY 5 years all parts 1 year labor ALL MODELS



Mew



ALL **FREQUENCY** COUNTERS NI-CADs &

PRICED WITH AC ADAPTOR

## Orders & Information 305-561-2211 800-638-8050

#### In Stock...Same Day Shipment

Frequency Counters SPECIAL 1350 1-1300 MHZ 119\$129. 3 gate times, quality & economy 3500 10 HZ-3500 MHZ 239 250. Extremely wide frequency range 15-BG (not shown) 1-1500 MHZ 169 220. Ultra high sensitivity, Bar Graph 35-BG 1-3200 MHZ 249 265. Ultra high sensitivity, Bar Graph New ATH™ Series 199 285 1-1500 MHZ, ATH ATH-15 1-2800 MHZ, ATH, ONE-SHOT 259 299. ATH-30

	HST-15	HIGH STAB TCXO fact. inst. opt 0.2 PPM accuracy	ion, 00 125.
	Accessories		
	A CC-90	Case for all models	12.
8	B TA-90	Telescope BNC antenna	12.
	C TA-90-L	Telescope elbow antenna	16.
	D RD-150	150 MHZ rubber duck	16.
×	E RD-2750	27-50 MHZ rubber duck	28.
	F RD-800	800 MHZ rubber duck	29.
	G M-207-IC	Interface cable for MFJ-207	10.
	H P-110	200 MHZ, 1x, 10x probe	39.
	J LP-22	Lo-Pass, audio usage probe	25.

Direct, 50 OHM probe

20.

STARTEK INTERNATIONAL INC.

Factory Direct Order Lines

SAME DAY SHIPMENT

**Orders Only** 

FAX 305-561-9133

398 NE 38th St., Ft. Lauderdale, FL 33334

Terms: Shipping/handling charges U.S. & Canada 5% (\$5 min., \$10 max) Others add 15%. FL residents add 6% tax. COD fee \$5. VISA, MC, Discover accepted. Prices & specifications subject to change without notice or obligation.

K DC-10

### THREE NEW MODELS STARTING AT \$1295.00 1800 MHZ SPECTRUM ANALYZER

ALL NEW Opt.6 10 DIGIT CENTER FREQUENCY DISPLAY AND FREQ. COUNTER



MADE IN THE

\$1295.00 MODEL SA600A 2 MHZ TO 600 MHZ

\$1595.00 MODEL SA1000A 2 MHZ TO 1000 MHZ

\$1895.00 MODEL SA1800A 2 MHZ TO 1800 MH

ONE FULL YEAR WARRANTY

LCD CENTER FREQUENC OPTIONAL SEE Opt.6 BELOW

- \*TWO-WAY RADIO SERVICE
- \*TUNE CAVATIES, FILTERS, DUPLEXERS
- \*CATY, MATY, SATELLITE SERVICE

THE ULTIMATE LOW COST SPECTRUM ANALYZER: Thats a bold statement but the ITC SA Series Spectrum Analyzers are the best performance to price ratio Analyzers on the market today. You will have to spend over \$10,000.00 to find an Analyzer with the same total flexability ease of operation and electrical performance of the ITC mokel SA600A, SA1000A & the all New SA1800A Analyzers.

- **\*EMI RFI TESTING**
- \*TV-RADIO BROADCAST MAINTANCE
- \*CHECK RF CABLES, RF AMPS & RF SYSTEMS

TOTAL FLEXABILITY:

We do not preset the Resolution B.W. and frequency span width (dispersion), like all the other low cost Analyzers listed below. The ITC SA Series Analyzers give you full control over the Res. Band Width & Freq. Span width combinations. You can control the Vertical position the Baseline clipper and Sweep Speed, we also provide a fully adjustable Video

- \*CHECK SECURITY TRANS. AND RECIEVERS
- \*EVALUATE ALL RF BASED SYSTEMS
- \*MARINE, AIRCRACT, HAM RADIO SERVICE

Filter. You see at ITC we know our equipment will be used to service and test all types of RF based sytems, not just Cable and Satellite TV systems, like the other low cost units listed below. By the way maybe we shouldn't call those other units low cost at \$2900.00 TO \$3500.00. Maybe only the ITC SA Series Spectrum Analyzers qualify for the low cost classification. Well we will just let you decide for your self.

#### COMPARE & SAVE: ITC = TOTAL FLEXABILITY + PERFORMANCE & QUALITY

MFG.	MFG. MODEL SUGGES		UGGESTED FREQUENCY	The second secon	SENSITIVY	FREQUENCY	FRONT PANEL CONTROLS				MAX. FREC	
NAME		PRICE	RANGE	SCREEN DYNAMIC RANGE		RESOLUTION	FINE FREQ TUNE	BASE- LINE CLIPPER	VERT. HORZ. CONTS.	SWEEP SPEED CONT.	AT 10HK2 RES. B.W.	
ITC	SA600	\$1295.00	1 - 600MHZ	80dB	-110dBm	10HZ*	YES	YES	YES	YES	500MHZ*	
пс	SA1000	\$1595.00	1 - 1000MHZ	80dB	-110dBm	10HZ*	YES	YES	YES	YES	500MHZ*	
ITC	SA1800	\$1895.00	1 - 1800MHZ	80dB	-110dBm	10HZ*	YES	YES	YES	YES	500MHZ*	
B&K	2610	\$2895.00	1 - 1000MHZ	70dB	-92dBm	1MHZ	NO	NO	NO	NO	2MHZ	
PROTECK	P-7802	\$3500.00	1 - 1000MHZ	70dB	-92dBm	1MHZ	NO	NO	NO	NO	2MHZ	
AVCOM	PS65A	\$2895.00	2 - 1000MHZ	60dB	-95dBm	100KHZ	YES	NO	YES	YES	2MHZ	

Note: \* add Opt. 6 for center frequency digital readout. Opt.6 is all so a 10 digit 1800MHZ stand alone Frequency Counter with 1 MV sensitivity. Note: \*\* For +/- 5KHZ Narrow Band Filter add Opt.3 ... All information for other manufactures have been taked form current manufactures adds and spec. sheets. ITC does not take responsibility for any incorrect information that may appear on other manufactures data sheets.



Opt.1 50 MHZ MARKER GENERATOR CALL FOR INTRODUCTORY OFFER \$200.00 VALUE Opt.3 + \- 5KHZ NARROW BAND FILTER EXTENDS LOW FREQ. RANGE TO 200kHZ ALL MODELS. Opt.5 1000MHZ BUILT-IN TRACKING GENERATOR 60dB DYNAMIC RANGE OUTPUT.

\$450.00 \$300.00 \$350.00 \$250.00 \$400.00 \$275.00



Opt.6 CENTER FREQUENCY DISPLAY\1800MHZ FULL FUNCTION 10 DIGIT FREQUENCY COUNTER.

#### TO ORDER OR FOR INFORMATION & A SPECIAL INTRODUCTORY OFFER CALL 800-232-35

ALL PRICES AND SPECIFICATIONS ARE SUBJECT TO CHANGE WITHOUT NOTICE OR OBLIGATION. M/C, VISA, AE, DISCOVER, CHECK, MONEY ORDER OK.
PRICES FOB NEWPORT BEACH (USA). CA. RESIDENTS PLEASE ADD SALES TAX. DEALER INQUIRES WELCOME.

#### THE TEAM

PUBLISHER/EDITOR Wayne Green W2NSD/1

ASSOCIATE PUBLISHER/EDITOR David Cassidy N1GPH

MANAGING EDITOR Hope Currier

SENIOR/TECHNICAL EDITOR Charles Warrington WA1RZW

**EDITORIAL ASSOCIATES** 

Sue Jewell Joyce Sawtelle

CONTRIBUTING EDITORS

Bill Brown WB8ELK Mike Bryce WB8VGE Joseph E. Carr K4IPV David Cowhig WA1LBP Michael Geier KB1UM Jim Gray W1XU/7 Chuck Houghton WB6IGP Arnie Johnson N1BAC Dr. Marc Leavey WA3AJR Andy MacAllister WA5ZIB Joe Moell KØOV Carole Perry WB2MGP

ADVERTISING SALES MANAGER

Jeffrey Sloman N1EWO

Dan Harper

ADVERTISING COORDINATOR

Judy Walker

1-603-924-0058 1-800-274-7373

FAX: 1-603-924-9327

**GRAPHIC DESIGN** 

Suzanne Self

**GRAPHIC SERVICES** 

FilmWorks, Inc.

Hancock NH

**TYPESETTING** 

Linda Drew

CIRCULATION MANAGER

Harvey Chandler

To subscribe: 1-800-289-0388

#### WAYNE GREEN, INC.

**Editorial Offices** 

70 Route 202N Peterborough NH 03458

1-603-924-0058; FAX: 1-603-924-9327

Subscription Services 1-800-289-0388

Foreign Subscribers 1-609-461-8432



of Circulations Member

Reprints: \$3.00 per article Back issues: \$4.00 each. Write to 73 Amateur Radio Today, Reprints, 70 Route 202N, Peterborough, NH 03458.

Printed in the U.S.A. by Quad Graphics, Thomaston, Georgia.

## 73 Amateur Radio Today

TABLE OF CONTENTS

#### **FEATURES**

10 A Decade of Packet

An anthology of 73 packet radio articles from 1983 to 1993.

22 FM Packet Deviation Meter

Put your packet station on the money for 20 bucks. ......N5OWK

Julieboard

An easy-to-build DDS synthesizer for the PC printer port.....VE3JIL

Computer Control for Beam Antennas, Part I

> Give your station a smart, new twist.

.....K40ND



28 PC Pakratt for Windows

Love at first byte.

.....N1EWO

34 The STARTEK ATH-15 Portable Frequency Counter

> Make your life easier. .....WB9RRT

36 The AEA PK-900

> State-of-the-art digital ham radio.....N1EWO



What's a Julieboard? See page 40.

Cover: The AEA PK-900 and Pakratt for Windows software. See the exclusive reviews starting on pages 28 and 36. Photo by David Cassidy N1GPH.

**Editorial Offices** 70 Route 202N Peterborough NH 03458 phone: 603-924-0058

**Advertising Offices** 70 Route 202N Peterborough NH 03458 phone: 800-274-7373

Circulation Offices 70 Route 202N Peterborough NH 03458 phone: 603-924-0058

Manuscripts Contributions in the form of manuscripts with drawings and/or photographs are welcome and will be considered for possible publication. We can assume no responsibility for loss or damage to any material. Please enclose a stamped, self-addressed envelope with each submission. Payment for the use of any unsolicited material will be made upon publication. A premium will be paid for accepted articles that have been submitted electronically (CompuServe ppn 70310,775 or MCI Mail "WGEPUB" or GEnie address "MAG73") or on disk as an IBM-compatible ASCII file. You can also contact us at the 73 BBS at (603) 924-9343, 300 or 1200 baud, 8 data bits, no parity, one stop bit. All contributions should be directed to the 73 editorial offices. "How to Write for 73" guidelines are available upon request. US citizens must include their Social Security number with submitted manuscripts.

73 Amateur Radio Today (ISSN 1052-2522) is published monthly by Wayne Green Inc., 70 Route 202 North, Peterborough NH 03458. Entire contents @1993 by Wayne Green Inc. No part of this publication may be reproduced without written permisson of the publisher. For Subscription Services, write to 73 Amateur Radio Today, P.O. Box 7693, Riverton NJ 08077-7693, or call 1-800-289-0388. The subscription rate is: one year \$24.97, two years \$39.97; Canada: \$34.21 for one year, \$57.75 for two years, including postage and 7% GST. Foreign postage: \$19.00 surface or \$42.00 airmail additional per year. All foreign orders must be accompanied by payment in US funds. Second class postage paid at Peterborough, NH, and at additional mailing offices. Canadian second class mail registration #178101. Canadian GST registration #125393314. Microfilm Edition-University Microfilm, Ann Arbor MI 48106. POSTMASTER: Send address changes to 73 Amateur Radio Today, P.O. Box 7693, Riverton NJ 08077-7693.

Contract: By reading this fine print, you have entered into a legal agreement with the staff and management of 73 Amateur Radio Today to get out of that rut you're in. You are hereby ordered to get excited about some new aspect of our fascinating hobby and share that excitement with a newcomer.

August 1993

**DEPARTMENTS** 

70 Above and Beyond

81 Ad Index

68 ATV

74 Ask Kaboom

87 Barter 'n' Buy

48 Carr's Corner

80 Ham Help

52 Hamsats

6 Letters

62 Homing In

80 Dealer Directory

17 Feedback Index

64 Hams with Class

4 Never Say Die

90 New Products

96 Propagation

60 RTTY Loop

96 Random Output

76 73 International

80 Special Events

94 Uncle Wayne's

Bookshelf

FEEDBACK... FEEDBACK!

It's like being there-right

here in our offices! How?

Just take advantage of our

FEEDBACK card on page You'll notice a feedback

number at the beginning of

each article and column. We'd like you to rate what

you read so that we can

print what types of things

you like best. And then we will draw one Feedback

card each month for a free

subscription to 73.

20 Updates

66 QRP


8 QRX

58 Packet & Computers

Issue #395

## NEVER SAY DIE

#### Wayne Green W2NSD/1



#### The Ugly Americans

No, we don't have a complete lock on being ugly, but we sure are way out ahead of whoever is in second place. Our recent and successful effort to chase His Majesty King Hussein JY1, the most famous ham in the world, off our bands with catcalls and name-calling is one of which all Americans can be proud. We can also point with pride to our continuing stupidity on 14.313.

One does not have to visit very many countries to find out what kind of reputation Americans have. The lack of consideration we exhibit in chasing DX is something they see in most American tourists, too. They claim we make up in arrogance what we lack in education and culture.

We tend to come across as unintelligent, but it isn't that. I'm convinced it's our educational system. Indeed, if you've taken the time to find out about IQ and IQ tests you know that (a) Asians have a several-point lead on whites in IQ, and that (b) American blacks tend to have a 15-point lag. You also know that (c) few journalists have bothered to learn the well-documented facts before writing on this emotionally-charged subject.

Alas, there's far too little correlation between having brains and using them. A computer is pretty useless when some of the keys are out of action and the programs have too little data with which to work. Well, the same goes for our brains. If we load them down with garbage, it's the old computer cliché: garbage in = garbage out.

So here we are with an educational system dumping garbage into little minds. We make up for that by virtually cutting off all intelligent communication with our kids, trusting them to learn how to interact with people via what they're watching on TV. Perhaps we deserve what we get.

No, I don't agree with King Hussein's support of Saddam. But I understand the fix he's in, with a large part of his people being Palestinians and being sucked in by Saddam's propaganda . . . plus a bunch of wishful thinking. I doubt any of us would have done as well as His Majesty under the circumstances. He's treading a tightrope over

Of course, I'm critical of HM's getting into this fix. I think he could have avoided it. He's in trouble for the same reason we are . . . he's allowed a really terrible educational system to develop. I know you're going to find this difficult to believe, but Jordanian kids are even stupider than American kids, and it's got nothing to do with their basic intelli-

a tinder box, to coin a combo-cliché.

gence. Our kids come out next to the worst in surveys. Only the Jordanian kids have managed to beat us out of last place in international comparison tests.

His Majesty has done a lot of good things for Jordan. But he's been so involved with Mideast politics that he's let some very important things slip through the cracks. In addition to re-inventing the Jordanian educational system, he also needs to put some effort into eliminating graft as a means of getting rich and put more emphasis on rewarding people who are working hard to improve the business climate.

He had a wonderful opportunity to provide leadership and help to the Palestinians in Israel by providing educational programs in Arabic on his TV stations and beaming 'em into nearby Israel. During the Intefada the Israelis closed the Palestinian schools. This seemed like a really dumb approach. It's ignorance that's the main enemy in that part of the world. About the only benefit to ignorance anywhere is the ability it provides to those with an education to take advantage of the ignorant.

Jordan has no natural resources of value, only its people. Thus, the more His Majesty invests in his people's education, the richer his country will be, and the better the legacy he will leave.

Several years ago I tried to convince HM of this, pointing out the potential Jordan had to become the educational center for the whole Arab world. Once they started broadcasting educational programs on TV they could also package them on videotape and easily repay the production costs. What courses? I had in mind everything from preschool on through to Ph.D. graduate courses. I had in mind courses helping people to learn special skills. Engineering, architecture, business, ecology, nutrition, astronomy, medicine, and so on. No, many of these won't eliminate the need for a live teacher, but they would make it possible for live teachers to reach a much wider range of pupils.

This approach to teaching will even work well with cooperative learning, where students work in teams and teachers are cheerleaders instead of instructors. This is a relatively new approach to teaching which is winning converts all around the world. I cover this in my book (*Declare War*), so I won't go into detail here on how it works.

#### What Can We Do?

The first step is to throw some light

on the jerks who are devoting their lives to ruining our hobby. This means we need to get good at locating these ham terrorists. The FCC has some very sophisticated direction finding equipment these days, so I'd love to see some articles on how we can build what it takes to find these jerks.

I've already explained in the past how we can identify any individual transmitter just by its characteristics. Every rig has a slightly different finger-print. All you do is record it and expand the starting edge of a transmission and you'll see that no two are precisely the same. We need some articles on this technology. As far as I know this stuff isn't classified, so let's see some articles.

Once we find out who these jerks are we can throw the spotlight on them and watch them scurry for cover, like the stinking roaches they are.

What better activity for a radio club than helping to clean up our hobby? We're supposed to be self-policing, so let's get our act together and deliver on our promise and stop calling the FCC and whining every time we have problems.

We can clean out 14.313 in short order if we really want to. And ditto any other festering sores that boil up.

#### If You Hear HM ...

Tell him Wayne will be glad to come over and help get his educational system out of the cellar. I haven't visited Jordan in years, so it's about time I wandered over that way. Jordan is ideally located to help eventually solve the Israeli-Arab mess, as well as to stop the move to Muslim fundamentalism which is even a greater danger in the long run. All of these problems can be solved with education. But then, that holds for all the rest of the world's problems, too. Including ours.

There's no other investment that pays off nearly as well as one in education.

#### Is It Time To Change?

A letter from Brent Putnam N8UBD asking about combining the Novice and Tech licenses got me to thinking . . . always a bad sign. Now I know you are perfectly happy with the Novice, two kinds of Tech, the General, Advanced, and Extra Classes of license. And I know you really hate change. So what I'm going to discuss you're probably going to hate. Worse, I'm going to ask you to actually . . . gasp . . . think! Yes, I'm being sarcastic, thereby offending the half of you who actually do enjoy thinking, and at the same time offend-

ing the other half who find the whole concept of thinking alien.

I like to tackle problems by going back to basics and forgetting whatever Byzantine things have evolved so far. In the case of our amateur licenses let's first think about what the purpose is of having licenses. Do we need 'em?

I remember when I posed this question to the FCC about CB licenses. It had never occurred to them not to license CBers, so they were spending millions doing it. I asked them why. They didn't have any good answers other than they'd always licensed transmitters. And maybe the fact that there was a license would tend to make CBers obey the rules. Har-dehar. It took awhile for my reasoning to break through the bureaucratic minds, but eventually they gave up on issuing CB licenses. The sky did not fall. Sagged a little maybe.

Okay, what purpose does a ham license serve in 1993? Well, let's start
with the exam . . . what purpose does it
serve? Perhaps we can start by asking
what do we really need to know to operate? I'd go back one more step in the
obvious questioning and ask what is
the purpose of the Amateur Radio
"Service" in 1993, except that the answer would just tend to embarrass us
and might, if the concept ever penetrated the government, lead to some un-

pleasant consequences. Let's pretend that we're still able to fulfill some of our original responsibilities. Let's pretend that we are still paying our way in exchange for billions of dollars in precious frequencies. It's been a generation since we invented or pioneered any new modes, so we can scratch that one. The military hasn't called on us in time of war for 50 years, so we can scratch that one. International friendships? Nope, scratch that one too. We have few friends. We're Ugly Americans on the air. Okay, we are still around in emergencies, so that's something. Of course our traffic nets are hardly beyond smoke-signal

The technical part of our exam is geared to the days when we built and serviced our own equipment. These days we haven't a clue as to what is inside, much less have the test equipment and experience to try and fix it. What real purpose does the technical exam play these days?

speeds when it comes to throughput in

this day of 9600 baud.

Old-timers will remember back to 1963 when the ARRL proposed what was amusingly called Incentive Licensing. This was a proposal that everyone have to retake a technical exam before they could continue to operate on phone on any bands between 160m and 10m. This scared the living hell out of everyone. Take the exam again? No way! Tens of thousands of hams put their ham gear up for sale for anything they could get for it. This killed the market for new equipment so totally that ham industry sales dropped by 85% in 1964. This, in turn, forced 85% of the ham dealers out of business, as well as virtually all of the manufacturers. Within a couple years we'd lost over 700 ham stores, plus Hallicrafters, Hammarlund, National Radio, Millen, EF Johnson, Barker & Williamson, Central Electronics, Gonset, Sideband Engineers, Multi-Elmac, Harvey-Wells, Lakeshore Industries, Thordarsoon, Stancor, Eldico, and so on. Collins hung in there, but stopped all further product development, and

Continued on page 84

## 3 GREAT REASONS TO BUYTHE AZDEN PCS-7000H

PCS-7000H




2. TRUE FM MODULATION

3. 50 WATTS OF POWER

Now, for the first time, you can buy an Azden transceiver directly from the factory!

This means that you will receive the level of knowledge and expertise that you want when buying a radio. It also means that you'll have competent technicians, ready to handle your service needs — quickly and efficiently!



Sid Wolin, K2LJH, Manager of Azden Communications Division

#### Transmit

- 144-148 MHz plus CAP and MARS (when modfied)
- 50 Watts/10 Watts-adjustable
- All 57 subaudible tones
- True FM modulation (great for packet)

#### Receive

- 118-135.995 MHz AM, 136-174.995 MHz FM
- · Amateur, CAP, MARS, Weather, Marine, Public Service
- Sensitivity less than 0.19 μV for 12dB SINAD
- Patented discriminator center frequency tuning
- · 2 Watts audio output

#### Other Features


- Frequency reverse
- 20 Memory channels in two banks
- · One temporary memory channel
- Programmable frequency steps (5, 10, 15, 20KHz)
- · Priority channel monitoring
- Lighted DTMF microphone
- Size: 2"H x 5-1/2"W x 7-1/2"D
- Mobile mounting bracket and power cord included

#### NEW 2 YEAR LIMITED WARRANTY

To Place Orders: 1-800-643-7655

For Technical Assistance: 516-328-7501

Fax Number: 516-328-7506



FM TRANSCEIVER

Circle 272 on reader service card.





## LETTERS

#### From The Hamshack

Ted Brattstrom NH6YK, Honolulu
HI Wayne, in your eternal challenge to
get hams off their rear ends and doing
something new, I figured that I'd let you
know what I've been up to in the two
years since I received my license:

"Contacted" 106 DXCC countries on 10 meters (60 confirmed).

Had great conversations with a number of people, some of which I have even spoken to more than once!

Spent a lot of time playing with 10 meter SSB.

Had chats with U5MIR, U6MIR, and KB5SIW, using an HT and either a 5/8 whip on the car or a three-element hand-held beam. (Hawaii and Midway are great for this—there are few hams and not many of them are into satellites.)

Used the U5MIR-1 BBS to send messages to people and vice versa.

Set up and run TCP/IP on packet.

Demonstrated amateur radio to two educational technology conferences.

Helped six of my students get their ham licenses (mixed success here—I left that school and few of them have used their privileges).

Operated as NH6YK/ZL on 2m and 70cm in New Zealand. They have a brilliant rule there that states: If you are a legal amateur and authorized at home on VHF and have your license with you, you may operate 2 meters and above for up to four weeks without filling out a form! Merely use your call and append portable ZL. Wouldn't it be great if we had that rule?

Operated NH6YK/KH4 when I spent seven weeks on Midway atoll last summer. Although I operated only 10 meters and 6 meters (a couple of CW contacts each on 15, 40, 80), I made over 800 contacts. Except on 6 meters, a contact usually lasted long enough to tell people a little about the island and what I was doing there. I was a volunteer for the Fish and Wildlife Service, playing with gooney birds.

Learned (and am learning) about 6 meters. From Hawaii it is ALL DX, and fascinating. I had a borrowed 6 meter radio and antenna on Midway and contacted five "countries." That was fascinating. On Midway I used 100 watts; here at home I use only 2 watts, either into a dipole (at home) or a borrowed four-element quad (at school). Amazingly, I've worked VK4, VK7, FK8, T30, V73, JR6, VR6 and KH6 with that power. One time I used my 10m half-square antenna as the 6m antenna. It worked! One nice thing about 6 is that people are very willing to help the neophyte.

Went on a Kalawao County DXpedition. A small troupe of us flew over and set up for the weekend. Since there are no active hams in the county, a former/current Hansen's disease colony, this was a relatively sought-after contact by some. I got to make my first AO- 13 contacts there. That was a lot of fun, and brought back the days I was station manager/operator for PEACESAT in American Samoa and using ATS-3.

I'm just starting to play with AO-21.

I've now managed to pick up the digital recording, and I'm going to have to plug the TNC back into the computer and see if I can decode the packet! I'll try again tonight to make a voice contact on it with the 70cm up/2m down.

What's on the frontier for me: upgrade—get the code out of the way and gain access to those other frequencies; get more of my students licensed and operating; work on some radio astronomy; find some money or scrounge an ATV system; likewise, satellites.

I'll be operating in V31 and TI this summer, probably just 6m and 2m FM, unless I can convince the YL (also licensed) that a small 10m rig is reasonable amongst the cameras and scuba gear, and hopefully the E6B and charts so I can do a little flying also.

So, I try to keep up on the radio side of things. Oh, my real work is as a chemistry teacher at Pearl City High School.

Wayne, keep it up. If nothing more, you get people stirred up enough to do something. Radio Fun and 73 are great.

J. A. Fontana VE3MJF, Ottawa, Canada I'm a recently licensed ham (18 months) and have been alternately buying 73 and the "other" magazine off the rack, trying to make up my mind. This month I decided on and subscribed to 73. I think, overall, that it has more that the "little guy" can relate to and it is not as esoteric as the other one.

I enjoy your editorials. I'd like to see a monthly "For the Sake of Argument" column in which you invite your readers to comment on something about the sport that troubles them, or needs fixin', or whatever. Something stimulating.

Good idea! . . . Wayne

Guy DeMarco N2LWL, San Diego CA I voraciously read your magazine from cover to cover. You seem to be able to print some of the most buildable (and usable) projects. Your department columns are top-notch.

But . . . (I'm sure you saw this coming!) I do have a gripe. I am an Avionics Technician in the Navy. I'm a bit put off by Wayne's moaning that us enlisted-type electronics specialists are "not what we used to be." I am finishing up my engineering degree in electronics and am an avid ham and teacher of electronics. While there are bad technicians who cannot read a schematic, please don't classify those of us who are proud of our accomplishments with the complacent service

members. There's always one bad presidential candidate. One does not prejudice all.

Yes, I'm a club officer, an Elmer, a teacher and a happy and challenged ham. Yes, I'm a college student and a defender of our constitution. Therefore, please do not toss out anecdotes about how awful the Navy technicians are. I'm sure didn't mean to stereotype us, but I'd be reassured if you could keep this in mind.

Tom Bowes KB8NDS, Richmond MI Wayne, I wanted to write to tell you how much I have been enjoying 73 Magazine and the ham radio hobby I discovered about a year and a half ago. I look forward to picking up a copy of 73 each month and, of course, the first thing I turn to is your column. I find that I agree with you most of the time (pretty scary), and it is partly because of your input that I have continued to expand my knowledge by getting into computers and packet radio. The only thing I can't figure out is why your remarks seem to cause such a violent, knee-jerk reaction in some people. It is as if they were indignant that anyone should awaken them from the stupor of snoozing in front of the TV.

I caught your presentation at Dayton and found it thoroughly enlightening and thought-provoking. I agree with you wholeheartedly about our alleged emergency service role and its overall lack of efficiency. I participated in my first RACES exercise last fall and was immediately convinced that there had to be a better way. One month later I bought a TNC, a \$10 dumb terminal and a secondhand 2 meter rig and voilà, I became a packeteer. Now all I have to do is convince our local RACES group to really get serious about developing an effective packet network. You have mentioned the ridiculous nature of the CW traffic-handling nets. I'll add to that by mentioning the ridiculous nature of the phone-traffic-handling nets. All this "Would you please repeat, I didn't get the right count" and "Sorry, I couldn't copy you because somebody doubled" stuff has got to go. It's no wonder most amateurs aren't involved in emergency communications. The speed of most NTS and emergency phone nets reminds me of when I was a kid playing my 78 rpm records on the 33 speed. Things just go soooooo . . . sloooow. I couldn't take enough No-Doz to deal with the pace of most nets.

While at Dayton I spent some time lobbying the major radio manufacturers with my idea of how they could improve their products and help out the amateur radio operator's emergency service role. What I am proposing is that they incorporate into the design of every radio a separate packet port on the rear of the radio. This port would be configured with the same pin configuration for every radio manufacturer, and eventually for every TNC. The radio would also be programmable to allow disabling of the microphone and speaker audio during digital operation. It would also allow the packet port to be disabled when on a phone frequency preset. This feature would help to eliminate the problem of those who forget to turn off their TNC when changing frequency and consequently end up transmitting packet tones on a phone frequency and consequently end up transmitting packet tones on a phone frequency. It would also allow one to work packet without having to find a way to eliminate the annoying "brap-brap" of the rig's speaker.

My reason for proposing a standardized port configuration is that I have heard of too many instances where an emergency packet station has been rendered inoperative because the radio failed. While there were other radios available for use, none could be used because of the lack of a proper interface cable. By having all rigs configured the same way we could increase our flexibility in an emergency situation. My proposed data port configuration would be the venerable 9- (or 15-) pin female D-sub connection. Think of itthe cables would be inexpensive (about three bucks), widely available, and by the virtue of the thumbscrews on the cable hood they couldn't pull out of the back of the rig as my DIN connector is so fond of doing. Now, I realize that all this practicality would likely cost our beloved radio manufacturers some revenue due to the lost sales of adapters and specialty connectors, but I am convinced that they could probably come up with some other scheme to get our hard-earned dollars.

In addition, all of these radios would be set up for 9600 baud operation right out of the box, without the additional hassle of modifications. I would also like dual-band rigs to come with the ability to run packet via the data port on one band, while being able to simultaneously accommodate phone operation on the other band via the microphone jack and internal speaker. Or . . . the dual-band rig would be able to run packet on both bands at the same time and would be interactive with the TNC, via one of the data connector's pins, to allow remote operation of a digital crossband mode while using only one TNC. There would also be a +13.8 volt terminal built into the connector in order to eliminate the need for a separate power supply for the TNC. Although it may sound like I have my head in the clouds with this radio design wish list, there is really no reason why all of these features could not be incorporated into a rig with the technology that is now available.

The reason that I am writing to you, Wayne, is to enlist your support for these design goals for our radio gear. It is my hope that by incorporating these improvements into our radios, more operators will be encouraged to get into digital modes. Hopefully, with some publicity, and amateur operator support, we will soon see a new generation of rigs which are truly plug-and-play with respect to the up-and-coming digital modes.

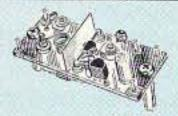
#### Low Cost GaAsFET **PREAMPS**

#### LNG-(\*)

**ONLY \$59** wired&tested



- Very low noise: 0.7dB vhf, 0.8dB uhf
- · High gain: 13-20dB, depends on freq
- Wide dynamic range resist overload
- Stable: low-feedback dual-gate FET \*Specify tuning range: 26-30, 46-56, 137-152, 152-172, 210-230, 400-470, 800-960 MHz.



## PREAMP

ONLY \$29 kit, \$44 wired&tested

· GaAs FET Preamp similar to LNG, except designed for low cost & small size. Only 5/8"W x 1-5/8"L x 3/4"H. Easily mounts in many radios.

\*Specify tuning range: 25-35, 35-55, 55-90, 90-120, 120-150, 150-200, 200-270, 400-500 MHz.

#### LNS-(\*) IN-LINE PREAMP




ONLY \$89 kit, \$119 wired&tested

 GaAs FET Preamp with features similar to LNG series, except automatically switches out of line during transmit. Use with base or mobile transceivers up to 25W. Tower mounting brackets incl. \*Tuning range: 120-175, 200-240, or 400-500.

#### HELICAL RESONATOR **PREAMPS**

· GaAs FET preamps with 3 or 4 section helical resonators reduce intermod & cross-band interference in critical MODEL HRG-( \* ), applications. \$80 vhf, \$110 uhf. \*Specify tuning range: 142-150, 150-162, 162-174, 213-233, 420-470.

#### RECEIVING CONVERTERS

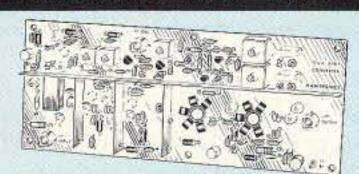


Low noise converters to receive vhf and uhf bands on a 10M receiver.

 Kit less case \$49, kit w/case & BNC jacks \$74, w&t in case \$99.

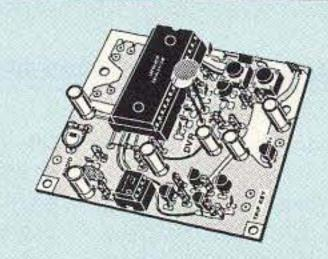
 Input ranges avail: 50-52, 136-138, 144-146, 145-147, 146-148, 220-222, 222-224 MHz, 432-434, 435-437, 435.5-437.5, and 439.25 (to chan 3).

#### TRANSMITTING CONVERTERS



XV2 for vhf and XV4 for uhf. Models to convert 10M ssb, cw, fm, etc. to 2M, 220, 222, 432, 435, and atv. 1W output. Kit only \$89. PA's up to 45W available.

#### ACCESSORIES





DVR-1 DIGITAL VOICE Module. RECORDER Primarily a voice ID'er for repeaters. May also

be used as a contest CQ caller or as a "radio notepad" to record up to 20 seconds of received transmissions for instant recall. As a repeater ID'er, it will record your voice, using either the builtin microphone or an external mic. It can be used with almost any repeater COR module. As a contest caller, you can record a message or even several messages and play them through your transmitter at the press of a switch. As a radio notepad, you can keep it wired to the audio output of a receiver ready to record up to 20 seconds of anything you might want to recall later. Play it back as many times as you like through a small external speaker. (Call for more information.) .....kit \$89, w&t \$139

TD-3 SUBAUDIBLE TONE DECODER/ ENCODER. Adjustable for any tone. Designed especially for repeaters, with remote control activate/deactivate provisions .... kit \$29, wired & tested \$69

COR-3 REPEATER CONTROLLER. Features adjustable tail and time-out timers, solid-state relay, courtesy beep, and local speaker amplifier ...... kit \$49

CWID. Diode programmed any time in the field, adjustable tone, speed, and timer, to go with COR-3 ..... kit \$59

COR-4. Complete COR and CWID all on one board for easy construction. CMOS logic for low power consumption. Many new features. EPROM programmed; specify call ...... kit \$99, w&t \$159

TD-2 TOUCH-TONE DECODER/CON-TROLLER. Full 16 digits, with toll-call restrictor, programmable. Can turn 5 functions on/off. Great for selective calling, too! .....kit \$89, wired & tested \$149



TD-4 SELECTIVE CALL-ING Module. Economy touch-tone decoder with 1 latching output. Primarily designed to mute speaker until someone calls you by sending 4-digit tt signal but may also be used to turn on autopatch or other device ...... kit \$49, w&t \$89

AP-3 AUTOPATCH. Use with above for repeater autopatch. Reverse patch and phone line remote control are std. .....kit \$89, wired & tested \$149

AP-2 SIMPLEX AUTOPATCH Timing Board. Use with above for simplex operation using a transceiver ..... kit \$39



MO-202 FSK DATA MODULATOR. Run up to 1200 baud digital signals through any fm transmitter with full handshakes. Radio link computers, telemetry gear, etc. ..... kit \$49, w&t \$79

DE-202 FSK DEMODULATOR. For receive end of link. ..... kit \$49, w&t \$79

9600 BAUD DIGITAL RF LINKS. Lowcost packet networking system, consisting of MO-96 Modem and special versions of our 144, 220 or 450 MHz FM Transmitters and Receivers. Interface directly with most TNC's. Fast, diodeswitched PA's output 15 or 50W.




Real-Speech Voice ID Option Available With DVR-1 Digital Voice Recorder Shown At Left!

#### REP-200 REPEATER

A microprocessor-controlled repeater with autopatch and many versatile dtmf control features at less than you might pay for a bare-bones repeater or controller alone!

We don't skimp on rf modules, either! Check the features on R144 Receiver below, for instance: GaAs FET front-end, helical resonators, sharp crystal filters, hysteresis squelch.

> Kit \$1095; w&t only \$1295! Voice ID Option \$189.



Other models available:

REP-200V Economy Repeater. As above, except uses COR-4 Controller without DTMF control or autopatch. Kit only \$795.

REP-200N Repeater with no controller. For use with external controller, such as those made by ACC. Kit only \$695, w&t \$995.

- Available for the 50-54, 143-174, 213-233, 420-475, 902-928 MHz bands.
- FCC type accepted for commercial service (hi-band and uhf).
- Rugged exciter and PA, designed for continuous duty.
- Power out 20W 50-54MHz; 15W (25W) option avail.) 143-174MHz; 15W 213-233 MHz; 10W uhf; 10W 902-928MHz.
- Available add-on PA's up to 100W. Six courtesy beep types, including
- two pleasant multi-tone bursts. Open or closed access autopatch,
- toll-call restrict, auto-disconnect. Reverse Autopatch, two types:
- auto-answer or ring tone on the air. Pulse (rotary) dial option available.
- DTMF CONTROL: over 45 functions can be controlled by dtmf command. 4-digit control code for each function.

- Owner can inhibit autopatch or repeater, enable either open or closed access for repeater or autopatch, and enable toll calls, reverse patch, kerchunk filter, site alarm, aux rcvr, and other options.
- Cw speed and tone, beep delay, tail timer, and courtesy beep type can be changed at any time by owner password protected dtmf commands.
- Auxiliary receiver input for control or cross linking repeaters.
- Many built-in diagnostic and testing functions using microprocessor.
- Color coded LED's indicate status of all major functions.
- · Welded rf-tight partitions for exciter, pa, receiver, and controller.
- •31/2 inch aluminum rack panel, finished in eggshell white and black.

## XMTRS & RCVRS FOR REPEATERS, AUDIO & DIGITAL LINKS, TELEMETRY, ETC.

Also available in rf-tight enclosures, and with data modems.

FM EXCITERS: 2W continuous duty. TCXO & xtal oven options. FCC type accepted for com'l high band & uhf.

 TA51: 50-54, 143-174, 213-233 MHz ...kit \$109, w&t \$189.

 TA451: 420-475 MHz ..kit \$109, w&t \$189.

 TA901: 902-928 MHz, (0.5W out); w&t \$219. VHF & UHF AMPLIFIERS.

For fm, ssb, atv. Output levels from

10W to 100W. Several models starting at \$99. FM RECEIVERS: R144/R220 FM RECEIVERS for 143-174

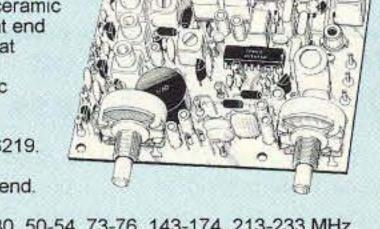
or 213-233 MHz. GaAs FET front end, 0.15uV sensitivity! Both crystal & ceramic if filters plus helical resonator front end for exceptional selectivity: >100dB at ±12kHz (best available anywhere!) Flutter-proof hysteresis squelch; afc tracks drift. ...kit \$149, w&t \$219.

 R451 FM RCVR, for 420-475 MHz. Similar to above. ...kit \$149, w&t \$219.

 R901 FM RCVR, for 902-928MHz. Triple-conversion, GaAs FET front end. ..\$169, w&t \$249.

 R76 ECONOMY FM RCVR for 28-30, 50-54, 73-76, 143-174, 213-233 MHz, w/o helical res or afc. ... Kits \$129, w&t \$219.

R137 WEATHER SATELLITE RCVR for 137 MHz. Kit \$129, w&t \$219.



Buy at low, factory-direct net prices and save!

 For complete info, call or write for free catalog. Send \$2 for overseas air mail.

 Order by mail, fax, or phone (9-12 AM, 1-5 PM eastern time.) • Min. \$5 S&H charge for first pound plus add'I weight & insurance.

Use VISA, Mastercard, check, or UPS C.O.D.

OUR 30TH YEAR! hamlronics, inc.

65-D MOUL RD. — HILTON NY 14468-9535 Phone 716-392-9430 — FAX 716-392-9420

## QRX...

#### **Uh-Oh, Canada!**

Earlier this year, a major snafu in our distribution system caused all Canadian subscription copies of 73 Amateur Radio Today to be held up in a warehouse somewhere (presumably) close to the Arctic Circle. By the time we got a sled team together to retrieve the magazines, Canadian subscribers had missed a couple of issues. By now, all Canadian subscribers should have received all of the missing issues.

As a way of making amends to our ham radio brethren (and sisteren) north of the border, all Canadian subscribers active on March 1, 1993, will have two free issues added to the term of their subscription. We know that this in no way makes up for the trauma of not receiving your regular dose of 73 Amateur Radio Today, but we hope you'll forgive us anyway.

#### New Repeater Packet Rules Proposed

The FCC has taken a long-awaited step towards establishing new policy for ham stations involved in automatic message forwarding. The commission has adopted its Notice of Proposed Rulemaking—a measure which foreshadows new regulations which will hold repeater control operators harmless for any prohibited communications instantly retransmitted through the repeater.

Under the new rules, only the originators of instantly-retransmitted communications are to be held accountable for content violations flowing through a repeater. But when it comes to packet, the FCC wants to hold both the originating and first forwarding station licensees responsible for prohibited communications. The idea is that a packet message could be reviewed, but repeater traffic is instantaneous.

Under the rules currently in effect, each amateur station is fully responsible for assuring that the contents of every transmission from his or her station complies with the rules. Generally speaking, this was never a problem for hams until the advent of high-volume, high-speed digital message forwarding systems. TNX W5YI Report, Vol. 15, April 15 1993.

## Details Released on 219-220 MHz Access

The FCC has fleshed out its Notice of Proposed Rulemaking to "... provide a secondary allocation for the Amateur Service in the 219 to 220 MHz band to be used for amateur auxiliary station (point-to-point) packet backbone and other amateur point-to-point fixed communications." In response to a petition filed by the ARRL, the commission is proposing to allocate, on a secondary basis, the 219-220 MHz band for inner city wideband

packet radio networks and other point-to-point fixed operations.

According to the commission, this will (a) relive the congestion in the 222-225 MHz band, (b) encourage the development and implementation of a packet network that can be used for emergency and national defense communications, (c) facilitate connection of local packet nodes to form such a regional or nationwide network, and (d) provide spectrum for exploration of new technology. TNX W5YI Report, Vol. 15, April 15 1993.

#### ITU up to 176

Three new countries from the former U.S.S.R. have joined the International Telecommunication Union as members so far this year. They are Georgia, Slovakia, and Kazakhstan. The ITU now has 176 member nations. TNX W5YI Report, Vol. 15, June 1 1993.

#### Special Club Callsigns Approved

The FCC has amended its Amateur Service rules to provide for volunteer organizations to administer a system designed to provide special callsigns to club and military recreation stations. This action was authorized by the Telecommunications Authorization Act of 1992. Organizations selected for the new system will be known as "Club and Military Recreation Station Call Sign Administrators."

To qualify, the club must exist for the purpose of furthering the Amateur Service, must be comprised of at least one percent of all hams licensed by the FCC, and must be capable of serving as administrator in all places where the Amateur Service is regulated by the FCC.

Each administrator will be assigned a block of two-by-three-letter callsigns. Dates for accepting administrator applications have not yet been announced. TNX Westlink Report, No. 650, May 27, 1993.

#### **Consolidating VE Programs**

Novices will soon be folded into the same licensing examination process as everyone else, under an FCC measure adopted on May 3rd. Currently (at press time), there are two different examination programs in the Amateur Service. For years, Novices have been informally tested by two volunteers. The Technician through Amateur Extra Class candidates have been tested under the VEC system—using teams of three accredited Volunteer Examiners. The three are managed by a Volunteer Examiner Coordinator who acts as a liaison between the VEs and the FCC.

Apparently, the Commission likes the way that the VEC program is going, because the

rate of errors has plummeted and the system is saving taxpayers an estimated \$1 million each year. The Novice testing system has an estimated error rate of nearly 10 percent and data collection has also been a weak point. The commission also hopes to minimize fraud by consolidating the VE programs.

The new FCC rules take effect July 1, 1993, placing responsibility for the preparation and administration of the Novice Class operator license examinations under the VEC system. The commission also has decided to allow for recovery of out-of-pocket costs for coordinating and administering such examinations. TNX W5YI Report, Vol. 15, June 1 1993.

#### Senator Extols Amateur Service

A Joint Resolution (S.J.90) has been introduced in the United States Senate recognizing the achievements of radio amateurs. Senator Charles Robb of Virginia drafted the bill, which calls for a national policy supporting amateur radio.

The resolution urges adoption of rules and regulations that encourage the use of new technologies within the Amateur Service. It also requests that any regulations which are necessary at any level of government be crafted in ways that encourage ham radio as a public benefit. TNX Westlink Report, No. 650, May 27, 1993.

#### French Launch Orbiter

A new satellite has joined the amateur radio community. Sponsored by the French Radio Amateur Club de l'Espace (RACE), the ARSNE (UO-22) satellite was sent into orbit from an Ariane-4 rocket right on schedule on May 12 at 00:56 UTC. It was launched from the European Space Agency's spaceport in Kourou, French Guiana, on the northern coast of South America.

After all the minor bugs are worked out of the satellite, the ARSENE will be open to packet traffic from all radio amateurs worldwide. The orbiting digipeater is equipped with an uplink frequency of 435.100; downlink 2446.5 MHz. TNX W5YI Report, Vol. 15, June 1, 1993.

#### TNX . . .

us by phone at (603) 924—0058, or by mail at 73 Magazine, Route 202 North, Peterborough NH 03458. Or get in touch with us on CompuServe ppn 70310,775; MCI Mail "WGEPUB"; or the 73 BBS at (603) 924—9343 (300—2400 bps), 8 data bits, no parity, one stop bit. News items that don't make it into 73 are often put in our other monthly publication, Radio Fun. You can also send news items by FAX at (603) 924—9327.

# TROUGH FR-30... THE PR-30... THE PR-30...



Now, there's a new standard of excellence in multi-mode digital controllers...the new PK-900 from AEA. It incorporates all of the features which made the PK-232 the most popular multi-mode controller in the industry. But that's just the start. AEA's new PK-900 also features dual port HF or VHF on either port; low cost 9600 baud plug-in option; memory ARQ and VHF DCD state machine circuit; powerful triple processor system; zero crossing detector for the sharpest Gray Scale FAX you've ever seen; and many other new software selectable features.

Inside and out, the new PK-900 from AEA is what other multi-mode controllers will now be measured against.

- Processors used: Zilog 64180, Motorola 68HC05C4, Motorola 68HC05B4
- Data rates: 45 to 1200 baud standard, up to 19.2K baud with external modems
- Dimensions: 11.75" (29.84cm) x 11.75" (29.84cm) x 3.5" (8.89cm) Weight: 4.6 lbs. (2.08 kg)
- Power requirements: 12 VDC at 1.1 amps

Connect with us for what's new in multi-mode controllers.

Call our literature request line at 1-800-432-8873.

Advanced Electronic Applications, Inc.

PO Box C2160, 2006 - 196th St. SW, Lynnwood, WA 98036



## A Decade of Packet

#### An anthology of 73 packet radio articles from 1983 to 1993.

by Charles Warrington WA1RZW

It may seem hard to believe, but the new technology we call packet radio has been gaining popularity with hams for some 10 years now! Regular readers of 73 know this magazine has given the subject intensive coverage. Not only will you find Jeff Sloman N1EWO's monthly column, "Packet & Computers," but you'll also find a compendium of construc-

tion articles, product reviews, and a few surprises—ranging from backpack units to space shuttle communicators.

If you've waited 10 years to get into packet, perhaps this little treatise is just the boot your system needs. Here you will find a handy-dandy index of 73 packet articles, and a brief abstract of each. We have also in-

cluded separate listings of packet columns and packet product reviews. Now you can dig out whatever information you need for a painless packet primer. If, on the other hand, packet is already part of your ham radio repertoire, we hope you will find this to be a valuable resource which will help to enhance your knowledge and future enjoyment.

#### Chronological Listing of 73 Packet Articles

"Join the Packet-Radio Revolution. Get error-free, high-speed communications. Packet radio's chief architect, WA7GXD, explains what it is and how it works." (by Lyle Johnson, Sept. 1983, p.19.) "This article is written to give the reader a practical look at packet radio, including a practical description of the equipment needed to use this new communications mode. . . . While the reading should prove interesting, the application of packet radio in your hamshack is the primary goal."

"Join the Packet Radio Revolution, Part 2. Warm up your soldering irons. This part offers the nuts and bolts of building your own TNC." (by Lyle Johnson WA7GX, Oct. 1983, p.20.) The author describes the Tucson Amateur Packet Radio (TAPR) Terminal Node Controller (TNC), and gives enough detail for the homebrew artist to build one.

"Join the Packet Radio Revolution, Part 3. Don't mess up. Packet protocols and procedures are all-important, says WA7GXD, and he's been right so far." (by Lyle Johnson, Jan. 1984, p.36.) In the final installment of his three-part series, WA7GXD illustrates the formal rules governing packet information transfer and tips for practical application.

"GLB Update" (QRX, March 1985, p.7.)
"Packeteers using GLB TNCs, in particular those using them as digipeaters, should contact GLB for an update of their software." This short item includes where to send PROMs for update.

"Packet Places" (QRX, May 1985, p.8.) This short item presents a list of frequencies where you can find packet activity at various locations around the country.

"TAPR Two-Tone" (QRX, Sept. 1985, p.7.)
This short item offers a commercially-made cabinet for the TAPR TNC-1 from Heathkit.

"Packet Panic!" (QRX, Nov. 1985, p.8.)
This short article outlines packet radio's rapid

growth and some recent software developments.

"Packet Reprieve" (QRX, May 1986, p.7.)
Short news item explains that, for the present time, third-party traffic sent via packet radio is legal—per the FCC.

"TNC Fix" (QRX, May 1986, p.7.) Item contains a modification which can be performed on a TAPR TNC-2 or an AEA PK-80 to prevent interference.

"A Packet Primer. First you've got to know the lingo." (by Gwyn Reedy W1BL, Aug. 1986, p.28.) In this comprehensive article, the author discusses why packet is becoming so popular. He compares packet's advantages and disadvantages with those of its technological ancestors.

"How to Make Friends at 1200 Baud. W2JU's guide to AX.25 etiquette." (by Norm Sternberg, Aug. 1986, p.34.) "This article offers a few collected thoughts and suggestions about: bandwidth of transmitted signals, transmitter keying characteristics and time constants, TNC parameter values (especially timing), beacons, and channel courtesy and good manners."

"Precision Packet Tuning. Build the ultimate digital tuning indicator for packet or RT-TY." (by John W. Langer WB2OSZ, Aug. 1986, p.40.) Includes the schematic, circuit board design, parts list, etc. for constructing this project.

"So You Want To Be A Sysop? It's not as easy as it looks." (by Jon Pearce W2MNF, Aug. 1986, p.50.) "This article describes some of the trials, tribulations, frustrations, and rewards of becoming a packet BBS sysop." The article is also useful reading for the user, and includes instructions for smooth system operation.

"Birds 'N' Bauds. Satellites are going digital in a big way—Five international experts combine to define our place in space." (by Harold Price NK6K, Tak Okamoto JA2PKI, Hanspeter Kuhlen D1YQ, Peter Guelzow B2OS, Donald Moe DJØHC/KE6MN, Aug. 1986, p.58.) This article discusses the frontiers of ham satellite technology and provides hints on how to take advantage of these advancements.

"Connect Alarm! Let your TNC call you when it has something to say." (by Louis I. Hutton K7YZZ, Aug. 1986, p.66.) A quickie construction project which, when attached to your TNC, sounds an alarm whenever there is a connect to your packet system.

"Survival Training For Mountaintop Digipeaters. A ROM with a view." (by George Flammer WB6RAL, Aug. 1986, p.68.) "This article describes a network of mountaintop digital repeaters covering the state of California." It includes network goals, trials and tribulations, and a look at the future.

"Beyond Level Two. High-level networking comes to packet radio." (by Phil Karn KA9Q, Aug. 1986, p.74.) "This article is for the user who is ready to take the advanced packet course. It discusses issues at the center of the next round of technical development."

"And If That Wasn't Enough . . . NK6K takes questions from the audience." (by Harold Price, Aug. 1986, p.80.) Five pages of packet questions and answers.

"On The Shelf" (by Harold Price NK6K, Aug. 1986, p.86.) An amateur packet bibliography. A good source for further reading.

"Packet Lunacy" (QRX, Oct. 1986, p.7.) In this short news item, W3IWI has successfully bounced packets off the moon.

"G/ACK" (QRX, Feb. 1987, p.7.) Short news item features a breakthrough for packet radio in Great Britain.

"Packet RATS. WA3DNM's Resume-After-Transmit Scanner lets your IC-27A do double duty." (by David C. Wolovitz, May 1987, p.30.) This construction article allows you to upgrade your IC-27A by connecting this home-brew Resume-After-Transmit Scanner to your digipeater.

"The Digital Novice. K9EI covers the basics and terminology of ham's digital world—from Samuel Morse's basement to packet proficiency." (by Jim Grubbs, June 1987, p.28.) The author presents options for the beginner who has MFJ MORSE MASTER MEMORY KEYER MODEL MFJ-492

MFJ's new Menu Driven \$0095 Memory Keyer lets you immediately enjoy your MFJ-492 without reading an

instruction manual - there's no keypad, no complex sequences, nothing to remember.

MFJ-490

You simply select a menu by pressing a button. An LED lights to show you which menu is active. You select a feature by pressing a feature button. It's as easy as using a computer touch screen! Each menu is clearly printed on the front panel - there's no confusion.

From the menu you can save and play messages . . . decrement serial numbers . . . set speed, weight, sidetone . . . enter iambic, semi-auto, handkey, message queue, paddle command modes . . . turn on/off sidetone, transmitter tune, keying output on/off . . . select iambic A or B, reverse paddle, Morse trainer and store starting serial number.

You can bypass the menu by keying in simple two letter commands.

When you select a feature the keyer tells you its status in CW.

Memory expandable to over 8000 characters You can expand the MFJ-492 standard 192 characters in four soft sectored message nemories to over 8000 characters in eight nessage memories by simply plugging in the MFJ-80, \$14.95, Memory Expansion Kit. Memories backed-up by lithium battery.

Smooth Speed Control Matching your CW speed to a QSO is pest done by ear. The MFJ-492 lets you natch speed by turning a knob or by using MFJ's Analog Set™. In this mode, pressing he dot or dash paddle smoothly increases or lecreases speed from 5 to 100 WPM. You can also customize the range of the speed cnob for precise control.

Powerful Morse Code Trainer

A powerful Morse code trainer lets you practice or teach code in Farnsworth or normal mode.

You can select letters, numbers, punctuation marks or prosigns or any combination for practice. You can use standard 5

character groups, more realistic random 1 to 8 character groups or select specific six character sets to work on.

You can instant-replay a random session to check your copy.

You can store custom code practice sessions in memory for later replay.

with Message Memories . . . Message Repeat<sup>TM</sup> lets you repeat messages continously. You can also insert pauses within a message. This lets you call

Menu Driven Memory Keyer/Bencher Paddle Combo

\$16495 features of the MFJ-492 Menu Driven Memory Keyer in a compact configuration that fits right on the Bencher

CQ, listen for an answer and then resume

Message Call<sup>IM</sup> calls other messages and

Message Queue plays messages in sequence.

You can store QTH, rig, weather and other

information in separate message memories

and play these in any sequence you want!

to start all over if you make a mistake.

you can break-in at any time and insert

playing your message.

Message Edit™ lets you correct mistakes

while recording a message -- you don't have

While you're playing a memory message

comments from your paddle and then resume

calling CQ by pressing a single button.

Each pause can be up to an hour -- it

makes a perfect Automatic Beacon.

The best of all CW worlds - nearly all the

in a compact configuration that fits right on the Bencher

You get message memories, Morse trainer,

sidetone, automatic serial numbering - plus

more. 5x3x5½ in. Uses 9 volt battery, 12

\$12.95. MFJ-490, \$164.95, Keyer/Bencher

Combo. MFJ-490X, \$109.95, Keyer only.

VDC or 110 VAC with MFJ-1312B,

Memory expansion kit not available.

iambic paddle! You can buy the combination or just

the keyer for your Bencher.

Here's what you can do

You can insert commands within a stored message. As you play it back, these commands will execute. For example, you can insert automatically incrementing serial numbers, replay messages continuously, call and play other messages, insert pauses or combine all these in one message!

When you play your messages back, automatic word and character spacing make your CW sound like perfect code. Or you can adjust the spacing for a more distinctive individual sound that DX stations will notice.

Plus more . . .

You get contest serial numbering (0-9999) with auto-increment. You can send an N for 9 and a T for 0 to save time.

MFJ's Analog Set™ lets you adjust speed, weight and sidetone just as smoothly as a knob - dot/dash paddles are used as an up/down control.

You get built-in sidetone, speaker,

front panel volume control knob and adjustable 300-3000 Hz tone.

You can use automatic, semiautomatic bug or handkey modes, reverse dot/dash paddles, select iambic A or B or non-iambic modes.

You can adjust weight from 5 to 95% and compensate for transmitter distortion with a special transmitter compensation feature.

A tune feature lets you key your transmitter for tuning.

You can turn off the keying output so you can practice without keying your transmitter or unplugging your

You get direct and grid block keying. Keys solid state and tube rigs.

Special MARS characters are recognized and can be used in messages.

Uses 9 volt battery, 12 VDC or 110 VAC with MFJ-1312B, \$12.95. 61/2x21/2x63/4 in.

MFJ-80, \$14.95, Memory Expansion Kit. Expands your MFJ-492 to 8000 characters and adds four additional message.

MFJ-492X, \$114.95. MFJ-492 with MFJ-80 Memory Expansion Kit installed. MFJ-78, \$19.95. Full function Remote

Control puts message memories and menu control at your finger tips for real convenience.

MFJ Super Menu Driven Memory Keyer™/Keyboard

\$13995 the MFJ-492 plus these . . . characters of memory.

★ Plug-in a standard IBM compatible 01 AT type keyboard and you have an extremely powerful full featured standalone eyboard keyer. All commands, functions nd memories can be done through the eyboard. Plus you get additional message nemories and features.

★ Built-in serial port lets you combine he power of your computer with the AFJ-493. Use your computer to compose, mild and store a complete library of often sed messages, generate custom code ractice sessions and exams and download to AFJ-493, control your keyer, automatically et up keyer for different operators during ontest, display, edit and save message nemories and keyer settings.

As you key in CW, ASCII is also being sent to the serial port. You can use your computer to record an entire transmission.

★ In addition to the powerful Morse Code Trainer, in the MFJ-492 you get . . . . . . an FCC Exam Simulator that sends random QSOs exactly like the FCC exams. When you can copy these random QSOs, you're ready to pass your exam and upgrade!

... MFJ's QSO Simulator makes learning Morse code really fun. It's like making real on-the-air contacts. You can answer a CQ or call a station and enjoy a nice a QSO. You'll get operating experience while boosting your code speed.

. . . a new Word Recognition Mode gives you hundreds of commonly used words in amateur radio for you to practice recognizing entire words instead of individual letters. With practice you can learn to copy words in your head without writing it down and carry on an entire CW conversation without paper - just

Compact 71/2x21/2x63/4 inches. Use 12 VDC or 110 VAC with MFJ-1312B, \$12.95. MFJ-79, \$19.95, full function Remote Control.

Dedicated CW Keyboard



Dedicated CW Keyboard MFJ-451 has 200 character type ahead buffer and two 100 character message memories with buffer and memory full indicators. Select features with One Touch™ function keys. Use Analog Set™ or type-in Speed (5-100 WPM), Weight (5-95%) and Sidetone (300-3300 Hz). Has speaker. 31/2x11/4x31/2 inches. Use 12 VDC or 110 VAC with MFJ-1312B, \$12.95. Keyboard supplied may vary from the one shown here.

Nearest Dealer/Orders: 800-647-1800 Technical Help: 800-647-TECH(8324)

 1 year unconditional guarantee
 30 day money back guarantee (less s/h) on orders from MFJ • Free catalog

MFJ ENTERPRISES, INC. Box 494, Miss. State, MS 39762 (601)323-5869; 8-4:30 CST, Mon.-Fri. FAX: (601) 323-6551; Add \$7 s/h. MFJ . . . making quality affordable

Prices and specifications subject to change @ 1992 MFJ Enterprises, Inc.

CIRCLE 86 ON READER SERVICE CARD

like the pros.

not yet experienced any of ham's digital communication modes.

"Big Time Packet. K1TE can control a packet station from his desk or anywhere in the world—with a little help from his computer." (by Bradshaw B. Lupton, Jr., July 87, p.44.) The author describes how his passion for packet has made his workday lunch hour (and his correspondence) move along quickly.

"The Year 2000—Packet Radio Then and Now. The author predicts packet radio of the future—using today's technology." (by Bill Ashby K2TKN, Aug. 1987, p.24.) The author gazes into his crystal ball and attempts to describe the state of the art in the next millennium.

"AI on Packet?" (by William McMullan KE5L, Aug. 1987, p.29.) The author presents his "TRON" computer program, which will run your packet station automatically but does not actually use AI (artificial intelligence).

"U.S. Packet Digipeaters/PBSs" (by Don Bennett K4NGC, Aug. 1987, p.33.) A list of packet digipeaters and packet bulletin boards reported to be on packet radio in the United States.

"IC-2AT Packet Interface. Use WB5WSV's external PTT circuit to get on packet with an IC-2AT and an MFJ-1270." (by Wayne Eleazer, Aug. 1987, p.49.) This article shows you how to build a circuit which will allow the IC-2A to key up when connected to an MFJ-1270 TNC.

"On the Road and On the Air. Tales of a high-tech nomad." (by Steven K. Roberts KA8OVA, Feb. 1988, p.11.) The author developed a high-tech bicycle equipped with packet radio, among other things. He also discusses life on the road with his bike.

"Emergency 'Pocket' Packet. Instant packet in your jacket." (by David McLanahan WA1FHB, Apr. 1988, p.25.) A complete portable emergency packet station utilizing the ICOM 02-T, the GLB K1-L TNC, and the NEC 8201A laptop.

"Bicycle-Mobile Packeteering. It's time to pull packet radio out of its infancy!" (by Steven K. Roberts N4RVE, Apr. 1988, p.41.) The author picks up where he left off in his February article.

"The Care and Feeding of a PBBS. Timely tips for packet bulletin board users (Part 1)." (by David McLanahan WA1FHB, June 1988, p.23.) "One of the perks of working packet is being able to access one or more of the Packet Bulletin Board Systems springing up all over the country." The author teaches you how to take advantage of these PBBSs.

"Care and Feeding of a PBBS. Timely tips for packet bulletin board users (Part 2)." (by David McLanahan WA1FHB, July 1988, p.60.) The author continues where he left off in Part 1 with some final tips for packet BBS users.

"Digicom>64. A software-based packet radio system for the Commodore 64." (by Barry N. Kutner, M.D. W2UP, Aug. 1988, p.22.) A cheap 'n' easy packet radio system, including circuit descriptions and schematics.

"Packets Full of Pixels. Packet Scan Amateur Television." (by Robert G. Pratt WD8AQX, Oct. 1988, p.10.) The author has found a way to combine amateur radio, computers, and video into "... a fun-filled super hobby that results in very slow-scan television images sent across town or around the world via packet radio."

"Ham Call Directory on Packet." (QRX, Nov. 1988, p.9.) A short news item. A Virginia ham (no pun intended) has compiled a CD ROM database of US amateurs which is accessible by packet radio.

"Scotland" (QRX, Dec. 1988, p.9.) Tiny news item. "Packet digi-peating has come to Scotland."

"Packet Tuning Indicator. Dead-on HF packet tuning for \$15." (by Ronald B. Koester W2EKY, Dec. 1988, p.24.) This easy and inexpensive construction project includes the schematic, circuit board design, and parts list.

"TCM 3105 Modem for the Digicom>64. A mini-modem for 1200 baud packet." (by Craig Rader N4PLK, John Krohn KJ4GP, Sam Baine W4KUM, and Mike Zinicola WD4PVS, Feb. 1989, p.42.) This project is a modem for the Digicom>64 TNC Emulator program that works exclusively on 10 meters, VHF, and UHF at 1200 baud. Circuit board design, parts placement diagram, and schematic are provided for this small and inexpensive home-brew.

"Getting High on Packet. Excellent advice for getting on HF packet." (by Brian Lloyd WB6RQN, Feb. 1989, p.50.) This "how to" article gets you started on HF packet including theory and practical operating suggestions.

"The Net/ROM-NordLink Question. A case of software piracy?" (by Neil Shapiro WB2KQI, June 1989, p.34.) A discussion of a legal battle over software rights which an American firm claims were violated by a German firm. The software in question was designed to enhance packet radio data transfer.

"Packet Racket Lip Zipper. Automatically turns off your rig's speaker during packet operation." (by Michael J. Geier KB1UM, Oct. 1989, p.13.) "The Lip Zipper switches the audio output of your rig from an external (or internal) speaker to the audio input of your TNC. In addition, you can use it to switch the rig's mike input between the mike and the TNC." Schematic and parts list are included.

"Setting Up a Packet Radio Station. An excellent guide for beginners and veterans alike."
(by Brian Lloyd WB6RQN, Oct. 1989, p.14.)
This is a step-by-step guide for the packet beginner which discusses equipment selection and how to configure the system.

"My SX-64 Runs Digicom! Low-cost packet solution for your portable C-64." (by Ted Drude KA9ELV, Oct. 1989, p.24.) "If you couldn't figure out how to get Digicom running

on your SX-64 portable, you can get the complete story here, including how to modify Digicom modems to work with the SX-64, and how to make the proper internal connections."

"Digital Dreams. We have not yet begun to packet!" (by Bdale Garbee N3EUA, Oct. 1989, p.28.) This article describes ways in which you can "turbo-charge" your packet station. The author discusses a variety of frequency options, networks, and software advancements to help the packeteer reach his or her potential.

"Let the TNC Work While Your PC Sleeps. Give your older TNC personal mailbox capability—with no hardware changes!" (by David Bartholomew WB6WKB, Oct. 1989, p.30.) This brief article outlines a procedure by which you can "turn your packet answering machine on."

"Put Your IC-22S on Packet. Dust it off and dedicate it to 2m packet!" (by Michael S. Dooley KE4PC, Oct. 1989, p.31.) "Are you tired of tying up your synthesized radio on packet? If you have access to an ICOM IC-22S, a fast and easy fix will get it on this fascinating mode."

"KAM Box. Packet and WEFAX for the lazy." (by Joe Davidson N4AQG, Oct. 1989, p.32.) The author tells you how to modify the Kantronics UTU to allow you to take advantage of packet and weather fax modes. "These alterations have made a very nice operating interface just a little more friendly."

"One-Chip RS-232 for the C-64. Easy and inexpensive RS-232/TTL level interface." (by Mike Kabala KBØCDQ, Oct, 1989, p.34.) The author explains how you can build an interface to convert all the Commodore's signals from TL levels to levels that agree with the EIA standard. PC layout and parts list are included.

"Packet Radio in Japan. Bits of information on packet in the land of the Rising Sun." (by David Cowhig WA1LBP, Oct. 1989, p.38.) A news roundup of packet radio in a country the size of California with 1.6 million hams.

"Standardizing the Radio/TNC Interface. Patch any rig to any TNC or data controller in just a few moments!" (by Brian Lloyd WB6RQN, Oct. 1989, p.40.) The author describes the perfect interface (project) for that packet-rat ham who has collected five different radios and five different TNCs.

"Packet Radio and High-Tech Nomadics.

A sneak preview of the Winnebiko 3." (by Steven K. Roberts N4RVE, Oct. 1989, p.48.)

The author is the inventor of computerized, ham-radio-equipped bicycles which he has pedaled across the United States. This article examines his third generation bike, which is packet equipped.

"Improve your TNC's DCD circuit. Make your DCD faster and more discriminating." (by Eric Gustafson N7CL, Oct. 1989, p.50.) "The DCD circuitry for nearly all currently available TNCs are deficient for use on a radio channel.



## JRL-2000F

Fully Automatic MOSFET HF LINEAR AMPLIFIER

• 1 kW No-Tune Power Amplifier

Featuring a heavy-duty power amp

that incorporates 48 RF power MOS-

FETs to ensure low distortion and

clean output up to 1,000 watts (100%

- 48 MOSFET'S SINGLE ENDED PUSH-PULL (SEPP) DESIGN
- BUILT-IN AUTOMATIC ANTENNA TUNER
- HIGH-EFFICIENCY SWITCHING POWER SUPPLY



duty cycle, 24 hour) SSB/CW, plus a

JRC Japan Radio Co., Ltd.

rection to supress AC line currents,

an automatic antenna selector for

up to four antennas and a wireless

remote control unit.

430 Park Ave, 2nd Floor New York. NY 10022
Phone: (212)355-1180 Fax: (212)319-5227
Telex: 961114 JAPAN RADIO NYK
CIRCLE 159 ON READER SERVICE CARD

Some are better than others, but most can be dramatically improved." A schematic is included for this project.

"TexNet Packet-Switching Network. An overview of a highly successful and efficient packet radio network." (by Greg Jones WD5IVD, Oct. 1989, p.54.) TexNet is "an inexpensive, multi resource, four port, high-speed 'backbone,' datagram-based amateur packet switching system." The author presents an overview of a very fast 9600 baud amateur network.

"Amateur Packet Networking. Going beyond just AX.25 . . . " (by Brian Lloyd WB6RQN, Oct. 1989, p.60.) "This article covers some networking concepts, explains where the original popular ham packet protocol, AX.25, falters, and compares and contrasts the more popular networking protocols."

"TCP/IP for the Macintosh. Now this powerful PC runs one of packet radio's hottest networking systems!" (by Doug Thom N6OYU and Dewayne Hendricks WA8DZP, Oct. 1989, p.68.) Transport Control Protocol/Internet Protocol can provide hams with many capabilities never before available in packet communication. The article includes an address where you can purchase the program on disk for \$5.

"HF Packet Tuning Aid. Spot-on tuning every time!" (by John Reed W6IOJ, Oct. 1989, p. 80.) Build this easy to use packet signal synthesizer. The schematic and parts list are included.

"The Quickchanger. This makes mixed-mode/band operation a breeze." (by Howard E. Cann KA3MRX, Oct. 1989, p.84.) This easy home-brew is "an interface box that lets you switch a single mike, a TNC, a phone patch, and two speakers, all to either HF, VHF, or off."

"The Great San Francisco Quake '89. Hams fulfill the purpose of the amateur radio service." (by Bill Pasternak WA6ITF, Feb. 1990, p.18.) Digipeating Packeteers prevailed in the big earthquake's emergency communications.

"Grant for HF Packet Research" (QRX, Apr. 1990, p.7.) Tiny news item. "A team will investigate the benefits of diversity reception for HF packet radio . . . "

"SAREX-90. Ham-in-space shuttle missions." (by Tom Clark W3IWI, Ron Parise WA4SIR, and Bill Tynan W3XO, May 1990, p.9.) This comprehensive article on hearing and working the astronauts includes a section on packet.

"SatelLife Packet." (QRX, June 1990, p.7.)
Experts in Boston and Moscow are teaming up
to save lives by bringing lightning-fast medical
data to third world doctors via packet.

"TNC Connect Alarm. Did anyone call when I was out?" (by Mark Schmidt DA1AU/WB9EGA, June 1990, p.14.) This easy home-brew is like an answering machine for your packet radio station.

"PK-232 Connect Memory. Lets you know what you missed. (by William Bleher W8GQL, July 1990, p.44.) This simple contruction pro-

ject lets you know if a connection occurred to your packet station when you were away.

"SAREX Packet Hints." (QRX, Nov. 1990, p.7.) Advice for successful shuttle communications including using the proper callsign.

"Portable Backpack Packet Station: Behold the Back Packet! Go take a hike with packet radio." (by John Trent Adams NW6H, Dec. 1990, p. 9.) You can "... provide reliable communications at a moment's notice from any weird location ..." with this innovative project. "The BackPacket consists of a PacComm Micropower-2 TNC, an Epson PX-8 laptop, a Yaesu FT-203 HT, a 7 amp-hour sealed leadacid battery all encased in a sturdy Ensolite laminate in a Jansport daypack."

"Upgrade your HD-4040. KISS your Heath D-4040 and keep X.25 too!" (by Mark Dieter N2BLI, Dec. 1990, p.19.) "Very few parts are required to install this upgrade in your TNC: the TAPR KISS TNC 1 EPROM, a good quality DPDT switch, and a few strands of small-gauge wire."

"W1AW Packet BBS." (QRX, Jan. 1990, p.7.) "The ARRL has reinstated its packet radio BBS, W1AW-4, after more than a year off the air."

"Packet with the Microsats. The secrets of success." (by David Medley KI6QE, March 1991, p.9.) A seasoned ham (sorry) shares his favorite tidbits for getting the most out of orbiting packet.

"The End of Packet." (QRX, April 1991, p.7.) A chill was sent through the packet radio community when eight amateurs were fined \$300 each in connection with a political message. This appears to be the first time the FCC has penalized intermediate packet station operators for a message they did not originate.

"New Rules Sought" (QRX, May 1991, p.7.)

"The FCC has accepted a petition requesting that primary responsibility for the content of all automatically retransmitted signals be placed on the originating station."

"Packet Challenge" (QRX, July 1991, p.7.)
This is another update on the FCC fines for automatic packet message handlers.

"Poor Man's Packet. A complete software TNC for PC compatibles!" (by F. Kevin Feeney W2EMS and Andy Payne N8KEI, Aug. 1991, p.8.) This home-brew uses your PC to do the work of the TNC. The software is on disk instead of ROM. "Using this design you can build a simple, inexpensive packet communications system." It's a good way to get your feet wet in packet.

"The Lappack. Extended portable power for your laptop computer." (by Brian Kassel W5VBO, March 1992, p.52.) This construction project provides the 9.2 VDC required by some laptops by converting power from a 12VDC source.

"Packet on the Mac. Connect with the world without a TNC." (by Dexter Francis KD6CMT, Oct. 1992, p.8.) This article has all the information you need to build a 'PacketMac

Modem,' which will eliminate the need for an external TNC. A PC board is available.

"Packet Radio and Emergency Communications. Public safety enters the digital world."
(By Richard Ferguson KAØDXM, Oct. 1992, p.42.) A comprehensive look at emergency packet is presented, including what you'll need to know to start a successful ham radio emergency group.

"ARRL Kills Automatic HF Packet Forwarding." (QRX, Nov. 1992, p.7.) In this short news item, the league has decided to accept the Digital Committee's recommendation that unattended HF packet forwarding should not be allowed.

"IARU Region 2 Meeting Formally Recognizes HF Packet." (QRX, Dec. 1992, p.6.) "The International Amateur Radio Union Region 2 Conference was held . . . and the decisions will definitely have an impact on the future of high-frequency fully-automatic packet radio forwarding worldwide."

"Packet Radio Equipment Needed for Poland Center." (QRX, March 1993, p.8.) The American Council for Polish Culture is seeking new or used packet equipment to enhance training opportunities.

"Digital Satellite Gateway Nodes. How to get on OSCAR 22 with an HT." (by John A. Hansen WAØPTV, March 1993, p.19.) "The satellite gateway node system is a fairly new development in packet radio satellites. It permits region-wide access by hams with anything from very modest equipment to the latest in digital satellite technology."

"Portable Packet Digipeater for Emergency Service." (by John Neeley K6YDW, June 1993, p.16.) Build this highly portable, battery powered digipeater. Parts list, schematics, and PC board design are all included.

#### Chronological Listing of 73 Packet Columns

"NK6K>Packet" (by Harold Price, May 1986, p.86.) In this first packet column, the author introduces you to some packet radio definitions and reviews the history of packet. He also explains why packet is virtually error-free.

"NK6K>Packet" (by Harold Price, June 1986, p.76.) The author continues his discussion of packet basics including a discussion of the costs involved in getting started.

"NK6K>Packet" (by Harold Price, July 1986, p.88.) A discussion of the new packet products offered at Dayton this year.

"NK6K>Packet" (by Harold Price, Sept. 1986, p. 88.) Packet in other lands is discussed, including Japan, South Africa, and the U.K.

"NK6K>Packet" (by Harold Price, Oct. 1986, p. 60.) The author discusses baud rate and how it is related to transceiver delay time.

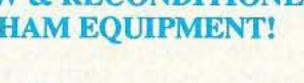
"NK6K>Packet" (by Harold Price, Nov. 1986, p.74.) The author addresses a variety of

14 73 Amateur Radio Today • August, 1993



**CALL OR WRITE FOR SPECIAL QUOTE** 

WE SELL-TRADE **NEW & RECONDITIONED** HAM EQUIPMENT!











"AMERICA'S MOST RELIABLE AMATEUR RADIO DEALER" Serving Amateur Radio Operators Since 1937

182 North Maple • P.O. Box 73 Watertown, SD 57201 (Next Door to the Wild, Wild West)





Sales Order Line 1-800-927-HAM1(4261)

For Technical & Info. (605) 886-7314 FAX (605) 886-3444

Welcome to the ol' Burghardt Amateur Center "BAR NONE" ranch of brand name HF equipment - - one of the finest SPREADS of quality merchandise in the territory!!

Get off your saddle & mosey around our corral for a short spell and see our New SSB & CW transceivers, linear amplifiers along with accessories. It's a real DUDE'S DELIGHT! We've got a whole chuck-wagon full of dandy deals sittin' round the ol' campfire, everything from A-Z. Of course, you can never tell when that new kid on the block comes riding into town!

Been quite a showdown of late 'tween the Kenwood TS-950SX, Icom IC-781 and Yaseau FT-1000D. Waitin' in the wings to gun down the winner is that new Stranger in Town — the Kenwood TS-50S. Each packs a "six-shooter" (160-10) trying to gun down the competition. Also they's got a full General Coverage Receiver (If dat don't beat all!).

Of course, the old timers (Used Equipment) still hold their own against those younger rustlers offering many of the same dad-burn features of the younger fellas but not requiring the sheckles!

So it makes no difference whether ur prospecting for gold, or just driftin' through - chances are we've got just the right critter for you - - and we're ready for some real wild & wooly horse trading. Round-Up a Posse, ride the ol' stagecoach, paddle a canoe or (what the heck) just phone us, write or come on down. Whatever ur means, now's the time to Wrangle a Deal!! Nearly all makes and models in stock for immediate delivery and, remember, when it comes to service - we're the "fastest gun in the west"- East, North, South for that matter!! All trails lead to Watertown & Burghardt Amateur Center, the hams' Home on the Range. As the sun rises higher, we will be ready to serve ya for anything ya need. So pardnerlet's move 'em out!!

we'll treat you

SELECTION

SE-R-V-I-C-E

and

SATISFACTION!

STORE HOURS: 9-5 P.M. (CST) MONDAY thru FRIDAY **OPEN SATURDAYS** from 9-1 P.M. (CST) CLOSED SUNDAYS/HOLIDAYS

PROMPT/DEPENDABLE S-E-R-V-I-C-E back-up We don't just advertise it - WE GIVE IT!

When it comes to FAST DELIVERY, HONEST DEALING and

#### WE SERVICE WHAT WE SELL

- · AEA
- Alinco
- Ameritron
- Amphenol
- Ampire Antenna
- Specialists
- Astron

- . B & W
- Belden
- Bencher
- · Bird
- Butternut
- Centurion
- · CES
- Comet
- Cushcraft
- Daiwa
- Diamond
  - Hustler

  - · ICOM
  - Kantronics
  - Kenwood Larsen
  - MFJ
  - Mirage/KLM
  - Outbacker

- Palomar
- Radio Callbook
- RF Concepts
- · Ritron
- · Rohn
- Telex/Hygain
- · Ten-Tec
- Unadilla/Reyco
- Yaesu

DEAD OR ALIVE! UR GOOD CLEAN USED GEAR!! High on the most wanted list are RECEIVERS, General Coverage in particular, LINEARS, TWO METER FM GEAR, 2 & 6 Meter SSB &CW GEAR and allband SSB/CW Transceivers. Don't holdout (or hole-up) any longer -- NOW'S THE TIME TO TRADE-UP!! CALL OR WRITE FOR TRADE QUOTE TODAY!

subjects including moon bounce on 432 MHz and third-party traffic in relation to packet operation.

"NK6K>Packet" (by Harold Price, Dec. 1986, p.66.) The first large-scale packet radio survey questionnaire is presented.

"NK6K>Packet" (by Harold Price, Jan. 1987, p.70.) The author discusses high-speed modems, HF forwarding networks, and restricted BBSs.

"NK6K>Packet" (by Harold Price, Feb. 1987, p.66.) The author discusses what should be included in a packet message header.

"NK6K>Packet" (by Harold Price, March 1987, p.82.) Results from the packet poll of December 1986 are presented.

"NK6K>Packet" (by Harold Price, Apr. 1987, p.76.) The author answers questions from readers. Topics include the recent survey and auto-forwarding.

"NK6K>Packet" (by Harold Price, May 1987, p.54.) The author reviews his first year writing a packet column.

"NK6K>Packet" (by Harold Price, June 1987, p.58.) The author delves into coded packet transmissions.

"NK6K>Packet" (by Harold Price, July 1987, p.56.) The author discusses the AEA packet line, OSCAR 12, and the FO-12 BBS.

"NK6K>Packet" (by Harold Price, Aug. 1987, p.50.) The author discusses the virtue of a **proposed FCC STA** (special temporary authorization) to allow HF stations to run unattended.

"NK6K>Packet" (by Harold Price, Sept. 1987, p.68.) The author continues his discussion of the HF STA.

"NK6K>Packet" (by Harold Price, Oct. 1987, p.54.) The author revisits the August 1987 packet issue and discusses using laptops for packet.

"Packet Talk—Latest in Digital Hamming"
(by Brian Lloyd WB6RQN, Dec. 1987, p.59.)
In his first packet column, the author discusses
transceiver enhancements to better facilitate
error-free packet communications.

"Packet Talk—Latest in Digital Hamming"
(by Brian Lloyd WB6RQN, Jan. 1988, p.80.)
The author discusses **protocols** and layer definitions.

"Packet Talk—Latest in Digital Hamming"
(by Brian Lloyd WB6RQN, Feb. 1988, p. 76.)
The author looks at narrow bandwidth FM radios in common use on packet radio.

"Packet Talk—Latest in Digital Hamming" (by Brian Lloyd WB6RQN, Mar. 1988, p.76.) The author discusses equalization and modems.

"ATV" (by Mike Stone WB@QCD, Apr. 1988, p.58.) The author discusses interfacing packet radio with amateur television.

"Packet Talk—Latest in Digital Hamming" (by Brian Lloyd WB6RQN, Apr. 1988, p.67.) The author shows how packet radio can be used in an emergency.

"Packet Talk—Latest in Digital Hamming"
(by Brian Lloyd WB6RQN, June 1988, p. 60.)
This column is devoted to building a duplex digipeater for 2 meters that requires little hardware and no software.

"QRP" (by Mike Bryce WB8VGE, June 88, p.67.) A short blurb describes low power packet operation.

"RTTY Loop—Amateur Radio Teletype" (by Marc I. Leavey, M.D., WA3AJR, August 1988, p.63.) Discussion of an AEA PC Pakratt program which can handle packet, Baudot, FAX, Morse, and AMTOR.

"Circuits—Great ideas from our readers."

"Portable Packet" (by Dick Peters WA1PWF, Feb. 1989, p.76.) A very simple circuit which allows you to use your TNC with an ICOM HT.

"DX—Hams Around the Word" (by Chod Harris VP2ML, Feb. 1989, p.79.) Packet DX Spotting Networks, packet conference bulletin board, and packet cluster are discussed.

"73 International" "Packet Radio in South Africa" (by Peter Strauss ZS6ET, Apr. 1989, p.104.) A roundup of packet ham radio activities in the Republic of South Africa.

"Letters From the Hamshack." "Packet Racket" (Letter by John Shelley WA1IAO/response by Brian Hastings NS1B, May 1989, p.92.) Mr. Shelley calls packet an "electronic plague" while Mr. Hastings responds that clinging to the past could kill ham radio.

"Circuits—Great ideas from our readers."

"Packet/Voice Switch Box." (by Robert L. Dingle KA4LAU, Aug. 1989, p.58.) A simple circuit you can build to avoid having to disconnect the input to the TNC and reconnecting the microphone in order to swich from packet to voice.

"Ask Kaboom—The Tech Answer Man" (by Michael Jay Geier KB1UM, Sept. 1989, p.61.) The author answers reader inquiry about a flickering DCD light when there is no signal on his MFJ 1270 TNC.

"Welcome, Newcomers!" (by Brian P. Lloyd WB6RQN, Oct. 1989, p.6.) A handy one page introduction to packet terms and definitions.

"Packet Talk—Latest in Digital Hamming"
(by Brian Lloyd WB6RQN, Nov. 1989, p.50.)
The author, returning from a one-year hiatus, discusses packet bulletin boards and protocol.

"Packet Talk—Latest in Digital Hamming"
(by Brian Lloyd WB6RQN, Dec. 1989, p.46.)
Topics this month include courtesy using packet on the ham bands and making AX.25 more efficient.

"Circuits—Great ideas from our readers." "3-Position, Multi-Mode Switch Box." (by David K. Pelaez, Dec. 1989, p.70.) Build an easy switch-box for RTTY, packet, FAX, and SSTV.

"Ask Kaboom—The Tech Answer Man" (by Michael Jay Geier KB1UM, Dec. 1989, p.72.) Fix a common cause of **QRM** on 2 meter mobile packet radio.

"Letters From the Hamshack." "Closer Look at ROSE" (A letter by Thomas A Moulton W2VY and response by Linda Reneau KA1UKM, Dec. 1989, p.76.) A reader responds to comments about the ROSE networking solution in a recent packet issue of 73.

"Packet Talk—Latest in Digital Hamming"
(by Brian Lloyd WB6RQN, Jan. 1990, p.58.)
Topics this month include two packet conferences, new products, and the ARPANET/Internet.)

"Packet Talk—Latest in Digital Hamming"
(by Brian Lloyd WB6RQN, Feb. 1990, p.58.)
The author discusses ways in which packet can be improved, including better frequency coordination and more channels.

"Packet Talk—Latest in Digital Hamming"
(by Brian Lloyd WB6RQN, March 1990, p.56.)
The author talks about doing 800 Hz shift with
the PK-232 and about a California grocery
store which caters to computer hackers.

"Packet Talk—Latest in Digital Hamming" (by Brian Lloyd WB6RQN, Apr. 1990, p.54.) The author touches on the universal interface, PTT level converter, and the stagnation of packet radio.

"Packet Talk—Latest in Digital Hamming"
(by Brian Lloyd WB6RQN, May 1990, p.58.)
The author discusses smart packet software
and especially SAREX features.

"Packet Talk—Latest in Digital Hamming"
(by Brian Lloyd WB6RQN, June 1990, p.48.)
The author discusses 10 meter packet including upper and lower sideband operation.

"Hamsats—Amateur radio via satellite." (by Andy MacAllister WA5ZIB, June 1990, p.51.) Modems for digital hamsat operation are discussed.

"Packet Talk—Latest in Digital Hamming"
(by Brian Lloyd WB6RQN, July 1990, p.64.)
The author answers mail and discusses the
"TAPR packetRADIO."

"Packet Talk—Latest in Digital Hamming"
(by Brian Lloyd WB6RQN, Aug. 1990, p.76.)
Includes more on 800 MHz shift and more on 10 meter packet discussion from a previous column.

"Homing In—Radio direction finding." (By Joe Moell P.E. KØOV, Oct. 1990, p.52.) The author discusses **triangulation** by packet.

"Hamsats—Amateur radio via satellite." (by Andy MacAllister WA5ZIB, Dec. 1990, p.81.) A discussion on packet via satellites is presented, including picture packets from space.

"Hamsats—Amateur radio via satellite." (by Andy MacAllister WA5ZIB, Apr. 1991, p.70.) How to copy the Soviet Mir Space Station on FM packet.

Continued on page 18

## FEEDBACK


In our continuing effort to present the best in amateur radio features and columns, we recognize the need to go directly to the source-you, the reader. Articles and columns are assigned feedback numbers, which appear on each article/column and are also listed here. These numbers correspond to those on the feedback card opposide this page. On the card, please check the box which honestly represents your opinion of each article or column.

Do we really read the feedback cards? You bet! The results are tabulated each month, and the editors take a good, hard look at what you do and don't like. To show our appreciation, we draw one feedback card each month and award the lucky winner a free one-year subscription (or extension) to 73.

To save on postage, why not fill out the Product Report card and the Feedback card and put them in an envelope? Toss in a damning or praising letter to the editor while you're at it. You can also enter your QSL in our QSL of the Month contest. All for the low, low price of 29 cents!

- Never Say Die
- Letters
- 3 QRX
- A Decade of Packet
- FM Packet Deviation Meter
- Review: PC Pakratt for Windows
- Review: STARTEK ATH-15
- Review: AEA PK-900
- Updates
- Julieboard
- Carr's Corner
- Hamsats 12
- Computer Control for Beam 13 Antennas, Part I
- Packet & Computers
- RTTY Loop 15
- Homing In
- Hams with Class
- QRP 18
- ATV 19
- Above and Beyond
- Ask Kaboom
- 73 International
- Special Events 23
- **Dealer Directory**
- Ham Help
- Barter 'n' Buy
- **New Products**
- Random Output
- Propagation

#### Most Revolutionary High-Frequency Amateur Radio Antennas in 20 years! The FLYTECRAFT™ SFX Line of Monoband Vertical HF Antennas



• 5 unique models for 40, 30, 20, 15, 10 meters. Each only 9 ft. tall (10 meter is slightly shorter.) • Precision internal wound helix gives full-size, incredible performance - world-wide DX or domestic. • Praise from everywhere: ENGLAND - "Your vertical sounds great!" czech. - "I can't believe your antenna is only 3 meters high!" Instant set-up and tear down, or leave up permanently - unobtrusive; ideal for antenna-restricted areas. Separates down to 4 ft. . Antennas boast low angle radiation. • Easiest-To-Use antenna made! Uses 2 shortened radials with RADIALCOILS" - stretch them out or coil them up. (10M uses 3.)

#### Pat. Pd. Listen for them on the air!

Built with pride & sold worldwide ~ FLYTECRAFT™USA 40 thru 15 meters ~ \$69.95 ea. 10 meters ~ \$59.95 ea. Add \$6.50 s/h, contin. U.S. 10% Discount on 2 or more.

Satisfaction Guaranteed VISA/MC PHONE ORDERS 800-456-1273 M-F 9A-5P (PT) 805-583-8173

Send Check/ \$ Order to: FLYTECRAFT" P.O. Box 3141 Simi Valley CA 93093

CIRCLE 118 ON READER SERVICE CARD

#### VOX CONTROLLER

Repeater / Remote Base / Cross Band Repeater No internal connections required to your radios

BC-1 for 1 receiver and 1 transmitter..... \$34.95 the BC-1 requires only your micrphone connector

BC-2 for 2 receivers and 2 transmitters...... \$64.95 Provides control for 2 separate repeaters, limked repeaters repeater/remote base or 2 transceivers in crossband repeat

BC-2E expander board for the BC-2.....\$69.95 adds DTMF rmt control, CWID and Phone Patch

BTD-8 DTMF decoder w/8 latched outs......\$49.95

Momentary outputs for Star, Pound and Zero Separate output for LiTZ (long tone zero)

Products have over and reversed voltage protection Cable set for BC-2 - 2 radios and power \$19.95

Cables also work as radio to TNC cable for packet Download latest information, bulletins and new product announcements 24 hours a day from DataBase of Tennessee BBS 901-749-5256 or 901-749-5224


Box Products, Inc.

P.O. Box 57 - Lexington, TN 38351 Products and Services for Communication and Control

orders 800-854-2426 Info and Tech support 901-968-5416

CIRCLE 137 ON READER SERVICE CARD

#### **SRC-10** REPEATER/LINK CONTROLLER



DTMF muting Intelligent ID'er **Auxiliary outputs** Easy to interface Alarm monitor input Telemetry response tones Low power CMOS, 22ma @ 12v **Detailed application manual** Programmable COS polarities Repeater & link courtesy tones Synthesized link/remote base capability

Assembled & CREATIVE CONTROL PRODUCTS

3185 Bunting Avenue Grand Junction, CO 81504 (303) 434-9405


VISA

**CIRCLE 146 ON READER SERVICE CARD** 



#### ENGINEERING

Specialists in CATV Hardline Matching Transformers, Power Dividers and Related R.F. Devices.



Built to fit 1/2, 3/4 and 7/8 inch hardline, or can be custom built for other sizes of hardline and any frequency between 50 MHz and 1.3 GHz. When ordering, please include a 4 inch section of your hardline and specify the design frequency uou need.

144 MHz units are \$34.95 per pair. 222 MHz, 440 MHz, 903 MHz and 1296 MHz units are \$32.95 per pair.

Add \$5.50 per pair UPS shipping (U.S. only). Ohio residents add 5.5% sales tax. Custom built prices on request.

#### ZD ENGINEERING

Paul H. Darwactor, W8ZD 605 Balsley Avenue, Findlay, OH 45840 PHONE: 419-424-8765



**Ground Plane** 3 Element Quad 39.95

5 Element Quad 59.95

**Antennas** 

1-800-487-7539 ORDERS Master Card & VISA Accepted

508-281-8892 FAX 508-768-7486

INFO

US Shipping \$4.00 MA add 5%

Send Orders To: Cellular Security Group 4 Gerring Road Gloucester, MA 01930



**CIRCLE 178 ON READER SERVICE CARD** 

"RTTY Loop—Amateur Radio Teletype" (by Marc I. Leavey, M.D. WA3AJR, Aug. 1991, p.69.) "Packet or RTTY—Which is better?" The author compares and contrasts two of amateur radio's popular digital modes.

"Hamsats—Amateur radio via satellite." (by Andy MacAllister WA5ZIB, Dec. 1991, p.62.) The author talks about 9600-bit-per-second packet operation via low earth satellites.

"RTTY Loop—Amateur Radio Teletype" (by Marc I. Leavey, M.D. WA3AJR, Feb. 1992, p.62.) The author walks a packet newcomer through his anxiety over the new digital mode.

"Packet & Computers." (by Jeff Sloman N1EWO, Aug. 1992, p.62.) In the first installment of his new column, the author reviews a number of helpful suggestions for **network users and sysops.** Topics include PBBS directory services and the WB7TPY Packet/Internet Gateway.

"Packet & Computers." (by Jeff Sloman N1EWO, Sept. 92, p.78.) Subjects include tuning up your packet station, networks, repeaters and portable packet.

"RTTY Loop—Amateur Radio Teletype" (by Marc I. Leavey, M.D., WA3AJR, Oct. 1992, p.54.) The author explains to an RTTY user what he needs to know to take that big leap into packet.

"Packet & Computers." (by Jeff Sloman N1EWO, Oct. 1992, p.64.) Subjects this month deal with **portable packet** operation: batteries, TNCs, and carrying cases.

"Packet & Computers." (by Jeff Sloman N1EWO, Nov. 1992, p.62.) This month's column is devoted entirely to a digital radio glossary.

"Packet & Computers." (by Jeff Sloman N1EWO, Dec. 1992, p.74.) Includes good news about the Internet and highlights of the NØARY BBS.

"Packet & Computers." (by Jeff Sloman N1EWO, Jan. 1993, p.72.) A discussion of digital signal processing and digital filters is presented.

"Packet & Computers." (by Jeff Sloman N1EWO, Feb. 1993, p.66.) This month's column focuses on **TexNet.** 

"Packet & Computers." (by Jeff Sloman N1EWO, March 1993, p.48.) The main topic this month is understanding asynchronous communications.

"Packet & Computers." (by Jeff Sloman N1EWO, Apr. 1993, p.40.) In this first installment of a series, the author tells you how to quiet down the **RFI** in your hamshack.

"Packet & Computers." (by Jeff Sloman N1EWO, May 1993, p.40.) The author presents the second half of his discussion on asynchronous communications. (See March 1993.)

"Packet & Computers." (by Jeff Sloman N1EWO, June 1993, p.50.) This month's column looks at how packet operators (and hams in general) need to improve their **behavior** on the airwaves.

"Packet & Computers." (by Jeff Sloman N1EWO, July 1993, p.58.) This month, the author covers hierarchical addressing, the system by which packet traffic is routed.

#### Chronological Listing of 73 Packet Product Reviews

"Seeing Packet Radio With Different Eyes. The Versabraille 2 system allows blind hams to get connected." (by Jeffrey Bishop 7FDS, Aug. 1986, p.48.) The author reviews Telesensory Systems Inc.'s word processor and communicator for the blind. It can be used with nearly any TNC to facilitate sightless packet operation.

"MFJ-1270 TAPR-2 Packet TNC" (by Marc Stern N1BLH, June 1986, p. 24.) The author reviews "... packet (for) the common man ... a TAPR NC-2 clone that's every bit as good, if not better, than the original."

"73's Packet Buying Guide" (Aug. 1986, p.88.) Table lists company, product, features, and price.

"AEA PK-232 PAKRATT" (by Perry Donham KW1O, Dec. 1986, p.22.) Advanced Electronic Applications put all of ham radio's digital modes into one station controller. The unit includes Morse, Baudot RTTY, ASCII, AMTOR, and packet.

"The Heath HK-21 TNC. Hand-Held TNC!" (by Tom Gilchrist N7KHU, March 1989, p.38.) "Heath calls the HK-21 a 'Pocket Packet' for a very good reason. It's a compact, self-contained TNC with a built-in personal packet bulletin board system (PBBS)."

"DRSI PC\*Packet Adapter. Revolutionizes the PC/transceiver interface." (by Brian Lloyd WB6RQN, Oct. 1989, p.20.) "This board plugs in to your IBM or compatible and turns it into a complete packet radio communications system."

"GRAPES 56 Kb Modem. We've come a long way from 1200 baud packet." (by Philip R. Karn, Jr. KA9Q, Oct. 1989, p.42.) "How would you like to be able to send the equivalent of a standard 5.25" IBM PC floppy disk (360 Kbytes) by packet radio in less than two minutes? How about transmitting telephone-quality digital voice over the air?" The author reviews a fast modem distributed by the Georgia Radio Packet Enthusiasts Society.

"PacComm's NB-96 High Speed Modem. Dramatically increase packet data rates without buying a new packet system." (by Thomas A. Moulton W2VY and Robert A. Buaas K6KGS, Nov. 1989, p.30.) A review of a 9600-baud modem that enhances most packet radio systems with no need to change rigs.

"Pkt-GOLD Multimode. Your software window into the world of digital communications!" (by Marc Stern WA1R, Aug. 1991, p.20.) "Pkt-GOLD Multimode is a program that turned out to be one of the best implementations of multimode controller software I have seen."

"The TAPR METCON-1 Kit. Add telemetry and control to your packet station." (by Bill Brown WB8ELK, Aug. 1991, p.34.) "How would you like to have the ability to read sensors or control circuitry from a remote location via packet radio?" With this kit, you can do it.

"The Kantronics KTU Telemetry Unit with Weathernode EPROM. Remote weather observations via packet!" (by Dick Goodman WA3USG, Aug. 1991, p.46.) "The flexibility in the way weather data may be captured and presented should meet the requirements of the most demanding amateur and professional meteorologists."

"The BayCom Packet System. Run packet without a TNC." (by Dick Goodman WA3USG, Dec. 1991, p.20.) This system is actually composed of two parts: "... a shareware program called 'BayCom,' and a simple modem." The reviewer calls it superb.

"The Kantronics KPC-3. Full-featured packet in a compact package." (by Mark T. Schmidt WB9EGA, Oct. 1992, p.30.) This tiny packet communicator offers a long list of features, including WEFAX and KA-Node.

"The **Tigertronics BP-1** Packet Modem. Just add one computer for instant packet. (by Bill Brown WB8ELK, Dec. 1992, p.52.) "How would you like to get on packet for less than \$50? If you have an IBM compatible computer laying around, you only need to add the BP-1 Packet Modem and run a software packet program."


"The AEA DSP-2232." (by Jeffrey Sloman N1EWO, March 1993, p.17.) This product"... is a great example of how DSP (digital signal processing) can bring intelligence and flexibility to a product traditionally hardwired for a job."

#### **Special Packet Issues**

On three previous occasions, we have devoted an entire issue of 73 to packet. These are "must read" issues. They were published in August 1986, August 1987, and October 1989.

Back issues are available while they last for \$4.00 each ppd. Reprints are available for \$3.00 per article. Send orders to 73 Amateur Radio Today, Reprints, 70 Route 202N, Peterborough, NH 03458.

#### RAMSEY ELECTRONICS



COM-3 \$299500

#### 2 WAY RADIO **SERVICE MONITOR**

COM-3, the world's most popular low-cost service monior. For shops big or small, the COM-3 delivers advanced capabilities for a fantatic price-and our new lease program allows you to own a COM-3 for less than \$3.00 a day. Features \*Direct entry keyboard with programmable memory \*Audio & transmitter frequency counter \*LED bar graph frequency/error deviation display •0.1-10.000 μV putput levels •High receive sensitivity, less than 5 μV ■100 kHz to 999.9995 MHz •Continuous frequency coverage \*Transmit protection, up to 100 watts \*CTS tone encoder, 1 kHz and external modulation.



#### SYNTHESIZED SIGNAL GENERATOR

Finally, a low-cost lab quality signal generator-a true alternative to the \$7,000 generators. The RSG-10 is a hard working, but easy to use generator ideal for the lab as well as for production test. Lease it for less than \$3.00 a day. Features •100 kHz to 999 MHz •100 Hz resolution to 500 MHz, 200 Hz above \*-130 to +10 dBm output range •0.1 dB output resolution •AM and FM modulation •20 programmable memories \*Output selection in volts, dB, dBm with instant conversion between units •RF output reverse power protected \*LED display of all parameters-no analog guesswork!

#### FREQUENCY COUNTERS

CT-70 7 DIGIT 525 MHz

CT-125 9 DIGIT 1.2 GHz



Ramsey Electronics has been manufacturing elec-

ronic test gear for over 10 years and is recognized for ts lab quality products at breakthrough prices. All of our counters carry a full one-year warranty on parts

and labor. We take great pride in being the largest nanufacturer of low-cost counters in the entire

U.S.A. Compare specifications. Our counters are fulleatured, from audio to UHF, with FET high mpedance input, proper wave shaping circuitry, and durable high quality epoxy glass plated-thru PC

poard construction. All units are 100% manufactured

n the U.S.A. All counters feature 1.0 ppm accuracy.





#### **NEW CT-250 2.5 GHZ**

#### ACCESSORIES FOR COUNTERS

Telescopic ship antenna-BNC plug, WA-10 \$11.95	
High impedance probe, light loading, HP-1 \$16.95	
Low-pass probe, audio use, LP-1 \$16.95	
Direct probe, general purpose use, DC-1 \$16.95	
Tilt bail, elevates counter for easy viewing, TB-70 \$ 9.95	
Rechargeable internal battery pack, BP-4 \$ 8.95	
CT-90 oven timebase, 0.1 ppm accuracy, OV-1 59.95	

FM WIRELESS

MIKE KITS

Pick the unit that's right for you. All

units transmit stable signal in 88-

108 MHz FM band up to 300' except

for hi power FM-4 that goes up to

FM-1, basic unit . . . . . . . \$5.95

FM-2, as above but with added

mike preamp . . . . \$7.95

FM-4, long range, high power with

very sensitive audio section, picks

up voices 10' away . . . . . \$14.95

MC-1, miniature sensitive mike car-

tridge for FM-1,2,4 . . . . . \$2.95

#### ALL COUNTERS ARE FULLY WIRED & TESTED

MODEL	FREQ. RANGE	SENSITIVITY	DIGITS	RESOLUTION	PRICE
CT-50	20 Hz-600 MHz	< 25 mV to 500 MHz	8	1 Hz, 10 Hz	\$189.95
CT-70	20 Hz-550 MHz	<50 mV to 150 MHz	7	1 Hz, 10 Hz, 100 Hz	\$139.95
CT-90	10 Hz-600 MHz	< 10 mV to 150 MHz < 150 mV to 600 MHz	9	0.1 Hz, 10 Hz, 100 Hz	\$169.95
CT-125	10 Hz-1.25 GHz	<25mV to 50 MHz <15 mV to 500 MHz <100 mV to 1 GHz	9	0.1 Hz, 1 Hz, 10 Hz	\$189.95
CT-250	10 Hz-2.5 GHz typically 3.0 GHz	<25 mV to 50 MHz <10 mV to 1 GHz <50 mV to 2.5 GHz	9	0.1 Hz, 1 Hz, 10 Hz	\$249.95
PS10B Prescaler	10 MHz-1.5 GHz, divide by 1000	< 50 mV		Convert your existing counter to 1.5 GHz	



NICROWAVE

VTRUSION ALARM

real microwave Doppler

ensor that will detect a hu-

nan as far as 10 feet away.

perates on 1.3 GHz, and is

ot affected by heat, light, or

ibrations. Drives up to 100

1A output, normally open or

Complete kit MD-3 . \$19.95

losed, runs on 12 VDC.

ONE DECODER

to 12 volts.

#### SPEED RADAR \$89.95 complete kit

lew low-cost microwave Doppler adar kit "clocks" cars, planes, boats, orses, bikes or any large moving obect. Operates at 2.6 GHz with up to /4 mile range. LED digital readout isplays speed in miles per hour, kiloneters per hour or feet per second! arphone output allows for listening to ctual doppler shift. Uses two 1-lb cofse cans for antenna (not included) nd runs on 12 VDC. Easy to build-Il microwave circuitry is PC stripline. BS plastic case with speedy graphis for a professional look. A very useul and full-of-fun kit.

#### BROADBAND PREAMP



Boost those weak signals to your scanner, TV, shortwave radio or frequency counter. Flat 25 dB gain, 1 to 1000 MHz. 3 dB NF. BNC connectors. Runs on 12 VDC or 110 VAC. PR-2, wired, includes AC adapter

#### 2M POWER AMP

Easy to build power amp has 8 times power gain, 1W in, 8W out, 2W in, 16W out, 5W is for 40W out. Same amp as featured in many ham magazine articles. Complete with all parts, less case and T-R relay. PA-1, 40W pwr amp kit ..... \$34.95

TR-1, RF sensed T-R relay kit \$11.95

Neat kit that will produce 25 different classical and popular tunes, plus 3 doorchime sounds. Lots of fun for doorbells, shop, or store entrances, car horn, music boxes, etc. Runs on 9V battery or wall transformer. Excellent speaker volume and adjustable tempo and pitch. Add our case set for a handsome finished look.

MUSIC MACHINE

VOICE ACTIVATED

PACKET RADIO Two new versions are available

for the Commodore 64 (P-64A) or the IBM-PC (P-IBM). Easy assembly "NO TUNING". Includes FREE disk software, PC Board and Full Documentation.

P-64A \$59.95 P-IBM ..... \$59.95 CASE CPK ..... \$12.95

SP-1

#### LO NOISE PREAMPS

Make that reciever come ALIVE! Small size for easy installation with Hi-Q tuned input for peak performance. Excellent gain and noise figure-guaranteed to improve reception! Specify band: 2M-PR-10, 220 MHz-PR-20, 440 MHz-PR-40.

Each kit ..... \$17.95

NEW

SPEAKER PHONE

Talk on the phone hands-free, great to put in

shop or shack, press the button to answer-no

actual phone needed. Works same as commer-

cial units. Talk from anywhere in room, phone

line powered-no battery needed. Super for

family and conference calls or buy two for

hands-free intercom! Add our case set for a pro-

FM-3

SHOWN

#### Complete kit, MM-5 ..... \$24.95 Case + knob set, CMM-5 \$12.95

SWITCH complete tone decoder n a single PC board. Fea-Voice activated ires: 400-5000 Hz adswitch kit provides istable range via 20-turn switched output with ot, voltage regulation, 567 current capability up Useful for touch-tone to 100 mA. Can drive urst detection, FSK, etc. relays, lights, LED, or even a tape recorder an also be used as a stale tone encoder. Runs on motor. Runs on 9

#### VS-1 kit..... \$6.95 omplete kit, TD-1 \$6.95

VDC.

ICKLE STIK shocking kit! Blinkng LED attracts vicms to pick up innoent-looking canou watch the fun! deal for office desks, arties, nosey know-

S-4 kit. \$9.95

#### LIGHT BEAM COMMUNICATORS

Transmits audio over infrared beam up to 30'-use simple lenses to go up to ¼ mile! Hum free, uses 30 kHz carrier. Great for wireless earphones or undetectable "bug." Transmitter + receiv-

er set, LB56 ... \$19.95

#### FM RADIO

phone!

TELEPHONE

TRANSMITTER

Mini-sized with profes-

sional performance.

Self-powered from

phone line, transmits

in FM broadcast band

up to 1/4 mile. Installs

easily anywhere on

phone line or inside

PB-1 kit ...... \$14.95

Full-fledged superhet, microvolt sensitivity. IC detector and 10.7 MHz IF. Tunes Std. FM broadcast band as well as large portions on each end. Ideal for "bug" receiver, hobby experiments or even as FM radio!

FR-1 kit ..... \$19.95

#### SUPER SLEUTH

\$29.95

A super sensitive amplifier which will pick up a pin drop at 15 feet! Great for monitoring baby's room or as general purpose amplifier. Full 2W rms output. Runs on 6 to 15 volts, uses 8-45 ohm speaker.

BN-9 kit ..... \$6.95


#### BROADBAND

Case-CSP ..... \$12.95

PREAMP Very popular sensitive all-purpose preamp, ideal for scanner, TVs. VHF/UHF rigs. counters. Lo noise, 20 dB gain, 100 kHz-1 GHz, 9V-12 VDC operation.

SA-7 kit ..... \$14.95

#### •2 METERS •223 MHz •440 MHz



\$14995

#### FANTASTIC **FM TRANSCEIVERS** SYNTHESIZED—NO CRYSTALS

Ramsey breaks the price barrier on FM rigs! The FX is ideal for shack, portable or mobile. The wide frequency coverage and programmable repeater splits makes the FX the perfect rig for Amateur, CAP or MARS applications. Packeteers really appreciate the dedicated packet port, "TRUE-FM" signal and almost instant T/R switching. High speed packet?

.....No problem. Twelve diode programmed channels, 5W RF output, sensitive dual conversion receiver and proven EASY assembly. Why pay more for a used foreign rig when you can have one AMERICAN MADE (by you) for less. Comes complete less case and speaker mike. Order our matching case and knob set for that pro look.


FX-146 kit (2 Meters)	\$149.95
FX-223 kit (11/4 Meters)	\$149.95
FX-440 kit (3/4 Meters)	\$169.95
CFX matching case set	\$ 24.95

#### 2 MTR & 220 BOOSTER AMP

Here's a great booster for any 2 meter or 220 MHz hand-held unit. These power boosters deliver over 30 watts of output, allowing you to hit the repeater's full quieting while the low noise preamp remarkably improves reception. Ramsey Electronics has sold thousands of 2 meter amp kits, but now we offer completely wired and tested 2 meter, as well as 220 MHz, units. Both have all the features of the high-priced boost-

ers at a fraction of the cost. PA-10 2 MTR POWER BOOSTER (10 X power gain) Fully wired & tested .....

PA-20 220 MHz POWER BOOSTER (8 X power gain) Fully wired & tested .....



#### **QRP TRANSMITTERS HAM RECEIVERS**

#### 20, 30, 40, 80M **CW TRANSMITTERS**



20, 30, 40, 80M **All Mode RECEIVERS** 

Join the fun on QRP! Thousands of these mini-rigs have been sold and tons of DX contacts have been made. Imagine working Eastern Europe with a \$30 transmitter-that's ham radio at its best! These CW rigs are ideal mates to the receivers at right. They have two-position variable crystal control (one popular QRP XTAL included), one watt output and built-in antenna switch. Runs on 12VDC. Add our matching case and knob set for a handsome finished look.

Your choice of bands ...... \$29.95 (Specify band: QRP-20, 30, 40 or 80) Matching case & knob set, CQRP ...... \$12.95 Build your own mini ham station. Sensitive all-mode AM, CW, SSB receivers use direct conversion design with NE602 IC as featured in QST and ARRL handbooks. Very sensitive varactor tuned over entire band. Plenty of speaker volume. Runs on 9V battery. Very EASY to build, lots of fun and educational-ideal for beginner or old pro. New 30-page manual. Add the case set for well-fitted professional look.

Your choice of bands (Specify band: HR-20, HR-30, HR-40, HR-80) Matching case & knob set, CHR ...... \$12.95

#### E-Z KEY CMOS KEYER

Send perfect CW within an hour of receiving this kit! Easy-to-build kit has sidetone oscillator, speed control and keys most any transmitter. Runs for months on a 9V battery, 28-page manual gives ideas on making your own key for extra savings. Add our matching case set for complete station look.

CW-7 kit ...... \$24.95 Matching case knob set, CCW ...... \$12.95

#### **ACTIVE ANTENNA**

Cramped for space? Get longwire performance with this desktop antenna. Properly designed unit has dual HF and VHF circuitry and built-in whip antenna, as well as external jack. RF gain control and 9V operation makes unit ideal for SWLs, traveling hams or scanner buffs who need hotter reception. The matching case and knob set gives the unit a hundred dollar look! AA-7 Kit ......\$24.95

Matching case & knob set, CAA ......\$12.95


#### SPEECH SCRAMBLER

Communicate in total privacy over phone or radio. Kit features full duplex operation using frequency inversion. Both mike and speaker or line in/out connections. Easy hookup to any radio, and telephone use requires no direct connection! Easy to build 2 IC circuit. Can also be used to descramble many 2-way radio signals. Finish your kit off with the handsome case & knob set. SS-7 kit.....\$29.95

SHORTWAVE RECEIVER

Matching case & knob set, CSS ...... \$12.95

#### 2, 6, 10 MTR, 220 **FM RECEIVERS**



Keep an ear on the local repeater gang, monitor the cops, check out the weather or just plain listen around. These sensitive superhet receivers are just the ticket. They tune any 5 MHz portion of the band and have smooth varactor tuning, dual conversion with ceramic IF filters, AFC, adjustable squelch and plenty of speaker volume. Runs on 9V battery and performance that rivals the big rigs! For a complete finished pro look, add our matching case and knob set with screened graphics.

FM communications receiver kit ......\$29.95 Specify band: FR 146 (2m), FR6 (6m), FR10 (10m), FR-220 (220 MHz) Matching case & knob set, CFR ......\$12.95

#### FM STEREO TRANSMITTER

Run your own stereo FM station! Transmit a stable signal in the standard FM broadcast band throughout the house, dorm or neighborhood. Connects easily to line outputs on CD player, tape decks, etc. Runs on 9V battery, has internal whip antenna and external antenna jack. Add our case set for a "station" look!

FM-10 kit ......\$29.95 Matching case set, CFM ......\$12.95 AIRCRAFT RCVR

Hear exciting aircraft communications-pick up planes

up to 100 miles away! Receives 110-136 MHz AM air

band, smooth varactor tuning superhet with AGC, ce-

ramic filter, adjustable squelch, excellent sensitivity and

lots of speaker volume. Runs on 9V battery. Great for air

shows or just hanging around the airport! New 30-page

manual details pilot talk, too. Add case set for "pro"



Fantastic receiver that captures the world with just a 12" antenna! Can receive any 2 MHz portion from 4-11 MHz. True superhet has smooth varactor tuning, AGC, RF gain control, plenty of speaker volume and runs on a 9V battery. Fascinating Scout, school or club project provides hours of fun for even the most serious DXer. For the car, consider our shortwave converter. Two switchable bands (in 3-22 MHz range), each 1 MHz wide-tunable on your car radio dial. Add some interest to your drive home!

Shortwave receiver kit, SRI 

TERMS: Satisfaction guaranteed. Examine for 10 days. If not pleased return in original form for refund. •Add \$3.75 for shipping, handling and insurance. •For foreign orders add 20% for surface mail. •COD (U.S. only), add 55.00. • Orders under \$20, add \$3.00. \*NY residents add 7% sales tax. \*90-day parts warranty on kit parts. \*1-year parts & labor warranty on wired units.



#### Matching case set, CAR ......\$12.95 PHONE ORDERS CALL 6-924-4560

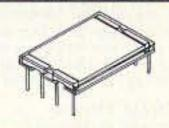
FAX 716-924-4555

RAMSEY ELECTRONICS, INC. 793 Canning Parkway, Victor, NY 14564

P.O. Box 567 • Van Nuys, CA 91408

#### LED BACKLIGHT

1.57" X 1.08" X LED lighted backlight. Frequently used behind LCD displays to enhance visibility of characters. Four green LEDs, one in each corner.

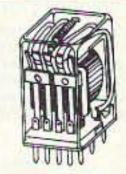


light the device. 0.12" thick clear plastic with white reflective backing. CAT # LED-BL 2 for \$1.00

#### 6VDC, 4PDT KH STYLE RELAY

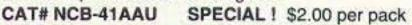
SPECIAL PURCHASE!! Omron # MYQ4-02-VH-6VDC 6 Vdc, 37.5 ohm coil, PC pins. 4PDT, 5 amp contacts. 1.07" X 0.82" X 1.41" high. CAT # 4PRLY-6PC \$2.50 each

10 for \$20.00



#### REDUCED PRICE! 4 (USED) AA RECHARGEABLE BATTERIES

Battery pack with 4 AA nickel-cad batteries in series to make a 4.8 volt pack. Batteries have soldertabs and can be separated and reconfigured.



#### 12 VDC LATCHING RELAY

Midtex # 327-21B200 12 Vdc, 400 ohm dual coil latching relay. « DPDT, 2 amp contacts. Fits 16 pin DIP socket. 0.8" X 0.4" X 0.33". UL listed. CAT# LRLY-125 \$2.00 each



#### VIDEO/RF MODULATOR

Originally made for use with the Commodore computer, these good quality video modulators were probably designed for 9 Vdc

use, but they operate



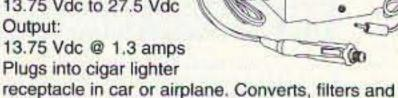
well on 6-12 Vdc. They accept color video and audio, and a selector switch is provided for output to channel 2 or 3. Easy to hook-up. Requires a 6-12 Vdc power supply or wall transformer and a connector to interface with your audio/video source. RCA jack output. Hook-up instructions included. 3" X 1.47" X 0.75".

CAT# AVMOD-3 \$5.00 each

#### DC-DC CONVERTER

Satellite Technology Services, Inc.# AV 011 Input: 13.75 Vdc to 27.5 Vdc

Output:



regulates voltage for use with 12-14 Vdc appliances. Fused cigar lighter plug on heavy duty 3 ft cable. 4 1/2 ft cord on output side terminates with a small DC co-ax power plug that, in most cases, will need to be cutoff and replaced with another type of plug. Ideal for powering portable TVs, communications equipment etc.

CAT# AV-011 \$5.00 each

#### **TOLL FREE ORDER LINES** 1-800-826-5432 CHARGE ORDERS to Visa, MasterCard or Discover

TERMS: Minimum order \$10.00. Shipping and handling for the 48 continental U.S.A. \$4.00 per order. All others including AK, HI, PR or Canada must pay full shipping. All orders delivered in CALIFORNIA must include state sales tax (7 .25%, 7.5%, 7.75%, 8 .25%, 8.5%) .Quantities Limited. NO C.O.D. Prices subject to change w/out notice.

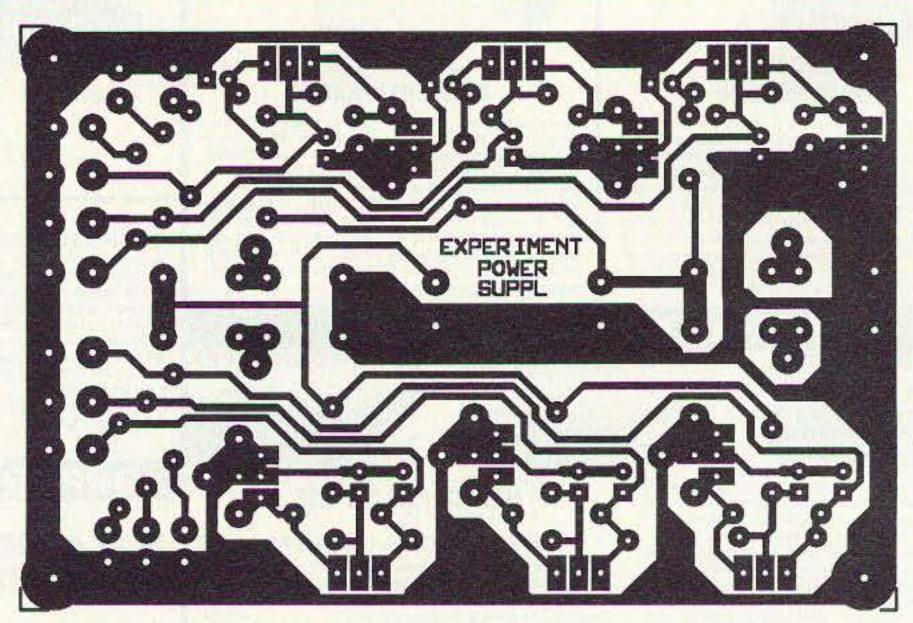
Call or Write For Our FREE 64 Page Catalog (Outside The U.S.A. Send \$2.00 Postage) ALL ELECTRONICS CORP.

P.O. Box 567 • Van Nuys, CA • 91408

CIRCLE 194 ON READER SERVICE CARD

## UPDATES





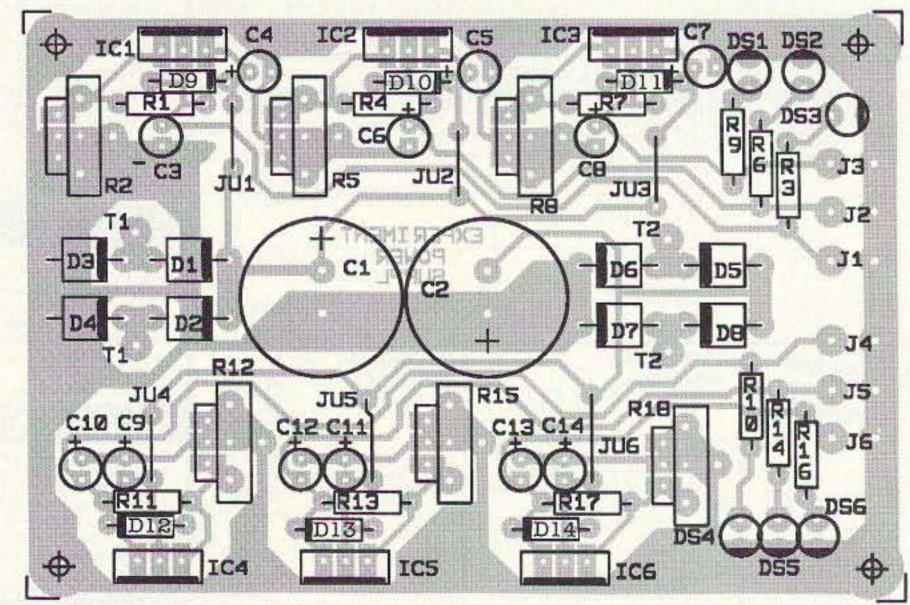


Figure A. Corrected parts placement diagram for the Experimenter's Power Supply.

#### An Experimenter's Power Supply

See the above article by KF9GX in the May 1993 issue of 73, page 30. Here is a corrected parts placement diagram with the IN4001 diodes properly located.

Continued on page 25

#### Heterodyne Headache #14.226.5

Get fast relief with a Magic | Notch®

automatic notch audio filter



Magically removes all heterodynes caused by tuners, carriers, CW, computer RFI and other similar QRM!


Why listen to carriers? The MagicNotch filter:

- is fully automatic. No tuning is necessary.
- · easily installs between the rig and an external speaker or headphones.
- can be left on all the time while operating SSB.
- allows you to work an s4SSB signal under a 20 over 9 carrier.

· shows filter operation with its 2 color

 requires 12 VDC—usually available from the accessory jack on your rig.

30 day money back guarantee





Shipping & handling \$5.00 Foreign orders \$10.00

j•Com · 793 Canning Pkwy · Victor NY 14564 · (716) 924-0422 · FAX (716) 924-4555

WE SHIP WORLDWIDE

## EICCTONICS COSP. WORLD WIDE AMATEUR RADIO SINCE 1950

Your one source for all Radio Equipment!



Wherever I go, I take my radio. Specialist in RADIÓS; Business marine aviation, ham radios and scanners.

#### KENWOOD



ANTENNAS A-S, AES, Cushcraft, Hy-Gain, Hustler, KLM, METZ, Urban, MODUBLOX, TONNA, Butternut, Multi-Band

**SCANNERS** 

AOR:

900, 1000,

1500, 2500,

2800, 3000A

ICOM:

R-1, R100, R71A, R72A,

R7000,

R7100. R9000

Bearcat

Computer Interfaces

Stocked: MFJ-1270B,

**DSP 2232** 

MFJ-1274, MFJ-1224, AEA

PK-88, MFJ-1278T, PK-900, PK-232

Wide selection of SW & Amateur

**Publications** 

BIRD Wattmeters &

Elements In Stock

Not available for export

MBX W/FAX, DRSI PRODUCTS

"TS-50S", TS450S/AT, R-5000, TS-850S, TM 241/A/441A, TR-751A, Kenwood Service Repair, TS140S, TS690S, RZ-1, TS-790A, TS950SD, TH-78A, TH28/48A, TM-941A, TM-741A, TM-732A, TM-641A, TM-742A.

MARINE RADIOS ICOM M7, M11, M56, M700TY, M800 AVIATION PORTABLE ICOM A-21 MOTOROLA MARINE KING KX 99

**Budwig ANT. Products** FLUKE 77, 83, 85, 87 Multimeters

Linear Amplitier: Ameritron, Icom, Kenwood, Yaesu

Satellite telephone in suitcase for worldwide use, also for use in car and wireless telephone (for export). Motorola Radios and cellular phones stocked.

ALINCO DJ580T, 120T, 162T, 460T, 180T, F1TH, DR570T, etc.

Telephone scramblers for cellular and regular phones. \$299.00 each

CAR Stereo with Shortwave Phillips DC-777 @ \$499.95 in stock

ANTENNAS: AEA, AlphaDelta, ANLI, Antenna Specialist, Barker & Williamson, Comet, Cushcraft, Diamond, GAP, Hy-Gain, Hustler, Larsen, Etc.

(144, 220, 440 MHz), Isoloop.

EIMAC 3-500Z 572B, 6JS6C 12BY7A & 6146B

BIRD Wattmeters & Elements In Stock

Come to Barry's for the best buys in town

Monday-Friday 9 to 6:00 PM

CONTACT US FOR THE LASTEST **BUSINESS AND HAM RADIOS,** SHORTWAVE RECEIVERS & SCANNERS, MOTOROLA, YAESU, COM, KENWOOD, ALINCO, STANDARD, MAXON, RELM, BENDIX KING, SONY, SANGEAN

"YAESU Ham and Business Radios" FT-767GX, FT-890, FT-747GX, FT-990, FRG-8800, FRG-100B FT-736R, FT-1000D, FT-416/816, FT-530, FT-5200, FT-2400, FT-470, FT-530- FT-411E

KITTY SAYS: WE ARE OPEN 7 DAYS A WEEK

Saturday 10-5pm/Sunday 11-4 pm

YAESU ICOM FT-23R/26/76 IC2/3/4SAT FT411E-811-911 IC02AT/2SRA FTH-2008/7008 IC2/4GAT/24AT IC-A21/U16

ICW2A IC-H16/U16 W2IAT IC2IA

P2AT/4AT



Antenna Tuners:

MFJ, AEA AT-300,

ICOM, KENWOOD,

YAESU.

**MOTOROLA RADIUS** COMMERCIAL RADIOS



& HAM

REPEATERS

STOCKED.

WRITE FOR

QUOTES

Landmobile HT's

MAXON, MOTOROLA,

YAESU: FTH 2008/7008

UNIDEN, REGENCY, KING.

MARINE ICOM: M7, M56, M700

ICOM: U16, H16, V100, U400

MOTOROLA



FT-530

Kantronics COMMERCIAL 10, etc.

KAM PLUS, KPC 2/3/4, KPC2400, SUPER FAX II, KPC IV, Data Engine, D4-

MOTOROLA AUTHORIZED DEALER KACHINA COMMUNICATIONS DEALER **AMPLIFIERS** 

**AUTHORIZED** STOCKED: DEALER RF Concepts

Shortwave Radios Stocked TE Systems DIGITAL FREQUENCY COUNTERS

OPTOELECTRONICS model 1300 H/A, 0-1300MHz 2300, 2210 H, 0-2200 MHz, 2600H, UTC-3000, 2810

Long-range Wireless Telephone for export in stock

BENCHER PADDLES BALUNS, LOW PASS FILTERS IN STOCK

MIRAGE/RFC Amplifiers ASTRON POWER SUPPLIES Belden Wire & Cable, Int'l Wire **OPTO KEYERS STOCKED** 

For the best buys in town call: 212-925-7000 Los Precios Mas Bajos en Nueva York WE SHIP WORLDWIDE!

Export orders expedited. IC-R71A, R72A, R100, R7000A, R7100A, R9000A, IC-725, 728, 729, 735, 737, 765, 781. IC229H, IC3230A, IC901A, GPS Receiver: GP-22



Telephone Autopatch

Patches telephone calls from your radio to phone line. Great for making and receiving phone calls where there are no phone lines. Simple to use. Write or fax for inquires.

Simplex, semi-duplex, full duplex, CES & CSI Models stocked: SDI-50, PPV, CS700/800/900 etc. Our service Lab will wire in systems for you if requested.

Save money on batteries. Ask for Special Prices.



MFJ-989C 8L8H, AT300, etc.

Covercraft/Coaxseal Stocked

SHORTWAVE RECEIVERS STOCKED

Radios for Business, Gov't, 2-way, etc. Stocked & Serviced,

Call for Great Prices!

COMET ANTENNAS STOCKED

HEIL EQUIPMENT IN STOCK

STANDARD.

JRC Short-wave radios JST135, NRD-535D

Hy-Gain Towers will be shipped direct to you FREE of shipping cost.

**Ameritron Amplifiers** \_\_ameritron\_

MAIL ALL ORDERS TO: BARRY ELECTRONICS CORP., 512 BROADWAY, NEW YORK CITY, NY 10012 (FOUR BLOCKS NORTH OF CANAL ST., BETWEEN SPRING AND BROOME ST.)

"Aqui Se Habla Espanol"

**New York City's** 

Saturday 10-5pm /Sunday 11-2pm

LARGEST STOCKING HAM DEALER COMPLETE REPAIR LAB ON PREMISES

BARRY INTERNATIONAL

FAX 212-925-7001 Phone 212-925-7000 Monday-Friday 9 A.M to 6:00 P.M.

IRT/LEX-"Spring St. Station". Subways: BMT-"Prince St. Station". IND-"F" Train-Bwy Station" Bus: Broadway #6 to Spring St. Path-9th St./6th Ave.

COMMERCIAL RADIOS STOCKED: ICOM, Motorola, MAXON, Standard, Yaesu. We serve municipalities, businesses, Civil Defense, etc. Portables, mobiles, bases, repeaters...

> ALL FINAL

We stock: AEA, Alinco, Ameco, Ameritron, Antenna Specialist, ARRL, Astatic, Astron, B&K, Belden, Bencher, Bird, Butternut, CES, Cushcraft, Daiwa, Elmac, Henry, Heil, Hustler, Hy-Gain, Icom, KLM, Kantronics, Kenwood, Larsen, Maxon, MFJ, Mirage, Motorola, Nye, Palomar, RF Products, Shure, Standard, TUBES, Uniden, Yaesu, Vibroflex, Duplexers, Repeaters, Scanners, Radio Publications

WE NOW STOCK COMMERCIAL COMMUNICATIONS SYSTEMS HAM DEALER INQUIRES INVITED PHONE IN YOUR ORDER & BE REIMBURSED COMMERCIAL RADIOS stocked & serviced on premises. Amateur Radio Courses Given On Our Premises, Call Export Orders Shipped Immediately.

FAX: 212-925-7001 Technical help offered upon purchase

Station.

SALES

**CIRCLE 41 ON READER SERVICE CARD** 

## FM Packet Deviation Meter

Put your packet station on the money for 20 bucks.

by Steven R. Sampson N5OWK

There are a lot of "plug-and-play" amateurs today, and many are working FM packet. While many traditional amateurs can draw a Bessel function chart with their eyes closed, this new breed of ham is a lot less technical. Many have a hard time digesting the concepts of bandwidth and frequency drift, never mind deviation. This article will help. It shows how to build a useful instrument, explains exactly why it is needed, and challenges the less-than-technical ham to expand his or her electronic expertise.

Like most newcomers to VHF packet radio, I set my system up by connecting all the cables and getting on the air. It wasn't too long before I checked my audio levels. Unlike voice, there aren't a lot of people who complain if your packet audio is too hot or too weak. Actually, I don't think anyone locally listens to the packet tones because I was hotter than a two dollar pistol. First I set my receive audio level, and this was simply an increase in volume until the TNC Data Carrier Detect (DCD) light illuminated, followed by a squelch adjustment (some TNCs can operate without squelch, and this is the better way to go). You can make a pretty good judgement about setting the transmitter audio level by listening with another radio, but the correct method is to use a deviation meter. You won't find inexpensive deviation meters at any radio store, so you're going to have to build one. This article presents a deviation meter based on William Crowl N6MWS's design from the January 1990 issue of 73 Amateur Radio Today. The circuit uses parts available at Radio Shack, and will run about \$20. Bill's circuit featured many other useful functions which I deleted from this design to make it a simple one-evening project.

Figure 1 shows the schematic. This meter is based on simple AC voltage from the receiver's FM detector, amplifies, rectifies, and drives the meter movement. The first stage takes the AC voltage from a scanner or your ham rig's discriminator output, blocks the DC, and amplifies it with a gain of three. The next two op amp stages form a clever full-wave rectifier function. The positive half of the input waveform passes around the second op amp to the third, while the negative half is inverted by the second stage,



Photo A. The FM Packet Deviation Meter makes this station complete.

causing a positive output to the third stage. Bill recommends that you not change the values of the second-stage resistors. The circuit is based on the LM-324 op amp chip. It draws about 1 mA total and will last forever on a 9 volt battery. It's very simple to put together on a perfboard. See Figure 1.

#### Calibration

I've really enjoyed watching all the signals as much as listening to them, and it took a bit of analysis to figure out the best way to use the meter. After several days of monitoring signals over the air, I found that the whole range of the meter is used by various

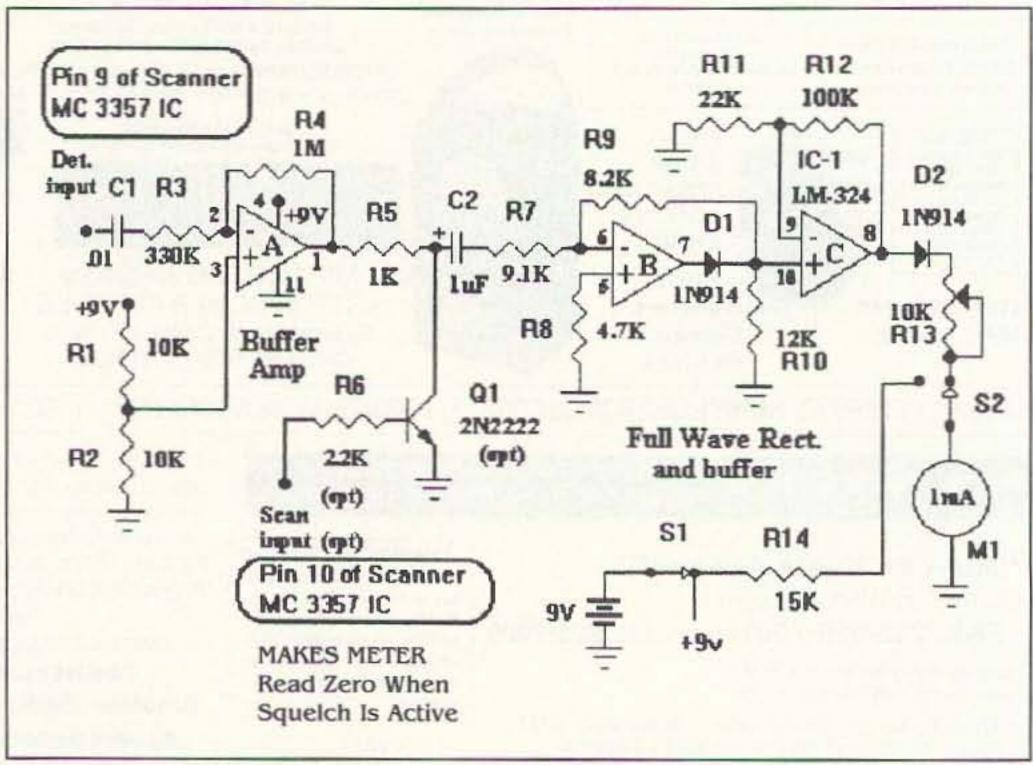


Figure 1. Schematic for the FM Packet Deviation Meter.



MODEL VS-50M

#### **ASTRON POWER SUPPLIES**

. HEAVY DUTY . HIGH QUALITY . RUGGED . RELIABLE .

ICS\*

(Amps)

11

#### SPECIAL FEATURES

MODEL

SL-11A

- SOLID STATE ELECTRONICALLY REGULATED
- FOLD-BACK CURRENT LIMITING Protects Power Supply from excessive current & continuous shorted output
- CROWBAR OVER VOLTAGE PROTECTION on all Models except RS-3A, RS-4A, RS-5A, RS-4L, RS-5L
- MAINTAIN REGULATION & LOW RIPPLE at low line input Voltage

Colors

Gray Black

- HEAVY DUTY HEAT SINK CHASSIS MOUNT FUSE
- THREE CONDUCTOR POWER CORD except for RS-3A
- ONE YEAR WARRANTY MADE IN U.S.A.

LOW PROFILE POWER SUPPLY

#### PERFORMANCE SPECIFICATIONS

- INPUT VOLTAGE: 105-125 VAC
- OUTPUT VOLTAGE: 13.8 VDC ± 0.05 volts (Internally Adjustable: 11-15 VDC)
- . RIPPLE Less than 5mv peak to peak (full load & low line)
- All units available in 220 VAC input voltage (except for SL-11A)


Size (IN)

 $H \times W \times D$ 

23/4 x 75/8 x 93/4

Shipping Wt. (lbs.)

11




**RS-L SERIES** 



ı	MODEL			Continuous Duty (Amps)			ICS* Amps)		Size (IN) H × W × D		Shipping Wt. (lbs.)	
١	<ul> <li>POWER S</li> </ul>	UPPLIES	WITH	BUILT	IN	CIGARE	TTE	LIGHTER	RECEPTACLE	Marchael	STATE.	
١	RS-4L				3		4		31/2 x 61/8 x 71/4	6		
	RS-5L				4		5		3½ x 6½ x 7¼	7		
1	• 19" RACK	MOUNT	POWE	R SUPP	LIE	S			7			

Continuous

**Duty (Amps)** 



RM SERIES

**RS-A SERIES** 

**RS-M SERIES** 

MODEL RM-35M

•	19" RACK MOUNT POWER		100*	Cina (IM)	Chinning
	MODEL	Continuous Duty (Amps)	ICS* (Amps)	Size (IN) H × W × D	Shipping Wt. (lbs.)
	RM-12A	9	12	$5\frac{1}{4} \times 19 \times 8\frac{1}{4}$	16
	RM-35A	25	35	$5\% \times 19 \times 12\%$	38
	RM-50A	37	50	$5\frac{1}{4} \times 19 \times 12\frac{1}{2}$	50
	RM-60A	50	55	$7 \times 19 \times 12\frac{1}{2}$	60
	Separate Volt and Amp Meters				
	RM-12M	9	12	$5\frac{1}{4} \times 19 \times 8\frac{1}{4}$	16
	RM-35M	25	35	$5\frac{1}{4} \times 19 \times 12\frac{1}{2}$	38
	RM-50M	37	50	$5\% \times 19 \times 12\%$	50
	RM-60M	50	55	$7 \times 19 \times 12 \frac{1}{2}$	60

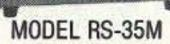




MODEL RS-7A

			)//5390	C. 250.00		1000	
	Colors		Continuous	ICS*	Size (IN)	Shipping	
MODEL	Gray	Black	Duty (Amps)	(Amps)	$H \times W \times D$	Wt. (lbs.)	
RS-3A	10.70	•	2.5	3	$3 \times 4^{3/4} \times 5^{3/4}$	4	
RS-4A	•	•	3	4	$3^{3/4} \times 6^{1/2} \times 9$	5	
RS-5A		•	4	5	$3\frac{1}{2} \times 6\frac{1}{8} \times 7\frac{1}{4}$	7	
RS-7A	•	•	5	7	$3\frac{3}{4} \times 6\frac{1}{2} \times 9$	9	
RS-7B	•	•	5	7	$4 \times 7\frac{1}{2} \times 10\frac{3}{4}$	10	
RS-10A			7.5	10	$4 \times 7\frac{1}{2} \times 10^{3/4}$	11	
RS-12A	•		9	12	$4\frac{1}{2} \times 8 \times 9$	13	
RS-12B			9	12	$4 \times 7\frac{1}{2} \times 10\frac{3}{4}$	13	
RS-20A	•		16	20	$5 \times 9 \times 10\%$	18	
RS-35A	•		25	35	5 × 11 × 11	27	
RS-50A	•		37	50	$6 \times 13^{3/4} \times 11$	46	
			CO. DW.	41 KS209838	1857.1 1 1957.1/4	727 H. a. 77	





Control of the contro	400	1000.010	The state of the s	The state of the s
MODEL	Continuous Duty (Amps)	ICS* (Amps)	Size (IN) H × W × D	Shipping Wt. (lbs.)
<ul> <li>Switchable volt and Amp meter RS-12M</li> </ul>	9	12	4½ × 8 × 9	13
<ul> <li>Separate volt and Amp meters RS-20M</li> </ul>	16	20	5 × 9 × 10½	18
RS-35M	25	35	5 × 11 × 11	27
RS-50M	37	50	$6 \times 13^{3/4} \times 11$	46


#### **VS-M AND VRM-M SERIES**



MODEL VS-35M

 Separate Volt and Amp Meters
 Output Voltage adjustable from 2-15 volts
 Current limit adjustable from 1.5 amps to Full Load

to ruii Load						2000	
		Continuous	S	ICS*	Size (IN)	Shipping	
MODEL		uty (Amps	1	(Amps)	$H \times W \times D$	Wt. (lbs.)	
			C @5VDC	@13.8V			
VS-12M	9	5	2	12	$4\frac{1}{2} \times 8 \times 9$	13	
VS-20M	16	9	4	20	5 × 9 × 10½	20	
VS-35M	25	15	7	35	5 × 11 × 11	29	
VS-50M	37	22	10	50	$6 \times 13\% \times 11$	46	
<ul> <li>Variable rack mou</li> </ul>	unt power supplies	s					
VRM-35M	25	15	7	35	51/4 × 19 × 121/2	38	
VRM-50M	37	22	10	50	51/4 × 19 × 121/2	50	





· Built in speaker

	Colors		Continuous	ICS*	Size (IN)	Shipping
MODEL	Gray	Black	Duty (Amps)	Amps	$H \times W \times D$	Wt. (lbs.)
RS-7S		•	5	7	$4 \times 7\frac{1}{2} \times 10\frac{3}{4}$	10
RS-10S			7.5	10	$4 \times 7\frac{1}{2} \times 10\frac{3}{4}$	12
RS-12S	•		9	12	$4\frac{1}{2} \times 8 \times 9$	13
RS-20S			16	20	$5 \times 9 \times 10\frac{1}{2}$	18




Photo B. The FM Packet Deviation Meter with cover removed.




Photo C. The finished product.

packet stations. The really poor ones drive the meter against the 15 reading (over deviation), while no audio of course, drops it down to 0. I chose the 2/3-scale 10 reading as the best calibration setting.

Without a signal present, the discriminator outputs a noise waveform, so the calibration pot on the meter is aligned to center about this 10 reading. Calibration needs to be performed each time the frequency is changed. I usually monitor the frequency for a minute to make sure there is no interference, and then recheck calibration. Any anomaly causes me to change frequency and recalibrate.

When a packet is received, the meter will deflect downward for the good guys and upwards for the bad guys. It's important that you only measure signals that are full-quieting, as noise will throw the reading off. I find it best to keep the circuit portable and take it to the transmitter for alignment. RF is bad news for consistent readings, however. You can avoid this by both removing the scanner antenna and placing a dummy load on the transmitter. If your TNC does not have a variable deviation adjustment (a design defect), the common method is to wire a 10k ohm potentiometer into the audio line to the transmitter. Don't depend on high or low jumpers to operate correctly—these are sucker settings.

After these initial steps, I usually command the TNC into the "calibrate" mode and send the high tone. Another good method is to command the TNC to the "converse" mode and hold down the "return" key. I then quickly adjust the audio pot to my calculated 3 kHz deviation reading (about 8.0 on my meter). Unless you calibrate your meter to a known source you are only guessing about what the readings mean, as each discriminator is different. If you can't find a calibration source, you can listen to signals on the air or tune your station by ear to get an initial estimate. After a couple of days you will quickly come to know what is good and what is bad by monitoring the performance of both your own and other packet stations. The object is to get a downward deflection.

Some radios produce a noticeable difference in the two AFSK packet tones. Here, you may want to do the alignment using the more critical high tone. As you might expect, any frequency error throws everything off, so make sure both the meter's receiver and the transmitter are tuned to the same frequency.

#### **Deviation Basics**

Whether an FM receiver has a discriminator, ratio detector, quadrature detector, or one of the modern phase detectors makes little difference as long as the output of the detector is proportional to the amplitude of the modulating tone. When a signal is fed to the FM modulator, it varies the frequency directly. The modulated FM signal is a variable set of sidebands whose total bandwidth depends both on the frequency of modulation and the amount of deviation. The limits set by the typical narrow band FM receiver IF stage is about 15 kHz.

The best method of determining the bandwidth of an FM signal is to use a Bessel function chart, as shown in Figure 3. You use this chart to find the number of sideband pairs and then compute the bandwidth. First you calculate the modulation index:

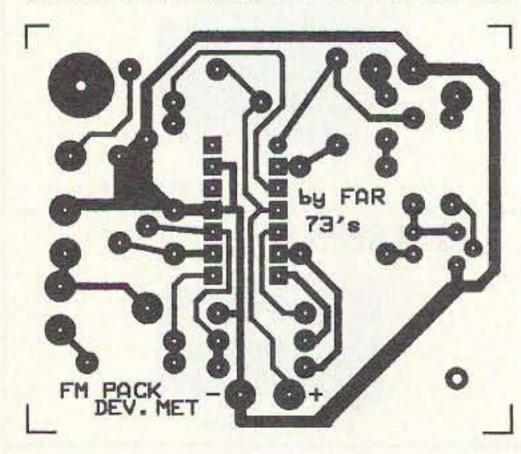
$$P = \frac{D}{m}$$

where P = modulation index,D = peak deviation, and m = modulating frequency.

Then you examine the chart to see how many sidebands there are on each side of the carrier. If the curve comes off the baseline a line-width or more, I include that sideband. The simple bandwidth formulas you find in textbooks are all different and can be considered unreliable. Use the chart. The worse case example is an FM signal that has been deviated 5 kHz with a modulating frequency of 3 kHz. The modulation index is 1.67, giving us four sideband pairs, or eight sidebands of 3 kHz, requiring an estimated 24 kHz bandwidth to contain it. This is quite acceptable for voice when it occurs only briefly. Packet uses a high tone of 2.2 kHz,

and the predicted bandwidth using 5 kHz deviation is a steady 22 kHz. Transmitting a signal with this wide a bandwidth is certain to fail with distant packet stations, and likely even to fail across town. There are two reasons: First, most rigs will clip the audio to limit the deviation, which causes distortion. The second reason is crystal stability. One rig may be tuned 1.4 kHz higher in frequency, and the other 1.4 kHz lower, and still be within crystal tolerance on 145 MHz. This gives us about 12 kHz of worse-case usable receiver bandwidth.

Using 3 kHz deviation results in a modulation index of 1.36, and the chart shows about four sideband pairs, or 8 times 2.2 kHz for a 17.6 kHz bandwidth on the more



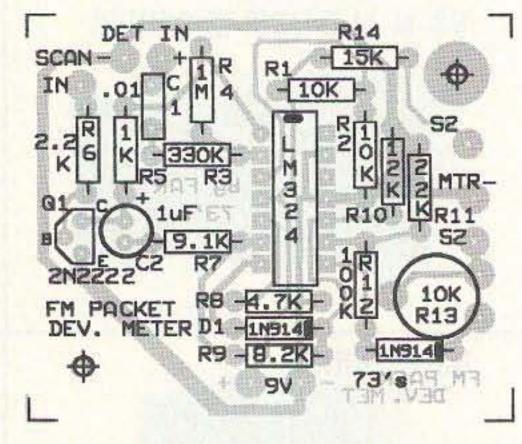


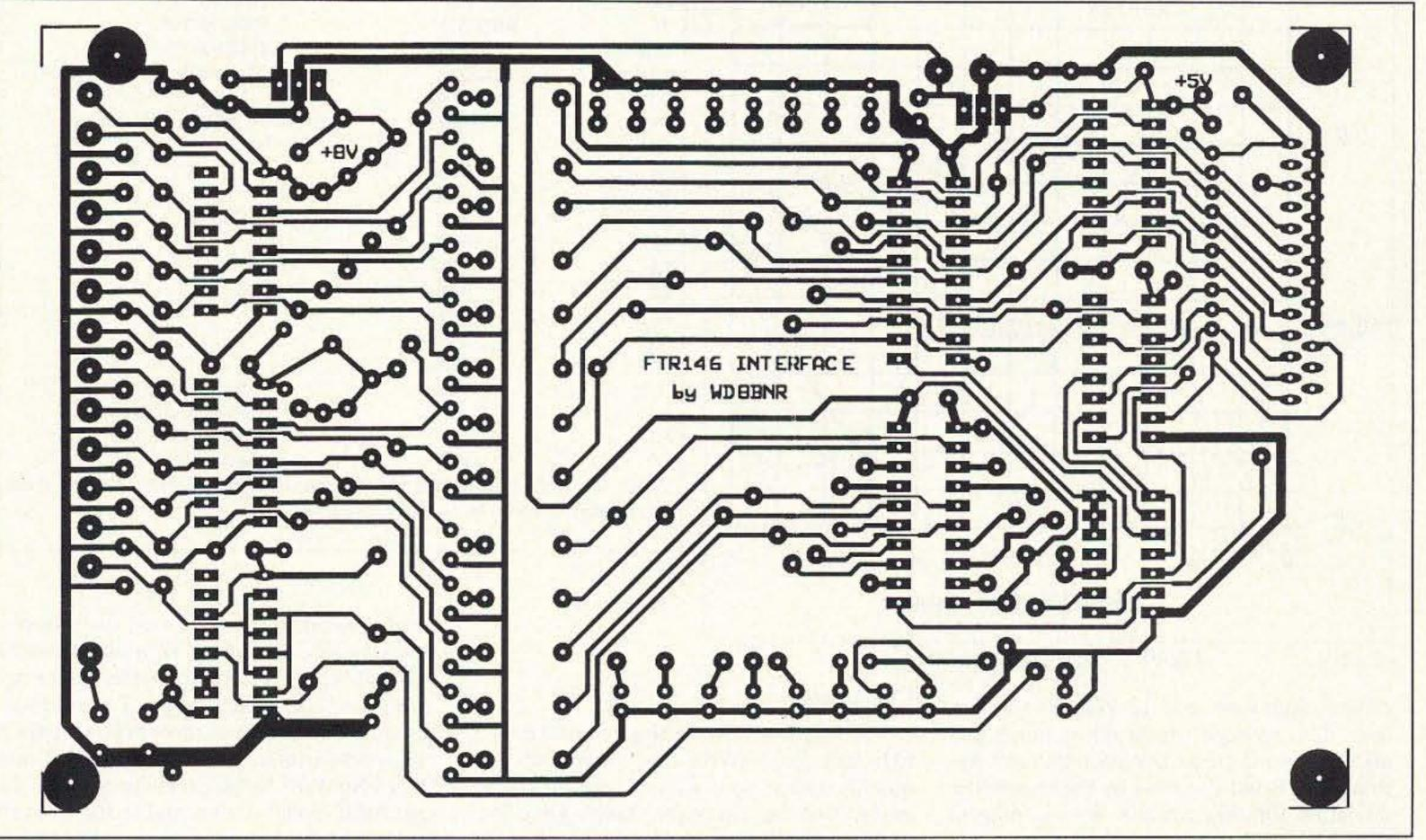
Figure 2. PC board pattern and parts placement diagram.

#### **UPDATES**

Continued from page 20

#### Computer Control For The Ramsey FTR-146

The above article by WD8BNR appeared on page 60 of the March 1993 issue of 73. We printed updates in the April and June issues. With this corrected printed circuit artwork, we hope to have all the bugs out.



Corrected PC artwork for the Computer Control for the Ramsey FTR-146.

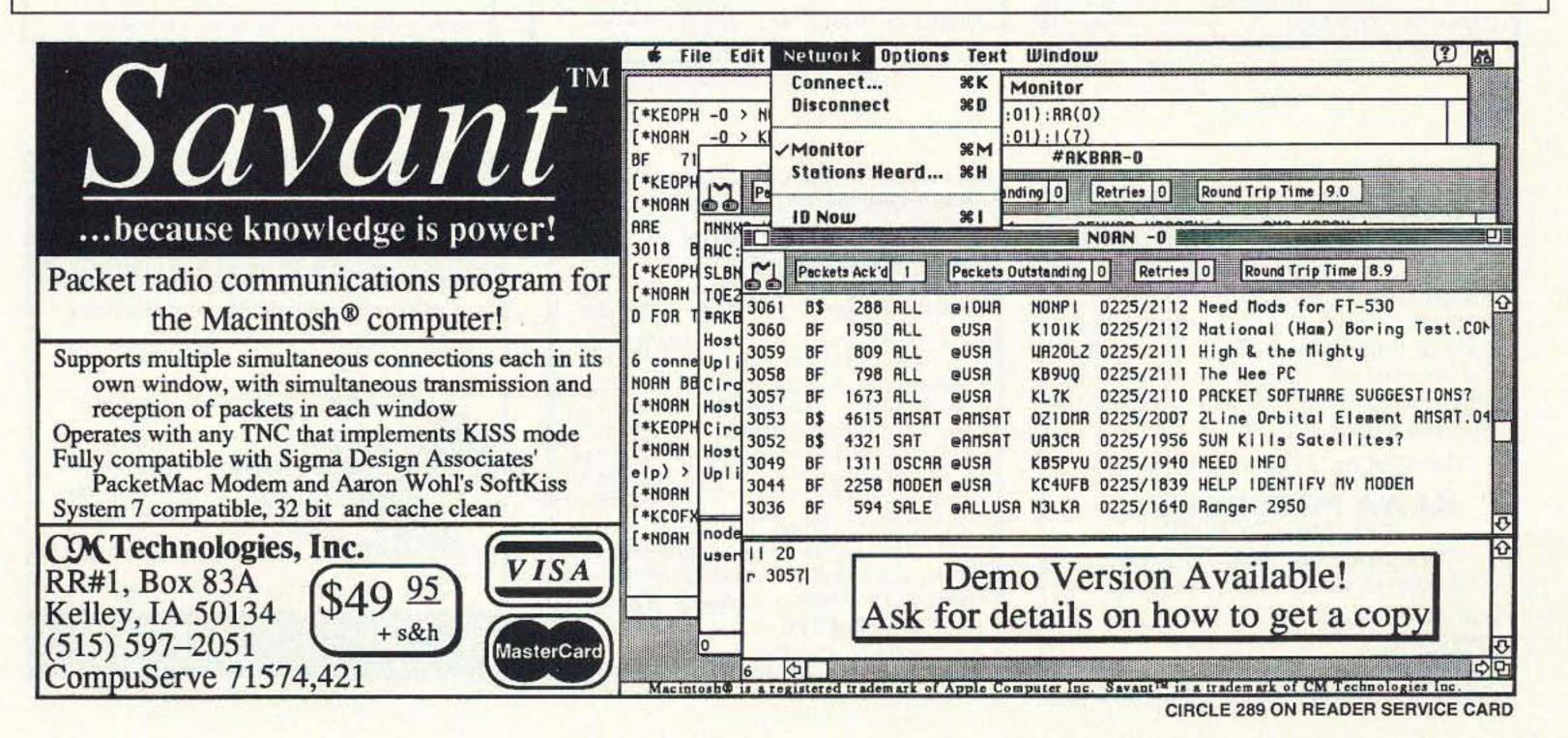
#### The Noise Remover

See the above article by K8MKB on page 12 of the November 1992 issue of 73. In some installations, the circuit shown in Figure 3 breaks into oscillations. Change R1 from 47k to 100k, and R3 from 680k to 470k. Put a 0.001 µF capacitor across the input side of C1 to ground, and a 0.001 µF capacitor from point A to ground (across R8).

For more output from the circuits shown in all of the figures, exchange the 0.0047 μF capacitor with the 0.047 μF capacitor. The series resistors R5,R9,R12 can be increased up to 4.7k

ohms. If you still need more output take out C3 and C6, and replace C4,C5,C7 with a 0.47 µF tantalum. The limit adjust pot can be a 10-turn (not 25-turn) 10k pot.

#### Subscribe to 73 Amateur Radio Today Call . . . 1-800-289-0388



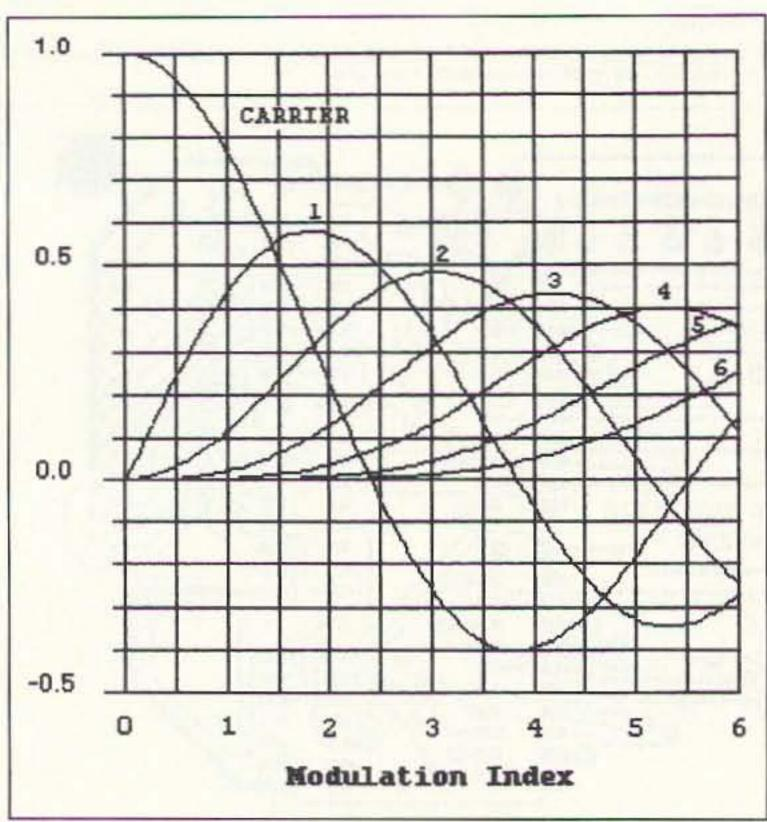


Figure 3. Bessel function chart ..

critical high tone, and 12 kHz for the low tone. This reduced bandwidth is much less affected by the frequency drift between stations, and is not distorted by the transmitter deviation limiting circuits. By listening to the audio produced by 5 kHz deviation you will notice that it sounds raspy and terrible, while the 3 kHz sounds very pure.

#### Conclusion

The recommended setting for packet is 3 kHz deviation. With this meter you can quickly adjust your station, and others, to ensure that the transmitter hasn't gone into limiting, and that the bandwidth is optimized for the typical receiver. By spending a little time tuning up, you will benefit the entire

Case

M1

J1

IC-1

Q1

R3

**R4** 

R<sub>5</sub>

**R6** 

R7

R8

R9

R10

R11

R12

R13

**R14** 

C1

D1,D

R1,R2

local network system. I found that my station was able to connect with distant nodes tion.

that I thought were unreachable due to my power level or antenna height. Loan the meter out, and make sure everyone gets a chance to use it. Thanks go to William Crowl N6MWS for an excellent article and a repeatable circuit design, and to Joe Buswell K5JB who helped me first to calibrate the meter and then to understand FM modula-



CIRCLE 151 ON READER SERVICE CARD





**Parts List** 

Drilled and etched PC boards are available from FAR Circuits, 18N640 Field

Plastic

1 mA meter

BNC jack

LM-324

2N2222

@1N914

10k

1k

2.2k

9.1k

4.7k

8.2k

12k

22k

100k

10k

15k

1 uF

0.01 µF

Ct., Dundee IL 60118 for \$4 plus \$1.50 S&H.

330k

1 Meg

RS#270-627

RS#270-1754

RS#278-105

RS#276-1711

All resistors 1/8 watt

(Optional)

(Optional)

Potentiometer

Ceramic disc

Electrolytic

Comes with RS meter

#### HANDIE-BASE

Desktop Radio Stands Models For Most Handheld Radios "Please Specify Your Radio Model". Send \$14.95 plus \$3.50 shipping to:

Handie-Base and More Inc. P.O. Box 2504 (Dept. C) Broken Arrow, OK 74013-2504 Contact your Local Dealer -Dealer Inquiries Welcome.

CIRCLE 182 ON READER SERVICE CARD

#### MORSE CODE MUSIC?

New-Powerful-Breakthrough, All 43 Morse Code characters sent with a rhythmic beat. A fun & easy way to learn or retain Morse Code skills. Now the secret is yours! order "THE RHYTHM OF THE CODE"TM Version II cassette today!

The HIT of the 1993 Dayton Hamvention!

KAWA PRODUCTIONS P.O. Box 319-RF. Weymouth, MA 02188.

Send \$9.95 and we'll pay the shipping to:

Check or money order only. We ship all orders within 10 days. Outside U.S.A. please add \$2, for air mail. MA residents please add 5% sales tax.

CIRCLE 2 ON READER SERVICE CARD



CIRCLE 198 ON READER SERVICE CARD



#### THE FAMED 2 METER A. S. A. 9209

+9 db Co-Linear "MultiWave" Base Station Double 5/8 over 1/4 wave delivers up to +9 db gain. All fiberglass & solid aluminum construction. Fits masts up to 1-1/2". 2 Meter Base Station 10' length.

\$32.43

+ \$5.00 S&H (SC RES. 5% SALES TAX) CHECK IN ADVANCE OR C.O.D. ALSO AVAILABLE IN 220 & 440



"Service is the Reason For Our Success"

Model 9209 +9db

Tel: (803)293-7888 P.O. Box 3461 Watts: 1-800-722-2681 Myrtle Beach, SC 29578

CIRCLE 18 ON READER SERVICE CARD

Sinewave sidetone


Rugged extruded chassis

GUARANTEED TO WORK\*

12 VDC powered

· 2¾" X 5½" X 8"

 Colls pre-wound Silkscreened PCB's



- Superhet single signal receiver
   FULL QSK Synthesized to 100 Hz
- RIT +/- 500 Hz
- IIP > + 10 dbm
- Sensitivity 0.3 µV
- CW crystal filter · CW audio filter
- Immediate recovery AGC
- \* 3-4 watts out
- · Product of USA

Complete - just add key, power & Antenna 40 Meter Kit ......\$269.95 Optional adj. speed Keyer .....\$ 39.95 Shipping & Handling ......\$ 5.50 MD residents add 5% sales tax

VISA

\*Call or write for details S & S ENGINEERING 14102 BROWN RD SMITHSBURG, MD 21783

MasterCard

(301) 416-0661

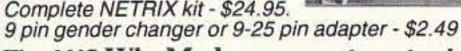
FAX (301) 416-0963

CIRCLE 294 ON READER SERVICE CARD

## YOU BUILDING

The ANS NETRIX Diode Matrix Board makes packet networks easy to build.

- Create a network switching node. Just plug in up to 6 node TNCs.
  Uses no cables! Less expensive,
- more reliable and faster, too! · Compatible with both TheNet and ROSE network software and TNCs.
- Uses gold-plated DB9 connectors.
   NEDA, NAPRA & RATS endorsed.



The ANS WireModem connects up to six TNCs together at high speed over wire.

- ·Connect multiple network node stacks together.

  TheNet - ROSE Gateway
- Connect a server (BBS, DX, etc.) directly to the network.
- Attaches to Modem disconnect header (see photo). High Speed (19,200 baud +)




Complete WireModem kit - \$2.95 per TNC.

Add \$3. S/H, NJ add 6% tax. Satisfaction Guaranteed.

Amateur Networking Supply PO Box 219, Montvale, NJ 07645

CIRCLE 76 ON READER SERVICE CARD

### RF POWER TRANSISTORS AND TUBES



#### PARTIAL LISTING OF POPULAR TUBES AND TRANSISTORS IN STOCK

ta En | 2002000

TRANSISTARS

TRANSIST	ORS	MRF555	\$3.50	2SC2028	\$2.90	M57788M	\$104.85	6146B	\$14.95
ECG340	\$3.95	MRF559	2.25	2SC2029	3.50	M57796MA	34.95	Match Pr.	34.95
MGF1302	9.95	MRF629	4.25	2SC2053	1.20	M67705M	47.90	6146B GE	24.95
MGF1402	21.70	MRF630	4.75	2SC2075	1.45	M67715	59.95	Match Pr.	54.95
MRF134	18.00	MRF641	19.95	2SC2094	15.95	M67728	128.80	6550A	CALL
MRF136	21.00	MRF644	23.00	2SC2097MP	61.90	M67742	109.85	7289	69.90
MRF137	24.00	MRF646	24.75	2SC2166C	1.75	M67748M	39.90	7360	CALL
MRF140	69.00	MRF648	29.95	2SC2221	8.25	M67749M	44.40	7558	18.95
MRF141	84.50	MRF843	35.00	2SC2237	9.30	MHW SERIES	CALL	Children Children Children	
MRF141G	190.00	MRF846	36.00	2SC2289	11.95	The state of the s		7581/KT66	17.95
MRF150	67.50	MRF847	39.70	2SC2290	The second secon	SC SERIES	CALL	8072 (#)	78.80
					15.95	PF0011	69.95	8122	159.95
MRF150MP	148.75	MRF901	1.50	2SC2290MP	37.95	WIDEBAND H		8417 GE	CALL
MRF151G	168.50	MRF966	4.75	2SC2312C	5.60	MWA110	\$ 6.95	8560A MOTO	124.95
MRF175GU	155.00	MRF1946	15.00	2SC2395	25.95	MWA120	7.10	8560AS EI	149.95
MRF175GV	149.50	SRF2072	13.75	2SC2509	10.85	MWA130	7.25	8873 EI	349.95
MRF221	12.00	SRF3662MP	56.50	2SC2630	24.95	MWA230	7.40	8875 EI	329.95
MRF224	17.75	SRF3749	CALL	2SC2640	21.90	RECEIVING	TUBES	8950 GE	CALL
MRF237	4.40	SRF3795MP	39.00	2SC2782	34.75	6CA7/EL34	CALL	2C39A	59.95
MRF238	14.95	2N3553	2.85	2SC2783	54.85	6CB6	\$6.95	3-500Z PL	89.95
MRF239	15.95	2N3771	3.35	2SC2879MP	44.95	6CL6	9.75	3-500Z-MP	189.95
MRF240, A	16.50	2N3866	1.25	2SC2904	34.95	6GK6	13.95	3-500Z EI	144.95
MRF245	32.00	2N4048	13.95	2SC2905	39.50	6HF5 ECG	CALL	3-500Z AMP	144.95
MRF247	26.95	2N4427	1.25	2SC3101	8.95	6JB6A & 6JG6		3-500ZG	119.95
MRF260	11.50	2N5109	1.75	J310	1.50	6JH8	12.95	Match Pr.	249.95
MRF262	12.75	2N5179	1.25	MB8719	6.35	6JE6 & 6JS6C		3-1000Z	CALL
MRF264	13.45	2N5589	13.00	TA7205AP	2.25	6KD6 & 6LF6	CALL	4-400A	CALL
MRF317	63.95	2N5591	14.50	TA7222AP	3.00	6KV6 & 6LB6	CALL	4-400C EI	
MRF327	62.00	2N5945	10.00	OUTPUT MOL		THE PROOF STREET, STRE		I I SAMED CONTRACTORY	179.95
MRF329	69.90	The state of the s		The state of the s	The second secon	6LR6 & 6LX6	CALL	4-1000A	CALL
		2N5946	15.00	SAU4	\$46.70	12BY7A	11.75	4PR1000A	CALL
MRF338	53.95	2N6080	9.75	SAV6	39.95	12JB6 GE	19.95	3CX100A5 (#)	69.90
	107.70	2N6081	11.35	SAV7	36.95	POWER & S		3CX400A7 EI	329.75
MRF421	22.95	2N6082	14.35	SAV12	19.95	572B	\$49.95	3CX400A7 (#)	279.95
MRF422	38.00	2N6083	14.35	SAV17	69.70	Match Pr.	114.95	3CX400U7	465.00
MRF522MP KEN		2N6084	14.35	M57710A	49.90	807 PL	10.95	3CX800A7 EI	319.95
MRF433	12.20	2SA1012	1.30	M57714	54.50	810 PL	99.50	3CX1200A7 EI	
MRF433MP	32.00	2SB754	2.50	M57719N	54.95	811A PL	13.95	3CX1500A7 EI	624.50
MRF450	13.50	2SC741	5.90	M57726	74.95	Match Pr.	34.90	3CX1500A7(#)	479.00
MRF454	14.50	2SC1306	CALL	M57727	69.95	Match Set/3	52.35	3CX3000A7 EI	739.50
MRF455	10.95	2SC1307	CALL	M57729	79.95	811A RCA	CALL	4CX250B	89.95
MRF455A	11.95	2SC1419	3.95	M57732L	32.95	812A	22.95	4CX250R	99.95
MRF458	17.95	2SC1729	17.95	M57735	69.95	813 PL	37.95	4CX300A	199.95
MRF475	9.25	2SC1945	6.65	M57737	49.95	833A PL	84.95	4CX350A, F	CALL
MRF476	5.00	2SC1946A	19.95	M57739C	53.25	833C PL	89.95	4CX1000A	389.95
MRF477	11.95	2SC1947	6.75	M55741 L,M,H	57.70	866A S.S.	19.95		
MRF485	CALL	2SC1955	9.00	M57745				4CX1500B EI	710.00
				SCHOOL STATE OF THE STATE OF TH	89.95	866A M.V.	29.95	4CX2500-	CALL
MRF492	15.95	2501969	2.65	M57762	79.95	872A S.S.	29.95	4CX3500-	CALL
MRF497	18.75	2801970	2.45	M57785M	62.95	5894	73.95	4CX5000A	995.00
MRF515	2.90	2SC1971	4.80	M57787	56.95			5CX1500B	CALL

Mfgr: EI = Eimac, PL = Penta Labs Note: (#) = Industrial Boxed Eimac/Amperex Limited Warranty: 12 month / 3,000 hours on Penta & Eimac transmitting tubes

MINIMUM ORDER \$20.00 PAYMENT METHOD: SHIPPING METHOD & CHARGES: BEST WAY: UPS. ORDERS RECEIVED BEFORE 4 p.m. PST (7 p.m. EST) SHIPPED SAME DAY BY UPS.

Federal Express / Airborne / DHL / USPS are also available. GROUND SERVICE: 3-7 working days (max.) depending on destination. \$4.50 minimum. Add \$.50 per pound above 2 pounds. 3-DAY SELECT GROUND SERVICE: UPS ORANGE, \$5.50 minimum. Add \$.75 per pound above 2 lbs.

2-DAY AIR SERVICE: UPS BLUE, \$7.00 minimum. Add \$1.00 per pound above 2 pounds. Federal Express also available at same charge.

NEXT DAY DELIVERY: UPS RED, \$15.50 minimum. Ask for shipping

charges above 1 lb. For Saturday delivery add \$10.00 CANADA: \$5.50 minimum shipping/handling charge up to 1 lb. for postal. UPS available, call for charges.

CALIFORNIA: Residents add appropriate sales tax.

V7SA

Price & availability subject to change without notice . Quantity Pricing Available

PREPAID with check or money order. Personal checks must have reprinted address and are limited to \$40.00. Checks returned for insufficient funds will be subject to a \$20.00 charge. Any overpayment will be returned.

VISA/MASTERCARD accepted.

C.O.D.: Add \$4.50 UPS charge. Cash, Cashiers Check, Money Order, or Pre-approved Company Check only.

No C.O.D. to Alaska / Hawaii / Puerto Rico / Canada.

FOREIGN: Bank check drawn on U.S. Bank, or VISA / M.C.

WIRE TRANSFER: Contact us for account information.

OPEN ACCOUNT: Net 30 to firms whose credit has been pre-approved.

FOREIGN: Insurance/Registration is often available. Advise if desired.

SMALL PACKET: Ideal Air shipment for small orders of parts. \$10.00 up to 8 oz.; 4 lb. max. 8"x8"x8" box. AIR PARCEL POST/FED EX/DHL/UPS is available.

MasterCard

Monday - Friday 7:00 a.m. - 5 p.m. PST / 10:00 a.m. - 8 p.m. EST EXPORT

• SERVICE • R&D . O.E.M. AMATEUR
 MARINE 1-800-RF-PARTS ORDERS ONLY 1-800-737-2787

NO TECHNICAL

MAIN ORDER LINE INFORMATION 619-744-0700

CUSTOMER SERV. TECHNICAL & 619-744-0750 OR WARRANTY (10 a.m. – 4 p.m. only) APPLICATIONS

> 619-744-1943 FAX FAX



435 SOUTH PACIFIC STREET

SAN MARCOS, CA 92069

by Jeffrey Sloman N1EWO

## PC Pakratt for Windows

Love at first byte.

Advanced Electronic Applications, Inc.
P.O. Box C2160
2006 196th St. SW
Lynnwood WA 98036
Telephone: (800) 432-8873
Price Class: \$129

By the time you read this, Pakratt for Windows (PPWIN) should be shipping—finally! It's been a long time, but, if you use Windows and own an AEA controller or TNC, you'll be glad you waited. The product I looked at was marked "preliminary," but it was pretty much the product that will ship, with a few rough edges still there. The fact is, even in this pre-release state, I prefer to use this product over any

ham radio digital communications software on the market.

#### The Next Generation

I used PPWIN to control the new PK-900, which you will find reviewed elsewhere in this issue. Together, these two make a truly state-of-the-art digital station for the avid operator. Think of PPWIN as a very-pleas-ant-to-use soft front end for AEA controller

hardware. It doesn't offer features found in other terminal programs like LAN-Link or PK-Gold—it wasn't designed to. Instead, you will find it an excellent replacement for learning the multitude of command line incantations required to make the hardware do all its tricks, and it offers the very user friendly Microsoft Windows environment.

PPWIN really knows AEA hardware. Through easy-to-use combo boxes—ed-

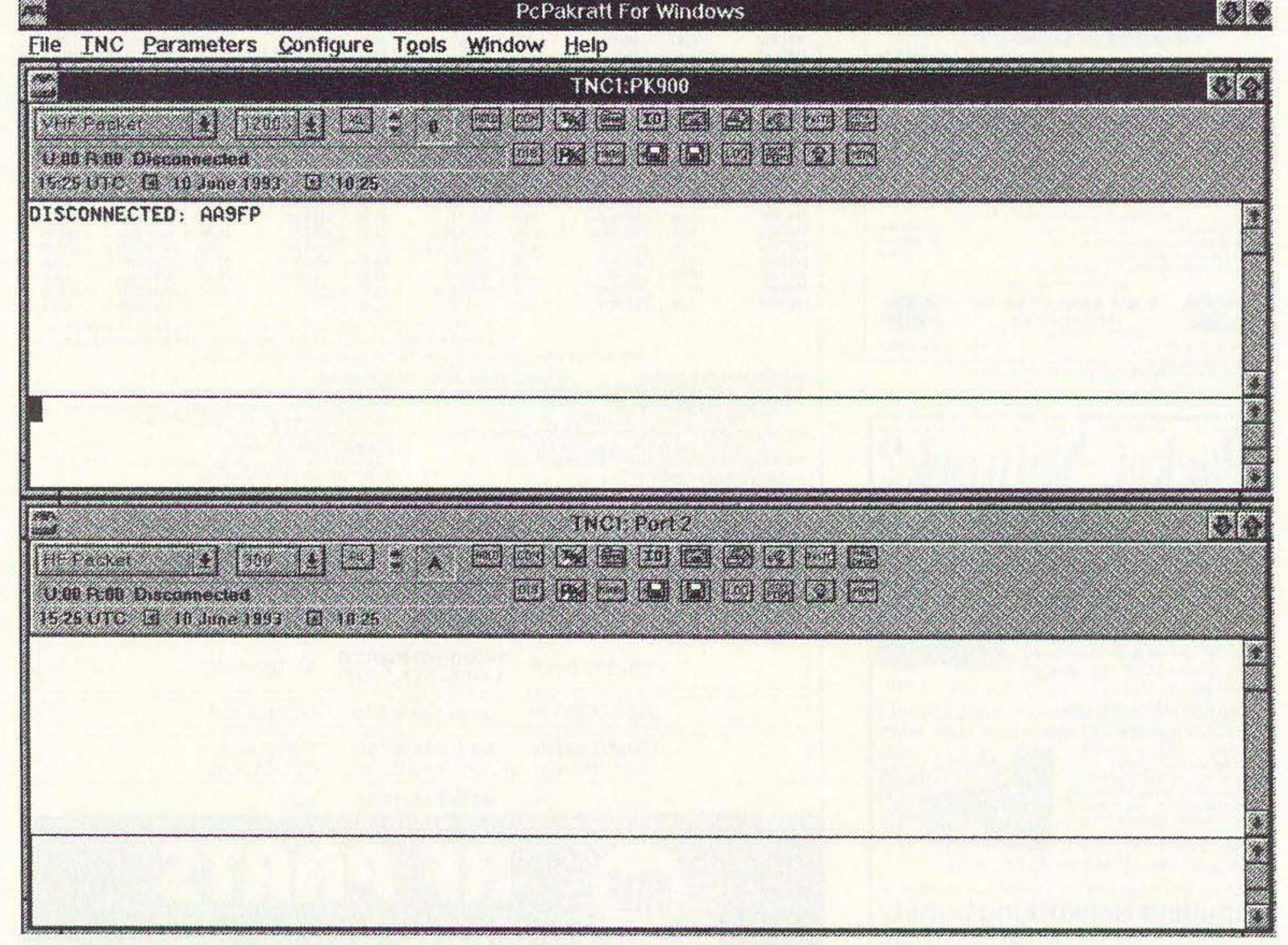


Figure 1. From Pakratt for Windows' main screen you can do just about everything your AEA controller is capable of.

#### PUT SOME EXCITEMENT BACK INTO YOUR HOBBY!



To subscribe by phone call 1-800-289-0388

## 73 Amateur Radio Today

No other magazine brings you the exciting world of amateur radio like 73 Amateur Radio Today.

- Equipment reviews you can use.
- Construction projects for all abilities.
- More antenna articles than any other magazine.
- Monthly columns covering the exciting worlds of RTTY, ATV, microwaves, QRP, DX, foxhunting and more.
- · "Never Say Die," Wayne Green's monthly view of the world of amateur radio.

- 12 issues for \$19.97 -That's a 43% savings off the newsstand price!

73	Amateur
	Radio Today

70 Route 202, N • Peterborough, NH • 03458

ax (603) 924-9327		
YES! I want some excitement in my hobby. Send me 12 issues of 73 Amateur Radio Today for only \$19.97.		
CALL		
ZIP		
ISA AMEX		
p. Date		

Canada add \$7.00 plus \$1.40 GST. Foreign add \$19 surface/\$42 airmail.

itable fields with drop-down lists-and directly accessible buttons, PPWIN lets you control every aspect of any AEA controller. Forget hours with the manual trying to figure out everything your new controller does: With PPWIN all the options are right in front of you-or a few mouse clicks away.

#### The Main Screen

At startup, PPWIN greets you with a blank gray window and a menu bar, typical of any Windows application. The first step is to configure the program using the aptly named Configure menu. PPWIN can handle two different controllers, called TNC1 and TNC2. These can be any AEA product, from the top-end DSP-2232 to the budgetlevel PK-88. Selecting TNC1 from the Configure drop-down pops up a second menu which allows you to set various parameters relating to the controller.

#### Set Color

This option invokes a dialog box which can be used to set the text colors for text messages displayed in the TNC1 window when it is visible. Different colors can be set for text depending upon whether it is received, echoed, or a message from the controller. These color schemes can be different for each of the controller's virtual channels. This is a very useful feature for those who run multiple connections.

#### **TNC Configuration**

This menu option offers access to the communications parameters used to talk to the controller, and allows the specification of a particular model. It also provides an array of check boxes for selection of initialization options.

#### **Program Files**

This option provides a way to specify files used by PPWIN for messages and other use. The files are specified by DOS path name, and push-buttons invoke standard browse boxes to help locate the desired file. There are quite a few files settable from this dialog box:

**AMTOR Connect File** Buffer File Port 2 Buffer File Capture File Default Macro File Maildrop File TNC Parameter File Packet Connect File **PACTOR Connect File** QSO Log File **QSO Default File** 

#### **Program Configuration**

This dialog lets you specify a macro to execute at startup, and one for exit-a nice feature. This can save a lot of trouble if you normally do several things at either time. Also available in this box are the buffer sizes for each port (this defaults to 64K), and check boxes to decide whether one or both controllers will automatically open on startup.

#### **QSO Log Defaults**


This dialog offers fields for default entries in your QSO log. You can specify rig, antenna, frequency, and power. These can be overridden at logging time.

#### Opening a TNC

Once you have specified the various parameters you are interested in-the only required ones are in the TNC Configuration dialog-the TNC menu on the main menu bar will show the hardware you configured. Selecting either TNC will open and initialize your choice. If you have a two-port unit, like the PK-900 used to test the program, port 2 will be an additional choice on this menu. By cleverly using the controller's host mode, PPWIN can let you access both ports concurrently-each with its own visible window.

PPWIN opens a window for each con-





troller or controller port that is opened from the TNC menu. Each of these windows has a gray bar at the top, with various combo boxes, buttons, and status windows. Below are two panes with scroll bars, one for received text and messages from the controller-the other for locally typed text. This is where you communicate with other stations, but not with the controller itself. Herein lies one of my wish-list additions to the program. Those of you who, like me, are used to operating controllers in a command-line fashion will probably find yourselves typing things like MH and C AA9FP. These just won't work, since anything you type goes out on the air. I wish that AEA had included a command-line window where direct controller commands could be typed-sometimes command line is just easier.

The initialization process will be familiar to those who are current Pakratt users. A small box shows each parameter's name as it is set. The time required for the process can be greatly reduced by checking the Fast Initialization box in the TNC Configuration dialog.

Controller commands are all sent through the combo boxes and buttons at the top of the window and, to be honest, I would much rather have just these, rather than only a command line. On the left-most side of the control bar is a combo box to select operating mode. Pressing the down arrow on this box drops down a list of all operating modes available for the controller/port that is active. Choosing one instructs PPWIN to set the controller for operation in the select-

"One of the nicest things about PPWIN is the push-buttons that give you immediate access to your controller's functions."

ed mode, including the modem and shift required. Just to the right of the mode box is another combo box which selects data rate. This works the same way and displays the available rates for your hardware.

A set of push-buttons and a small box directly adjacent to the mode and data rate controls provides a way to select the virtual channel to be monitored. It is possible to select all channels or any particular channel. Directly below these three controls are the status line and time/date. The status line displays messages appropriate to the operating mode—with information like unack'ed and received frames, and the state of the link. The date and time are displayed just below the status. The time appears in UTC (Coordinated Universal Time, also known as GMT—Greenwich Mean Time) to the left, and local 24-hour format time to the right of the date. Two small buttons allow you to select the desired version of the time, whose color switches to red when chosen.

#### **Push-Button Operation**

One of the nicest things about PPWIN is the push-buttons that give you immediate access to your controller's functions. Some buttons do something immediate, like the one that turns on the maildrop—AEA's term for mailbox—and the CONPERM button that makes the current connection permanent until you turn it off. Most other buttons produce dialog boxes that give you an easy way to do things that otherwise would require multiple command lines or tedious linear input.

#### Connect

AMICA:

The Connect button produces a dialog with an editable field, a list box, and six but-

#### **W9GR DSP FILTER**

11 Switch Selectable Filters in One



Just turn the switch to select one of: 4 Filters which enhance SSB signals by reducing hiss, static, ignition, and powerline noise with no perceptible time delay combined with Multiple Automatic Notch filters to remove heterodynes instantly.

4 "Brick-wall" CW Filters with bandwidths of 50 Hz to 200 Hz.

3 unique linear phase bandpass filters for RTTY, HF Packet, and SSTV.

Installs easily between the receiver and external speaker or headphones.

W9GR DSP Filter 12 VDC Power Supply \$299.95 \$11.95

Shipping and Handling US \$5, overseas \$15



30 day money back guarantee. 90 day parts & labor warranty.



j•Com · 793 Canning Pkwy · Victor NY 14564 (716) 924-0422 · FAX (716) 924-4555

CIRCLE 175 ON READER SERVICE CARD

#### COMMODORE/AMIGA

TM REPLACEMENT CHIPS, PARTS, UPGRADES

#### COMMODORE & AMIGA CHIPS •

2.05 ROM chip (enhanced version)
2.04 ROM chip (no books or diskettes)
2.1 Complete Kit with 2.05 ROM
8362 Denise/8364 Paula
8373 Super Denise with diagnostic disk & software
827.50
8372A 1 MB Agnus with FREE chip puller, instructions, AmigaTroubleshooter & diagnostic software
837.50
6570-036 keyboard chip (fixes most problems)
\$11.95
1.3 Kickstart ROM with instructions
\$21.95
8520A CIA (2 for \$16.50)
\$9.95

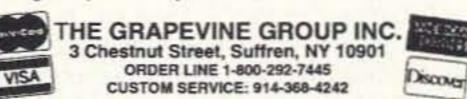
6510 CPU, 6526 CIA, 6581 SID, 6567 Video, PLA 906114,
 All 901/225-6-7-9 \$9.95 each
 17 50 RAM Expander for C64/128 \$79.95

#### ADVANCED AMIGA ANALYZER •

A complete diagnostic hardware and software analyzer for all Arnigas. Gives display status of all data transmission/signals, the ability to test the integrity of any disk drive, checks all ports, buffer chips, alignment and joystick/mouse. Software automatically tells what errors are found and the chips responsible, 85% to 90% of the problems presented to service centers are found with this analyzer. Simply plug the cables into any Amiga port. This is a sophisticated diagnostic unit used by Amiga repair centers worldwide ......\$69.95

#### SWITCH ITT - 1.3/2.0 ROM SELECTOR •

#### AMIGA TROUBLESHOOTER •



914-357-2424 Hours 9-6 ET M-F Fax: 914-357-6243 We Ship Worldwide 15% Restocking Prices Subject to Changes

CIRCLE 192 ON READER SERVICE CARD



CIRCLE 240 ON READER SERVICE CARD

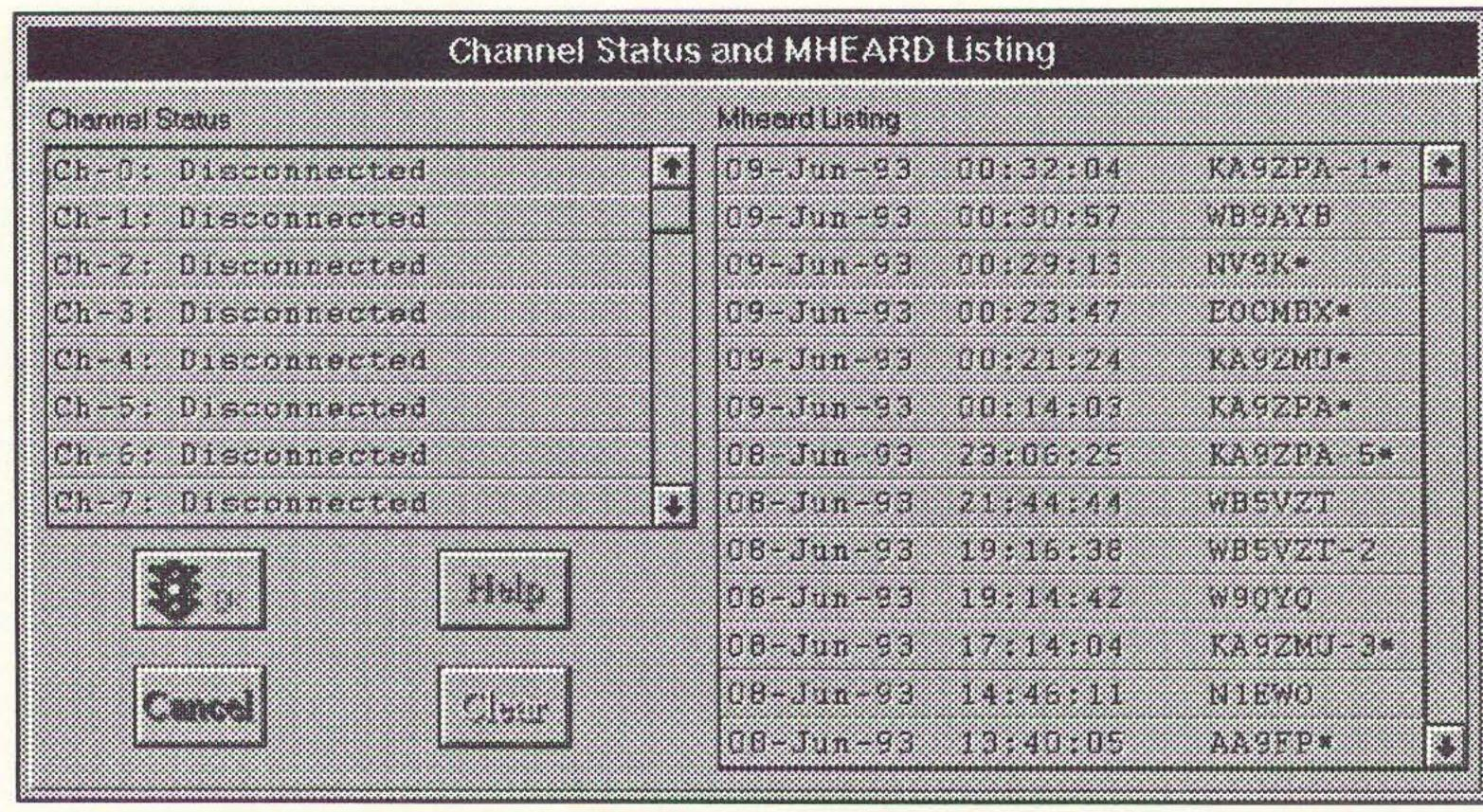


Figure 2. MHEARD dialog box.

tons. The field at the top of the box is where the desired connection gets specified. This can include digipeaters, and the line is specified in the traditional fashion:

#### N1EWO V AA9FP, EOC, BED (for example)

This is just as a command line would work, but with PPWIN you need only type the connect string once. At that point you can press the Add button, which will add the string to the list box, from which you can select the connection in the future. A companion Delete button allows removal of any strings from the list. The dialog also includes a Disconnect button, should you want to close an existing connection or one in the process of being made. The other three buttons include the usual Close, OK, and Help buttons.

The Help button, as the Help menu option and any other help button in another dialog, launches the standard Windows online help system containing the entire manual for PPWIN, as well as a complete listing of AEA controller settings. This is a great feature! Pressing a help button in any dialog produces instant context-sensitive advice—no scrounging through manual pages. As is usual with Windows help, you can search the text for keywords allowing quick and easy access to the information—this feature alone would have value as a separate product.

A companion Disconnect button is located just below the connect button on the main button bar for easy access.

#### File Transfer

The File Transfer button features a file folder with "XFER" on its side—pretty easy to locate. This button makes moving files

between stations a snap, and not just text but binary (program, data, etc.) files, too. Pressing the button produces a dialog box with several buttons and a list box. A nice feature of PPWIN's file transfer capability is background operation. It is possible to start a file transfer—ASCII or binary—and switch to a different virtual channel to carry on a conversation. This is very convenient, given the relative slow transfer rate of most packet operations.

As with the Connect dialog box, PPWIN maintains a list of file names which can be added to, deleted from, or selected from the list box. Radio buttons—mutually exclusive push-buttons—select send or receive binary, or ASCII transfer modes.

#### Capture

Text capture, too, is just a button press away—indicated by a right-pointing arrow aimed at a floppy disk. This button produces a simple dialog box with a place to type in a file name (the default name is specified in the configuration menu), a Find button which allows browsing for a specific file, and a pair of radio buttons that select overwrite or append modes.

#### Printing

A Print button turns on and off capture to the printer. As with all Windows applications, printer setup is on the File menu.

#### MHEARD List

A button sporting a small ear produces the Channel Status and MHEARD Listing dialog box. This list serves two purposes. First, it shows recently heard stations—just as you'd expect. The surprise is that each entry on the list forms a push-button; push-

ing it—plus OK or Enter—will automatically connect you to that station. This is a great feature—no more scribbling down the info so you can try to connect to a new station that shows up on the list.

This dialog also shows a list of all virtual packet channels, and whether they are currently connected. As with the MHEARD list, selecting a channel from the list allows you to switch directly to that channel.

#### Maildrop

The Maildrop button makes maintenance easy. Pressing the button, marked with an addressed envelope, invokes the maildrop dialog. This dialog offers a list of incoming messages at the top—a double click will read the message into a pane just below where it can be scrolled using standard Windows scroll controls. Once the message is read, push-buttons offer several options:

Save Message—An editable field specifies the file name, a press of the Save Msg button writes the current message to that file.

Kill Message—The Kill button deletes the message from the Maildrop, just like typing kill {message number} at the command line.

Edit Message—This button invokes a small dialog which allows the editing of various message parameters and status. Three edit boxes offer the From, To, and BBS addresses for editing. Six radio buttons set Private, Traffic, and Bulletin status—as well as Reverse Forward, Read, and Not Read.

A dialog built into the bottom of the Maildrop dialog allows the composition of a message. Fields for Subject and Callsign specify message parameters. The text is typed into a pane below and edited, or a filename can be specified or browsed as the message.

#### Macros

PPWIN has so many useful features that I find myself wanting to say, "This is a great feature!" over and over. So, at the risk of repetition—this is a great feature. Macros are used by PPWIN in two basic ways. First, there are standard macros for various operating modes. In AMTOR, for example, there is a CQ-AMTOR macro which you edit to contain your personal CQ text. The other type of macro is one you can choose from a listbox by pressing the Macro button from the main bar.

This dialog lets you create your own macros, which can be used to send special text and to control some controller functions. This is not the intention of the macros, unfortunately. To accomplish this, the function that you are interested in must have a keyboard shortcut and you must use a separate editor to get that shortcut as text. As an example, CTRL+F, in AMTOR mode, stops transmitting and sends a Morse ID. To include this in a macro, several steps are required:

 Launch Windows Write—the Microsoft-supplied word processor. PPWIN actually makes this easy: It appears on the Tools menu of the main menu bar.

2. While holding the ALT key down, type 06 on the numeric keypad—not the number row of the main keyboard. Then release ALT. CTRL+F has an ASCII value of 6; Windows needs the leading 0. A box will appear in the Write window. This is a place holder for an unprintable character.

3. Using the mouse, carefully select just

"Another thing that PPWIN does to make a ham's life easier is provide a way to easily set all those parms that make or break your station."

the box. Using the copy option from Write's Edit menu, transfer the character to the Clipboard.

 Return to PPWIN's macro edit Window and Paste the copied CTRL+F in—the SHIFT+INSERT key combo will do this.

You now have a CTRL+F in your macro. While this works, it's no fun. The next ver-

sion of PPWIN needs improvements to the macro capabilities.

#### **All Those Pesky Parameters**

On the main menu bar, the Parameters menu offers a way to set parms for each operating mode separately. Each choice provides a dialog with each parm available. Depending upon the nature of the parameter, it can be changed with a push-button, a drop down list, or an editable field—and they are all right there in front of you. To top it off, help is just a button press away. This is not only a great way to set the parameters, but it's a great way to learn them, too.

#### More and More . . .

As much as I have written about this product, there is more to it. There is a lot of depth to PPWIN, which is really designed to make operations easier. It is not wart-free, but it is, in my opinion, the best way to do digital ham radio I have ever seen, especially when teamed up with a PK-900 or DSP-2232 and their state-of-the-art capabilities. PPWIN will not be everything to everybody, but I can say that I feel a little sorry for those of you who don't own AEA hardware, since you need it to run this great program. If you own a Windows-capable computer and an AEA TNC or controller you have to own PPWIN!





#### THE POWER STATION

The POWER STATION is a 12V x 6.5 AmpHr gel-cell battery complete with voltmeter, wall charger and a cord for charging via automobiles. It will power most

HT's at 5 Watts for 2-4 weeks (depending upon how long-winded you are). Also VHF, UHF, QRP, or HF, mobiles such as the KENWOOD TS-50 (at 60W). There are no hidden costs, all you need is your mobile or HT power cord or cigarette lighter adapter.

The POWER STATION provides 12V from a cigarette plug and has two recessed terminals for hardwiring. A mini-phone jack with regulated 3V, 6V, or 9V output can be used separately for CD players, Walkmans, etc. THE POWER STATION can be charged in an automobile in only 3 hours, or in the home in 8 hours. The charger will automatically shut off when the battery is completely charged, so you can charge it even when it has only been slightly discharged, (unlike Ni-Cads that have memory). Our charging circuit uses voltage sensing circuitry, other brands are timed chargers which always charge the battery a full cycle, this damages their battery and shortens its' life if it only needs a partial charge. The POWER STATION has a voltmeter that shows the exact state of charge of the battery, not worthless idiot lights that tell you "YOUR BATTERY IS NOW DEAD." The voltmeter can even be used to measure voltages of other sources.



To order, send check or money order for \$49.95 + \$6.50 for shipping, along with your shipping address and telephone number to:

Joe Brancato

#### THE HAM CONTACT

P.O. Box 3624, Dept. 73 Long Beach, CA 90803.

If you wish more information please send a SASE to the above Address. For COD orders, call (310) 433-5860, outside of CA call (800) 933-HAM4 and leave a message.

#### 73 Review

by Larry R. Antonuk WB9RRT

# The STARTEK ATH-15 Portable Frequency Counter

STARTEK International, Inc. 398 NE 38th Street Ft. Lauderdale FL 33334 Telephone: (305) 561-2211; (800) 638-8050 (orders only) Price Class: \$235

ne of the fringe benefits of becoming a ham is watching the evolution of modern electronic technology. We hams have a frontrow seat at the electronic stage-and sometimes we even get to perform. For example, it wasn't too long ago that a 2m handheld with frequency switches instead of crystals was a big deal. Nowadays, if you don't have dual bands, 97 memories, full-duplex, an alarm clock, and musical access tones, you're just not up to speed! In any product, if you look closely enough, there is always a spot in time where the engineers obviously accomplished the main goal, and then were able to concentrate on adding "frosting" for making the user more comfortable. Once the product has reached the point of fastest/smallest/most powerful/most sensitive, it starts to get more "humane." These features may take the form of memories or scan functions in our handheld, or more intuitive controls or menus. The radio doesn't really transmit any better than that old rock-bound rig, but it starts to make life easier—which is really the main job of any piece of technology.

This whole concept of "userfriendliness" is more often seen in consumer items—ham rigs, computers, cellular phones—than in electronic test equipment. This is mainly due to the number of units sold, the profit made, and consequently the dollars pumped back into R & D. In light of this, it's impressive to see a low-cost piece of test equipment that has made the jump over to "user friendly."

#### It's User Friendly

The STARTEK ATH-15 Pocket Sized Frequency Counter comes from a long line of counters that, over the years, have been getting smaller, and faster, and able to read higher and higher frequencies. The engineers at STARTEK obviously found themselves at the same point as their consumer electronics counterparts. The last model out was certainly small enough—any smaller and you'd have to strap it to your wrist. It counted every fre-

quency that most hams were interested in. There was a full line of accessories. The only other improvements could be in the category of "you know, it would be kinda nice if it did . . ." The STARTEK engineers took this assignment seriously and came up with two new features that make the ATH-15 not just easy, but actually enjoyable to use.

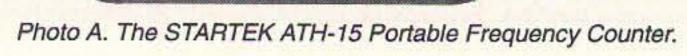
The first feature actually has

nothing to do with frequency counters. It's an LED bar graph signal strength meter. This 10segment graph sits near the top of the display, and simply indicates relative field strength. By itself, this is a useful item for antenna testing, foxhunting, or checking for RF leaks around your operating console. Used in conjunction with the counter, it provides an easy way to get a handle on maximizing the input to the counter when using low power sources. Rather than waiting for several counts until things stabilize and hoping for a good reading, you can simply peak the LED bar graph and know that your signal is at max-or relocate the counter or RF source until it is. This combined feature is very useful when playing with flea power transmitters, or snooping on a weak signal. (It should be noted that even though the counter and field strength meter can be used at the same time, they are electrically two separate devices. Some products on the market use a signal derived from the counter's circuitry for a strength indication. This works, but the signal strength readings can be dependent on the gate time of the counter, and whether or not it's in the HOLD mode. The ATH-15 keeps these functions separate, providing a true real-time field strength meter-at no extra cost.)

The second feature is actually several features, but they all culminate in the Automatic Trigger and Hold circuitry. This feature is extremely impressive, especially considering the price tag on the unit. Put simply, the

readout will hold and display the last properly received frequency. In other words, keying your portable for a second on channel one will cause that frequency to stay on the display. Flip to channel two and tap the PTT. The display will flip to channel





ATH-15

RF SIGNAL STRENGTH

AUTO TRIGGER & HOLD - 1.5 GHZ COUNTER

15000000

function for testing or checking out multi-frequency radios, or counting and storing an interfering frequency. (If the optional "One-Shot Trigger" and "Hold" options are purchased, the ATH-15 will display and lock onto the first readable signal, ignoring any that follow.)

Just as important as the Automatic Trigger and Hold capabilities are the functions that make it possible. The first of these is an amazingly quick count time. The specs say that the unit can read an input signal, display the frequency, and switch to HOLD status in less than 80 milliseconds. In reality, 80 milliseconds seems like the point somewhere between where you decide to push the PTT and where you feel any pressure at all. (Plan on spending the first five minutes with your new counter running around the house, keying up everything in site. When I showed off the review unit to friends and technicians, the common term to describe the response time was "Wow.")

The other feature of importance is the "Automatic Clean Dropout" function. This keeps an eye on the current frequency and compares it to the last count. If the current count is of a shorter duration, the unit hangs on to the last good count without updating the display. This means that the "held" frequency will probably be correct—no "garbage" counts are displayed from when the transmitter was dekeying.

The ATH-15 is a sensitive unit. Most hand-

helds could be detected out to about 100 feet with no problem, using the standard antenna. The problem with this sensitivity is that the unit is easily overloaded in strong multiple RF fields. This is due to a combination of the unit's 1 to 1500 MHz bandwidth, plus it's high sensitivity. Unlike a radio with a tuned frontend, the ATH-15 can be listening to several signals in addition to the one you want to count. In other words, if you want to copy a weak 146 MHz signal at the same time the ATH-15 is hearing a garbage truck on 30 MHz, the police on 155 MHz, a construction company at 450 MHz, and a cellular phone at 850 MHz-well, things can get confusing. This "swamping" is the nature of any broadband device, as any ham who's had his HT at a flea market can tell you. The STARTEK engineers have created a solution to this in the form of a set of three different bandpass filters. These half-inch diameter filters come with BNC connectors, and pop in-line with the external antenna. They filter out the undesired frequencies, while passing the band you might be interested in. The filters are available in 60 MHz low-pass, 400 MHz highpass, and 800 MHz high-pass configurations. They greatly increase the "effective sensitivity" of the unit, and would be helpful if you tend to do off-the-air monitoring of specific channels or bands. For most general purpose applications the filters won't be needed.

Operation of the ATH-15 is similar to earli-

er members of the STARTEK family. The "Count" switch controls the speed at which the samples are taken. As normal, a slower count time gives you a higher resolution display (five decimal places when counting a 1 to 500 MHz signal in the "Slow" position). The unit has a manual hold switch for locking in a reading, and of course the Automatic Trigger and Hold function can be turned on or off. If the "One Shot" option is purchased, switches on top control the resetting and operation of this mode. Like other models, this unit has two band positions: 1 to 500 MHz, and 500 to 1500 MHz. New features include a low battery indicator and extra bright LED digits.

In addition to the basic unit, STARTEK offers a complete line of accessories including antennas, cases, a high-stability oscillator option, and the bandpass filters. (Due to its size, the ATH-15 will tend to spend a lot of time in the toolbox or on the dashboard. The optional case is highly recommended.) At press time, the ATH-15 was being offered at a promotional price of \$199, and a new model, the ATH-30 (2.8 MHz capability), was introduced at \$259. They come standard with the one-shot feature. Prices include NiCds and a charger, and a one-year labor, five-year parts warranty. Your requirements concerning range and options might vary, but any of the STARTEK counters represent a great value for your test equipment dollar.

#### **ID-8 Automatic Morse Station Identifier**

Compatible with Commercial, Public Safety, and Amateur Radio applications. Uses include Repeater Identifiers, Base Station Identifiers, Beacons, CW Memory Keyers, etc. Great for F.C.C. ID Compliance.

- Miniature in size, 1.85"x 1.12"x 0.35".
- Totally RF immune.
- · All connections made with microminiature plug and socket with color coded wires attached.
- . CMOS microprocessor for low voltage, low current operation: 6 to 20 VDC unregulated at 6ma.
- Low distortion, low impedance, adjustable sinewave output: 0 to 4 volts peak to peak.
- Crystal controlled for high accuracy.
- Transmitter PTT output (to key transmitter while ID is being sent), is an open collector transistor that will handle 80 VDC at 300ma.
- · Field programmable with SUPPLIED keyboard.
- Confirmation tone to indicate accepted parameter, plus tones to indicate programming error.
- · All programming is stored in a non-volatile EEPROM which may be altered at any time.
- Message length over 200 characters long.
- Trigger ID with active high or low.
- . Inhibit ID with active high or low. Will hold off ID until channel is clear of traffic.
- Generates repeater courtesy tone at end of user transmission if enabled.
- · Double sided tape and mounting hardware supplied for quick mounting.
- Operating temperature range, -30 degrees C to +65 degrees C.
- . Full one year warranty when returned to the factory for repair.
- Immediate one day delivery.

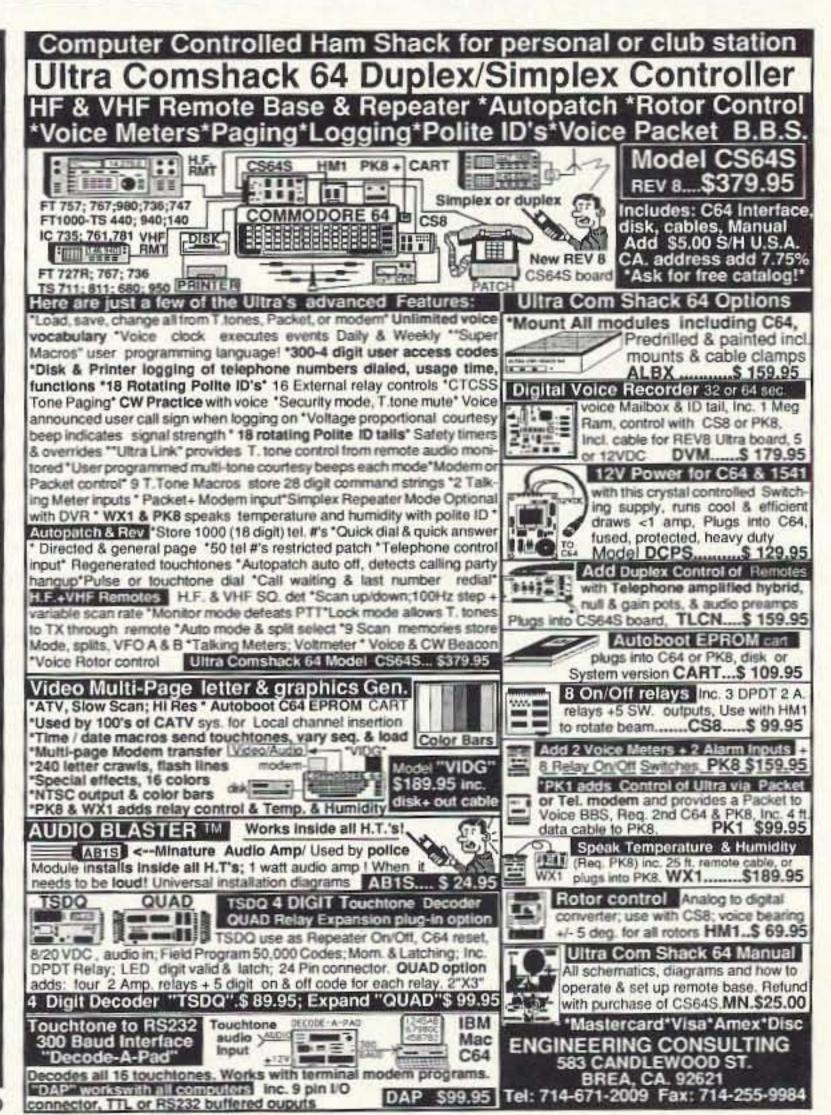
#### Programmable Features

- Eight programmable, selectable, messages.
- CW speed from 1 to 99 WPM.
- ID interval timer from 1-99 minutes.
   ID half of times from 0.00 assessed.
- ID hold off timer from 0-99 seconds.
- CW tone frequency from 100 hz to 3000 hz.
- Front porch delay interval from 0 to 9.9 seconds.
- · CW or MCW operation.

## \$89.95 each programming keyboard included



CIRCLE 10 ON READER SERVICE CARD



# 73 Review

by Jeffrey Sloman N1EWO

# The AEA PK-900

State-of-the-art digital ham radio.

Advanced Electronic Applications, Inc. P.O. Box C2160 2006 196th St. SW Lynnwood WA 98036 Telephone: 800-432-8873 Price Class: \$569

The dual-port PK-900 represents the next evolutionary step in AEA's multimode controller technology. Unlike the revolutionary DSP-2232, the PK-900 uses traditional modern technology with a few high-tech twists. The PK-900 offers improved ease of use and some changes in the computer-controlled portions of the unit's circuitry.

#### LCD City

Unlike previous models-even the top-ofthe-line DSP-2232-the PK-900 sports a sexy new LCD annuciator panel in place of the traditional LED Christmas light display. This high-contrast, backlit panel is easy to read under most lighting conditions, (with the exception of some occasional glare from reflected light.) One thing that makes this new display particularly useful is that, unlike the LED arrays of previous models, these indicators say just what they mean. The operating mode of either port can be seen from across the room-no more memorizing LED locations or guessing. The display provides a lot of information: operating mode, link state, TX and DCD indicators, various status indicators and, at the bottom of the display, a tuning meter.

Those of you interested in HF modes have, no doubt, spent a lot of time in front of your controller's tuning meter trying to get those LEDs to look just like the picture in the manual. I have, too. To be honest, my first reaction to the new LCD version was not good. It is quite different to use than the LEDs I had come to know. But after I had used the 900 for a while I found the LCD just took some getting used to. It is at least as good, if not better than, its predecessor. At the very least, it is physically wider, making it easier to see.

Note that the 900 display has only fixed annuciators, it does not have the ability to display arbitrary text messages like its DSP-2232 big brother. While this would be very nice to have, it really does detract from the 900's utility.

Also located on the front panel are the traditional threshold control (a nice, big, easy-touse knob) and the power switch. This knob adjusts the sensitivity of the DCD (Data Carrier Detect) function, and is only functional for port 1. Moving the power to the front is a nice change from the PK-232, the 900's predecessor.



Photo A. The AEA PK-900.

#### The Back Panel

The back panel of the unit is a pleasant blend of the old and new. The 900 uses the same coaxial power connector as previous models, making upgrading a little easier. A five-pin DIN connector provides output for a tuning scope, and for direct CW keying.

This connector replaces the old RCA jacks for keying, although I'm not sure this is an improvement. The RCA approach was very easy to use.

The two radio ports depart from the PK-232 and more closely resemble the DSP-2232's five-pin DIN connectors. The 232's unusual radio connectors made building a cable somewhat difficult once the AEA-supplied units were exhausted. A pleasing throwback to the 232, however, is the inclusion of two 1/8-inch phone jacks on the rear for audio input. This is great for SWLs who will not transmit with the unit, and for those of you who are like me and just can't wait to see the unit do its stuff.

A fourth DIN connector provides FSK (Frequency Shift Keying) outputs for RTTY fans with radios capable of using them. Both positive and negative keying are available. Transmit level controls for each radio are screwdriver adjustments, also located on the back panel.

The connection from the PK-900 to a data terminal or computer is made through a DB-25 connector which supports pins 1 through 8 and 20. These are the standard pins needed for any sort of RS-232 serial connection. Next to this connector is the unit's reset button, which operates in conjunction with the power switch to reset the 900 to factory defaults.

Four additional trimmers located on the right side of the box allow screwdriver adjust-

ment of the AFSK levels for each radio. The PK-232 had only one, pointing out that the 900 is a true two-port unit, not just able to switch between radios.

#### What Can It Do?

The specifications of the PK-900 are impressive. The unit will operate in just about any mode that a modern ham could want:

AX.25 (Packet) HF and VHF

**Baudot RTTY** 

**ASCII** 

AMTOR

PACTOR

Morse (send/receive)

HF Wefax (Weather Fax) in Greyscale

NAVTEX reception

TDM (Time Division Multiplex) reception Bit-inverted RTTY (encrypted) reception

The PK-900 accomplishes all these modes with some very nice hardware. AEA has always been known for superior HF performance, and the PK-900 incorporates the same eight-pole Chebychev bandpass filter used in the excellent PK-232 for high frequency operations. This filter means that the 900 should do much better than average with poor signal conditions, an assertion borne out by experience—not just mine; ask around. The 900 has it all over the PK-232 in the modems let each mode's precise needs be accommodated.

On the output side, the unit uses a DDS chip (Direct Digital Synthesis) to modulate the radio making it extremely flexible. The PK-900 could produce any sort of modulation you might want, including DTMF or two-tone sequential paging, if the mood struck you. A user program capability makes this feature

# BATTERIES

You've bought our replacement batteries before... NOW YOU CAN BUY DIRECT FROM US, THE MANUFACTURER!



#### YAESU/MAXON

15-1-00/11	100-100-100	
FNB-2	10.8v @	600 MAH
FNB-3/3A	9.6v @	1200 MAH
FNB-4	12v @	750 MAH
FNB-4A	12v @	1000 MAH
*FNB-10(S)	7.2v @	1000 MAH
FNB-12	12v @	500 MAH
FNB-12(S)	12v @	600 MAH
FNB-17	7.2v @	600 MAH
equiv. to FNB	-11 (1/2" shor	ter)
*Same size ca	se as FNB-12	
*FNB-25	7.2v @	600 MAH

7.2v @

1000 MAH

\*FNB-26A 9.6v @ 800 MAH \*\*FNB-26(S) 7.2v @ 1500 MAH \*Same size as FNB-26 case FNB-27 600 MAH 12v @ 800 MAH \*\*FNB-27S 12V @

"\*(1/4" longer than FNB-27)

FNB-26

## SPECIAL

**FOR THE** MONTH OF AUGUST

Replacement Batteries for Kenwood

TH27/42 and TH28/48/78 PB13 (7.2V @ 750/800 MAH)

#### NEW - PB18 (7.2V @ 1500 MAH)

\*PB14S (12V @ 750/800 MAH) \*Same physical size as Kenwood PB17

MONTHLY DISCOUNTS APPLICABLE TO END-USERS ONLY

## Powerpac+®

6 V for Camcorders & 12 V for 2-way









MADE IN

SEND FOR

AND PRICE LIST

# CHARGERS

FINALLY...ONE CHARGER THAT CHARGES ALL BATTERIES

By simply switching plug-in cups, the MasterCharger® will charge any Yaesu, Motorola, Icom, Kenwood, Alinco, etc. radio battery.


#### MasterCharger I

- A constant current rapid charger utilizing a PHILIPS' Microprocessor base control unit which uses a negative delta V technique to determine when the battery is fully charged.
- Works with an AC adapter (115v AC or 220v AC) as well as with a cigarette lighter adapter cord in a car, boat or plane.

#### MasterCharger II

- Can charge any Nicad battery from 6v to 13.2v
- 115v or 220v AC adapter included.
- Utilizes a taper charge principle.
- Can charge a battery in 5 to 8 hours, then automatically goes into a reduce current state.

MANUFACTURED IN U.S.A. BY W & W ASSOCIATES





DISCOVER now accepted. NYS residents add 81/4% sales tax. Add \$3.90 for postage and handling.



Prices and specifications subject to change without notice.

SOURCE FOR ALL YOUR COMMUNICATION BATTERY REPLACEMENT NEEDS.

## W & W ASSOCIATES

29-11 Parsons Boulevard, Flushing, N.Y. 11354 WORLD WIDE DISTRIBUTORSHIPS AVAILABLE. PLEASE INQUIRE.

In U.S. & Canada Call Toll Free (800) 221-0732 • In NYS (718) 961-2103 • FAX: (718) 461-1978

available to the hackers among us.

With it's optional 9600 baud modem (about \$75), the PK-900 is ready to keep up with the world of packet as it grows. By the time you read this, PACTOR will be a standard feature, no longer an option. Current owners without PACTOR should contact AEA concerning the upgrade.

#### **Dual Port**

The big question I hear about the PK-900 concerns its dual-port capabilities. Hams want to know just what it can do with the two ports. Here's the scoop: Radio port one can do anything-any mode the controller is capable of. Port two, on the other hand, is restricted to packet-HF or VHF. This is full simultaneous operation. Unlike the PK-232 whose two ports were selectable by a switch, the PK-900 can keep your VHF packet station on the air while you work AMTOR, or PACTOR, or any other mode on port 1. To me, this is what dual-port ops should be. Keep in mind that AEA's engineers designed this box to be used in the shack, not as a node in a packet network. Its features and capabilities are targeted to that market.

#### PACTOR

Yes, the PK-900 does PACTOR. This mode is a lot of fun, combining the qualities of packet and AMTOR for excellent weak-signal performance. The PK-900's inherently excellent HF performance is available in PACTOR mode, too. You will find plenty of PACTOR traffic on 10 and 20 meters. It sounds like an AMTOR station on barbiturates. This mode will probably eventually replace AMTOR, since it works better for most amateur operations.

#### Using the 900

If you are familiar with AEA hardware, the PK-900 will not present any surprises. The unit's autobaud routine easily sets the data rate at initial startup, reducing a lot of difficulty for new users. The manual provides a thorough section on setup and connection of the unit. Once again I am forced to say that, while AEA's manuals contain lots of information, their organization affects ease of use a little more than I would like. (A diplomatic way of saying I don't care for the manual.) On the other hand it does include the most important information: connector pinouts, schematics, and a complete command summary.


In my opinion, there is only one way to use the PK-900: with AEA's new PC Pakratt for Windows. This program, which is reviewed elsewhere in this issue, makes using the PK-900 a real pleasure. Not only does PPWIN know about every bell and whistle, it also provides concurrent access to the two radio ports-a neat trick. If you can't run Windows, you should seriously consider buying a program that knows about the PK-900. There are DOS and Macintosh versions of Pakratt available from AEA, as well as third-party terminal programs that work with the unit. While the 900 can be operated from the command line, it is a complex piece of equipment and will have a very steep learning curve without the computerized assistance.

#### Performance

What else can I say? The PK-900 performs very well. It is directly comparable to the PK-232. In fact, in side-by-side testing, the two units were indistinguishable. Both showed excellent HF performance-especially noted in poor conditions or with weak signals. VHF performance was stellar as well, but of course it had better be. If a TNC has trouble on VHF packet, something is wrong. If you want some opinions on PK-900 performance, you can ask some PK-232 owners what they think of their controllers-you're bound to find several on the local repeater.

#### Conclusion

Teamed up with PC Pakratt for Windows and a pair of transceivers, the PK-900 is the heart of a truly state of the art digital ham station. The PK-900 costs a bit more than the PK-232, but the difference in cost is reflected in the capabilities of the box. If the additional outlay doesn't scare you off, you won't be disappointed with the PK-900.



Nickel-Cadmium, Alkaline, Lithium, Sealed Lead Acid For Radios, Computers, Etc. And All Portable Equipment

YOU NEED BATTERIES? **WE'VE GOT BATTERIES!** 

CALL US FOR FREE CATALOG



E.H.YOST & CO.

7344 TETIVA RD. SAUK CITY, WI 53583 (608) 643-3194 FAX 608-643-4439

CIRCLE 114 ON READER SERVICE CARD

## High performance low price

#### Design yagis the easy way

- "...a superp program at a modest cost..."
  - M. Pintell, Interelectronics Corp.
- Unparalleled speed, accuracy & ease-of-use
   Scaler \* SWR/Imped.& pattern bndwdth charts \* Auto design
- \* Auto-optimizes gain, F/B, & bandwidth \* Fast Elev. & Azimuth polar plots \* 17 elem. to 1 Ghz. \* Metric & US ft./in. \* Auto directors calc. \* Prints files & charts
- \* Includes math co-proc. & no-math co-proc. versions \* Too many features to list \* Callsign or PO required

For XT / AT w/ 640k, & Herc / CGA / EGA / VGA graphics

Add \$3.00 s&h to non-USA orders . US Check or MO SASE for detailed info 

Arizona orders add 5.5% tax




CIRCLE 68 ON READER SERVICE CARD

RAI Enterprises (602) 848-9755 4508 N. 48th Dr. Phoenix, AZ 85031 USA

ur microprocessor controlled interconnects patch your FM base station radio to your phone line and allow you to initiate and receive phone calls in your mobile or HT without assistance.

Only CSI interconnects offer important user friendly features such as Memory Speed-dialing, Last Number Redial and a built-in Programming keyboard with companion digital display which makes user

set-up quick, easy and positive...



#### All features are fully user programmable: • Speeddial memories • Single or multi-digit access code.

- Secret toll override access code
   Toll restrict numbers and sequences . Regenerated tone or pulse dialout
- Ringout on 1-9 ring Line in use detect Call waiting
- CW ID Hookflash Activity & Timeout timers... And More!

CSI has been the leading producer of interconnect products for over eleven years. All products are made in the U.S. A. and come with a one year limited warranty.

To get the complete story Call or Fax today for product information and dealer listing.



Connect Systems Inc.

2259 Portola Rd. Ventura, CA, 93003

Toll free


545-1349 (800)

Phone FAX

(805) 642-7184 (805) 642-7271

#### **Private Patch V**

Private Patch V is a multimode interconnect that offers four user selectable modes: 1. Enhanced Sampling 2. VOX Simplex 3. Semi-Duplex 4.Rep-



eater Maker. A 90 memory speed-dialer and remote base mode are also included. Can be connected to the Mic and speaker jacks of any simplex transceiver when used in VOX simplex. Fully FCC and DOC approved. No other patch offers as many modes and features.

#### CS-900 Control Station Interconnect

The CS-900 is VOX activated and can be used simplex or through any remotely located repeater. The standard 1/2 Second Electronic Voice Delay totally eliminates syllable or word clipping and results



in unsurpassed simplex performance. A 90 memory speed-dialer and Remote base mode are also included. The only required connections are to the Mic and Speaker jacks of your simplex transceiver. Fully FCC and DOC approved. This is the best deal going in a simplex patch!

#### CS-800 Full Duplex Interconnect

The CS-800 will operate Full or Semi duplex and also has a built-in Repeater Maker. The only required connections are to the Mic and Speaker jacks of your dual band transceiver. A 9 memory



Speed-dialer is standard. Fully FCC and DOC approved. This is your best choice in a Full Duplex Interconnect with built-in Repeater Controller!

#### CS-700 Intelligent Interconnect

The CS-700 is for simplex operation and offers selectable VOX Enhanced or VOX Controlled Sampling. Sampling allows the mobile operator to have positive control at all times. The CS-700 requires an internal



connection to the discriminator of your simplex transceiver. A 9 memory Speed dialer is standard. This is the best sampling patch in the business!

#### **CD-1 Communications Decoder Unit**

Decodes and displays all 50 CTCSS tones, 104 DCS codes and all 16 DTMF digits when connected to any scanner, receiver or service monitor. Extremely useful for service work or determining the correct



codes to operate open repeaters and autopatches. DTMF sequences are displayed a second time, slowly just in case the real time digits were too fast to comprehend.

# Julieboard

## An easy-to-build DDS synthesizer for the PC printer port.

by Bruce Hodgkinson VE3JIL

Every so often, a technology development comes along which radically and permanently alters the landscape of amateur radio—spark to CW, AM to SSB, vacuum tubes to solid-state, and so forth. Each of these new developments has made possible things which could only be dreamed of before, but quickly become taken for granted. The introduction of direct digital synthesis (DDS), a DSP-related technique, has been one such advance in the RF design field. At first, DDS-based gear could be afforded only by the military, but the state of the art has now advanced to the point where new commercial and amateur radio designs include it as a standard feature.

#### Why DDS?

The best way to answer that question would be to take a look at the disadvantages inherent in the old techniques. Traditionally, VFOs (including those based on phase-locked loops) have employed analog LC oscillators dependent on me-

chanical and physical characteristics for frequency control. Although analog oscillators are appealing due to their apparent simplicity, they fall prey to the usual analog type bugaboos: calibration error, drift, phase noise, excessive lockup time, etc. This means that designs which use analog frequency control can-and usually do-lead to alignment, debugging and calibration hassles which then require expensive equipment and time to fix. For those working with phase-lock loops, there is the additional problem of making the frequency resolution vs. lockup time vs. capture/lock range tradeoffs, which invariably compromise performance and/or force the designer to go to multiple loops, mixers, filters, etc.

With DDS, on the other hand, a few chips on a board slightly larger than a business card can implement a wideband oscillator which gives:

0 to 16 MHz coverage
0.007 Hz frequency resolution
Virtually instantaneous
switching time
No drift/no calibration
Excellent spectral quality
Simple interface via PC
printer port

So, I designed one. This board (which I've named the "Julieboard") is easy to build and is intended for use as a building block to add digital tuning capability to home-brew equipment.

#### Why the PC Parallel Port?

The first part of this question really asks, "Why the PC?" The DOS computer has made its way to a very high number of amateur stations, doing such jobs as log-keeping, packet radio, word processing, satellite tracking, et cetera. The price has come down to the point where (occasionally) first-generation PCs are actually available free for the taking if one is at the right place at the right time! The software required to drive this oscillator is so simple that it will run on any DOS machine, right down to the humblest one-floppy system, which means that if a PC actually has to be acquired for the specific purpose of running this oscillator, it needn't cost more than a nominal amount.

The second reason for using the PC is that it is a fine platform from which to develop and implement control functions via software: The "front panel" can take any form the user wants, changes can be made at will without having to modify or junk hardware, and functions can be easily done which would be difficult, if not impossible, to do with dedicated hardware. Rather than being stuck with one hard-wired approach, the user has a software "playground" in which his only limitations are imagination and time available for programming.

Finally, code can be written, modified, and debugged on the same machine on which it runs allowing the use of widely available and reasonably priced development tools.

The second part of this question is, "Why the parallel port?" Why not do a plug-in (slot resident) version? The first answer is that not all PCs (lap-tops, for example) have plug-in slots available for another board. Also, many PC owners, especially those without a technical background, are not really keen on tearing apart a working system just to install another board which then has to be configured and set up on a particular address location. This is a real problem if the PC belongs to somebody else or the oscillator has to be moved often.

The parallel printer port offers a "plug and play" alternative: Almost every PC has a printer port and few indeed are those computer users who aren't capable of guiding a DB-25 connector onto the end of a cable. Also, a plug-in board approach forces the user to install the oscillator inside the PC itself-which can cause noise problems, as well as impose limitations on where the equipment can go. With the parallel port approach, the equipment can be located a long distance away from the PC and driven via a long extension/ribbon cable for remote operation. Finally, the parallel port, being nonbus-specific, can be replicated with any simple TTL six-bit register. For example, there is no reason why an appropriately programmed single chip microcomputer (such as a Motorola '68705 or Intel '8051) couldn't replace the PC for those who really object to having to drag around a large, bulky PC just to drive a tiny little board. With a single chip microcomputer, an entire HF rig could be made to fit into a shirt-pocket-sized package!




Photo A. Julie and her board.

#### **Circuit Description**

The circuitry for the Julieboard fits on a small two-layer printed circuit board about 2.5" x 4.5". On one end is the DB-25 connector for the printer cable and the other end has the BNC output and power/external-clock connectors. Power input needs are not critical—anywhere from about +7 VDC to +12 VDC will do. The input is polarity-protected so if the polar-

won't work. The incoming DC voltage is regulated down to the +5V level required to run the on-board logic. The only restriction regarding input voltage is to keep it high enough to overcome voltage regulator dropout and low enough to keep regulator power dissipation at a reasonable level. (This circuit draws about 200 mA and the difference between the input voltage and +5V output is dumped as heat at about 200 mW per excess volt).

The largest IC, a 28-pin DIP package (a Harris HSP45102) contains the actual DDS synthesizer logic right up to the sine PROM-output. This device is clocked at a 40 MHz rate by a clock oscillator module and produces a new 12-bit binary word at its output pins every clock cycle. The frequency increment is determined by a pair of internal 32-bit shift registers which are loaded via TTL bit-sequences driven from the parallel port.

The 74HC14 is used as a buffer between the "outside world" and the Harris DDS chip—it provides input signal conditioning and serves as a buffer for the more expensive DDS device. Likewise, the 74F132 performs a conditioning and buffering function between on-board logic and the outside world. It performs an automatic line select function for the external clock: If an external clock signal is applied, the board logic automatically selects that signal, saving the user from having to configure any jumpers.

The output of the Harris DDS chip represents a 12-bit binary sample of the desired waveform at the time of each clock tick; before it can be of much use, this binary output must be converted into an analog voltage. The Harris CA3338 video digital-to-analog converter (a 16-pin DIP package) converts the digital outputs into corresponding analog levels at the 40 million samples per second rate. This level of performance was unheard of several years ago and was one of the reasons why DDS systems were so expensive when they first came out. Things have changed.

The output from the DAC looks like a sine wave made up of little tiny "steps"—256 different levels, to be exact. (One small compromise in this design was made by using an eight-bit DAC rather than a 12-bit DAC, but the four "wasted" binary outputs have such a small impact on the output that the savings in cost easily justified the change. With the 12-bit DAC, the sine wave would be made up of 4,096 different levels of steps.)

"Wait a minute," one might say, "That's noise—I don't want THAT on my transmitter output." Without getting too deeply into sampling theory, let me say that "that noise," is almost completely insignificant. Look at the "made-out-of-little-steps" sine wave again. Think of this as an absolutely perfect sine wave with a superimposed noise consisting of those steps. See how small and how much higher in frequency (than the sine wave) is that noise waveform? It is no problem to filter the noise out—done by the low-pass filter module located on the board.

The filter module implements a seventh order elliptic low-pass filter in a 10-pin SIP package. The space taken by a discrete version of this filter could easily take up half again as much room as the remainder of the circuitry. Since this de-

```
* Bruce Hodgkinson VE3JIL
10 CLS:LOCATE 1,1:PRINT
20 PRINT" JulieBoard 200 Controller: JUL200.BAS
                                                        Apr. 19/93
30 PRINT
                              'F' for new frequency
40 PRINT"
           Options are:
                              "O" to quit"
50 PRINT"
                              *<' to increment by 100Hz</pre>
60 PRINT"
                              ">" to decrement by 100Hz
70 PRINT"
80 PRINT
                              Frequency (KHz) = "
90 PRINT"
100 GOSUB 220
110 A$ = INKEY$: IF LEN(A$) = 0 THEN 110
                                            'decrement for "." key
120 IF ASC(A$) = 46 THEN GOSUB 310
                                            'decrement for ">" key
130 IF ASC(A$) = 62 THEN GOSUB 310
                                            'increment for "." key
140 IF ASC (A$) = 44 THEN GOSUB 330
                                            increment for "<" key
150 IF ASC(A$) = 60 THEN GOSUB 330
160 IF ASC(A$) = 102 THEN GOSUB 220
                                            'new F for "f" key
                                            'new F for "F" key
170 IF ASC(A$) = 70 THEN GOSUB 220
                                            'quit if q
180 IF ASC(A$) = 113 THEN 500
                                            "quit if Q
190 IF ASC(A$) = 81 THEN 500
200 GOTO 110
210 "
220 LOCATE 15,1:PRINT "New Frequency (KHz)"
                                                       new F
230 LOCATE 15,21: INPUT NF
240 LOCATE 15,1:PRINT "
250 IF NF >16000 THEN 220
260 IF NF <0 THEN 220
270 LOCATE 9,39: PRINT "
280 LOCATE 9,39: PRINT NF: N=NF*1000
290 GOSUB 370: RETURN
300 3
                                                       decr 100Hz
310 N = N - 100: IF NO THEN N = 0
320 GOTO 340
330 N = N + 100: IF N>16000000# THEN N = 16000000# ' incr 100Hz
340 LOCATE 9,39:PRINT "
350 LOCATE 9,39:PRINT N/1000:GOSUB 370:RETURN
360 '
                                                         phase incr 32MHz
370 'NX = INT(N* 134.217744#): OUT 888,127
                                                       7 phase incr 40MHz
380 NX = INT(N* 107.374195#): OUT 888,127
390 \text{ FOR } K = 31 \text{ TO } 0 \text{ STEP } -1
400 \text{ KX} = \text{INT}(\text{NX}/(2^{\text{K}})): \text{NX} = \text{NX} - (\text{KX} * 2^{\text{K}})
                                                       ' bit by bit
410 IF KX = 1 THEN 430
420 GOSUB 490:GOTO 440
                                                        ' shift bit into DDS
430 GOSUB 480
440 NEXT K
450 FOR K = 1 TO 32:OUT 888,223:OUT 888,207:NEXT
460 OUT 888,127: RETURN
470 '
480 OUT 888,222:OUT 888,206:RETURN
                                                        ' shift "1" into DDS
490 OUT 888,223: OUT 888,207: RETURN
                                                        ' shift "O" into DDS
500 END
```

Figure 1. Simple controller routine written in GWBASIC.

sign is a "building block," why not make it as small as possible?

#### **Driver Software**

One of the nice things about using the PC to drive this unit is that a wealth of software development tools are available. The first thing that comes to mind probably would be GWBASIC or some other BASIC interpreter. GWBASIC was used to get the proto-type up and running and a listing of a simple controller routine is shown in Figure 1.

To operate the board, the driver program must drive six DDS control lines:

SDATA\* (shift data)
SCLOCK\* (shift clock)
XFER (new value transfer)
ENPHACC (enable phase accumulator)
SHIFTEN (shift enable)
BANKSEL\* (BANK select)

In normal operation, the software holds all four lines HIGH—enabling ENPHACC (allowing the oscillator to run) and disabling/idling the other three (SDATA\*, SCLK\*, and SHIFTEN). The choice of "HIGH" as the normal state is no accident: This allows the output frequency to be set from the computer, then disconnected from the PC without losing the programming. This


means that the printer port does not have to be tied up permanently—it can still be used to drive the printer while the synthesizer is still in operation by means of a printer switch!

To load a new frequency, the program disables XFER by driving it LOW, enables SHIFTEN by driving it LOW, then shifts in new data by clocking in 64 bits of updated frequency information via the SDATA\* and SCLK\* lines. Each data bit must be inverted (SDATA\* = "0" to shift a "1" into the DDS) and is clocked-in with each HIGH-to-LOW transition on the SCLK\* line. The new frequency pair is transferred into the DDS once software re-enables the XFER line by driving it HIGH again. (If this line is allowed to stay active throughout the shift process, there would be 31 periods during which the output frequency would be set to a bogus value, possibly causing interference far off-band).

If desired, the oscillator can be disabled by setting ENPHACC LOW, though this is not critical.

Selection between the two banks is done via the printer port STB\* line. This is an open-collector line, so it can be driven from external equipment or from the PC. The PC can read the status of this line, so it can respond to external events via software. For example, a pair of frequencies could be programmed: one frequency Continued on page 44

# For Repeaters



#### **Receiver Voter** 4 channel, signal-to-noise

Improve coverage by adding receivers.

- · Expandable to 32 channels by adding additional cards
- Continuous voting
- Available as a card or in a rack system
- . Can be used with RF links or Telco lines
- Select/disable switches available for manual override
- External disable inputs
- LED indicators of COR and voted signals
- · Remote voted indicators pinned out
- Thousands in service
- Starting at \$370

#### **Remote Base** Interface

Add a Kenwood frequency agile remote base, now to 9 different repeater controllers.

- Connects and controls a maximum of 4 radios or bands
- Supports 16 Kenwood models
- . Connects thru the radio's mike jack
- . Controls frequency, power, RF power, CTCSS, Shift, etc.
- · Expands user function output
- · Just plug, program, and play
- \$275


For more details or to order, call or write:

#### **Doug Hall Electronics**

815 E. Hudson Street Columbus, Ohio 43211 1-614-261-8871/ Fax 1-614-261-8805

CIRCLE 19 ON READER SERVICE CARD

# Fast Packet Ticket!



The PackeTwin™ Wireless Communications System

Thinking about the move to packet radio? Or have you already experienced the disappointing performance of 1200 baud?

At Gracilis, we've got the ticket to the kind of speed you're looking for.


Using our PackeTwin Wireless Communications System with your existing IBM\*-PC or compatible, you'll easily be able to communicate with other packet radio stations at 9600 baud. If higher speeds are desired, popular kits can be constructed and added that provide operation to 56,000bps.

When you order our PackeTwin system, you'll get a plug-'n'-play 9600 baud unit, complete with modem and palm-size two watt UHF transceiver. You supply the PC and antenna-We supply the rest!

Consider these important features...

- Use of the PC's DMA channels provides an upgrade path to 1Mbps
- A second channel is included that can be used to provide a separate RS-232 or RS-422 interface
- · Free software provides access to existing AX.25 and newer TCP/IP networks

For information, contact your distributor or...







The new name in Packet Radio

623 Palace Street, Aurora, IL 60506 Ph:(708) 801-8800/FAX:(708) 844-0183 Email: info@gracilis.com

IBM is a registered trademark of International Business Machines Inc., PackeTwin is a trademark of Gracilis, Inc.

CIRCLE 291 ON READER SERVICE CARD

#### QUICK, EASY, & COMPACT

Flash cards 'NOVICE thru EXTRA' theory Key words underlined. Over 4000 sets in use! For beginner, OMs, XYI e & kide

WITT OF WIT	2.
NOVICE	\$11.95
TECHNICIAN	\$10.95
GENERAL	\$ 9.95
ADVANCED	\$15.95
EXTRA	\$14.45
Shipping 1-	-\$ 3.00
2 or more -	-\$ 4.00
CLUB DISCO	UNTS

Order Today! from

- SHARE WELL AN

VIS STUDY CARDS P.O. BOX 16646 HATTIESBURG, MS 39404

**CIRCLE 104 ON READER SERVICE CARD** 

#### **UHF REPEATER**

Make high quality UHF repeaters from **GE Master II mobiles!** 

- 40 Watt Mobile-Radio
- \$199 \$12
- Duplexing and tuning information Information without radio
- \$40

Versatel Communications Orders 1-800-456-5548 For info. 307-266-1700

P.O. Box 4012 • Casper, Wyoming 82604

CIRCLE 259 ON READER SERVICE CARD

#### Celebrating Our 20th Anniversary!! C. W. WOLFE COMMUNICATIONS 1113 Central - Billings, MT 59102

GE Exec. II 40W UHF Mob. 450-470, w/Acc

Mot Micro 45W Mob


drawers, 132-150

Call for quote on: 10-MVP, HB, UHF, 450-470 10-Mitek 45W, 132-150 S90 Micor Base/Rptrs, 132-150

BUY — SELL — TRADE Call or write for current flyer

CIRCLE 20 ON READER SERVICE CARD

#### MICROWAVE TRANSVERTERS



SHF 1240 Complete Transverter

SHF SYSTEMS No tune linear transverters and transverter kits for 902, 1269, 1296, 2304, 2400, 3456 MHz. All use 2m i.f.g13.8V. Kits include mixer and L.O. P.C. boards, xtal and all components. Built units include I.F./D.C. switchboard, connectors and compact low profile housing. Other frequency options in amateur band available.

SHF 900K 902-906 MHz 58mW Kit\$139 Built \$265 10mW KitS149 Built\$265 SHF 1240K 1296-1300 MHz SHF 1269K 1268-1272 Oscar Mode L10mW KitS140 Built\$255 10mW Kit\$205 SHF 2304K 2304-2308 MHz Built\$325 SHF 2401K 2400 MHz Mode S rcv Conv Kit\$155 Built\$255 SHF 3456K 3456-3460 MHz 10mW Kit\$205 Built\$325 SHF 5760K 5760 MHz/1296 IF 0.5mW KitS170 NEW! DEM 432K 420-450 MHz 10m IF 70mW Kit\$150 Built\$275

DOWN EAST MICROWAVE

Bill Olson, W3HQT Box 2310, RR1 Troy, ME 04987 (207) 948-3741 FAX: (207) 948-5157



TOLL FREE ORDER LINE 1-800-344-3144 Continental U.S. & Texas

SALES AMATEUR RADIO SERVICE

5730 Mobud San Antonio, TX 78238

(512) 680-6110 FAX (512) 647-8007

#### ULTIMATE COMMUNICATIONS PROGRAM specifically designed for

AEA's PK-88/232® and soon for the PK900/DSP-1232/DSP-2232<sub>o</sub>

AMIGAGO IBM® ATARIO

\$ 65.00 \$ 55.00 52.00

MENU DRIVEN PAKRATT AMTOR BAUDOT ASCII MORSE FAX

NAVREX

TDM

**DUMB TERMINAL** 

YAPP UP/DOWN LOAD

SCRAMBLE AUTO-CONNECT COLOR SELECTION ON SCREEN PARAMETER ON SCREEN HELP **USER NAME FILES** B TO A5 SEND MUCH MORE

✓ AUTO-CONNECT

## EJUIRI-JAIMI

EXCLUSIVE IMPORTER P.O.Box 990 MEREDITH, NH 03253

CIRCLE 83 ON READER SERVICE CARD

#### Julieboard

Continued from page 42

for "mark," the other one for "space," then keyed to send RTTY.

In a transceiver VFO application, RIT or split frequency operation can be implemented by loading the appropriate transmit and receive frequencies into their respective banks. (This is a good example of software being used to replace hardware.)

If an external line drives this input, it should be a TTL open collector driver so that it does not cause or suffer damage if the computer should drive the line LOW. This "wired-OR" scheme (where if one source or the other or both drive LOW, the line gets dragged LOW) implements an internal drive/external drive scheme which requires no hardware configuration or setup.

#### Constructing the Hardware

The circuit is not difficult to duplicate and can easily be built with wire-wrap. Because high frequencies are involved, it must be built with the proper techniques or it will not work at all! If you are not familiar with high-speed logic, a commercially fabricated blank PCB or a wired-and-tested board (available from the author) is probably the safest approach.

A high quality circuit board with a low-inductance ground is an absolute must—my standard technique is to use prototype boards with the fat copper strips running up the IC center lines and bridge the strips crossways with a cross-grid built up out of solder-saturated SOLDER-WICK laid along the board. Don't even think of using one of those copperless "protoboards." Plan the layout ahead of time to leave room for the IC sockets and decoupling capacitors.

The IC sockets must be high quality machined gold contact types—the cheap leaf types are not suitable due their high profile (needless lead inductance) and poor reliability. I have often seen them fail, but I've never seen a gold machined contact fail yet. They are expensive (often costing more than the chips they hold), but they are cheap aggravation insurance.

Place the sockets in their final resting places and wire in their ground pins. These must be near zero in length and the widest practical width. My usual practice is to dedicate the bottom-side copper strip (running up the center of the IC pin-rows) to ground and solder the IC ground pins directly to that.

After all, the IC socket's ground pins have been hooked up and the decoupling capacitors have been installed. Decoupling capacitors MUST be placed at the power supply pins of the HSP45102 DDS chip (8,22), the CA3338 video-DAC (13,16), the clock module (14), and the 74F132 (14). The 74HC14 is not a high-speed part, but it should be decoupled also. Keep the leads of the decoupling caps short—the body of the capacitor should just about touch the power pin being decoupled! An eighth-inch lead length is too long. On the DDS chip, the IC designers conveniently placed a ground pin immediately adjacent to each power pin so that the decoupling caps can exactly bridge power/ground with zero lead length-this dictates the use of capacitors with 0.1" lead spacing. Use 0.1 µF as specified-don't try to "improve" the decoupling by

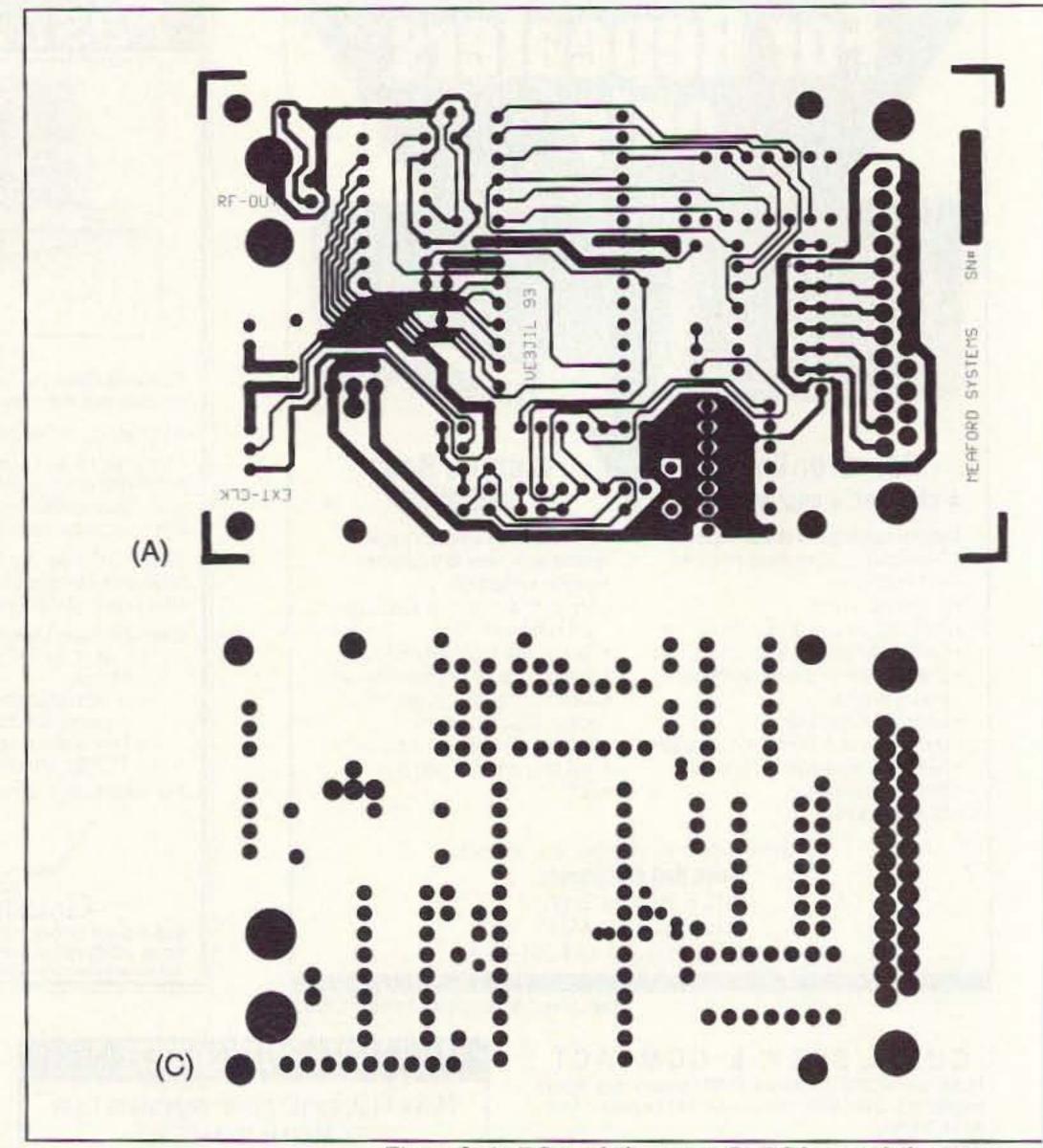


Figure 2. A) PC top foil pattern; B) PC bottom foil pattern;

using higher values of capacitance: Higher capacitance values tend be more inductive and have a lower self-resonant frequency. Above its self-resonant frequency, a capacitor looks inductive and could make the situation worse than if it weren't there! Once the decoupling caps are installed, wire up the +5V bus to the sockets. At this point there should be virtually infinite DC resistance between the +5V and ground lines.

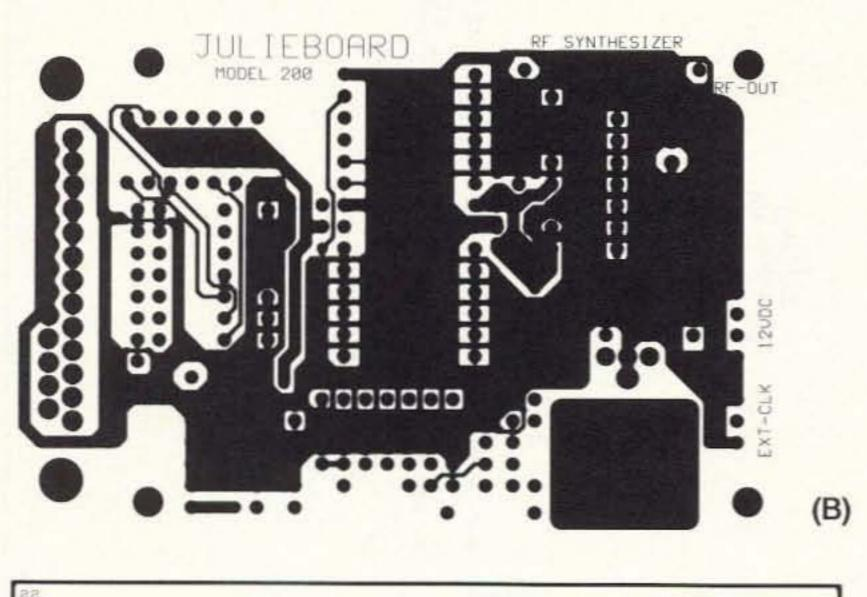
Next, install the 7805 regulator and its diodes. A heat sink with thermal compound on the regulator is a must, as it will dissipate about 1-1/2 watts with +12V input and can get hot to the touch. If you know for sure that the input voltage will always be +12V, a 22 ohm 2W series resistor can be placed in the power input line to help drop the voltage and decrease regulator dissipation. My usual rule of thumb: If I can't hold my finger on a heat-dissipating device, it's running too hot.

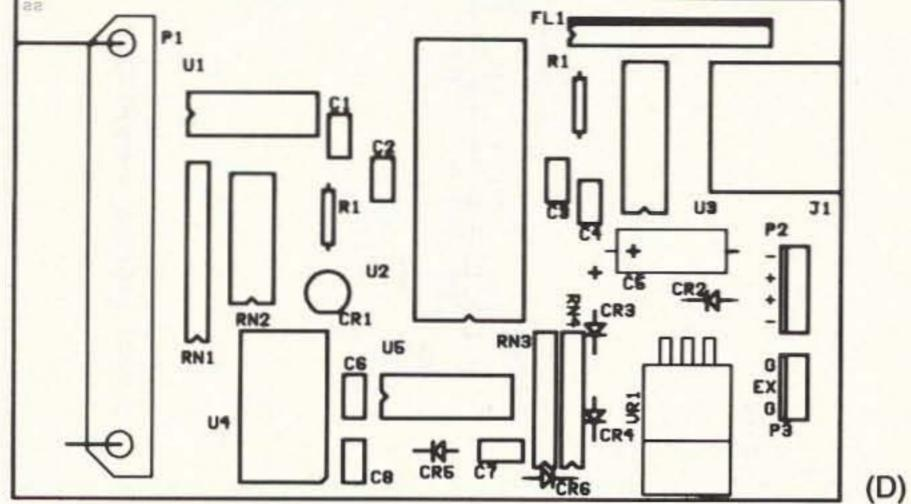
When building something, it is wise to take a "divide-and-conquer" approach by doing the project stage-by-stage and testing it after each round of construction. This is a good time to make the first test—better to fry one cheap regulator now than a board filled with expensive parts later! Apply power to the unpopulated board and confirm that the regulator output equals +5V and that +5V appears at all power

supply pins and 0V shows up at all ground pins. Check resistances between the ground pins with an ohmmeter to confirm that all "ground" pins are indeed tied to ground. Now, install resistor networks RN1 and RN2 along with U1 and wire up all the signals involving these devices, right up to and including the DDS chip, U2. In the breadboard version, I wired up diagnostic LEDs to the outputs-a great aid for software development and for verifying that the right LPT port is being used to "talk" to the board. Power up the board and probe U2 pins 9, 10, 12, 13, 14, and 17—all of which should be a logic LOW. U2 pins 11 and 18 should be HIGH. Short the following DB-25 pins one by one to ground and look for these responses:

DB25, pin 1 U2, pin 9 goes HIGH
DB25, pin 2 U2, pin 13 goes HIGH
DB25, pin 6 U2, pin 14 goes HIGH
DB25, pin 7 U2, pin 17 goes HIGH
DB25, pin 8 U2, pin 12 goes HIGH
DB25, pin 9 U2, pin 10 goes HIGH

The next phase requires an HF receiver and a PC running the Julieboard driver software. Wire up the oscillator module and install U2. (Bear in mind that the DDS chip is specified as being ESD-sensitive by Harris and can be damaged or even destroyed by improper handling. If possible, handle this chip only at a properly equipped





C) PC drilling template; D) parts placement diagram.

ESD-protected workstation with wrist straps and an anti-static worktop.)

The 74F132 NAND gate U5 and its associated parts may be installed now.

Connect the PC to the Julieboard DB25 female connector via an appropriate cable (male DB25/male DB25 straight-through) and power up the board. Select a test frequency (this isn't critical, any frequency between 1 MHz and 16 MHz will do) and tune the receiver (CW or SSB mode) to that frequency. A clear continuous carrier should be audible fairly close to the expected frequency. (Use a short piece of wire in close proximity, but not touching, the board as the antenna for the receiver). Try tuning the signal in

100 Hz increments and listen for the corresponding changes in pitch. If it works . . . congratulations, you're almost there! If not, look for activity on U2 output pins 27-28 and 1-6: If they are completely dead, try verifying the presence of the 40 MHz TTL clock at U2 pin 16 and confirm proper U2 hookup. Check that:

pin 8 = +5V
pin 9 = LOW
pin 12 = LOW
pin 18 = HIGH
pin 7 = GND
pin 15 = GND
pin 21 = GND

Try feeling the case of the DDS chip. If it is very hot, the problem likely involves the DDS chip itself; if it is stone cold, the problem could either be a faulty clock module or a dead DDS chip. A normally working DDS chip should be slightly warm—if this is the case, suspect a problem with the programming or control process. (Also check to see if it is getting +5V!).

Once DDS chip operation has been verified, wire and populate the CA3338 video DAC (U3) and the filter module (FL1) sockets, observing the same ESD precautions as for U2. The synthesizer output should look like a perfect sine wave, except for low frequencies which will show some "staircasing," courtesy of the D/A conversion process. Finally, verify the EXTERNAL CLOCK function with an external clock—if it works OK, then the construction of the synthesizer is complete. Have fun with the new toy!

#### Conclusion

I have had computer-controlled DDS synthesizers in my shack for several years now and would almost rather give up my scope or multimeter than do without them—they were well worth the development cost. So far, they have been used for:

- Frequency spotting
- Software-controlled VFO
- VFO for home-brew direct conversion receivers
- Digital retro-fit to analog equipment
- •Remote tuning of transmitters/receivers
- •Frequency-hopping/spread spectrum work
- Programmable secondary frequency standard
- Crystal/crystal-filter characterization
- Crystal oscillator substitution
- ATE signal generator/sweeper

I found that direct conversion receiver circuits worked especially well with this oscillator—tuning via software on the computer screen was a real novelty and the sound was particularly crisp and clear. Perhaps the next challenge will be a home-brew digital transceiver!

#### **Personal Note**

Why "Julieboard"? Well, back when I did my first DDS-for-a-PC design (this is my third), I needed a name for the project. At the time, my second-oldest daughter, Julie, was in her active toddler phase and the name seemed appropriate for a board originally intended for frequency hopping development work. Since I have three other daughters, I suppose I'll have to do at least three other boards so that Julie's sisters don't feel left out!

Continued on page 46

Quantity	Part	Description	Digikey #	Parts List Quantity	Part	Description	Digikey #
1	U1	74HC14	MM74HC14N	duantity	C5	1U0 aluminum electrolytic cap	P1345
	U2	Harris HSP45102		:		Right angle BNC connector	Mouser #177-3138
			PC-40	1	J1		
1	U3	Harris CA3338AE	CA3338AE	1	P1	Female DB25 right-angle connector	425F-ND
1	U4	40.000 MHz osc. module	CTX120	1	P2	4x1 male header	WM4202
1	U5	74F132 (can sub 74F00)	(74F00PC)	1	P3	3x1 male header	WM4201
1	VR1	7805 regulator (TO-220)	AN7805	1		Blank printed circuit board	
1	FL1	Coilcraft filter module	K9686-5	1		heat sink	#HS106-ND
1	CR1	Green light emitting diode	P309	1		thermal compound	
2	CR2,CR6	1N4001 diode	1N4001GI	1		male/male DB25 cable	C7MMT-251OG-NE
3	CR3-5	1N914 diode	1N914APH				
1	R1	1K5 5% 1/4W resistor	1.5KQ	Note:	J1 is AMP # 228686-1		
1	R2	75R 5% 1/4W resistor	75Q	7,4345	The contract of the second of	# 745353-4	
1	RN1	47k resistor network (8sip7)	Q7473	Optional:	102000000000000000000000000000000000000		
1	RN2	100R resistor network (14dip7)	760-3-R100	1	U2	28p machined (gold) IC socket	AE7228
1	RN3	1K5 resistor network (8sip4)	Q4152	1	U3	16p machined (gold) IC socket	AE7216
1	RN4	100R resistor network (8sip4)	Q4101	3	U1,U4-5	14p machined (gold) IC socket	AE7214
7	C1-4,C6-8	100N ceramic cap (.1" L.S.)	P4917		17		

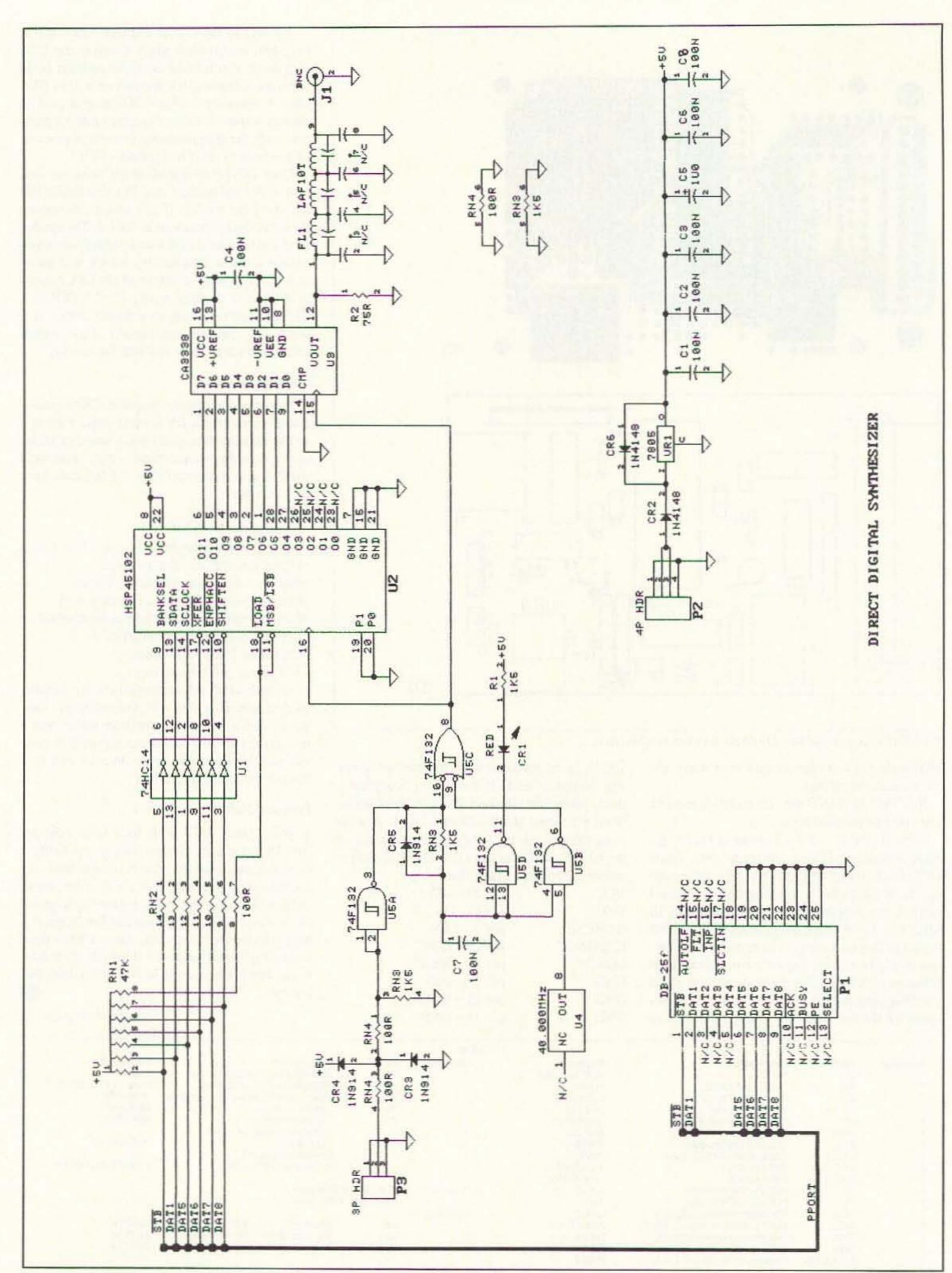


Figure 3. Julieboard schematic.

# MFJ gives you PACTOR at no extra cost

No other Multi-Mode gives you all these features - not one!

only the new easy-to-use MFJ-1278B Multi-Mode and MultiCom™ software gives you all these features plus 10 digital modes . . . PACTOR, Color SSTV, 16 Gray Level FAX, Packet, AMTOR, RTTY, ASCII, Navtex, CW and Memory Keyer Plus an Enhanced 32K Mailbox

New enhanced MFJ-1278B



MFJ-1278B Multi-Mode

MFJ-1289 MultiCom<sup>TM</sup>

#### New features for MFJ-1278B

- New PACTOR Mode
- 32K bytes Enhanced Packet mailbox Allows separate callsign, auto forwarding and reverse mail forwarding, Remote Sysop access, Sysop paging, chat mode, mailbox C-text "Has-mail" LED indicator, Mailbox is expandable to 128K or 512K.
- New COLOR SSTV VIS tones. Allow other SSTV receiver to auto start picture
- 1 Megabit system EPROM
- 64K bytes battery backup RAM
- European RTTY tones selectable
- · External reset, optional scope tuning output
- Selectable 19,200 baud terminal operation

#### Transmit and Receive Color SSTV

- Robot Color: 36, 72 Seconds
- Robot B/W: 8, 12, 24, 36 Seconds
- Scotty Color: 1 and 2
- Martin Color: 1 and 2

#### 16 Gray Levels FAX/SSTV Modem

16 Gray Levels Weather/AP Wire FAX

#### **Real-Time Packet Pictures**

 SVGA, VGA, EGA, CGA Color Packet Pictures

#### Standard Features

- Auto terminal baud rate: 300, 1200, 2400, 9600, 19,200
- Built-in 300 and 1200 baud packet modem
- Two software selectable radio ports
- Threshold control
- KISS interface for TCP/IP, MSYS compatible
- Anti-collision technology gets packets through faster, Host mode
- True DCD circuit designed for HF
- Normal or reverse FSK output
- RS-232 and TTL serial ports
- Fast-Start<sup>TM</sup> Manual

#### More Exclusive Features

- Automatic Signal Analysis<sup>™</sup> for HF packet and AMTOR as well as RTTY and ASCII
- Built-in printer port
- Built-in sidetone amplifier with volume control
- TAPR internal modern header for high speed modem-2400 or 9600 baud
- 20-LED precision tuning indicator
- Automatic Digipeater™ Routing
- QSO and transfer files simultaneously
- Dedicated MARS mode
- Individual radio port level control
- · Stored parameters for each mode
- · CW iambic paddle input
- 10-user programmable message memory buffers
- Call Alert Beeper™
- Built-in packet connect bell
- IC sockets used throughout
- A/C power supply included
- · One year unconditional guarantee



16 Gray Levels WeFax map received on 16.410 MHz. MFJ-1278B & MultiCom<sup>TM</sup> transmit and receive 16 Gray Levels FAX.



received on 20.738 MHz. See tomorrow's 14.230 MHz. Robot 72-Second format. news today.



16 Gray Levels AP Wire Photo FAX Full Color SSTV pictures received on Transmit and receive color and B/W SSTV.



256 Color VGA Packet Picture received in real-time packet. Only MFJ-1278B and MultiCom<sup>TM</sup> has this feature.



Easy and simple . . . MultiCom<sup>TM</sup> Operating menu-each mode gives you 10 programmable function buffers.



Dedicated MultiCom<sup>TM</sup> FAX menu. MultiCom<sup>TM</sup> lets you carry on two digital Getting on FAX and SSTV is as simple as QSO's simultaneously using two multipressing one or two keys.



modes or TNC's and two comm ports.



Need help? Alt-H brings up the on-line Help Menu that makes the MFJ-1278B very easy

#### New MFJ-1278BT Turbo with fast 2400 baud modern



Only the MFJ-1278BT, \$369.95, gives you a built-in 2400 baud modern. Runs high speed packet without modifying your radio. Get the MFJ-1278BT and operate 300, 1200 and 2400 baud packet. The 2400 baud modern is also available separately. Order MFJ-2400, \$89.95, for any MFJ TNCs and MFJ multi-modes.

#### MFJ-1278 and Multicom Upgrade\*

Upgrade your MFJ-1278 to include PACTOR and the enhance mailbox-MFJ-56A (32K), \$69.95; MFJ-56B (128K), \$89.95; MFJ-56C (512K), \$229.95.

New MultiCom™ upgrade Release 3.1. New features: Simultaneous dual multi-mode or TNC operation for DOS. New FAX module with auto receive, color FAX, PCX format compatible. YAPP binary file compatible. Order MFJ-49B for MultiCom™ 3.1 upgrade, \$29.95. \*Upgrade available for current MFJ-1278 and MultiCom user with proof of purchase.

Real-time clock, MFJ-43 \$29.95

Plug-in Scope tuning adapter, MFJ-44 \$29.95

**Exclusive Optional Items** 

2400 baud internal modem, MFJ-2400 \$89.95

9600 baud internal modem MFJ-9600 \$109.95

Nearest Dealer/Orders: 800-647-1800 Technical Help: 800-647-TECH(8324) • 1 year unconditional guarantee • 30 day money back guarantee (less s/h) on orders from MFJ . Free catalog

MFJ ENTERPRISES, INC. Box 494, Miss. State, MS 39762 (601)323-5869; 8-4:30 CST, Mon.-Fri. FAX: (601) 323-6551; Add \$8 s/h. MFJ . . . making quality affordable

If you use the MFJ-1278B and MFJ Multicom 3.1 and IBM compatible VGA computer you get all these features. Features may vary with other terminal program or other graphics systems.

CIRCLE 86 ON READER SERVICE CARD

# CARR'S CORNER

Joseph J. Carr K4IPV P.O. Box 1099 Falls Church VA 22041

#### Selecting Variable Capacitors, Part II

Last month we introduced the topic of variable capacitors by showing two different types: straight line frequency and straight line capacitance. We examined their different styles of construction. We also looked at two-section capacitors and how they are used to tune doubly-tuned RF circuits and the RF/LO circuits of superheterodyne radio receivers. In this month's column we will take a look

at transmitting variables, special variables, and some interesting related topics.

#### Differential and Split-Stator Capacitors

Two special forms of air variable capacitor are the split-stator and the differential. The symbols for these devices are shown in Figure 1. The split-stator (Figure 1A) uses a common set of rotor plates, but two sets of stator plates. In other words, it is similar to a two-section variable, but with a common set of rotor plates rather than two sets. The capacitances of each section of the split-stator

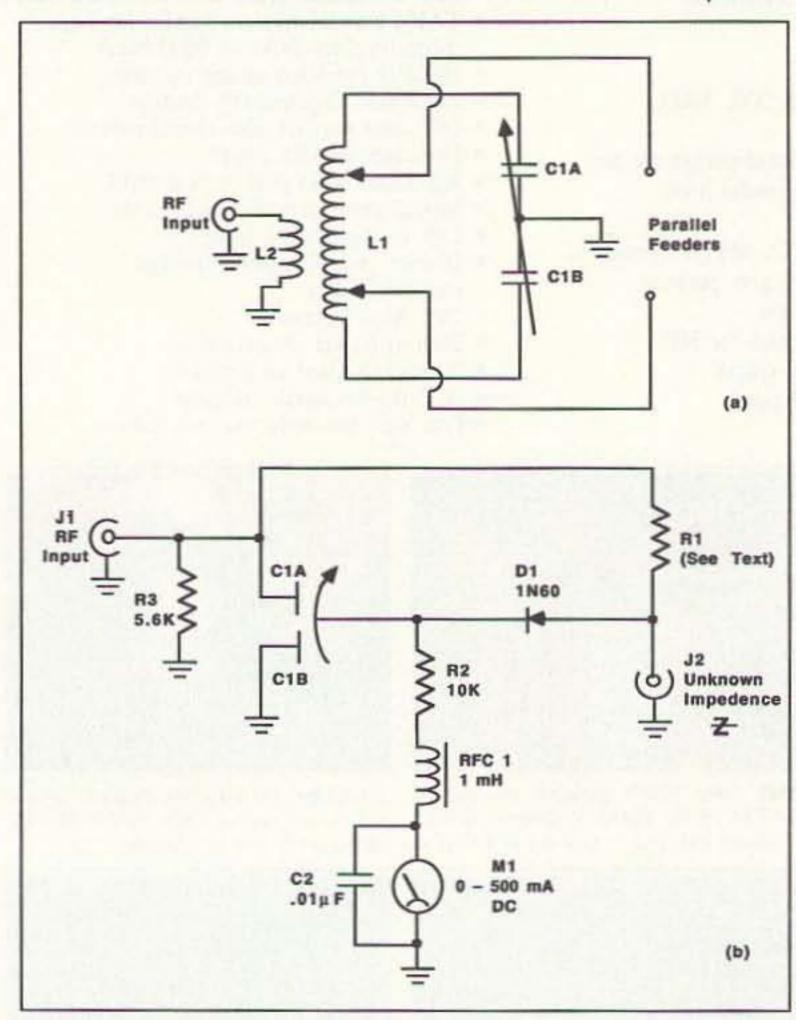


Figure 2. A) ATU circuit using split-stator capacitor; B) Antenna RF bridge using differential capacitor.




Photo B. Three-section 3X-365 pF variable capacitor.

capacitor track each other. Any given change of shaft position causes the same capacitance on both C1A and C1B of Figure 1A. The differential capacitor (Figure 1B) also has a split-stator plate set, but they are configured with respect to the rotor such that the "shading" increases on one as it decreases on the other. Thus, C1A is at maximum capacitance when C1B is at minimum, and vice versa. A 2X-100 pF differential capacitor is shown in Photo A. The rotor is set to mid-range so that you can see clearly the opposed stator plates. As the rotor moves in one direction or the other, it will shade more of one set and less of the other.

Figure 2 shows how split-stator and differential capacitors are used in practical circuits. The circuit of Figure 2A is an antenna tuner for parallel feeder transmission line. The 50 ohm coaxial cable from the transmitter is connected to L2, which is a link coupling to the main inductor L1. This inductor has two taps, one for each wire of the parallel transmission line. In order to tune the inductor, a split-stator capacitor, with the rotor grounded, is connected across the length of L1.

The circuit in Figure 2B is an RF bridge that can be used to measure antenna impedance, or at least the resistive component of antenna impedance. The bridge is balanced when the ratio of the two halves are equal, or when:

$$\frac{X_{C1A}}{X_{C1B}} = R1/Z$$

(where Z is the unknown impedance). Resistor R1 is generally set to the system impedance, typically 50 ohms or 75 ohms. In most amateur radio applications it is permissable to use a 68 ohm resistor for R1 in order to accommodate both 50 ohm and 75 ohm systems with only a small error in each. Resistor R1 must be a non-inductive type, such as carbon composition or metal film. Excitation is provided by a signal generator applied to J1.

#### Large Variables and Transmitting Variables

Photo B shows a large air variable capacitor that was salvaged from an old radio receiver. It is designed to provide 10 to 365 pF of capacitance in each section. In superheterodyne radio receivers, this capacitor would be connected such that one section tunes the RF amplifier input, the second section tunes the RF amplifier output (or, if no RF amplifier is used, the sections would tune a doubly-tuned LC resonant tank circuit), and the third section (with padder capacitor) would tune the local oscillator. If you go back far enough, when "tuned radio frequency" (TRF) receivers were the order of the day, all three sections were used to tune the RF amplifiers (and there was no LO in those receivers).

Other applications for capacitors such as the one pictured in Photo B are found where all three sections are connected in parallel. For example, the loading control of pi-network output tank circuits (used in vacuum tube final RF amplifiers in transmitters), often require 800-1200 pF of capacitance. The RF voltages are quite low




Photo A. Differential capacitor from author's junk box (some "junk"—the bloody thing's expensive!).

because the output impedance (50 ohms) is low, so it is not necessary to use wide "high voltage" spacing for the loading control (in most cases . . . always calculate for any given power level and allow a margin). Another 3X parallel situation is found in LF and VLF receiving antenna loops where high capacitance is needed. Also, some transmitting loops, as well as many receiving loops, use a single turn input/output loop (depending on point of view, RX or TX) to couple a multi-turn loop antenna to the rig. The multi-turn loop can be resonated with a relatively small capacitance, but the single-turn coupling loop typically wants to see a very high capacitance.

Photo C shows a "transmitting variable" that can be used in high power (2 kW) RF power amplifiers and antenna tuning units. What makes this a "transmitting" variable is the wide spacing between the plates. Wider spacing means that the breakdown voltage of the air insulator between the plates is increased. But wider spacing also reduces capacitance, so the plates tend to be larger and more numerous than in smaller capacitors of the same value.

Perhaps the ultimate in transmitting variables is the vacuum capacitor shown

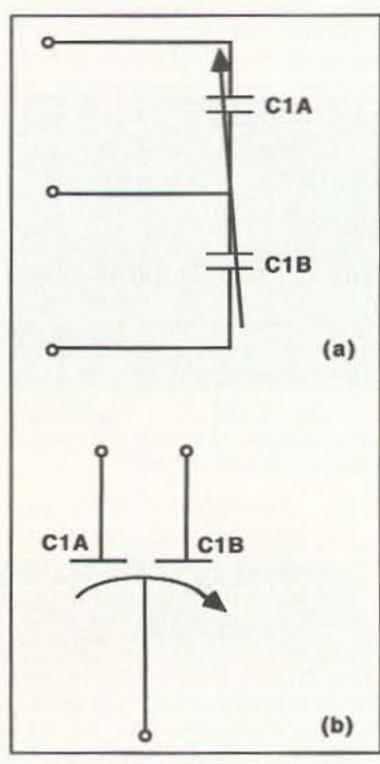


Figure 1. A) Split-stator capacitor symbol; B) Differential capacitor symbol.

Wayne is mad as hell ...
...and he doesn't want you
to take it anymore!

# Declare War! On Our Lousy Government

Fed up with the mess in Washington?
The mess in your state capital?
Poverty, crime, our failing schools?
Wayne Green has solutions.
Clever solutions.

Wayne Green's unique reasoning is intriguing—
even delightful. Whether you are horrified by his proposals or you embrace them, it is impossible to ignore the basic lesson he presents: It is time to bring
logic — not emotions — to bear on America's dilemmas. His spin on America in the 90's helps us to understand how simple the seemingly complex issues
are. All it takes is looking at them from an entirely
new viewpoint.

Now available in one complete volume, Declare War! is full of thought provoking ideas and solutions to some of the most difficult problems facing our country today.

Regular price: \$12.95

Special For 73 Readers Only—\$10.00

(plus \$3.50 shipping & handling)

Order Toll-Free: 800-234-8458

# AIR VARIABLE CAPACITORS

BUY DIRECTLY FROM THE MANUFACTURER
We make what hobbyists, inventors, and
manufacturers need to build transmitters,
receivers, and antenna tuners:

AIR-DIELECTRIC VARIABLE CAPACI-TORS: If you've considered using varactors, reconsider. Air variables are actually less expensive in the long run, and are quite superior: Thermal drift is eliminated, and the dielectric never deteriorates.

We offer a complete line of transmitting, receiving, and tuning variables of virtually every size and shape, from our tiny ATM ( $\Delta C = 1.8 \text{ pF}$ ) to the M-73 ( $\Delta C = 1500 \text{ pF}$ ).

VARIABLE INDUCTORS: Our standard variable inductor ranges continuously from 0 to 28 μH, allowing infinitely finer control than with a coil with ten or twenty leads to tap.

VERNIER REDUCTION DRIVES: Our 6:1 reduction drive fits any 1/4" shaft and allows for extremely precise fine-tuning of variables.

SEND \$1.00 FOR A CATALOG & PRICE LIST:

OREN ELLIOTT PRODUCTS, INC.

128 W. Vine St.—P.O. Box 638 Edgerton, Ohio 43517 Phone: (419)298-2306 Fax: (419)298-3545

CIRCLE 88 ON READER SERVICE CARD

New from England—

# THE MICROREADER MKII DECODES CW FOR YOU!

RTTY, AMTOR and more! Especially helpful for new Hams and SWLs. Send for FREE brochure right away.

The ERA MkII Microreader, Britain's most popular selfcontained decoder, has a unique ability to copy poorly sent CW. It's designed to work with almost any receiver. Just plug the Microreader into the headphone or speaker jack of your receiving equipment and you're ready to go. Microreader's ability to copy poorly sent CW under noisy conditions is unique. The built-in CW tutor is simply outstanding for learning to send and receive. In addition, the MkII gives you hours of pleasure reading decoded RTTY and AMTOR.

#### **Action Communications**



1705 Westminster Drive Greensboro, NC 27410 (919) 299-1298

Representing Enterprise Radio Applications, Ltd.



- Supply Requirements: 12V to 16V DC.
- Display: 16 character right to left scrolling.
- CW tutor allows you to plug in your key and see what you're sending is really like.
- RS232 output port sends decoded text to serial printers and computers. No interface needed.

For FREE information about the Microreader, write to Action Communications or call (919) 299-1298 (9 am – 10 pm Eastern time). For orders only, call toll-free 1-800-647-0564. MasterCard and Visa accepted.






Photo D. Vacuum variable (10-1000 pF) capacitor.

Photo C. Transmitting air variable capacitor.

in Photo D. Although vacuum variables tend to be quite high-priced, I bought this 10-1,000 pF unit from Fair Radio Sales (see Table 1) for less than \$40 a couple of years ago. This particular capacitor is fitted with a small DC motor and a reversing relay. The capacitor is tuned by operating the motor, although it appears that removing the motor apparatus would make it possible to directly tune the ca-

#### Calculating the Tank Circuit Component Values

pacitor.

When we design an RF LC tank circuit it is usually for a specified band of frequencies. For example: 3,500 to 4,000 kHz for the 75/80 meter band (we actually want to tune a small overlap, so 3,490 to 4,010 kHz is what we'll use). We need to know what values of inductor and trimmer capacitor to use with specified main tuning capacitors. We first select a trial variable capacitor for the main tuning job. Look in a catalog for the minimum and maximum capacitances. For this example, I selected a Hammarlund MC-100-M from Ocean State Electronics (see Table 1) with a capacitance range of 7.7 to 100 pF. Refer to Figure 3 as you use this procedure:

Determine minimum and maximum capacitance of C1 (7.7 - 100 pF).

2. Calculate  $\Delta C$ : C1<sub>max</sub> - C1<sub>min</sub> = 100 pF - 7.7 pF = 92.3 pF.

3. Determine the required frequency ratio (F.R.):

F.R. = 
$$\frac{F_{\text{max}}}{F_{\text{min}}} = \frac{4010 \text{ kHz}}{3490 \text{ kHz}} = 1.15$$

Calculate the required capacitance ratio (C.R.) by squaring the frequency ratio:  $C.R. = (F.R.)^2 = (1.15)^2 = 1.32$ 

Calculate the minimum total capacitance from:

$$C_{\text{min.}} = \frac{\Delta C}{C.R. -1} = \frac{92.3 \text{ pF}}{1.32 - 1} = 288.4 \text{ pF}$$

Calculate the maximum total capacitance:

$$C_{max} = C_{min} + \Delta C = 288.4 pF = 92.3pF = 380.7 pF$$

Calculate the inductance by selecting either maximum or minimum capacitance, and the lowest or highest frequency (as indicated by the capacitance value selected). I selected the maximum capacitance (380.7 pF) and minimum frequency (3,490 kHz) combination:

$$L = \frac{10^6}{4\pi^2 F^2_{min} C_{max}} \mu H = \frac{10^6}{(4\pi^2)(3,490,000 Hz)^2 (3.807 \times 10^{-10} F)} = 5.46 \mu H$$

You can check the calculation with the normal resonance formula (below) to see if the correct frequencies are obtained at the minimum and maximum total capacitance (which correspond to the minimum and maximum values of C1 plus other capacitances in the circuit). The calculations should be accurate to within rounding errors (my calculator showed 3489+

Oren Elliott Products, Inc.

128 W. Vine St.

Edgerton, OH 43517

(419) 298-3545 (fax)

(419) 298-2306 (voice)

P.O. Box 638

ucts is available.

and 4009+ kHz). The resonance equation is:

$$F = \frac{1}{2\pi \sqrt{LC}}$$

Where: F is in hertz, L is in henrys, and C is in farads.

In actual practice you will use a trimmer capacitor (C2 in Figure 3), and possibly a fixed capacitance (C3), to make up the difference between the required capacitance and the values obtained from C1. For example, we need a minimum capacitance of 288.4 pF, but C1 has a minimum of 7.7 pF. Thus, we need a total of 288.4-7.7, or 280.7 pF. The trimmer should have enough range to account for any tolerance errors in calculation and the values of the parts. I selected a trimmer with a range of 8 to 100 pF, with the idea of setting it approximately in the middle of the range (or about 46 pF ± a little bit). Thus far, of our required 280.7 pF, we've accounted for 7.7 + 46 pF, or 53.7 pF. We need to find an additional 227 pF. By using a 220 pF fixed capacitor at C3, we leave 7 pF for strays. In some RF circuits this is a reasonable value for strays, and the range of C2 (the "± little bit" part) can make up for errors. In some Colpitts and Clapp oscillators, however, there is a tremendous capacitance contributed by the capacitive voltage divider feedback network, so these calculations are wrong for that case.

Sources of supply for variable capacitors include hamfests (but look out for the "sharks" who have inflated ideas of their capacitor's worth-"a crudded up transmitting variable is not worth anywhere near the high price commanded by a shiny new one . . . at least to me"). Table 1 lists some of the places where I've bought variable capacitors in the recent past. The listing for Maplins in England can be used for Americans . . . they accept Visa and Mastercard. The bank card companies will convert the price from £ to \$. Be a little careful reading the Maplin catalog, by the way . . . cost more than \$ (\$1.52/£ as of this writing), so the actual price is higher than it appears in the listing).

Barker & Williamson 10 Canal Street Bristol PA 19007 (215) 788-5581 (voice) (215) 788-9577 (fax) Transmitting variables.

Fair Radio Sales 1016 E. Eureka Box 1105 Lima OH 45802 (419) 227-6573 (voice) (419) 227-1313 (fax)

Transmitting and receiving variables (mostly surplus).

"new/old" material, i.e. capacitors that are unused,

Ocean State Electronics P.O. Box 1458 6 Industrial Drive Westerly RI 02891 (401) 596-3080 (voice) (401) 596-3590 (fax) 1-800-866-6626 (voice/orders only)

but of older construction).

Maplin Electronics P.O. Box 3 Rayleigh, Sussex, SS6 8LR ENGLAND +44 (0) 81 523-5977 (voice) +44 (0) 81 523-4879 (fax)

Manufacturer, wholesales, and retailer of

all sizes of transmiting and receiving vari-

able capacitors, variable inductors, and

vernier drives. Price list of standard prod-

Transmitting and receiving variables (a lot of Receiving variables, both UK and USA standard values.

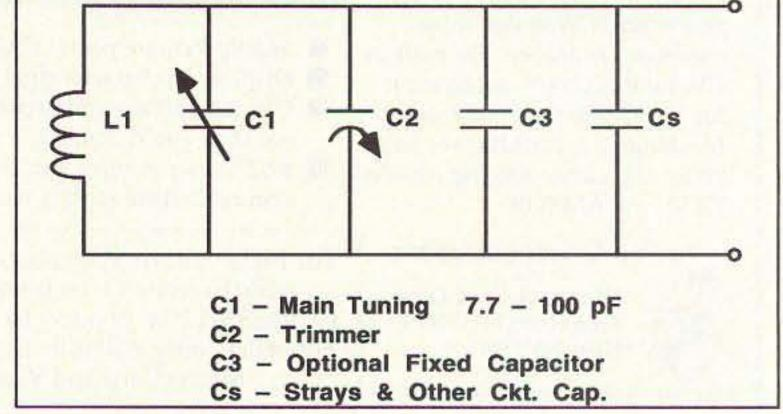


Figure 3. L-C resonant tank circuit for example calculations.

## In Memorium

#### JA1MP SAKO HASEGAWA

March 10, 1929 to June 12, 1993
Founder, Chairman of the Board
Yaesu Musen Co., Ltd.
Tokyo, Japan

As an electronic engineer and amateur radio experimenter, Mr. Hasegawa introduced Single Sideband Radio telephony to amateur bands in Japan in 1956. He constructed SSB generators based on the works of his contemporaries in the U.S., and soon had many requests for complete transmitters and receivers. In 1959 he incorporated Yaesu Musen Co., Ltd. to meet the demand for this equipment. From his inspiration and under his guidance, the company developed the FT-101 transceiver which revolutionized amateur radio. His spirit of innovation and engineering excellence continued with the development of Yaesu's flagship transceiver, FT-1000, that has set a standard by which other top flight transceivers are compared. Mr. Hasegawa was known throughout the company as a hands-on president, taking personal interest not only in the lives and work of each of his employees, but in everyone who chose to use Yaesu equipment.

His call sign, JA1MP became well known in many countries. He was awarded the first Japanese RTTY WAC award in 1971, and remained active in amateur radio and associated activities throughout his life. During the 1980's he co-founded and served as president of the Japan Amateur Industry Association.

As a testimony to Mr. Hasegawa's pioneering spirit and interest in technological advancement, Yaesu has become a leading manufacturer of radio communications equipment throughout the world.

YAESU U.S.A.

Cerritos, California

# HAMSATS

#### Amateur Radio Via Satellites

Andy MacAllister WA5ZIB 14714 Knightsway Drive Houston TX 77083

#### **ARSENE Is Up!**

A new satellite has joined the growing assembly of active amateur-radio spacecraft. In a spectacular night launch from Kourou, French Guiana, ARSENE and ASTRA 1C were sent to orbit on May 11th riding an Ariane 4 rocket. While the launch went well, the new ARSENE hamsat has had difficulties with the VHF, 2 meter transmitter. Fortunately the satellite also has a SHF, 13cm transmitter and has been available for ham activity since early June.

#### The Long Road to Orbit

ARSENE is an acronym for Ariane Radio-amateurs Satellite ENseignement Espace. The program began 15 years ago through the efforts of three groups in France: RACE (Radio Amateur Club de l'Espace), ENSAE (l'Aeronautique et de l'Espace), and CNES (National Center for the Study of Space).

Many technical schools, universities and companies joined the partnership to get ARSENE in orbit. The design and construction of the spacecraft involved over 300 students and donations of time, money and components to build the satellite and prepare a ground station for spacecraft control.

The primary goal of the ARSENE program is to provide a satellite for amateur radio operators to use for experimental communications. The program is also devised to contribute to educational programs for satellite design and

telemetry studies. When launch day finally arrived, thousands of individuals had a stake in the mission.

#### The Launch Campaign

The rocket used to send ARSENE to space was provided by Arianespace and marked the 56th Ariane launch vehicle. The launcher was first prepared for flight in December 1992 to carry a Hughes communications satellite. The Ariane 4 rocket was configured with two solid-rocket, strap-on boosters. The launch was canceled due to technical concerns by Hughes. The rocket was moved back to the preparation area and re-configured for two strap-on, liquid-fueled boosters (42L configuration).

The Ariane launcher stands over 55 meters and weighs 362 metric tons at liftoff. It is a three-stage rocket using exotic fuel, asymmetrical dimethyl hydrazine with nitrogen tetroxide, in the lower two stages and liquid hydrogen and oxygen in the third stage. This configuration was designed to take nearly 3,000 kg of payload to a geostationary transfer orbit (GTO) with an apogee, or high point, of 36,000 km and a perigee, or low point, of 200 km.

The countdown on May 11th proceeded smoothly. Launch was nominal and all systems performed well. Both payloads were delivered to GTO and released to the customers; BETZDORF of Luxembourg for ASTRA 1C and RACE for ARSENE.

#### The Payloads

The main payload for flight V-56 was ASTRA 1C. It is the third spacecraft in

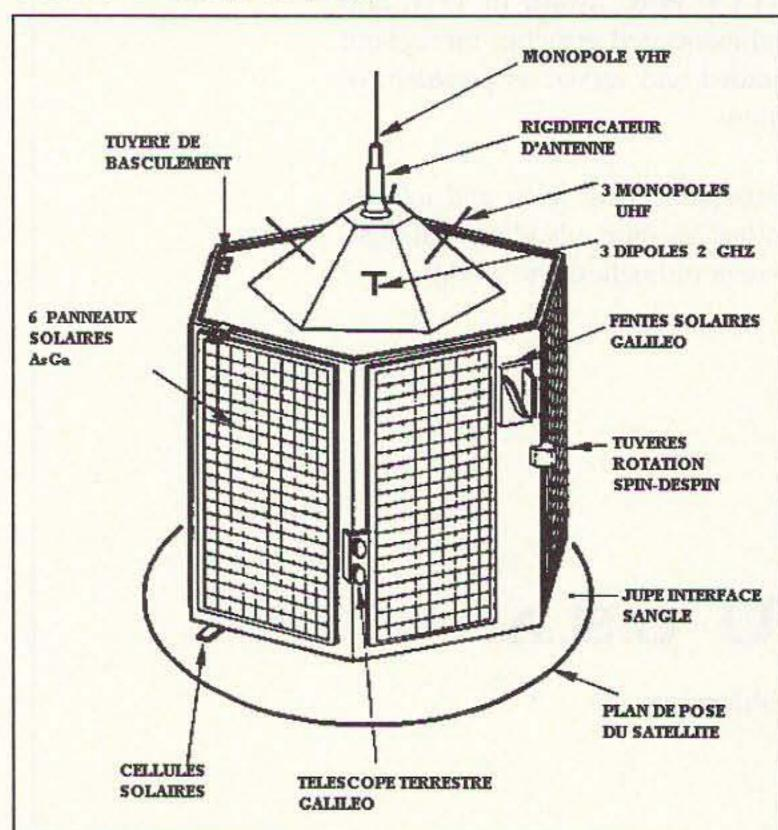


Figure 1. External ARSENE configuration.


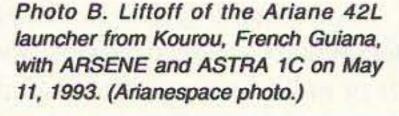



Photo A. The Ariane 42L launch vehicle with two strap-on liquid boosters in preparation for launch from Kourou, French Guiana, May 11, 1993. (Arianespace photo.)

the direct-to-home European TV satellite fleet. ASTRA 1C weighs 2790 kg. and can carry 34 TV channels through 18 transponders. Stabilization is three-axis and available power is 3300 watts from the solar panels at the end of the satellite's estimated 15-year life.

By comparison, ARSENE is very small at only 154 kg. The craft is spinstabilized, has an estimated lifetime of three years with an estimated end-of-life power of 42 watts provided by a sheath of gallium-arsenide solar cells. Compared to most hamsats however, AR-SENE is large, complex and powerful. It was designed to carry a Mode "B" digital communications system using standard AX.25 packet on three separate 70-cm uplinks to a single two-meter downlink. A second transponder was designed for linear operation using Mode "F" (like Mode "S" on AMSAT-OSCAR-13, but with a downlink 46 MHz higher). The uplink is 16 kHz wide and centered on 435.100 MHz with a downlink centered








Photo C. The ARSENE satellite undergoing final checkout.




Photo D. ARSENE in final preparation prior to launch.

on 2446.540 MHz. High-speed CW telemetry is sent on 2446.470 MHz.

#### The Problem

An amateur radio monitoring station on Reunion Island in the Indian Ocean of the east coast of Africa was the first to be in range of ARSENE after release to GTO. The 2 meter downlink signal on 145.975 MHz was expected but not heard. A second Reunion station also reported no signal.

Fortunately the S-band transmitter was working and the ARSENE control station FF1STA in France could receive telemetry on their 7 meter dish. Preparations were made to fire the onboard booster rocket to raise the dangerously low perigee to the desired height of 20,000 km.

Several theories have been suggested concerning the silence of the 2 meter
transmitter. The most probable cause is
a break in the cable from the transmitter
to the antenna or perhaps serious antenna damage. Signals have been detected on the 2 meter downlink, but are
so weak that only serious moonbounce
stations have reported reception. The
designers and builders in France will
continue searching for explanations and
possible cures.

#### It's Time for S-Band

Rather than mourn the loss of AR-SENE's two-meter transmitter, many stations have begun modifying and upgrading their home stations to work with the new satellite on Mode "F." Any station capable of 500 to 1000 watts EIRP on 435.100 MHz can hit the uplink. A 50-watt transmitter to a 10-dB gain antenna will work. For the downlink on 13cm more effort is required. While A-O-13's S-band transponder can be heard on a two-foot dish with appropriate preamps and converters, ARSENE cannot. The signals are nearly 10 dB down from A-O-

13 levels. This means that a six-foot dish is needed, or some other array with similar gain. The downlink frequency may require some modifications to existing S-band receive converters due to the 46 MHz difference with A-O-13's downlink.

Articles in recent issues of the AM-SAT Journal by Ed Krome KA9LNV and James Miller G3RUH show some ideas on S-band gear for A-O-13 and AR-SENE. Ed also wrote "Elementary Mode S" in the March 1991 issue of 73 describing some of his efforts to get results without pain at 2400 MHz.

Companies that provide receive converters and preamps include Down East Microwave (Bill Olson W3HQT) at (207) 948-3741 and SSB Electronics (Jerry Rodski K3MKZ) at (717) 868-5643. For ARSENE reception, adapted six-foot or

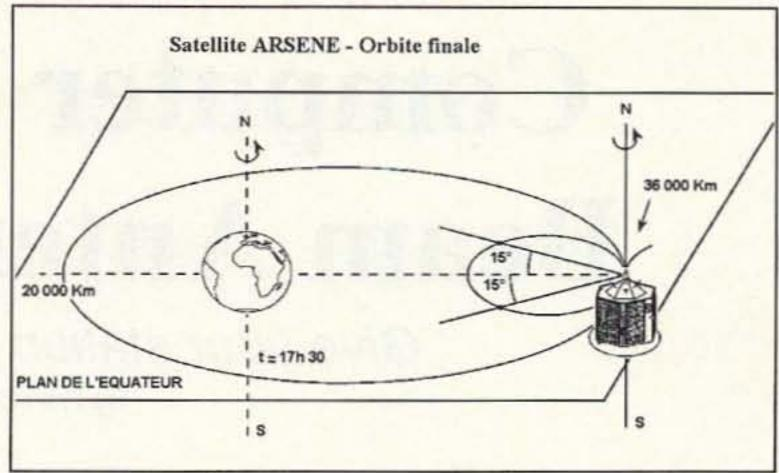


Figure 2. Sequence of events following separation from the Ariane launcher from the geostationary transfer orbit to the final orbit.




Photo E. View of the ARSENE internal booster for final orbit insertion.

larger TVRO dishes can provide the needed gain when used with a small helix antenna at the dish focal point.

Most of the pictures and figures shown were down loaded from Kitsat-OSCAR-23 at 9600 bps in .GIF image format. Further details on the satellite and its telemetry can be found in the March 1993 "Hamsats" column. AR-

SENE represents a real challenge for satellite enthusiasts. The DX opportunities from its high eliptical orbit are excellent and well worth the effort to configure a station for S-band reception. When Phase 3-D (the next high-orbit satellite) is launched a few years from now, the S-band system promises to be one of the most popular modes.

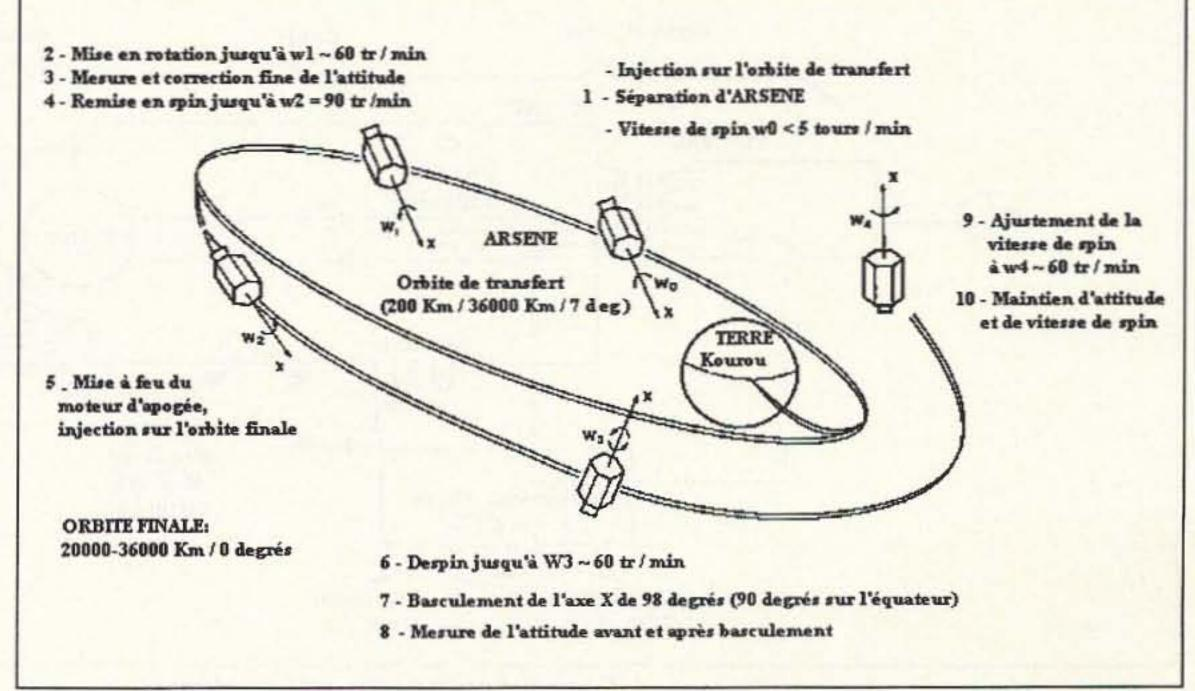


Figure 3. The "Orbite finale," or final orbit, planned for ARSENE is very different from all previous hamsats.

# Computer Control for Beam Antennas, Part 1

Give your station a smart, new twist.

by Ron Cole K4OND

If you are an experimenter, you have almost Lecrtainly seen bargain TV antenna rotators at hamfests and speculated about using them for ham antennas. You may have hesitated at buying an untested rotator even at five bucks. Hesitate and speculate no more! Those rotators work very well for lightweight VHF/UHF antennas, and can be easily fixed (in most cases). Furthermore, you don't even need to have the indoor control box to make them work. Even if you already own or plan to buy a heavy-duty rotator intended for ham use, most of the principles in this article still apply, and may save you some bucks on repairs when those units fail. This article will also show you how to do automated pointing and/or tracking, including how to control the antenna via a joystick. Although it is aimed primarily at the use of TV antenna rotators and UHF antennas for satellite communications, this article will also teach you a lot about how to take full control of other rotators. In Part I we will look at how typical rotators work, how to control them electrically, and how to read out the azimuth and/or elevation. In Part II we will extend the concepts to computer interfacing, automated pointing, and joystick control.

#### **Rotator Basics**

The rotator motor itself is a surprisingly small device, running at about 3600 rpm, and geared down to produce the final antenna speed of about 1 rpm or less. The motor power, supplied through the control cable, is usually about 40 VAC derived from a transformer in the control unit. There are actually three power connections to the motor. One of these is connected to one side of the 40 VAC winding; the other two control the direction of rotation. One of the big mysteries of rotators, direction control, is actually very simple (see Figure 1). A relatively large unpolarized capacitor (C1) is used to produce a phase shift between the other two motor power connections, and it is this phase shift which controls the direction of rotation. Thus, controlling direction only requires a switching of one side of the 40 VAC winding to one side or the other of the phase-shift capacitor. This is done inside the control unit as a part of the direction dial function. By the way, these capacitors are a high-failure-rate item: Almost every "bad rotator" I have found turned out to have a bad phase-shift capacitor. Fortunately, you can easily get a replacement at most appliance repair and electrical supply stores; they are known as "motor-run" capacand are rated at voltages well above the 40 VAC used in this application. All you have to do is find an approximate match to the one in your control unit; I have capacitors as much as 50% higher in value than the original one without any problems. Before I learned about motor-run capacitors I tried back-to-back electrolytics and those apparently will not work. While this experience is only based on TV rotators, it almost certainly applies to other rotators as well. It's the first place to look when your rotator won't rotate!

It's not enough to just control the direction of rotation, of course. You also need to get feedback on position (i.e., azimuth), and to stop the rotation when the desired position is reached. In most TV rotator controllers the position feedback is produced by an electromechanical coupling, driven by a solenoid. Refer again to Figure 1. Within the rotator housing, and as a part of the stepdown gearing, a rotating cam is used to close the contacts of a switch. The cam is higher up in the gear train and rotates much faster than the antenna. It can produce switch closures for about every five degrees of antenna rotation (depending on the exact model). Each switch closure results in activating a

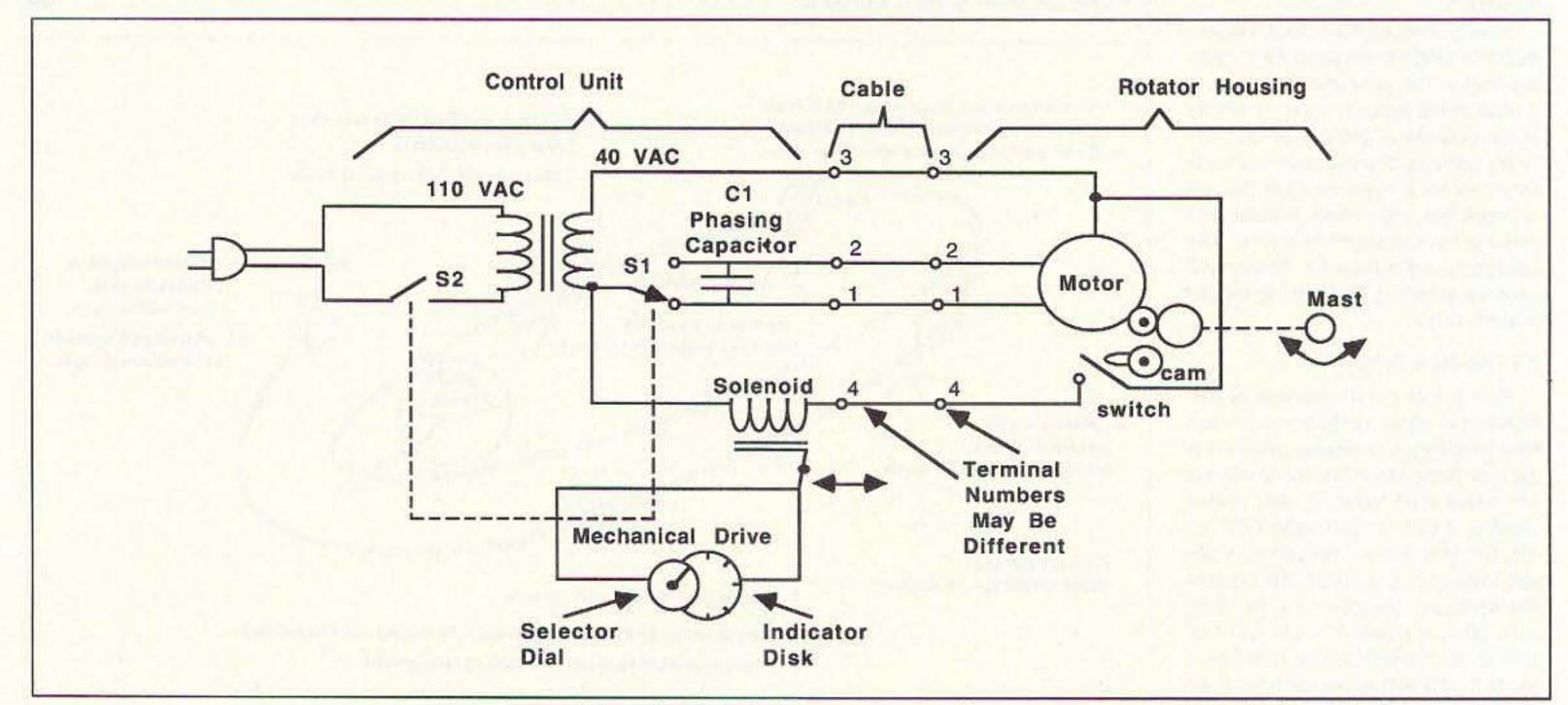


Figure 1. Typical rotator and control box.

Ameritron doubles average SSB power . . .

NEW AL-80B kilowatt output desktop linear can double your average SSB power output with high-level RF processing . . . it also runs cooler because its Eimac 3-500Z tube completely turns off between words . . .

Ameritron's all NEW AL-80B kilowatt output desktop linear can double your average SSB power output with high-level RF processing using Ameritron's exclusive Dynamic ALCTM.

You get cooler operation because the AL-80B's exclusive Instantaneous RF Bias<sup>TM</sup> completely turns off the Eimac 3-500Z tube between words. It saves hundreds of watts wasted as heat.

You get a full kilowatt PEP output from a whisper quiet desktop linear. It's a compact 81/2"H x14"D xl51/4" W and plugs into your nearest 120 VAC wall outlet. Covers all bands 160-15 Meters, including WARC and MARS bands (user modified for 10/12 Meters with license).

You get 1000 watts output on SSB, 850 watts output on CW, 500 watts output on RTTY, an extra heavy duty power supply, genuine Eimac 3-500Z tube, nearly 70% efficiency, tuned input, Pi/Pi-L output, inrush current protection, multi-voltage transformer, dual Cross-Needle meters, QSK compatibility, Two-Year Warranty, Made in USA, plus much more for only \$1195.

Dynamic ALCTM doubles average SSB power The AL-80B's exclusive Dynamic ALCTM gives you high-level low-distortion RF processing. When activated, it can more than double your average SSB power and produce up to 6 dB improvement in intelligibilty. It maximizes your talk power without distortion and splatter.

A convenient front panel control lets you adjust your output power level.

Instantaneous RF Bias<sup>TM</sup> eliminates heat The AL-80B's exclusive Instantaneous RF Bias<sup>TM</sup> completely turns off the Eimac 3-500Z tube (except filaments) between words and dots and dashes. It eliminates hundreds of watts wasted as heat to give you cooler operation and longer component life.

**Gutsy Heavy-Duty Power Supply** The guts of the AL-80B is its heavy heavy duty power supply. A 26 pound transformer using a high silicone steel core, computer grade capacitors, heavy duty bleeders and ten 3 amp, 1000 V power rectifiers give you a stiff 2700 volts fully loaded. Many amplifiers using two 3-500Zs use such small power supplies they don't deliver much more power output than the AL-80B.



Ameritron AL-80B Suggested Retail

Genuine Eimac® 3-500Z Tube The AL-80B uses a genuine Eimac® 3-500Z tube warranted by Eimac® -- not cheaper, less reliable 3-500Zs used by some competitors.

#### 600 WATTS OUT...\$649

A tough low cost linear with REAL transmitting tubes! Ameritron's

new AL-811 linear amplifier gives you plenty of power to bust thru QRM. You get a quiet desk

top linear that's so compact it'll slide right into your operating position - you'll hardly know it's there . . . until QRM sets in. And you can conveniently plug it into your nearest 120 VAC outlet.

You get three tough vertically mounted 811A trans mitting tubes, extra heavy duty power supply, all HF band coverage, pressurized ventilation, tuned input, dual illuminated meters, adjustable ALC, standby switch, transmit LED, UPS shippable and much more.

Select the 3 tube 600 watt out AL-811, \$649 -or the new 4 tube 800 watt out AL-811H, \$795.

70% efficiency

The AL-80B is built on a rugged steel chassis. It has a separate RF compartment that's fully shielded to keep RF from leaking out. This keeps RFI and TVI to a minimum.

Superb RF design and layout, Hi-Q tank circuit and commercially rated RF power components give you nearly 70% plate efficiency over the entire operating range. Your power goes into your antenna instead of heating up your amplifier.

A whisper quiet internal fan draws in cool air over power supply components and pressurizes the 3-500Z tube compartment to remove heat for longest life.

Tuned Input lets your rig deliver full output A 50 ohm broadband Pi-Network tuned input is used.

Pi/Pi-L Output Network

A carefully designed Pi/Pi-L output network using the optimum Q for each band gives you exceptionally smooth tuning, extremely wide matching range, full band coverage and peak performance at all power levels.

Has ball bearing vernier reduction drives with logging scales on plate and load controls.

Step-Start Inrush Protection™ Step-Start Inrush Protection™ stops damaging inrush current with a start up sequence that's easy on your tube and power supply components.

Multi-Voltage Power Transformer Ameritron's exclusive Multi-Voltage Power Transformer lets you optimize for different line voltage. You can select from 14 different primary voltages from 90 to 140 VAC and 205 to 250 VAC.

Dual Illuminated Cross-Needle Meters Ameritron's dual illuminated cross-needle meters give you four separate meters to monitor your operating conditions -- you can tell right away if something is wrong.

**QSK** Compatible

The fast custom T/R (transmit/receive) relay in the AL-80B switches nearly as fast as some vacuum relay QSK T/R switches.

For lightning fast QSK operation use the optional external Ameritron electronic PIN diode QSK-5 T/R switch or the internal QSK-5PC. Please contact Ameritron for details.

Plus more . . .

An Standby switch lets you run barefoot, but you can instantly switch to full power if you need it.

Has transmit LED; 12 VDC, 200 mA jack; 12 VDC keying relay for solid state and tube rigs; tough, nearly indestructible Lexan-over-aluminum front panel. Two year limited warranty.

Get ham radio's toughest tube with the Ameritron

AL-1200—the Eimac 3CX1200A7. It has a 50 watt

## AMERITRON offers the best selection of legal limit linears!

These 3 rugged linears all use a super heavy duty hypersil' power supply capable of 2500 watts! Ameritron's 3CX1200A7 linear Ameritron's most powerful amplifier Ameritron's Dual 3-500Z linear

AL-1500 <sup>\$</sup>2625 Suggested Retail



Ameritron super power amplifier uses the herculean Eimac. 8877 ceramic tube.

It's so powerful that 65 watts drive gives you full legal output-and it's just loafing because the

power supply is capable of 2500 watts PEP.

Legal limit antenna tuner

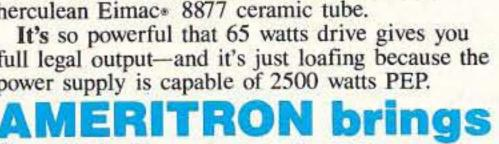
ATR-15 Suggested Retail



Ameritron — the high power specialist brings you the ATR-15 antenna tuner that's designed for legal limit amplifiers. Heavy duty silver plated bandswitch virtually eliminates switch failure. High power transmitting capacitors. 1.8-30 MHz. Peak reading SWR/wattmeter. 6 position antenna switch. Selectable 1:1 or 4:1 balun. 51/4 x 131/4 x 131/2 inches. Meter lamps uses 12 VDC.

Legal Limit Dummy Load

Oil cooled 50 ohm ADL-1500X 1500 W for 5 min. SWR \$3950 under 1.2 up to 30 MHz. Suggested Retail Low SWR to 400 MHz. 71/2" H x 6 5/8" D. ADL-1500X without oil, \$39.95. ADL-1500 with oil, \$59.95





This linear gives you full legal output using a pair of Eimac 3-500Zs. Some competing linears using dual 3-500Zs don't give you 1500 watts the tubes to their full potential.

because their lightweight power supplies can't use

control grid dissipation—12 times tougher than the 4 watt rating of the 3CX800A7-yet you get the same full legal output as you get from a pair of 3CX800A7s.

you the finest high power accessories! QSK-5 Pin Diode T/R Switch

AL-1200

\$2095

Suggested Retail

Remote Coax Switches

RCS-8V **\$149** 

AL-82

Suggested Retail

\$1995


Suggested Retail

RCS-8V, DC-UHF 5 KW Coax Switch. Replace 5 coax feedlines with one with this Remote Coax switch. Weatherproof box mounts outdoors on your tower or mast. Attractive


control unit sits on your operating desk. Low SWR to 450 MHz. Low loss. Rated at 5 KW to 30 MHz, 1 KW at 150 MHz.RCS-8VN, \$169.95 with "N" connectors.

RCS-4, \$134.50. 4 position HF switch. Similar to RCS-8V. No control cable needed. Handles 2500 watts PEP.

> RCS-4 Suggested Retail



AMERITAGE



Self-contained, connects \$349 Suggested Retail externally to most HF amplifiers. Handles 2.5 KW PEP, 2 KW CW. Six time faster then vacuum relay. 6x4x91/2 inches.

Step-Start Inrush Current Protector Stops power up inrush current and absorbs

momentary high voltage spikes to your amplifier. ICP-120 for 110-120V or ICP-240 for 220-240 VAC.



ICP120/240 Suggested Retail

## meritrox

... the high power specialist 921 Louisville Rd. Starkville, MS 39759 (601) 323-8211 • FAX: (601) 323-6551

Free Catalog/Nearest Dealer: 800-647-1800 8 a.m. - 4:30 p.m. CST, Monday - Friday Prices and specifications subject to change. © 1992 Ameritron solenoid in the control unit, and a mechanism connected to the solenoid turns the position indicator. (It is the firing of that solenoid which produces the typical "clack ... clack ..." sound when the rotator is turning.) A very messy set of mechanical and electrical components is used to cause the indication wheel to turn in the right direction, and to stop when the position indicator wheel is aligned with the direction dialed in by the user.

Another, and less common, type of position readout scheme involves using a second motor inside the control unit itself, and running exactly in parallel with the motor in the rotator on the mast. This second motor has a similar step-down gear train, but all it does is drive the position indicator wheel. Again, a mechanical or electrical scheme is used to detect when the two dials match, and stop the rotator. You can easily distinguish between these two types of rotator and control units. The first type (with a switch in the rotator) requires a four-wire control cable (three for the motor, one for the switch); the second type needs only three wires in the control cable.

Both of these types of position indicators are noisy and not easily adapted for any type of position readout other than the mechanical indicator dial. I have also found a few failures in the mechanisms which are virtually impossible to repair. Fortunately, we will soon see how the whole control box can be thrown away (except the 40 VAC power transformer and phase-shift capacitor).

There is one other feature of TV rotators which is important if your intended use is in a satellite antenna elevation system. This feature is the method for attaching the mast to the rotator. For easy adaptation to elevation use, you need to find a rotator which allows the mast to pass completely through the housing (see Photo A). You may have to do some searching to find one of these; they seem to be of older manufacture. All of the new rotators I have seen on the market are built so that the end of the mast rests on the




Photo A. K4OND's remote-controled rotating 2-meter yagi and 70 cm heilx antennas.

rotator housing itself, or on a plate which is a molded part of the housing. If the latter type is the only one you can find, it may be possible to carefully cut the plate off and allow the mast to extend beyond the housing in both directions. This approach is necessary since the elevation rotator will normally be mounted at the top of the vertical mast, with a horizontal boom extending out both directions for the antennas themselves. (You may also want to use this type for an azimuth rotator, for the reason discussed below on using potentiometers for position readout.)

rotator housing itself, or on a plate which is a molded part of the housing. If the latter type is the only one you can find, it may be possi-

#### A New Control System

It is trivially simple to construct a system to control motor direction and starting/stopping rotation. All it takes is the 40 VAC transformer, a good capacitor, and a center-off toggle switch (a good one is the Radio Shack #275-710, which is spring-loaded for the center-off position). See Figure 2. When you hook up the power wires to the rotator

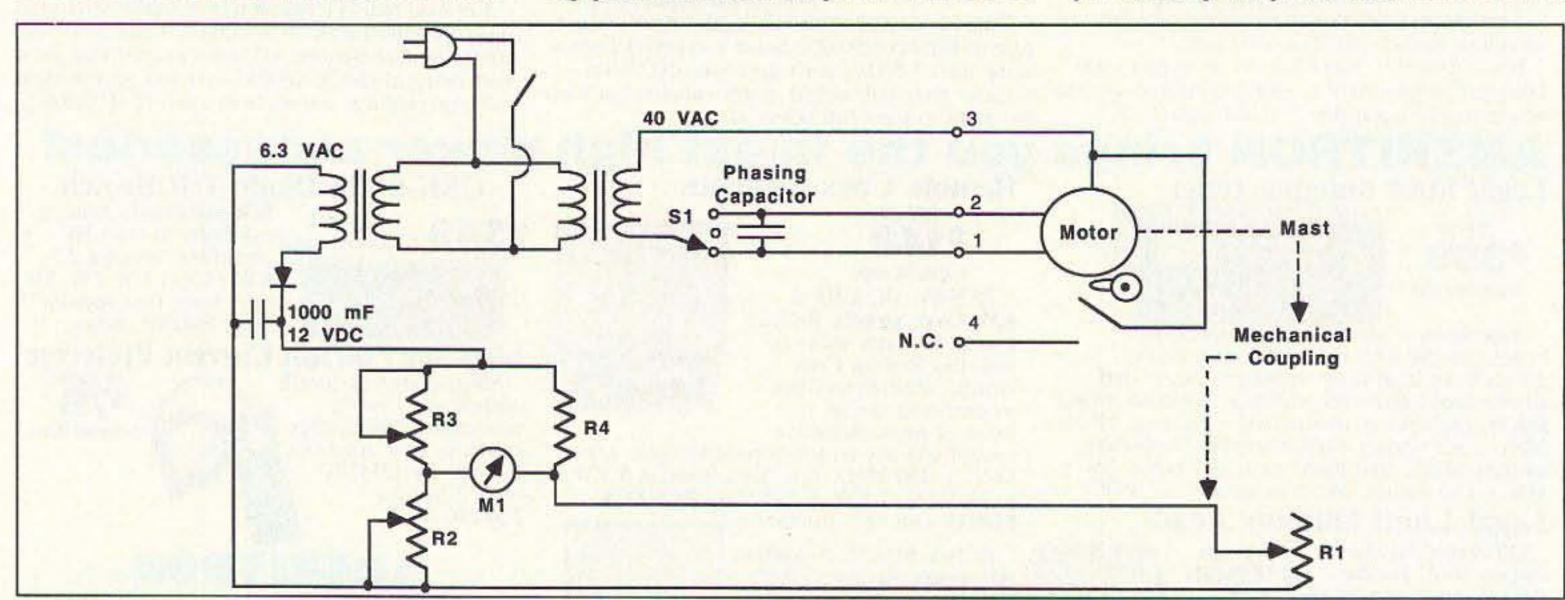


Figure 2. Simple "manual" controller and display. S1 is a center-off toggle. R1 and R2 should be equal, approximately 10k; R3 and R4 should be equal, approximately 5k. M1 should be 0-1 mA, up to 0-10 mA. If a less sensitive meter is used, decrease R1-R4. Adjust R2 and R3 for zero and full scale as R1 varies over its range. Duplicate the circuit if a second rotator is used.

motor, the only one which is critical is the lead which goes directly to one side of the 40 VAC transformer. The other two leads are completely interchangeable. The critical lead is usually marked "3" on the terminal strip on the rotator housing. If all else fails, just try different combinations until you find the right one; the motor will not be damaged by brief periods of wrong connections, it just won't run. The next part gets a lot more involved: how to get feedback on antenna position, and how to display it in an attractive way.

#### **Analog Position Readout Concepts**

These "analog" schemes involve mechanically coupling a potentiometer to the mast or boom. With the potentiometer turning in synchronism with the mast (or boom), you can use a meter to read voltage (or current) through the potentiometer, and calibrate the meter in terms of position. We have to find a way to accomplish this mechanical coupling. One of the problems you will find in the case of the azimuth rotator is that ordinary potentiometer shafts don't turn a full 360 degrees like the mast, so you will have to step the rotation down with different sized gears or belt pulleys, or go to a 10-turn potentiometer. I did find a set of gears which could fit into the rotator housing, in place of the cam which normally operates the solenoid-control switch. I brought the shaft out through a hole drilled in the housing and coupled it to a 10turn potentiometer, but finding these parts was more pure dumb luck than anything else. It is certainly possible to use a rubber drive belt (such as can be found in VCR repair shops) passing around the mast and over a pulley attached to the potentiometer shaft, or maybe even a fairly large "rubber tire" wheel on the potentiometer shaft, mounting it so that the "tire" bears directly on the rotating mast.

A better scheme would be to find a finetoothed gear which is a little larger than the mast; take the gear and a short section of mast to a machine shop and get them to cut a mast-sized hole through the center of the gear, and braze the gear onto the mast section. Simply insert the short mast section into the rotator, and add more mast sections as needed. Then, mount the potentiometer, with a matching gear, on the fixed portion of the rotator housing so that the gears mesh. Finally, if you can find one of the rotators which allow the mast to pass completely through the rotator, you can put a wooden plug into the very bottom end of the mast, drill a hole slightly less than 1/4" in the center of the plug, and force-fit a shaft into the plug. Then you can couple the pot to the shaft (through a step-down gear, or use a 10-turn pot). Obviously, some mechanical ingenuity is required in any of these methods.

For the elevation rotator, there is a simple scheme which works very well. This scheme involves attaching a potentiometer to the horizontal boom, with the shaft of the pot in line with the boom, then hanging a weight on the potentiometer shaft. As the boom rotates




Photo B. The azimuth rotator is mounted between the rafters and the ceiling joists.

up and down, the weight turns the potentiometer shaft, producing the desired change of resistance. Since the elevation will normally be a maximum of 90 degrees (i.e., from horizontal to straight up), we don't even have to worry about exceeding the potentiometer shaft rotation limits. In my elevation system, I simply fastened a large coffee can to the underside of the boom, and mounted the potentiometer and weight inside the can for protection from weather and wind effects. This scheme, while very simple and effective, does have one drawback: As the boom is turning, the weight has a tendency to swing slightly, causing the meter needle to oscillate as well.

As shown in Figure 2, each sensor potentiometer is connected as one arm of a bridge circuit, with the 0-1 mA meter as the position indicator. Typical values for the bridge components are as listed in the figure, but many others will work, and you will probably have to do some "trial and error engineering" anyway to get the meter to deflect full scale as the sensor pot moves. Do this on the bench, before you mount the pots on the rotators!

Although it is possible to use other devices including rotary switches, or even to electronically count the closures of the solenoid control switch, using potentiometers for position sensors has a real advantage if you intend to go all the way to a computer-controlled system: You can read the potentiometers through "joystick" ports, and use software to convert the reading to an antenna

position. (We will explore the concept in Part II of this article.)

#### Mechanical Assembly

Although this article is mostly about controlling rotators, a few words about rotator mounting may be of help when you build your system. If you used an azimuth rotator which allows the rotating mast to pass completely through the rotator housing, you can save some strain on the rotator by mounting it near the bottom of the mast and placing a bearing of some type under the mast bottom. In one such installation, I poured a small block of concrete in the ground, and stuck a three-foot section of mast near the center. The fixed portion of the rotator mounts on that short section. The rotating mast passes through the rotator, with the base of the mast resting on a ball-bearing mount salvaged from a heavy-duty caster assembly with the wheel removed. The bearing "bears" most of the weight of the mast. The concrete block is about a foot away from the wall of the shack; just below the eaves of the shack a support arm extends from the wall, fitting around the rotating mast just tight enough to provide support without clamping the rotation.

Another method, which worked very well, was to cut a hole in the roof of the shack for the mast (and using a rubber vent-pipe boot to prevent leaks). The azimuth rotator mounts on a vertical board between the rafters and the ceiling joists, and the mast rests on a bearing on a platform on top of the joists. (See Photo B.) The rotating mast protrudes through the roof only about six feet, but absolute height is not that significant when the satellites are more than a few degrees above the horizon. In both cases, the elevation rotator is mounted on an aluminum plate (an old rack panel) mounted to the vertical mast with U-bolts. Holes are drilled in the plate to accept the bolts on the elevation rotator which originally clamped the rotator to a vertical mast. You may be able to make out enough details in Photo A to see this scheme, as well as the 2 meter yagi and 70cm helix in my system, and the coffee can which holds the elevation potentiometer and weight. The two antennas are placed so as to balance the weight on the boom, including the counterweight protruding from the rear of the helix. Close attention to balance will go a long way towards preserving the life expectancy of the rotators.

That's it for Part I. We have seen how to control rotators, how to fix the most common problems with non-working rotators, how to get rid of the electromechanical control unit, and how to get electrical position readouts which are much easier to see than the dial on the original control unit. Is it worth the trouble? Maybe not if you only want to have manual control of your antenna position, but if you want to do computerized control and automatic positioning/tracking, the conversions described above are essential. In Part II we will expand the system to one which provides both manual and computer control, and even allows for the use of a joystick as the control device.

# PACKET & COMPUTERS

Jeffrey Sloman N1EWO 75 Herriott Street Franklin IN 46131

#### **More Internet Options**

I think columns on Internet connectivity get more response than any other subject. I have had many requests for some TCP/IP info these haven't been ignored. I am working up to a TCP/IP series, so stand by. In the meantime, here's some information for you Internet junkies out there that I think you will find fascinating.

#### What is the Internet, Anyway?

For the uninitiated among you, here's the scoop. The Internet—note the big "I"—is an enormous network of computers of every description. These computers are located in educational institutions, military installations, commercial enterprises, even hamshacks. These machines—in one way or another—are all connected together using TCP/IP (Transport Control Protocol/Internet Protocol).

TCP/IP—often just called "IP" was developed by DARPA, a Defense Department wing-to make the Internet possible. The idea of the Internet is something similar to the Interstate system. The federal government built the interstate system citing national security issues. How could Washington be expected to defend California without a road to get there? While the need for the Internet was not quite as clear-cut, some way was needed for the educational, military, and research organizations who worked together on defense department projects to share data.

Today, the infrastructure of the Internet is maintained by private, regional companies who sell connections and maintain the complicated "routers" needed to insure that your messages get to their destinations.

#### **How About Ham Radio?**

Hams get involved in at least a couple of ways. First, quite possibly the most common implementation of TCP/IP protocol for the PC was written by a ham—Phil Karns—and bears his call as a name, KA9Q. The Internet uses Ethernet—a networking scheme developed by Xerox at PARQ (their Palo Alto Research Center). Ethernet connections require special hardware, a board called an NIC (Network Interface Card). Each card has its own special "driver" software that understands its hardware and allows oth-

er software to communicate through it. With KA9Q, these drivers are called "Packet Drivers" (no direct relationship to packet radio) and are available in the public domain—making them very popular.

Because these drivers are interchangeable—new hardware, just get a new driver—it is possible to create one for use with an amateur TNC (Terminal Node Controller) running in KISS (Keep it Simple, Stupid) mode. This means that the KA9Q software can be used to run TCP/IP protocol over the air using nearly any modern TNC. This is the heart of TCP/IP amateur operation.

do this, they came up with the idea of "encapsulation." This bit of Internet magic is a little hard to understand. The basic idea is to wrap a TCP/IP frame (data packet) inside another one—encapsulating it. This successfully hides the true origin and destination of the frame, and makes it possible to control which ones will get through to the radios. The term "wormhole" was adopted for this technique, which is very successfully used today.

Wormholes now connect hams in places like Australia, Hawaii, California, Indiana, and even countries in Europe. Practically speaking, this means that I can take a look at a BBS in Melbourne, Australia, from my home in southern Indiana, using a 5 watt handheld. Fun, fun, fun!

#### **Getting Involved**

As I said in the introduction, I

"For the uninitiated among you, here's the scoop. The Internet—note the big "I" is an enormous network of computers of every description."

Ham stations running TCP/IP offer some interesting possibilities. One really big one, not lost for a moment on the hams involved, is the use of the Internet to send data anywhere—or nearly anywhere.

The only problem these hams had—other than malfunctioning keyboards, brought on by the drooling anticipation of actually making this connection—was to insure that FCC regulations were not violated. They had to be sure that access to radio transmitters located at the end of these Internet links were ac-

plan to write a series of columns on getting started in TCP/IP. However, there are at least a couple of ways to get involved with this exciting Internet world without TCP/IP.

First, from the radio side. Thanks to the growing popularity of IP as a way of networking PBBSs (Packet Bulletin Boards Systems), the idea of AX <—> IP gateways is catching on. With these systems, the packet user connects to the PBBS using ordinary AX.25 (packet) protocol, and the PBBS provides access to the Internet functions through a

menu. This is lots of fun.

The WG7J PBBS software seems to be the most popular, so I'll discuss it. First of all, the PBBS will allow the exchange of packet messages just like any PBBS. There is a difference in presentation, though. With a WG7J system, messages are collected into areas, and the area command (abbreviated "a") allows the user to switch among them. The areas are based on topics, like SALE, BARTER, WX, etc. There is also an area created for each user-any messages to you will appear in an area named with your call. This is a much more convenient system to use than the more familiar WØRLI type listing.

Many of the other commands will be familiar or self-explanatory. I will ignore those and concentrate on two Internet options, "finger" and "telnet."

#### Finger

The Internet utility finger is used to query a remote system for information. It has two basic purposes in the Internet world, one is to get information about users and systems—the other to get specific text files offered by systems for the convenience of users.

The first use allows a user to determine if a particular person is a user of, or is known by, a machine. The syntax is simple:

finger N1EWO

would tell you whatever the system you are currently using knows about me.

finger N1EWO@K9IU.AMPR. ORG

would tell you what the PBBS run by the folks at Indiana University in Bloomington knows about me.

The other use is also simple. What you can do with it depends on what the sysop at the system you are fingering wants to offer. For example:

finger weather@iugate
will return the NWS forecast for
central Indiana. This is one of the
ways in which Internet resources
are available.

#### Telnet

The telnet utility is very powerful, if very simple. Basically, it allows you to connect, as a user, to any system willing to have you. For example:

telnet n8imo.ampr.org
will connect me to N8IMO's WG7J
PBBS in Michigan. When you telnet
you will generally be logging into a
UNIX system (or something acting
like a UNIX system). You will be
presented with a prompt:

login:

Use your callsign, then when prompted for a password, try "amateur" (omit the quotes). There are two things to keep in mind. First, UNIX logins accept just about every

?,A,B,C,D,E,F,H,I,IH,IP,J,K,L,M,N,NR,O,P,R,S,T,U,V,W,X,Z # h

#### Usage

H[elp] [<command-name>]

#### Description

The help command will display help for a given command. The help command by itself, displays this particular message. To get help for a specific command, enter "help" followed by a space and then the name of the command you want described. The following commands have help descriptions available for them:

a randore is	21. 01.01111				
area	bye	connect	download	escape	finger
help	info	jheard	kill	list	musers
nodes	operator	ports	read	send	telnet
upload	verbose	xpert	what	zap	

#### Examples

help area (displays a description of the "area" command) h download(displays info about downloading files)

Figure 1, "The help command output for a WG7J system. Note the unusual commands like "finger" and "telnet" used for Internet connections—see the text for more."

character your keyboard can generate as part of the user name and password. If you mistype, a backspace may not clear up the problem. The second thing is that UNIX is case sensitive—that is, it cares about the shift key. Type the call and password in all lowercase. If you do not, the system may not let you in, or it may decide that you want everything in UPPER CASE FOR THE REST OF YOUR SES-SION. This can be very annoying.

Other resources available via telnet are various sorts of "servers." These machines offer information of all sorts which can be very useful. For example:

telnet 141,212,196,79 3000

will connect you to the University of Michigan's "Weather Underground." This is a weather server that provides nearly every text product produced by the National Weather Service, including forecasts and severe weather bulletins. This is a marvelous resource for you "Sky Warn" participants out there.

#### Coming in the Other Way

I told you I'd have some exciting news for Internet junkies! Those of you with landline Internet access can get involved from the other direction. If you have access to Internet telnet, try:

#### telnet K9IU.UCS.INDIANA.EDU

Login with your callsign and the word "amateur" for a password. The first time you log in, you won't be able to do much except leave a message to the sysop (s sysop). Leave a message requesting access, along with the password that you want to use. In a few days, you'll have an account-and "amateur" will no longer work as a password. Once you have access you will be able to telnet onto the amateur IP network and have lots of fun.

There is a lot more to the Internet and ham radio than what you have read here. I hope you choose to explore it. Keep your eye on this column for more information.

#### A Request of Sysops

If you are a sysop of an AX <--> IP gateway, I would love to hear from you so I can let people know that you exist. Send mail to:

jsloman@bix.com with your PBBS info, including your frequency and intended coverage area.

73 de N1EWO.



## OAK HILLS RESEARCH QRP Headquarters

# QRP WATTMETER





- A wattmeter designed specifically for the QRP operator & builder
- Measures forward & reflected power at QRP levels
- . Select from three full scale power levels: 10W, 1W, or 100mW
- Measure power down to 1mW
- Large easy to read 2" meter
- · Low current drain meter circuit uses 9V battery (battery not included)
- · Great for portable use
- Easy to build & align
- Align with a digital voltmeter. Source of RF not required
- Measures (HWD): 4 1/2" x 3 1/2" x 5"
- 100% complete kit (less battery) including cabinet, all components and instructions

CAT #WM-1 \$79.95



8AM to 6PM Mon.-Fri.

EST.

OAK HILLS RESEARCH

20879 Madison Street Big Rapids, MI 49307

Fax: (616) 796-6633 Orders 800-842-3748 Tech. Info (616) 796-0920

CIRCLE 82 ON READER SERVICE CARD

# l'he ears have it!



The R8 is like a breath of fresh air, with its ground-up engineering and up-to-date digital control from the front panel. I am very pleased to see a quality HF receiver of American manufacture that should successfully compete on the world market.

> Bill Clarke 73 Amateur Radio Today

When we introduced the American-made R8 Worldband Communications Receiver, we knew it would be judged by some very discerning ears, experts accustomed to the finest in short-wave listening equipment from around the world. After listening to the world on the

Drake R8 loud and clear, they have delivered a decisive verdict.

They appreciated the R8's sensitivity, clarity, simplicity, and allaround versatility so much that many of them declared the R8 simply the best of its class. High praise, indeed, from very well-traveled ears.

But why take the word of mere



R.L. Drake Company P.O. Box 3006 Miamisburg, OH 45343 U.S.A.



experts? Put the Drake R8 to the test yourself with a 15-day moneyback trial period on factory direct purchases, and let your ears be the judge. If you're not impressed by Drake's quality, performance and ease of operation, all in a receiver costing less than \$1,000.00, return the R8

> Receiver within 15 days, and we'll refund your money in full, less our original shipping charge. To order your R8 factory direct, for more information, or for the dealer nearest you, call 1-800-723-4639 today. We're confident that once you've listened to the R8, your ears will hear of nothing else.

CIRCLE 147 ON READER SERVICE CARD

Number 15 on your Feedback card

Marc I. Leavey, M.D., WA3AJR 6 Jenny Lane Baltimore MD 21208

Every once in awhile, I am reminded that the name of this column is "RTTY Loop," and that, to many of you, putting such a loop together remains a mystery. To that end, I am including, this month, the circuit shown in Figure 1.

#### Oldies but Goodies

Submitted by Bob Roehrig K9EUI, of Batavia, Illinois, is an answer for the ham who is looking for an efficient way to put an older teleprinter on-line. Bob writes that the first section of this circuit (shown in Figure 1) "is a selector magnet driver circuit that I have used for many years on my Model 28 equipment running on 60 mA." The 120 VDC can be obtained from a line isolation transformer and the appropriate diodes and electrolytic capacitors, or else use a pair of back-to-back filament transformers.

"The reason for using around 120 volts is simply that the selector magnets work better. Granted that you can get 60 mA from 24 volts or so . . . with the higher voltage you will have a greater range on the printer's range finder. Using 120 volts and the 2k resistor also provides a simpler means

of obtaining a constant current supply.

"My driver circuit accepts low voltage input (such as an RS-232 source). The marking state does not have to be a negative voltage, but can just go to zero volts. The transistors are wired as a Schmitt trigger to square up the waveform. Q2 must be a high voltage transistor such as an MJE-340 or ECG-157. R4/C4 limit the spike when the switching transistor turns off.

"The second section is the circuit which connects to the keyboard or TD contacts. It is also powered from the 120 volt supply. The output is 10 volts during spacing.

"Many people don't realize that there are two different kinds of selector magnets used in the Model 14 and Model 15 (and Model 19) equipment. The 'pulling' assembly uses roundshaped magnets and the 'holding' type

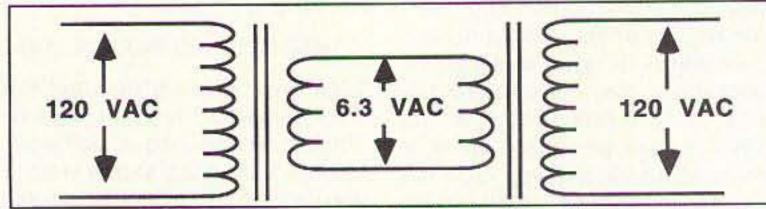


Figure 2: Line Isolation with back-to-back transformers.

assembly uses smaller diameter but slightly longer magnets. These have a square-shaped pole piece as opposed to a round one. The pulling type magnets are always wired in series and are always to be used at 60 mA. The holding types are wired in parallel for 60 mA and series for 20 mA circuits. It is always a good idea to use these at 60 mA. Some of the holding type selector assemblies have a toggle switch near the magnets to switch between the 20 mA and 60 mA configuration.

"There were some military versions of the Model 15 that had some real high resistance magnets. These were intended to be wired directly into the plate circuit of the keyer stage of the tube type terminal units. Normal selector magnet resistance is around 60 ohms each, if I remember correctly."

#### Hot Stuff

Let's deal with this in a little more detail, Bob, as I believe that there are quite a few who remain mystified by the inner workings of a teleprinter. To begin with, Figure 2 deals with that "line isolation" question. You see, if you have noticed, we are dealing with a 120 volt loop supply. But if you have the bright idea to just rectify the line voltage, DON'T! Since one side of the power line is "hot," and one side "ground," you would stand a 50:50

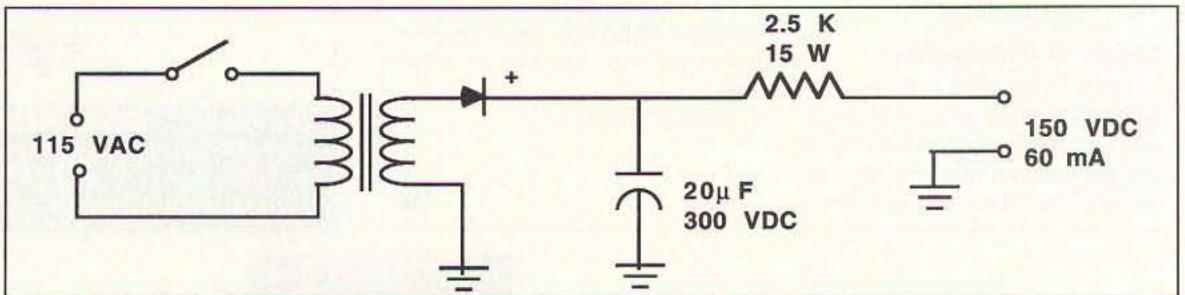


Figure 3: Basic RTTY Loop supply circuit.

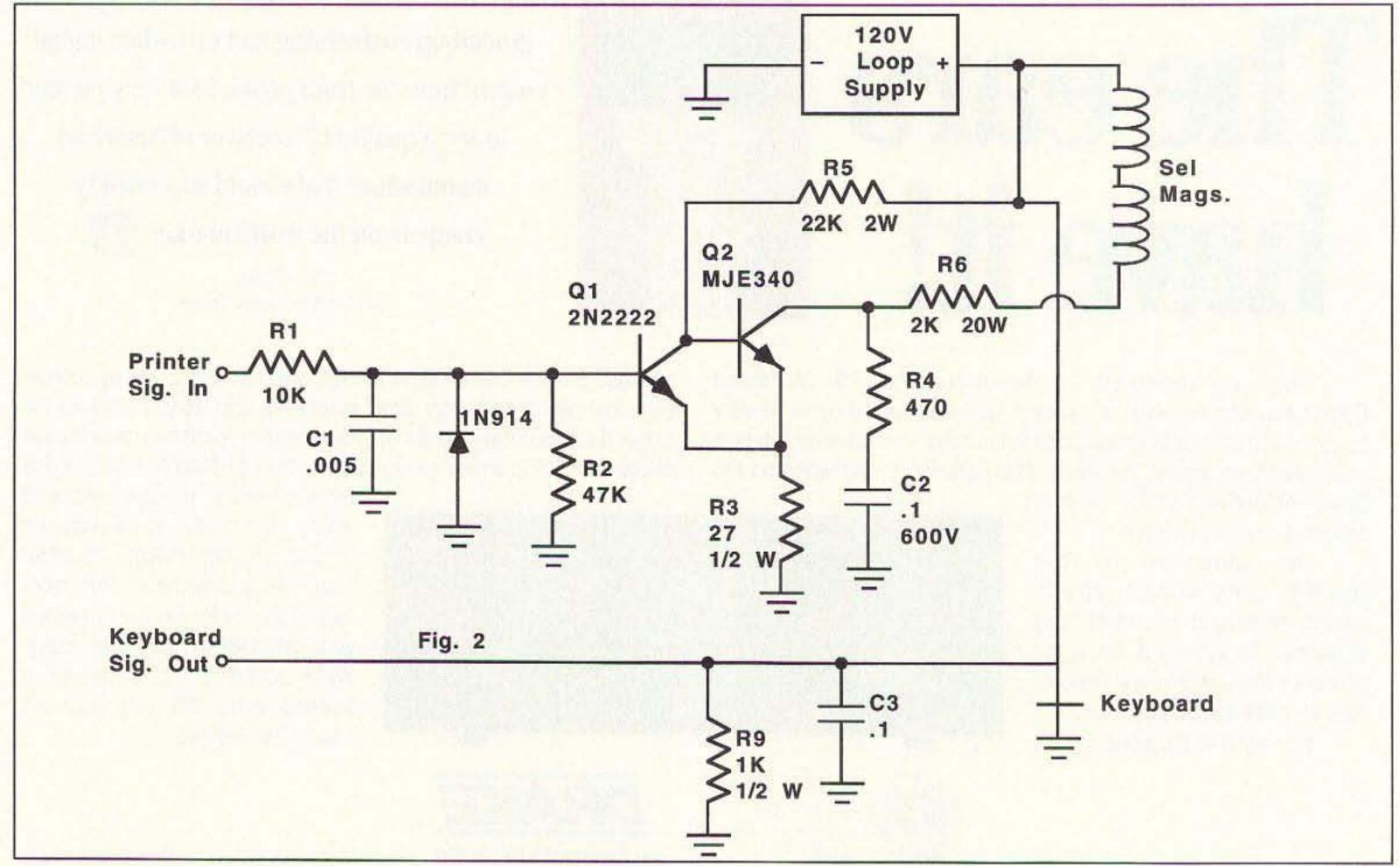


Figure 1: Selector Magnet Driver Circuit.

chance of rendering the chassis of your teleprinter hot, creating a potentially lethal situation.

A line isolation transformer simply isolates you from that situation, without changing the voltage. Connecting the secondaries of two filament transformers to each other, as shown in Figure 2, accomplishes just that goal, at minimal cost.

As for the loop supply itself, it can be as simple or complex as you would like it. Figure 3 is my favorite basic supply. Just a transformer, a diode, and a capacitor are all you need to get basic direct current. The current limiting resistor is needed because of the low resistance of the selector magnets. In the typical Model 15 teleprinter, there are two selector magnets, each with a resistance of 105 ohms. Accessible on terminals 45 and 46 on the side of the machine, they may be connected in either series or parallel. A series circuit, with a total resistance of 210 ohms, is designed for operation at 20 mA, and a parallel circuit, with a combined resistance of about 52 ohms (according to Bob's memory), is for the more common 60 mA loop. Now, if the loop supply delivers 150 volts, and the resistance of the magnets is about 52 ohms, the resultant current would be (remember Ohm's law?) 150/52, about 3 amps! "Burn out those magnets real quick, don't 'cha think?" Therefore, a series resistor is included to limit the current to

the proper 60 mA current. Normally, this is about 2000 to 2500 ohms. It is important to make this a high powered resistor, though, as, for example, with our 150 volts at 60 mA, the wattage will be 150 x 0.06, about 9 watts.


So there you have it, a simple driver for older machines to let you run a teleprinter off a low level signal. Hope this is useful to you, and I look forward to receiving other thoughts on this ever-changing subject.

#### Collect the Whole Set!

Speaking of changing, the latest disk of software is filling up, with more RTTY goodies. Any of the four of the collection can be yours. Just send either a 5.25" or 3.5" disk, \$2 per disk to be filled, and a note telling me which collection you want, along with a selfaddressed, stamped disk mailer, and I'll get it back to you right away. Collections #1, #2, and #4 are RTTY/packet programs; collection #3 is a bunch of archiving and viewing utilities. Just send me a self-addressed stamped envelope if you want a list of what's in each archive collection, if you want to peek first.

I look forward to more mail and comments this month. The summer is here and we can all feel energetic. Drop me a note at the above address, or Email via CompuServe (ppn 75036,2501), Delphi (username MarcWA3AJR) or America Online (screen name MarcWA3AJR).

## AUTOMATIC SIMPLEX REPEATER



#### THE SR-7110 CONNECTS TO ANY TRANS-CEIVER TO MAKE A SIMPLEX REPEATER

 Portable or mobile repeater to increase the range of HTs • Emergency repeater • Test repeater to hear your own signal • Test for skip conditions • Unmanned hidden transmitter • Calling frequency machine

The 7110 has two modes of operation. In the automatic mode the repeater only repeates when there is no reply to a transmission within two seconds. In the continuous mode all transmissions are repeated without delay. The 7110PL has a PL decoder so the frequency can be used without the repeater. SR-7110 \$200.00 SR-7110PL \$275.00



474 CHARLOTTE ST. LONGWOOD, FL 32750 TOLL FREE 800-633-3750

CIRCLE 100 ON READER SERVICE CARD

# here is the next generation Repeater

# MARK 4CR

No other repeaters or controllers match Mark 4 in capability and features. That's why Mark 4 is the performance leader at amateur and commercial repeater sites around the world. Only Mark 4 gives you Message Mastertm real speech • voice readout of received signal strength, deviation, and frequency error • 4-channel receiver voting • clock time announcements and function control • 7-helical filter receiver • extensive phone patch functions. Unlike others, Mark 4 even includes power supply and a handsome cabinet.

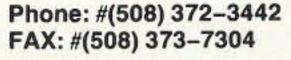
Call or write for specifications on the repeater, controller, and receiver winners.

The only repeaters and controllers with REAL SPEECH!

Create messages just by talking. Speak any phrases or words in any languages or dialect and your own voice is stored instantly in solid-state memory. Perfect for emergency warnings, club news bulletins, and DX alerts. Create unique ID and tail messages, and the ultimate in a real speech user mailbox — only with a Mark 4.



2 meters 220 440



#### MICRO CONTROL SPECIALTIES

Division of Kendecom Inc. 23 Elm Park, Groveland, MA 01834



#### Number 16 on your Feedback card

# HOMING IN

#### Radio Direction Finding

Joe Moell P.E. KØOV P.O. Box 2508 Fullerton CA 92633

#### For T-Hunters Only . . . Not!

As you leaf through ham magazines, you won't find ads for lots of products designed specifically for transmitter hunters. Nevertheless, radio direction finding (RDF) enthusiasts can find many items that are useful on "foxhunts" or "T-hunts", as RDF contests are called.

Often, the sellers of these products don't mention their foxhunting applications. I suspect that's because they are unaware of them! This month, we will look at three offerings that are aimed at the mainstream ham radio market, but are of special interest to T-hunters.

#### World's Lightest Yagi?

Hiking and emergency preparedness, as well as RDF, were on the
minds of Mike Walker KAØVFF and
Al Lowe NØIMW when they developed the Arrow Antenna (Photo A).
This 4-element 2 meter yagi is
rugged, yet very lightweight. It can
be assembled and disassembled
quickly. Elements fit into the aluminum boom or the supplied PVC
pipe carrier for storage and transport.

T-hunters quickly recognized this beam's suitability for mobile RDF. They have been talking it up since construction plans were published in the April 1992 issue of 73 Amateur Radio Today. For example, I recently communicated with hams in Montreal and Memphis who use arrow designs on their local hunts. Many RDFers have duplicated the

antenna from the magazine article, while others have purchased theirs ready-made from the Arrow Antenna company.

KAØVFF has stepped aside, leaving NØIMW as the sole proprietor of Arrow Antenna. Al and his family are churning out yagis and doing a brisk business at hamfests and via mail order. "I've been selling a lot of them to hams on the front range here in Colorado," he says. "Search and rescue is using them, and so are some balloon trackers."

Al and Mike cleverly picked lightweight aluminum arrow shafts for their beam elements. At about 1-1/4 pounds, the Arrow Antenna is much easier to turn at low vehicle speeds than my PVC-pipe stiff-wire T-hunt quad. I was surprised when I compared Arrow shafts to the usual hollow aluminum antenna tubing. An Arrow element of the same outside diameter and length weighs only half as much as a tubing element!

Masts and associated hardware are not supplied by Arrow Antenna. Al says a metal mast does not impair the beam pattern, but I used thick-walled PVC pipe for my mobile tests. I mounted a U-bolt permanently to the mast and drilled two pairs of holes in the boom at the center of gravity. This allowed me to change the yagi quickly between horizontal and vertical polarization without affecting my mast pointer alignment. Some T-hunters have designed 90-degree hinges for instant polarization change.

In my RDF tests, the Arrow Antenna had slightly higher gain than my regular 4-element quad. Its

front-to-side and front-to-back pattern was excellent. Good SWR was obtainable across the entire 2 meter band.

For close-in hunting on foot, Al suggests reconfiguring the antenna by removing the front director and swapping positions of the other director and reflector on the boom. This gives you a 3-element beam with a 15-inch mast handle in the rear for easy carrying.

Despite its light weight, this yagi withstands the rigors of mobile fox-hunting well. Parts and workmanship of NØIMW's antennas are guaranteed for one year. Al says, "In my T-hunting experience with tree limbs and street signs, the only damage has been to bend the 8-32 studs that attach the elements. These can be easily straightened or replaced to finish the hunt." Replacement threaded rod is readily available around the country.

#### RF by the Numbers

A field strength meter (FSM) is a simple untuned receiver that visually indicates the relative strength of the surrounding RF field. Hams most frequently use FSMs to compare the gain and directivity of antennas, and to tune/adjust antenna matching networks.

T-hunters use FSMs for close-in RDF when the fox's signal overpowers sensitive portable receivers such as handie-talkies and scanners. Probing on foot with a FSM is called "sniffing."

Inexpensive unamplified FSMs require 50,000 microvolts or more of RF input for usable indications, making them unsuitable for sniffing except when the transmitter is inches away. Amplified sniffers have more sensitivity, but some have limited meter range or touchy zeroing adjustments.

I.C. Engineering has just introduced a DC-to-microwave FSM with digital readout. The "I.C." in the company name isn't short for "integrated circuits." It stands for Ismael Charnabroda KD6TU, the company's owner. Ismael, a former aerospace engineer turned entrepreneur, is enthusiastic about his product.

The Digi-Field (Photo B) is a rugged plastic box 4-3/8" x 3-1/4" x 1-3/4" with an SO-239 antenna connector on top. An 18-1/4" telescoping whip antenna is also supplied.

The 1/2" high 3-1/2 digit liquid crystal display is ideal for antenna pattern checks. Set the unit on a fence or ladder several wavelengths away from the transmitting antenna under test and watch the readings on this FSM with binoculars as you tune and tweak the antenna or transmitter.

Battery life won't be a problem with the Digi-Field. It draws only 2 milliamperes, so its 9V alkaline battery will last hundreds of hours. An indicator tells you when the battery drops to 8V, but in my tests the accuracy was not affected until the voltage got down to below 4V.

With only one control (the on-off switch), operation of the Digi-Field is straightforward. KD6TU doesn't provide a detailed instruction manual, but he offers technical assistance by phone to buyers.

The original Digi-Field ("A" model) and its telescoping antenna will detect a 1-watt 2 meter handheld with "duckie" antenna at 65 feet. Overrange occurs at about two feet from the HT. The new "B" model is more sensitive, overranging at 25 feet.

Because the Digi-Field has an unshielded case, body capacitance affects readings. To avoid this, mount the unit to your sniffing antenna mast instead of holding it in your hands. Avoid touching the coax connector when sniffing, as the reading will be affected.




Photo A. The Arrow 2 Meter Yagi Model 144-4 has a suggested retail price of \$89.00 and is available from Arrow Antenna, 1461 Peacock Pl., Loveland CO 80537; (303) 663-5485. The latest model features caps on element ends for safety, instead of the sharp points shown here.

No sensitivity control is provided. You can shorten the antenna or add external attenuation to reduce the meter reading. However, the Digi-Field's internal wiring can pick up RF, so close-up measurements of powerful T's may not be possible, even with the whip antenna collapsed or removed. With the antenna disconnected, the 1 watt rig overranged the B model at 6 inches.

Digi-Field responds to RF from low frequencies well into the microwave spectrum. Full sensitivity is available to 1000 MHz, and reduced sensitivity continues to 12 GHz. While this is generally useful, it means that strong ambient RF fields can mask the signal you're looking for. You don't have to be at




Photo B. The Digi-Field Model A and B Field Strength Meters have a suggested retail price of \$119.95 and are available from I.C. Engineering, 16350 Ventura Blvd., Suite 125, Encino CA 91436;(818) 345-1692 (Tech. Info.), (800) 343-5358 (Orders).

a communications site to have high RF fields. When I held the B model over my head in the center of a large suburban park in Fullerton, California, the indication went to half scale, even though I was blocks away from the nearest transmitting antenna.

The detector output jack on the side of the Digi-Field can be hooked to an audio amplifier and speaker or phones to give you an idea of what is being received. Only amplitude modulation can be detected in this way; you cannot copy FM signals. The jack will not drive an earphone directly, and the wiring to your amplifier can cause additional unwanted signal pickup.

As with all FSMs, Digi-Field measurements are relative, not absolute. The digital readings are not in dBm, milliwatts, microvolts, or any other units. KD6TU will provide typical power-versus-readout graphs on request. You can perform your own crude calibrations with a laboratory signal generator, but your indications will vary with frequency, temperature, and source impedance. For foxhunt sniffing, all we care about is relative strength, so this is of little concern.

#### Lilliputian ID-er

Engineers at Communications Specialists weren't thinking of the RDF market when they designed the ID-8, a miniature CW identifier. But Mike Wolfe N9CHQ, who purchased one of the first units, was quick to see its T-hunt possibilities. He wrote to me on CompuServe that an ID-8 is the brains of a fox transmitter he built to put on hunts for the North Shore Radio Club in Highland Park, Illinois.

The ID-8 is a tiny circuit board (1-7/8" x 1-1/8") with a surface-mounted 6805 microprocessor, EEPROM, and voltage regulator. Hook it to a transmitter and it will generate CW identification at programmed intervals, either by keying the carrier or by providing a keyed sine wave tone to the modulator.




Photo C. The ID-8 identifier board and keypad has a suggested retail price of \$89.95 and is available from Communications Specialists, Inc., 426 Taft Ave., Orange CA 92665; (800) 854-0547; (714) 998-3021.

The ID-8 can send up to eight separate CW messages. The eight messages can be played successively to form one long message of up to 216 characters. Messages are entered with a supplied 12-button keypad (Photo C), which is plugged into the ID-8. With this keypad, you also instruct the IDer how fast to send the CW (1 to 99 WPM) and how often to send the message (continuously, by external command, or spaced up to the 10-minute FCC limit).

There are several other programmable parameters including tone frequency and dead-carrier delay time before the message. When programming is completed, parameter and message data is stored in the EEPROM. You can then remove the keypad until you need to change callsign or timing for another hunt.

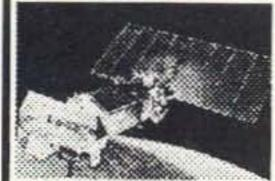
The ID-8 needs only 6 milliamperes from a 6 to 20 volt DC source. A 9V transistor radio battery will power it for days. Comm-Spec says it's immune to thermal variations and RF fields. The operating temperature range is -30 to +65 degrees Celsius.

N9CHQ was quite pleased with the ID-8 as a fox controller. Though it lacks the distinctive tone patterns of the foxboxes discussed previously in this column, it was just right for his club's on-foot beginners hunts. "What I like about the unit is that I can program the ID and timing in the field," he wrote. "Normally I use 25% duty cycle, 15 seconds on, 45 seconds off. I program in the ID and then adjust the code speed so that it lasts for 15 seconds including a short delay on keyup. I then set the off time.

"Once it is programmed," he adds, "I connect a 3-conductor cable to the transmitting HT. I turn on the unit and it runs by itself. The unit's timer appears to be very stable. During the hunts in which we have used it I have not noticed any drifting in the timing circuit. It really works beautifully, and does not need any shielding."

From my standpoint, the main appeal of the ID-8 is its size. An IDer and keyer this small seems perfect to go with the subminiature VHF transmitter described in the May 1993 "Homing In." KB6TTS and I are designing an FM modulator and interface to connect these two boards. With luck, we will have tested circuits for you next month.

#### SPY ON THE EARTH



See live on your PC what satellites in orbit see

Learn how you can benefit greatly from this exciting new technology. Send \$39 check or M.O. (\$45 air, \$50 overseas) for our fantastic 12 diskette set of professional quality copyrighted programs (IBM type) that does satellite tracking, image acquisition, image processing, 3-D projections and more. Direct reception from the satellites guaranteed worldwide without a satellite dish. Schematics included for interface. For FREE information log-on to our bulletin board anytime at: (718) 740-3911.

VANGUARD Electronic Labs Dept. A, 196-23 Jamaica Ave. Hollis, NY 11423 Tel.718-468-2720

## ROANOAK DOPPLER DF

At last there is a P.C. board to build the famous Roanoak Doppler Direction Finder. Good for locating interference! Ready to assemble board and components. . .\$87.50


"Transmitter Hunting"
TAB Books 323 ppg. . .\$19.95

(The calibration procedure for this unit can only be found in this book.)

California residents add 7.75% sales tax.

Douglas RF Devices, P.O.Box 246925 Sacramento, CA 95824-6925, (916)688-5647

CIRCLE 231 ON READER SERVICE CARD



# HAMS WITH CLASS

Carole Perry WB2MGP
Media Mentors, Inc.
P.O. Box 131646
Staten Island NY 10313-0006

#### **Dayton '93 Youth Forum**

It's always an auspicious occasion when grown-ups get together to honor the achievements of children. Certainly, the young adults who showcased their achievements at the '93 Dayton Hamvention Youth Forum deserved the spotlight. It was an honor to moderate a forum with such talented children from across the country.

Our first speaker was Rusty Smith KD4GLC, who is 17 years old and is an Assistant Section Manager in Kentucky for the ARRL. His main responsibility is to recruit young people into ham radio. Rusty is interested in DX-ing and contesting. He told us that his goal was to lead the state of Kentucky in the Novice Roundup using CW only. He succeeded, and said that this event was the most fun he has had so far as a ham radio operator.

Barry Kennedy N2PNG is 16 years old and comes from New Hampshire, where he attends the Dublin School. Barry is active in recruiting young people and has done some teaching at Crotched Mountain School. This is a rehabilitation facility that has had some extraordinary results with their young people through the use of amateur radio classes.

I would never run a youth forum without at least one member of the distaff side. Shauna Richards N7NGT is a bright, pretty 17-year-old young lady from Rock Springs, Wyoming. Shauna was the first teenage girl in Wyoming to earn a ham license. That was on 8/8/88. In 1990 she earned 1st and 3rd place at the district and state science fairs as a freshman in the senior engineering division. Her winning science project was on five modified 2 meter antennas that would function well even if trapped under a collapsed

one which fell in the 1989 San Francisco earthquake. Then, in 1991, she received the Hiram Percy Maxum Memorial Award.

years old and lives in San Anselmo, California. He captivated the audience with his eloquence and confident manner in front of such a large group. Matt spoke about how much he enjoys CW. He also enjoys working 2 meter FM with his hand-held radio. Matt says, "There is nothing like working the world on a few dots and dashes on a cold winter night. I have talked with hams in 60 countries using these "crazy beeps." Matthew got a terrific reaction from the young people in the audience.

Eric Permut KBØKQF is a 12-yearold from Boulder, Colorado. I first heard about Eric from Rip and Ellie Van Winkle, who run license classes in Boulder. The Boulder Amateur Radio Club sponsors "BARC Jr." for young people. Eric is vice president of that club. He also handles net control for the junior hams' net on a local 2 meter repeater. Eric successfully wrote a grant application for his school to buy ham radio equipment. The young man regularly operates bicycle mobile and has constructed an innovative J-pole antenna for his bike. He brought the antenna to the youth forum to show everyone, along with a display of photos of the BARC Jr. club members.

Mike Placco KB8LCC is a 16-yearold from Milford, Michigan. Mike was a
shortwave listener first before he became a ham. He has held the position
of secretary of the Milford Amateur
Radio Club. Mike enjoys HF, CW, and
contesting. He enjoys helping his
teacher with the radio club at the local
high school. I was pleased to learn
that many of these young amateurs
contribute to recruiting and helping
programs too.

Ten-year-old Luke Ward K04IQ is from Alexandria, Virginia. The audi-





Photo A. When these three visit a hamfest, it looks more like a round-up at the OK Corral! Pictured are Cody KB5WYJ, Casey KB5UE, and dad Marty Haley AB5GU at the Dayton Youth Forum.

ence members were visibly excited when they learned that Luke has earned his Advanced license. In fact, Luke holds Novice classes for third graders. He gave a "professional" presentation with the overhead projector, showing graphs that gave statistics about children of hams becoming licensed. He helped found the Springfield Estates Elementary School Amateur Radio Club which has as one of its purposes: To provide a vehicle whereby parents, students, and teachers can share common interests and work toward common goals.

Casey Haley KB5UE and his brother Cody KB5WYJ are 8 and 10 years old respectively (see photo). Casey has a General license and Cody a Tech Plus. These two youngsters from Houston, Texas captivated the audience with their ability to communicate what they love about amateur radio. They both were introduced to the hobby by their Dad, Marty AB5GU, and Mom, Wende KB5TNU. The boys enjoy packet and CW. I've invited the Haleys to join me in June at the Texas HamCom in Arlington.

It's always a personal pleasure for me to work with youngsters from all across the country at various youth forums. This time, I was especially honored to meet and help feature such talented and eloquent young adults. I invite everyone to attend the youth forum in Texas. Come and see the best that our hobby has to offer. Come and see the future of amateur radio! By the way, Yaesu has donated a 2 meter HT to be given to a very lucky youngster at the forum. See you there!



12 GHz. "DIGI-FIELD" can be used as a sniffer for 60 cycle noise sources, as well as intensity detector of microwave oven leakage. With visual clear reading, you can make your own calibration. Use for radiation gain/loss measurements, antenna patterns, polarization, adjustments, helps to detect TVI, portable phones, car alarm transmitters, etc. Designed to be used with its own telescopic antennna or external antenna with PL 259 connector. Detector output connector for AM. "DIGI-FIELD" has a 3 1/2 LCD display with (9V) low battery indicator. Available in the normal model "A" or the NEW ultra sensitive model "B". For only \$119.95 this could be the answer and the solution to your RF.problems. IC ENGINEERING LC. ENCINEERING DIGIFIELD 16350 Ventura Blvd., Suite 125, Encino, CA 91436 METER METER Info Phone: 818-345-1692 Fax: 818-345-0517 800-FIELD-58 Orders Only: 1-800-343-5358

NO MORE GUESSING WITH ANTENNA COMPARISON PERFORMANCE. The

New "DIGI-FIELD" instrument has an extraordinary frequency response, DC to

# MAKE RADIO FUN AGAIN!

## EPEATER MAPS REPEATER MAPBOOK



2M MAP NOW FULL COLOR!

QUICK-N-EASY REPEATER MAP to find the repeater you are looking for! QUALITY laminated plastic card with map of your (California residents specify North or South CA) front and other bands on the back. Because laminated, it's tough and rugged. YOU'LL LOVE IT!

INCLUDES: 144 MHz 220 MHz 440 MHz 900 MHz 1.2 GHz ORDER 3 CARDS FOR JUST \$10

15800 NW 31st Ct. Dept G

Vancouver, WA 98685-1619

(206) 573-0910 Phone/FAX

Dealer Inquiries Welcome

NEW! INCLUDES: 10M, 2M 900 MHz

Our quality Repeater Maps are now available in book form! That's right. with 2m repeaters on the our new book includes all U.S. States, all Canadian Provinces. Mexico, Central America and the Carribbean! Maps show city location, repeaters, highways, ham dealers, and tourist information! PERFECT FOR TRAVEL! More than 175 pages! ORDER TODAY! \$9.95

Great

#### RADIO/TECH MODIFICATION

Books (Vol. 5A or 5B) 5A for Kenwood, Icom, Scanners 5B for Alinco, Standard, Yaesu, \$19.95

CB, and others.

#### **QSL CARD** HOLDERS

Display your QSL cards with pride! Plastic card hangers protect your Each pack cards. contains two holders. Each holder displays 20 cards. Pk.

#### experienced listeners ORDER TODAY! \$9.95 CATALOG \$2

New book includes

everything you need

to know to have fun

with shortwave radio!

beginners and also

book

REFUNDED WITH PURCHASE CARD ORDERS ADD 50¢ SHIPPING

**BOOK ORDERS** ADD \$3.00 SHIPPING

CIRCLE 33 ON READER SERVICE CARD

# the Commodore User

ART-1: A complete interface system for send and receive on CW, RTTY (Baudot & ASCII) and AMTOR, for use with the Commodore 64/128 computer. Operating program on disk included.

SWL: A receive only cartridge for CW, RTTY

(Baudot & ASCII) for use with Commodore 64/

128. Operating program in ROM.

\$199.00

\$69.95

AIR-1: A complete interface system for send and receive on CW, RTTY (Baudot & ASCII) and AMTOR, for use with Commodore VIC-20. Operating program in ROM.

\$99.95

**Amateur Software** 

and Hardware for



AIRDISK: An AIR-1 type operating program for use with your interface hardware. Both VIC-20 and C64/128 programs on one disk. \$39.95

AIR-ROM: Cartridge version of AIRDISK for C64/128 only.

\$59.95



MORSE COACH: A complete teaching and testing program for learning the Morse code in a cartridge.

For C64 or C128. VEC SPECIAL

\$49.95 \$39.95

ELECTRONICS GANDG OF MARYLAND

8524 DAKOTA DRIVE, GAITHERSBURG, MD 20877

VISA

(301) 258-7373




CIRCLE 169 ON READER SERVICE CARD

# NEW DSP AUDIO PROCESSOR

# From JPS

The new NRF-7 is a medium priced DSP product which provides great flexibility in audio processing. Modes available include atmospheric (white) noise reduction through adaptive peaking; spectral multi-tone notch filtering; notch & peak combined; wide (2100 Hz) and narrow (1500 Hz) SSB filters, with and without spectral notch; wide (500 Hz) and narrow (200 Hz) CW filters with selectable center frequency; and a 500 Hz wide



NRF-7

Only: \$249.95

DATA filter centered at 2200 Hz. All filters all operate in real time, so they can be used for Break-in CW, AMTOR, PACTOR and ARQ modes. Note: noise reduction by adaptive peaking reduces noise by dynamically reducing the bandwidth and is not effective against impulse-type noise. Only the NIR-10 uses spectral subtraction to eliminate impulse noises as well as atmospheric noise, while retaining the full audio bandwidth.

The NIR-10, the standard in DSP Noise Reduction, still only \$349.95. For eliminating carriers & other tones, the NF-60, still only \$149.95.



JPS Communications, Inc. P.O. Box 97757 Raleigh, NC 27624

**TOLL FREE ORDER LINE 1-800-533-3819** Technical Info 1-919-790-1048 FAX 1-919-790-1456

#### Low Power Operation

Michael Bryce WB8VGE 2225 Mayflower NW Massillon, OH 44646

## Fixing an Argonaut 509 (Continued)

Now that I've made a complete fool of myself with the Argonaut, it's time to get down and get serious! It's also time to break out the test gear and the soldering iron, along with the manual.

Since we have verified that the Argonaut is producing 2 watts RF output, the next step is to be sure the transmitter is producing power on all bands. A quick check with the wattmeter proved all bands were producing RF. Since the problem had to be in the metering circuit, that's where I started to look.

#### The Metering Circuit

The metering circuit is contained on one PC board mounted to a switch shaft. You must remove the PA module to get to the SWR board. This board is not removable by unplugging it from a socket. There are many wires coming out of the board, and each is soldered in place. There is enough slack in the wires to allow the board to be moved

from its cubbyhole out into the open. To do this, remove the two nuts from the switch shaft holding the board to the switch. Be careful—they are very small and are easy to drop inside the radio.

After you have the two nuts removed, notice there are several washers and spacers on the studs. Carefully
remove these and lay them aside. Now,
pull the PC board back out from the
shaft. After the PC board has cleared
the shaft, you can pull it up slightly. If
you can't move the board, don't pull it
or force it to move. Doing so will break
off a wire.

Since there is no indication of forward RF, then the most likely suspect would be a diode in the RF pickup sensor. In fact, the diode must be the one used to read forward power. The schematic shows this to be diode D1. It's a 1N32A type germanium diode.

Not being one to check diodes, I simply replaced it with a new diode. Don't use a 1N914 silicon diode! You'll not get the desired results if you do. You must use a germanium diode. If you can't find a 1N32A, then try a 1N60. Radio Shack sells a pack of 1N32A diodes for about two bucks.

After the new diode had been installed, I installed the PC board back inside the rig. You simply reverse the removal procedure. When tightening up the nuts on the switch shaft, don't get too carried away or you'll end up stripping out the threads and then you'll be in real deep dung! Finger-tighten them and then give them one full turn more.

Power up, and with the output of the rig into a dummy load, hit the tune position. Whoa! Works just like downtown! After all that messing around, to find out the problem was just a 10-cent diode takes it toll on the old self-confidence. Oh, well: One down and one (dead Argonaut) to go.

#### **Another Argonaut Bites the Dust**

This Argonaut is mine. I cooked it trying to find out what was wrong with the first one. Now, since I know the trouble was only a diode, what did I do to cook the other one? It's apparent the boards must be working correctly, but then again, look what happened the last time I assumed!

Since my Argonaut won't go into transmit, the likely spot to look for trouble would be the control board. The control board tells the other circuit board what to do and when to do it.

The control board is mounted on the top half of the Argonaut and almost directly over the meter and drive controls. It's a plug-in board with several trimmers mounted on it.

Since the control board does all the T/R switching, voltage checks on the "T" and "R" lines revealed that the "T" line was not going to +12 volts when the Argonaut was keyed. It then became a simple matter to follow the voltages as the key line was closed. After a few minutes of looking and checking, it became obvious the MPSU01 did not turn on and off as it should. Looking closer at the board and the transistor, it became quite clear why-the center lead of the transistor had broken off right at the component's base. You had to hold the board just right to see the broken lead on the transistor's body. It must have broken off while swapping control boards from one rig to the other.

Now, you can't just go down to the local Radio Shack store and get one of these critters, so a call to Ten-Tec provided me with the replacement part. In a few days they came in and within a matter of minutes the Argonaut came back to life.

#### **Touch That Dial!**

If you have to order parts from Ten-Tec, always include a dial cord kit. You can always use it yourself or give it to someone else who can use one. They're not too hard to install, but it does require a complete strip-down of the Argonaut. If you have to remove the end panels you may as well replace the dial cord while you're at it.

To get more life out of the dial cord



#### Space to virtually every ham through:

Higher power transmitters

Higher gain antennas

Three axis stabilization

#### More bands:

Downlinks on 10 Meters, 2 Meters; 70, 13, 5 and 3 Cm. Uplinks on 70, 23 and 5 Cm.

#### **Higher Orbit:**

48,000 km. (29,000 mile), 16 hour orbit for increased coverage and visibility for many hours each day.

#### PHASE 3D NEEDS YOUR HELP!

A contribution of just a few dollars from EVERY active amateur will insure that this new marvel gets into orbit.

#### MAKE YOUR CONTRIBUTION TODAY!

You are also invited to join AMSAT and receive the AMSAT Journal so that you too, can follow the progress of Phase 3D and other exciting amateur satellite activities. Dues are just \$30 annually in the U.S. and \$36 in Canada and Mexico – \$45 elsewhere.



P.O. Box 27 Washington, D,C. 20044 (301) 589-6062 Fax: (301) 608-3410

CIRCLE 110 ON READER SERVICE CARD

# Why buy a TNC? PCHFFAX+PCSWL\$179.00

### SPECIAL COMBINATION OFFER

For a limited time, if you order PC HF FAX \$99 (see our other ad in this issue), you can add our new and improved PC SWL 3.0 for \$80.00 instead of our regular low price of \$99.00.

PC SWL contains the hardware, software, instructions and frequency lists needed to allow you to receive a vast variety of digital broadcasts transmitted over shortwave radio. All you need is any IBM PC or compatible computer and an SSB shortwave receiver. The product consists of:

Demodulator Digital Signal Processing Software 200 Page Tutorial Reference Manual World wide Utility Frequency List

PC SWL automatically decodes Morse code, RTTY, AMTOR, SITOR, NAVTEX and ASCII.

PC SWL lets you tune in on world press services meteorological broadcasts, ham radio operators, coastal shore stations, aviation telex and much more digital action on the shortwave bands. Why pay for another expensive box when a simple interface and your PC can do the job?

ADVANCED FEATURES:

Tuning Oscilloscope
Digital Waveform Presentations
Auto Calibration and Code Recognition
Continuously Tunable Filter Frequencies
Variable Shift
Adjustable CW Filter Sensitivity
Unattended Capture and Printing
Integrated Text Editor
Integrated Log and Database
Shell to DOS applications

Seamless Integration with PC HF Facsimile
Call or write for our complete catalog of products.
Visa & MasterCard welcome.

Software Systems Consulting 615 S. El Camino Real, San Clemente, CA 92672 Tel:(714)498-5784 Fax:(714)498-0568

CIRCLE 244 ON READER SERVICE CARD



Photo A: The Ten-Tec Argonaut 509.

when you're not using the rig, move the pointer all the way down to the low end of the dial. This removes nearly all the tension from the elastic cord, extending its life. As you move the pointer closer to the meter, you increase the pull on the elastic, thus weakening it. After awhile, when you move the pointer down to the low end of the band, the pointer will sag down into the window. At this point you'll have to restring the dial with new elastic cord.

If you made it to Dayton this year

and did not get sick from the rain and cold weather, you probably were feeling well enough to pick up a used Argonaut. If you did, and you're still hoping that someday the other guy will send you the manual, you're in luck. You can get a complete manual for just about all the Ten-Tec rigs by calling their service department. You'll get a photocopy of the manual for about \$20. Expensive, yes, but really worth the money when the Argonaut goes down.

#### A Sneak Preview

Dayton also provided a showcase for Ten-Tec to show off their new "Scout" transceiver. I'll have a full review in a coming "QRP" column, but here are some of the highlights of the Scout.

It's born as a monoband rig. You can change bands by swapping out a front panel plug-in module. The Scout will cover all the ham bands, including the WARC bands. Each band module costs \$25. You get the band of your choice

with the purchase of the rig. The band modules are about as long as a pack of cigarettes and about half as wide. The Scout will operate CW using the famous Ten-Tec QSK system, and of course it will cover SSB, too. Power output is 50 watts. Input power is rated at 100 watts. A QRP version of the Scout will be available down the road. The price will be about \$50 less than the QRO version. You can turn down the power of the QRO version by adjusting the ALC control. Of course, the efficiency goes in the dumper, but you'll be able to operate QRP levels with the 50 watt version if you so desire. Current at full transmit output would be close to 9 amps. This current requirement can easily be met through the lighter plug in your auto. The CPU will demand up to 1 amp sitting there. I'll have a full rundown of the current demands when I get the unit in to do the full review. A small 10 amp power supply will be available as an option for the Scout. The Scout features a very easy-to-read LED display. I don't yet know if you can turn off the display.

QRM fighting controls include the adjustable Jones filter and an RIT control. There is an optional noise blanker to combat impulse-type noise. There is a built-in keyer included, too. A nicesized combination S-meter and RF output meter round out the features of the Scout. First impression? Looks like a winner!

PROFESSIONAL

#### MOBILE ANTENNA HF SSB ANTENNA HIGH PERFORMANCE

For vehicles, small boats or as an emergency antenna. Supplied with stainless ratchet mount, heavy duty encapsulated stainless spring and all installation items. Including high voltage feed through insulators and wire for operation up to 10KV at 1.8 MHz.

> HIGH RADIATING PERFORMANCE 1.8-30 MHZ RANGE 4 to 12 DB GAIN

(compared to a 9 ft whip) 9 ft. long (2 pcs.) \$495.00\*

> Requires antenna coupler (SG-230 Smartuner or similar)

SGC, Inc., Box 3526 Bellevue, WA 98009 USA Tel: 206-746-6310

Fax: 206-746-6384

\*Shipping charges by UPS ground included Visa & Master card accepted

# DSP NOISE FILTER

**LOW COST - \$149** 

Available Now!

#### Reduce noise and interference


- Automatic noise filter for voice

### Eliminate heterodynes

- Multi-tone automatic notch filter

### Razor-sharp audio filters

- 1.8, 2.4 & 3.1 kHz voice bandpass
- 100, 200 & 500 Hz CW bandpass



\$149

Model DSP-9

Simultaneously reduce noise, kill heterodynes, and filter QRM. Digital Signal Processing (DSP) technology provides unmatched performance in reducing noise and interference. Simply connect between your radio and loudspeaker. Enjoy cleaner, quieter speech and CW. Money-back guarantee!

Ask about our advanced model DSP-59 with over 300 filter combinations.

ORDER TODAY! Factory assembled - high quality. <u>Timewave Technology Inc.</u>

2401 Pilot Knob Road, St. Paul, MN 55120

612-452-5939 FAX 612-452-4571

VISA/MC

CIRCLE 154 ON READER SERVICE CARD

#### Ham Television

Bill Brown WB8ELK c/o 73 Magazine 70 Route 202 North Peterborough NH 03458

## The W9TE Crossband ATV Repeater

I've been asked many times about the pitfalls and obstacles that need to be surmounted in order to successfully build an ATV repeater. This month I'd like to offer you the story of how members of the Fort Wayne Radio Club solved both the technical and political problems involved in installing a very effective ATV repeater, as described by Jim Pliett K9OMA. The following is his account.

#### Finding a Site

I (K9OMA) am an active ATVer with a few years experience operating simplex. I became intrigued with the idea of building an ATV repeater in the Fort Wayne area after seeing the Indianapolis ATV repeater in operation while attending meetings of the Indiana UHF club.

One day, while driving to work, I saw an empty tower at the Indiana/Purdue campus and wondered if there was any possibility of installing our ATV antennas on it. It was located right in the middle of the Fort Wayne amateur radio community and was nearly 170 feet tall.

Now, how does one deal with the politics of a state-funded community college to obtain permission for a repeater site? Lucky for us, one of our club members worked at the college




Photo B. Two Alford slot antennas (one for 439.25 and one for 910.25 MHz) are stacked on top of each other and side-mounted on the tower. Birds just love it! (Photo by Jim Pliett K9OMA).

and helped us gain a favorable position with the college board. Meanwhile, we set out writing letters to the National Weather Service and the Director of Emergency Preparedness describing how an ATV repeater could aid the community in the event of a disaster or emergency. We obtained letters of support from these organizations and presented them to the college board. After a few months of anxious waiting we not only obtained permission to use the tower but they provided us with an equipment room to boot!

We presented the idea of the ATV repeater to the members of the Fort Wayne Radio Club. We weren't sure we could sell the concept to a club that already supported two VHF repeaters and one UHF repeater, as well as sponsoring a large Field Day effort. However, since the club was recently solvent thanks to their last two successful hamfests (and probably thanks also to a few members who just wanted to end the meeting), the motion to fund the project was passed. Our first ATV repeater was getting closer to a reality!

#### **Building the Repeater**

Fortunately for us, Bruce WB8UGV had moved to the area from Dayton, Ohio. Bruce had a lot of experience with ATV repeater design since he built most of the original Dayton ATV repeater. We formed the repeater technical committee and started kicking around ideas. We have plenty of UHF voice repeaters in the area and a number of accomplished EME operators (K9KFR and AF9Y). Keeping in mind that we were the "new kids on the block" (along with Bruce's blood-curdling tales of in-band repeater problems on 440 MHz), we decided to go crossband with a 439.25 MHz input (lower vestigial sideband).

Now, did we want to go with an output on 1.2 GHz or 900 MHz? The 1.2 GHz band always seemed to be a good band, equipment was available, and the band was not threatened with extinction. However, could enough interest be generated to inspire lots of hams to go out and buy downconverters for that frequency to watch ATV? Probably not too many. A few visits to the local K-Mart and Wal-Mart stores provided us with an economical solution. The Gemini "Rabbit" wireless video system operated on the 900 MHz band and was available for under \$50 (some stores sell just the receiver for substantially less). Not only do you get a high quality downconverter, but a transmitter is included as well. With the wide availability of these inexpensive units we decided to go with a repeater output on 910.25 MHz [Ed. Note: Next month's column will describe how to install external antenna connectors on these units and tweak them up for best results.]



Photo A. The W9TE ATV repeater was on display at the Summit City hamfest just before final installation. (Photo by Jim Pliett K9OMA. The photographer can be seen on the TV monitor.)

#### The Antenna System

Although vertical antennas are easy to obtain or build, we opted for horizontal polarization on both bands for added isolation from all of the nearby UHF repeaters that use vertical polarization and the services in the 900 MHz band that are also vertical.

Adolph WA9WTJ was given the task of designing and building a pair of horizontal omni-directional antennas (one for each band). Adolph decided to go with an Alford slot design, which allowed the antennas to sit on top of each other. Two- and four-inch diameter thin-wall tubing was obtained from local manufacturing companies and we found some scrap aluminum stock for the support collars. The radomes were built out of drainage pipe we bought at a farm store. To maintain the necessary accuracy for the slots, we had to hire a machinist. Since we had pretty much blown the budget by now, one of our members volunteered to machine the aluminum support collars.

#### Repeater Assembly and Installation

All of the hardware was tested and installed in the equipment rack. After some final tweaking and two revisions of the repeater controller's software, we were finally up and running with a working repeater (at least on the testbench). See Figure 1 for a block diagram of the final configuration of the W9TE ATV re-

peater. The 5-10 watt driver amplifier was built by Bob Johnson K9KFR. Although Bob used discrete components in this design, he recommends an easier approach using a new 10 watt linear brick amplifier that is now available from Down East Microwave, Box 2310, RR1, Troy ME 04987; Tel.: (207) 948-3741 (ask for the Hitachi PF0011 module).

The 100 watt amplifier is a Varian Eimac CV2810. These amplifiers are somewhat rare, but they turn up occasionally at hamfests or in surplus stores.

#### Success

At last the big day arrived. The club had amassed a 500-foot roll of 7/8-inch hardline for the installation. It was amusing to watch us try to wrestle with this giant coil of coax as we unrolled it and snaked it up two floors to the tower base. School regulations required us to dig into the club treasury to pay for a bonded tower climber, however. The antenna and coax was installed without a hitch. We opted to side-mount the antenna just below the top of the tower, hoping to be a lesser lightning attractor. A few days later we carried the repeater rack up three flights of stairs, hooked up the coax and fired up the transmitter. We were rewarded with a perfect 1:1 SWR (another perfect antenna design by WA9WTJ). Bruce WB8UGV headed home and sent the first picture through the repeater. After overcoming a slight interference problem, we were fully operational!

After seven months of operation, we have experienced very few problems and have been off the air for only one day when an HV diode shorted out. ATV activity has been picking up in the region, with daily contacts being made through the repeater. During a band opening on May 9th, the repeater received a P4 picture from Andy W8AHY in Williamston, Michigan (150 miles away). That same night Jim W8AC and others in the Cleveland, Ohio, area worked through the repeater and saw the 910.25 MHz output at a distance of nearly 200 miles.

If you're in the area and would like to look for the repeater, you can bring up the video ID for one minute on 910.25 MHz by hitting a \*88 touch-tone command on 144.34 MHz. Hitting \*77 will hold open the repeater for continuous repeat mode (little or no input signal for weak signal reception) for one minute.

To recap, the repeater input is 439.25 MHz and the output is 910.25 MHz. Audio from the input video signal and anything received on 144.34 MHz will mix together into the repeater output audio subcarrier.

Next month we'll take a look at modifying the Gemini Rabbit for use on ATV in the 900 MHz band. Thanks to Jim Pliett K9OMA for the above information.

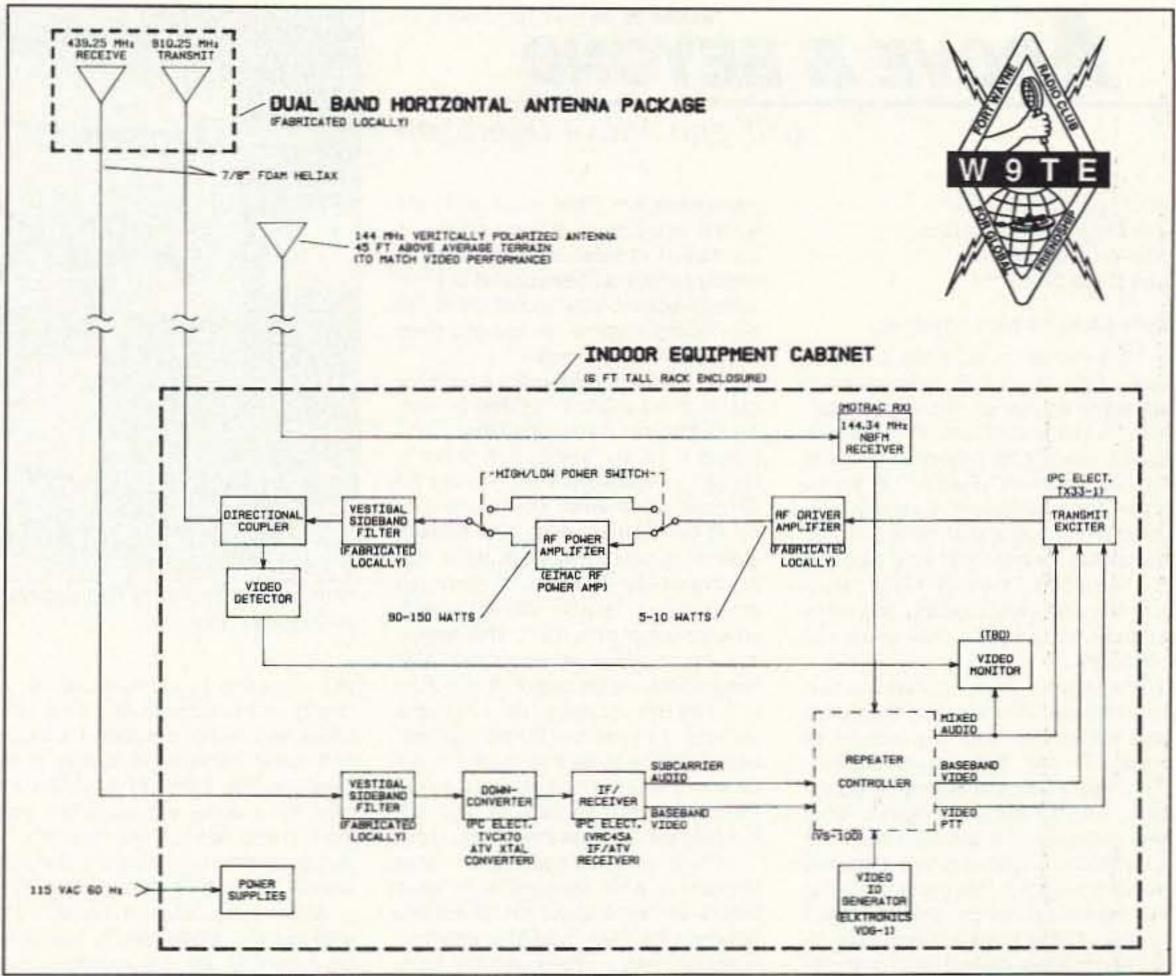


Figure 1. Block diagram of the W9TE crossband ATV repeater (Fort Wayne, Indiana.)

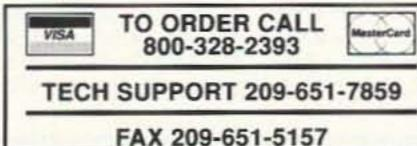
## QUALITY THAT'S AFFORDABLE

Tri-Ex is pleased to announce the reduction in price on the most popular models of quality Tri-Ex towers for the Amateur radio enthusiast. The overhelming acceptance of the listed models has made it possible for Tri-Ex to pass on substantial savings to our valued customers.

LM-470 WAS NOW! \$3,945 \$3,658

Was Now WT-51 \$1,245 \$1,050 LM-354 \$1,865 \$1,300

The LM-354 is supplied with a hand winch brake system. The LM-470 is motorized.



All towers are complete with rigid concrete base mount and rotator mounting plate. Tri-Ex prints and calculations provided with tower are compliant with 1991 Uniform Building Code (U.B.C.) Engineering designed to 1991 U.B.C. - 70 MPH



7182 Rasmussen Ave. • Visalia, CA 93291

Unsurpassed Quality since 1954

CIRCLE 22 ON READER SERVICE CARD

# AMATEUR TELEVISION

GET THE ATV BUG '



New 10 Watt Transceiver Only \$499

Made in USA Value + Quality from over 25years in ATV...W6ORG

Snow free line of sight DX is 90 miles - assuming 14 dBd antennas at both ends. 10 Watts in this one box may be all you need for local simplex or repeater ATV. Use any home TV camera or camcorder by plugging the composite video and audio into the front phono jacks. Add 70cm antenna, coax, 13.8 Vdc @ 3 Amps, TV set and you're on the air - it's that easy!

TC70-10 has adjustable >10 Watt p.e.p. with one xtal on 439.25, 434.0 or 426.25 MHz & properly matches RF Concepts 4-110 or Mirage D1010N-ATV for 100 Watts. Hot GaAsfet downconverter varicap tunes whole 420-450 MHz band to your TV ch3. 7.5x7.5x2.7" aluminum box.

Transmitters sold only to licensed amateurs, for legal purposes, verified in the latest Callbook or send copy of new license. Call or write now for our complete ATV catalog including downconverters, transmitters, linear amps, and antennas for the 400, 900 & 1200 MHz bands.

(818) 447-4565 m-f 8am-5:30pm pst. P.C. ELECTRONICS

2522 Paxson Lane Arcadia CA 91007

Visa, MC, COD Tom (W6ORG) Maryann (WB6YSS)

# ABOVE & BEYOND

#### UHF and Above Operation

C. L. Houghton WB6IGP San Diego Microwave Group 6345 Badger Lake Ave. San Diego CA 92119

#### Solid-State Surplus Amplifiers

This month I would like to cover some little gems that have recently started to appear on the surplus markets—miniature RF amplifiers. These used to fall into the general category of "UNOBTANIUM." Regular readers know that unobtanium is usually relegated to the pages of defense industry microwave journals and very tough to find in surplus. However, these miniature RF amps are suddenly beginning to show up in surplus lots more and more often.

Perhaps the most outstanding feature of these little amps is their price tag—enough to make any accountant cough. But that does not detract from their beauty because they exhibit great gain and very low noise figures. They are especially attractive if they are found in the surplus markets and have frequency ranges that cover our amateur microwave bands. One drawback to note: These amplifiers are most often hermetically sealed, making modifications virtually impossible.

I have purchased quite a few of these amplifiers so I thought I would share some of the information that I have gained from the experience. When shopping for these devices you should keep in mind the old adage: "All that glitters is not gold." Take it from me, they are not all created equal. By that I mean some make very good doorstops. If you have a blown one, you can machine the top cover off to reveal a very interesting design structure (Photo A). Many of these have intermediate stages that still function but have no output due to a fried input or output stage. Some draw no current at all. So I must advise that you make a careful evaluation of unknown amplifiers.

For many of us, these amplifiers are real strange as far as their construction goes. They are assembled by microscope, using micro positioners. Never does even a small soldering iron touch their circuits—the amps are just too small. The circuitry is usually attached by miniature gold wire and welded by

micropositioners. Take a look at Photo A. This is a picture of two amplifiers I purchased at local swap meets. For display purposes I have placed one defective amplifier, with its cover removed by a milling machine, on top of a good amplifier for comparison.

The amplifier that functions provides gain from 10.4 GHz to 18 GHz according to the manufacturer's label. But I tested it on my workbench and observed gain from 6 GHz to over 20 GHz with rolloff which was not too critical at those band edges. The remarkable thing about this amplifier is that the overall gain is 30 dB. Its maximum output power is also +30 dBm, with drive power of zero dBm. That means a standard signal generator can drive this amplifier to full output of +30 dBm or 1 watt power output. Still, this unit is so small it can fit in a flip-top cigarette box. They're quite miniature for the power and gain punch they pack. Please note that an external heat sink is required to operate these little amps.

Look at Photo A again. Upon close inspection, what appears to be large blocks centered about the direct line between the SMA coaxial connectors is actually very complex circuitry. Each small block is actually a complete push-pull transistor chip substrate circuit mounted in the space of a pencil eraser cross-section, way less than a quarter of an inch in area. A jeweler's loop or magnifying glass is needed to see this circuitry. You really have to see one in person to appreciate it. Then you can understand why they need a microscope to put these together.

#### The Repair Job Learning Curve

One example of a repair job that proved interesting was on the miniamp shown in Photo A., which I opened up after it drew no DC current. Upon investigation with a magnifying loop eyepiece I found a DC input lead broken. Attempts to re-attach it with a soldering iron were met with failure. Every time I tried to solder the gold wire it melted. I tried to re-connect it to the bypass capacitor that served as the connection post for the main DC power. I used a single strand of AC zip cord to terminate on the chip capacitor. It measured only 0.15" square but was




Photo A. Two 10.6 to 18 GHz amplifiers. The unit on the top was cut open to show the assembly technique.

still very large by comparison. My attempt to re-connect the gold wire failed, and trying to solder it with a 5 watt iron (my smallest) to the top of the chip cap was futile. What finally did work (for a while) was using two common sewing needles like chopsticks. I was successful in winding the gold wire around one single strand of zip cord.

After all this experimentation, the amp that was totally dead is now drawing current but still has an output stage failure. By checking with a probe and driving the input of the amp I was able to see gain increase by moving the probe from the input stage to successive stages. Now, this is an extreme case, but consider the learning experience. It proved to be a valuable lesson of how not to make a silk purse out of a sow's ear. All kidding aside, it was a valuable lesson and the information gained on how it was constructed alone was worth the trouble. Systems like these and how their various components work together are often valuable tools for discovery.

Let's look at another example. This one is also a tiny amp which uses SMA connectors and fully hermetic housings. The second amplifier is also made by CIT. It has a date code of 66087. I'm not sure what it all means but it seems safe to assume the "87" refers to the year it was made. While testing this amp, I found that with -10 dBm input power driving the amp I got +27 dBm output. That's a 1/2 watt of output power. I checked out the frequency range. It was from 4 to 8

GHz—exactly as written on the label. This amp rolled off fast at its band edges.

Increasing the drive until output compression started and then just backing off a tad produced an output of 1 watt at -1 dB drive. Higher drive levels took the amplifier into compression and produced no more output. DC power requirements were +15 volts at 1.3 amps. The amplifier is linear and capable of SSB, FM or even video if you want. What you put in is what you get out. You see a true reproduction with gain, just like a linear should give you.

What does something like this cost? Well, without the quantity price breaks, similar amplifiers sell for around \$1,800. So, if you can't find one in surplus, they are available from the manufacturer. All you have to do is use some plastic credit and order one. I personally prefer to shop the surplus markets and wait for new toys to arrive. I paid \$20 for the privilege to play with this one, without guarantees.

The packaging styles that I have just described are not the only ones to watch for, but they are an indicator of what may be inside. Take Photo B, for instance. It's an amplifier from Dexcel which was made to cover 8 to 10 GHz. I had no idea what this amp would actually do, but it's still a good example of what to look for. (It cost me \$10 at a swap meet but came without a guarantee.) The first things to identify are the two SMA coaxial connectors, the single power connection, and the ground ter-




Photo B. Sample of a Dexcel 10 GHz amplifier.



Photo C. A compact CIT 4.0 to 8.0 GHz, 1 watt amplifier.

## 1691 MHz Weather Satellite System

1691 MHz Hemt Pre-amp. model TS-1691-P. Amp \$450 1961 MHz Receiver

\$450 model TS-1691-Recyr

Decoder Board & Software model TS-VGA-SAT4 \$399

Low Loss (microwave) Coaxial Cable (65ft) with connectors. model 1691-coax ass'y \$65

Track II Satellite Orbital Program. Tracks ALL satellites, world map, print out \$99

1691 MHz Loop Yagi Antenna

1691 MHz Loop-Yagi Extension model 1691-LY-XTN \$85

Demonstration Disc (IBM-PC VGA compatible) of signals recorded from WX-SAT system. \$3

Shipping: FOB Concord, Mass. Prices subject to change without notice.



model 1691-LY(N)




\$99



SPECTRUM INTERNATIONAL, INC. Post Office Box 1084, Dept. S Concord, Mass. 01742, U.S.A. Phone: (508) 263-2145 Fax: (508) 263-7008

CIRCLE 183 ON READER SERVICE CARD

## ATTENTION ACC OWNERS! AND ALL OTHER REPEATER CONTROLLER OWNERS!



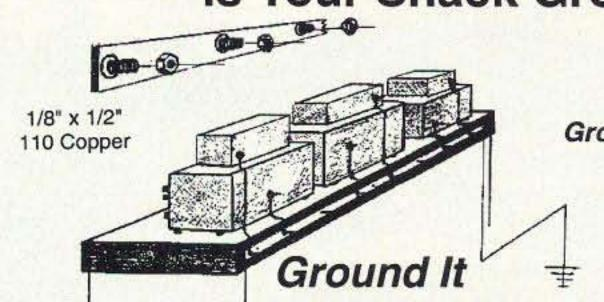
## DVMS/1+ Digital Voice Mail System

- \* 1024 user voice mail system, works like a voice BBS!
- \* All features prompted by a pleasant female voice!
- \* Storage limited only by available hard disk space!
- \* Communicates with RC-85/96/850 using busy/data lines!
- \* 100 event advanced scheduler with real voice clock/calendar!
- \* Background upload/download of all files via optional modem!
- \* Many other features, too many to list here!

The DVMS/1+ is now available for \$349! Demo cassette and manuals available!

> XPERTEK ELECTRONICS 5312 Ernest Road Lockport, New York 14094 Call today! (716) 434-3008

## Is Your Shack Grounded?



Ground all of your equipment chassis' to a single earth ground in one easy installation. Money back guarantee, if not satisfied! J. Martin Systems

Solid Copper Buss Stainless Steel Hardware Grounding Stud Every 6 Inches Top or Back Installation

> \$11.95 Custom 2 ft. \$16.95 Lengths 3 ft. \$21.95 Available 4 ft.

> Add \$3 UPS shipping. Mail check/money order to: J.M.S. 35 Hilltop Ave., Dept. 7

Stamford, CT 06907


Sell your product in 73 Amateur Radio Today Call Dan Harper today. . . 1-800-274-7373

#### 48 HOUR SHIPPING

## ELENCO & HITACHI & B+ K PRODUCTS CALL TOLL FREE AT DISCOUNT PRICES

1-800-292-7711 1-800-445-3201 (Can.)

#### ELENCO OSCILLOSCOPES



\$349 S-1325 25MHz **Dual Trace Oscilloscope** 

S-1340 40MHz **Dual Trace Oscilloscope** 

S-1360 60MHz

Dual Trace, Delayed Sweep Automatic beam finder \$775 Built-in component tester

 1mV sensitivity Dual time base

## B+K OSCILLOSCOPES

2120 - 20MHz Dual Trace	\$395
2125 - 20MHz Delayed Sweep	\$539
1541B - 40MHz Dual Trace	\$749
2160 - 60MHz Dual Trace, Delayed	Sweep,
Dual Time Base	\$949
2190 - 100MHz Three Trace Dual Ti	ime Base,
Delayed Sweep	\$1,395
2522 - 20MHz / 10MS/s Storage	\$895
1442 - 20MHz Portable	\$1,229
1443 - 40MHz Battery / AC operated	d with
Cursor & Readouts	\$1,439

#### 1.0GHz PORTABLE SPECTRUM ANALYZER Model 2610 \$2,595.95

- AC/DC operation (battery included)
- 70 dB dynamic range ■ Resolution bandwidth of 10kHz
- 50Ω and 75Ω input impedance (switch selectable)
- Fixed bandwidth setting for viewing TV signals ■ Field calibratible with internally generated
- 100MHz, 80dB signals

٧	-212 - 20MHz Dual Trace	\$409
V	-525 - 50MHz, Cursors	\$975
V	-523 - 50MHz, Delayed Sweep	\$949
V	-522 - 50MHz, DC Offset	\$849
V	-422 - 40MHz, DC Offset	\$749
V	-222 - 20MHz, DC Offset	\$625
V	-660 - 60MHz, Dual Trace	\$1,095
V	-665A - 60MHz,DT, w/cursor	\$1,325
V	-1060 - 100MHz, Dual Trace	\$1,375
V	-1065A - 100MHz, DT, w/cursor	\$1,649
V	-1085 - 100MHz, QT, w/cursor	\$1,995
V	-1100A - 100MHz, Quad Trace	\$2,195

Hitachi Compact Series Scopes

## Hitachi RSO Series

V-1150 - 150MHz, Quad Trace

RSO's feature; roll mode, averaging, save memory, smoothing, interpolation, pretriggering, cursor measurements.

VC-6023 - 20MHz, 20MS/s	\$1,650
VC-6024 - 50MHz, 20MS/s	\$1,950
VC-6025A - 50MHz, 20MS/s	\$2,350
VC-6045A - 100MHz, 40MS/s	Call
VC-6145 - 100MHz, 100MS/s	Call

## Digital Capacitance Meter CM-1550B

\$58.95 9 Ranges 1pf-20,000uld .5% basic accy Zero control w/ Case Big 1° Display



Big 1\* Display

Digital LCR Meter







Assembled \$75

2 to 15V@ 1A.

Kit \$50

Reads Volts, Ohms Current, Capacitors, Transistors and Diodes / with case

## **FLUKE MULTIMETERS**

copemeters	(All	Models Availa	able Call)
Model 93	\$1,225.00	70 Series	
Model 95	\$1,549.00	Model 70II	\$65.00
Model 97	\$1,795.00	Model 77II	\$145.00
0 Series	New Control of the Co	Model 79II	\$169.00
Model 10	\$62.95	80 Series	
Model 12	\$79.95	Model 87	\$289.00

## Quad Power Supply XP-580



\$69.95 2-20V @ 2A 12V @ 1A 5V @ 3A -5V @ .5A

Fully regulated and short circuit protected

Triple Power Supply XP-620

\$26.95

-2 to -15V @ 1A (or 4 to 30V @ 1A)

**Function Generator** 

and 5V @ 3A All the desired features for doing experiments. Features short circuit protection, all supplies

Blox

#9600

\$28.95

AM/FM Transistor Radio Kit with Training Course

> \$27.95 14 Transistors • 5 Diodes

Model AM/FM 10

supplies. Includes a function generator with continously variable, sine, triangular, square wave



Digit Multimeter M-700T \$135 05% DC Accuracy

with Freq. Counter

True RMS 4 1/2

Makes a great school project

forms. All power supplies are regulated and protected against shorts.

XK-500 Digital / Analog Trainer A complete mini-lab for building, testing, prototyping analog and digital circuits Elenco's Digital/Analog Trainer is specially designed for school projects, with 5 built-in power

Data Hold

#### with Freq. Counter \$259 Elenco Model GF-8026

Sweep/Function Generator

Sine, Square, Triangle, Pulse, Ramp .2 to 2MHz, Freq Counter .1-10MHz Internal Linear & Logic Sweep Learn to Build and Program

Computers with this Kit includes: All Parts, Assembly and Lesson Manual



PROBES INCL ALL SCOPES & METERS

\$129.00

MM-8000

Starting from scratch you build a complete system. Our Micro-Master trainer teaches you to write into RAMs, ROMs and run a 8085 microprocessor, which uses similar machine language as IBM PC.

Provides sine, triangle, square

wave from 1Hz to 1MHz

SG-9000 \$129 RF Freg 100K-450MHz AM Modulation of 1KHz Variable RF output SG-9500 w/ Digital Display & 150 MHz built-in Counter \$249

(+1.25 to 15VDC @ 1 Amp) AM or FM capability ■ -1.25 to -20VDC @ .5 Amp (-1.25 to -15VDC @ 1 Amp) ■ +12VDC @ 1 Amp Elenco Wide Band -12VDC @ 1 Amp Signal Generators

**Power Supplies** 

 Variable Power Supply ■ +1.25 to 20VDC @ .5 Amp

+5VDC @ 1 Amp


 30VAC Center tapped @ 15VAC at 1 Amp

Function Generator Sine,

Frequency adjustable in five

ranges from 1 to 100KHz

Triangular, Square wave forms



 Fine frequency adjust Amplitude adjust DC offset ■ Modulation FM-AM

Digital - Section Eight data swiches ■ Two no bounce logic switches ■ 8 LED readouts TTL buffered ■ Clock frequency 1 to 100KHz

Breadboards 2 breadboards, each contain. 840 tie points (total 1,680)

VISA



\$129.95 Kit 15 DAY MONEY BACK GUARANTEE **FULL FACTORY WARRANTY** WRITE FOR FREE CATALOG

WE WILL NOT BE UNDERSOLD UPS SHIPPING: 48 STATES 5% IL RES 7.5% TAX (S3 min \$10 max)

C&S SALES INC. 1245 ROSEWOOD, DEERFIELD, IL 60015 FAX: 708-520-0085 • (708) 541-0710




Photo D. These amplifiers were purchased at a swap meet. Sometimes you can find treasure this way, but not always.

minal. You have to figure these SMAs are costly connectors and for a manufacturer to use them indicates they expect high performance in the microwave range because they would not waste the money on low frequency stuff. More importantly, we know this is not a filter or some other "passive device" because they provide DC power feed through capacitors, one of which is marked "+15." My rational is: If it's not too expensive, give it a shot.

One thing to watch out for when evaluating surplus components is lookalike solid-state switching relays. They have several SMA connectors and multiple power pins. Don't confuse these with amplifiers! It's easy to make

this mistake because many are not clearly labeled. For example, a solidstate switch (SPDT) would have three SMA connectors, one or two ground posts, and two DC power pins. (One power pin is required for each direction you bias the diode switch. One is positive and the other is negative or ground. This is to allow the common continuity to the diode that is normally positively biased on with a few mA of current.) But let's get back to RF amps.

There is some risk in buying surplus, of course. You have to have faith that the seller isn't testing them all and just selling those in better need of an autopsy. In this case, with the two SMA connectors, DC power connectors, and

moderate price, I bought it. To test it I put it in my drill press bench vise, which serves as a heat sink, and applied +15 volts of power. It drew 1 amp of current. Driving with my sweep oscillator I was able to get just about 1/2 watt output with a few mW drive (+3 dBm). It was alive!

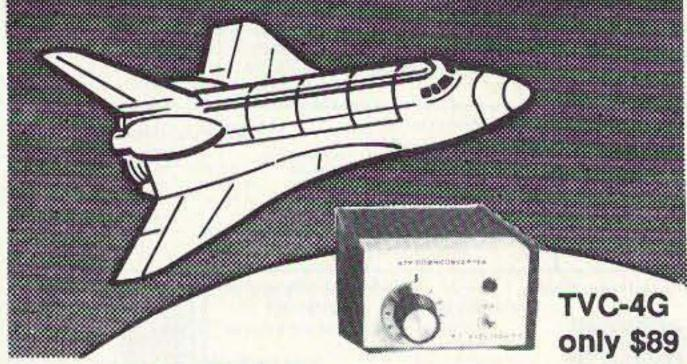
This amplifier was similar in many respects to the ones I mentioned earlier, except for size. This one was quite a bit larger, roughly 1" x 1" x 6". The point I want to make again is what to look for. The SMA connectors and power pins are the minimum requirements. Then you are on your own to evaluate what other information may or may not be marked on the prospective module you happen to be appraising.

In the case of this device, I figured out the power connector and found that when I applied DC power it drew about 1 amp. I then slowly increased the frequency on my sweep oscillator, keeping the drive level to -10 dB during initial testing. I found the output centered around the 8 to 11 GHz range. The amplifier had 22 dB gain with output power of about 1/2 watt throughout that frequency range.

Another unit that I picked up from surplus is the CIT power amp shown in Photo C. In this case, the label tells most of the story. With some units you just have to apply power and signal, but be aware that not all units will test the same. You just have to take the plunge and hope you didn't pay too much for these units. If the seller is asking for big bucks, inquire about the guarantee. If the dealer is reputable, you will be given a guarantee, or at least be allowed to test it before buy-

Testing before purchasing is a good option. It assures the purchaser that the unit operates, and also provides a good cover of protection for the seller. If a shop test is used the seller knows what is there and can prove it. With all surplus material, however, the guarantee is pretty much over at the end of the driveway. The seller is protected from someone abusing the unit or otherwise destroying it with reverse voltage in testing or some other unfore-

## AMATEUR TELEVISION



## SEE THE SPACE SHUTTLE VIDEO

Many ATV repeaters and individuals are retransmitting Space Shuttle Video & Audio from their TVRO's tuned to Satcom F2-R transponder 13. Others may be retransmitting weather radar during significant storms. If it is being done in your area on 70 CM - check page 413 in the 91-92 ARRL Repeater Directory or call us, ATV repeaters are springing up all over - all you need is one of the TVC-4G ATV 420-450 MHz downconveters, add any TV set to ch 2, 3 or 4 and a 70 CM antenna. We also have downconverters and antennas for the 900 and 1200 MHz amateur bands. In fact we are your one stop for all your ATV needs and info. Hams, call for our complete ATV catalog - antennas, transceivers, amplifiers. We ship most items within 24 hours after you call.

(818) 447-4565 m-f 8am-5:30pm pst. P.C. ELECTRONICS

Visa, MC, COD

Tom (W6ORG) 2522-WG Paxson Ln Arcadia CA 91007 Maryann (WB6YSS)

## VIDEO SYSTEMS

## MINI-CAMERA

Size: 1x1x2 in. Weight: 2.5 oz. Power: 7-14V/80mA. Sens: 2 lux @ f1.8 Lens: 3mm, 4mm. Output: NTSC @ 1V. The camera has been used in: ATV, Security and Surveillance, R/C airplanes and Robots! \$269 + s/h

## TRANSMITTER, 434MHz.

ATVM-70, a 80mW. Mini-size 1x1.3 in., 2.5 oz. Power: 7-9.6V/80mA.

\$129 +s/h

Satisfaction Guaranteed!

## DOWN-CONVERTER

For 434 MHz. Low noise MOSFET front-end for greater sensitivity. Output on TV channels 3-4. \$89 + s/h

Order Now, from stock! (800) 473-0538

or (714) 957-9268 for technical information.

## MICRO VIDEO PRODUCTS

1334 S. Shawnee Drive, Dept H Santa Ana, CA 92704-2433

seen event. This seems to be a reasonable policy if the parties to this transaction are not located too far from each other.

Let's go back to the amp in Photo C. In this case the amp had all parameters posted on the unit for frequency and polarity of DC power, but gave no clue of output power or gain. On the testbench I found that with -16 dB drive (input power) I could obtain 1/2 watt at the output. By raising the drive to near 0 dBm I obtained +30 dBm or 1 watt of output power before gain compression started. That's the maximum that the amp can tolerate, as it will give no further increase in output. This amp is tiny-I placed a quarter next to it for size comparison. The unit measures 3-1/2" x 2" x 3/4".

Power dissipated is 18 watts, so an effective heat sink must be used to keep the amplifier cool. If it is not used you will destroy the unit in short order. The preferred method is mounting it on a block of aluminum with heat sink grease. Note that in Photo C there are six mounting holes for attachment to a heat sink.

Photo D shows several amplifiers I purchased at a swap meet. The longlooking devices on the bottom left and bottom right are excellent doorstops. They were high gain 5 to 8 GHz units made by Raytheon for military application, but they showed very low gain and absorbed large amounts of power from the power supply (16 watts DC). I did not follow my general rule and got

bitten on this one. I will have to have peanut butter sandwiches for a week or so to fully recover from this experience.

The other amplifiers in Photo D include a MIC amp (top left) for DC to 500 MHz, a 70 MHz IF amplifier with 32 dB gain (center top), and a homebrew 2 GHz amplifier of stripline construction. The bottom center unit is a 2.3 GHz amp, with 30 dB of gain, by Amplicia. The point in showing these is to highlight some of the various styles of amplifiers in use today. I wish you good luck locating some for yourself. Keep your eyes open at swap meets and other events. I have one friend who goes to swap meets with his wife and they snatch up everything they can find that sells for a buck or two that is small and has two SMA connectors and a power pin. True, he has an impressive collection of door stops. But so far they have only spent \$10 on junk, and about \$30 or so on real fine units.

Of course, the market is not limited to just amplifiers like these-they may be the exception. Other types are available; you just have to keep your eyes open. I have been able to pick up amps that work in the range of 30 MHz to several GHz. They are all usable-I use the low frequency amps for IF work and the higher frequency amps for RF work. If you are as lucky as I have been you will soon have more amplifiers than you can use. Your worst problem will be trying to store all

this stuff. That's why I stress small on my list of requirements.

I violated this rule at the last swap meet when I found a unit that weighed over six pounds, heat sink included. It had a BNC and an N connector with power pins. The price was right, so I picked it up. It was covered with grimy dirt from the blower attached and lots of use. The label on top of the unit was obliterated and defied identification. The object on the heat sink was only 6" square and 1-1/2" high-very small for the heat sink it was attached to. I removed the basic unit from the heat sink and removed the 35 4/40 screws holding the top cover down. What I saw upon lifting the cover defied reason: It was a very complex microwave transmitter complete with oscillator.

After intense investigation I determined that this unit was a video transmitter converting video to RF directly. Internally it had two diplexers for two channels of audio to ride along with the video. Since it was about eight years old it used transistor frequency multiplication to about 1.7 GHz, where it fed a dual-channel, high-power varactor multiplier. The interesting part of this story is that when I applied 24 volts DC power, it drew 4 amps and put out +43 dBm at 4.9 GHz into a dummy load. Power of +43 dBm is 20 watts of power! Looks like the unit is good from 4 to 5 GHz so plans are in the making to see if it can be adjusted to the 5760 ham band as a video transmitter. What else can you say but, "WHAT A GOLD

MINE!" It doesn't happen all the time, but sometimes it does happen. Now if I can only figure out the lottery numbers ... just dreaming.

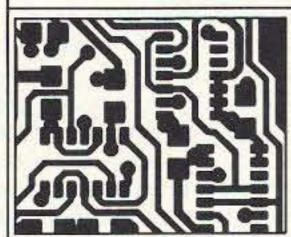
#### Mailbox

Jack N700, of Serria Vista, Arizona, wants to use 10 GHz full-duplex on a data link for experimentation. He has several intruder units manufactured by Raycom to test. His transmit units run on 78 volts DC. Can these units be modified? Well, Jack, it sounds like you have an Impatt diode oscillator, indicated by the 78 volts. That's what these diodes take for operation, 75 to 100 volts DC. Each diode has a specific critical voltage to set oscillation current-limited to a particular mA value for that diode.

Some units have to be adjusted lower in frequency by metallic screws penetrating further into the cavity. I have seen some Impatt sources that require dielectric tuning screws which have to be inserted into the cavity to do the same thing. In that case we used a Nylon 10/32 screw to do the required tuning. A little experimentation is needed to solve your particular unit's frequency adjustment. I just have not seen these Raycom units.

Well, that's it for this month. Next month I plan to get into another type of amplifier, the Log Amp. As always I will be glad to answer any questions relating to this or other aspects of VHF-tomicrowave operation. Please send an 73 SASE for a prompt response.

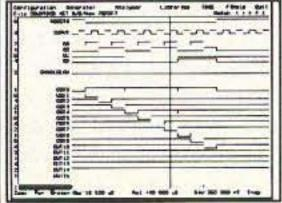
## PCB / Schematic CAD - from \$195



EASY-PC - For single sided and multilayer boards to 17"x17". Phenomenally fast and easy to use. Over 14,000 copies sold. EASY-PC Professional for boards up to

32" x 32" at .001" resolution, 16 layers. Schematic capture and netlist extraction integrates seamlessly with PULSAR and ANALYSER III. Demo disc available.

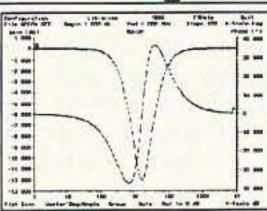
## Logic Simulation - from \$195



PULSAR and PULSAR Professional -Full featured digital logic simulators. Allow you to test your designs quickly and inexpensively without the need for sohisticated test equipment.

PULSAR can detect the equivalent of a picosecond glitch occurring once a week! Demo disc available.

## Analogue Simulation - from \$195




ANALYSER III and ANALYSER III Pro. Powerful linear circuit simulators have full graphical output, handle R's,L's,C's, Bipolar Transistors, FET's, Op-Amp's, Tapped Transformers and Transmission Lines etc. Plots Input and Output Impedances, Gain, Phase and Group Delay. Covers 0.001 Hz to >10GHz. Demo disc available.

For info', write, fax, call or use Inquiry #

BRITISH DESIGN AWARD Number One Systems Ltd. J

REF: 73, HARDING WAY, ST.IVES, HUNTINGDON, CAMBS., ENGLAND, PE17 4WR. Telephone: 011-44-480-461778 Fax: 011-44-480-494042 AMEX, VISA and MasterCard welcome.

CIRCLE 1 ON READER SERVICE CARD



ATV TRANSMITTERS 70CM 10 WATTS P.E.P. PD-ATV-5\* ATV TRANSCEIVER 70CM

\$293.00 \$399.00

70 CM ATV Trnsmitter 50 watt output Transmitter housed in a 7 3/8" X 7 3/8" diecast box. Size 6 1/2" X 7" X 1 5/8" heat

sink (15 fins). Meter included for monitoring power output. Sampler (3 stages) output has a BNC jack for scope and vid. monitoring. Switch selection of 2 frequencies 439.25 and 434.00. You can order frequencies other than those listed.Heavy duty "OFF-ON" 15A switch. A red led "TRANSMIT" light thermistor protected Video and audio level control on front panel. An "N" connector for antenna and a BNC for receiving or down converter.Sub-carrier sound. Power module "BRICK" (M67728) 50 watts

PRICE: \$579.00

VIDEO LINE SAMPLERS \$68 - \$72 - \$81 ATV FILTERS 7 POLE 70CM ANTENNAS 70CM

WRITE OR CALL

ATV - SSB PD-144N PD-144-3 PD-144N-2FM	- FM - CW 144-148 Mhz	- PACK					
PD-144N PD-144-3	144-148 Mb-		ET -	REPEAT	TER / 2 METERS -	1.2	Ghz
	1 777 1710 191116	Preamp	Incl	FM	4-5 WATTS = 35W	T/R	\$129
	144-148 Mhz	Preamp	Incl	Linear	4-5 WATTS = 35W	T/R	139
PU-144W-ZFW	144-148 Mhz	Preamp	YES	FM	4-5 WATTS = 60W	T/R	175
PD-220N	222 Mhz		NO	FM	4-5 WATTS = 35W	T/R	115
PD-440N	420-450 Mhz	**	NO	Linear	1/2 OR 4-5W = 18W	T/R	119
PD-440N	420-450 Mhz	**	YES		1/2 OR 4-5W = 18W	T/R	143
PD-440N-1		**	NO		1/2 OR 4-5W = 35W	T/R	155
PD-440N-1		**	YES	**	1/2 OR 4-5W = 35W	T/R	179
PD-440N-2	**		NO	**	1/2 OR 4-5W = 60W	T/R	285
PD-440N-2R		**	NO	46	3-4W = 60W		199
PD-440N-3	**	**	NO	**	3-4W = 60W	T/R	23
PD-440NM		44	NO	**	1/2W = 6W		7:
PD-440NM		**	NO	**	1/2W = 6W	T/R	118
PD-900N	902-928 Mhz	44	NO	FM	1/2W = 10W		65
PD-900N	902-928 Mhz	**	NO	FM	1/2W = 10W	T/R	90
PD-33LHP	902-928Mhz	**	NO	Linear	1W = 18W		265
PD-33LHP	902-928 Mhz	**	NO		1W = 16W	T/R	299
PD-33LP	CONTRACTOR OF THE STATE OF THE	48	NO	244	1W = 6.5W		115
PD-33HP	**	46	NO		6W = 15W		125
PD-33VLP-1	**	44	NO	Hybrid	5mw = 8W		123
PD-33VLP	**	**	NO	Linear	1/2W = 1.5W		59
PD-33 Doubler	70cm = 33 cm			**	1/2W = 1/2W		65
PD-33 Doubler	70cm = 33 cm				1/2W = 1.0W		85
PD-1200N	1.2Ghz	Preamp	NO	**	1W = 18W		149
PD-1200N-2	1.2Ghz		NO	**	1W = 16W	T/R	205
PD-1200N-3	1.2Ghz	**	YES	**	1W = 16W	T/R	299
PD-1200N-1	1.2Ghz	**	NO		3W = 36W		285

Preamplifiers / Power Amplifiers 144 Mhz. - 2.3 Ghz. ASSOCIATES

VHF-UHF MICROWAVE PRODUCTS

210 Utica St., Tonawanda, NY 14150 (716) 692 5451

# ASK KABOOM Number 21 on your Feedback card

## The Tech Answer Man

Michael J. Geier KB1UM c/o 73 Magazine 70 Route 202 North Peterborough NH 03458

### The End of Oscilloscopes

For the past couple of months, we've been examining the nitty-gritty of using that wondrous window into the wacky world of electrons, the oscilloscope. Let's finish it up.

## Just a Short Delay

OK, you've got your waveform frozen on the screen. Great! You're all ready to go. Hmmm, the part you want to see is awfully small and squashed. Wouldn't it be nice if you could stretch it all out? Well, sure, you can speed up the sweep, but it's kind of annoying to have to switch it back to where you were after you're done. For quick time base increases, most scopes have a "time base magnification" button. This multiplies the speed of the time base by 10 (or sometimes by 5, depending on the scope) and lets you return to your original setting just by pressing the button again.

Uh oh, wait a minute, now the part you want to see is off the right side of the screen, lost in space somewhere. How do you get it back? Slow the sweep back down. But now everything's so scrunched together that all the detail is lost again; it's just a tiny blur and you're right back where you started. It would seem like there's no way out of this dilemma, but there is. It's called delayed sweep.

What you really need here is to trigger on your selected trigger point but not start sweeping until later on in the waveform, right? Delayed sweep lets you do that. First, you set up your waveform so that what you want to see is on the screen, but too small. That way, you know you have a stable trigger point. Then, you use the delayed sweep controls, which are just like the main time base controls, to start the sweep later in the signal. The effect is like looking through a magnifying glass. As you turn the sweep delay control, the signal zooms past as if you had a really long screen. Any time you work on a signal whose period of repetition is very long compared to the high frequency components (again, a TV signal is a great example), delayed sweep is an absolute necessity. There are lots of low-cost scopes that don't include this handy feature, but I strongly recommend you get a scope that has it, even if you don't see a need

for it now. You will, I promise.

#### Cursors

Some newer scopes provide onscreen cursors which let you select various points in your waveform for measurement. You can, for instance, easily measure the time between any two points or select a point and read its voltage. Usually, the result is drawn numerically right on the screen. Although these cursors don't give you anything you can't get yourself with a little more work in interpreting the screen, they speed things up and take some of the burden off of you. They're nice but unessential. And they usually add a few hundred dollars to the price of a new scope.

#### Memories . . .

Light the corners of my workbench. Well, not my workbench, but some people's, especially if they have a fair amount of money. I'm referring to digital storage, which, for some applications, provides the ultimate in oscilloscope utility.

Digital storage scopes have been around for many years, but they still are too expensive for most of us. I've never seen one at a hamfest, either. (But I keep looking!) Digital scopes work in the same way as any other digital recording devices. They use an analog-to-digital (A/D) converter to digitize the incoming signal. Then they store the bits in memory. After that, the information is read out and displayed as a trace on the screen. Why bother? The beauty of the system is that you can do things to those bits while they are in memory. You can measure the values they represent, perform mathematical operations on them to remove noise, or do just about anything you can imagine. Also, you can keep those bits as long as you like and even store them on a disk without any signal degradation. And, your input signal can be a one-shot event and you can still see it long after it's gone! Sounds like electron utopia, huh? Well, not quite . . .

#### A Mess By Any Other Name

In order to accurately represent a signal in digital form, you have to sample it at a rate that is at least twice as fast as the fastest component of the signal itself. This basic tenet of sampling theory, called the Nyquist Rule, is the reason why compact discs sample at 44.1 kHz (because the highest audio frequency of interest is 20 kHz). It is also the reason why digital sampling devices

always have low-pass filters at their inputs to reject any incoming signal components which are faster than half the speed of their A/D converters. It's absolutely necessary to do that because, if any of the unwanted signal frequencies get through, they will cause incorrect A/D conversion and result in an odd form of signal distortion known as "aliasing." Aliasing is the electronic equivalent of the strobe effect. You've seen that any time you've watched TV or a movie and seen car or wagon wheels appear to go backwards. The wheels were going much faster than the frame rate of the sampling device (TV or movie camera), so portions of their rotations were missed between frames. The result is that the wheels' positions were depicted at various points along their paths, implying a speed or direction of rotation which never really occurred. That's aliasing, and it can make an electronic signal appear totally different than it really was.

### Equivalent Is Not Equal

On a digital scope, the limiting factor in the instrument's ability to "grab" fast signals is the speed of its A/D converter. Just a few years ago, an A/D converter which could digitize megahertz-rate signals was prohibitively expensive. We're talking hundreds of dollars here, just for the converter. So, in order to make commercially viable digital scopes, designers turned to a compromise method called "equivalent-time sampling." In this technique, the converter is made to sample a small piece of the signal which has been frozen in a preceding circuit called a "sample and hold." Each time the signal repeats, the converter samples the next small chunk, building up a digital representation of the total signal over many periods. This method of using a sluggish converter to digitize a fast signal does work, but it has a big disadvantage: The signal must repeat, and be exactly the same, over a fairly long period of time or the resulting digital representation will be wrong. So, equivalent-time sampling works fine for simple things like sine waves, but it is useless for complex waveforms which change a lot, like TV signals or digital pulse trains. Still, it is handy.

These days, 20 MHz converters are fairly cheap, and even faster ones are coming down in price all the time. So, a true-sampled 10 MHz scope is not prohibitive, and that same scope can offer equivalent-time sampling to perhaps 50 MHz or more.

Because of the aliasing issue, digital scopes take more understanding to use than do analog units. The only way to be sure you're really seeing the truth is to have some idea of what should be there in the first place!

Some scopes offer both digital and analog modes in the same box. They ain't cheap, but they offer the best of both worlds. Ah, if I only could afford one . . .

#### The Future

Considering the proliferation of pocket LCD TV sets, you might wonder why you can't buy a pocket LCD oscilloscope. Well, you can! That is, if you have some serious bucks. I've seen ads from two companies making them. One sells for about \$1,100, and the other, with more speed and features, goes for about \$2,000. As E.T. said, "Ouch." I strongly suspect that, if more people knew how to use scopes, the market would drive the price down and we'd see \$100 basic LCD scopes at Radio Shack, just as once-exotic digital multimeters can now be had for as little as \$25. I know I'd be first in line to get one.

Also, there have been several "computer scope" products which allow you to use your personal computer as a scope. These boxes contain the A/D and other required hardware and present digitized information to your computer, where application software lets you manipulate and display it. It's a great idea. About six years ago I had a computer scope made by Heath. It worked great but I strongly disliked using it, primarily because it used a serial interface at 9600 baud, resulting in slow, snapshot-like traces on the screen. Also, it had a slow A/D and relied heavily on equivalent-time sampling. A good, fast, converter and a parallel or SCSI interface would have made all the difference. Still, it was a useful, if frustrating, box.

Well, I think we've covered just about every knob and button on an oscilloscope. I hope I've enticed you to think about getting a scope, or to pull that dusty one out of the closet and fire it up. Now, let's look at a few letters:

#### Dear Kaboom,

My KDK FM-2033 transmits but does not receive. After awhile it comes back to life and works fine. I checked for bad solder joints, but no luck. I don't have the manual, and KDK is no longer in the US. How can I fix this thing?

Signed, At A Loss

#### Dear At,

I'll bet if you measured the frequency of the rig's transmissions when it is not working, you'd find they were nowhere near where they should be! My bet is that your PLL is way out of lock and, for some rea-

74 73 Amateur Radio Today • August, 1993

son, the rig's out-of-lock detector is not catching it. It could be as simple as an adjustment, but I can't suggest anything because I, too, have no access to a manual for that rig. I strongly recommend that you put a notice out on packet and try to get a manual. Good luck-I hope you find one.

#### Dear Kaboom,


About five years ago I bought a Molicell rechargeable-lithium battery pack for my ICOM handheld. I still have it and it still works great! I once left it for six months and it retained about 85 percent of its charge. It seems to have no memory problem and is trouble-free; it's much better than NiCds. I'd like to buy another one but the supplier seems to have disappeared. What happened to this excellent product?

> Signed, **Unrequited Love**

#### Dear Unrequited,

I remember the Molicell. In fact, somewhere I still have a key chain the company gave me at a product demonstration. Yes, they were great batteries. Unfortunately, they were quite a bit more expensive than NiCds. I don't know if that's the reason they didn't catch on, and I don't know if Molicell is still in business or not. I do know that Sony has a rechargeable-lithium battery on its latest high-end mini camcorder, so the technology is not dead. If any of you out there know the status of Molicell or their wonderful batteries, please let me know and I'll pass it along here in the column. Until next time, 73 de KB1UM.

## FREE SAMPLE COPY!



## ANTIQUE RADIO CLASSIFIED

Antique Radio's Largest-Circulation Monthly Magazine

Articles - Classifieds - Ads for Parts & Services Also: Early TV, Ham Equip., Books, Telegraph, 40's & 50's Radios & more... Free 20-word ad each month. Don't miss out!

1-Year: \$29.95 (\$44.95 by 1st Class) 6-Month Trial - \$16.95. Foreign - Write.

A.R.C., P.O. Box 802-E8, Carlisle, MA 01741

Or Call: (508) 371-0512

DIGITAL VOICE MAIL

## MAKE YOUR REPEATER MORE USEFUL

GIVE IT A UNIQUE PERSONALITY Record all prompts and messages in any voice, accent or language

- Use voice mail menus for club bulletins and operating instructions
- Detect Emergency Long Tone Zero
- Leave messages in individual voice mailboxes
- Radio burglar alarm

Call toll-free for information package: 1-800-563-5351 or direct: 1-604-820-1162

- one month unconditional warranty
- one year, parts and labour - Computer Board and Software - \$259

DIGITAL Communications Inc. 8946 Shook Road, R.R. #4, Mission, B.C., Canada, V2V 5M2

CIRCLE 181 ON READER SERVICE CARD

#### ELECTROMAGNETIC FIELD METER

Reduce exposure to potentially harmful electromagnetic fields. AlphaLab's handheld TriField™ Meter measures AC electric fields, AC magnetic fields and radio/microwave power density. Find ground faults, AC current wires or measure high-field generators with the Magnetic setting (.2 - 100 milligauss, 60 Hz); identify poorly grounded or shielded equipment, high VDT or fluorescent light fields, distinguish hot vs. ground wires with Electric setting (.5 - 100 kV/m, 60 Hz); measure antenna radiation patterns, leaky microwave ovens, etc. on RF/microwave setting (50 MHz to 3 GHz, .01 to 1 mW/cm<sup>2</sup>).

Electric and magnetic settings are omnidirectional, measuring full magnitude of fields without the need to reorient the meter. Price of \$145 includes delivery and one-year warranty.

AlphaLab, 1272 Alameda Ave, Salt Lake City, UT 84102 Call (801) 532-6604 for speedier service or free literature on electromagnetic radiation health risks.



# Move Up In Class with



# **Books and Code Courses**

## Upgrade your ticket with Ameco's help.



FCC Test Manuals contain all the latest, official FCC/VEC test questions with answers. Plus, easy-to-understand discussion of each correct answer. Excellent preparation for all classes of amateur exams.

Novice Class	Cat. #27-01 \$5.95
<b>Novice Class Theory Course</b>	Cat. #23-01 \$6.95
Technician Class	Cat. #28-01 \$5.95
Codeless Technician Class	Cat. #78-01 \$9.95
General Class	Cat. #12-01 \$5.95
Advanced Class	Cat. #26-01 \$5.95
Extra Class	Cat. #17-01 \$5.95

## With our help, learning code is easy.

Ameco Code Courses on cassette tapes to help you prepare for the code test at the next level.

Cat. #100-T ... \$5.95 Novice Course (0-8WPM)

Senior Course (0-18WPM) 2 tapes

Cat. #101-T .. \$10.95 Advanced Course (8-18WPM) Cat. #103-T ... \$5.95 Extra Class Course (13-22WPM) Cat. #104-T ... \$5.95

General QSO Course Cat. #105-QT ... \$5.95 Cat. #106-QT ... \$5.95 Extra QSO Course

Code Course for the PC for IBM PC/XT/AT or compatible. User friendly, random characters, send text from external data files, quiz sessions, all at any speed and tone. Includes Code Cat. #107-PC .... \$19.95 learning book. (Specify 5-1/4" or 3-1/2" disk)

## You can find AMECO books and tapes at your local amateur radio dealer.

## AMECO CORPORATION

224 East Second Street . Mineola, NY 11501 Tel: (516) 741-5030 Fax: (516) 741-5031

All products available directly, please add \$2.75 for S & H. Please write or call for complete catalog and price list

# 73 INTERNATIONAL

Amie Johnson N1BAC 43 Old Homestead Hwy. N. Swanzey NH 03431

#### Notes from FN42

Hey, guess what! Someone has been reading my column and told me the other day that he was taking my advice to get involved with helping others in ham radio. But, this guy has been very actively involved already. Gary KD1JR got involved from the very beginning of his amateur career, which hasn't been very long. He progressed through to Extra within a year and has been going hard ever since. And, not too long ago, he decided to get involved in the MARS program to be able to provide phone-patch service to many of our service people. Thanks, Gary, and keep up the good work! There's lots more news this month, so let's get to it! 73-Arnie, N1BAC.

#### Roundup

Brazil This is a little bit late, but The Antenna-Electronica Popular magazine sponsored the World Wide South America CW Contest-WWSA/1993 June 12-13, 1993. Send your logs (with SAE/IRC for results) by July 31 to WWSA Contest Committee, PO Box 282, 20001-970 Rio de

Janeiro, RJ, Brazil. The WWSA CW Contest was created in 1982 and takes place every year on the second complete weekend of June. The WWSA is supervised by the wellknown CW Groups Pica-Pau Carioca (PPC) and Morse Clube Gaucho (MCG).

Republic of Korea Letter from Charlie R. Hopkins HL9FY: Hello to all! I am stationed at Osan Air Base with the United States Air Force. We have a very active amateur radio club, the American Amateur Radio Club of Korea. We have members who attend our meetings from all over the Korean peninsula. I am the treasurer of this organization and the volunteer examiner coordinator liaison for the ARRL testing group. I have been in Korea this time since December 1987 and am currently serving on my seventh tour. I got my original amateur radio license in May 1983 and came to Korea in August 1983. Shortly after my arrival, I requested a HL9 callsign. Prior to my departure from the U.S.A. in 1987, I wrote to the office responsible for issuing licenses to U.S.A. personnel in Korea and was fortunate enough to get my old callsign back, HL9FY. I wish to inform you that some people coming to Korea can get an amateur radio license. There are




Photo A. The Young Operators' International Club's logo.

some requirements to be met. Before a person is eligible to get a HL9 callsign, they must be covered under the Status of Forces Agreement (SOFA) between the governments of the United States and the Republic of Korea. If they meet this criteria and have a valid U.S. callsign, they can apply for an operator's permit and get a station authorization.

Operating in Korea is a little different from operating in the U.S. There are no portable or mobile operations permitted for HL9 licensees. There are no (repeat, no) CB operations allowed

in Korea for foreigners. Furthermore, the installation of radio equipment (amateur or CB) in a privately-owned or government vehicle is prohibited.

The frequency allocations are different on some bands. Power is limited to 500 watts for the Extra, Advanced, and General Classes; 100 watts for the Technician Class; and 50 watts for the Novice Class. Just about all modes of operation are permitted: SSB, CW, RTTY, packet, SSTV, FM, and beacons, just to name a few. You must also maintain a log of contacts. A license, once issued, is valid until the



**CIRCLE 56 ON READER SERVICE CARD** 



CIRCLE 296 ON READER SERVICE CARD



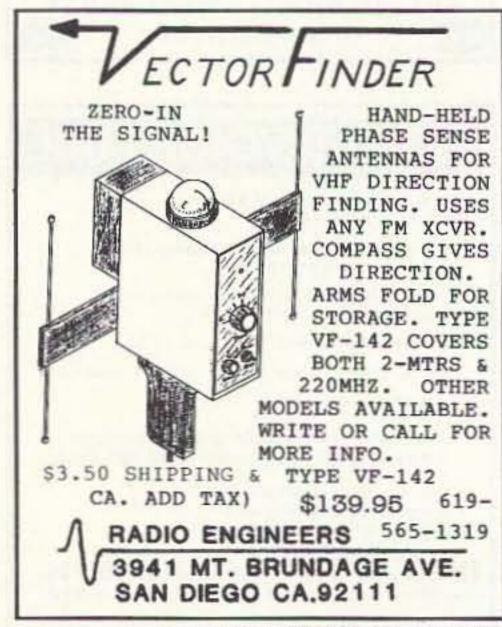
CIRCLE 150 ON READER SERVICE CARD



CIRCLE 190 ON READER SERVICE CARD



CIRCLE 299 ON READER SERVICE CARD



CIRCLE 58 ON READER SERVICE CARD

person's DEROS (date of estimated return from overseas) is reached, the individual's stateside license expires. or the person leaves the country on a permanent change of station (PCS). If a person reaches his DEROS date but is extended, he or she must renew the license before the expiration date. The license date is not automatically extended with the service commitment extension. Any person coming to Korea who is covered by the SOFA agreement and would like more information on amateur radio operation may contact either myself or Mr. Andrew Lamb at the following addresses and phone numbers: SMSqt Charlie R. Hopkins, PSC #3, Box 5314, APO AP 96266-5314, 011-82-333-661-4750 (2300Z-0700Z), 315-784-4750 (DSN), 011-82-333-661-4620 (24 hour FAX), 315-784-4620 (DSN FAX) or Mr. Andrew F. Lamb, ACofS J6, ATTN: EAIM-O-OMT, APO AP 96205-0010, 011-82-2-7915-4160 (2300Z-0700Z), 315-725-4160 (DSN), 011-82-2-7913-3052 (24 hour FAX), 315-725-3052 (DSN FAX). Mr. Lamb or I can answer anyone's question(s) concerning getting a license in Korea. Please feel free to call or write if you need information. The phone numbers are listed as they would be dialed from a commercial phone, unless indicated as DSN. If you write, please note that an APO address is just like a stateside address and does not require international postage. Usually a three-to-fourpage letter will only require one 29-

cent postage stamp.

On a final note, a person may not apply for a HL9 callsign until they are physically in the country. So, if you are coming to Korea, pack up your rig and plan on getting on the air when you get here. A license can be processed in as little as 15-20 minutes. [Wouldn't that be nice here in the U.S., rather than 6-8 weeks or more?—Arnie] Andy and I are looking forward to hearing from the future HL9s and welcome you to "Korea: Land of the Morning Calm." 73 from Charlie HL9FY, AARCK Treasurer, AARCK ARRL VE Liaison.

Russia Letter from Andrei Trubachov UA3PIP, organizer of YOP: The Young Operators International Radio Club (YOP). The YOP is an international organization of young people, intended to promote friendship and a better understanding of one another by sharing ideas about radio and other hobbies through radio communication and a newsletter.

The idea of organizing the club came to me after about five years of activity on the ham bands. While trying to improve my English by talking with other operators, I found that about 95% of them were over 40 years old, particularly on CW, where after a number of contacts I began wondering if radio was just a place for retired people! This age difference is probably one of the reasons why the young guys I met became such good friends.

So, why not try to bring young

hams and SWLs together through an international radio club? This would be a good opportunity for them to communicate, since many have VHF-UHF licenses or only receivers. Also, the boys and girls who are not yet licensed and are trying to get into amateur radio would be welcome to the club. A newsletter or small magazine will be published so that members may share their ideas about radio, as well as other interests, including computers, travel, music, etc.

So, if you are under age 30 and enjoy ham radio, join us and let's have fun together! Send your photograph and a brief description of yourself to: Mike Pagel WB9QFW, University of Wisconsin, Stevens Point, WI 54481 U.S.A. [Andrei "Andy" Trubachov UA3PIP, 301264 Russia, Tulskaya Obl. Lipki, UL Gagarina 10, K. 14]

## HONG KONG

Phil Weaver VS6CT Flat 39C Two Park Towers 1 Kings Road Hong Kong

Eric Lee VS6EL, a keen and enthusiastic amateur since 1977, is up and leaving for Australia. By the time you read this he will have set up home in Sydney. We are sorry to see you leave us, Eric, but wish you well in your new home and hope that we shall be hearing from you when you get on the air soon.

Christmas is behind us and both clubs had excellent Annual Dinners. As

a result, talk is already in progress about next year's dinner. It was noted that perhaps we might have a joint Annual Dinner, but at a recent meeting of ELARCS it was felt that, as this is the only major social event of the year, and because we did not wish to lose our identity, the vote was all in favor of retaining our existing arrangement. We have already made a booking for the first weekend in December at the Royal Hong Kong Yacht Club again. This does not mean to say we would not wish to have a joint annual event. It was suggested for further discussion between HARTS, JAROC.NH, and ELARCS that perhaps a Spring Chinese Dinner might be the way to go in 1994, without chasing door prizes but just to have a pleasant social gathering of all the various elements of amateur radio under one roof. If you, our readers, have any ideas or proposals in this matter, please approach your club committee members with your ideas.

### ISRAEL

Ron Gang 4X1MK Kibbutz Urim D. Negev 85530 Israel

Hi to all. The June issue of 73 marked the tenth anniversary of the publication of my first contribution to "73 International." Amazing how fast those years have breezed by and how the scores of my contributions have added up. Going through the back issues shows how much ham radio has

# CB-TO-10 METERS

We specialize in CB radio modification plans and hardware. Frequency and FM conversion kits, repair books, plans, high-performance accessories. Thousands of satisfied customers since 1976! Catalog \$2.

**CBC INTERNATIONAL** 

LOU FRANKLIN/K6NH - Owner P.O. BOX 31500X, PHOENIX, AZ 85046

## 1993 CALL DIRECTORY

Call Directory .....\$10

All three - \$25

**BUCKMASTER PUBLISHING** 

703: 894-5777

CIRCLE 170 ON READER SERVICE CARD

800: 282-5628

## Performance SOFTWARE

KaGOLD for Kantronics w/V5 rom PkGOLD for AEA PK-88,232,2232

Invest in the GOLD standard today! Easy operation with incredible power!

- Conferencing
   Background
   File Transfers
  - Robot CQs Logging Macro Files
     Automatic QTH/QSL Exchange Advanced Text Handling
    - 95 page Manual
    - Extensive Help System Quick Reference Guide
    - Nothing Else Comes Close
    - Only \$79.95 plus \$5 s/h

InterFlex Systems Box 6418

Laguna Niguel

CA 92607

00000 日〇〇

**MasterCard** Call or write today

for more details! Phone 714 496-6639

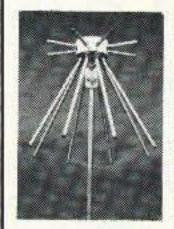
CIRCLE 77 ON READER SERVICE CARD

## (On Microfiche)

Shipping per order \$3

Mineral, Virginia 23117

## Low-Angle Radiation and a Gigahertz of Coverage on VHF/UHF! The FLYTECRAFT" Model CFN



Listen

for them

 The Model CFN is the ultimate compact, rugged antenna for 50 to 1.3 Ghz use. (Transmit from 144 to 1.3 Ghz) • Average SWR - 1.5 across transmit range. . Amateur radio licensees operate all bands -2M, 220, 450, 900, and 1.2 Ghz · Novices! Ideal for operation in 220 or 1.2 Ghz band for which you have privileges. . Low vertical angle radiation . Large capture area • Rated 200W • Use indoors or out: CFN is lightweight, but tough withstands hurricane-force winds. Instant assembly – ideal for permanent, portable, or Field Day! • Attractive, strong design. Unique, futuristic appearance. 23.25" high.

on the air!

FLYTECRAFT™ Model CFN ~ \$79.95 Send Check or \$ Order to: FLYTECRAFT ™ P.O. Box 3141 Simi Valley CA 93093 ~ Add \$5.50 s/h continental U.S.

Built with pride & sold worldwide ~ FLYTECRAFT™ USA

VISA/MC PHONE ORDERS Satisfaction Guar. 800-456-1273 M-F 9A-5P (PT) 805-583-8173

CIRCLE 251 ON READER SERVICE CARD

## Walking-Stick Yagi? Hold it in your hand—it's a walking stick

made of aluminum with rubber ends. But inside are all the elements of a 4 element yagi that .. goes together in 2 minutes. Ready for the T-Hunt. Ready to get your signal out of a hole into the repeater. No little bits to drop and get lost. Everything fits clean and tight and tough. 2meters \$79, 70 cm \$49. Weighs only 1 lb. Add \$6 Shipping & Handling. Info \$1.

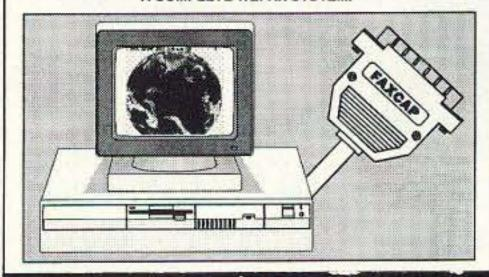
AntennasWest Box 50062-S Provo UT 84605 Order HotLine 801 373 8425

CIRCLE 324 ON READER SERVICE CARD

## EFAX FOR \$29.95

DON'T PAY BIG BUCKS TO GET THE FAX. RECEIVE WEFAX/RTTY/CW/PACKET/PRESS AND MORE WITH THIS AMAZING DEVICE CALLED FAXCAP.

NO POWER SUPPLY NEEDED, DRAWS POWER FROM YOUR COMPUTERS SERIAL PORT. ALL THAT'S REQUIRED IS AUDIO FROM YOUR GENERAL COVERAGE RECEIVER. COMES COMPLETE WITH DISC CHOCK FULL OF SOME OF THE BEST SHARWARE PROGRAMS FOR ALL MODES. BEING SOLD ALL OVER THE WORLD JUST BY WORD OF MOUTH, THIS IS THE FIRST ADVERTISING OF THIS PRODUCT. THE FAXCAP WAS FEATURED IN THE SPEC-COM JOURNAL MAGAZINE, AND MENTIONED IN SEVERAL MAGAZINES AS THE BEST VALUE FOR A COMPLETE WEFAX SYSTEM.



INCLUDE \$4.00 S&H FOREIGN ORDERS \$5.00 S&H

HOME OF THE FAXCAP 122 PHILLIPS RD. HAZEL GREEN, AL 35750 (205) 828-7127

CIRCLE 358 ON READER SERVICE CARD

73 Amateur Radio Today • August, 1993 77

developed in my country in so many different areas. I don't know for sure, but I would hazard a guess that I'm your most veteran Hambassador still appearing regularly in the column without a break.

For the record, I am 43 years old, married with one child, an electrician by trade, have been a farmer, and still participate from time to time in the agricultural ventures of my kibbutz. I've held a ham license since 1965, RF being a long-term addiction that I have not succeeded in shaking. I've dabbled in many facets of the hobby over the years, including 160 meters DXing and general HF Dxing and ragchewing, and built all my own antennas. My latest interests in the hobby are satellites (mainly OSCAR 13) and VHF packet. I am also an artist, with paintings mainly, but not exclusively, celebrating the plains of the western Negev region of Israel. Some of these paintings may be found in private collections in Israel, Holland, the U.S., and Canada.

From time to time a reader will write me with a specific request for information or with a desire to set up a sked. The demands of a busy, working life do not allow me to accede to all these requests as time is a very scarce commodity. However, over the past 10 years I believe that I have covered almost every facet of Israeli amateur radio, and looking up the back issues of 73 will provide most of the answers.

## OKINAWA, JAPAN

David Cowhig 7J6CBQ/WA1LBP AmCon Naha FBU PSC 556, Box 840 FPO AP 96372-0840

The China Radio Sports Association strongly encourages home-brewing by Chinese hams. One enterprising Chinese ham in Shandong Province found a pre-1949 ham radio book and built a working, but unfortunately chirpy, two-tube transmitter with which he worked Chinese and foreign stations. Unfortunately, the parts, the test equipment and the level of these beginning Chinese home-brewers are not good enough to build home-brew equipment which meets the strict Chinese signal stability and bandwidth requirements. A CQ Taiwan ham magazine article concludes that once Chinese hams are able to buy fairly simple transceivers, their persistent efforts to learn foreign languages and CW will put them in touch with hams worldwide. The author predicts that Chinese ham radio will one day be as flourishing as Japanese ham radio.

Sending Chinese hams copies of some of the best home-brew construction articles which have appeared in US, Japanese, and other ham magazines is one way foreign hams can help. The language barrier and the difficulty of adapting a design to locally available parts are obstacles to the Chinese home-brewer, however. Perhaps Chinese magazines could reprint

some of the best articles from foreign ham magazines if reprint permission could be arranged.

There is now no national ham magazine in the PRC. One very popular radio and electronics magazine, Wuxiandian [Radio], published by the China Electronics Association and the Renmin Youdian Chubanshe, does devote a few pages to ham radio each month. The address is Wuxiandian, Dong Changan Jie 27, Beijing, China. Perhaps ham magazines outside China could arrange with Wuxiandian, and whatever other Chinese radio, electronics or ham magazines that will soon appear, to exchange permissions for non-exclusive translation and reprinting of articles without prior notification, just as 73 and the CQ Publishing Co. of Japan have done for several years. In this way, the Chinese magazine can make whatever parts substitutions and design changes are needed so that Chinese readers too can find the needed parts more easily and cheaply in their own area. A subscription to this Chinese language electronics repair technician oriented magazine can be obtained through the Joint Publishing Co., 9 Queen Victoria St., Hong Kong.

The China Radio Sports Association (CRSA) wrote the "Provisional Rules for Regulating Individual Amateur Radio Stations" at the request of the Chinese government to provide a framework which permitted the start of individual amateur radio station opera-

tion using the BA, BD, and BG prefixes on December 22, 1992. These rules provide that all hams shall be a citizen of the PRC of at least 18 years of age, that radio equipment meet national radio emission standards, that the equipment and station be inspected by the provincial or special municipality CRSA, and have proper documents from the CRSA when buying equipment, home-brewing or modifying equipment. The rules require onair politeness, exchange of QSLs for international contacts, and forbid the use of amateur radio to promote business, political or religious activities. Amateur prefixes indicate license class: BA is for a First Class licensee; BD belongs to a Second Class licensee; and BG is for a Third or Fourth Class licensee. These new home ham stations are often homebrew and run low power. Listen for them!

## PEOPLE'S REPUBLIC OF CHINA

Rick Niu, Chief Op BY1QH
Room 316, Building 25
Tsinghua University
Beijing 100084
People's Republic of China
Packet: BY1QH @ BV5AG.#APL.
#CHA.TWN.CHN.AS
VE7CIZ.#VANC.BC.CAN.NA
JA5TX.JPN.AS

Hunter or Niu? Please note that I've changed my last name from Hunter to Niu, my real Chinese surname, in or-

## CornerBeam?

SWR < 1.2:1 across the band Gain of a 15 ft Yagi No dimension over 7 ft 40 dB Front-to Back Ratio 60° Half-power Beamwidth Mounts directly to mast

Mounts directly to mast
Vertical or Horizontal Polarization
2meters \$145, 220 MHz \$145, 70
Weighs only 10 lbs Add \$11 Ship

2meters \$145, 220 MHz \$145, 70 cm \$115, Dual 146/440 \$165 Weighs only 10 lbs. Add \$11 Shipping & Handling. Info \$1.

AntennasWest Box 50062 Provo UT 84605 Order HotLine 801 373 8425

CIRCLE 380 ON READER SERVICE CARD

## SURVEILLANCE Electronic Devices

Transmitter Kits.. \$39.95 ppd., Voice Changers, Telephone Recording Systems, Vehicle Tracking, Bug & Phone Tap Detector & More!

NEW! Telephone PRIVACY PLUS: defeats bugging devices and automatic tape recorders on your line. \$199.00

FOR CATALOG SEND \$5.00 TO...
P.O. Box 337, Buffalo, NY 14226 (716) 691-3476


## **NEW ONLINE CALL DIRECTORY**

Our new HAMCALL service gives you 494,114+ Hams, via your computer. \$29.95 per year — unlimited use!

BUCKMASTER PUBLISHING Route 4, Box 1630 Mineral, VA 23117 703: 894-5777 800: 282-5628

CIRCLE 7 ON READER SERVICE CARD

## TOUCH TONE DECODER:



Decodes DTMF
tones from audio
source, (tape,
phone, radio).
Displays
numbers on LCD
display, 200
Digit memory.
\$169 ppd. USA

T-2000

SURVEILLANCE/COUNTERSURVEILLANCE
catalog \$5.

EMCOM 10 HOWARD ST., BUFFALO, NY 14206 (716) 852-3711 Made in U.S.A.

## GIVE YOUR HR-2510 HR-2600 the same features as the "BIG RIGS" 30 Memory Channels \* Automatic Repeater Offset Programmable Transmit Timeout Programmable Seek/Scan (5 Khz,etc) Programmable Mike/Channel Buttons Programmable Transmit Freq. Limits Extended Frequency Range (10 to 12 meters) \* Priority Channel Split Frequency Many More Features All these features by replacing your radio's existing "CPU" chip! (Priority Channel requires optional hardware) \$59.95 (Optional Chip Socket \$7.50) Includes Operator's and Installation Manuals 4773 Sonoma Hwy. Suite 132 Santa Rosa, CA 95409-4269 Write or call (707) 539-0512 for free information

CIRCLE 265 ON READER SERVICE CARD

Quantity prices available, Dealer inquires welcome

## PackeTerm

AMIGA Packet Radio at its best

You already own the best desktop personal computer ever made. So why use an old "terminal program" with your TNC when you could have...

- Multiple Connects?—Multiple Windows!
   Complete scripting and macros on 3 levels:
- ARexx, Text and File

   Chat, Review, Capture, Print, Send, +more
- Solid multitasking—anytime, all the time!
- · User-definable "button" windows
- Support for multiple serial ports
- Works with all popular TNC's
- 244-pp, carefully detailed, indexed manual
- Easy to use—Plus much, much more!

Only \$99.95 + Shipping, and you can order toll-free:
(800) 852-6442 (9-5 MST)

M/C W VISA COD

## BLACK BELT SYSTEMS

We put the POWER in Amiga software!

der to avoid getting you confused. I am Chinese.

TUARC SPECIAL EVENT '93 . . . Having received the formal approval from the State Sports Commission of China, TUARC is going to establish a special event station-BT2000BJ-May 23 through 31 and July 1 through 31. This somewhat different callsign is exclusively dedicated to showing our wholehearted support to Beijing's bid for the 2000 Olympic Games. We will mainly operate on the SSB phone mode (and also CW and RTTY) on practically all HF bands, including 12, 17, and 30 meters, especially 10 MHz CW. This might be the very first time "BT" is on the WARC bands. TWINS ... Failure and Success are twinsthis is exactly what we have learned from the recent antenna construction. With an outstanding book on hand and with Dieter/DJ7BU's professional instruction, we got a Zepp antenna built and working on March 20, but later the haphazard weather during this time of year caused some more trouble and crushed our well-designed, good-looking cubical quad on April 18. Thanks to Dieter's confidence and our perseverance, we quickly recovered and bettered the two old beams on April 25. Another dipole was getting the attention of passers-by on May 1, a real "Labor Day." The original ground plane will remain and we may put up an inverted V before the BT2000BJ Special Event.

CLASSROOM . . . The antenna is

"everything" for working DX, but not everything for getting skilled ops to work DX. In order to get fully prepared for the high likelihood of pile-ups during the BT operation, Rick has started a 2nd session of the TUARC Amateur Radio Class and has gotten 15 more students involved. All of this group of boys and girls have a good command of English and a cooperative and progressive nature.

BT5HPW . . . Assisted by the Xinhua News Agency in Hong Kong, the Young Pioneers of China and the Hong Kong Girl Guides jointly started their North-American-Indian-type camp life in Hangzhou on April 5. A TS-50S and an AT-50 automatic antenna tuner were carried to the camping site, and the Special Event callsign BT5HPW remained busy on the air until the 19th of April.

LARRY AND JIMMY . . . Rick had a lovely chat April 30 with Jimmy BV4AS/7 and Larry BV7/N4VA, who were on their way to Penghu Island near Taiwan. Larry, as an American volunteer and the ITU Region 3 Coordinator, had just come back from his CW teaching in Bangladesh (S21). We wish Larry the best of good luck in whatever he'd like to undertake in the future and will look forward to learning Morse code from him sometime soon.

SUNSHINE COAST . . . TUARC is very grateful that the Sunshine Coast Amateur Radio Club (SCARC) in Australia sent out a quick response to our ham-related magazine request. Rick




Photo B. Ron Gang 4X1MK, who has been 73's Hambassador to Israel for 10 years.

was happy to be informed by Ron VK4DRC and Joe VK4GEL that a package has been sent via surface mail. "ALMOST" HAM VISIT... While busy working a European pile-up on April 3, Rick heard, "Hi Rick. This is Ken G3OCA, and I'm flying to Beijing May 5." Ken did make the trip but, because of a temporary change of his tour schedule, we were unable to have

an eyeball QSO. TUARC would like to thank Ken for the nice info and we'll see you next time.

Thank you for reading China Ham News. Any of your comments and/ or suggestions are appreciated. If at any time TUARC can be of help to you, don't hesitate to ask. Remember that you have quite a few friends in Beijing.

## SATELLITE T.V.

Factory Direct to Your Door Echostar • Startrak • Houston Tracker • Orbitron

24 Hr.
Pricing
Hotline

Call for FREE Huge Color Catalog
 Domestic & International Systems
 Huge Savings!

4749 NW 98th Lane • Coral Springs, FL 33076

CIRCLE 157 ON READER SERVICE CARD

## CABLE T.V. CONVERTERS

Jerrold™, Oak, Scientific Atlantic, Zenith, & many others. "New" MTS stereo add-on: mute & volume. Ideal for 400 & 450 owners.

1-800-826-7623



B & B INC.

3584 Kennebec, Eagan MN 55122

CIRCLE 21 ON READER SERVICE CARD

## Where's the Fun?

The 10 meter test had started, and I expected the band to open about the time I arrived at the motel. Rig and gel cell were in the trunk, Maxi-J was right beside, rolled up inside the launcher pail. Room with a view. Maxi takes off from the balcony sloping down to a tree. His tail slips under the door. And I'm 59 in Japan.

J-10 J-15 J-17 J-20 J-30 J-40 Pack

\$39 \$42 \$47 \$49 \$59 \$69 \$1 Add \$6 Post & Handling USA & Canada \$14 others

AntennasWest Order Hotline:
Box 50062-S, Provo UT 84605 800-926-7373

CIRCLE 132 ON READER SERVICE CARD

## 225-400 MHZ RF AMP



AM-6155/GRT UHF POWER AMPLIFIER, conservative 50 watt output from 10 W input using 8930 or DX393 tube (no choice) in silver-plated cavity drawer with 175-turn dial. Mainframe has metered solidstate power supply; requires 120/240 VAC 60 Hz and +20 V reg 60 ma. 7x19.5x18.5, 80 lbs sh (UPS in 2 pkgs.) USED-not tested w/schematics ........ \$235

VARIABLE OSCILLATOR for R-390A receiver; NOT Collins mfg. 4 lbs sh.

#VFO-390A-OH, GOV'T RECONDITIONED ...... \$45

Prices F.O.B. Lima, O. • VISA, MASTERCARD Accepted.
Allow for Shipping • Write for latest Catalog
Address Dept. 73 • Phone 419/227-6573 • Fax 419/227-1313

## **FAIR RADIO SALES**

1016 E. EUREKA • Box 1105 • LIMA, OHIO • 45802

CIRCLE 75 ON READER SERVICE CARD


## SAM Amateur Radio Callsign Database

For your PC Compatible. Find Hams by Callsign or Name. Browse thru calls. Full export by QTH with custom output. All U.S. and Canada Calls. Ideal for mailing lists, QSLs, etc. Uses 16 MB Hard Disk. High Density Floppy (1.44 or 1.2) required for install. Updates and options available. Interfaces to LOGic, LogMaster, HyperLog and others. Demo disk \$3.00.

County Cross Reference Option adds county to address info. Lookup or export all Hams in a county. Only \$7.50.


\$39.95 \$5 s/h VISA/MC RT Systems Inc. Box 8, Lacey's Spring, AL 35754 205-882-9292

# MIDWEST WOOD PRODUCTS



Display your license and callsign on a 12 or 24 hour solid oak clock. Letters can be changed. Both size licenses accepted. A great gift for that special ham, or for yourself!

Only \$69.95 plus S & H
Catalog Available
Call Today
616-677-3706



Six Year Warranty



Midwest Wood Products 16141 24th Ave Coopersville MI 49404

CIRCLE 24 ON READER SERVICE CARD

## SPECIAL EVENTS Number 23 on your Feedback card

## Ham Doings Around the World

#### AUG 1

CROOKED LAKE, IN The annual Land of Lakes Angola Hamfest, sponsored by the Land of Lakes ARC, will be held at Steuben County 4-H Park from 6 AM-1 PM. Talk-in on 147.180; packet: 145.090; 444.358-131.8 tone; 224.94 and 53.050 Angola Rptrs. Contact Sharon Brown WD9DSP, 905 W. Parkway Dr., Pleasant Lake IN 46779. Tel. (219) 475-5897.

#### AUG 8

MINERALWELLS, WV The Mid-Ohio Valley ARC will hold their 5th annual Hamfest at the 4-H Campgrounds from 7 AM-4 PM. Talk-in on 146.745/.145 and 443.050/.550. Contact Ron Ferrell WD8RGZ, (614) 423-5482, or Bill Mc-Clure WF8U, (304) 485-7777.

PEOTONE, IL The 59th annual Hamfest/Computer Festival, sponsored by the Hamfesters RC, Inc. of Chicago, will be held from 8 AM-3 PM DST at the Will County Fairgrounds. Talk-in FM STARS and KARS Rptrs. will be used: STARS 146.64, KARS 146.94, and 146.52 simplex. Club call is W9AA. Contact David F. Brasel NF9N, Hamfesters Radio Club, 7528 W. 109th Pl., Worth IL 60482. Tel. (708) 448-9432.

WHITE PLAINS, NY The Westchester County Center will be the site for the American Radio Relay League—Eastern

New York Section Convention. Sponsor: Westchester Emergency Communications Assn. Vendor spaces must be reserved in advance. Contact WECAFEST '93, Jeanne Raffaelli N2NQY, 544 Manhattan Ave., Thornwood NY 10594. Tel. (914) 962-9666.

#### AUG 13-15

VERNON, CT The 19th Annual Eastern VHF/UHF/SHF Conference will be held at the Quality Inn (on the Hartford Turnpike). To get a registration form, write (with SASE) to: Byron Blanchard N1EKV, 16 Round Hill Rd., Lexington MA 02173. For room reservations, contact Lori Tozier, (203) 646-5700. Special rate available.

#### **AUG 14**

BURLINGTON, VT The Burlington ARC will hold their BARC 41st Int'l. Hamfest at the Old Lantern Campground, Greenbush Rd., Charlotte VT. For camping info, call (802) 425-2120. Talk-in on 146.61/.01, 146.94/.34, 146.52 simplex. ARRL VEC Exams. For general info, call David Berteau, (802) 893-7660.

RHINELANDER, WI The Northwoods ARC, the Rhinelander/Tomahawk Rptr. Assn., and the ARRES, will co-sponsor a Swapfest at the Sugarcamp Town Hall (12 miles north of Rhinelander on Hwy. Listings are free of charge as space permits. Please send us your Special Event two months in advance of the issue you want it to appear in. For example, if you want it to appear in the January issue, we should receive it by October 31. Provide a clear, concise summary of the essential details about your Special Event. Check Special Events File Area #11 on our BBS (603-924-9343). for listings that were too late to get into publication.

17), from 8 AM-3 PM. VE Exams at 9 AM: registration at 8:30 AM. Talk-in on 146.94 Rhinelander Rptr.; also, 145.43 Tomahawk Rptr. For table info, write to Glenn Woods N9GRF, 6569 Hillcrest Dr., Rhinelander WI 54501.

#### AUG 14-15

HUNTSVILLE, AL The 1993 Huntsville Hamfest/ARRL Nat'l. Convention, will be hosted by Huntsville Hamfest, Inc. at the Von Braun Civic Center, beginning at 9 AM both days. Talk-in by K4BFT will be on 146.34/.94. Contact Huntsville Hamfest, P.O. Box 12534, Huntsville AL 35815. Tel. (205) 534-7175.

#### **AUG 15**

CAMBRIDGE, MA The MIT Electronics Research Soc., the MIT Radio Soc., and the Harvard Wireless Club will hold a Flea Market from 9 AM-2 PM at Albany and Main St. Talk-in on 146.52, and 449.725/444.725 - pl 2A - W1XM/R. Get details by calling (617) 253-3776.

EASTON, PA The Delaware-Lehigh ARC, Inc. Computer/Hamfest will be held at the Career Inst. of Tech. beginning at 8 AM. VE Exams. Talk-in on 146.70 W3OK Rptr. Contact Bill Goodman K3ANS, (215) 253-2745 or (215) 258-5063. Also call the DLARC Answering Service. (215) 820-9110.

HAM HELP

QUINCY, IL The Western III. ARC will hold their Swapfest from 8 AM-2 PM at the Eagles Alps Lodge, 3737 N. 5th St. 1 mi N of US 24 and N 5th St. intersection. VE Exams. ARRL table. Talk-in on 147.63/.03, and 146.34/.94. Contact Rod Simon N9MCX, c/o WIARC, P.O. Box 3132, Quincy IL 62305.

#### **AUG 21**

ITHACA, NY The Finger Lakes Hamfest will be held at the Armory Bldg., Rt. 13 and Hanshaw Rd. The Tompkins County ARC will host this event from 7 AM-3 PM. VE Exams - No walk-ins - Register by Aug. 3rd. Talk-in on 146.37/.97. Contact Ross N2ISU, c/o T.C.A.R.C., P.O. Box 4144, Ithaca NY 14852-4144. Tel. (607) 257-3511.

#### **AUG 22**

MARYSVILLE, OH The Union County ARC will sponsor their 17th annual Marysville Hamfest/Computer Show at the Fairground in Marysville OH (near Columbus). VE Exams on a walk-in basis only. Contact Don Sabins N8MGJ, 15704 Jolly Rd., Marysville OH 43040. Tel. (513) 642-0475.

ST CHARLES, MO The St. Charles ARC will host Hamfest93 at the

Number 25 on your Feedback card

Continued on page 82

Number 24 on your Feedback card

# DEALER DIRECTORY

## DELAWARE

**New Castle** 

Factory authorized dealer! Yaesu, ICOM, Kenwood, ARRL Publications Callbook, ARE Hamlink, AEA, Kantronics, Ameritron, Cushcraft, HyGain, Heil Sound, Standard Amateur Radio, MFJ, Hustler, Diamond, Butternut, Astron, Larsen, and much more. DELAWARE AMATEUR SUPPLY, 71 Meadow Road, New Castle DE 19720. (302) 328-7728.

## **NEW JERSEY**

Lodi

North Jersey's newest Two Way Radio and Electronics Dealer is now open. Sales of Ham, Business, Marine and C.B. two way equipment as well as Scanners, Shortwave, Electronic Kits, Antennas, Books, Cable Boxes and more. Friendly service and low prices. Advanced Specialties, 114 Essex Street, Lodi NJ 07644. (201) VHF-2067.

#### **NEW JERSEY** Park Ridge

North Jersey's oldest and finest Shortwave and Ham Radio Dealer. Three minutes from Garden State Pkwy and NY Thruway. Authorized Dealers for AEA, Alpha Delta, Diamond, ICOM, Japan Radio Company, Kenwood, Vectronics, Yaesu, Ham Sales, Lee WK2T. GILFER SHORTWAVE, 52 Park Ave., Park Ridge NJ 07656. (201) 391-7887.

#### **NEW YORK** Manhattan

Manhattan's largest and only ham Radio Store, also full line of Business, Marine, Aviation, Shortwave Radios and Scanners, and Cellular Phones and Beepers. Large selection of Books, Antennas, Test Equipment, coaxial

cable and parts. Full Service Repair Lab on premises. Our 44th Year...We carry all major lines: MOTOROLA, ICOM, KENWOOD, YAE-SU, BENDIX KING, ASTRON, AEA, SONY, PANASONIC, MFJ, CCTV CAMERAS AND MONITORS, BIRD WATTMETERS, FRE-QUENCY COUNTERS, SCANNERS, HY-GAIN, VIBROPLEX, HEIL, CALLBOOK, AR-RL OTHER PUBLICATIONS. Open 7 days M-F, 9-6 p.m.; Sat., 10-5 p.m., Sun. 11-4 p.m. We ship Worldwide. Call, Fax, or write for information and prices. Your one Source for HAM and Business Radios . . . BARRY ELECTRONICS, 512 Broadway, New York NY 10012. (212) 925-7000. FAX (212) 925-7001. OHIO

Columbus

Central Ohio's full-line authorized dealer for Kenwood, ICOM, Yaesu, Alinco, Japan Radio, Standard, AEA, Cushcraft, Hustler, Diamond and MFJ. New and used equipment on display and operational in our new 10,000 sq. ft. facility. Large SWL Department too. UNIVER-SAL RADIO, 6830 Americana Pkwy., Reynoldsburg (Columbus) OH 43068. (614) 866-4267.

#### PENNSYLVANIA Trevose

Authorized factory sales and service. KEN-WOOD, ICOM, YAESU, featuring AMER-ITRON, B&W, MFJ, HYGAIN, KLM, CUSHCRAFT, HUSTLER, KANTRONICS. AEA, VIBROPLEX, HEIL, CALLBOOK, ARRL Publications, and much more. HAMTRONICS, INC., 4033 Brownsville Road, Trevose PA 19047. (215) 357-1400. FAX (215) 355-8958. Sales Order 1-800-426-2820, Circle Reader Service 298 for more information.

We are happy to provide Ham Help listings free on a space available basis. To make our job easier and to ensure that your listing is correct, please type or print your request clearly, double spaced, on a full 8 1/2" x 11" sheet of paper. You may also upload a listing as E-mail to sysop, to the 73 BBS/Special Events Message Area #11. (2400

> baud, 8 data bits, no parity, 1 stop bit, (603) 924-9343). Use upper- and lower-case letters where appropriate. Also, print numbers carefully-a 1, for example, can be misread as the letters 1 or i, or even the number 7. Specifically mention that your message is for the Ham Help Column. Please remember to acknowledge responses to your

Manual/Schematic? B&K 445, EICO 379, EICO 330, SEMCOR RC115, TS-888. Marvin Moss W4UXJ, Box 28601,

requests. Thank you for your coopera-

I am a Grade 7 teacher and for the

Atlanta GA 30358.

tion.

past three years have been teaching Ham Radio as an extra-curricular class for Grades 6 to 9. On May 2, 1993, our supply room was broken into and the majority of our radio equipment, which consists of VHF and UHF gear, was stolen. Because of our limited budget, this equipment cannot be replaced, and therefore, we are seeking donations of any type. Your help will be greatly appreciated. I will reimburse shipping and any other costs incurred. Please forward to Jay Goldring, 327 Seneca Ave., Burlington Ontario, Canada L7R-2Z8.

Wanted: Simple, inexpensive receivers or transceivers for 5.735 MHz USB, for 12 volts DC or less. Could be in kit form. Needed for use in Zaire, Africa for communication between churches. What are the possibilities? Keith Gustafson KB0DRU, BP 1377, Bangui, Central African Republic, Africa.

Can anyone provide me with schematics or manuals for the Gonset G-66B mobile receivers? I will gladly pay reasonable fees. Al Cikas KA9GDL, 412 Radford Dr., Sherman IL 62684.

Needed: Manual and schematic for a Tempo One SSB Xceiver. This is the Yaesu "white face" unit with transistorized VFO. I will gladly pay reasonable copy and shipping charges. Thanks and 73's. Pretty Ogletree NONMC, 3609 Bray Ave., Columbia MO 65203-0877. Tel. (314) 445-2662.

I am looking for info, manual and schematics, for a D&A Maverick HF amplifier. I have been unable to contact the company. If you can help, please call Jim Hassen KB3ANX, (301) 422-1209.

Dealers: Your company name and message can contain up to 50 words for as little as \$420 yearly (prepaid), or \$210 for six months (prepaid). No mention of mail-order business please. Directory text and payment must reach us 60 days in advance of publication. For example, advertising for the April '92 issue must be in our hands by February 1st. Mail to 73 Amateur Radio Today, 70 Rte. 202 N, Peterborough, NH 03458

# ADVERTISERS

R.S	.# page	R.S	.#	page	R.S.	.#	page	R.S	.#	page
18	A.S.A89	15	Comtelco	The state of the s	159	Japan Radio			RAI Enterprises	708
18	A.S.A27	12	Connect Systems		285	JPS Communications		34	Ramsey Electronics	
64	Ace Communications of	199	Crazy Bobs			K-Comm		171	RF Enterprises	
	Indianapolis30	146	Creative Control Produ		46	K-Quest Software			RF Parts Company	
	Action Communications49	150	Digital Audio Equipm		2	Kawa Productions		134	Rose	
	Advanced Electronic Applications9*	181	Digital Communication		151	KDC Sound		254	Ross Distributing	88
94	All Electronics Corporation20	19	Doug Hall Electronics.			Kenwood USA Corporation		•	RT Systems	
	Alphalab75	231	Douglas RF Devices		234	Lentini Communications		71	Rutland Arrays	
76	Amateur Networking Supply27		Down East Microwave		47	Link-Com		294	S&S Engineering	
29	Ameco Corporation75		Down East Microwave		243	Luke Company			Sams	
48	Ameritron55	114	E. H. Yost		233	Maingate Resources		36	Scrambling News	
35	Antennas West26		<b>Eavesdropping Detect</b>		86	MFJ Enterprises		167	Sescom, Inc.	
96	Antennas West76	157	Echotrak		86	MFJ Enterprises			73 Amateur Radio Today	
24	Antennas West77		Electron Processing		160	Micro Computer Concepts		188	SGC Inc	
80	Antennas West78		Emcom Industries		144	Micro Control Specialities		139	SGC Inc	
32	Antennas West79		Engineering Consulting		30	Micro Video Products		250	Software Systems	
36	Antennas West88	199	ERM/Electronic Liquid		24	Midwest Wood Products		244	Software Systems	
5	Antennas West89	83	EUR-AM Electronics		248	MoTron Electronics		183	Spectrum International	
36	Antennas West91	75	Fair Radio Sales		54	NCG		247	Startek	
•	Antique Radio Classified75	33	FB Enterprises		114	Mr. Nicad		93	Tejas RF Technologies	
16	Astron Corporation23	118	Flytecraft		1	Number One Systems Ltd	73	124	Texas Bug Catcher Antenna	
72	Azden Corporation5	251	Flytecraft		82	Oak Hills Research			The Ham Center	
21	B & B, Inc79	169	G & G Electronics		102	ONV Safety Belt		384	The Ham Contact	
41	Barry Electronics Corporation21		Get-Tech		88	Oren Elliot Products		269	Tigertronics	
	BB & W Printing88	193	GGTE			P.C. Electronics		154	Timewave Technology	
42	Bilal Company89	291	Gracilis			P.C. Electronics		299	Townsend Electronics	
	Black Belt Systems78	192	Grapevine Group		178			22	Tri-Ex	
37	Box Products17	102	Hamtronics, Inc.		233	Packet Power		190	U.S. Digital	
56	Buckmaster Publishing76*	182	Handie-Base		200	Pauldon			Universal Radio	
68	Buckmaster Publishing91*	358	Home Of The Faxcap		68	Periphex			Vanguard Labs	
70	Buckmaster Publishing77*	293	IC Engineering		198	Personal Computer Repeater		259	Versatel Communications	
7	Buckmaster Publishing78*	179	Icom		190	Controller	26	14	VHF Communications	
	Burghardt Amateur Radio15	100	Interconnect Specialist		249	Phillips Industries, Inc.		278	Virginia Beach Hamfest	
					311	Pioneer Hill Software		104	Vis Study Guides, Inc	
22	Byers Chassis Kits93	77	Interflex Systems					191	W & W Associates	
90	C&J Engraving83	42	Isotron		394	PKT Electronics		20	Wolfe Communications	
84	C & S Sales, Inc71	112	ITC		49	Polyphaser		94	Xpertek	A STATE OF THE PARTY OF THE PAR
1	CB City International	295	Itech		147	R.L. Drake Company		34	Yaesu Electronics Corporati	C22.5553.3757.AuCLE
05	Cellular Security	175	J•Com		110	Radio Amateur Satellite	ASSOCIATION FOR BUILDING		ZD Engineering	
65	Chipswitch	39	J•Com		153	Radio City		Part of		
89	CM Technologies	55	J•Com		58	Radio Engineers			listings are 73's new advertisers	
99	Communication Concepts, Inc92	010	J.M.S		•	Radio Fun			vertisers who contributed to	the Nationa
10	Communications Specialists, Inc35*	240	Jan Crystals	31	•	RAI Enterprises	83	Advis	sory Committee (NIAC).	



# Radio Fun

"The beginner's guide to the exciting world of amateur radio."

will get you up and running on packet, ATV, RTTY, DXing, and the dozens of other activities that make amateur radio such a great hobby. You'll get equipment reviews geared toward the newcomer. We'll help you upgrade to a higher class license with monthly columns designed to teach you what you need to know in a fun and exciting way. You'll find it all, and more, in the pages of Radio Fun.

Don't wait another minute. Subscribe today for only \$12.97 for one year. That's 12 issues of the only ham radio magazine that is geared especially for the newcomer, or any ham who wants to get more fun and excitement out of amateur radio—Radio Fun!

12 issues for only \$12.97

1-800-257-2346

NAME	CALL	
ADDRESS		
CITY	Si	TATE ZIP
Check	MC	Visa
CARD#		EXPIRES
Class License	Year licensed	73 Subscriber
OST subsci	riber C	CO Subscriber

05N

Blanchette Park, 6:30 AM-2:30 PM. Vendor area open 9 AM. Talk-in on 146.07/.67. Contact Scott Schultz NOUVM, 241 Burning Leaf Dr., St. Peters MO 63376. Tel. (314) 928-7267. VE Exam pre-registration: (314) 524-3254.

TOWSON, MD The 3rd annual Moose ARC Ham and Computerfest will be held 8 AM-4 PM at the Loyal Order of Moose, Towson Lodge 562. Talk-in on 145.330 and 224.12. Advance registration and info, Nick Nickles WZ3J, (410) 668-2363, or write: Loyal Order of Moose, Towson Lodge 562, MOOSEFEST, 8801 Mylander Ln., Towson MD 21286.

#### AUG 22-23

ALBUQUERQUE, NM The New Mexico Army Nat'l. Guard Armory, 600 Wyoming Blvd. N.E., will be the location for the Duke City Hamfest/ARRL Section Convention. Sponsors: The Duke City Hamfest and associated Clubs. Talk-in on 147.10 MHz Rptr. (+600 kHz), Rio Rancho K8BI. SASE to: The Duke City Hamfest, P.O. Box 6552, Albuquerque NM 87197-6552.

#### **AUG 28**

CHAFFEE, NY The PROS (Pioneer Radio Op. Soc.) will sponsor a Hamfest from 6 AM-5 PM at Manion Pk. Talk-in on 145.390 and 444.175. Contact Paul Sumski KA2ZMC, P.O. Box 334, Arcade NY 14009. Tel. (716) 492-3198.

FREDRICKSBURG, VA Call AC4SK at (703) 373-7076; or AC4MB at (703) 891-5581, for details about VE Exams to be conducted at the Central Rappahannock Library.

ARC, Inc. will host its 2nd annual Ham Fest at the Civic Center beginning at 9 AM Sat. morning. Set-up Fri. Aug. 27th from 4 PM-9 PM and Sat. Aug. 28th from 8 AM-9 AM. VE Exams, all classes.

GARDNER, MA The 1st annual Flea Market to be sponsored by the Mohawk ARC, will be held rain or shine at Mohawk Drive-In Theater. Talk-In on 145.370 -600. Contact Bill WJ1Y at (508) 939-2643. Doors open at 0800 hrs.

MANVILLE, NJ The Somerset County ARS will hold its annual Hamfest at the Manville Civil Defense Bldg. at 60 Weiss St., starting at 8 AM. Talk-in on 448.175 (-5), 224.88 (-1.6), 146.53 simplex. Call Ron Walkoviak N2RPK, (908) 685-1191, 6 PM-9 PM; or Pete Sepesi WA2OCN, (908) 722-2890, 6 PM-9 PM.

ROSEAU, MN A Hamfest will be held by the Woods Rptr. Assn., at the Roseau High School Gym, Hwy. #11 E., beginning at 10 AM. VE Exams. Talk-in on 147.69/.09 and 146.40/147.00. Reserve before Aug. 20th. Contact David Landby KB0HAP, Rte. 3 Box 10, Warroad MN 56763. Tel. (218) 386-1092.

#### **AUG 29**

LEBANON, TN The Short Mountain Rptr. Club will hold a Hamfest at Cedars of Lebanon State Pk., U.S. Hwy. 231, 7 miles S of I-40. Time: 7 AM-3 PM. Talk-in on 146.91. Contact Mary Alice Fanning KA4GSB, 4936 Danby Dr., Nashville TN 37211. Tel. (615) 832-3215.

YONKERS, NY Yonkers Municipal Parking Garage, on Main St., will be the location for the Hamfest/Computerfest being held by The Yonkers ARC, from 9 AM-3 PM. Talk-in on 146.865/R, 440.150/R, and 146.52 simplex. Get the details from John WB2AUL, (914) 963-1021; or Jim N2ONM, (914) 969-5182.

#### **SEP 3-4**

ALOMOGORDO, NM The Alamogordo ARC will hold its 9th annual Hamfest on Fri., Sep. 3rd, from 3 PM-9 PM; and Sat.,

Sep. 4th from 8 AM-2 PM. VE Exams will be held on Sat. at 9 AM for all classes; call Ole Jorgensen WA5IPS, (505) 437-5896. For Hamfest info, contact Bill Leehan N5SUM, (505) 437-9781.

#### **SEP 19**

RAWHIDE, AZ Thirteen local Amateur radio clubs of Phoenix AZ will sponsor a Family Amateur Radio Event beginning at 10 AM at a Pavilion in Rawhide. Loads of events. Talk-in on 146.76. For details, write to: FARE, P.O. Box 9219, Phoenix AZ 85068.

#### SPECIAL EVENT STATIONS

#### **JUL 29-AUG 1**

OSHKOSH, WI Members of the Fox Cities ARC will operate W9ZL 8 AM-5 PM daily, from the Experimental Aircraft Assn. Fly-In and Convention (at the "Pioneer Airport" adjacent to the EAA Aviation Museum). Operation will be on the General phone portions of the HF bands, as well as RTTY and CW, as conditions permit. The Club will also be giving "on grounds" convention info on 146.520 simplex. To get a 8 x 10 certificate, send proper QSL and SASE only to Wayne Pennings WD9FLJ, 913 N. Mason, Appleton WI 54914.

#### AUG 1

SKOKIE, IL Members of the Orchard Village RC will operate N9HEL from 1600-2300 hrs., in the lower 25 kHz of the General 20, 15 and Novice 10 meter SSB subbands (depending on band conditions). Orchard Village is a residence for the developmentally disabled, and this station will give their radio club members (all studying for Novice class licenses) an opportunity to practice their skills, as well as demonstrate amateur radio to other residents and guests. For a QSL, send your QSL and SASE to Gloria Beverly, c/o Orchard Village, 7670 Marmora, Skokie IL 60076.

#### **AUG 7-8**

LANNON, WI Special Event Station W9WK, will be operated by the Milwaukee A.R.E.S., 0200Z Aug. 7-2000Z Aug. 8, to celebrate the 3rd annual "Picnic Ham" held at Menomonee Pk. Operation will be in the General phone and CW bands on 75, 40, 20, 15 and 10 meters. For a certificate, send QSL and a 9 x 12 envelope (with 2 units of postage) to W9WK, c/o John Leekly, 757 N. Broadway, Suite 306, Milwaukee WI 53202.

MT. DAVIS, PA The Somerset County ARC will operate NJ3T from the Highest point in Pennsylvania. Operation will be on the lower 50 kHz of the General class phone bands, on 10-80 meters as conditions allow. For a certificate, send QSL and SASE to Jim Crowley NJ3T, R.D. 5 Box 223A, Somerset PA 15501.

#### **AUG 13-SEP 6**

ISLINGTON, ONT., CANADA Station VE3CNE, Toronto, will operate 1400Z-0200Z, in conjuction with the Canadian Nat'l. Exhibition. Frequencies: Even hours: 14.015 MHz, CW and SSB; 14.150 MHz SSB listening; Odd hours: 7.020 MHz, CW and SSB; 7.075, SSB listening. For details and QSL response, mail to VE3CNE, P.O. Box 307 Stn. H, Toronto, Canada M4C 5J2.

## AUG 14

MIAMISBURG, OH Members of the Mound ARA will operate W8DYY 1200Z-2200Z; the phone portion and Novice 10 meters, General portion of 20 and 40 meters, to celebrate the 175th Anniversary of Miamisburg. For QSL card, send SASE to MARA, c/o Jeem Newland

WB8RXI, 240 Carlwood Dr., Miamisburg OH 45342.

#### AUG 14-16

BENNINGTON, VT The Southern VT ARC will operate N1JIF 1400Z-0500Z, to commemorate the Battle of Bennington and the 3rd Anniversary of SOVARC. Operation will be in the 80-15 meter General phone subbands and the Novice 10 meter phone subband. For parchment certificate, send QSL card, contact no., and a 9 x 12 SASE to Micky Corrow N1JIF, RR2 Box 48, Bennington VT 05201-9537.

#### **AUG 14-18**

ST. PAUL ISLAND, NOVA SCOTIA Members of the West Island ARC of Montreal are planning an expedition to St. Paul Island, and plan to operate Station CY9CWI in CW, SSB, and RTTY. Operations begin at 0000Z Aug 14 and will continue through Aug 18. Times are tentative. Frequencies: CW (MHz) 1.835, 3.505, 7.040, 10.120, 14.035, 18.105, 21.040, 21.120, 28.050; SSB (MHz) 1.840, 3.780, 7.205, 14.195, 18.130, 21.295, 24.490, 28.395; RTTY (MHz) 3.590, 7.040, 14.090, 21.090, 28.090. Address QSLs to the West Island ARC, Inc., P.O. Box 884, Pointe-Claire/Dorval, QC. H9R 4Z6, Canada. Address inquiries to Fred Archibald VE2SEI, 130 Embleton Crescent, Pointe Claire QC. H9R 3N2 Canada.

#### AUG 14-22

KNOX, PA Knox-area hams will operate KE3CN, N3IOP, W3MBD, and KA3WJJ, to commemorate the annual "Horse Thief Days Festival." Operation will be in the 40, 20, 17, and 15 meter bands, and 28.350 Novice. For a certificate, send QSL and SASE to Gloria Barlett N3IOP, Box 12, Knox PA 16232.

#### AUG 18-25

CALGARY, ALBERTA, CANADA The Calgary ARA will operate Station CH8MNP from Cameron Island (100 Kms from Magnetic North Pole) on 160-6 meters, all bands. Frequencies: 28460, 28560, 14260, 21260, 7060, 3760; CW, 5 up from bottom edge of bands. QSL to CARA, Box 592 Stn. M, Calgary Alberta T2E 5J6, Canada. Please include IRC, Canadia postage stamps or equivalent.

#### AUG 20-22

SOCORRO, NM The National Radio Astronomy Observatory ARC will operate Station NA5N for the dedication of NRAO's Very Long Baseline Array (VL-BA), a continent-wide system of radio telescopes that will be the world's largest dedicated astronomical instrument. NA5N will operate from 1800Z Aug. 20-0200Z Aug. 21; and from 1800Z Aug 21-0200Z Aug 22, on 80, 40, 20, 15 or 10 meters, depending on propagation, in the lower portions of the General-class phone and CW segments. A special net including amateurs from the VLBA antenna sites and other NRAO observatories will be held at 1800Z Aug. 21st on 14.250 MHz. For QSL, send QSL and SASE to NRAO ARC, P.O. Box O, Socorro NM 87801.

#### **AUG 21**

FRANKFORT, NY Members of the Fort Herkimer ARC will operate AA2AT 1200Z-1800Z at the fairgrounds, in conjunction with the Herkimer County Fair. Operation will be on 10 meters Novice phone, lower portion of 15 meters Novice CW, and the lower portion of 15 and 20 meters General phone, per band condi-

tions. For a certificate, send QSL and SASE to FHARC, c/o Madeline M. Loiacano AA2AT, 342 Fourth Ave., Frankfort NY 13340.

#### AUG 21-22

SAN RAFAEL, CA The Marin ARC, Inc. will operate W6SG 1000-1600 hrs. (PDT), from the clubhouse locations at Hamilton AFB and the San Rafael Red Cross, to commemorate the 60th Anniversary of the club. Operation will be on all bands, all modes, including the Novice subbands. Look for W6SG at the lower portion of each subband. For a certificate, send QSL and SASE to MARC, P.O. Box 151231, San Rafael CA 94915-1231.

VANCOUVER, WA Station W7AIA will be operated by the Clark County ARC to help the Northwest Antique Aircraft Club to celebrate the 34th annual Fly-In at Evergreen flying field, just East of Vancouver. Operation will be in the lower portion of the General phone bands; 40, 20, 15, with possible operation in the 10 meter novice band, and 75 meter band at night. For a certificate, SASE to CCARC, P.O. Box 1424, Vancouver WA 98668.

#### AUG 21-23

ENGLEWOOD, NJ The Englewood ARA, Inc. invites all amateurs the world over to take part in the 34th Annual New Jersey QSO Party. The contest is from 2000 UTC Aug. 21-0700 UTC Aug 22; and from 1300 UTC Aug. 22-0200 UTC Aug. 23. Get details from Englewood ARA, Inc., P.O. Box 528, Englewood NJ 07631-0528.

#### **AUG 27-SEP 6**

N. SYRACUSE, NY The Liverpool Amateur Rptr. Club will sponsor a Special Event Station at the 1993 New York State Fair. A morse code "test" for children will also be available, with a certificate earned for sending their name. Operation will be from 10 AM-9 PM each day, on Packet, HF, and VHF, in the bottom 25 kHz of the General phone and CW portions of 80, 40, 20, 15, and 10 meters. The station will be located in a 1910 Caboose owned by the CNY chapter of the Nat'l. Historical Railway Soc. Certificates will be sent for all contacts.

#### **SEP 1-6**

MT PLEASANT, IA The Mt. Pleasant IA ARC will operate W0MME at the Midwest Old Threshers Reunion. Frequencies: 3970 kHz, 7243 kHz, 14271 kHz, 147.39 (+600) and 444.950 (+5 MHz) Rptrs. For QSL, send SASE to Dave Schneider WD0ENR, RR3, Box 307A, Mt. Pleasant IA 52641.

#### SEP 4


PANAMA CITY, PANAMA The Radio Club de Panama will host "CQ Contest Anniversary Radio Club of Panama" between 00:01 and 23:59 GMT, on 40, 20, and 15 meters, to celebrate the 22nd Anniversary of the founding of the club. For details, contact Radio Club de Panama, Anniversary Contest, P.O. Box 10745, Panama 4, Panama. Fax: (507) 26-4477. Packet: HP1COO@HP1XNE.#PANCTY.PAN.SA

#### SEP 5-6

AUBURN, IN The North East Indiana ARC will operate N9JHF 1400Z-2100Z Sep. 5 and 6, to honor the Auburn-Cord-Dusenberg days. Operation will be in the lower 25 kHz of the General phone and CW bands, 40-10 meters. For QSL, send QSL and SASE to NEIRC/ACD, P.O. Box 745, Auburn IN 46706.

82 73 Amateur Radio Today • August, 1993

## WEFAX To The Max



## GOES/WEFAX 3.0 \$250

PC GOES/WEFAX 3.0 is a professional fax reception system for the IBM PC. It includes an AM/FM demodulator. software, cassette tutorial and 325 page manaul. Check this partial list of our advanced features:

Res. up to 1280x800x256 APT Lat/Lon. Grids Unattended Operation Colorization Zoom, Pan, Rotation Contrast Control Tuning Oscilloscope Photometry/Histograms

Orbital Predcition Frame Looping PCX & GIF Export Grayscale Printing Infrared Analysis Variable IOC & LPM

PC HF Facsimile 6.0 is a complete shortwave FSK fax system for the IBM PC. It includes an FSK Demodulator, software, 250 page manual and tutorial cassette. Call or write for a complete catalog of products.

Software Systems Consulting 615 S. El Camino Real, San Clemente, CA 92672 Tel:(714)498-5784 Fax:(714)498-0568

CIRCLE 250 ON READER SERVICE CARD

Say You Saw It In 73 Amateur Radio Today

## **Personal Autopatch**

Make and receive telephone calls from your mobile or HT with your own personal autopatch. Connect to phone line and transceiver microphone, PTT, and speaker jacks.



NEW! Now with memory backup.



- Full duplex or simplex with courtesy beeps.
- · Programmable local and long distance codes.
- Automatic CW identification.
- Microprocessor controlled timeout protection.
- · Controlled by VOX or carrier detect.
- Regenerated DTMF or pulse dialing.
- · Separate external remote control output. 1.5"Hx4.6"Wx5.05"D shielded metal cabinet.

Personal Autopatch SDP-600 .... \$249.95 12Volt power adapter ...... 11.95

Shipping and handling \$5 in US, \$15 foreign.



30 day money back guarantee. 90 day warranty.



j•Com· 793 Canning Pkwy · Victor, NY 14564 (716) 924-0422 - Fax (716) 924-4555

CIRCLE 39 ON READER SERVICE CARD


## High performance low price Enjoy logging the easy way

"EZlog Plus is now my main log. It does everything and it's so easy... the CW keyboard is fantastic, the best I've ever used..." Jan Robbins, NØJR

- \* 4 time-zone clocks \* CW keybd w/mem. + 5/40 wpm
- \* lambic keyer \* DXCC, WAS, & QSL tracking w/reprts \* Contest mode \* Auto entries \* Scrolling log display
- \* Mail labels \* Icom & Kenwood Trx control \* DOS shell
- \* Beamheadings \* Search any item \* Full db mngmnt Voice recorder control
   Interface schematic included
- \* Much more \* Callsign required \* Demo disk \$5.00

For XT / AT with 640k, printer & com ports

Add \$3.00 s&h to non-USA orders \* US Check or MO Specify 3.5" or 5.25" disk \* Arizona orders add 5.5% tax



RAI Enterprises (602) 848-9755 4508 N. 48th Dr. Phoenix, AZ 85031 USA

## PERSONALIZED BELT BUCKLES and RUBBER STAMPS

Solid brass Belt Buckle uniquely designed for ham radio operators and personalized with your call sign for only \$22.00 plus \$3.50 shipping and handling per buckle ordered, outside the U.S. add \$7.50. Rubber Stamps with call sign, name and address for \$6.00 plus \$2.30 shipping and handling, outside the U.S. add \$3.80.

PLEASE ENCLOSE YOUR CALL SIGN

Please send check or money order to:


## C & J ENGRAVING

P.O. Box 1433

Broken Arrow, OK 74013-1433

CIRCLE 390 ON READER SERVICE CARD

## RUTLAND ARRAYS FOR THE ULTIMATE PERFORMANCE VHF/UHF ANTENNAS & ACCESSORIES



## EME:ATV:OSCAR:TROPO:FM:PACKET

MODEL	Freq. #	Ele	Length	Meas. Gain	Cost
RA4-50	50-51MHz	4el	12.3 ft	8.25 DBd	139.95
RA7-50	50-51MHz	7el	26.5ft	10.5 DBd	279.95
RA8-2UWB	144-148MHz	8el	11.8ft	11.2 DBd	91.75
FO12-144	144-146.5MHz	12el	17.3ft	12.6 DBd	142.50
FO12-147	145-148MHz	12el	17.3ft	12.6 DBd	142.50
FO15-144	144-145MHz	15el	25.1ft	13.8 DBd	192.50
FO16-222	222-225MHz	16el	17.3ft	14 DBd	129.95
FO22-432	432-438MHz	22el	14ft	15.8 DBd	114.95
FO22-ATV	420-450MHz	22el	14ft	15.8 DBd	114.95
FO25-432	432-438MHz	25el	17.1ft	16.5 DBd	134.95
FO33-432	432-438MHz	33el	24.3ft	17.8 DBd	223.95
FO11-440	440-450MHz	11el	6ft	12 DBd	69.95

## ALSO AVAILABLE

POWER DIVIDERS-STACKING FRAMES CALL OR WRITE FOR OUR NEW CATALOG

WE USE ONLY 6061-T6 ALUMINUM OF U.S. MANUFACTURE

## RUTLAND ARRAYS

1703 WARREN ST \* NEW CUMBERLAND PA 17070 Orders 1-800-536-3268 Info. 1-717-774-3570 7pm-10pm EST

**DEALER INQUIRIES ARE INVITED** WE DESIGN AND BUILD ANTENNAS FOR PERFORMANCE NOT PRICE!

CIRCLE 71 ON READER SERVICE CARD

## NEVER SAY DIE

Continued from page 4

mainly made equipment for the military.

I'd just started 73, so this bomb almost put my fledgling magazine out of business. Worse, the ARRL proposed rule change also discouraged school radio clubs and almost 100% of them folded up.

That's when we lost our infrastructure . . . our main source of new hams. Up until that time 80% of our new hams had been teenagers, according to an ARRL study. Fifty percent of the newcomers were either 14 or 15 years old. Further, the study also showed that 80% of these newcomers went on to high-tech careers as a result of their interest in amateur radio. Thus, once we lost our source of new hams, our communications and electronics industries lost their major source of recruits. I don't know how much this contributed to our loss of consumer electronics industries to Japan, but there's no way this could have made things better for us.

So here we are in 1993. I'm not really sure what good reason there is for our hobby in today's world and as we are running it. We have little need for the Morse code any longer. We have little need for much in the way of electronics education since we are building little and repairing not. Thus, if our exams are going to be relevant to what we're actually doing, what kind of questions should be asked?

We do want ops to know the rules, even if many ignore or flaunt them. And we'd like them to know how to be good operators, even if their personal craziness keeps them from doing this. It would be nice if they had a concept of how our bands are laid out and how each one works. Perhaps we should ask that they have an understanding of how the various modes work . . . what FM and AM mean. How SSB works. How RTTY and SSTV work. How packet works. How to make satellite contacts. How repeaters work. Things like that. It could be helpful if they had an understanding of antennas and how to tune them. They might burn out fewer finals. And how about knowing how to tune receivers? And how to keep from turning up their compression control and messing up the band?

I wonder if we might be able to include at least a basic courses on how to talk, something that has been sadly needed for years? We've got rag-chewers who've been saying the same stupid things for years, without one ounce of brains showing through. Their rag is so thoroughly chewed it's about dissolved.

The code. Yes, I know we need some sort of filter to keep the good guys out and let in as many crazies as we can. The code has served this purpose admirably for decades. I see where an Extra Class licensee just had his ticket pulled for transmitting false distress signals. Two other Extra Classers were put in prison for bad language on CB. Another took a gun and shot his co-workers. Great filter we've been using. The only fairly sane Extra Class licensees I know cheated to get their tickets using the Bash system.

Yes, I know all about the ITU requiring a knowledge of the code for operation under 30 MHz. I also know that the ITU

does not specify any speed, so we could just as easily let 5 wpm be the only code speed we check for all classes of IIcense. The nice thing about 5 wpm is that you don't even have to be able to copy the code to pass a test at that speed. You can just write down the dots and dashes and then decipher them at your leisure. It doesn't take much effort to at least learn the code characters. I did it one night when I was 12 and was getting dressed to go to a Boy Scout meeting. Took maybe a half hour, tops, and I've known 'em ever since.

It doesn't take long to memorize stuff like that. I had to memorize the Greek alphabet during a fraternity initiation. That took maybe 10 minutes and I've known it ever since. Now and then it comes in handy. Handier than the code ever has.

#### The Up and Down Sides

What would be the benefit of going to one class of license? Well, it would save a lot of money and a lot of aggravation. It would also result in our having a lot more hams. And that, in turn, would result in our having more political clout.

Oh, my God, think how crowded the bands would get! Maybe. On the other hand, we need some pressure to get us to use the 99.9% of our allocated bands which we are flat out not using yet. We also need some kind of pressure to get us to invent and pioneer some more spectrum-efficient modes of communication.

Oh, we moan and groan about 450 MHz being packed solid. Baloney. It's packed solid with little-used repeater links which could just as easily be moved to 10.5 GHz, where hundreds of them could all share one single frequency, using directional antennas to prevent interference.

We're busy fighting each other for DX, creating pile-ups and worldwide bad feelings. Some fairly simple digital techniques could resolve this mess in a hurry. For that matter, once we go digital, we'll be able to have our stations make DX contacts for us automatically in about a second and we'd be able to work all 400 countries in one day. This might even make it so those of us who have learned to talk might be able to enjoy actually talking with chaps in rare spots around the world.

I can hear the croaking chorus of oldtimers now. If we open the gates our ham bands will be as bad as the Citizen's Band. Only hams who have (a) not listened to our bands in several years and (b) not listened to CB in years could say such a dumb thing.

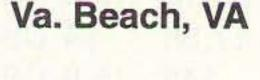
Of course I don't think I've proposed making the ham ticket as easy to get as buying a CB rig, so I doubt we're going to be attracting very many Southern truck drivers. But then here you are arguing with me about how bad this would be and you haven't asked me what I'm proposing in the way of a license test barrier.

I know it's unpolitic to even suggest that there are classes of people in America. Well, Vance Packard many years ago described different classes and did a good job of it. We do have different classes and they stay fairly separate. In fact, they are less flexible these days than they used to be a generation or two ago. It used to be much easier to move up in class.

## 18th Annual Va. Beach HamFest / Computer Fair ™ & PopCom SWL Convention ARRL Virginia State Convention

Oct. 2 & 3, 1993 Va. Beach, VA





- ✓ Major Commercial Exhibitors & Dealers
- ✓ Amateur Exams & Upgrades
- ✓ Special Guests Gordon West, WB6NOA & Roy Neal, K6DUE
- ✓ DX Forums Technical Forums
- ✓ Major Computer Dealers
- ✓ Excellent Food Service
- ✓ Held at the Va. Beach Pavilion
- ✓ Plenty of FREE Parking
- ✓ It's still Vacation Time at the Beach!
- Lots of Nearby restaurants, museums, historic sites - Willamsburg, Busch Gardens, Norfolk Naval Base & more!

General Admission - \$5 Advance - \$6 At The Door Tickets Good for Both Days!

Tickets & General Info Manny Steiner, K4DOR 3512 Olympia Lane Va. Beach, VA 23452 (804) 340-6105

Send SASE - Checks Payable to TRC, Inc.

Exhibitor Info Lewis Steingold, W4BLO 1008 Crabbers Cove Lane Va. Beach, VA 23452 (804) 486-3800

**CIRCLE 278 ON READER SERVICE CARD** 

## INTRODUCING THE UNIVERSAL M-400 A totally new concept in code / tone readers!



- M ASCII Swed-ARQ
- **BI FEC-A 爾FAX**

Baudot

Sitor A/B

- III POCSAG
- **GOLAY M** ACARS
- A RTTY-reader and tone-decoder in one! **DTMF** 
  - CTCSS (PL)
- Easy to read two-line 40 character LCD. No computer or monitor required. DCS (DPL)

Forget the limitations you have come to expect from most "readers". The self-contained Universal M-400 is a sophisticated decoder and tone reader offering an exceptional range of capabilities. The SWL will be able to decode Baudot, SITOR A & B, FEC-A, ASCII and SWED-ARQ. Weather FAX can also be decoded to the printer port. The VHF-UHF listener will be able to copy the ACARS VHF aviation teletype mode plus GOLAY and POCSAG digital pager modes. Off-the-air decoding of DTMF, CTCSS (PL) and DCS is also supported. The M-400 can even be programmed to pass only the audio you want to hear based on CTCSS, DCS or DTMF codes of your choosing. The M-400 can run from 12 VDC or with the supplied wall adapter. The Americanmade Universal M-400 is the affordable accessory for every shortwave or scanner enthusiast. Only \$399.95 (+\$6 UPS).

## Universal Radio 6830 Americana Pkwy. Reynoldsburg, OH 43068

♦ Orders: 800 431-3939

614 866-4267 Info.:

## FREE CATALOG

This huge 100 page catalog covers everything for the shortwave, amateur and scanner enthusiasts.

Request it today!

The classes are divided by language, kinds of homes, the clothes they wear, the clubs they belong to, the kinds of cars they drive, their furniture, the foods they eat, and so on. Hams, as I mentioned, tend to center on lower middle class, with almost no lower class people attracted to the hobby, and only a few of the upper middle class. We have a few doctors, lawyers, and business executives, but very few of these are particularly high-earners. Hams tend to center in the \$35,000 to \$65,000 family income range.

The positive side of this sociological excursion is that, being of a similar class, hams tend to be able to get along with each other easily. It results in our ability to talk about things of common interest during our contacts. We tend to have common backgrounds. If you've ever attended a major hamfest or convention you can see this . . . particularly when you compare the mix of people with a CB convention. Different group of people entirely. So it's no wonder hams tend to look down on CBers. We haven't completely eradicated class consciousness in America yet.

Taking all that into consideration we have a little problem for you to talk about and come up with some ideas. If we're going to continue to have a government franchised and supported hobby for middle-class white men we've got to find a way to justify our use of billions of dollars in public resources. We've got to come up with some solid reasons why the rich and the poor, and the other 99.6% of the middle-class, should fund our fun.

Please advise.

#### Wayne Hates CW!

Our CW religious fundamentalists will accuse me of hating CW. I don't hate it. I don't love it either. Do I have any other choices? Yes, I'm opposed to using a code test to keep people out of the hobby. We don't demand a typing test for new hams so we know they'll be adept at RTTY and packet and not have to sit there staring at their keyboard, trying to find the letter they want. We don't even ask newcomers to pass a spelling test.

CW is a fun mode and should be kept that. Those of us who enjoy batting out our conversations with a key should do it because it's fun. Instead we've made the code the biggest ogre keeping people out of the hobby. That's one way to make absolutely sure that few newcomers enjoy the code.

When I first started going to hamfests they all had code copying contests, complete with certificates. I'll always remember W2ECL, the local code champ, winning the contest at the Hudson Division Convention in 1938. He slaughtered 'em. I'll bet we can make it a matter of pride to be good at code by running competitions at hamfests and conventions.

#### **One-Class License!**

Other than giving up your ability to be overbearing toward those lower license classes, what have you against opening all of our bands to all classes of license?

What I'd like to see is a license issued by ham clubs to members who've demonstrated their knowledge of our rules, who have an understanding of the various modes available to us, and who have shown they know how to operate. You want to be a ham? Join a club and get some training.

Just as important would be the right of the club to take the license away if the member they endorsed does bad things. We make it far too difficult to delicense our crazies. A ham license is not a right, it's a priviledge, and it should be able to be taken away as easily as it's given. Make sense?

I'd rather see clubs handling these problems instead of lawyers and the courts.

#### CW Again

I got a letter from a nervous nelly who was afraid of appearing in print. It said, "I wish you'd quit picking on all us old CW operators! I've been a ham since I was 15 and still love CW and work it 90% of the time. My time on the air is half rag-chewing and half DXing, mostly on a band you don't like, 30 meters." My answer: Dear Nervous, as far as CW is concerned, I'll be even more supportive of it when you stop insisting on jamming it down everyone's throat just because you enjoy it. CW is a fun aspect of the hobby and should not be used as a weapon to keep out 90% of the kids we might attract out of the hobby. CW is fun, but it's like playing with antique cars in that it's a hundred-yearold technology and it's pathetically outdated.

#### Japan Has 1.3 Million Hams!

Not bad for a country with half our population. Now, if you think the ham bands are crowded here in America, wait'll you get anywhere near Japan! It's no wonder that they are leading the world in UHF pioneering. It's really amazing to look through the Japanese CQ Ham Radio and see all the fantastic experimenting and building they are doing. That's probably one of the reasons their electronics parts business is still going strong, while ours is long-gone unless you hit that mother of all junk piles, the Dayton Hamvention flea market.

When you visit Tokyo, if you're a ham you'll be heading for the fabled Akihabara section of town, where endless small shops are teeming with youngsters shopping for parts. It's even better than the old Cortlandt Street (NYC) shops, where I spent much of my youth . . . and my allowance.

Japan is going bananas over mobile radios. They had 5 million transmitters licensed in 1989, and have been increasing about a million a year since then.

#### The World Direction Finding Championship

185 hams from 23 countries gathered in Siofok, Hungary, last September to participate in the 6th World ARDF Championship contest. No, no one was there from the U.S. They did have participants from all over Europe and even from Japan, China, and Mongolia! It's pretty sorry that we Americans couldn't even field one crummy team for a world championship ham contest like that. I guess our clubs are too busy with business meetings to promote amateur radio as a sport.

# - Packet Radio - Portable & Affordable!



- **★ Simple Installation**
- \* No External Power
- ★ Smart Dog™ Timer
- ★ Perfect For Portable
- \* Assembled & Tested
- \* VHF, UHF, HF (10M)

Whether you're an experienced packeteer or a newcomer wanting to explore packet for the first time, this is what you've been waiting for! Thanks to a breakthrough in digital signal processing, we have developed a tiny, full-featured, packet modem at an unprecedented low price. The BayPac Model BP-1 transforms your PC-compatible

computer into a powerful Packet TNC, capable of supporting sophisticated features like digipeating, file transfers, and remote terminal access. NOW is the time for YOU to join the PACKET REVOLUTION!

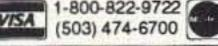


400 Daily Lane P.O. Box 5210 Grants Pass, OR 97527

1-800-8BAYPAC

\$49.95


+Shipping



CIRCLE 269 ON READER SERVICE CARD

# ANY RIG—ANY ANTENNA AUTOMATICALLY SMARTUNER™

Let's get frank about HF antennas. Most hams try to put resonant antennas up for every band. For those with the room, great! But for the rest of us, limited to perhaps a single long wire or some other compromise antenna, the SGC SMARTUNER is the ideal solution. Its onboard computer selects exactly the right inductance and capacitance from more than one half million possible combinations. Then it remembers the setting so your rig will retune in 10 milliseconds. It's waterproof, too, built to exacting commercial and para-military standards. So, even if your antenna is a compromise, your signal doesn't have to be.



SGC Building, 13737 S.E. 26th St., Bellevue, WA 98005 USA Fax 206-746-6384 Tel. (206) 746-6310

CIRCLE 188 ON READER SERVICE CARD

CIRCLE 188 ON READER SERVICE CARD

The 2m contest top places werewon by Ukrainia, Russia, Hungary, Czechoslovakia, and China. The 80m division winners were Ukrania, Russia, China, Germany, Hungary, and Czechoslovakia.

#### A Dozen New Countries Announced!

#### **DXers Have Group Nervous** Breakdown

You're going to like my sneaky plan for generating a whole bunch of new countries. Could eventually be dozens. Real new countries, too. How do I think these things up? And this brainstorm has the added benefit of not only generating billions of dollars in new business, but also saving the U.S. a bundle.

Let me start from the beginning and show you how this whole concept developed. It all had to do with the increasing pleas for the U.S. to support the disintegrating situation in Russia. Being a conservative and an entrepreneur, I'm a natural enemy of socialism and communism, so I'm not a big fan of giving money away. I'm in favor of the "teaching 'em how to fish" approach.

#### Financing Russia

Russia, to no one's surprise, is in one hell of a mess. Yes, it's a selfbrought-on mess, so we're not terribly inclined to ante up now that they're passing the hat. Just look at the misery and expense the USSR caused the world over the last 50 years!

So here we are at a time when our Congress has already borrowed to the hilt to pay off lobbyists' demands for pork and entitlements. It's a really terrible time to see Yeltsin, tin cup in hand, begging to feed his starving family.

Russia, and the other ex-Soviet republics, are in awful shape. They haven't the infrastructure, the legal system, the banking system, or even a political system to help them cope with what's happening. Worse, the mess in Yugoslavia could well be just the beginning of a whole series of tribal wars.

I had an opportunity to go over to Russia and The Ukraine last year with a University of Virginia group to help teach them more about capitalism and entrepreneurialism. But without roads, communications, power, a business-oriented legal system, food distribution, and so on, I didn't see how I could really help much. The team, on their return, confirmed my suspicions.

Well, you've got plenty of sources for in-depth recitals of the problems facing the Soviet Republics. I've found Foreign Affairs particularly helpful, plus articles in Forbes, Fortune, the news magazines, and The Public Interest.

Yes, I've visited Russia. And the Ukraine.

Since the collapse of the USSR we're the only world superpower, which has for some reason been translated in many minds into America being responsible for solving all of the problems of the world. Not just those which pose threats to us, but those which pose threats to anyone. Methinks I detect another liberal agenda . . . another "let's tax everyone and spend the money to do a social good." And never mind that the recipients will probably end up hating us for it. We've never had much success with buying friendship.

#### **Buying Things Instead of Friendship**

A few years ago there was a call by the Russian ambassador for proposed

solutions to the problems facing the USSR as communism collapsed and they were facing massive changes. I remember sending a letter with my proposal for solving their problems. I felt that the single most critical need for all the new republics was a stable currency. Russia, for instance, needed to make the ruble convertible. To do that they needed to back it with something which had acknowledged value. They'd already plundered much of their gold hoard, so there wasn't nearly enough gold left to back their currency. Worse, to meet the demands for military, bureaucratic, and state-owned business payrolls, the printing presses were cranking out tons of ever more worthless rubles.

I pointed out that the Soviet republics did have one very solid asset which could be used to back their currencies. The governments own almost everything . . . the land, homes, factories, the railroads, and so on. If the ruble, for instance, could be backed by the real value of these assets, it could become convertible. The value pledged would have to be internationally accepted for it to work.

Thus, if the government of a republic wanted to keep the ruble presses running, they'd have to pledge more and more of their assets to back the new notes. This eventually would have a chilling effect on the normal bureaucratic tendency to ignore inflation.

This would set the stage to make it possible for foreign aid to be sent in exchange for assets instead of mere gifts ... loans, they're called. I know I'd feel a lot better about American loans to foreign countries if I knew we were getting something of value in return . . . something more than hate. At least then, when we pour more billions into the Swiss bank accounts of third world tyrants, we'd end up owning something.

But what about that inflation business? If we "buy" land at \$50 an acre in return for lending money to a tyrant, what happens when the value of the land drops to \$5 an acre? Unk screwed again? Nope, if we get good value for our "loans" we could care less how badly they inflate their currency. The property we get in exchange will hold its val-

## So Why Can't They Just Take It Back?

The assets they're exchanging for "loans" will only be recoverable if they repay the loans . . . plus interest and the value of any improvements we've made, and with inflation factored in. What I have in mind is the actual ownership of any real estate or other property by the United States or any other loaning country, for that matter. This property would be ceded to us and thus be a part of America and not be subject to their laws or expropriation. Yes, this is a tough bargain, but if they want to borrow money we need to have some real security to guarantee its return (with interest), or something of real value in exchange. And none of this 99year lease business which has come to haunt Britain in Hong Kong.

We sure could use some land for American military and business outposts in the countries we have been giving billions of dollars to. We'd also have to be granted access via air, sea, and land to our enclaves. Make sense? And each of these enclaves would obviously count as a new country.

The alternative of not getting our

money is always there for the countries to choose.

Again, my perspective is from that of capitalism instead of socialism. The socialist impulse, which is so strong at times, is to take from the rich and give to the poor. Never mind why the people you're taking it from are rich or why the people you're giving it to are poor. Never mind that the poor spurned education, while the rich worked their asses off to be educated and then to be successful in their work.

It turns out that there are very few well-educated poor (other than teachers), and few uneducated rich. Teachers and bureaucrats, who tend to think in socialist terms, with disappointingly few exceptions, have their own self-

made hell.

The capitalist approach is a quidpro-quo. If you want money from me, what'll you give me for it? This approach could put a whole new spin on our incredibly generous loans to the socialist country of Israel. And don't you wish we'd ended up with more than a fleeting sneer of gratitude for our investment in Kuwait? As I've pointed out in the past, gratitude is one of the least felt and most transient of all human emotions. Isn't there a platitude about never lending money to friends? Well, it turns out that we never seem to.

I'd love to see an American enclave in Jordan in return for the billions we poured into that country. Hell, we'd own most of the south end of Israel by now if we'd bargained, and we'd be able to build our own settlements. We might even be able to open some schools and educate the Palestinian kids to beyond the rock-throwing stage of human development. On the other hand, we could have exported our dreadful public school system and made their situation even worse.

It's too late in the century to call this 20th century imperialism. We might call it 21st century capitalism. Just look at the success of Hong Kong, which is a good example of what I have in mind. And look at the mess they're in now that the colony is about to be returned to China. Another good example is Singapore. And Macau.

If we'd thought of this approach a few years ago we could by now own both Agaba (Jordan) and Eilat (Israel), and have a prospering capitalist enclave on the Arabian Sea. This would have come in very handy when we wanted to cut Saddam off from the flood of food and munitions being imported through Agaba and trucked to Iraq. I've personally seen the endless truck convoys involved in that operation.

And instead of just flat out giving alms to Egypt we could have expanded the Agaba-Eilat enclave on down the Sinai Peninsula, making another Hong Kong or Singapore type of settlement.

So what have we now to show for the billions we've poured into Africa, Asia and the Middle East? Bupkis. All we've got is a bunch of people who owe us far beyond anything repayable, and who hate our guts. Am I exaggerating?

The next time Congress or the President get the itch to give away money let's try to talk them into getting something of value in return. Let's get them to think of investing instead of giving. This isn't a bad concept here at home the next time our liberals want to throw money at social problems. Let's consider how we can get something in exchange.

For instance, I've recommended that kids borrow money (with interest) to pay for their educations . . . starting from at least the first grade. They'll be a lot more careful in how they invest it and not be as likely to fritter their investment away. The same goes for unemployment payments and welfare. Instead of taking the money away from us in payroll deductions before we're unemployed, making us all feel as though this money is coming to us, suppose we made the payments as loans to the unemployed which would then have to be repaid from future earnings? Once repaid, the money would no longer be deducted from their paychecks.

But what about deadbeats? Their checks could start getting smaller when their total payments got out over a certain percentage of their most recent annual salary. Beyond that they'd have to report for work and do something. This crew could help keep streets clean, help in hospitals and nursing homes, and so on. We're not short of jobs that need doing that don't take a lot of education or experience.

You probably share the same feeling I do. When I eat out I'm paying for that roll and butter, so I eat it . . . even if I'm dieting and would never eat it at home. It's difficult to turn down something that you've paid for because it seems like it is free.

Hmmm, I seem to be getting off on a sidetrack again. But a good one. If Congress would insist on getting something of value in return for foreign loans there would be fewer of them and we'd at least end up with something in exchange for the taxes the IRS takes from us at gunpoint. We might even be able to make good money with our investments in overseas enclaves and thus eventually be ale to cut our taxes.

No, I'm not promoting 21st century imperialism. It's capitalism. Mercantilism. I don't see why any enclaves we get in exchange for loans would have to be run from Washington. They would not be conquered territory. They'd be bought and paid for. And, as we add value to the territories, their buying back would be more expensive for the selling country . . . which would be built into our purchase agreement. We don't need to see our investments expropriated by new tyrant-run or socialist governments.

Britain had similar arrangements with Hong Kong, Sarawak, Brunei, Sabah, Australia, and other countries . . . all of which I've visited . . . so I've seen firsthand how well this protective umbrella has worked.

So let's get busy and let our Congress know we're opposed to the old style of foreign aid giveaways. Let's stop just giving and making enemies. Let's use our help as a way to spread capitalism. That will, in turn, tend to spread democracy.

If Russia is in desperate need of a bailout, and if we really can afford to go deeper in debt to help them, let's find out what we can get in return. Someplace where we can start sewing capitalist seeds in an enclave that used to be Russian. How about a couple thousand or so acres up around Yvborg, on the Baltic Sea, not far from Helsinki and St. Petersburg? That would be a great spot for a capitalist enclave, and it would tend to help the Russians in their conversion to capitalism. I'll start packing a rig to put it on the air.

Now, what other countries are in that line for U.S. handouts?

# BARTER 'N' BUY

Tum your old ham and computer gear into cash now. Sure, you can wait for a hamfest to try and dump it, but you know you'll get a far more realistic price if you have it out where 100,000 active ham potential buyers can see it than the few hundred local hams who come by a flea market table. Check your attic, garage, cellar and closet shelves and get cash for your ham and computer gear before it's too old to sell. You know you're not going to use it again, so why leave it for your widow to throw out? That stuff isn't getting any younger!

The 73 Flea Market, Barter 'n' Buy, costs you peanuts (almost)—comes to 35 cents a word for individual (noncommercial) ads and \$1.00 a word for commercial ads. Don't plan on telling a long story. Use abbreviations, cram it in. But be honest. There are plenty of hams who love to fix things,

so if it doesn't work, say so.

Make your list, count the words, including your call, address and phone number. Include a check or your credit card number and expiration. If you're placing a commercial ad, include an additional phone number, separate from your ad.

This is a monthly magazine, not a daily newspaper, so figure a couple months before the action starts; then be prepared. If you get too many calls, you priced it low. If you don't get many calls, too

So get busy. Blow the dust off, check everything out, make sure it still works right and maybe you can help make a ham sure it still works right and maybe you can help make a ham newcomer or retired old timer happy with that rig you're not using now. Or you might get busy on your comput-

er and put together a list of small gear/parts to send to those interested?

Send your ads and payment to the Barter 'n' Buy, Judy Walker, 70 Rt. 202N, Peterborough NH 03458 and get set for the phone calls.

The deadline for the September classified ad section is July 15, 1993.

ry and construction of crystal set radios. \$7.95 each, ppd USA. Send to: ALLABOUT BOOKS, Dept. S, P.O. Box 22366, San Diego, CA 92192.

BNB200

PEREASY. Subliminal cassette, \$12. LEARN MORSE CODE IN 1 HOUR. Amazing supereasy technique, \$12. (Both, \$20.) Moneyback guarantee. Free catalog: SASE. BAHR-T4, 150 Greenfield, Bloomingdale IL 60108.

BNB22

QSL CARDBOXES & INDEX DI-VIDERS. Send SASE. 7-Mike HAM-STUFF, P.O. Box 14455, Scottsdale AZ 85267-4455. BNB224

RADIOS! RECONDITIONED WITH WARRANTY. Drake, ICOM, Kenwood, Yaesu. SASE for list or call (215)497-5795. Buy, sell, trade, or consignments. R.R.I., P.O. Box 1041, Linwood PA 19061. BNB228

FINALLY HEAR THOSE UNREAD-ABLE SIGNALS buried in QRM, electrical noise, hetrodynes, tuner-uppers, etc. REVOLUTIONARY JPS Audio Filters, Digital Signal Processing. NIR-10: DISCOUNTED: \$329.95 DELIV-ERED continental U.S.! (elsewhere \$350). Also new NRF-7: \$235.95, or NF-60 DSP Notch Filter ELIMINATES **MULTIPLE NOISE TONES, \$139.50** delivered!, see 3/92 "73 Mag." DON'T SETTLE FOR JPS CLONES! Authorized Dealer. DACRON ROPE, Mil Type, black, strong, high UV/stretch resistant, 3/32":\$.06/ft, 3/16" (770 lb. test): \$.11/ft, 5/16": \$.16/ft. DAVIS RF CO. POB 230-SR, Carlisle MA 01741. 24-HOUR ORDERS: (800)484-4002, CODE: 1356. FAX: (508)369-1738.

BNB254

QSLS-1) Famous K0AAB custom with background collection. 2) Railroad employees and railfan's specials. 3) Front report styles. 4) Multiple callsigns. 5) Ham business cards. State your sample wants. 52 cent self-addressed business size envelope required for free samples and catalog. MAHRE & SONS PRINT SHOP, 2095 Prosperity Avenue, Maplewood MN 55109-3621.

BNB290

COMMODORE 64 REPAIR. Fast turn around. SOUTHERN TECHNOLO-GIES AMATEUR RADIO, 10715 SW 190th Street #9, Miami FL 33157. (305)238-3327. BNB295

RADIO RUBBER STAMPS free brochure. REID ASSOCIATES, 6680 Mellow Wood, West Bloomfield MI 48322. BNB297

WANTED ELECTRON TUBES, ICS, SEMICONDUCTORS. ASTRAL P.O. Box 707ST, Linden NJ 07036. Call (800)666-8467. BNB307

KENWOOD AUTHORIZED REPAIR.
Also ICOM, Yaesu. GROTON ELECTRONICS, Box 379, Groton MA
01450. (800)869-1818. BNB310

THE RADIO CRAFTSMAN, newsletter for those who want to build their own equipment. Send large SASE for sample issue, information. AAOMS, Box 3682, Lawrence KS 66046.

**BNB325** 

RCI-2950 OWNERS: New modification manual including Power increase. Clarifier modification. Modulation increase. Operating hints, and more. Parts included. Only \$20.00 ppd in U.S. (Missouri residents add \$1.15 tax). SCOTT, P.O. Box 510408, St., Louis MO 63151-0408. (314)846-0252. Money Orders or C.O.D.

BNB340

CONNECTICUT'S FAVORITE HAM STORE. ROGUS ELECTRONICS, 250 Meriden-Waterbury Turnpike, Southington CT 06489. (203)621-2252. BNB355

SWAN ASTRO 102BX, 160-10 Meter, power supply, antenna tuner, Heathkit electronic keyer; Misc Ham publications including Radio Fun, QST, and 73 1980-present, some complete. Great beginner package. \$350 takes all. (216)587-1308 after 2 pm EST.

BNB360 Continued on page 89

## TOLL 1-800-666-0908 PRICING AND ORDERS ONLY

## **KENWOOD**



CALL FOR ALL KENWOOD

FT-890AT FT-990 FT-1000 FT-530 NEW! FT-2400H FT-212RH FT-290R II

**YAESU** 

CALL FOR ALL YAESU RADIOS & ACCESSORIES

ALINCO



CALL FOR ALL ALINCO FT-5200

## ICOM





AEA • ASTRON • AZDEN • COMET • CUSHCRAFT • DIAMOND •• KANTRONICS MFJ • SANGEAN • SONY SHORTWAVE • DRAKE • MANY MORE...

> NEW EQUIPMENT PRICING AND ORDERS 1-800-666-0908 OUT OF STATE TECHNICAL, USED GEAR, INFO 203-666-6227 24HR. FAX 203-667-3561

## LENTINI COMMUNICATIONS INC. 21 GARFIELD STREET, NEWINGTON, CT 06111

Hours: M-F 10-6, SAT. 10-4







Discover

C.O.D.s Same Day OK Shipping

CIRCLE 234 ON READER SERVICE CARD

## Link Communications RLC-II Repeater and Linking Controller





### **RLC-II Features:**

(1) Full Featured Repeater port

(2) Linking Full-Duplex ports

- Linking ports capable of operating as stand alone repeater ports
- Separate ID's, Time-Out Timers,
   Hang timers, and Courtesy Beeps
- (4) Analog Lines Programmable for Temperature and Voltage Readings
- (4) Input Lines for Contact closure Readings
- (8) Output Lines for control of external peripherals
- Clean and Understandable Voice Synthesizer with 400 + words
- All Ports have both COR and PL inputs allowing off site access changes

DTMF Access from ALL Ports

- 2400 Baud Serial Port allows remote programming of the RLC-II
- Optional Full Duplex Autopatch with 200 Number Dialer
   Only \$199.95 plus s&h
- Optional 19" Steel Rack Mountable Enclosure Only \$100.00 plus s&h
- (20) Time Scheduler Slots with Hourly, Daily and Weekly Events Voice Time of Day Clock
- Complete Remote Programming using DTMF Tones
- Multiple Password Priority Assignable to each command
- All Commands can be renamed from 1 to 6 digits in length
   Independent DTMF mute function can be assigned to all ports
- Doug Hall RBI-1 Remote Base control of Kenwood Radio support

SA

ONLY \$599.95 plus s&h
Link Communications
P.O. Box 1071
Bozeman, MT 59771-1071
(406)587-4085



CIRCLE 47 ON READER SERVICE CARD

## We have what you're looking for **BRIGHT NEON QSLs \$26.95**

Bright Neon QSLs that jump off the wall. Black ink on 65# Postcard Stock with six Neon colors to choose from: Neon Blue, Neon Purple, Neon Lemon, Neon Orange, Neon Red, and Neon Pink. Printed in format shown, state outline & logo included at no extra charge. (Please indicate if you want ARRL logo when ordering).

250 QSLs \$ 26.95 500 QSLs \$ 30.95 1000 QSLs \$ 36.95 plus \$3.95 shipping U.S.

Ham it up with all six Neon colors, order the Rainbow Box for only \$4.00 more. You'll be hard pressed to beat the price while creating such STAND OUT quality.



Send your check or money order along with (Printed or Typed) Name, Address, (including County), Call Letters and Color of Stock

> **BB&W Printing** TO: 803 N. Front Street McHenry, IL 60050

Custom job or Different Stock, No Problem, Call: (815) 385-6005

# Serving You Better

**Expanded Phone Service** 9 a.m. to 6 p.m. Monday - Friday



Call Me

## Kevin Braunschweiger

N2ABV

17 years experience formerly with AES Store in Cleveland


## Over 9867 Ham Items in Stock

Celebrating his 40th Anniversary in Ham Radio Business

> Ross Hansen

WB7BY2

At Your Service



## Top Trade-In Prices



- Competitive Prices
- Same Day Shipping
- Call Major Brands Today (208) 852-0830



**ROSS DISTRIBUTING COMPANY** 78 S. State Street, Preston, Id. 83263

#### CIRCLE 254 ON READER SERVICE CARD

MEDIAL Dirile

## RF ENTERPRISES

TO ORDER: 1-800-233-2482

Service & Info: 218-765-3254 Fax:218-765-3308

Complete Inventory

## **ANTENNAS**

TELEX/hy-gain CUSHCRAFT DIAMOND

## **TOWERS**

ROHN HY-GAIN **ACCESSORIES** 

#### ICOM MFJ AEA YAESU

## **BELDEN COAX:**

9913 Low loss; 50 ohm.

RG-213/U (8267) 50 ohm. Mil-spec.

**RG-8/U** (8237) 50 ohm

RG-8/U (8214) 50 ohm. Foara.

RG-8X

(9258) 50 ohm; foam Don't settle for lessthan the best

## **ASTRON** POWER SUPPLIES

RS-4A RS-7A RS-12A RS-20A RS-35A RS-50A RS-20M RS-35M RS-50M VS-20M VS-35M VS-50M

CALL US FOR YOURS!

Call for

equipment

#### COPPERWELD ANTENNA WIRE:

Solid: 12 ga; Solid: 14 ga.; & Stranded 14 ga. Cut to your specs.

ROTOR CABLE: Standard (6-22, 2-18)

Heavy Duty (6-18, 2-16)

We stock Amphenol Connectors Connectors Installed! Jumpers & custom cable assemblies Call or write today! We ship worldwide.

VISA Mastercard

Prices subject to change without notice, Shipping additional except as noted. Returns subject to 20% restocking fee. No antenna or tower returns.

## RF **ENTERPRISES**

HC 86 Box 580 Merrifield, MN 56465

CIRCLE 171 ON READER SERVICE CARD

## TAThere's the Beam?

Unobtrusive DX Gain Antennas for 80 thru 10 Easily hidden • Install Fast • Fixed or Portable • There's a 20 meter antenna with real DX Punch

hidden in this picture. You can't see it, and your neighbors can't either. But it works DX barefoot anyway. How about a low profile 80/40/30 tribander? Or a 2 element monobander for the attic? All easily fit the pocketbook-Priced \$29 to \$99. Work DX without telling the neighbors

Infopack \$1 lox 50062-R, Provo, UT 84605

AntennasWest (801) 373-8425

**CIRCLE 236 ON READER SERVICE CARD** 

## SCARED OF THE CODE?

IT'S A SNAP WITH THE ELEGANTLY SIMPLE MORSE TUTOR ADVANCED EDITION FOR BEGINNERS TO EXPERTS—AND BEYOND

Morse Code teaching software from GGTE is the most popular in the world-and for good reason. You'll learn quickest with the most modern teaching methods-including Farnsworth or standard code, on-screen flashcards, random characters, words and billions of conversations guaranteed to contain every required character every time-in 12 easy lessons.

Sneak through bothersome plateaus in one tenth of a word per minute steps. Or, create your own drills and play them, print them and save them to disk. Import, analyze and convert text to code for additional drills.

Get the software the ARRL sells and uses to create their practice and test tapes. Morse Tutor Advanced Edition is approved for VE exams at all levels. Morse Tutor is great—Morse Tutor Advanced Edition is even better-and it's in user selectable color. Order yours

For all MS-DOS computers (including laptops). Available at dealers, thru QST or 73 or send \$29.95 + \$3 S&H (CA residents add 7.75% tax ) to:

GGTE, P.O. Box 3405, Dept. MS, Newport Beach, CA 92659 Specify 51/4 or 31/2 inch disk (price includes 1 year of free upgrades)

CIRCLE 193 ON READER SERVICE CARD

OFFERED PEANUTS FOR YOUR TRADE-IN RIG? I pay cash! RADIO RECYCLERS, 7730 W. National Avenue, West Allis WI 53214. (414)771-7121.

**BNB400** 

WANTED: Schematic Siltronix model 1011-C, copy OK, reasonable fee. (704)333-9363 EST. BNB425

BROWNIES QSL CARDS SINCE 1939. Catalog & samples \$1 (refundable with order). 3035 Lehigh Street, Allentown PA 18103. BNB430

QRP KITS IN CANADA! CW Transceiver kits for most bands, superior quality, full warranty. Exciting new products! Send Large SASE for catalog. "CQ RADIO KITS", Box 1546, Bradford, Ontario. L3Z-2B8 CANADA. (416)775-9119. BNB433

QSL CARDS- Look good with top quality printing. Choose standard designs or fully customized cards. Request free brochure, samples (stamps appreciated) from: CHESTER QSLs, 310 Commercial, Dept. A, Emporia KS 66801. FAX (316)342-4705.BNB434

HR2510, HR2600 Lincoln owners: Amazing new speech compressor circuit uses your "mike gain" switch as controller! Super loud & clear, natural sound. No gimmicks. Send SASE for details to: J & D ENTERPRISES, Dept. 73, PO Box 60228, Santa Barbara CA 93160. **BNB440** 

QSL SAMPLES send \$1 (refundable). Bud Smith, Box 1948, Blaine WA 98231. BNB475

PROTOTYPE SERVICE FOR HOBBYISTS & EN-GINEERS. Single quantity ss PCB's. \$10 minimum. No setup fee. We also scan magazine artwork. Get out your back issues! FIRST PROTO, (407)392-8677. BNB510

PASS THE NO CODE TEST."Easy Method." Send \$4 and SASE to L.W. SERVICE, P.O. Box 91, Hill-**BNB535** side NJ 07205-2702.

FINALLY AVAILABLE! A rugged, reliable, reasonably priced handheld carrying case, \$18.95. Lifetime Warranty. THE CASE (800)276-6179. BNB580

DON'T BUY QSL CARDS UNTIL YOU SEE MY FREE SAMPLES. Also I specialize in custom cards and QSL business cards. Write or call for free samples and custom card ordering information. LITTLE PRINT SHOP, Box 1160, Pflugerville TX 78660. BNB595 (512)990-1192.

**DUPLEXER TUNING GUIDE.** A complete booklet showing step-by-step instructions on tuning all types of duplexers. Included is theory of operation, detailed diagrams and much more. Send \$9.95 plus \$2.50 s&h to RGM PUBLICATIONS, 533 Main Street, Hillsboro NM 88042. For faster service using a major credit card call (505)895-5333 and order today. 30 day money back guarantee. BNB635

DX PACKET PROGRAM-extracts & saves DX spots from AK1A type DX packet cluster net w/o being connected! Requires TNC & IBM PC/AT. Controls Kenwood TS-440/940, \$15. KK4LP, 9606 Todd Mill, Huntsville AL 35803-1108. BNB655

QSL CARDS-Quality printing, low cost. Samples \$1 (refundable with order). AACO, Dept. S38, 1639 Fordham Way, Mountain View CA 94040. BNB670

RIG REPAIR by 20-year ham. Fast, reasonable. Skip Withrow, 5404 S. Walden Street, Aurora CO 90015. (303)693-0997. BNB702

Continued on page 91



DON'T HAPPEN BY CHANCE CALL US FOR A FREE CATALOG. See review in Oct. 73, 1984

(719) 687-0650

**RACK AND CHASSIS BOXES** 

MC-2A

MC-3A

MC-4A

MC-5A

MC-6A

MC-7A

MC-8A

MC-9A

USA AND CANADA ORDERS (800) 634-3457

CIRCLE 167 ON READER SERVICE CARD

BILAL COMPANY 137 Manchester Drive Florissant, Colorado 80816

RACK CHASSIS

DESCRIPTION

W x D x H (inches)

19 x 5 x 1.75

19 x 10 x 1.75

19 x 5 x 3.5

19 x 10 x 3.5

19 x 5 x 5.25

19 x 7 x 5.25

3RU10 19 x 10 x 5.25

**AU10** 

**2AU5** 

**2RU7** 

2RU10

**3RU5** 

**3RU7** 

30.85

33.10

35.25

33.10

35.25

37.50

41.90

44,10

46.30

FAX ORDERS (800) 551-2749

SESCOM, INC., 2100 WARD DRIVE



16,50

18.75

20.95

18.75

20.95

23.15

20.95

23.15

25.75

SHIPPED GROUND AT

**CIRCLE 42 ON READER SERVICE CARD** 

METAL CABINETS

DESCRIPTION

WxDxH(in.)

6 x 3 x 2

8 x 3 x 2

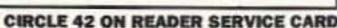
4 x 4 x 3

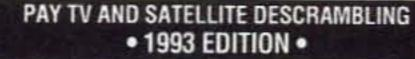
6 x 4 x 3

8 x 4 x 3

4 x 7 x 4

6 x 7 x 4





Includes programming cable box chips, hacking B-MAC, wireless cable (MMDS) descrambling, bullets, PLUS fixes and much more, ONLY \$18.95. Other PAY TV and SATELLITE DESCRAMBLING volumes; Volume 1 (BASICS), 1989, 1991, and 1992, \$15.95 each. Different turn-ons, bypasses, ECM's, schematics and counter ECM's in each. THE COMPLEAT WIZZARD. using the VCII data stream, \$15.95. Any 3/\$32.95 or 5/\$54.95. SCRAMBLING NEWS monthly, keep up with the latest in satellite and cable descrambling. Everything that's new \$32.95/yr. QUR BEST DEAL, (everything here) the video and much more for only \$129.95. New catalog \$1.

#### SCRAMBLING NEWS

1552 Hertel Ave., #123, Buffalo, NY 14216 Voice/FAX (716) 874-2088. Add \$5 for COD

CIRCLE 36 ON READER SERVICE CARD



 Autopatch
 Reverse Autopatch User Programmable CW ID, Control & User Codes & Timeouts

Manual with schematics . 90-Day Warranty Wired & Tested w/ manual .... \$239.95

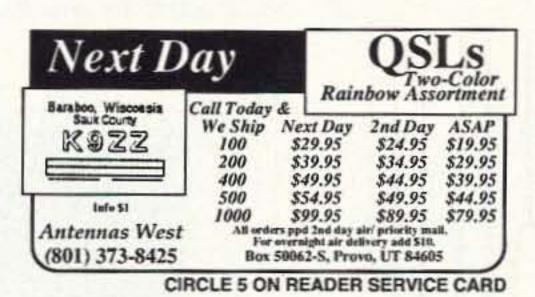


Micro Computer Concepts 8849 Gum Tree Ave. New Port Richey, FL 34653

813-376-6575

CIRCLE 160 ON READER SERVICE CARD

Sell your product in 73 Amateur Radio Today Call Dan Harper today. . . 1-800-274-7373



## ICOM® SPECIALIST

#### SALES AND SERVICE

Technician for 17 years with ICOM can revitalize your old equipment...or trade in for new.

CAP or MARS mod performed on purchases at no extra charge, if requested at time of sale.

\*\*\*SERVICE: \$50 per hour\*\*\* \*\*NO MINIMUM \* FAST TURNAROUND\*\*

## ITECH

Lewisville West Center 701 S. I-35E, Suite 115 Lewisville, TX 75067 (NW corner I-35 & Fox Ave.) Phone: 214/219-1490 \* FAX: 214/219-1687

WA5WZD

Fred Palmer

WB5QCY Bea Palmer

(Also service KDK & buy inoperative equipment)

CIRCLE 295 ON READER SERVICE CARD

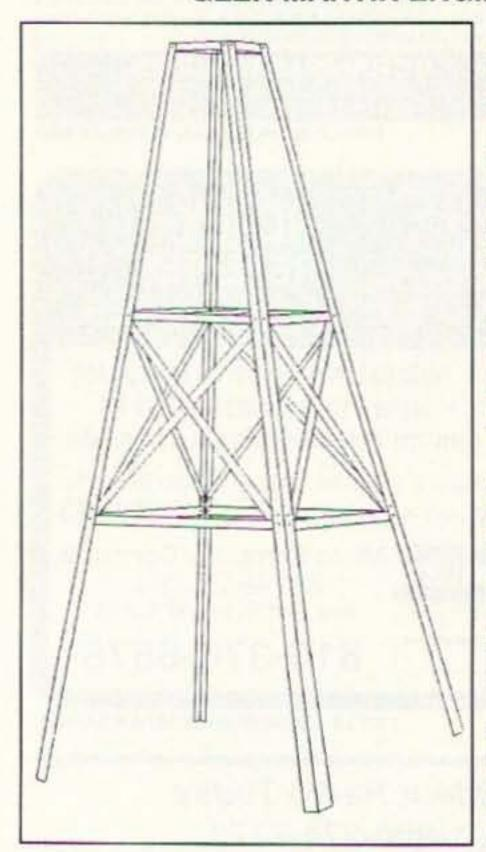
#### "FIBERWHIPS" Mobile HF Antennas ASA MODELIMTR MHZ HFA 6 50.0-54.0 HFA10 28.0-29.7 HFA12 24.89-24.99 HFA15 21.0-21.45 HFA17 18.1-18.6 HFA20 14.0-14.35 HFA30 10.1-10.15 HFA40 7.0-7.3 HFA75 3.5-4.0 MADE IN U.S.A. \$16.50 EACH + \$5.00 S&H (SC Residents Add Check in Advance or C.O.D. HEAVY-GAUGE NICKEL-CHROME BRASS FITTINGS 250 WATTS POWER APPROX. 8' LENGTH AVAIL IN BLACK 75 40 30 20 17 15 12 10 6 ASA PO Box 3461 Myrtle Beach, SC 29578 1 - 800 - 722 - 2681

CIRCLE 18 ON READER SERVICE CARD

# Number 27 on your Feedback card NEW PRODUCTS

Compiled by Charles Warrington WA1RZW

### **GLEN MARTIN ENGINEERING**



Glen Martin Engineering has announced the addition of two new roof towers to its aluminum antenna support line. The premier model is the RT-936, a 9-foot four-leg tower capable of mounting up to 28 square feet of wind load. This tower weighs just 78 pounds and the price is \$378.75.

The lighter model is the RT-832, weighing only 37 pounds. This four-leg tower stands 8 feet tall, and will support wind loads of up to eight square feet. This tower is priced at \$189.95.

Both towers are UPS shipable. Both come complete with rotator mounting supports and a top plate stamped for direct thrust bearing bolt-up. The towers are constructed of rugged 6061-T6 angle aluminum with stainless steel hardware.

For more information, contact Glen Martin Engineering, Route 3, Box 322, Boonville MO 65233; (816) 882-2734, FAX (816) 882-7200. Or circle Reader Service No. 202.

## ANTENNA SALES & ACCESSORIES

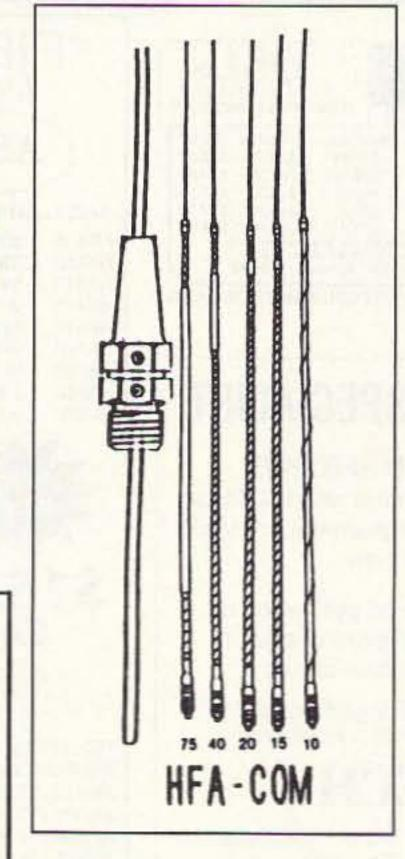
ASA has introduced a new HF mobile antenna package for the enthusiast: Model HFA-COM (High Frequency Antenna Combination). This package consists of five separate frequency "fiberwhips": 10, 15, 20, 40, and 75 meters. The unique design of these fiberwhips eliminates the need for retuning after each breakdown and setup. The antenna is designed to withstand a heavy wind load with solid brass and chrome-plated hardware to handle the elements. The approximate assembled length is eight feet. It is priced at \$65, plus \$5. S & H. For more information contact ASA, P.O. Box 3461, Myrtle Beach SC 29578; (800) 722-2681. Or circle Reader Service No. 206.

## AMATEUR NETWORKING SUPPLY

Amateur Networking Supply has introduced two new products designed especially for packet network builders: the Netrix Diode Matrix Board and the WireModem Adapter.

The Netrix is used to create a network switching node of up to six TNCs. The unique stacking configuration eliminates the need for cables, offers significant performance advantages such as higher speed and reliability, costs less than similar products, and is compatible with all TNCs.

The WireModem Adapter is an inex-



pensive yet reliable plug-in circuit that connects up to six TNCs together via their modem disconnect headers, using a passive WireLan matrix. Applications include connecting multiple network switching modes together, hardwiring a data server into the network.

## TEN-TEC

TEN-TEC has introduced a miniature HF transceiver priced at \$495. Simply plug in the desired band module and run SSB or CW on any ham band from 160 through 10 meters. Measuring only 2.5" x 7.25" x 9.75" and

weighing five pounds, it is about half the size of many small HF transceivers. This 50 watt travel companion truly fits in a briefcase with room to spare. A patented Jones filter provides variable bandwidth 9-pole crystal filtering from 500 Hz to 2.5


1450 E000T 555
500T 555


kHz. A built-in microprocessor keeps the VFO virtually drift-free and handles the built-in iambic keyer. For more information contact TEN-TEC, Inc., P.O. Box 8010, Sevierville TN 37864; (615) 453-7172, FAX (615) 428-4483. Or circle Reader Service No. 203.

## ADVANCED ELECTRONIC APPLICATIONS

For antenna enthusiasts everywhere, the new AEA SWR-121 handheld antenna analyst provides comprehensive antenna performance information in an easy-to-read graphic format.
With its LCD spectrum display, the
SWR-121 shows an antenna's SWR
curve over an entire frequency range,
unlike other instruments which can
look at only one frequency at a time.
This battery-operated unit is designed
for portability and easy use.

For more information, contact Advanced Electronic Applications, Inc., P.O. Box C2160, 2006 196th St. SW, Lynnwood WA 98036; Sales: (206) 774-5554, literature request line: (800) 432-8873. Or circle Reader Service No. 201.





## DIGITAL COMMUNICATIONS

DIGITAL Communications Inc. has introduced a new voice mail system for repeaters, consisting of the DCI-100 computer board and the DCI-MULTIM-BX multi-user mailbox software. The board plugs into your IBM PC or clone and connects to your radio or repeater. Individual messages are recorded by one user for replay by another. They are recorded on your hard disk in individual mailboxes for replay at a later time. The only limit on the number of

users or messages is the size of the hard disk. You can store roughly an hour's worth of messages for every 20 Mb of free disk space. The DCI-100 board is priced at \$199 and the DCI-MULTIMBX software is priced at \$60. For further information contact DIGI-TAL Communications Inc., 8946 Shook Road, R.R. #4, Mission, B.C., Canada V2V 5M2; (604) 820-1162, FAX (604) 826-0704. Or circle Reader Service No. 204.

or creating a gateway between different network types. The WireModern can operate at 19,200 baud or more.

Both products are compatible with ROSE and TheNET networks. For Amateur Networking Supply, P.O. Box 219, Montvale NJ 07645; (201) 573-2717. Or circle Reader Service No. 205.

ROSS' \$\$\$\$ USED AUGUST SPECIALS: KEN-WOOD SM-230, \$750.00; TS-130S, \$480.00; TS-950SD, \$3,000.00; BC-7, \$75.00; ICOM IC-3200A, \$399.90; 2KL, \$1,200.00; IC-701 AND IC-701PS, \$560.00; YAESU FT-101ZD, \$539.90; FL-2100F, \$429.90; FRG-8800, \$580.00; YO-101, \$200.00; TOTAL COLLINS S LINE STATION, \$1,500.00; VIDEOCIPHER 2000E, 2100E, \$330.00 TO \$400.00; SRD-8000, \$700.00; LNB-45 DEGREE, \$50.00; X-10 MESH DISH, \$390.00; HALLI-CRAFTERS HT-37, \$399.90; HT-41, \$595.90. For more information call and ask for ROSS AT (208)852-0830 or send 2 stamps. We have over 240 used items in stock. Mention ad. Prices cash, F.O.B. Preston, ROSS DISTRIBUTING COMPANY, 78 South State, Preston ID 83263. BNB707

GIANT SOLAR PANELS \$44.00 EACH! Excellent Prices/Solar Equipment/Accessories. Free Information/Send Stamped Envelope, Catalog \$3.00. To: QUAD ENERGY, P.O. Box 690073, Houston TX 77269. (713)893-0313. **BNB715** 

SIMPLEX REPEATERS \$149.00! We manufacture them ourselves. QUAD ENERGY. (713)893-0313. **BNB716** 

**ELECTRON TUBES:** All types and sizes. Transmitting, receiving, microwave . . . Large inventory = same day shipping. DAILY ELECTRONICS, 10914 NE 39th ST. Suite B-6, Vancouver, WA 98682. (800)346-6667 or (206)896-8856. BNB719

MINIATURE POLICE RADAR TRANSMITTER One mile range, \$41 assembled, \$31.00 kit, (219)489-1711. P.O. Box 80096, Fort Wayne IN 46898. **BNB725** 

HAM RADIO REPAIR—Prompt service. ROBERT HALL ELECTRONICS, 1660 McKee Rd., Suite A, San Jose CA 95116. (408)729-8200. BNB751

THERMOGRAPHED CARDS! Raised print QSLs at flat printing prices. Samples: Phone (817)461-6443 or write: W5Yl Group, Box 565101, Dallas TX **BNB761** 75356.

WANTED; HAM EQUIPMENT AND OTHER PROP-ERTY. The Radio Club of Junior High School 22 NYC, Inc. is not only the Big Apple's largest Ham club but also the nations only full time, non-profit organization, working to get Ham Radio into schools around the country as a theme for teaching using our EDUCOM-Education Thru Communication-program. Send your radio to school. Your donated amateur or related property, which will be picked up or shipping arranged, means a tax deduction to the full extent of the law for you as we are an IRS 501 (c) (3) charity in our thirteenth year of service. Your help will also mean a whole new world of educational opportunity for children around the country. Radios you can write off, kids you can't. Please, writephone-or FAX the WB2JKJ "22 Crew" today: The RC of JHS 22, POB 1052, New York NY 10002. Telephone (516)674-4072 and FAX (516)674-9600. Young people, nationwide, can get high on Ham Radio with your help. Meet us on the WB2JKJ CLASS-ROOM NET: 7.238 MHz. 1100-1230 UTC and 21.395 MHz. 1300-1900 daily, also at the ARRL National Convention in Huntsville AL, August 14-15 BNB762

LICENSE PLATE HOLDERS (Chrome or Black) with message plates. Your name and call letters engraved. Designed mail box plate (12 1/2" X 4 1/4"), black. Name and number engraved. Chrome or black license plate holder \$10.50. Mail box plate \$12.50. Each order, S&H \$2.50. N.E. MARION EN-GRAVING, R.F.D 2, Box 360, Peterborough NH **BNB770** 03458.

Continued on page 92



AntennasWest (801)373-8425 Box 50062 Provo UT 84605

CIRCLE 336 ON READER SERVICE CARD



MoTron Electronics 310 Garfield St., Suite · 4 Eugene OR 97402 Info: (503) 687-2118

Orders: (800) 338-9058 • Fax: (503) 687-2492

Decode and display Touch Tones from a telephone, tape recorder, scanner, or nearly any audio source. / 16 digit LCD display, 80 digit scrollable buffer / High speed decoding, up to 25 digits per second ✓ Built-in speaker ✓ 9V battery or external power ✓ Metal case ✓ TM-16 PLUS includes RS-232 output and Software for optional automatic date/time/number logging using your IBM Compatible computer ✓ Battery and audio cables included.

\$228 \$169 TM-16 Standard Model \$239 \$299 TM-16 PLUS RS-232 Model with Software \$10 PS-12 AC Power Adapter S/H \$5 USA/Canada, \$15 Foreign

30 day money back guarantee! Try at no risk! Visa, MasterCard & American Express Accepted

CIRCLE 248 ON READER SERVICE CARD

your expensive gear. Fastest crowbar in the west... east, north

**POWER SUPPLIES** 

Backpacker II CW Xcvr

Kits (complete kit \$159.95 + S&H)

and many other fun kits! Send

TEJAS RF TECHNOLOGY

P.O. BOX 720331

PH (713) 879-9300 FAX (713) 879-9494

**Protect** 

77272-0331

CIRCLE 93 ON READER SERVICE CARD

\$1.00 for our new kit catalog.

HOUSTON, TX

and south. LUKE HIGH CURRENT

\$60-60AMP-13.8V	\$430
\$80-80AMP-13.8V	\$470
	\$495
20011	\$410
30011 001 011	\$475
02011	\$430
000111	\$510
THE RESERVE OF THE PARTY OF THE	\$575
OPTIONAL FAN COOLING.	5 05

- Electronic Regulated Fold Back Current Limit
- Dual Crowbar Auto Reset on 1 Pico Second,
- Latch on 1 u Second Line Input Surge Protec-
- Large Lighted Volt/Amp
- Large Computer Grade
- Caps

Output R.F. Filters

VISA

M.C.

Made in U.S.A.

Models

One Year Warranty

Over Temp Protection

Over Temp Indicator

120/240 volts on Most

 No Surge, Time Limit, 50% Duty, etc. with

Soft Start on Most

Optional Fan Cooling

Crowbar Indicator

(616) 229-4593

CIRCLE 243 ON READER SERVICE CARD



Bibles & Religion - New+Old Testament, + lots of progs!\* \$15 Clipart Goliath - 1000s of TIF/PCX images\* \$15 Colossal Cookbook:over 4000 recipes, nutrition guides, more! \* \$15 Complete Bookshop - Classics, History, Cooking, Jokes!\* \$15 Deathstar Arcade Battles: Exciting action + casino games\* \$15 Dictionaries & Languages: thesaurus, word proc, 12 langs\* \$15 Encyclopedia of Sound: 100s of WAV sound effects & music \$15 Our Solar System: Exciting NASA photos +astron progs\* \$15 Shareware Overload! - 600mb, zipped, recent releases!\* \$15 Sound Sensations: sounds, voices for Adlib, Sndblstr, midi\* \$15 TechnoTools: C/C++, Basic, dBase, Unix, OS/2, Assy, more!\* \$15 Too Many Typefonts! ATM/Adobe-1, TrueType, HPLJ, utils \* \$15 Windoware - progs for Windows, busi, educ, utils, games\* \$15 World Traveler: breathtaking multimedia slide show \$15 Audubon's Birds of America or Mammals (choose one) \$29 Beauty and the Beast -Multimedia read-along. Educational! \$49 Blazing Graphics (Danger Hot Stuff) exciting VR demos \$19 Conan The Cimmerian: Exciting action, and adventure \$39 Dinosaurs! (Knowledge Adven) interractive chldrns adventure \$39 Global Explorer: detailed tour of the earth. Sights, maps \$99 Grammy Awards: filled with 34 years of music/sound/images! \$39 Magazine Articles/Summaries -100s of USA's top periodicals \$9 Mayo Clinic: illus family health guide and reference \$39 National Geographic Mammals Encyclopedia multimedia \$33 PC Sig Games: New! Incl Wolfenstein 3D, Cmmdr Keen\* \$19 Phoenix Shareware vol 2 \$19; vol 3 New!\* \$39 ProPhone '92 (3-discs), \$39 - ProPhone '93 (7-discs) \$129 Publish It! Full featured desktop publ with fonts! DOS. \$29 Software JukeBox - Selectware's software sampler & demos \$39 Space Adventure: (Knowl Adv) interractive childrns adventure \$49 Stellar 7: interractive exciting game \$29 Call for Street Atlas USA - Maps every street in USA! \$99 free flyer USA Wars Series: choose any one for \$49 Desert Storm; Viet Nam; WW II; Korea; Civil War World View - Exciting mulitmedia tour thru space \$29

\* noted CDs contain shareware, public domain, commercial software Min order \$29. Shipping: 48 states \$6 s&h for 1st 3 CDs, 50¢/CD addt'l. Others: call/fax for rates. No surcharge for credit card! Prices subject to change. Not responsible for typographical errors.

RAZY BOBS Under 80

Fax (617)246-6776 Wakefield, MA 01880 Other calls: (617)246-6767

50 New Salem St

CIRCLE 199 ON READER SERVICE CARD

## **EVERY ISSUE** of 73 on microfiche!

The entire run of 73 from October, 1960 through last year is available.

You can have access to the treasures of 73 without several hundred pounds of bulky back issues. Our 24x fiche have 98 pages each and will fit in a card file on your desk.

We offer a battery operated hand held viewer for \$75, and a desk model for \$220. Libraries have these readers.

The collection of over 600 microfiche, is available as an entire set, (no partial sets) for \$285 plus \$5 for shipping (USA). Annual updates available for \$10.

Your full satisfaction is guaranteed or your money back. Visa/MC accepted.

> BUCKMASTER **PUBLISHING**

"Whitehall" **Route 4, Box 1630** 

Mineral, VA 23117

703-894-5777 800-282-5628

CIRCLE 168 ON READER SERVICE CARD

# Like ♥ Packet ? Chock Full of Features and Tips!

Subscribers worldwide. Professionally written and edited. Mention 73 and receive 3 bonus issues! Sample copy \$2. Send check \$ or money order (US funds) today to:

Packet Power • PO Box 189 • Burleson, TX 76097 

CIRCLE 233 ON READER SERVICE CARD

# BASIC ATER ONLY \$50!

Have your own repeater or link system!

Lasy repeater setup without modification to your radio gear, simply plug in and go! Ideal for emergency or portable/mobile repeaters! The BRI-2 works with ANY receiver (or scanner) and ANY transmitter. Super sensitive VOX operation makes setup quick. Includes Hang and timeout timers. Passive audio interface for clean audio. Only 4.5" x 3.5" x 1.5" and choice of 12 VDC or 9V battery power (please specify when ordering). ORDER BRI-2 \$50.

For bi-directional links order our BRI-2-DUAL model which contains two of the above in one box. ORDER: BRI-2-DUAL \$85.

The BRI-2-RB has a built in "remote base" interface so you can link your repeater with other frequencies or repeaters. Simple and easy to use ORDER: BRI-2-RB \$85

MANY MORE PRODUCTS, CALL/WRITE FOR INFO! ELECTRON PROCESSING, INC. (616) 228-7020 P.O. BOX 68 CEDAR, MI 49621

Please add \$5 ship/handi US, \$8 Canada, AK, HI

MI,NY add sales tax also



## Quality Microwave TV Antennas

WIRELESS CABLE - IFTS - MMDS - Amateur TV Ultra High Gain 50db(+) . Tuneable 1.9 to 2.7 Ghz.

• 55-Channel Dish System \$199.95 36-Channel Dish System \$149.95 • 20-Channel Dish System \$124.95

 Optional Commercial Grid Antenna (not shown) Add \$50.00 · Yagi Antennas, Components, Custom Tuning Available . Call or write (SASE) for "FREE" Catalog

PHILLIPS-TECH ELECTRONICS Dish System P.O. Box 8533 • Scottsdale, AZ 85252 (602) 947-7700 (\$3.00 Credit all phone orders) LIFETIME WARRANTY MasterCard . Visa . American Express . COD's . Quantity Pricing

**CIRCLE 249 ON READER SERVICE CARD** 

## WEFAX

New Products for Weather Satellite Reception on 1691 MHz

#### 1691 MHz Downconverter

Model 1691A, 1691 MHz in -137.5MHz I.F. Rev Noise figure = 1.2dB

Rev Gain = 25dB - PWR 12-14VDC @200MA Assembled and tested......Special \$275

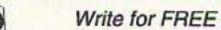
#### 1691 MHz Preamp

Model 1691 LNAWP, 1600-1700 MHz Noise Figure = .8dB - gain = 25dB Totally weatherproof housing. Type 'N' Connectors.

......Special \$120

#### 1691 Mhz Loop Yagi

Model 1844LY, 44 Elements, Gain 20+ dBi, length 9 foot, 



Write for FREE catalog.

DOWN EAST MICROWAVE

RR 1, Box 2310 Troy, Phone (207) 948-3741

ME 04987-9721 USA Fax (207) 948-5157

## Sell Your Used Gear In BARTER 'N' BUY Call Judy Walker today. 1-800-274-7373

## lexas BugCatcher

"The SERIOUS HF Mobile Antenna"

Unmatched in Quality Unmatched in Performance

CALL OR WRITE FOR FREE BROCHURE **GLA SYSTEMS** P.O. Box 425 Caddo Mills, Texas 75135

We can supply everything you need for that BIG mobile signal you have always wanted! The Texas BugCathcer can be custom designed to fit YOUR particular vehicle. Are you ready to own the BEST???

903-527-4163

HENRY ALLEN WB5TYD --- TINA ALLEN

## FOLD-AWAY ANTENNA MOUNT



FOLDS TO ALLOW DOORS TO OPEN FOR MINI VANS AND UTILITY VEHICLES BOLTS TO TRAILER HITCH OR FLAT PLATE SUPPORTS LARGE HF MOBILE ANTENNAS NON FOLD OVER MODEL ALSO AVAILABLE

CIRCLE 124 ON READER SERVICE CARD

#### HF LINEAR AMPLIFIERS CONVERTERS .



AMATEUR TELEVISION CONVERTERS ATV2 420-450...... # 44.0

AUDIO SQUELCH CONTROL for ATV

35 Watt Model 335A.....

75 Watt Model 875A.....

We ship

worldwide.

HF AMPLIFIERS per MOTOROLA BULLETINS

Complete Parts List for HF Amplifiers Described in the MOTOROLA Bulletins.

AN758 300W \$160.70 AN762 140W \$ 93.25 AN779L 20W \$ 83.79 AN779H 20W 8 93.19 AR313 300W \$403.00

EB27A 300W \$139.20 EB104 600W \$448.15 AR305 300W \$383.52

NEW!! 1K WATT 2-50 MHz Amplifier

POWER SPLITTERS and COMBINERS 2-30MHz ATV3 420-450 (GeAS-FET)....... \$ 49.95 Kit 600 Watt PEP 2-Port ...... \$ 69.95 ATV4 902-928 (GeAS-FET)...... \$ 59.95 Kit 1000 Watt PEP 2-Port ..... \$ 79.95

1200 Watt PEP 4-Port ...... \$89.95 100 WATT 420-450 MHz PUSH-PULL LINEAR AMPLIFIER - SSB-FM-ATV

KEB67-PK (Kit) ..... \$159.95 KEB67—PCB (PC Board) ...... \$ 18.00 KEB67-1 (Manual) ..... \$ 5.00

TK-1 (Wired/tested)......8149.95

HEAT SINK MATERIAL

Model 99 Heat Sink(6.5x12x1.6) ....... \$ 22.00 CHS-6 Copper Sprender(6x6x1/4) ..... 8 18.00

We also stock Hard-to-Find parts

CHIP CAPS-Kemet/ATC METALCLAD MICA CAPS-Unelco/Semco RF POWER TRANSISTORS MINI-CIRCUIT MIXERS 

VK200-20/4B RF Choke...... \$ 1.20 56-590-65-3B Ferrite Bead ...... \$ .20 **Broadband HF Transformers** 

Add \$ 3.50 for shipping and handling.

Available in kit or wired/tested For detailed information and prices, call or write for our free catalog. VISA





WORLDWIDE

**CIRCLE 99 ON READER SERVICE CARD** 

SOLAR POWERED HAMS! The Sunswitch is a charge controller to protect your batteries from over charge. Power MOSFETs are used, no relays! Assembled tuned and tested \$39.95 plus \$2.50 shipping. SUNLIGHT ENERGY SYSTEMS, 2225 Mayflower NW, Massillon OH 44647. **BNB774** 

AMATEUR RADIO REPAIR SERVICE: Most makes and models. Kenwood Authorized Service Center. Over 30 years of Amateur Service experience. IN-TERNATIONAL RADIO & COMPUTER, 3804 South US #1, Fort Pierce FL 34982. (407)489-5609. **BNB776** 

R-390-A SERVICE: Module repair and alignment to complete remanufacture, new front panels, knob sets, VFO calibration, new filter capacitors, tubes, squelch modification, 20 years expert service, 2week turnaround, very reasonable, any condition accepted. (419)726-2249. BNB813

FREE SHAREWARE AND HAM CATALOG for IBM or CoCo. Morse code Computer Interfaces, \$49.95. DYNAMIC ELECTRONICS, Box 896, Hartselle AL 35640. (205)773-2758, FAX-773-7295. BNB815

SENSATIONAL NEW WAY TO LEARN CODE-Do Aerobics, Sing, Jog, or Drive while learning code! Now the secret is yours! Order THE RHYTHM OF THE CODE-Morse code music cassette today! \$9.95 ppd KAWA RECORDS P.O. Box 319-S, Weymouth, MA 02188. The HIT of the 1993 Dayton Hamvention! BNB824

SEIZED GOODS, radios, stereos, computers, and more by the FBI, IRS, DEA. Available in your area now. Call (800)436-4363 ext. C-6223. BNB826

DIGITAL SWR and POWER METER, Assemble, Kit, or Plans, with Alarm and Set Points. FREE information. RUPP ELECTRONICS, 5403 Westbreeze, Fort Wayne IN 46804. (219)432-3049. BNB831

FCC COMMERCIAL LICENSE PREPARATION RADIOTELEPHONE-RADIOTELEGRAPH. Latest home study fast easy audio video.

FREE details WPT PUBLICATIONS (800)800-7588. **BNB840** 

AMATEUR RADIO REPAIR: FCC licensed, 17 years experience, lab quality NBS traceable test equipment, reasonable rates. G.B. COMMUNICA-TIONS, INC., 963 Birch Bay Lynden Rd., Lynden WA 98264: (206)354-5884. BNB860

NEVER BEFORE! 20,000 shareware programs on three CD-ROM discs, \$69 plus \$5 shipping. Including many useful ham programs. Amazing value! Dealers wanted! CROSLEY SOFTWARE, Box 276G, Alburg VT 05440. (514)739-9328. BNB871

WANT A SUPERIOR KEY? Hi-Mounds paddle. handkeys, bug, thigh strapped mobilekey have smooth responsive handling. Eye-catching quality, appearance, eliminate fist fatigue! SASE information. K8XF, 9929 Foxsquirrel, Newport Richey FL 34654-3517. BNB873

AMATEUR RADIO REPAIR!! all makes & models average labor per unit, \$96.00. W7HBF, DAN RUPE, 1302 S. Uplands Dr., Camano WA 98292. (206)387-3558. BNB900

PRINTED CIRCUIT BOARDS for 73 Magazine projects. Drilled, plated, G10. Techno Whizzy-1 VFO, \$7.50; Matrix, \$8.00; Amp \$5.50. Also boards for QST; HamRadio; Nuts & Volts; Electronics Now. ETI Magazine; ARRL Handbooks. Full list free. U.S. orders DEDUCT 20%. B-C-D ELECTRONICS, Box 20304, 858 Upper James Street, Hamilton, Ontario Canada L9C-7M5. BNB910

...... \$ 39.95 Kit

. 8 79.95 Kit

WANTED: BUY & SELL All types of Electron Tubes. Call (612)429-9397, Fax (612)429-0929. C & N ELECTRONICS, Harold Bramstedt, 6104 Egg Lake Road, Hugo MN 55038. BNB915

COMMODORE 64 HAM PROGRAMS-8 disk sides over 200 Ham programs \$16.95./\$.29 stamp gets unusual software catalog of Utilities, Games, Adult and British Disks. HOME-SPUN SOFTWARE, Box 1064-BB, Estero FL 33928.

BNB917

ACS NUOB BBS! Free access, over 16,000 programs. (316)251-2761. BNB923

INEXPENSIVE HAM RADIO EQUIPMENT. Send postage stamp for list. Jim Brady WA4DSO, 3037 Audrey DR., Gastonia NC 28054. BNB927

USED AND NEW AMATEUR RADIO, SWL, AND SCANNERS. We buy, sell, consign and trade used equipment. Thirty day warranty. Western Pennsylvanias' newest Amateur Radio supplier. We also offer complete repairs on most types of equipment. Call for quotes. FOR HAMS ONLY, INC. INFO (412)825-9450. ORDERS ONLY (800)854-0815. ROBB KE3EE.

FREE HAM GOSPEL TRACTS. SASE. N3FTT, 5133 Gramercy, Clifton Heights PA 19018. BNB960

PRINTED CIRCUIT BOARDS for projects in 73, Ham Radio, QST, ARRL Handbook. List SASE. FAR CIRCUITS, 18N640 Field Ct., Dundee IL 60118.

BNB966

AZDEN SERVICE by former factory technician. SOUTHERN TECHNOLOGIES AMATEUR RADIO, INC., 10715 SW 190 St. #9, Miami FL 33157. (305)238-3327. BNB979

COMPUTER & PRINTER USERS: SAM Amateur Radio Callsign Database \$39.95, \$3.00 shipping. Renew your ribbons. Ink for 20 to 30 reinking \$6.00 plus \$3.00 shipping. C & S ENTERPRISES, P.O. Box 561, Clinton MS 39056. Sid Wilson, WB5GFM. BNB980

SURPLUS Huge quantities. Lowest prices in Americal Dealers wanted. Catalogs \$3. SURPLUS TRADERS, Box 276A, Alburg VT 05440. BNB985

netrons, Klystrons, Planar Triodes, etc...Jeremy Madvin at the VACUUM TUBE EXCHANGE. (800)995-TUBE or fax at (800)995-6851. BNB987

PICTURE QSL CARDS of your shack, etc., from your photo or black ink artwork. 500 \$28.00, 1,000 \$44.50. Also non-picture cards. Custom printed cards, send specifications for estimate. Send 2 stamps for illustrated literature. Generous sample kit \$2.00, half pound of samples \$3.00. RAUM'S, 8617 Orchard Road, Coopersburg PA 18036. Fax/Phone (215)679-7238.

CELLULAR HACKERS BIBLE- \$54.45; Cellular Programmers Bible-\$84.45; Cable Hackers Video-\$39.95; Satellite Hackers Bible-\$56.95; Scanner Hackers Bible-\$34.45. TELECODE, P.O. Box 6426-RF, Yuma AZ 85366-6426.

BNB993

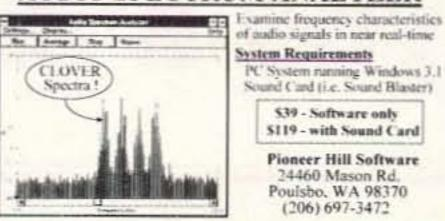
VIDEOCIPHER/SATELLITE/SCANNER/CABLE/ AMATEUR/CELLULAR. Repair Manuals, Modification Books & Software. Catalog-\$3.00. TELE-CODE P.O. Box 6426-RF, Yuma AZ 85366-6426.

BNB994

BNB996

ROTOR PARTS ROTOR SERVICE, ROTOR accessories: Brak-D-Lays, Quik-Connects, Pre-Set mods. NEW models for sale. Free catalog. C.A.T.S., 7368 SR 105, Pemberville OH 43450.

AUDIO SPECTRUM ANALYZER



CIRCLE 311 ON READER SERVICE CARD

## Amateur Radio Language Guide

- Hundreds of phrases, especially for the ham radio operator
   Vol. 1 French, Spanish, Gorman, Japanese, Polish
- Vol. 1 French, Spanish, German, Japanese, Polish
   Vol. 2 Swedish, Italian, Portugese, Croatian, Norwegian
- Vol. 3 Russian, Danish, Czech, Korean, Hawaiian
   Vol. 4 Chinese, Dutch, Finish, Romanian, Vietnamese
- Vol. 5 Hungarian, Arabic, Phillipino, Turkish, Indonesian Send \$10. per volume U.S., \$12 outside U.S. to:

## Speak To The World

ROSE, P.O. Box 796, Mundelein, II 60060-0796

CIRCLE 134 ON READER SERVICE CARD



Chassis Kits
Cabinet Kits
Assembled Cabinets
Assembled Cabinets
Antenna Grounding Kits
Slope Box Kits
UHF & VHF Antenna

Rack Shelves
Rack Shelves
Rack Equipment Cabinets
Antenna Grounding Kits
Tower Mounted Box Kits
Dipole Hangers

Power Divider Kits Other enclosures
Small sheets Aluminum and Brass

Byers Chassis Kits
Charles Byers K3IWK

5120 Harmony Grove Road, Dover, PA 17315 Phone 717-292-4901

> Between 6PM and 9:30PM EST. Eves. "Distributorship Available"

> > CIRCLE 222 ON READER SERVICE CARD

# SELL YOUR PRODUCT IN 73 MAGAZINE CALL DAN HARPER 800-274-7373



Listen to
"Let's Talk Radio"
7 nights a week
6pm to 12 pm on
Spacenet-3,
Transponder-21,
Audio 6.2



9:00 am - 5:30 pm weekdays

Weekends and evenings by appointment.

453 Buffalo Street Jamestown, New York 14701 Western New York's finest amatuar radio dealer. PH. (716) 664-6345 (800) 752-8813 for orders only

CIRCLE 14 ON READER SERVICE CARD

# GET ON PACKET RADIO. . . FAST and EASY. . . With the "PC Packet Station"

By PKT Electronics, Inc.

The "PC Packet Station" is a complete packet radio station for the IBM PC including:

-> VHF Radio Transceiver by Motoroal < -

-> 1200 baud modem <- -> TNC Software <-

You just plug the PC Packet Station into a half slot in your PC, plug in your VHF antenna into the card, load the software and your're on packet, it's just that easy! PC PACKET STATION FEATURES: \* Fast, easy installation \* Selectable, Com 1 through Com 4 with selectable interrupts \* Built in the USA \* The Radio is totally shielded from the computer \* Have a custom application or a commercial use? Call us about Motorola radio modules, Motorola Telemetry Radios and Motorola Telemetry Modems. Dealer inquiries welcome.

PKT Electronics, Inc. 2668 Haverstraw Ave. Dayton, Ohio 45414 1-513-454-0242

CIRCLE 394 ON READER SERVICE CARD

# Uncle Wayne's Bookshelf

## REFERENCE =

20N102 Practical Digital Electronics Handbook by Mike Tooley BA Contains nine digital test gear projects. Digital circuits, logic gates, bistables and timers, microprocessors, memory and input/output devices. \$14.50

20N103 Electronic Power Supply Handbook by Ian R. Sinclair Covers many types of supplies—batteries, simple AC supplies, switch mode supplies and inverters. \$16.25

20N104 Electronic Test Equipment Handbook by Steve Money
A guide to electronic test equipment for the engineer, technician, student and home enthusiast. \$18.00

20N105 Digital Logic Gates and Flip-Flops by Ian R. Sinclair A firm foundation in digital electronics. Treats the topics of gates and flip-flops thoroughly and from the beginning. \$18.00

01C80 Master Handbook of 1001 Practical Electronic Circuits Tried and proven solid state circuits. \$19.95

01P68 Pirate Radio Stations by Andrew Yody Tuning in to underground broadcasts. \$12.95

01T01 Transmitter Hunting by Joseph Moell and Thomas Curlee Radio direction finding simplified. \$19.95

03R02 Rtty Today by Dave Ingram Modern guide to amateur radioteletype. \$8.50

05E03 First Book of Modern Electronics Unique projects that are money saving. \$12.95

09D22 The World Ham Net Directory by Mike Witkowski New— 2nd edition. Introduces the special interest ham radio networks and shows you when and where you can tune them in. \$9.50

09P33 Pirate Radio Directory by George Zeller Where to tune in on secret entertainment stations. \$7.95

10F093 1993 International Callbook The new 1993 International Callbook lists 500,000+ licensed radio amateurs in the countries outside North America. It covers South America, Europe, Africa, Asia, and the Pacific area (exclusive of Hawaii and the U.S. possessions). \$29.95



10D093 1993 North American Callbook The 1993 North American Callbook lists the calls, names, and address information for 500,000+ licensed radio amateurs in all countries of North America. \$29.95

05H24 Radio Handbook, 23rd Ed. by William I. Orr W6SAI 840 pages of everything you wanted to know about radio communication. \$39.95

02B10 Heath Nostalgia by Terry Perdue K8TP 124 page illustrated history of the Heath Company. Includes many fond memories contributed by long-time Heathkit employees. \$9.50

10DF92 1993 Callbook Supplement An update to the 1992 International and American callbooks. \$10.00

12E76 Basic Electronics Prepared by the Bureau of Naval Personnel
Covers the important aspects of applied electronics and electronics communications, \$10.95

12E41 Second Level Basic Electronics Prepared by the Bureau of Naval Personnel Sequel to Basic Electronics, thorough treatment of the more advanced levels of applied electronics. \$9.95

01D45 The Illustrated Dictionary of Electronics, 5th Ed by Rufus P. Turner and Stan Gibilisco An exhaustive list of abbreviations, and appendices packed with schematic symbols and conversion tables. \$26.95

20N091 Most-Often-Needed Radio Diagrams and Servicing Information, 1926-1938, Volume One compiled by M.N. Beitman An invaluable reference for anyone involved in Vintage Radio restoration. \$11.95

20N096 How To Read Schematics (4th Ed.) by Donald E. Herrington Written for the beginner in electronics, but it also contains information valuable to the hobbyist and engineering technician. \$14.95

20N097 Radio Operator's World Atlas by Walt Stinson, WOCP This is a compact (5x7), detailed, and comprehensive world atlas designed to be a constant desk top companion for radio operators. \$17.95

20N098 Electromagnetic Man by Cyril Smith and Simon Best Health and hazard in the electrical environment. \$29,95

20N020 Secrets of RF Circuit Design by Joseph J. Carr Written in clear non-technical language, covers everything from antennas to transistors. \$19.50

20N107 Harn Stuff A comprehensive buyer's guide and directory. \$19.95

20N109 73 Magazine Index 1960-1990 A complete index to every article published in 73 Magazine through 1990. Book \$15.00 IBM software (specify type) \$20.00

20N110 Product Reviews Since 1945 Contains an index to 3,400 product reviews that have appeared in QST, CQ, HR, 73 and Radcom. Book \$12,95 IBM Software 5.25 \$10.00

## SHORTWAVE \_\_\_\_

06S57 1993 Passport to World Band Radio by International Broadcasting Services, Ltd You'll get the latest station and time grids. \$16.50

03S11 Shortwave Receivers Past and Present edited by Fred J. Osterman Guide to 200+ shortwave receivers manufactured in the last 20 years. The Blue Book of shortwave radio value. \$8.95

07R25 The RTTY Listener by Fred Osterman New and expanded. This specialized book compiles issues 1 through 25 of the RTTY Listener Newsletter. Contains up-to-date, hardto-find information on advanced RTTY and FAX monitoring techniques and frequencies. \$19.95

03C09 Shortwave Clandestine Confidential by Gerry L. Dexter Covers all clandestine broadcasting, country-by-country: tells frequencies, other unpublished information: spy, insurgents, freedom fighters, rebel, anarchist radio, secret radio. \$8.50

03M221 US Military Communications (Part 1) US Military communication channels on shortwave. Covers frequencies, background on point-to-point frequencies for the Philippines, Japan and Korea, Indian and Pacific Oceans, and more. \$12.95

O3M222 US Military Communications (Part2)
Covers US Coast Guard, NASA, CAP, FAA,
Dept. of Energy, Federal Emergency Management Agency, Disaster Communications,
FCC, Dept. of Justice. From 14 KC to 9073
KC. \$12.95

03M223 US Military Communications (Part 3) Completes the vast overall frequency list of US Military services, from 8993 KC to 27,944 KC. \$12.95

09S42 The Scanner Listener's Handbook by Edward Soomre N2BFF Get the most out of your scanner radio. \$14.95 11T88 Tune in on Telephone Calls by Tom Kneitel K2AES Formatted as a frequency list with detailed description of each service and its location in RF spectrum. \$12.95

03K205 Guide to Radioteletype (RTTY) Stations by J. Klingenfuss Updated book covers all RTTY stations from 3MHz-30MHz. Press, Military, Commercial, Meteo, PTTs, embassies, and more. \$12.95

11AS10 Air Scan Guide to Aeronautical Communications (5th Ed.)

by Tom Kneitel K2AES Most comprehensive guide to monitoring US aeronautical communications. Covers all Canadian land airports and seaplane bases, plus listings for Central America, the Caribbean, North Atlantic, and the Pacific Territories. \$14.95

15A002 Scanner and Shortwave Answer Book by Bob Grove Most frequently asked questions by hobbyists. \$13.95

07A66 Aeronautical Communications Handbook by Robert E. Evans Exhaustive, scholarly treatment of shortwave aeronautical listening. \$19.95

11RF13 The "Top Secret" Registry of US Govemment Radio Frequencies (7th Ed.) by Tom Kneitel K2AES This scanner directory has become the standard reference source for frequency and other important information relating to the communications of federal agencies. \$19.95

11F52 Ferrell's Confidential Frequency List, New Revised Edition

compiled by A.G. Halligey All frequencies from 4 MHz-28MHz covering ship, embassy, areo, Volmet, Interpol, numbers, Air Force One/Two, more. \$19.50

11SR97 National Directory of Survival Radio Frequencies by Tom Kneitel K2AES Handy and concise reference guide to high interest communications frequencies required by survivalists, \$8.95

11SM11 Scanner Modification Handbook, Vol. 1 by Bill Creek provides straightforward stepby-step instructions for expanding the operating capabilities of VHF scanners. \$17.95

11EE06 Guide to Embassy Espionage Communications by Tom Kneitel K2AES Candid and probing examination of worldwide embassy and (alleged) espionage communications systems and networks. \$10.95

15D93 1993 Shortwave Directory (8th Ed.) by Bob Grove Extensively revised, the new 1993 Shortwave Directory is the consummate DXer's bible for the first 30 MHz of radio spectrum, up-to-date and accurate. \$21.95

20N094 A Flick of the Switch, 1930-1950 by Morgan E. McMahon Discover the fast-growing hobby of radio collecting. \$8.95

07R26 World Wide Aeronautical Communications by Robert E. Evans Aircraft/Air Traffic Control, Aircraft/Company Operations, Aviation Weather Broadcasts, Aeronautical Flight Tests, Worldwide Military Air Forces, Aero Search & Rescue, Aero Law Enforcement, NASA Flight Support, Aero Terms & Abbreviations and Aero Tactical Identifiers, \$6.95

11T89 Scanner Modification Handbook Vol. 2 by Bill Creek Here it is—a companion to Vol. I. In fact, Vol. 2 has a section that provides improved approaches and updated techniques for the mods in Vol. 1. There's 18 new exciting modifications for popular scanners. \$17.95

03R01 World Press Services Frequencies (RTTY) New 5th Ed A comprehensive manual covering radioteletype news monitoring—contains all information—antenna, receiving, terminal units, plus three extensive frequency lists. \$8.95

## SOFTWARE \_\_\_\_

04M54 GGTE Morse Tutor From beginner to Extra class in easy self-paced lessons. Code speeds from 1 to over 100 words per minute. Standard or Farnsworth mode. Adjustable tone frequency. Create your own drills, practice or actual exams. Exams conform to FCC requirements. 5 1/4" floppy for IBM PC, XT, AT, PS/2 or compatibles. \$19.50

04M55 Advanced Edition \$29.95

20N021 No Code Ham Radio Education Package Computer software package. Includes computer aided instruction software (IBM compatible), 200 page Ham Radio Handbook. \$29.95

20N022 Ham Operator Education Package Computer software contains five IBM compatible discs with all questions for all license classes, plus "Morse Academy" code teaching software that takes you from 0-20 wpm. \$39.95

Lanze Code Programs—(Available on 5 1/4" disk.) Inexpensive complete study guide code programs for both the C64/128 Commodores and the IBM compatibles. Programs include updated FCC questions, multiple choice answers, formulas, schematic symbols, diagrams, and simulated (VE) sample test.

IBM Part#	Commodo	re Part#	Price
Novice	IBM01	COM01	\$14.95
Tech	IBM02	COM02	\$14.95
General	IBM03	COM03	\$14.95
Advance	IBM04	COM04	\$19.95
Extra (New Po	ool) IBM05	COM05	\$19.95

IBM06, COM06 IBM/Commodore Tech No Code—Lanze Code Program Contains all the authorized FCC questions and answers used in testing formulas, schematic symbols, diagrams, and sample test for passing the new Technician No Code license. \$24.95

IBM97 Amateur Radio Part 97 Rules Includes updated, revised Commission's Rules, September 30, 1989 5 1/4" disk IBM compatible only. \$9.95

VIS Study Cards Compact, up-to-date Flash Cards with Key Words, Underlined, Quiz on back. Formulas worked out. Schematics at your fingertips. Used SUCCESSFULLY by ages 6 to 81!

NOVICE	VIS01	\$11.95
TECH	VIS02	10.95
GENERAL	V1S03	9.95
ADVANCED	VIS04	15.95
EXTRA	VIS05	14,45

august - 1993

## ARRL BOOKS ==

AR1993 ARRL 1993 Handbook (70th Ed.) 39 chapters, featuring 2,100 tables, figures and charts. Comprehensive, well organized and affordable. \$25.00

AR1086-4 ARRL Operating Manual (4th Ed.) Information on how to make the best use of your station, including: interfacing home computers. OSCAR, VHF-UHF. \$18.00

AR0194 Antenna Compendium Vol. 1 Materials on verticals, quads, loops, yagis, reduced size antennas, baluns, Smith Charts, antenna polarization. \$10.00

AR2545 Antenna Compendium Vol. 2 Covers verticals, yagis, quads, multiband and broadband systems, antenna selection. \$12.00

AR4017 Antenna Compendium Vol. 3 More verticals, yagis, quads, plus loops, arrays, mobile, direction finding, controlled currents, computerized, installation, overloads, plus 40 new articles for beginner's to advanced. \$14.00

AR2626 Companion Software for Antenna Compendium Vol. 2 5 1/4" MS-DOS floppy. \$10.00

AR0488 W1FB's Antenna Notebook by Doug DeMaw W1FB Get the best performance out of unobtrusive wire antennas and verticals. Build tuners and SWR bridges. \$9.50

AR0348 QRP Notebook by Doug DeMaw WIFB Presents construction projects for the QRP operator, \$9.50

AR4141 W1FB's Design Notebook by Doug DeMaw WIFB Filled with simple practical projects that can be built using readily available components and common hand tools. \$10.00

AR2200 Antenna Impedance Matching by Wilfred N. Caron Most comprehensive book written on using Smith Charts in solving impedance matching problems. \$15.00

AR0402 Solid State Design Good, basic information, circuit designs and applications; descriptions of receivers, transmitters, power supplies, and test equipment. \$12.00

AR3193 Weather Satellite Handbook (4th Ed.) by Dr. Ralph Taggart WB8DQT Expanded and revised to reflect today's weather-fax satellite technology, \$20.00

AR3290 Companion Software for Weather Satellite Handbook 5 1/4" MS-DOS Floppy. \$10,00

AR3291 Now You're Talking! All You Need To Get Your First Ham Radio License (2nd Edition) A complete study guide for the Technican and Novice written exam. Practical information every beginner needs is written clearly and simply and in small doses. \$19.00

AR3292 Your Introduction to Morse Code: Practice Cassettes Kit includes two 90 minute cassette tapes. Prepares you for the 5 WPM Morse code exam to earn your Novice license or add highfrequency worldwide communications privileges to your code-free Technician license. \$10.00

AR0437 ARRL Repeater Directory 1993-1994 19,000+ listings with digipeaters, bandplans, CTCSS (PL(TM)) tone chart, frequency coordinators, ARRL special service clubs, and beacon listings from 14 MHz to 24GHz. \$6.00

AR1033 The DXCC Companion by Jim Kearman KRIS Spells out in simple, straightforward terms what you need to be a successful DXer. \$6.00

AR1250 Log Book—Spiral \$3.50

ARA341 Interference Handbook RFI sleuth's experience in solving interference problems. \$12,00

AR2197 ARRL Data Book Valuable aid to the RF design engineer, technician, radio amateur, and experimenter, \$12.00

AR2960 Transmission Line Transformers (2nd Ed.) by Dr. Jerry Sevick W2FMI Practical designs and specific information on construction techniques and sources of material. \$20.00

AR0410 Yagi Antenna Design A Ham Radio series polished and expanded by Dr. Lawson. \$15.00

AR2171 Hints and Kinks Ideas for setting up your gear for comfortable, efficient operation.

AR3169 QRP Classics Compilation of ARRL publications on building receivers, transmitters, transceivers, accessories, \$12.00

ARRL License Manuals Complete FCC question pools with answers.

AR2375 Technician Class \$6.00 AR2383 General Class \$6.00 AR0166 Advanced Class \$6.00 AR2391 Extra Class \$8.00

AR3185 The Satellite Experimenter's Handbook, (2nd Ed.) by Martin Davidoff K2UBC Expanded and revised. Focusing on satellites built by and for the international radio amateur community. \$20.00

AR2456 FCC Rule Book (9th Ed.) A must for every active radio amateur. \$9.00

AR2030 Your Gateway to Packet Radio (2nd Ed.) Tells everything you need to know about this popular new mode. \$12.00

AR2103 Satellite Anthology The latest information on OSCARs 9 through 13 as well as the RS satellites, the use of digital modes, tracking antennas, RUDAK, microcomputer, and more! \$5.00

AR2898 Space Almanac by Anthony R. Curtis K3KXK Recent news from space. \$20.00

AR2083 Complete DX'er (2nd Ed.) by Bob Locker W9KNI Learn how to hunt DX and obtain hard-to-get QSL cards. \$12.00

AR2065 ARRL Antenna Book The new 16th Edition represents the best and most highly regarded information on antenna fundamentals, transmission lines, design, and construction of wire antennas. \$20.00

AR3293 Morse Code: The Essential Lanquage by L. Peter Carron Jr. W3DKV Expanded and revised in its 2nd edition. How to handle distress calls heard not only on the hambands but on maritime and aircraft frequencies. \$6.00

## CODE TAPES =

73T05 "Genesis" \$5.95

5 wpm-This beginning tape, takes you through the 26 letters, 10 numbers, and necessary punctuation, complete with practice every step of the way.

73T06 "The Stickler" \$5.95

6+ wpm-This is the practice tape for those who survived the 5 wpm tape, and it's also the tape for the Novice and Technician licenses. It is comprised of one solid hour of code. Characters are set at 13 wpm and spaced at 5 wpm.

73T13 "Back Breaker" \$5.95

13+ wpm-Code groups again, at a brisk 13+ wpm so you'll be really at ease when you sit down in front of a steely-eyed volunteer examiner who starts sending you plain language code at only 13

73T20 "Courageous" \$5.95

20+ wpm Congratulations! Okay, the challenge of code is what's gotten you this far, so don't quit now. Go for the extra class license. We send the code faster than 20 per.

## WAYNE'S PICKS =

SS8756 Warning! The Electricity Around You May Be Hazardous To Your Health by Ellen Sugarman An invaluable guide to the risks of electromagnetic fields and steps you can take to protect yourself and your family. \$11.00

ED86751 Dumbing Us Down: The Hidden Curriculum of Compulsory Schooling by John Gatto If you enjoyed "Declare War", you'll

Telephone: (603) 924-4196

Peterborough, NH 03458

FAX: (603) 924-8613

Mail: Uncle Wayne's Bookshelf, 70 Route 202N,

enjoy this also. A Wayne Green recommended reading. \$9.95

"We The People" Declare War! On Our Lousy Government by Wayne Green A "must read" for every American taxpayer. Solutions to every problem facing our government today. \$12.95

## ANTENNAS =

20N108 The Easy Wire Antenna Handbook by Dave Ingram K4TWJ. Gives you all of the needed dimensions for a full range of easy to build and erect "sky wires." \$9.50

10A343 All About Cubical Quad Antennas by William Orr and Stuart Cowan "The Classic" on Quad design, theory, construction, operation. New feed and matching systems. New data. \$11.95

01A70 Practical Antenna Handbook by Joseph J. Carr Design, build, modify, and install your own antennas, \$22.95

10A342 All About Verticle Antennashy William Orr Comprehensive coverage of amateur communications. \$10.95

10A345 Beam Antenna Handbook by William Orr and Stuart Cowan Everything you need to know about beam design, construction, and operation. \$11.95

10A346 Simple, Low-Cost Wire Antennas For Radio Amateurs by William Orr and Stuart Cowan All New! Low-cost, multi-band antennas; inexpensive beams, "Invisible" antennas for hams in "tough" locations! New data. \$11.95

09V11 The Basic Guide to VHF/UHF Ham

Radio by Edward M. Noll Provides a first rate in-

troduction to the 2.6 and 1.25 meter bands as well

## Uncle Wayne's Bookshelf Order Form

You may order by mail, telephone, or fax. All payments are to be in US funds. Allow 3 weeks for delivery.

Item	Titl	e C	ity.	Price	Total
			$\dashv$		
			SH	IPPING	
			TO	DTAL	
I orders ad	d \$5.00 shipp hipped UPS,			energy are said	iil.)
Il orders ad .S. orders s irmail to Ca ake checks	hipped UPS, nada and all	(Alaska & Ha	waii s lers F(	hipped via ma	
I.S. orders s Airmail to Ca take checks	hipped UPS, nada and all	(Alaska & Ha overseas ord	waii s lers F(	hipped via ma	
Il orders ad I.S. orders s Airmail to Ca lake checks	hipped UPS, nada and all	(Alaska & Ha overseas ord	waii s lers F(	hipped via ma	igh, NH.
Il orders ad I.S. orders s Airmail to Ca take checks  Name  Street  City  City	hipped UPS, nada and all payable to "	(Alaska & Ha overseas ord	waii s lers F(	hipped via ma OB Peterborou okshelf.'	zip _
Il orders ad I.S. orders s Airmail to Ca take checks  Name  Street  City  City	hipped UPS, nada and all payable to "	(Alaska & Ha overseas ord Uncle Wayne	waii s lers F(	hipped via ma OB Peterborou okshelf.'	zip _

(800) 234-8458

UW0893

## UHF/VHF/PACKET

01P22-2 The Packet Radio Handbook (2nd Ed.) by Jonathan L. Mayo KR3T "... the definitive guide to amateur packet operation."-Gwyn Reedy WIBEL Only \$16.95

20N019 U.S. Repeater Mapbook by William Smith N6MQS The Guide for traveling radio amateurs, \$9.95

03R02 RTTY Today by Dave Ingram K4TWJ \$8.50

as 23, 33, and 70cm. \$6.50

Most comprehensive RTTY guide ever published.

## **BOOKS FOR BEGINNERS**:

02D42 Digital Novice by Jim Grubbs Geared to make you a more knowledgable participant. \$8.50

01A87 Shortwave Listener's Antenna Handbook Primer antenna theory. \$13.95

05C25 Basic A.C. Circuits A step-by-step approach for the beginning student. \$24.50

20N018 Technician Class License Manual: New No-Code by Gordon West This book covers everything you need to become a Technician Class Ham. Every question and answer on the examinations is found in this one book. FCC Form 610 application. \$9.95

20N092 The Wonderful World of Ham Radio by Richard Skolnik, KB4LCS Simple, clear, and fun. Introduces young people to amateur radio. \$7.95

20N100 Electronics Build and Learn (2nd Ed.) by RA Penfold Combines theory and practice so that you can "learn by doing." \$12.50

20N099 Digital Electronics Projects for Beginners by Owen Bishop Contains 12 digital electronics projects suitable for the beginner to build with the minimum of equipment. \$12.50

AR2073 Novice Antenna Notebook A beginners guide to easy and effective antennas and tuners you can build. \$9.50

AR2871 W1FB's Help for New Hams by Doug DeMaw W1FB Complete for the newcomer. Put together a station and get on the air. \$10.00

AR2286 First Steps in Radio by Doug DeMaw W1FB Series of QST articles. \$5.00

# RANDOM OUTPUT

## David Cassidy N1GPH

## Not That Anybody Asked Me, But . . .

. . . We had a great time at the Dallas hamfest this past June. I'll take Dallas over Dayton any day.

falls under the VE program, how long do you think it will take for the Novice license to go the way of the dinosaur? Also, how many hundreds of youngsters living in non-urban areas will say "ah, screw it" when they find out they have to convince Mom or Dad to drive them a hundred miles or more for a license test?

... Why do volunteer examiners get to charge a fee? I thought this was a hobby. Let's see, if you have 25 people show up for an exam session, and they each give you five bucks, you'd walk home with a little over \$40 in your pocket (assuming that you split the total among the three VEs). Not bad for an hour's work.

installed at the FCC licensing facility in Gettysburg has provisions for assigning special callsigns for a fee. I hope Congress lets the FCC keep the money they collect for issuing custom callsigns.

achieved something unheard of in the publishing world. A "renewal percentage" is the number of renewals a magazine gets every month, compared to the number of people whose subscriptions expire in that month. Anything over 70% is considered excellent (73 consistently has a renewal percentage of around 80%). In February, Radio Fun had approximately 3500 expirations, and only 3 subscribers didn't renew. That's close enough to call it a renewal percentage of 100%. It's gratifying to know how much the readers of Radio Fun love their magazine.

the East Coast last week. From my shack in New Hampshire (using an antenna cut for 10 meters), I heard stations in Virginia and South Carolina. I was on the phone with Gordon West yesterday (he lives on the West Coast) and while we were chatting his 2 meter radio started receiving the beacon from Hawaii. Ah, doncha' just love summer band conditions!

have a real conversation on the ham bands? We have got to stop this "three-minute monologue then give your callsign" type of QSO. You don't do that with your buddies on the local repeater, so why do we all turn into Edward R. Murrow when we get on HF?

... I've got my 20 meter portable QRP station all set for my summer camping trips.

... Could you guys on 20 meter CW slow down a little? I haven't worked a whole lot of CW lately, and I'm a little rusty.

Last year, I started about 30 tomato plants from seed, in my kitchen window, in the middle of February. I babied those little plants and had enough plum tomatoes ripening by August to last us all winter (if you've never made tomato sauce with fresh garden tomatoes, you don't know what you're missing). I didn't think the deer would eat tomatoes. Boy, was I wrong! I went away to the National Convention last year, and when I got back, there wasn't a single tomato left.

I've got three dozen tomato plants of

several different varieties growing in my garden this year, and short of building a fence, I can't think of anything that will keep the venison from dining on the fruits of my labor. Send your gardening tips to me, c/o 73.

. . . Could you guys on 20 meter CW please slow down just a little bit more? I'm rustier than I thought.

... Would anyone out their like to trade some ham gear for an ultralight vehicle or small plane? Send your inquiries to "The Poor Pilot", c/o 73.

flying and are at all interested in the areas of experimental, homebuilts, kitplanes or ultralights, you really ought to be reading Kitplanes magazine. The publication is extremely well done, and the head honcho is a ham!

... Why do some of you insist on sending mail to my home address? If you want
to respond to me in my capacity of Associate Publisher of this magazine, please
write to me at the magazine. It really irks
me when I get business mail at home (and
I never answer it).

... President Clinton still hasn't found anyone to head up the FCC. The woman he was rumored to have chosen has withdrawn herself from consideration, so as of this writing its anybody's guess.

... As I'm writing this, President Clinton is having a chat with shuttle astronauts. He just mentioned the SAREX program! Hey, maybe we should get Chelsea's school signed up for the next SAREX mission. Just think of the positive publicity for amateur radio.

... I'd like to get into ATV.

... Speaking of ATV, I hear that there is a move afoot to change the rules so ATVers could broadcast music as part of an ATV transmission. I'm not so sure this is a good idea. What do you think?

... Ummm, you guys on 20 meter CW —just a little slower and I think I'll be all set.

Line yet? If you're using Prodigy, you'll be amazed at how fast a real online service can be. AOL doesn't mind "for sale" messages, doesn't censor like Prodigy does, doesn't force you to read ads, doesn't charge extra for downloading software, allows you access to Internet e-mail, and it has live conference areas, so you can communicate in real time with a whole bunch of people about any topic under the sun. There's a great ham radio area, too. My AOL address is "D Cass." If you check it out, send me a note.

into the computer publishing field—coming to a newsstand near you this summer.

Secret Guide To Music, is growing like gangbusters! If you're a corporate music slave, you probably wouldn't be interested, but if you are the adventurous type and would like to find out about thousands of independent recordings, you really should check it out. They can be reached at the same address as 73.

readers on the air. Look for me on Saturday and Sunday mornings on the 40 and 17 meter bands (10 meters, too, when it's open). You can always send a message via packet to N1GPH@WA1WOK.NH.

... OK—you guys on 20 meter CW
—just a little slower—please.

# PROPAGATION

Jim Gray W1XU

Jim Gray W1XU 210 Chateau Circle Payson AZ 85541

Just when you thought the lousy July conditions were going to end, you find out the first days of August are probably going to be worse! However, from about the 5th through the 18th, it looks like conditions will be Fair or Fair to Good, with the better days from about the 14th to the 18th. Unfortunately, the days between the 19th and 24th are expected to be Poor or Very Poor, but improving slowly, so that the days between about the 25th and the 31st will be vastly improved, compared to the previous week.

I expect the ionosphere to be greatly disturbed and the earth's magnetic field to be at the major storm level sometime between the 20th and 23rd.

In general, August is a "blah" month for HF propagation, but normally conditions improve as September and the fall equinox

approach. Bear in mind that we are now dealing with low to moderate solar activity as Cycle 22 rapidly nears its 11-year minimum.

#### 10-12 Meters

There will be reasonable openings on north-south paths occasionally during the afternoon hours. Sometimes there will be F2 openings to Pacific spots and rare ones to Europe early in the day during the days marked Good on your chart. Short skip 1,300-2,300 miles.

## 15-17 Meters

Regular DX openings are expected on days marked Good and are expected in the Southern Hemisphere during daytime hours, especially in the afternoon. Expect occasional openings on east-west paths to Europe or Africa on days marked Fair to Good, with rare excellent conditions to all parts of the world on a few days. Short skip 1,000-2,000 miles.

#### 20 Meters

This is probably your best bet for worldwide DX on Good days, with the band opening from sunrise to a bit after sunset locally. Early mornings and late afternoons provide peak conditions. Short skip will range from about 750 miles to 2,000 miles frequently.

#### 30-40 Meters

On Good days, expect openings from after dark to local sunrise to most parts of the world. Expect daylight short skip from 100 miles to 1,000 miles and beyond 1,000 miles after dark.

#### 80-160 Meters

Openings will occur on some days during darkness hours and again around sunrise on Good days. Expect frequent transequatorial skip 100-1,000 miles during the day (if we're lucky) and beyond 1,000 miles after dark. Noise is abating from summertime levels. On 160 meters, conditions peak after midnight and again just before dawn. This is the best "night-owl" band for those who are able to take advantage of it. No openings are expected during the day, however, but during darkness hours, you'll work short skip out to 1,000 miles and more.

## EASTERN UNITED STATES TO:

GMT:	00	02	04	06	08	10	12	14	16	18	20	22
ALASKA	15	20	-	-	-	+	20	20	-	-	-	15
AGENTINA	20	43	43	40	-	-	20	15	15	10	10	15
AUSTRALIA	15	20	20	4	40	40	40	-	-	20	20	15
CANAL ZONE	20	20	20	20	20	20	20	15	10	10	15	15
ENGLAND	40	40	40"	40*	-	20	15	10	15	20	20	-
HAWAII	15	20	+	+	22	-	20	20	20	10	10	15
INDIA	-	-	-	-	+	-	20	20	-		-	-
JAPAN	15	20	-	-	-		20	20	-	-	12	15
MEXICO	20	20	20	20	20	20	20	15	10	10	15	15
PHILIPPINES	-	-	-	-	-	-	20	20	1-	-	-	+
PUERTO RICO	20	20	20	20	20	20	20	15	10	10	15	15
SOUTH AFRICA	20	40"	-		-	-	20	10	10	10	15	20
U.S.S.R.	-	-	-	+		-	20	15	20	20	-	0
WESTCOAST	15/20	20/40	80	160	160	160	115	2.	-	10	10	15

## CENTRAL UNITED STATES TO:

ALASKA	15	-	-	-	-	+	+	20	-	-	-	15
ARGENTINA	20	20	20	40	40		20	20	15	10	15	15
AUSTRALIA	15	20	20	-	-	123	40	-	14	-	15	10
CANAL ZONE	15	20	40	401	40"	=7	20	15	10	10	10	15
ENGLAND	40	40	80		-	-	-	20	15	15	20	40
HAWAII	15	20	-	40	40	40*	40"	20	20	15	10	15
INDIA	-	-	-	+	-	+3	5+	20	-	-	-	-
JAPAN	15		-	+	-	-	-	20			10	15
MEXICO	15	20	40	40"	40"	-	20	15	10	10	10	15
PHILIPPINES	15	20	-	-	+	-	-	20		-	-	15
PUERTO RICO	15	20	40	40*	40*	-	20	15	10	10	10	15
SOUTH AFRICA	20	40	-	-		-	-	15	10	10	15	20
U.S.S.R.	-	+	I.E.	+	=	+3	100	20	15	20	+0	-

## WESTERN UNITED STATES TO:

ALASKA	10	15	20	-	-	145	40	40	40	-	-	20
ARGENTINA	15	20	-	40	40	94	E.	20	-	10	10	15
AUSTRALIA	10	15	20	20	-	-	40"	40"	20	20	15	15
CANAL ZONE	15	20	20	-	-	14	-	20	15	15	10.	10
ENGLAND	20	40	40	-	-	-	14	-	15	15	20	20
HAWAII	10	15	20	40	40	40	7-	20	20	15	15	10
INDIA	-	15	20		-	540		-	20	-	-	17
JAPAN	10	15	20	-	=	-	40	40	40	-	+	20
MEXICO	15	20	20	-	-	5# Y	-	20	15	10	10	10
PHILIPPINES	10	15/20	15/20	-	-	40	40	40	-	20	-	20
PUERTO RICO	15	20	20	=	-	-	40	40	40	-	-80	20
SOUTH AFRICA	20	20	-	-	-	-	-	+	15	10	15	15
U.S.S.R.	-	-	-	14	24	-	-	2	20	20	4.25	-
EAST COAST	15/20	20/40	80	160	160	160	-	-	323	10	10	15

## AUGUST 1993

		nou	001	1000		
SUN	MON	TUE	WED	THU	FRI	SAT
1 VP-P	2 P	3 P-F	4 F	5 F	6 F	7 F-G
8 G	9 G-F	10 F	11 F	12 F-G	13 F-G	14 G
15 G	16 G	17 G	18 G-F	19 F-P	20 P-VP	21 VP
22 VP	23 VP-P	24 P-F	25 F-G	26 G	27 G	28 G-F
29 F	30 F-G	31 G-F				



"New sculpted design, built-in VOX, back-lit DTMF pad, Yaesu's "Straight A's"! Wow!"

"Yaesu did it again!"

## FT-416/816


2-Meter/70cm Handheld

- Frequency Coverage FT-416:130-174 MHz RX 140-150 MHz TX FT-816:430-450 MHz RX/TX
- 41 Memories (Odd splits on any channel)
- 4 TX Power Levels w/FNB-25 2.0, 1.5, 1.0, 0.5W w/FNB-27 5.0, 3.0, 1.5, 0.5W
- CTCSS Encode/Decode
- ATS, Automatic Tone Search
- ATT, Advanced Track Tuning
- ABS, Automatic Battery Saver
- · APO, Automatic Power Off
- Direct 12V DC Input (5 Watts Output) 5 Watts w/FNB-27 Battery
- Back-lit Keypad and Display
- DTMF Paging and Coded Squelch
- Built-in VOX
- Accessories: Compatible with most FT-530 and FT-415 Series accessories. Selected batteries in gray.

In great design "form follows function." Only then does breakthrough design evolve. Our new generation of HTs exemplifies this with the exciting FT-416.

An industry first, a choice of colors – traditional black or new-age gray, and a dynamic ergonomically sculpted case that fits your palm like a friend's handshake are only the beginning. New ridged Control Knobs with numbered VOL insure perfect tuning. And, there's a new molded PTT with functions so perfectly aligned they respond to the slightest thumb flex.

Packed with features, the FT-416 has built-in VOX, four-way scan, the largest, brightest DTMF key pad in its class and Yaesu's famous "Straight A's": ATS -Automatic Tone Search, ATT - Advanced Track Tuning, ABS – Automatic Battery Saver and APO - Automatic Power Off. And, Power Output up to 5 Watts.



During testing amateurs found this newest evolution in design remarkably unique. "You have to try it to believe it!", they said. So we invite you to do just that. Contact your Yaesu dealer today and find out what true evolution in design means to you.



# YAESU

Performance without compromise.54

# l'he newest evolution in design.

© 1993 Yaesu USA, 17210 Edwards Road, Cerritos, CA 90701 (310) 404-2700



Experience excellence with Kenwood's TS-450S, a versatile transceiver offering compact, Di pedition convenience plus the benefits of top-flight technology

- 100 memory channels
- AIP (Advanced Intercept Point) system
- Internal or external automatic antenno tuner (option)
- Ultra-fine (1Hz) tuning
- Optional DSP (digital signal processor)
- 100W power output

RF output is 100W (40W in AM mode).

- Wideband general coverage receiver
   The TS-450S covers all Amateur bands from 160 to 10 m
   The general coverage receiver covers from 500kHz to 30A
- 100 memory channels with multi-scan functions

Scanning of any or all of the 100 memory channels may tailored with the programmable memory channel lock-out, scan, and programmable band scan functions.

• Split-frequency operations

Split-frequency operations are easy with the TF-SET and  $\Delta$ 

Split-frequency operations are easy with the IF-SEI and  $\Delta$  display (indicates RX/TX difference).

Kenwood's AIP system

Clearer reception is assured by AIP (Advanced Intercept Po an exclusive circuit design that improves intermodulation dynamic range to 108dB.

- Automatic antenna tuner (built-in or option)
   The optional antenna tuner can automatically establish the optimum match between 20 and 150 ohms in the 80 to meter band. An external automatic tuner (AT-300) is also available.
- Ultra-fine tuning (SSB, CW and FSK modes
   By engaging the FINE key, the operator can tune precisely
   1Hz steps, thanks to the Direct Digital Synthesizer (DDS).
- Optional digital signal processor

  The DCD 100 and a signal processor

The DSP-100 can be connected to the TS-450S to provide greater signal quality, improved CW operation, and many benefits.



TS-450S HF Transceiver

KENWOOD COMMUNICATIONS CORPORAT

AMATEUR RADIO PRODUCTS GROUP P.O. BOX 22745, 2201 E. Dominguez Street Long Beach, CA 90801-5745

KENWOOD ELECTRONICS CANADA INC. 6070 Kestrel Road, Mississauga, Ontario, Canada L5T 1S8 93ARD-0675