4MRADIO ORIZONS

July 1980 / \$1.50

"How To" Tips From a DX Station


Surplus P.C. Boards: Hidden Treasures

Ham Convoy to North Dakota

The D.B.I. Caper

K5FUV Section nd more







All new, all nine hf bands and only \$849!

DELTA — the symbol of change—the name of a great new TEN TEC transceiver A transceiver for changing times, with new features, performance, styling, size and value

TOTAL SOLID-STATE. By the world's most experienced manufacturer of hf solid-state amateur radio equipment.

ALL 9 HF BANDS. First new transceiver since WARC. 160-10 Meters including the three new hf bands (10, 18 & 24.5 MHz). Ready to go except for plug-in crystals for 18 and 24.5 MHz segments (available when bands open for use). SUPER RECEIVER. New, low noise double-conversion design, with 0.3 μ V sensitivity for 10 dB S+N/N.

HIGH DYNAMIC RANGE. 85 dB minimum to reduce overload possibility. Built-in, switchable, 20 dB attenuator for extreme situations. SUPER SELECTIVITY. 8-pole monolithic SSB filter with 2.4 kHz bandwidth, 2.5 shape factor at 6/60 dB points. And optional 200 Hz and 500 Hz 6-pole crystal ladder filters. Eight pole and 6-pole filters cascade for 14 poles of near ultimate skirt selectivity. Plus 4 stages of active audio filtering. To sharpen that i-f response curve to just 150 Hz bandwidth 4-position selectivity switch.

BUILT-IN NOTCH FILTER. Standard equipment. Variable, 200 Hz to 3.5 kHz, with notch depth down to -50 dB. Wipes out interfering ramers or CW.

OFFSET TUNING. Moves receiver frequency up to ± 1 kHz to tune receiver separately from transmitter.

"HANG" AGC. For smoother, clearer, receiver operation.

OPTIONAL NOISE BLANKER. For that noisy location, mobile or fixed.

WWV RECEPTION. Ready at 10 MHz "S"/SWR METER. To read received signal

strength and transmitted standing wave ratio. Electronically switched.

SEPARATE RECEIVER ANTENNA JACK. For use with separate receiving antenna, linear amplifier with full break-in (QSK) or transverters.

FRONT PANEL HEADPHONE AND MICROPHONE JACKS. Convenient DIGITAL READOUT. Six 0 3" red LEDs

BROADBAND DESIGN. For easy operation Instant band change—no tuneup of receiver or final amplifier. From the pioneer, TEN-TEC

SUPER TRANSMITTER. Solid-state all the way. Stable, reliable, easy to use.

200 WATTS INPUT. On all bands including 10 meters (with 50 ohm load). High SWR does not automatically limit you to a few watts output. Proven, conservatively rated final amplifier with solid-state devices warranted fully for the first year, and pro-rata for fine more years.

100% DUTY CYCLE. All modes, with confidence 20 minutes max, key-down time. Brought to you by the leader in solid-state finals, TEN-TEC

QSK — INSTANT BREAK-IN. Full and fast, to make CW a real conversation.

BUILT-IN VOX AND PTT. Smooth, set-and-forget VOX action plus PTT control. VOX is separate from keying circuits.

ADJUSTABLE THRESHOLD ALC & DRIVE. From low level to full output with ALC control. Maximum power without distortion. LED indicator.

ADJUSTABLE SIDETONE. Both volume and pitch, for pleasant monitoring of CW. SUPER STABILITY. Permeability tuned VFO with less than 15 Hz change per F° change over 40° range after 30 min. warmup—and

less than 10 Hz change for 20 Volt AC line change with TEN-TEC power supply.

VERNIER TUNING. 18 kHz per revolution, typical.

SUPER AUDIO. A TEN-TEC trademark. Low IM and HD distortion (less than 2%). Built-in speaker.


SUPER STYLING. The '80s look with neat, functional layout. "Panelized" grouping of controls nicely human engineered for logical use. New, smaller size that goes anywhere, fixed or mobile (4\%"h x 11\%"w x 15\"d]. Warm, dark front panel Easy-to-read contrasting nomenclature Black "clam-shell" aluminum case. Tilt bail.

MODULAR/MASS-TERMINATION CON-STRUCTION. Individual circuit boards with plug-in harnesses for easy removal if necessary. Boards are mailable.

FULL ACCESSORY LINE. All the options: Model 282 200 Hz CW filter \$50; Model 285 500 Hz CW Filter \$45; Model 280 Power Supply \$139; Model 645 Dual Paddle Keyer \$85; Model 670 Single Paddle Keyer \$34,50; Model 247 Antenna Turner \$69; Model 234/214 Speech Processor & Condenser Microphone \$163; Model 215 PC Ceramic Microphone \$34.50. Model 283 Remote VFO. Model 287 Mobile Mount. and Model 289 Noise Blanker available soon.

Experience The Notable Change In HF Transceivers, Experience DELTA. See your TEN-TEC dealer or write for full details.





Forward Gain 8 dBd
Front to back ratio avg. 25 dB
V.S.W.R. 1.2-1 Typical
Average Bandwidth 500 KHz
Power Rating 2000 w PEP

Feed Point Impedance 50 Ω

Connector Twin terminal stainless steel takes all coax.

Boom 1%"-1%" x 14'
Elements/Longest 1%"-½" x 27'9"
Wind Sfc. area 5.6 Feet²
Weight 35 Pounds
Turn Radius 15'6"

Mast Diameter 1½" min. 2" max.

Material 6063-T832 Seamless aluminum

Fasteners Zinc Plated Steel

Telescope Method Taper tubing with full circle clamps

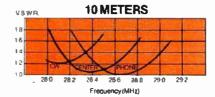
UPS Shippable
No balun required

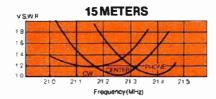
The full power, full performance 20-15-10 meter beam.

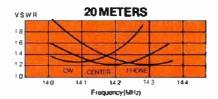
Enjoy the thrill of working rare DX with excellent A3 forward gain. Increase the pleasure of your daily contacts with A3 interference reducing front to back ratio. Use your linear amplifier with confidence in our new A3 high power traps.

Make friends of your neighbors with A3 compact dimensions, low profile, and small turn radius. Satisfy your budget with A3 economy pricing.

The Cushcraft engineering team has again created that unique combination of quality materials, easy assembly and high performance with A3, the three band beam for the eighties.





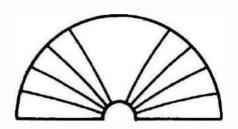


A LEADER FOR OVER 30 YEARS



The Antenna Company 48 Perimeter Road, P.O. Box 4680 Manchester, NH 03108

THIS MONTH'S



HORIZONS

Field Day — Fun For Free (?)

Field Day means many things to many people, but mention it to an Amateur Radio operator and you'll probably be regaled with tales of mosquitoes, rain, thunderstorms, hot weather, cold weather, and hundreds of other "Murphyisms" that strike even the best-prepared stations. However, listen closely and you'll note an underlying hint of the joy of having been through it all, and, if pressed, most survivors of Field-Day calamities can hardly wait to get back at it "next year."

We have a pair of Field-Day stories for you in this issue. They're from different sections of the country, and, although their theme is repeated every year in hundreds of locations, the tales point out the purpose of Field Day, as well as some of what can go right (or wrong) on such exercises. On page 12, W3CRG takes you through the "field-trials" of a group that decided to try two different approaches to their operating efforts. It's a lesson in what works and what doesn't, and part of what every group goes through in order to become a polished performer in the field of emergency-communications preparedness. W8FX then gives you some of the reasons for the "contest" on page 18.

The DBI Case

Almost anything electrical can find some way to cause interference to TV and Hi-Fi sets, and if you're the neighborhood ham, you are quite likely the "whipping-boy" for that interference. Here's the story of how WB5CDN handled a problem in his

neighborhood, calmly and thoroughly tracking down the culprit while maintaining good relations with the people nearby. The detective story starts on page 22.

Lessons For DX Chasers

DXing is the "in" thing these days, what with the good conditions, more new operators, and plenty of high-performance gear and antennas. This has the rare DX station under considerable strain, to put it mildly. WB5TZZ, a veteran of some DXpeditions, and holder of a DXCC total of over 200, provides some very useful tips on how to make life easier for the DX station, and increase your chances of getting through (and receiving a QSL card) at the same time. Interesting (and, perhaps, required) reading, starting on page 26.

Low-Cost Expedition

DXpeditions to rare and exotic places are great fun, take great planning, and usually cost a bundle. However, there are often plenty of opportunities for some exciting, nearby expeditions that will exercise your operating skills as well as your ability to plan and carry out such an event. If you do it right, you'll gain some excellent publicity for Amateur Radio and the things it can do. WBØZSA and friends found a good excuse to visit neighboring North Dakota with several vehicles full of Amateur gear, and the way they carried it off is a credit to any group. It must have worked, because they've been invited back.

Getting The Most Out Of Surplus PC Boards

How many times have you been tempted by those stacks of surplus PC boards that always appear at flea markets and in surplus houses? How can you resist those impossibly low prices? Does the thought of separating the parts from the board, and subsequent identification stop you? Well, there's help at hand. W6GXN tells you how to find the best buys, and further, how to salvage the parts in the speediest manner. Look on page 34.

Ham Radio Techniques

This month's collection of useful information from W6SAI includes some buying tips for you travelers to foreign lands, a bit about crossed-Yagi antennas for the high-frequency bands, a matching circuit, and some vhi stuff too.

Radio Clubs

Do vou leave vour radio club meetings with the feeling that it was too short, or do you have trouble staying awake? Do your officers enjoy their work, and return year after year, or is a lot of aspirin necessary as part of their diet? Is your membership roster full, or do you have to beat the bushes for new bodies? Here's an article that points out some of the reasons for problems in clubs, and suggests some cures and preventive medicine that will keep everyone in top form. If you're not an officer, read it anyway, and start a grass-roots movement to make vour club and its meetings a happy happening.

Cover: Field Day Activities. Original watercolor by Chris Walker.

HAM RADIO HORIZONS July 1980, Volume 4, Number 7. Published monthly by Communications Technology, Inc., Greenville, New Hampshire 03048. Telephone (603) 878-1441. Second Class Postage paid at Greenville, New Hampshire and at additional mailing offices. ISSN 0147-8818.

Subscription price: Domestic, one year, \$12.00; two years, \$20.00; three years, \$27.00. Canada and Worldwide, one year, \$12.00; two years, \$22.00; three years, \$30.00, payable in United States funds.

Subscription inquiries and changes of address should be directed to Ham Radio Horizons, Greenville, New Hampshire 03048. Please include address label from most recent issue if possible.

This NEW MFJ Versa Tuner II

has SWR and dual range wattmeter, antenna switch, efficient airwound inductor, built in balun. Up to 300 watts RF output. Matches everything from 1.8 thru 30 MHz: dipoles, inverted vees, random wires, verticals, mobile whips, beams, balanced lines, coax lines.



INDUCTANCE

NEW, IMPROVED MFJ-941B HAS . . .

- More inductance for wider matching range
- More flexible antenna switch
- More sensitive meter for SWR measure-BRAND ments down to 5 watts output

NEW LOWER PRICE

Transmitter matching capacitor. 208 pf. 1000 volt spacing.

RANSMITTER

Sets power range, 300 and 30 watts. Pull for SWR.

MELLICKS ATT ME MODEL MFJ-9418

> Meter reads SWR and RF watts in 2 ranges.

Efficient airwound inductor gives more watts out and less losses.

Antenna matching capacitor, 208 pf. 1000 volt spacing.

Only MFJ gives you this MFJ-941B Versa Tuner II with all these features at this price:


A SWR and dual range wattmeter (300 and 30 watts full scale) lets you measure RF power output for simplified tuning.

An antenna switch lets you select 2 coax lines direct or thru tuner, random wire/balanced line, and tuner bypass for dummy load.

A new efficient airwound inductor (12 positions) gives you less losses than a tapped toroid for more watts out.

A 1:4 balun for balanced lines. 1000 volt capacitor spacing. Mounting brackets for mobile installations (not shown).

With the NEW MFJ Versa Tuner II you can run your full transceiver power output - up to 300 watts RF power output - and match your



ANTENNA SWITCH lets you select 2 coax lines direct or thru tuner, wire/balanced line, dummy load.

transmitter to any feedline from 160 thru 10 Meters whether you have coax cable, balanced line, or random wire.

You can tune out the SWR on your dipole, inverted vee, random wire, vertical, mobile whip, beam, quad, or whatever you have.

You can even operate all bands with just

one existing antenna. No need to put up separate antennas for each band,

increase the usable bandwidth of your mobile whip by tuning out the SWR from inside your car. Works great with all solid state rigs (like the Atlas) and with all tube type rigs.

It travels well, too. Its ultra compact size 8x2x6 inches fits easily in a small corner of your suitcase.

This beautiful little tuner is housed in a deluxe egashell white Ten-Tec enclosure with walnut grain sides.

S0-239 coax connectors are provided for transmitter input and coax fed antennas. Quality five way binding posts are used for the balanced line inputs (2), random wire input (1), and ground (1).

versa tuner II's: <u>select features you need.</u> **NEW 300 WATT MFJ**

NEW MFJ-945 HAS SWR AND DUAL RANGE WATTMETER. **NEW LOWER PRICE**



Same as MFJ-9418 but less 6 position antenna switch.

NEW MFJ-944 HAS 6 POSITION ANTENNA SWITCH ON FRONT PANEL



NEW MFJ-943 MATCHES ALMOST ANYTHING FROM 1.8 THRU 30 MHz.

\$59⁹⁵ Same as MFJ-941B, less



SWR/Wattmeter, antenna switch, mounting bracket. 7x2x6 in.

ULTRA COMPACT 200 WATT **VERSA TUNERS FOR** ALL YOUR NEEDS.

MFJ-901 VERSA TUNER MATCHES ANYTHING, 1.8 THRU 30 MHz. NEW LOWER PRICE

4995 SNEW



Efficient 12 position air inductor for more watts out. Matches dipoles, vees, random wires. verticals, mobile whips, beams, balanced lines, coax. 208 watts RF, 1:4 balun, 5x2x6 in.

MFJ-900 ECONO TUNER MATCHES COAX LINES/RANDOM WIRES. NEW LOWER PRICE



Same as MFJ-901 but less balun for balanced lines. Tunes coax lines and random lines.

MFJ-16010 RANDOM WIRE TUNER FOR LONG WIRES. NEW LOWER PRICE

995

1.8 thru 30 MHz. Up to 200 walts RF output. Matches high and lew impedances, 12 position inductor, SO-239 connectors, 2x3x4 inches, Matches 25 to 200 ohms at 1.6 MHz. Does not tune coax lines

Call toll-free

Order any product from MFJ and try it. If not delighted, return within 30 days for a prompt refund (less shipping). Order today. Money back if not delighted. One year unconditional guarantee. Add \$3.00 shipping/handling. For technical information, order/repair status, in Mississippi, outside continental USA, call 601-323-5869.

Order By Mail or Call TOLL FREE 800-647-1800 and Charge It On





MFJ ENTERPRISES, INC. MISSISSIPPI STATE, MISSISSIPPI 39762

P. O. BOX 494


James R. Fisk

W1HR

December 12, 1934-April 18, 1980

Ham Radio magazine, and ham radio, meant much to Jim Fisk. His concerns involved pride of accomplishment and uncompromising effort, sensing the perfection that is possible, but seldom achieved, in either electronics or publishing.

Jim's sense of what was right and proper, what makes a magazine easy and fun to read, and what it takes to put such a publication together, was honed to a fine edge from his years at the helm of ham radio magazine. He applied this sense to the creation of a new publication, Ham Radio Horizons, from the very beginning of its planning. It was no small step to turn from advanced technical excellence on one hand to the basic material that was needed for beginners and less-technical Amateurs on the other. He recognized the



need for both ends of the spectrum, as it were, even as he could see that these new people were (and are) the future of Amateur Radio.

Jim's concern with ham radio was a deep involvement. He wasn't a bystander or an onlooker, but a participant par excellence. And his participation often changed that in which he took part, to the benefit of all. Jim's last days with us typified this attitude of involvement, participation, and enjoyment. Above all, his first, second, and last looks were forward — to the future.

On Thursday morning, April 17, he came into the office with a lively step, a twinkle in his eyes, and moustache bristling; he was barely able to contain his excitement. "Did you get on 20 last night?" he asked. "The band was wide open; I've never heard better conditions, and . . . I cracked some pileups! I worked Mount Athos, Tahiti, Mali, and Mayotte . . . even His Majesty, King Hussein, JY1. You know, I had never worked him before, and it was a thrill I'll never forget!"

He spoke with quiet pride of his Collins station, of his four-element Cushcraft monobander at 100 feet, and of his joy at beating some of the 'big guns' at their own game. He expressed this in a letter to the DX Bulletin:

The DX stations available during the past 24-36 hours have really been hard to believe. At one point late last night SV1JG/A, TZ4AQS and HF \emptyset FLP were QRMing one another just below 14200! And it's been a long time since I worked three new ones in the space of a few hours . . . would have worked VK \emptyset KH, too, but he's supposed to come up again tonight.

I have now worked the necessary contacts for 5B-DXCC, but am still short a few cards on 40 and 80 meters. As a matter of fact, my countries count on 80 is actually higher than on 15, but only because I haven't had time to get my beam up on the tower.

So far as DX is concerned, April, 1980, has been a month to remember! But damn, I missed KP2A from 8Q7...

Lunch that last day was a time to remember. Rush Drake, W7RM, had dropped by to visit, and the talk turned quickly to several large, high-performance high-frequency antenna systems that he had seen recently. Soon, the placemats at the local restaurant were covered with exotic sketches representing nifty ideas for multiple arrays with microprocessor controls; and Jim began to outline progress on his own exciting plans for a multi-operator super station that would be the envy of every contester. Several parts of his plan had already taken shape and some hardware was already in place. Jim hoped to have the rest finished soon. The sunspots were riding high and Jim was certainly intending to make the best of them in the months ahead.

We remember Jim's enthusiasm, his fire, his drive for perfection, his enjoyment of being who and where he was, and his long-lived love affair with ham radio, symbolized by his call: W1HR.

Yes, we remember . . .

W1XU

LAM RADIO ONS

July, 1980 Volume 4, Number 7

CONTENTS

T.H. Tenney, Jr., W1NLB	Field Day with Prince George's County Donald L. Peck, W3CRG			12
Editorial Staff Thomas F. McMulfen, Jr., W1SL Managing Editor Martin Hanft, WB1CHQ Administrative Editor Robert Schneider, N6MR Joseph J. Schroeder, W9JUV	Field Day — Serious Fun-For-All Karl T. Thurber, Jr., W8FX The Wayward Bell Richard J. Morel, WB5CDN DX Lessons Learned From the Other End			18 22 26
Alfred Wilson, W6NIF Assistant Editors	Jack M. Bickham,			
W.E. Scarborough, Jr., KA1DXQ Production Manager	DXpedition to NoDak Gordon E. Juveli, WBØZSA			30
Publishing Staff J. Craig Clark, Jr., NIACH Assistant Publisher Advertising Manager	Surplus Parts Bonanza Henry D. Olson, W6GXN			34
James H. Gray, W1XU Assistant Advertising Manager Susan Shorrock	Ham Radio Techniques William I. Orr, W6SAI			42
Circulation Manager DX Horizons Cassette tapes of selected articles William E. Kennamer, K5FUV				46
from Ham Radio Horizons are available to the blind and physically handicapped	Questions and Answers 52			
from Recorded Periodicals 919 Walnut Street, 8th Floor Philadelphia, Pennsylvania 19107 Microfilm copies are available from	Radio Clubs George A. Wilson,	Jr., W10	DLP	54
University Microfilms, International Ann Arbor, Michigan 48103	Activities Calendar	76	Horizons Locator	72
	Ad Check	78	Newsline	11
Copyright 1980 by Communications — Technology, Inc. Title registered	Ad Scan	70	Postbox	63
at U.S. Patent Office	Advertiser's Index	78	Product Showcase	65
Ham Radio Horizons	Benchmarks	56	Propagation Chart	75
is published monthly by	DX Column	46	Publisher's Log	6
Communications Technology, Inc Greenville, New Hampshire 03048	DX Forecaster	74	Questions and Answe	
Telephone 603-878-1441 ISSN 0147-8818	Focus and Comment Ham Radio Techniques	8 42	This Month's Horizon	s 2
1201/14/700 M	cian radio reconidies	44		



There are certainly few business situations that can bring two people much closer than working as publisher and editor of a small magazine during its start-up years. It was my privilege to share with Jim Fisk, then W1DTY, just such an exciting, yet often highly frustrating, experience.

We had embarked on a project which many told us was pure folly: a fourth entry in the already wellfilled Amateur Radio magazine field. Success was impossible, they said. But with Jim's expertise and ambition, plus my stubbornness and determination, we felt that ham radio magazine had something to offer that was really different — a completely new publication, dedicated to excellence and professionalism, which would make a very real contribution to the hobby we both loved so well.

Our success is history now, but it didn't come easily. Editorial problems, printing difficulties, mailing mixups, promotional disappointments; I guess we saw them all. But working 26 hours a day, seven days a week, we overcame them one by one and gradually ham radio magazine established itself as the technical leader we'd envisioned, and new standards were set for both technical and graphic excellence in our field. These standards were the work of Jim Fisk, certainly the most capable and professional editor in many years to touch the pages of a ham magazine. He has set a standard that Amateur Radio editors will strive to reach for a long time to come.

But Jim was much more to our hobby than merely an excellent editor. He was at the center of new ideas and technical advances. His office was virtually a central switchboard or meeting place for the top thinkers and leaders in our hobby to exchange their ideas and discoveries, and he introduced, through the magazine, many of the contributions to Amateur state-of-the-art which have been developed in recent years.

This was probably never better demonstrated than during the 1980 Dayton Hamvention, which took place just a week after Jim's death. As our staff met literally hundreds of people who had known and worked with Jim, we were constantly reminded just how important he had become not just to our own publishing efforts but also to the continuing progress of Amateur Radio itself.

Jim will be sorely missed both here at the Ham Radio Publishing Group and in the Amateur Radio hobby at large. Fortunately, however, he has left behind much which will continue to make significant contributions for a long time to come. Thanks to his efforts, we now have a well-trained editorial staff who have learned how to do things to Jim's standards. Our future publications will act as a living memorial to Jim, as they continue to be the rallying point for excellence in Amateur matters. Although we will now be operating without him, we will continue to work to his standards. The question, "How would Jim have done this?" will be asked many times, and the answer will provide our guidelines and keep us on our toes.

In closing, I know I speak for all of us, both the ham radio family and Jim's personal family, when I express our thanks for all the many letters and calls we have received in recent days. They have been a great inspiration to all of us during this difficult period.

> Skip Tenney, W1NLB **Publisher**

The Question we seem to get most often from our customers:

WHEN IS ICOM COMING OUT WITH A HAND-HELD?"

ICOM IC-2A SYNTHESIZED 2 **METER HAND-**

FEATURES YOU'VE WANTED

- □ 800 T/R Channels. Synthesized.
- □ 1.5 Watt Output High/Low **Power Battery Saving** Switch to .15 Watt.
- Separate built in Speaker & Mic. Excellent audio quality.
- □ Compact. About the size of a dollar bill.
- □ Variable size NiCd Power Pack, 3 sizes available to suit your needs. (250 MA standard). Makes the IC-2A the most compact synthesized HT on the market.
- □ ICOM level Receiver Performance-ICOM Quality Receiver in a compact package (.2uv/ 20db typical)
- ☐ Optional Tone Pad, Desk Charger, Speaker/Mic available.
- ☐ With slip on/slip off Bottom NiCd Pack, you can vary the size of the HT from about 116 mm high to 175 mm high. Easy to carry extra Snap-on packs with you for extended trips.



THE ANSWER IS: <u>NOW!</u>

FOCUS & COMMENT

I'd like to tell you about a couple of new things you'll find in Horizons shortly — good material that will help you enjoy Amateur Radio a bit more.

I mentioned in this column last month that W9KNI would be back in the pages of *Horizons*, and predicted good things. Well, the first of his "DXer's Diary" is in print, ready for the August issue, and I can say with certainty that it has all the power needed to get you glued to your rig and looking for that rare one, just as his earlier "Far Horizons" article did. The first two of the series got me so fired up that I abandoned (temporarily) my old favorite vhf haunts, and strung up a dipole (a dipole?) on 20 meters, and proceeded to work a couple more or less rare coun-

tries. (Bob, you'll start the demise of vhf!)

Then, just to make things even more interesting, an offer of a series of articles about "The Novice Experience" lands on my desk. Instead of the usual "How I worked my first WA2 at 3 Words Per Minute" tale, it turned out to be a well-done story of the incentives, problems, reactions, thoughts, and results as experienced by someone who has known about Amateur Radio for some period of time, but resisted all temptation until the bug caught him with his guard down. It's fascinating reading, and those of you who have been through it will smile and nod your head in silent agreement. For would-be hams just starting down that road, it'll offer you encouragement and provide signposts for guidance along the way. You'll start reading "The Novice Experience" in our September issue.

Now for a prediction: A lot of you are going to be very disappointed with your antennas in the next three or four years.

Of course, the obvious question now is: "How do you know?"

Well, it's like this. At this part of the sunspot cycle, solar activity is high, which does great things to our atmosphere. That mirror-like ionized layer is doing its job so well that almost any signal, even a milliwatt or two, is reflected back to the far reaches of the earth, with the result that many great DX contacts are made by stations using low power and "the latest and greatest, super-special antenna." Some of these antennas border on the ridiculous, and others truly are ridiculous; but they work. At least, they do well right now. I haven't seen any claims to DXCC while using a salt-soaked noodle, but it wouldn't surprise me!

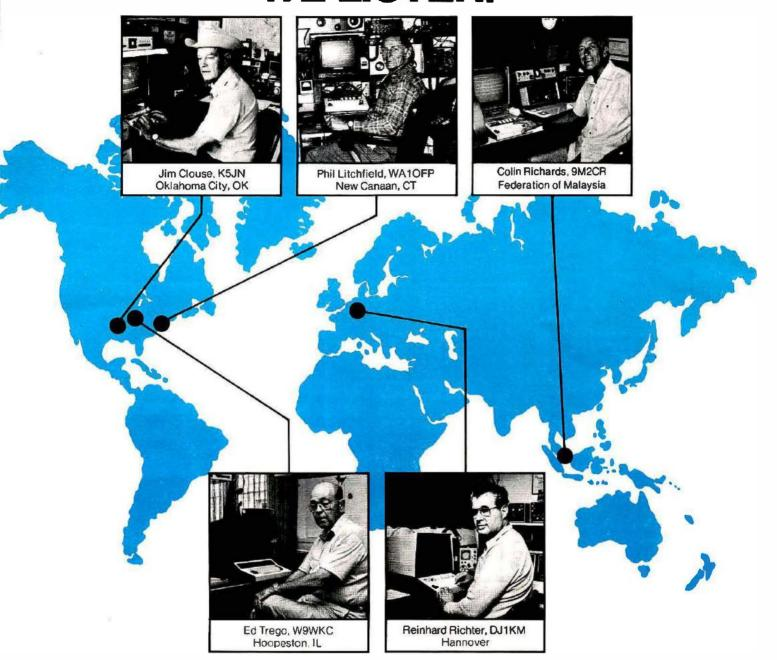
Now, I'm not knocking the need for innovation in Amateur Radio. Certainly there is a continuing opportunity to see how you can enjoy Amateur Radio even while confined to the unfriendly — and very restricted — atmosphere of an apartment, condominium, or mobile home. This situation requires considerable thought and experimentation in order to find an antenna that will do the job for you (without doing a job on your neighbor's TV or Hi-Fi). But, it has been done, and many of those antennas will continue to work well, even after the sun slows down, because they are based upon sound design theory and practice. Effort has been expended to determine how the antenna should work, and to install it in the best allowable condition to let it work, even though in restricted space.

I guess what I am trying to say is, just because you hooked one conductor of your transmission line to the window screen, and the other to the stove, and worked a 4X4 at high noon, don't expect to be able to do so all the time.

However, if you really can't dig this antenna theory stuff, stick around. You've only 11 years to wait for the next sunspot peak, and your windowscreen (or wet noodle) will work again.

Thomas McMullen, W1SL Managing Editor

WHEN OUR CUSTOMERS TALK... WE LISTEN.



From around the world their RTTY messages read loud and clear.

At HAL we *want* to hear what our customers have to say about RTTY practices, problems, and possibilities. So when they talk . . . we listen . . . and respond.

The result is that HAL Communications equipment

stays at the leading edge of RTTY design with ... features that open up new capabilities for greater enjoyment of RTTY operation. And with performance reliability so certain, we offer a full one-year warranty.

Write or give us a call. We'll be glad to send you our new RTTY catalog.



HAL COMMUNICATIONS CORP.

Box 365 Urbana, Illinois 61801 217-367-7373 For our European Customers Contact: Richter & Co., D3000 Hannover 1 Transradio, S.A., 6816 Bissone/Lugano

Introducing the All New DTR Component Series.

Is your operating ability superior to the equipment you're using?

If you're a serious amateur who takes pride in his talent you should own the best, the new DTR Communication Stystem.

Amateur Radio has developed over the years into a sophisticated hobby. We all recognize the thrill of transmitting global signals, but to many hams it is the finesse with which those signals are transmitted that determines his pride and success as a ham.

The DTR 1200 linear amplifier provides 1200 watts SSB and 1000 watts CW input, continuous duty. We used large, 3½" shadow box, back-lit meters for easy reading, and tuned input for compatibility with solid state or tube transceivers.

The DTR 3KA antenna tuner handles a full 3KW PEP. It features a built in 2KW dummy load with thermostatically controlled forced air cooling, a remote sensor box to insure meter accuracy and 50 ohm impedance.

The DTR stackable components are designed to give you a complete communication system with mobility and versatility. Rack mount the DTR components on either a stationary rack or one on wheels. The DTR components are equipped with heavy-duty handles for easy rack mounting. If you opt for a desk-top station, the DTR components may be stacked or used separately.

Isn't it time you owned equipment to match your ability and increase your station's success?



FCC TYPE ACCEPTED





NEWSLINE

NON-GOVERNMENT DF OPERATIONS ON 420-450 MHz would not be discontinued after next January 1 under General Docket 80-135, a Notice of Proposed Rule Making recently adopted by the FCC. In Parts 2 and 90 of the Commission's rules all non-government radio location operations on 420-450 MHz (where Amateur Radio is secondary to government radio location) were to have ceased January 1, 1981. These operations, used principally for positioning of off-shore oil-well drilling rigs, had caused considerable controversy in the Amateur

community when authorized a few years ago.

<u>Deletion Of The January 1</u> cutoff was requested by Del Norte Technology, which wants to extend commercial DF use of the band to inland areas using spread-spectrum techniques. In its NPRM, however, the Commission suggests that this commercial use of the band would continue to be limited to coastal areas, authorized on a case-by-case basis and secondary to the Amateur Service. The FCC noted that almost four years of operation by HIRAN and other position-location systems in the band had produced no complaints of interference

from other band users.

DR. PERRY KLEIN, W3PK, AMSAT's president and general manager, has announced his resignation. Perry has served at the AMSAT helm since the organization's inception in 1969. He guided it from its small beginnings to a worldwide organization of nearly 5,000 members. Perry's Vast Contributions have brought wide-spread recognition and credit to this unique Amateur Radio endeavor. He will continue to serve as a consultant and becomes AMSAT's president emeritus.

Dr. Tom Clark, W3IWI, AMSAT executive vice president, becomes acting president. John ry, VE2VQ, has been named first alternate director and will fill Perry's seat on the Henry, VE2VQ, has been named first alternate director and will fill Perry's seat on the AMSAT board of directors. They will serve until the board meets in September and elects new permanent officers.

THE IARU REGION 2 EXECUTIVE Committee concurred on the Region 1 Executive Committee's recommendation that the new 10-MHz band be CW only, and further suggested the voluntary use of low power and avoiding contest and DXCC activities on it, at its meeting in Santo Domingo, April 16-20. In attendance were W4KFC, YV5BPG, OA4AV, VP9GO, HP1FI and HI8LC with VE3CJ and DJ3KR observing.

The Committee Also reviewed WARC results, discussed planning for future WARCs, and IARU activities.

FCC EMPLOYEES' TRAVEL EXPENSES can be reimbursed by an Amateur organization for attendance at a hamfest or other club meeting, it has just been decided. In order to qualify, however, the sponsoring group must be a tax-exempt organization under Paragraph 501A and 501C3 of the Internal Revenue Service Code. Travel expenses of an FCC representative must be paid in full by the host organization or by the FCC — they cannot be shared.

This New Directive is good news for hamfest organizers, as recent FCC budget tightening has severely restricted FCC representation on the hamfest circuit.

ALMOST HALF THE AMATEUR VIOLATIONS for which citations were sent during a recent six-month period were for operation outside the authorized subband, according to an FCC review for HR Report. Next most-frequent violation was failure to transmit required ID, almost Total violations observed, however, was only 192.

GENERAL MOTORS HAS been granted an FCC license to build and operate an experimental radio station, KF2XHE, on various discrete frequencies between 1.8 and 470 MHz. It's to be used to determine the susceptibility of automotive electronic systems to electromagnetic radiation, an area in which Amateur Radio has caused problems with poorly designed electronic ignition and braking.


CALIFORNIA'S FIRST FAST-SCAN ATV repeater is on the air as W60RV/R. Input is near 430 MRz, output near 1250; it's running color and even has visual and aural indicators to assist users to get into it properly. Another Los Angeles area ATV repeater, this one to be on Mt. Wilson, should be on soon.

BATTERY-POWERED "WAS" achieved in only 13 hours and 45 minutes by KH6GX, operating from Roundtop in the hills above Honolulu in early April using a TS-120, a Sears "Diehard," and a Hustler vertical. KH6GX and helpers KH6ILR and WH6AGM used 10, 15, 20, and 40 for their feat, got nice channel-2 TV news coverage for their trouble.

HAITI AND CANADA HAVE NOT YET reached an agreement on reciprocal licensing, despite on-the-air rumors. Negotiations are in progress, and such an agreement is likely soon.

No Third-Party Traffic agreement exists between those two nations, and none is expected.

KENYA'S GOVERNMENT MAY BE trying to discourage Amateur Radio, according to word from the Radio Society of Kenya. Effective June 1, all Amateur transmitters must be type approved at a fee of \$150 each. Any modification or repair will require new type approval.





Field Day

road to the junction of Route 32 and 1-95, only to be caught in a thunderstorm before they could erect the tents.

In the meantime, the Cheverly group had finished their setup by 2 PM and went on the air. Murphy's Law struck again when one of the rigs popped a circuit breaker. Jake, AB3A, began to troubleshoot the rig, with advice from all concerned, while John and Tyler operated the high fre-

quency and vhf rigs. After the short circuit was found (between one of the heater wires and the chassis), the rig was put on the air. The same thunderstorm that caught the I-95 group also caused problems for the Cheverly group. The wind on the hill was so strong that it filled the operating tent like a balloon and started to blow it away. Three people were required to hold the tent down. The weather was so bad that the peg holding the door

flap was pulled right out of the ground. The floor of the tent got wet but, fortunately, the equipment remained dry. The time lost battling the storm cost about 100 contacts.

It is difficult to compare the two operations, to tell if the Cheverly group was justified in splitting off from the I-95 group. Ignoring the effect of Murphy's Law, the most important factor seems to be the antenna installations. The four-element, 40-meter

FIELD DAY FUNNIES







It's time to feed the power supply.



Pull!



it's gotta start this time!

Field Day

beam on the hill at Cheverly resulted in an operation of almost continuous pileups. The higher hilltop installation of the 2-meter antenna by the Cheverly group gave them command of the calling frequencies, so it was difficult for the I-95 group to work 2 meters because of QRM. There was little activity on 10 meters, and the other bands netted about 200 contacts each, making a total of about 1500 contacts resulting in a score of

1800 points for the Cheverly group. The 1-95 group, using five-band dipoles, got 348 contacts resulting in a score of 696 points, most of which were on 80 meters.

An essential part of Field Day is planning ahead. For this year's Field Day, the Cheverly group obtained a permit and spent several days preparing superior antennas.

At the July meeting of the radio club, the I-95 group discussed their

problems with this year's Field Day, and how to improve next year's operation. Plans were made to use a bicycle-pedal powered generator to pick up more points. Everyone agreed that it is essential to check out all equipment prior to use on Field Day.

Most important of all, both groups had a good time, even though they could have easily done without Murphy's Law. We plan to be back in 1980 — look for us.

HRH

"CQ Field Day, CQ Field Day . . ." WA3UXU





"Ready? I've been ready since I fixed the generator!" — WA3ZMY

"If that's the 40meter feedline, what's this one?"






"CQ Field Day, CQ Field Day . . ." WA3SNI







International Field Day — June 10th—11th

CLUBS, 56-me. operators, all hams with licenses for portable stations, attention!! Starting Saturday at 4 p.m. local time (June 10th) and ending Sunday at 7 p.m. local time (June 11th), all U. S. A. and Canadian station owners are invited to schedule "field activities," excursions with concentrated operation of portable transmitters and receivers. Only portable stations, actually in the field, away from the "home" address are eligible to submit field day scores.

The object will be for each "portable" station to work as many other amateur stations as possible — each to count one point toward a score. Any or all amoteur frequency bands may be used, voice or c.w. telegraph likewise. The "total" of such points may be multiplied by the number of A.R.R.L. Sections worked. Contact with another portable station at any point except its base, or home address, will "rate" double credit, or two (instead of one) points. Two-way work with a foreign station shall entitle the operator of the "portable" to triple credit, or three (instead of one) points, in addition to which

each foreign country (prefix) may be added to the number of Sections to increase the "multiplier." The R.S.G.B., N.V.I.R. and R.B. are sponsors of similar national field days in Europe, and we hope this may assume an international complexion. All amateurs with licensed portable stations are invited to take part . . . each such station will please report its power and frequency band used, and its log of operation and score for the period given, within the week following the Field Day, Also, gang, don't forget to comply with F.R.C. regulations for portable station operation. Notify your Radio Supervisor of the approximate location and time of intended operation of the "portable" by postal or letter, just in advance of the field" radio work. We shall be interested to know how many clubs plan outings, and also suggestions for a similar activity for 1934 (if you want one) will be wel-

Besides offering an opportunity to get out in the open in this fine spring weather, the real object of this contest is to test "portables" wherever they may be available. If successful we want to make it an annual affair.

— F. E. H.

Top: Pikes Peak Amateur Radio Association 1937 Field Day site on Austin Bluffs, Colorado Springs, Colorado. Back row. left to right: Unknown; George Dickinson, W9PRF; G. Edward Drumeller, W9FXQ: Unknown: Unknown. Front row. left to right: Tom Roark, call not remembered; Unknown; Carl C. Drumeller, W9EHC (photo courtesy of W5]]).

Left: 1934 Field Day of the Pikes Peak Amateur Radio Association. The people are Carl C. Drumeller. W9EHC: and George Dickinson, W9PRF. The Willys Knight car belonged to Dickinson. The transmitter-receiver was built by G. Edward Drumeller, W9FXQ. It was operated off battery power on 40-meter CW (photo courtesy of W5]]).

Right: G. Edward Drumeller, W9FXQ, now a Silent Key, operating at the 1937 Pikes Peak Amateur Radio Association Field Day. No details are known about the equipment being used, as it was made up of gear provided by a number of club members (photo courtesy of W5]]).

Look At All Those "Portables!"



Field Day, 1948-style, meant higging huge transmitters to the field and setting up shop with them backbreaking work. A real boon was rigs such as this compact, 125-watt transmitter from Hallicrafters. It covered all the CW bands from 80 through 10 meters, and its built-in VFO gave the contest operator a real edge over the competi-tion, most hams were "stuck" with crystals and couldn't move around the band. How times have changed!



In earlier years. Novices were limited to crystal control and low power input. Thus, most field control and tow power input. I mus, most neut day setups had a "Novice position" using rigs like this lelectro CW transmitter side-by-side with the big rigs to let the newcomers try their hand. This rig could also be used on AM phone as well, though with much lower power output.

> 1940's Style Field Day



In the late 40's, almost all hams were rock bound they used crystals to control their used a VFO or mariphlastransance contester operation frequencies. A riela Day contester who used a VFO, or variable-frequency-oscillator, had a big advantage over his competition in tor had a vig advantage over ms competition in being able to move out after the DX. This it could be used alone as it put out a whopping 5 model. It could be used alone as it put out a whopping 5 model. watts, or it could be used to drive a higher powered transmitter.



What about Field Days "back then"? There were few, if any, transceivers then, so bulky, separate transmitters and receivers were the order of the day. This Hallicrafters SX-43 was a top-of-theline communications receiver popular in 1947 Field Day operations. It did a good job on CW and AM - there was almost no SSB then.

It's an outing, it's emergency preparedness,



If a major disaster or other serious emergency hit your town or city, causing widespread destruction and loss of essential communications facilities, what would you, as an Amateur Radio operator, do to help out? Would you be able to uphold ham radio's long-standing tradition of public service? Would you have portable, emergency-powered equipment ready to go into the field when the lights are out? And, would you be able to erect an antenna in a flash to get things going at a hastily designated command post?

Perhaps your answer to all these questions is a resounding yes. More than likely, it's a hopeful maybe. For this reason, it's important that emergency plans and equipment be tested periodically to ensure that both will function smoothly when called on under real emergency conditions. This is the primary purpose of Field Day; while it's billed as a "fun" contest, it's also very much a serious test of emergency preparations and equipment readiness.

over the United States and Canada dismantle their home stations, abandon "creature comforts," and pack themselves off to the fields. streams, and mountains to rough it for a weekend of

it's...! Field

A contest it is. Sponsored annually by the American Radio Relay League, it is probably the biggest and most popular of the major contests - indeed, there is no other contest like it.

high-intensity, nonstop hamming in order to make as many contacts as possible, using a complex set of scoring rules that specify various entry classifications, power-source multipliers, and special bonuses for message-handling, satellite contacts, and even publicity efforts.

Usually held

weekend in

June (June

28-29, 1980),

thousands of

hams from all

the fourth

Top Left: The 40-meter station at Nashua Radio Club's 1979 Field Day site. Operators are Woody Brown, K1LB, (left) and Rick Norton, AD1Y, (right). Top Right: Mobiles can get in on the fun too. They're in a different scoring class from the inthe-field set-ups. Antennas can be anything that works. Lower Left: The real purpose of Field Day is to prove that hams can handle emergency communications when the lights go out. This gas driven generator doesn't look like much, but it does the job and earns a 100-point bonus for the operation because of independence from commercial power mains. Lower Right: Open-air operating position at the Nashua (New Hampshire) Radio Club's 1979 Field Day set-up. Left to right are John McKeen, W1TN; Rex Lint, K1HI; and Eliot Ware, N1AIX (photo by WIHR).

Serious Fun and Games

As mentioned, the real purpose of Field Day is to promote and demonstrate the ability of Radio Amateurs to handle communications for a real-life disaster or other emergency, using hastily set up, low-power equipment, operated independently of commercial power mains. It's primarily a group effort, tailor-made for club participation, though many individual hams participate every year under a separate scoring classification. And don't let anyone kid you - the competition is fierce!

In recent years, Field Day has been more exciting than ever, because we are sitting atop the 11-year sunspot cycle, meaning that generally good operating conditions abound, especially on 15, 10, and 6 meters. The many new harns who have entered the hobby in the past few years have boosted the recent Field Day entrant tally to more than 22,000 operators, using over 1600 stations. Talk about QRM!

Sounds interesting? The scoring rules get to be a bit tricky, but they are far from impossible. QST magazine gives the rules in the May issue, and results are normally published in November. Any Amateur can enter Novice, Technical, General, Advanced, or Extra, and all bands can be used. The objective is to work as many stations as possible, with some special twists thrown in, during a grueling 27-hour period from Saturday afternoon to Sunday afternoon.



Just like camping out — almost. After a few hour's operating from an open-air site, most operators agree that the most important accessory is the cooler full of beer and soft drinks. This scene is from the Ft. Walton Beach (Florida) Field Day site in 1979.

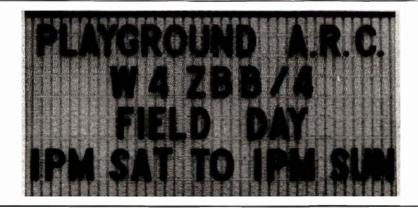
There are five entry classifications, to make things sporting and competitive:

- 1. Class A: Club efforts set up under field conditions using an emergency power source
- 2. Class B: Like Class A, but operated by non-club groups of two or
- 3. Class C: Mobile stations (capable

of being operated while in motion)

- 4. Class D: Regular fixed (base) stations using commercial ac power
- 5. Class E: Like Class D, but using emergency power sources

Scoring rules promote the lowerpower, emergency-powered aspects of disaster preparedness. There is a five-point multiplier, for example, for using power levels under 10 watts and battery/solar powered operation:



It pays to advertise Field Day - this sign announces activities taking place in a municipal park by the Playground Amateur Radio Club (Florida) in June, 1979. In addition to letting the general public in on the happenings, you can earn a 50-point bonus for operating from a public place or getting a media "plug" for the event.



increasing power levels qualify for smaller multipliers. There are also some neat bonuses to add "spice" to the contest. There is a 100-point bonus for emergency power operation of all equipment at the Field Day site; there is also a 50-point bonus for public relations — earned by either operating from a public place (such as at a shopping center or mall) or getting a media "plug." There is also another 50-point bonus for sending a properly constructed Field Day message to the ARRL SEC (Section Emer-

gency Coordinator) or SCM (Section Communications Manager) during the operating period. And, since the event demonstrates preparedness to handle emergency message traffic, there is a five-point bonus for each message sent and received during Field Day. Finally, entrants can win another 50-pointer, this bonus given to stations who successfully complete at least one QSO (contact) via satellite.

If you missed Field Day activities last year, be sure to mark your calendar for this year's festivities — June 28 and 29. Seek out a local club group or an informal "gaggle" that is looking to challenge the "big guns," and lend a hand. Everyone is welcome at Field Day — non-hams, prospectives, and just plain spectators — many of whom can help out with the work of station setup and logging, as well as the multitude of administrative and housekeeping chores that surround Field Day doings.

Whatever class of license you hold, or even if you're not licensed, come on out. You'll be glad you did!

Neil Armstrong Commemorative

July marks the 11th anniversary of Neil Armstrong's historic moon landing, and a group of Amateurs in his home town will be on the air as part of the Celebration.

The Neil Armstrong Air and Space Museum in Wapakoneta, Ohio, is the location, and local Amateurs will have a station operating there on July 19 and 20. Contacts will be primarily on SSB, with CW used also if equipment and operators are available. A special QSL card will be sent for all contacts.

Look for WD8RVZ on 7240 - 7300 and 28,600 - 28,650 kHz, primarily, or on 3950 - 4000 and 21,355 - 21,385 if propagation is poor on 7 and 28 MHz.

CW frequencies, if used, will be 3750 - 3770; 7120 - 7145; 21,200 - 21,250; and 28,450 - 28,500.

Hours of operation will be from 9:00 AM local time Saturday to 8:00 PM Sunday.

U.S. and Canadian Amateurs can QSL direct to WD8RVZ, and an SASE is required; other stations use the Bureau.

Operation through the Amsat Phase-3 satellite is possible, depending upon the availability of the satellite and upon equipment and operators at the Museum site.

Visitors to the Museum will be able to see "The World of Amateur Radio," plus video tapes about satellite communications. Other plans include a mobile van with an Amateur Radio station for viewing by the general public, and two-meter fm operation on 146.52 MHz.

HRH

A Special Kind of Field Day: QRPp

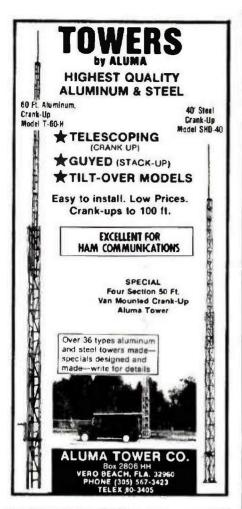
Many hams are familiar with regular Field Day activities, but do you know that there is another Field Day, held at the same time as the ARRL event? It's "Milliwatt Field Day" for that special breed of QRP (low-power) and QRP $_{\rm p}$ (low-low-power) operators who also like to get out in the field. Each year since 1970, a special trophy has been awarded to the high-scoring under-five-watt station in this most interesting contest.

The scoring is simpler than regular ARRL FD scoring: The number of QSOs (contacts) times the power multiplier (× 4 for 5 watts, × 5 for 1 watt) times 1.5 for battery or solar-powered operation, plus 150 points for portable operation away from the regular QTH, gives the result. Entries are limited to two operators per station running a single transmitter. Interestingly, not all the trophies have been awarded to the 5-watt operators — a few have gone to those entrants running as little as 1 watt!

Milliwatt Field Day results are published in CQ magazine's QRP_p Column, and entrants can also send their results in as regular Field Day entries to QST, just like the "big boys." Contest details are available from Ade Weiss, K8EEG/WØRSP, 83 Suburban Estates, Vermillion, South Dakota 57069. Results go to him, too.

If you're really "into" QRP operations, you may want to consider joining the QRP Amateur Radio Club International, the worldwide association of under-100-watt Radio Amateurs. Membership details can be obtained by writing to the Secretary/Treasurer, Joseph C. Szempias, W8JKB, 2359 Woodford Ave., Toledo, Ohio 43605. (See pages 15 and 16 of November, 1979, Ham Radio Horizons for more on QRP clubs.)

Try Milliwatt Field Day this year for some on-the-air competition to the "QRO" (high-power) types. You'll likely be surprised by the results!





your present label above.

Name

City_

Address


PLEASE HELP US TO SERVE YOU BETTER

Call

TORIZONS Greenville, NH 03048

Our smart machine reads sloppy copy.

New! Includes 24-hour UTC clock, 110 and 300 baud ASCII, & tuning eye!



Field Day®

\$449.95

If someone tells you they offer the same features we do, check them out with the list below. Kantronics offers the finest in state-of-the-art technology through over 35 dealerships in the United States, Canada and West Germany.


- Morse copying ability
- 3 to 80 WPM Morse range
- Computer programs for improving sloppy Morse
- Radioteletype copying ability 60. 67. 75 and 100 WPM Baudot
- ASCII radioteletype ability 110 and 300 WPM baud
- Copies any shift of RTTY
- 24-hour UTC clock available in any
- Entire unit contained in one package
- Automatic code-speed tracking


- Full 10-character, large-size display
- Displays code speed
- Tuning eye for faster tuning
- Full year limited warranty
- Internal speaker
- Requires no TV set for use
- Advanced demodulator circuits
- Internal 200 Hz bandwidth filter
- All letters, numbers and punctuation plus 8 special Morse characters and 5 special RTTY characters
- 15-day trial period.

Send for our free brochure that explains the Field Day system of Morse and RTTY decoding. Or you can order from one of our dealers or our factory today. Our number is below, give us a call.

Special SWL model - \$464.95







With apologies to Dr. Watson and friend.

who also is a ham. His friend suggested that he visit me, and assured Fred that I would do all in my power to help him out.

Fred approached us in a very nice way, but he did seem a little dubious when Judy and I assured him we had not been operating our radio equip-

as a "noise" on the TV and stereo, and as a kind of "snow" on the video.

I invited him in and showed him around the shack. I also brought out my Jerrold field-strength meter and search antenna, then demonstrated how it could be used

the interference. I would run right over with the field-strength meter. I did tell him though, that if the RFI was from a CBer, he was on his own when it came to dealing with the person.

All's quiet?



Fred, then one day Judy and I noticed Fred and his wife in their yard as we drove by. We decided to stop in to see if they were still having the problem. They were. They told us they hadn't called because they didn't want to put us to any trouble! I guess being honest and polite has its points!

At any rate, I took a look at their TV and saw what looked like classic power-line hash. I promised I would return and went home to pick up the field-strength meter.

It seemed the hash was strongest at about 25 MHz, and coming from at least five different directions. I finally tracked it down to the power lead coming from a transformer to their neighbor's house. Two leads came from the transformer; one to their house, the other to the neighbor's house. The neighbor was very cooperative and allowed me to tramp around his home looking for the possible source of the hash.

The conclusion was that it must be at the power company's transformer. It was strange that the strongest signal was from the neighbor's line and that, of the two, the only one with RFI was Fred. I put that down to possibly a more RFI-resistant TV at the neighbor's.

False hopes

I called the power company and filled them in on what I had found (they know me quite well down there), and I told Fred to call me if the power company hadn't done anything within three days.

And that was that, another case solved quickly and efficiently by Superham. At least that's what I thought for a few days until one of the engineers from the power company called to tell me they had found a line arcing to a tree limb a block and a half away. They wanted to know if that had cleared up the problem. I told them I would check and if not. I'd let them know.

I gave Fred a call and his wife told me there was no change - about one each afternoon the interference began. I asked if she would object to my poking about her house in Fred's ab-

sence. She informed me that not only would she not object, but would be overloved. I told her I'd be over in about an hour, and I then proceeded to construct a loop antenna (six turns of enameled wire about 7 cm in diameter). I mounted the loop on the end of a dowel to get a little reach.

After some thought, I had decided the source of RFI must be somewhere in their house because no one else in the neighborhood was having any trouble. Just the same, I turned the meter on while I was walking to Fred's and, vep, there it was at about 25 MHz. I began picking up the signal about half a block away. This time, it

"The signal was definitely originating from something within the house . . ."

seemed to be coming from a cross street . . . no, it's about 90 degrees off from . . . no it's back over . . . it seemed that with every step I took, the signal was originating from a different spot.

By the time I reached Fred's door, I had decided that the signal was definitely originating from something in the house and being re-radiated by resonant sections of power lines in the vicinity — or that there was an invisible Martian ham running around the neighborhood with a hand-held 25-MHz pulse rig.

The loop snoops

That little loop antenna really did the trick. Within a few minutes I had needle-banging signals from the vicinity of the front door. Turning lights out and appliances off had no effect, but the farther I got from that front door, the weaker the signal. I decided it might be a good idea to check out the entire house, a room at a time.

Every room except the entrance had just normal "background" levels with some increase in the vicinity of

the house wiring. And then it happened. I had been walking rapidly through the hallway from room to room with the loop dangling near the floor, but this time I stopped in the hall to talk to Fred's wife. I had the dowel resting on my shoulder and the loop up behind my head. The level here was even higher than at the front door! I glanced about and my eyes locked on the doorbell chime. I moved the loop against it and the signal went up to 40 mV!

Right next to the chime was an access door for the central air conditioning unit. The top of this was open to the attic. I borrowed a flashlight and located the doorbell transformer, and then poked the loop right up next to it. Wow! 155 mV!

The circuit-breaker for the doorbell (and a little-used room) was found. and the breaker flipped off. Silence. The TV cleared up and the fieldstrength meter settled down to a nice hiss. They both stayed that way during a coffee break.


Fred replaced the transformer the next day, and his TV and stereo have been RFI-free ever since. He and his wife have also been telling anyone who'll listen about what great people hams are.

The moral of this little episode is that, when dealing with "power-line" type interference, be prepared to do a lot of walking and poking and searching. The power company's spider web of lines can do all sorts of things to an rf signal, and often masks the true origin of RFI. Some sections of a line a distance away will be resonant with the signal or one of its harmonics. If it's a harmonic, and you are tuned to that harmonic, you might get a stronger signal from that distant section of line than from a point near the origination of the signal.

In short, don't assume you've located the problem when you get a boomer of a signal. Cut power to the circuit if you can. If that's the circuit, restore power and check each switch and device in the line. Keep looking, if you can't cut power, until you find a stronger signal or run out of things to check. HRH

Lessons You Learn (On a DX pedition)

BY JACK BICKMAN WB5TZZ



Left to Right:

Behind the scenes - Gil Wood. W5NUT, finishes assembly of the 10meter beam used by the W5NUT/PJ8 team on St. Maarten. The beam was lost by the air line for the first two days of the expedition.

Armstrong method — The W5NUT/PJ8 team used the "armstrong method" of rotating the beam, here demonstrated by the author, WB5TZZ. Mast was stuck in the sand and tied to the frame of the shack.

More than one way - The power supply for the Collins gear is also useful for drying wet shoes!

With band conditions excellent, and all that wallpaper to be won, the chasing of DX today seems an almost universal sport. It's too bad that all newcomers to DX can't have the experiMake things run smoothly, for you and the other guy

ence I enjoyed last November (1979) on a ten-day DXpedition to St. Maarten, Netherlands Antilles. If you sit on the other end of a DX pileup just once - and later sort through the mountains of QSL cards - you'll learn some valuable lessons about both operating and QSLing for the best results.

I was the second operator for W5NUT/PJ8, going to the sunny island east of Puerto Rico with DXCC Honor Roll member Gil Wood, W5NUT. Although my own DXCC total is now past 200, the trip gave me some helpful hints on working the DX — and getting that all-important card.

Using Collins gear, a three-element monobander on 10 and a dipole on

20, Gil and I managed about 4,000 QSOs, WAS, WAC, and DXCC during the stay. We missed three WAZ zones. For the first three days we did not have the beam (the airline had lost it) and on the last day we were dismantling the station. We got in a lot of sightseeing. When we were on the air, however, we tried to work them as fast as we could, as well as we could, and almost all on phone. What follows is a list of observations about DX operating that I gleaned from the experience.

Pileups galore

In the first place, it ought to be said that we were far from a "big" DXpedition, and hardly very rare. Nevertheless, when I turned the beam (mounted over a palm tree beside our beach shack) each morning a little after dawn and gave a brief CO from W5NUT/PJ8, the European-Russian pileup always followed swiftly. Despite the fact that we often had more than one hundred stations calling on frequency, we were usually able to work three or four a minute because most of the operators at the other end were good, and played by the rules.

The same can be said about the Ws and Ks we worked in the afternoons, and the flocks of JAs in the evenings. Our pileups were amazingly well behaved. We suffered very little malicious interference, and when we called a station out of the pile, almost always everything fell quiet while those waiting allowed us to work our selection. This says a lot for Amateur Radio, and the good behavior certainly let us work a lot more stations in the long run.

Timing and forethought seemed a lot more important, in terms of who got through to us, than high power. This is moral No. 1: Listen first, and study how your DX target is working.

We, for example, refused to work tail-enders - those who tried to slip their call in while we were working someone else - or "breakers." It may be all right to try tail-ending, if the man you're seeking will tolerate it. Few will, however, because it leads to chaos as everyone out there quickly gets the idea, and are all calling so persistently that you can't exchange signal reports with anyone. Listen! If he isn't taking tail-enders, don't try it. All you'll do is antagonize him and he may refuse to work you at all.

We gave full station ID, location, QSL information, and operator name every 6-8 calls, roughly every 2-3 minutes. Yet an amazing number of stations called us, unidentified, and asked, "What's your call?" or "Where are you?" or "Name, please?" This slowed us down and may have deprived others of the time to work us. At no time did we go more than five minutes without our whole litany of information, and yet some people couldn't wait. Wait. You may not only learn all the information, but also might get a tip on how the operator is working. We had a few who almost got tossed out of the log book because they didn't even wait long enough to hear we were working by districts, and got in out of turn.

In calling DX, if there is a pileup, you must imagine his conditions; he is working as fast as he can. The chances are that he is hearing a dull roar in the headphones every time he lets the VOX drop. While you should certainly



Ready to go - A 10-meter beam and a 20-meter dipole serve as the antenna "array" for W5NUT/PJ8.

give his and your full call the first time you try to call him, and periodically thereafter, it might get you through if your calls in between "major" calls were only a part of your full call, perhaps only a letter called repeatedly. That's often all the DX station will hear anyway - a "Quebec" somehow popping out of the roar, and then perhaps a "Tango," and then maybe a "Bravo." Use the standard phonetic for the last letter of your call. Repeat it often, letting your VOX drop every second or two to make sure he isn't already working someone else. Call two or three times. Wait. If all you hear is pileup, call a couple more times. He may be logging partial calls of several he hears, and then will call several without another QRZ. (Of course, if this is his practice, you already know it because you listened

first, right?)

When you get through to the DX station, if there is a pileup, make it brief! There is nothing more maddening than to have a hundred stations waiting, and then recognize a guy who comes back to you with something like, "W5NUT/PJ8, this is XX4XXX, thanks for the call, I've never worked PJ8 before, so by golly. you're a new one for me. The name here is Joe, common spelling. Junk-Oboe-Easy, and we're in Hoboken, South Carolina, home of the prefabricated Zilch and near the headwaters of the Great Muddy River. Rig here is a homebrew, 6146-B finals, getting out about 200 watts PEP, my wife's name is Gladys, and I don't want to hold you, OM, I know there are people waiting, but by golly this is just wonderful talking to you, and you might pass along to me your rig and antenna and microphone and what brand of coax you're using, and whether you log with a pencil or pen, right- or left-handed, and I don't want to hold it, so back to you, oh, I almost forgot, you're three and three here in Hoboken with QSB, so that's another reason not to hold it, HI . . .

You get the message?

He should have said: "W5NUT/ PJ8, this is X-ray X-ray four X-ray X-ray X-ray. Thank you for the call. You are three and three in Hoboken, South Carolina, name is Joe. Juliet Oscar Echo. Your report is three and three. W5NUT/PJ8, XX4XXX."

That takes about 15 seconds even if you drawl, and is as long as you should ever get in a pileup. Unless the operator has been asking for names, vou should leave that out. Your call. repeated for safety, and the report, repeated for clarity, are all that's necessary. Anything more may brand you an idiot when there is a pileup.

Please understand: if there is no pileup, or you know the guy, then the ground rules may be considerably different!

S-9 plus, readability 8

Another point, check your mike gain and/or speech processor. A surprising number of stations called us repeatedly, splattering all over the place, and never did get worked although they were VERY loud. Their gain was so high they were unreadable! For some reason, Italian stations seemed the worst offenders. We gave

Lessons You Learn

some 3 and 9 reports and told those we could identify to turn everything down a few notches, and invariably their audio was much better. So, frequently check your signal quality with a friend who will tell you the truth.

Persistence

Try to learn the difference between being persistent and being a menace. The guy who quietly gives his call one time in a pileup will need the angels on his side to be picked out. The guy who screams his call forty times, never bothering to notice that the station has worked four others through his mindless QRM, will be heard, but probably will never be recognized either.

Once you work the station, log it right then and there. Use GMT — nothing else is any good! If you look at your clock and figure it's 0028 or

It's in the cards

Now about sending the card . . . you did listen to the operator over there, didn't you? Where did he say to send the card? Did he want SASE, green stamps, IRCs, or what? Follow instructions! It's dismaying to tell a W or K station, "Please QSL to the home call, W5NUT, okay in the Callbook," and have him come back with something like, "QSL, OM, QSL via the bureau!"

Now as to cards. If you have ever gone through a mountain of cards, you will never again send out one of your own that has the call sign on one side and the data on the reverse side. You'll get some printed like one I picked at random from our mail that has everything on one side, in a neat and logical fashion.

You will also (please!) get the time right in GMT, the date right, and all the other data filled out legibly. You will also:

that humidity had permanently sealed in the mail: impossible to open.)

- 2 Enclose the proper stamps, green stamps or IRCs as directed. It costs a small fortune to mount even a modest DX pedition, and we are not a charitable institution. Providing stamps for return of cards can quickly send the DX op to the poorhouse or your card to the trash can.
- 3 On the outside back of your envelope carrying everything else to the DX op or manager, write neatly the date of the contact, the time of the contact, the band of the contact, and the mode of the contact. (Both the worked station's call and your call should be in their respective places on the front of the envelope.) This will help the operator or his manager to bulk-sort cards by date and time with-

One of the QSL cards received by the W5NUT/PJ8 team. This one is likely to bring joy to the heart of any QSL manager or busy QSLer. Points to note: all information is on one side of the card, date is filled out with clarity, and the GMT (Z) time is used. The operator's use of a typewriter is also encouraging; someone who takes such pains probably has his data right, too.

Spartanburg South Carolina WA4VZA

250 VERIFIED WITH DATE(GMT DATE) MHE BAND TIME GMT (RST) 2-WAY

W5NUT/PJ8 22NOV 79 28.520 2222 59 SSB

PSE QSL/THS Gaines Hall 530 Barnwell Rd, Spartanburg, S. C. 29303 U. S. A. U.S.A. DX, 73, Cuagn

de Gaines

something like that, and your calendar shows today to be the 17th, stop and think a minute: it's already the 18th, Zulu time, and both your log and the card you send should reflect that. A stunning number of operators sent us cards proving that they literally didn't know what day it was when they worked us.

1 — Enclose an SAE. You will fold this envelope so that the folded portion is NOT at the top of your mailing envelope where a letter opener at the other end can slice open the first envelope and rip your return envelope in half with the same slash. You will fold the flap of your return envelope backwards, or put a bit of waxed paper between the glue edge and whatever it will touch. (We got an amazing number of return envelopes

out having to tear open envelopes and otherwise spoil his good humor.

There are other tips that might be passed along, but these are the major ones that come to mind. Some might seem picky, but the good operators follow them — and make a high percentage of the contacts they attempt — and get back a high percentage of return QSLs in record time.

And that's what DXing is all about, isn't it?

73, and good DX!

HRH

One step beyond . . .



Just what you'd expect from KLM

We proudly introduce the KLM KT-34 Tribander. The first significant step forward for tribander design in 20 years — **READY** for the challenges of today's high power technology and overcrowded bands.

At last, a tribander that easily handles all the **power** your rig can muster — at a new standard of efficiency, so your signal goes out; not up in smoke.

At last, true broadband performance that brings you phone and CW on 20, 15, and 10 meters with **no retuning.**

KLM's inspired peek into the future gets you all out performance and engineering excellence . . . TODAY!

KLM's KT-34

"YOUR PEEK INTO THE FUTURE"

SEE YOUR DEALER OR CONTACT:

electronics, inc. 17025 LAUREL ROAD MORGAN HILL CALIFORNIA 95037

arma

Expedition to

BY GORDON JUVELI, WBØZSA

NoDak

A low-cost event that

brought high enjoyment

Being on the receiving end of a pileup was a new experience for almost all of the members of the Hennepin County Technical Vocational Institute (South Campus) Amateur Radio Society, of Eden Prairie, Minnesota.

Dave Blair, WBØYUC, Dave Ruch, WDØFOF, Gene Thurston, NØAMD, and I, WBØZSA (former CB compadres in Bloomington, Minnesota), decided to leave the ranks of mediocrity by operating "Portable Ø" from the wheat fields of North Dakota.

The idea sounded good, but, to be a success, the expedition needed a goal, or a theme for the mission. We also needed a good, temporary "NoDak" OTH.

I had flown out of Fairbanks. Alaska, for a couple of years, and knew of the Alaskan aeronautical hero, the late Carl Ben Eielson, I also knew Carl Ben's hometown had been Hatton, North Dakota, just west of the "NoDak" Minnesota border. Through the "Sons of Norway," I had been in contact with one of Carl Ben's cousins in Los Altos, California. Carl Ben Eielson and his mechanic, Earl Borland, had been killed while on a rescue flight to the ship Nanuk. The Nanuk was frozen in the ice north of Siberia and west of the Diomede Islands and Alaska.* The accident occurred about 50 years ago. Thus, the theme became clear - an Amateur Radio activity that tied in with a commemorative event in Hatton.

The next step was to contact any Amateurs who might be operating in that North Dakota area, and to obtain their cooperation and advice. Dave, WBØYUC, had worked the President of the Goose River Amateur Radio Club, so, looking for his help, I con-

HATTON
NORTH DAKOTA

TRAILL COUNTY

W88YUC/8 DAVE
W88ZSA/8 GORDY
WD8FOF/8 DAVE
NBAMD/8 GENE

PORTABLE
EXPEDITION

GBO WITH GAV ORDITE DE AN DE DE DAVE

WRAND ORDITE DE AN DE DE DAVE

DE DAVE
PORTABLE
EXPEDITION

tacted him by letter — only to discover he had moved to Illinois. However, contact was soon established with Elroy Lindaas, WØKZU, the current club president.

The idea of an Amateur operation was accepted, and expanded to include issuing certificates to all hams working Hatton hams and visitors during Commemoration days. Also, an invitation was extended to the Minnesota group to attend a meeting of the North Dakota group during the first weekend in June, 1979.

On Friday, June 1, Dave, WDØFOF, Gene, NØAMD, and I drove to Mayville, North Dakota, in Gene's camper. A portable mast, a slinky dipole, an SB-104A, and a Swan 6-meter rig were taken along in order to do some preliminary testing.

Unlike most meetings, which turn out to be gatherings of the inept run by the incompetent, the meeting of the Goose River Amateur Radio Club

with the emissaries from the Hennepin County Technical Vocational Institute (South Campus) Amateur Radio Society was highly productive. Operation was set for the last weekend in July — the 27th, 28th, and 29th. Specific assignments to handle logistics were made by both clubs. Gene and I were delegated to transport basic equipment to Hatton, using Gene's camper and my small station wagon.

July was spent building portable masts and antennas, plus gathering camping gear such as tents, tables, coolers, and comestibles.

"Convov . . . "

On Monday, July 23, we drove to Hatton in our mini-convoy. Communications were maintained on both CB and 2-meter simplex. Just west of Minneapolis, CB contact was made with an eighteen wheeler bearing the words "Hatton, North Dakota" on the door. The trucker, on being advised that the convoy destination was Hatton, stated, "You guys must be the Minneapolis hams they're waiting for." As it turned out, he was also a ham, having recently received his Novice ticket. He advised that an interview with me had been printed in the Red Riverland Traveler magazine, and that the entire area was enthusiastically awaiting the operation.

En route along Interstate 94, Gene and I went through one of the darkest, most violent thunderstorms either of us had ever experienced. Contact was maintained, using the 2-meter band with no difficulty. I stopped to check out an overturned tractor-trailer, but discovered the driver was not around. With the help of a passing mallman I marked the scene with a warning flag.

The March story, "Adventure in the Siberian Arctic," was an excerpt from Gleason's book, *Icebound In The Siberian Arctic*, which is available from Ham Radio's Bookstore, Greenville, New Hampshire 03048. Price for the softbound edition is \$4.95 plus \$1 shipping and handling.

^{*}Part of Nanuk's story was told by author Bob Gleason, W3KW, in the March, 1980, issue of Horizons.

North of Fargo, contact was made with Mary Carlson, WAØCSL, on the Mayville repeater. Mary is well known among 6-meter aficionados. She told us to call WAØQBN for information regarding their reserved camping spot. Paul, WAØQBN, was at work but his wife, Nancy, said we were to have facilities at the local campground and that Dave Olson, the Superintendent of Parks, would meet us there to assist in getting settled.

We continued unpacking and setting up the camp on Tuesday morning. There was plenty of help from Paul, WAØQBN, Dave Olson, and "Rick," the local policeman. At this time, we discovered that the mast-

support tripods had somehow been left behind. A tripod was obtained from a local hardware store so a schedule could be kept Tuesday night. Also, we discovered that a spike on the mini quad had broken, despite extraordinary protective measures taken while moving it.

The problem of the missing tripods was handled by arranging for Dave to pick them up before driving up Thursday afternoon. The broken spike was replaced with a short piece of welding rod which was beautifully machined by Paul's father-in-law, who lives in Hatton.

Gene and I met with the Board of Directors for the Hatton-Eielson Memorial Museum. I learned that the president, Guy Thorson, who is an octogenarian, grew up with a long-time acquaintance and former neighbor of mine in Zumbrota, Minnesota. As a result of the meeting, it was decided to have at least one station in operation on the museum lawn during their annual Ice Cream Social on Sunday, July 29.


The camp was set up, the rigs were operational, and all problems solved, leaving time for us to socialize and "walk about."

The past returns

Forty years ago, in 1939, Gene had been selected by lottery for a



The station was set up in a park, and was housed in various tents, vans, and campers. Coverage was on 80 through 6 meters, and sometimes pileups were created when it became known that a North Dakota station was on! One neat trick for temporary mast support was the use of tripods mounted on 2×4 "T" frames.



This handsome certificate was designed for the Commemorative operating event, in conjunction with the Eielson Historical Society. Look for the crew to return for a replay this July, and you may earn one of these for your wall.

year's Army service. He, at that time, was operating a service station garage at Kloten, North Dakota — some fifty miles west of Hatton. All he could do was lock the door and heed the bidding of Uncle Sam.

We drove to Kloten, and discovered that the station was still locked up, and a big elm tree had grown in front of the main entrance: The next stop we made was at the local grain elevator to inquire about an old friend of Gene's, a farmer who lived abut 10 miles to the west. While Gene was talking to the elevator manager, the friend walked in — their first meeting in forty years and calling for many a "Hvordan store til?" and "Bare bra takk," ("How are you?" and "Very good, thank you" in Norwegian). On Wednesday and Thursday many visitors came to the campsite. Some were hams and some were interested local townspeople. WAØQBN and his wife, Nancy, had invited us over for one of those fabulous, farm-type Norske noon dinners, complete with fantastic chicken gravy. Instead of cooking meals as planned, we ate most of them at a local restaurant there was a roundtable meal constantly in progress, and prices were so reasonable that we couldn't stay away.

Cooperation from the townspeople

was of unparalleled excellence. For instance, a yard light in the camp needed replacing. Within an hour, Northern States Power's "Corney" Thompson, WØHSR, was there with his "cherry picker," which is capable of reaching sixty feet up. Corney, in addition to repairing the light, also placed antennas up in trees, and while unobserved, took some cameras aloft and shot pictures of the campsite.

Thursday night, WBØYUC and WDØFOF (Dave and Dave) were talked in on the Mayville repeater. Friday, they were joined by Jim Robertson, WDØEUS, and Scott Stubbs, WDØBLR. Jim was to later work me by transmitting CW using his car door and a defective dome light. His QSL card called attention to the feat and added to the excitement of the times.

The last of the Minnesota group to arrive were Jim Green, NØAQO, and Jim, Jr., WDØAWP.

Operational time had been minimal during the week. A few contacts had been made on 6 through 80 meters, for demonstration and test purposes. Now, with the whole gang in attendance, WAØCSL and WØKZU provided handout sheets stating that they were Carl Ben Eielson Memorial Stations, operating from his old home-

town of Hatton, North Dakota. Certificates would be provided to all stations who supplied two of their QSL cards plus two stamps. One QSL would be for the Hatton operator and the other would go on permanent display at the Eielson Museum.

Most of the Hatton area hams operated from their home stations. However, Paul, WAØQBN, joined us at the campsite nightly and showed, by example, how a smooth ham operates, and also how to rack up a formidable number of contacts.

Late Saturday evening, I checked into the 3905-kHz Century Club Net, only to have the Net control announce, "We have a North Dakota station on the net!" For the next hour, one station after the other was worked. This was my baptism into the receiving end of a pileup.

Sunday afternoon, we initiated the Ice Cream Social action by operating from the museum lawn, using Paul's rig. The operation was photographed by reporters from the Mayville paper.

By late Sunday, the Minnesotans had departed, leaving Gene and me to button up the site prior to returning Monday.

On Monday, the Parks Superintendent, Dave, and the local constabulary helped pick up and pack. Dave and his son (a hopeful future ham who'd stick around until 3 AM watching operations) also provided hamburgers and fries as a parting meal.

As Gene and I rode away into the east, Paul and Elroy talked to us as far as Fargo through repeaters and on simplex. They invited us to make this an annual event, and we willingly and exuberantly agreed. Was it a success? You bet!

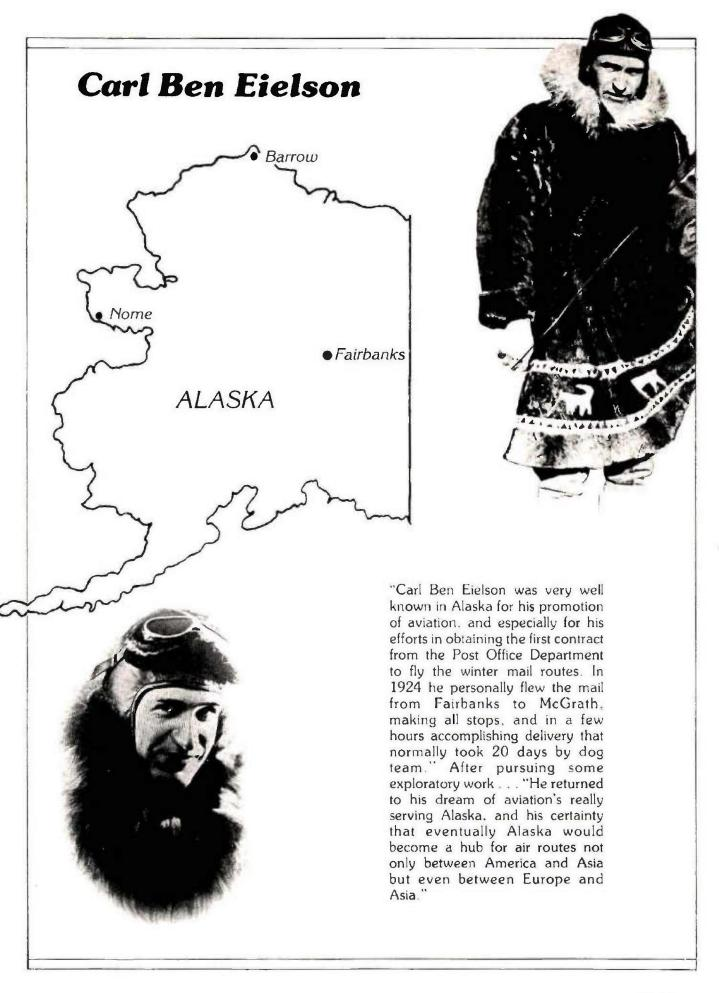
Epilogue

The Goose River Amateur Radio Club has invited WBØZSA and the group back for the second year's operation.

It will take place on the last weekend in July, the 25th, 26th, and 27th. If all goes as planned, it will be kicked off by a QSO with the Eielson Air Force Base Amateur Radio Club.

All bands from 6 through 80 meters will be worked, and Novice segments will be covered. Look for us!

HRH



A Gold Mine of Parts

BY HANK OLSON, W6GXN

Have you ever seen the piles of "Printed Circuit" (PC) boards for low prices in surplus stores, at junk dealers, flea markets, or even advertised in "by mail" flyers? The question always occurs as such opportunities come up: "Will I really get my dollar's worth if I buy some of these?" The answer is a conditional yes; you will almost always get more than the purchase price of the board in dollars worth of components, but these components may or may not be of any use to you.

A lovely PC board could, for instance, yield a dozen ICs of some logic family like RTL. Such ICs have a high dollar value (if you had to buy them new), but are of little use to anyone building circuitry of modern design. Older logic cards that contain muriads of 2N404s and other Germanium transistors also have limited use in today's circuitry; I generally avoid such cards — unless they are very low priced. Cards that contain semiconductors with "in-house" parts numbers on them are really poor buys. These numbers are put on semiconductors that are bought by major electronic system manufacturers in huge quantities from large semiconductor manufacturers. The "house" numbers are generally meaningless, except to the producers and to the manufacturer that bought them, and usually neither producer nor buyer will divulge what the specs are. As a "forinstance," who would know that a TO-66 case type semiconductor from a Hewlett-Packard board marked 1884-0088 is really a 2N3228 SCR? Unless you are privy to house-number information (which probably means that you obtain your surplus boards at the company at which you work), leave boards with these meaningless numbers alone. Leave them to the metal salvagers. Occasionally, one can find two identical boards, one with in-house part numbers, and one with conventional part numbers. These electronic "Rosetta stones" can then provide the cross reference that you need. The equivalent numbers should be immediately written down and kept in one's semiconductor data


As to what kind of boards to buy, the answer depends on what is available and what your interests are, electronically. My own interests are rather broad and so I like to have a wide variety of all sorts of semiconductors. separated into little plastic "fishing tackle" partitioned boxes, for whatever application comes up. Even though older Germanium transistors are not too useful in my new designs. the 2N404s, 2N388s, 2N1305s, and 2N1306s make excellent replacement parts for fixing older transistor radios. RTL, DTL, and CTL ICs in stock in my "junk box" allow me to repair older electronic circuits that others cannot. I recently was able to "save" a very nice Hewlett-Packard 103AR (1-MHz standard), because my collection of surplus parts included a 2N384 (an older Germanium drift-type PNP transistor). Generally speaking, however, after one has "stocked-up" on older parts (a few assorted boards of these should be a lifetime supply), what one looks for are boards with newer silicon transistors and modern ICs.

The identification of semiconductors is something one acquires with experience and access to data sheets. The "Data, Inc." books are probably


A few thoughtful moments at a flea market or surplus house can bring a veritable bonanza. the best source of information on this subject, but they are quite expensive for the experimenter. The section on logos in these books is particularly useful, as it gets you "into the ballpark." Once the logo tells you who made the device, you can usually then figure out which of the several numbers on the package are useful, and which are non-useful numbers (such as date or batch codes). The "Data, Inc." books mentioned above (45 U.S. Highway 46, Pine Brook, New Jersey 07058) and the "IC Master" by United Technical Publications (645 Stewart Ave., Garden City, New York 11530) are really the best sources of data on semiconductors. Since these are revised at yearly intervals (or more often in the case of some of the "Data" books) old copies are periodically disposed of by many companies. These older copies are just fine for experimenters, since they pertain to the vintage of components that one is likely to find.

The boards from military contracts, and those made by large system houses, are the ones most likely to have parts with meaningless numbers. The military boards are also likely to have parts on them that are quite old. The best boards come from small or medium sized electronics manufacturers — those that are still too small to negotiate orders with the semiconductor houses for specially numbered parts. These smaller companies also have a different point of view, in that they are selling innovative, not conservative, design and the parts on these new boards will generally be of the latest, most-advanced types.

Where to buy boards is again dependent on your circumstances. The mail-order route is probably the worst way; you get whatever the supplier wants to send you. If his flyer tells you what the boards have on them, then he's already put in considerable time and effort and the price will be high. If he doesn't tell you what's on the boards, then it's a pig-in-a-poke and you could get nearly anything.



Using a propane torch to heat the pads for quick removal of components as devices.



Reliability Service **S** Experience

KENWOOD TR 7800



Check our price last!



ICOM HAND-HELDS

IC-2A \$229.50





ALLIANCE HD-73 \$109.95 prepaid





KENWOOD TR-2400



Check our price last!

PREPAID SHIPPING CONTINENTAL 48 ONLY



Quantites limited Michigan residents add 4% sales tax. Please include your area code and telephone number with any correspondence.





1207 W. 14 MILE, CLAWSON, MI 48017 (313) 435-5660

31155 PLYMOUTH, LIVONIA, MI 48150 (313) 522-4232

MAIL ORDER TELEPHONE (313) 435-5660

A Gold Mine of Parts

The purchase of boards from a surplus electronic dealer where you personally can handle the merchandise is a pretty good way to go. But, since this surplus dealer is in the electronics business, you can be sure that he has "high-graded out" the most valuable boards for sale to special segments of his market. For instance, any boards with micro-processors, RAMs, ROMs, or related ICs will be gone. You'll find these boards up at the front counter. for a much higher price! If you just want garden variety parts, however, the surplus electronics dealer's boards are not a bad source, but you'll find few "mistakes" (like a card-full of RAM IC's for a dollar).

The best source of parts is in the cards that one buys from surplus metal dealers; those who attach very little value to the electronic components themselves, but rather only wish to recover metals. The metal dealers generally want the aluminum from boards with heat sinks on them. and the gold that is used to plate edge connectors and circuit traces. I generally like to buy boards from these dealers after they have removed the heat sinks and sheared off the edge connectors. The price is usually between 50 cents and one dollar per pound. Most of these dealers do not want to fool around with less than \$10.00 worth, and you must always pay them in cash. When scrounging in the metal dealers' yards, use common sense or you will be declared persona non grata. Do not unnecessarily bother the dealer, do not pocket anything, do not tease his vicious dogs, do not interrupt his lunch, and do not preoccupy his underpaid workers with idle chatter. I carry a "Swiss Army" knife (with screwdriver) and small angler's spring scale (and a string bag) to get a feel for the weight

Table 1. A list of the yield from approximately 10 pounds of surplus boards. You may do better in some cases, but the possibilitles are obvious. Some of these numbers may help you identify the goodies.

Type	Manufacturer	Description	uantity
1N751A	JEDEC	5.1-volt Zener diode	5
1N758A		10 volt Zener diode	5
1N4001		50 volt, 1 A., Silicon Rectifier	7
1N4004		400 volt, 1 A., Silicon Rectifier	5
1N4007		1000 volt, 1 A., Silicon Rectifier	4
1N5408		1000 volt, 3 A., Silicon Rectifier	10
1N6096		25 volt, 25 A., Silicon (Schottky) Rectifier	2
A14F	G.E.	50 volt, 1 A., Silicon Rectifier	4
MR504	Motorola	400 volt, 3 A., Silicon Rectifier	4
MR820		50 volt, 5 A., Silicon Rectifier (Fast Recovery)	6
MR824		400 volt, 5 A., Silicon Rectifier (Fast Recovery)	
_	_	Misc. 1 A. Silicon Rectifiers	6
_	_	Misc. signal diodes	94
		Red LEDs	5
2N2219A	JEDEC	Transistor, NPN, Si.	5
2N3439		Transistor, NPN, Si. (450 V)	1
2N3606		Transistor, NPN, Si.	5
2N3643		Transistor, NPN, Si.	10
2N3644		Transistor, PNP, Si.	4
2N4126		Transistor, PNP, Si.	2
2N4258		Transistor, PNP, Si.	5
2N4275		Transistor, NPN, SI.	20
2N5172		Transistor, NPN, SI.	4
2N6545		Transistor, NPN, Si. (850 V) power T03	5
MPS-U60	Motorola	Transistor, PNP, Si. (300 V) power ros	1
T1P29C	T.I.	Transistor, NPN, Si. power plastic	5
T1P31	1 ,4,	Transistor, NPN, Si. power plastic	5
T1P32		Transistor, PNP, Si. power plastic	5
T1P35A		Transistor, NPN, Si. power plastic	5
T1P36A		Transistor, PNP, Si. power plastic	5
T1P49		Transistor, NPN, Si. (350 V) power plastic	2
C122F	G.E.	SCR. 50 volt. 8 A.	1
CA3046	Fairchild	IC, Transistor Array (5 - NPNs)	15
CA3130T	R.C.A.	IC, Op. Amp. CMOS	10
LF356H	National	IC, Op. Amp. FET - Input	4
LM319N	Ivalional	IC, dual comparator	3
LM339N		IC, dual comparator	10
MC1408-8	Motorola	IC, 8-Bit D to A Converter	1
MC1406-6	MOtorora	IC, Balanced Modulator	
MC7542P			2 3 5 5
N5558V	Signetics	IC, Dual On Amp	5
NE540L	Signetics	IC, Dual Op. Amp.	5
μA723	Fairchild	IC, Audio Power Driver	3
μA723 μA733	raircinid	IC, Voltage Regulator	2
		IC, Differential Video Amplifier	2
μΑ741		IC, Op. Amp.	1

of the material I'm selecting. A magnet in one's pocket is also occasionally handy to check whether what appears to be copper or aluminum is really steel. (This last point is only useful in negotiations with the metals dealer.)

Assuming you've done all the correct things in selecting and purchasing your surplus boards — you've hauled. say, 10 pounds of "treasure" home what next? The next step is to carefully go over the boards, and, using a

IH5011	2 3 1 6 8 2 1 1 3
IH5011	3 1 6 8 2 1 6 1 1 3
MCT2E Monsanto IC, Optical Isolator 74LS00 TI, Others IC, TTL (low power) Quad, 2-Input NAND 74LS04 IC, TTL (low power) Hex Inverter 7406 IC, TTL (low power) Hex Inverter Buffer 7408 IC, TTL Quad, 2-Input, AND 74LS08 IC, TTL (low power) Quad, 2-Input, AND 74LS10 IC, TTL (low power) Triple, 3-Input, NAND 7413 IC, TTL Quad, 2-Input, NAND 74LS26 IC, TTL (low power) Quad, 2-Input, NAND 74LS30 IC, TTL (low power) Re-Input, NAND 74LS32 IC, TTL (low power) Bual, D-type Flip Flop 74LS74 IC, TTL (low power) Dual, J-K Flip Flop 74LS86 IC, TTL (low power) Quad, 2-Input, Excl. OR 74LS112 IC, TTL (low power) Dual, J-K Flip Flop	1 6 8 2 1 6 1 1 3
74LS00 TI, Others IC, TTL (low power) Quad, 2-Input NAND 74LS04 IC, TTL (low power) Hex Inverter 7406 IC, TTL Hex Inverter Buffer 7408 IC, TTL Quad, 2-Input, AND 74LS08 IC, TTL (low power) Quad, 2-Input, AND 74LS10 IC, TTL (low power) Triple, 3-Input, NAND 7413 IC, TTL Quad, 2-Input, NAND 74LS26 IC, TTL (low power) Quad, 2-Input, NAND 74LS30 IC, TTL (low power) Quad, 2-Input, NAND 74LS32 IC, TTL (low power) 74LS74 IC, TTL (low power) Dual, D-type Flip Flop 74T8 IC, TTL (low power) Quad, 2-Input, Excl. OR 74LS86 IC, TTL (low power) Quad, 2-Input, Excl. OR 74LS112 IC, TTL (low power) Dual, J-K Flip Flop	6 8 2 1 6 1 1 3
74LS04 IC, TTL (low power) Hex Inverter 7406 IC, TTL Hex Inverter Buffer 7408 IC, TTL Quad, 2-Input, AND 74LS08 IC, TTL (low power) Quad, 2-Input, AND 74LS10 IC, TTL (low power) Triple, 3-Input, NAND 7413 IC, TTL Quad, 4-Input, NAND-Schmitt 7426 IC, TTL Quad, 2-Input, NAND 74LS26 IC, TTL (low power) Quad, 2-Input, NAND 74LS30 IC, TTL (low power) 8-Input, NAND 74LS32 IC, TTL (low power) 10 74LS74 IC, TTL (low power) Dual, D-type Flip Flop 6 74LS86 IC, TTL (low power) Quad, 2-Input, Excl. OR 2 74LS112 IC, TTL (low power) Dual, J-K Flip Flop 2	8 2 1 6 1 1 3
7406 IC, TTL Hex Inverter Buffer 7408 IC, TTL Quad, 2-Input, AND 74LS08 IC, TTL (low power) Quad, 2-Input, AND 6 74LS10 IC, TTL (low power) Triple, 3-Input, NAND 6 7413 IC, TTL Dual, 4-Input, NAND-Schmitt 7 7426 IC, TTL Quad, 2-Input, NAND 7 74LS26 IC, TTL (low power) Quad, 2-Input, NAND 7 74LS30 IC, TTL (low power) 8-Input, NAND 7 74LS32 IC, TTL (low power) 10 74LS74 IC, TTL (low power) Dual, D-type Flip Flop 6 74R8 IC, TTL Dual, J-K Flip Flop 6 74LS86 IC, TTL (low power) Quad, 2-Input, Excl. OR 2 74LS112 IC, TTL (low power) Dual, J-K Flip Flop 2	2 1 6 1 1 3
7408 IC, TTL Quad, 2-Input, AND 74LS08 IC, TTL (low power) Quad, 2-Input, AND 6 74LS10 IC, TTL (low power) Triple, 3-Input, NAND 6 7413 IC, TTL Dual, 4-Input, NAND-Schmitt 1 7426 IC, TTL Quad, 2-Input, NAND 3 74LS26 IC, TTL (low power) Quad, 2-Input, NAND 3 74LS30 IC, TTL (low power) 8-Input, NAND 4 74LS32 IC, TTL (low power) 10 74LS74 IC, TTL (low power) Dual, D-type Flip Flop 6 74T8 IC, TTL Dual, J-K Flip Flop 6 74LS12 IC, TTL (low power) Quad, 2-Input, Excl. OR 2 74LS112 IC, TTL (low power) Dual, J-K Flip Flop 2	1 6 1 1 3
74LS08 IC, TTL (low power) Quad, 2-Input, AND 74LS10 IC, TTL (low power) Triple, 3-Input, NAND 7413 IC, TTL Dual, 4-Input, NAND-Schmitt 7426 IC, TTL Quad, 2-Input, NAND 74LS26 IC, TTL (low power) Quad, 2-Input, NAND 3-Input, NAND 74LS30 IC, TTL (low power) 8-Input, NAND 74LS32 IC, TTL (low power) 10-Input, Input,	6 1 1 3
74LS10 IC, TTL (low power) Triple, 3-Input, NAND 7413 IC, TTL Dual, 4-Input, NAND-Schmitt 7426 IC, TTL Quad, 2-Input, NAND 74LS26 IC, TTL (low power) Quad, 2-Input, NAND 3-Input, NAND 74LS30 IC, TTL (low power) 8-Input, NAND 74LS32 IC, TTL (low power) 10-Input, Input, I	1 1 3
7413 IC, TTL Dual, 4-Input, NAND-Schmitt 7426 IC, TTL Quad, 2-Input, NAND 74LS26 IC, TTL (low power) Quad, 2-Input, NAND 3 74LS30 IC, TTL (low power) 8-Input, NAND 74LS32 IC, TTL (low power) 10 74LS74 IC, TTL (low power) Dual, D-type Flip Flop 7478 IC, TTL Dual, J-K Flip Flop 74LS86 IC, TTL (low power) Quad, 2-Input, Excl. OR 74LS112 IC, TTL (low power) Dual, J-K Flip Flop	1 3
7426 IC, TTL Quad, 2-Input, NAND 74LS26 IC, TTL (low power) Quad, 2-Input, NAND 74LS30 IC, TTL (low power) 8-Input, NAND 74LS32 IC, TTL (low power) 10 74LS74 IC, TTL (low power) Dual, D-type Flip Flop 6 7478 IC, TTL Dual, J-K Flip Flop 74LS86 IC, TTL (low power) Quad, 2-Input, Excl. OR 74LS112 IC, TTL (low power) Dual, J-K Flip Flop	3
74LS26 IC, TTL (low power) Quad, 2-Input, NAND 3 74LS30 IC, TTL (low power) 8-Input, NAND 74LS32 IC, TTL (low power) 10 74LS74 IC, TTL (low power) Dual, D-type Flip Flop 6 7478 IC, TTL Dual, J-K Flip Flop 1 74LS86 IC, TTL (low power) Quad, 2-Input, Excl. OR 2 74LS112 IC, TTL (low power) Dual, J-K Flip Flop 2	0
74LS30 IC, TTL (low power) 8-Input, NAND 2 74LS32 IC, TTL (low power) 10 74LS74 IC, TTL (low power) Dual, D-type Flip Flop 6 7478 IC, TTL Dual, J-K Flip Flop 1 74LS86 IC, TTL (low power) Quad, 2-Input, Excl. OR 2 74LS112 IC, TTL (low power) Dual, J-K Flip Flop 2	
74LS32 IC, TTL (low power) 10 74LS74 IC, TTL (low power) Dual, D-type Flip Flop 6 7478 IC, TTL Dual, J-K Flip Flop 1 74LS86 IC, TTL (low power) Quad, 2-Input, Excl. OR 2 74LS112 IC, TTL (low power) Dual, J-K Flip Flop 2	
74LS74 IC, TTL (low power) Dual, D-type Flip Flop 6 7478 IC, TTL Dual, J-K Flip Flop 1 74LS86 IC, TTL (low power) Quad, 2-Input, Excl. OR 2 74LS112 IC, TTL (low power) Dual, J-K Flip Flop 2	
7478 IC, TTL Dual, J-K Flip Flop 74LS86 IC, TTL (low power) Quad, 2-Input, Excl. OR 74LS112 IC, TTL (low power) Dual, J-K Flip Flop	
74LS86 IC, TTL (low power) Quad, 2-Input, Excl. OR 74LS112 IC, TTL (low power) Dual, J-K Flip Flop	
74LS112 IC, TTL (low power) Dual, J-K Flip Flop	
74LS112 IC, 11L (low power) Dual, J-K Flip Flop	2
741 (100	2 -
74LS123 IC, TTL (low power) Dual One Shot	2
	1
	2
	3
	2
	5
Misc. 3, 5, 10, and 20-watt Ceramic Resistors 36	
Allen Bradley 1 and 2 watt Molded Carbon Resistors 26	
1/2 watt Molded Carbon Resistors 35	5
1/4 watt Molded Carbon Resistors 556	
1/4 watt Film-Type Resistors 168	3
Dale 0.2 ohm, 3%	10000
Misc. Miniature Trimpots 20	
	7
1000 μF, 35 V. Electrolytic Capacitors	
1000 μF, 25 V. Electrolytic Capacitors	5
Miscellaneous small Electrolytic Capacitors 20)
150D Sprague Miscellaneous Tontalytic Capacitors 23	3
196D Sprague Miscellaneous Tontalytic Capacitors 65	5
0.002 to 1.5 μF, 100 to 1600 V. Mylar Capacitors 45	5
	5
Misc. small Mylar Capacitors, 0.022 to 0.001 μF 38	3
Misc. Dipped Silver-Mica Capacitors 65	5
Erie 0.1 μF, 50 V. Ceramic (Rec Cap) Capacitors 10	0
-* 0.1 μF, 25 V. Ceramic Disc Capacitors 37	
Misc. Ceramic Disc Capacitors 20	
CK05 Frank Aerovox 0.01 µF, Ceramic Capacitors	
Misc. Misc. Glass-encapsulated Ceramic Chip Capacitors 91	0
Assorted Ferrite-Cored Cores and Transformers 20	
	1
	1
	1 7 0

good 100 watt soldering iron (get out the old American Beauty!), remove any components which are either of high value to you, or which you know to be particularly heat-sensitive. The parts that have more than three or

four pins will be difficult to remove in this manner, unless you use a soldersucker, one pin at a time. I find the best thing for gripping the component to be removed is a pair of common slip-joint pliers. Polystyrene capacitors melt quickly, and are best removed with an iron. Also, IC sockets are best desoldered pin-by-pin with an iron and a solder sucker; attempts at removing them by more rapid means will usually melt the plastic, or will pull individual pins out of the sockets.

Now comes the procedure that will absolutely panic the average electronics experimenter: use a propane torch on the solder side of the PC board to remove the rest of the components. With many boards, the components will fall right out when the torch is applied; with others (crimped in) the pliers will be needed. Do this operation out of doors! The fumes from burning fiberglass board are evilsmelling at the least, and possibly even noxious. Try to keep the board from actually catching fire, by playing the flame around a bit. This operation is nasty, smoky, and spatters solder, but in spite of all the smoke and fury, I do not believe it has ever cost me an overheated component. This is simply because fiberglass is one of the best heat insulators known to man, and only the metal leads of the components get hot. Do not try to get every last component using the torch, concentrate mainly on ICs and other multi-lead components, and also on items that have large solder-in mounting tabs like transformers and heat sinks. Resistors, capacitors, and diodes can be removed with the iron if they don't just fall out with the torch treatment. If this seems destructive, remember: we are not trying to save the board!

Figure 1(a) shows how the 100watt soldering iron is positioned on the solder side of the board when removing a component such as a transistor (T05 or T018 case). Figure 1(b) shows how the iron is positioned for an in-line transistor such as the plastic T092 case. The photograph shows an actual propane-torch operation, wherein components are being removed by means of the heat applied with a flame to the solder-side of a PC board.

After the trial-by-fire, the components are separated into categories: resistors, capacitors, diodes, transis-



THE NEW ONE-**DXina Contents Awards Satellites SWLing** Traffic Handling VHF/UHF Basic Ham Radio **Emergency** Rules & Regulations Communications Visual Communication Microprocessors MAIL TODAY **OPERATING MANUAL** \$5.00 U.S. \$5.50 Elsewhere NAME_ STREET ST/PROV. ☐ MC ☐ VISA NO. _____EXPIRES American Radio Relay League Newington, CT 06111 HRH3

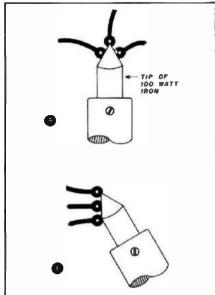
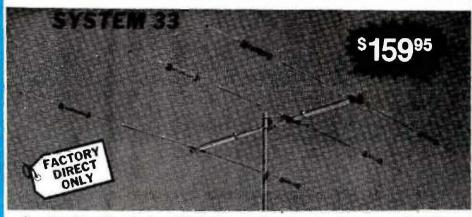


Fig. 1. Position of soldering-iron tip to heat PC board pads to remove a TO-5 transistor, A, and for in-line leads such as a TO-92 transistor, B.

tors, IC's, coils, transformers, relays, etc. The components that were removed from a representative 10pound pile of boards are listed in Table 1. The value of the listed semiconductors runs into the hundreds of dollars (assuming that they are all good). Even the value of simple things like 1/4-watt and 1/2-watt resistors is well above the \$10.00 price tag. It has been enough work to list all the components in this salvage example, and I'll not bother to figure up the detailed total value. Suffice to say that I certainly got my money's worth on this batch!

If you consider the time spent in searching out, choosing, haggling, unsoldering, and sorting, there is no way that anyone making more than the minimum wage can justify parts salvage. However, if you consider these hours as a part of your hobby, then the time cost drops to nearly zero, and the yield in dollars-worth of hobby products is tremendous. I personally find that the best time to do the rather monotonous job of desoldering is during "net" hour — if your ham shack and work bench are in the same room. The hour or so just before you "turn-in" is also a good desoldering time, when you just need a "non-think" manual job (ladies like knitting at this hour for the same purpose). Watching an hour-long "sitcom" on the TV is almost as relaxing. but desoldering (or knitting) will do you more good.

WILSON SYSTEMS INC.



Capable of handling the Legal Limit, the SYSTEM 33 is the finest compact tribander available to the amateur.

Designed and produced by one of the world's largest antenna manufacturers, the traditional quality of workmanship and materials excells with the SYSTEM 33.

New boom-to-element mount consists of two 1/8" thick formed aluminum plates that will provide more clamping and holding strength to prevent element misalignment.

Superior clamping power is obtained with the use of a rugged 1/4" thick aluminum plate for boom to mast mounting.

The use of large diameter High-Q Traps in the SYSTEM 33 makes it a high performing tri-bander and at a very economical price.

A complete step-by-step illustrated instruction manual guides you to easy assembly and the lightweight antenna makes installation of the SYSTEM 33 quick and

SPECIFICATIONS

Band MHz14-21-28	Boom (O
Max. power input Legal limit	No. elem
Gain (dbd)Up to 8 dB	Longest
VSWR at resonance1.3:1	Turning
Impedence50 ohms	Max. ma
F/B ratio 20 dB or better	Surface a

cw

D.D. x length)2" x 14'4" ments..... element......27'4" radius 15'9" est diameter . . . 2" O.D. area......5.7 sq. ft.

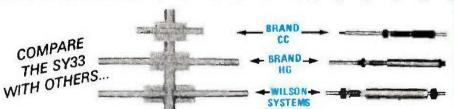
ACTUAL SWR CURVES

Wind load @ 80 mph	114 lbs
Assembled Wt	. 37 lbs
Shipping Wt	. 42 lbs
Direct 52 ohm feed	

no balun required Max wind survival ... 100 mph







Compare the size and strength of the boom to element clamps. See who offers the largest and heaviest duty. Which would you prefer?

Wilson Systems traps offer a larger diameter trap coil and a larger outside housing, giving excellent Q and power capabilities.

DD 40 METERS TO YOUR TRI-BAND WITH THE NEW 33-8 MK

- IN STOCK -

low you can have the capabilities of 40-meter operation on the SYSTEM 36 and SYSTEM 33. Using the same type high quality traps, the 40-meter addition will offer 200 KHZ of bandwidth at less than 2:1 SWR. The new 33-6 MK will fit your present SY36, SY33, or SY3 and use the same single feed line.

The 33-6 MK adds approximately 20' to the driven element of your tri-bander, increasing the tuning radius by 5 to 6 feet. This addition will offer an effective rotatable dipole at the same height of your beam. The 33-6 MK will not interfere with the operation of 10, 15 or 20 mtrs.



and some final sint lighters to change visiting titled

ORDER FACTORY DIRECT 1-800-634-6898



W V-1A

4 BAND TRAP VERTICAL (10 - 40 METERS)

No bandswitching necessary with this vertical. An excellent low cost DX antenna with an electrical quarter wavelength on each band and low angle radiation. Advanced design provides low SWR and exceptionally flat response across the full width of each band.

Featured is the Wilson large diameter High-Q traps which will maintain resonant points with varying temperatures and humidity.

Easily assembled, the WV-1A is supplied with a base mount bracket to attach to vent pipe or to a mast driven in the ground.

Note: Radials are required for peak operation. (See GR-1 below)

SPECIFICATIONS

- 19' total height
- Self supporting no guys required
- Weight 14 lbs.
- Input impedance: 50 Ω
- Powerhandling capability: Legal Limit
- Two High-Q traps with large diameter coils
- Low angle radiation Omnidirectional performance
- Taper swaged aluminum tubing
- Automatic bandswitching
- Mast bracket furnished SWR: 1.1:1 or less on all

bands



The GR-1 is the complete ground radial kit for the WV-1A. It consists of: 150' of 7/14 stranded copper wire and heavy duty egg insulators, instructions, The GR-1 will increase the efficiency of the GR-1 by providing the correct counterpoise.

KENWOOD TS-120S all solid state **HF SSB transceiver**



For the Amateur who demands quality. This "big little rig" transceives on 80 thru 10 meters and receives WWV on 15 MHz. With up to 200 W PEP input, the TS-120S requires no transmitter tuning adjustments and includes a large digital readout, making it ideal for mobile operation. Other features include IF shift, built-in cooling fan, VOX, noise blanker, built-in 25 kHz marker, advanced PLL circuit, and a protection circuit for the final transistors. Power requirements: receive - 13.8 VDC, 0.7A; transmit - 13.8 VDC, 18A.

List Price 699.95



PS-30 Matching DC power supply. Supplies 13.8 VDC at 15A continuous, 20A intermittent load.

125.10 List Price 139.00



MB-100 Mobile mounting bracket.

29.00 Call today.

MC-355 Noise-cancelling dynamic hand microphone. 29.00 Call today!



VFO 120 - Allows split freq. operation when DX chasing, net monitoring, and finding a clear freq. while holding original. T-F switch prevents misoperation in double split freq. operation.

143.96 List Price 159.95



SP-120 A matching, compact speaker designed for home station use. Provides clear reproduction of the TS-120 high quality audio.

39.00 Call today!





Use your Master Charge or BankAmericard/VISA when you order.

MAIL ORDERS: P.O. BOX 11347 BIRMINGHAM, AL 35202 . STREET ADDRESS: 2808 7TH AVENUE SOUTH BIRMINGHAM, ALABAMA 3523

40 RH

July 1980

More details? Ad Check page 78.

IN ALABAMA CALL 1-800-292-8668 9 AM TIL 5:30 PM CST, MONDAY THRU FRIDAY




PANASONIC RF-2600 FM/AM/SW portable radio

Covers shortwave freq. from 3.9 to 28 MHz in 4 bands. With BFO pitch control, SW calibrator, RF gain control, all-band 5-digit fluorescent digital display, and built-in 4" speaker. AC/battery operation. Comes with AC power cord, shoulder belt and ear-

199.95 Call for quote.



I ECO COUL	,		7	Ų.	ŀ		Ш	v	L	,		•	o.	1		60
Novice tape				,												3.95
5 WPM tape																3.95
71/4 WPM tape				4							,					3.95
10 WPM tape.																3.95
13 WPM tape.																3.95
15 WPM tape.						,										3.95
17 WPM tape.																3.95
20 WPM tape.															٠	3.95
22 WPM tape.												-				3.95
25/30 WPM te	D	е														3.95



THE FINAL EXAM

Study Guide for FCC tests

Contains data from many amateurs across the country who have recently taken the FCC license exam. This test guide boasts of a 92% passing rate. General Class. 6.95 Extre Class 9.95 Call today!



BEARCAT 210

automatic scanning radio

No crystals required! Listen to police, fire, UHF; ham, and other freq. Covers 30-50 MHz. Features automatic search, LED display, selective scan and more! AC/DC operation. Scans 20 ch. per second. Call today!

199.95 List Price 299.95



DYNAMIC INSTRUMENT rechargeable

nickel cadmium batteries

Guaranteed for 5 years!

Size AAList	7.35 2 for 4.33
Size C List	7.95 2 for 5.15
Size D List	8.25 2 for 5.30
Size 9V List	12.95 9.50 as.



DYNAMIC INSTRUMENT battery charger

Charges C size, D size, 9 Volt translstors in 14-16 hours. AA penlights will recharge in 5 hours. Over charging is impossible. Safety plug allows only low voltage to the charger, 5 year

12.95 Call for quote.



with smooth adjustable bearings and heavy-duty coin silver contacts.

10.78 Call todayl

NYE VIKING 114-320-003 key

Hardwere is nickel Features plated. smooth adjustable bearings and heavy-duty coin silver contacts on a heavy die-cast base.

12.95 Call today!



NYE VIKING 114-404-002

practice code set

Consists of standard transmitting key, linear circuit oscillator and amp with built-in 2" speaker. Mounted on a non-skid, heavy duty aluminum base. Operates on 9V transistor battery.

21.95 Call today



TG5	'spath
HISCLU	KY4AA
DL2DA	***
м°ниг кв:	14
HCBCA	TV3BT
.4	M (680
5 VAD	BAR SE
B. US	VSSMH
S. ASMA	LRSYO
	100

QSL card holders

Display your QSL cards in this handy hang up unit. Keeps your cards looking like new for a long time. Add that extra touch to your ham shack. 2 card holders hold 20 cards each.

1.00 ea. pk. Call today!

Ham Radio Techniques

BY BILL ORR, W6SAI

"Visit the Exotic Orient — 18 days allinclusive!" "Vacation in Japan - Formosa - Singapore - 13 days!" "Round-trip to Japan via Hawaii and Guam, Go now,"

"Aha," says Joe Ham, "that sounds like a good idea. I'll take Marge along and she can buy some dresses and I'll buy myself a transceiver in Tokyo."

Some hams have done just that. They've taken the vacation trip, had a glorious time and have come home with a Japanese transceiver, bought in Tokyo. And some of them aren't very happy with the results.

If you are accompanied by a Japanese guide and translator, however, a visit to some of the Japanese ham stores can be exciting and interesting. You'll see a lot of equipment that is not imported into this country.

But, before you spend your money on a "bargain," be sure you understand all the pitfalls in such a transaction. Here are some guidelines that may help you in this regard:

 Various models of well-known equipment exist in Japan that are not seen in this country. For example, the popular Yaesu hf transceiver FT-101 comes in four models, two of which are limited to 10 watts power output to comply with Japanese regulations for the equivalent of the Novice license. In addition, the transceiver may be wired for either 115 volts, 220 volts, or 100 volts primary source. And, finally, the instruction manual is in Japanese.

2. The vhf transceiver situation is even more confusing, as the same equipment may come in various models with different repeater splits and channels to accommodate band conditions in Japan, Australia, Europe, or America.

So make sure you know exactly what you want before you buy it! Store prices, in general, run about 15 per cent below the "discount" cost over here, but additional U.S. duty levied upon bringing the equipment to this country may wipe out about half the savings. I've been told that the posted price in Japan includes a large sales tax, and that sometimes the equipment can be bought cheaper in Hong Kong than in Japan because of the elimination of the sales tax.

In any event, the trip is worthwhile even if you don't buy anything. I'll be interested in hearing from any readers who have bought ham equipment while in Japan, and I'll be happy to pass their remarks along.

I'm sure you've heard the rumor about some ham, a mythical airline pilot, who bought equipment in Japan at a great savings. Well, I haven't met him yet and am still looking for this character who is said to fly back and forth to Japan buying lowcost ham gear. Mythical pilot, please step forward!

The crossed-Yagi array

Amateur Radio, the estimable publication of the Wireless Institute of Australia, had an interesting article on the use of "crossed-Yagi" beam antennas. It seems these antennas have been in use extensively for vhf work, but little information has been given about their operation on the high-frequency Amateur bands. Lance Ferris. VK2NVF, discusses these interesting antennas in a recent issue of the Australian magazine.

With the over-the-air help of W5KHN (George) and W4YHF (Jim), Lance built up a crossed-Yagi array. This consisted of two threeelement, 10-meter beams mounted on one boom: one set of elements was horizontal and the other set vertical (Fig. 1). A phasing harness made of coax cable was used to feed the arrays simultaneously, one array being phased 90 degrees electrically

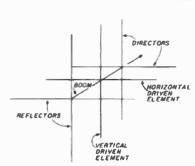


Fig. 1. Oblique, rear view of the "crossed-Yagi" array at VK2NVF. Two sets of elements are mounted on a single boom. Vertical elements are slightly in front of horizontal elements to simplify mounting hardware. Standard beam dimensions are used.

behind the other (Fig. 2). By swapping the feedpoint from A to B the "sense" is determined; that is, phasing is either clockwise or counterclockwise.

Lance's theory was that a reflected signal loses its original polarization after ionospheric reflection and the crossed-Yagi array would be more responsive to random polarization. The four-element beams had conventional dimensions, and with the aid of a coaxial switch or relay, Lance could switch phasing while listening to a DX signal.

"The results were amazing," he says. "Fading on DX, caused by polarization change, was reduced and, in many cases, eliminated." Lance also found that reception of vertically polarized mobile signals was enhanced and says that "discovery of new properties of the array seems to be never-ending." He would like to hear from any other hams who have tried a similar system on the DX bands.

The 144-MHz "super quad"

In the same magazine, an interesting antenna for 2 meters is described. The original design is attributed to HB9BIX (Switzerland) and is shown in Fig. 3. The antenna is a combination of four quad elements which are coupled together by sharing common elements. The antenna has a claimed gain of 11.5 dB over a dipole and a front-to-back ratio of about 25 dB.

The all-metal array requires no insulators other than the one at the feed point. While detailed construction information is lacking, it looks as if the horizontal portions of the quad may be made up of copper-plated welding rods or small aluminum tubing. The vertical sections can be made of the same material, or light copper wire. A simple gamma matching system is placed at the center of the driven element to permit a match to a 50-ohm coaxial transmission line.

This antenna should be simple to build and easy to get into operation. Because of element stacking, bandwidth should be very good. I'll be interested in hearing from any energetic vhf operators who want to experiment with a promising antenna concept. How about it?

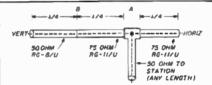


Fig. 2. Phasing harness for crossed-Yagi array is made up of quarterwave sections of 50- and 75-ohm transmission line. The velocity factor of the line must be taken into account when cutting the matching sections. Swapping feedpoint from A to B will change "sense" of phasing. Gamma matching devices may be used on each antenna.

A matching unit for solid-state transceivers

Turning from Australia to England's Radio Communication magazine, the publication of the Radio Society of Great Britain, we find a very interesting antenna-matching unit designed to be used with solid-state transceivers that "don't like" to work into an antenna exhibiting a high value of SWR. To obtain full power output, the transceiver has to work into a matched load, and most antennas don't present this.

This unit (Fig. 4) was written up by I. H. Crowther (G3KLF) for use with the Yaesu FT-7 transceiver. It will, however, work with other high-frequency transceivers on the market. It was designed for use with a trapped 10-15-20 meter vertical, dipole, or Yagi antenna. Component data is given in the circuit diagram.

Inrush current

I've received several letters concerning inrush current to a linear amplifier, and its effect upon tube life. Inrush current is that abnormally heavy current drawn by the equipment in the first second or two after it is turned on.

The filament of a large transmitting tube has a very low resistance when it is cold, and a much higher resistance value when it is warm. The filament resistance of a 3-500Z, for example, has a cold value of about one-tenth the hot value. Thus, the filament current can be as high as ten times the normal amount until the tube comes up to operating temperature.

Inrush current is limited somewhat by the capacity of the filament transformer to withstand the sudden surge of current. Many filament transformers can deliver eight to ten times the rated current for a period of a second or two, depending upon the resistance of the windings and the core Size.

No quantitative data exists on the effect of filament inrush current on the overall life of a vacuum tube. However, it is observed that large commercial transmitters protect their tubes with a current-limiting circuit, and many tube data sheets list the maximum filament inrush current recommended. Common sense tells us that turning a light bulb on and off severely shortens its life.

Measuring filament inrush current is not an easy job unless a recording

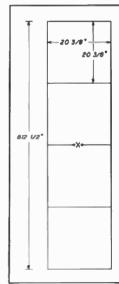


Fig. 3. Layout of the driven element of the HB9BIX stacked quad array. The array is horizontally polarized and supported and fed at point X. The reflector element is similar in shape except that the common dimension is 22 inches. Spacing between driven element and reflector is 20 inches.

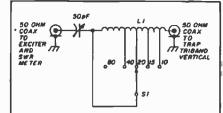


Fig. 4. The G3KLF antenna matching unit for use with solid-state transceivers. The capacitor is a small. receiving-type variable. Note that both terminals are "hot" and capacitor must be insulated from ground if the unit is built in a metal box. The switch is a ceramic, single pole, single-deck device, such as a Centralab 2501 (two to six position, nonshorting). The coil consists of 48 turns of No. 20 tinned wire about 3 inches long (spaced wire diameter). The 40-meter tap is about 7 turns from the capacitor end of the coil; 20-meter tap, 25 turns; 15-meter tap, 40 turns; 10meter tap, 46 turns. Turns on coil may have to be adjusted depending on whether low- or high-frequency end of the 80-meter band is preferred.

ammeter is at hand that can measure the pulses of current for each cycle. A representative picture of filament inrush current is shown in Fig. 5.

Limiting amplifier inrush current also helps to protect the diodes in the power supply and the filter capacitors. The inrush current can be particularly heavy when, by chance, the primary switch is closed near the peak of the line power cycle.

A simple solution to this problem is described in Radio Communication by G2BY (H. E. Watley), and is shown in Fig. 6. A series resistor is placed in one primary lead to the amplifier and is shorted out with an auxiliary switch. This simple circuit can be built up in an auxiliary box and placed in the power line. If the box is placed adjacent to the amplifier, it can be switched on with one hand and the amplifier turned on a second or two later with the other hand.

If switch S2 is a double-pole switch, it is possible to place a 120-volt pilot lamp in the box, wired to signify that the surge resistor is shorted out of the circuit. I'll leave the details up to you.

The period of inrush protection is brief; two or three seconds. If you count to three and then throw the switch, your timing will be very close.

An inexpensive harmonic filter for 144 MHz

Here's a final article of interest from Radio Communication. It is an easily constructed and inexpensive add-on filter for 144 MHz that doesn't require expensive test equipment to align it. The filter is built in a small cast-aluminum box, or one made up of printed circuit board, and consists of two airwound inductors and a mica variable capacitor. The unit was designed and built by G8IPQ (A. R. Badcock), and is shown in Fig. 7.

If the dimensions are followed closely, alignment may be made by listening to an on-the-air signal near the middle of the 2-meter band and peaking the capacitor for maximum received signal. If desired, the filter may be followed by an output meter, and the capacitor adjusted for a maximum forward-power indication. The 3-dB bandwidth of the filter is about 6 MHz, and insertion loss is less than 1 dB. Attenuation of out-of-band frequencies is better than 40 dB, and the tuning range of the center frequency (adjusted by the capacitor) is ± 30 MHz.

The VE2CV vertical J-antenna for 144 MHz

The J-antenna has been around a long time, and a lot of misinformation has been published about it. Basically, it is an end-fed, half-wave radiator that is matched and fed by a tapped

quarter-wave line (Fig. 8). John Belrose, VE2CV, of the Communications Research Centre of the Department of Communications of the Government of Canada has documented a practical and inexpensive J-antenna that was recently described in The Canadian Amateur. The following is a summary of the information therein.

Various advantages accrue to the J-antenna as contrasted to the simple ground plane antenna. First, the Jantenna requires no ground plane, making it an ideal radiator for portable or mobile operation. Second, the base of the antenna can be grounded directly to the supporting structure for base-station application, since the antenna is almost completely decoupled from the transmission line and supporting structure. And, third, if the J-antenna is mounted on a ground plane (the flat surface of a vehicle or a larger ground plane for the base application), the bottom end of the radiator is then one-quarter wavelength above the ground plane. The antenna plus its "image" then acts as a simple collinear array providing about 3.27 dB gain over a ground plane antenna.

Dimensions for the antenna are shown in the drawing. The half-wave antenna sits atop one leg of a quarterwave transmission line which is attached to a coaxial balun providing unbalanced (50 ohms) to balanced (200 ohms) transformation.

The dimension of the quarter-wave

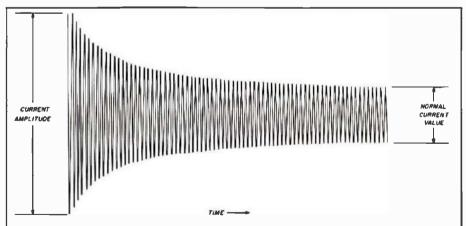


Fig. 5. Graphic representation of filament inrush current for a pair of 3-500Z tubes. When filaments are lit (left) maximum inrush current is 120 amperes, dropping to normal value of about 30 amperes after less than a second. Maximum inrush current, in this example, was limited by capacity of the transformer which was rated at 30 amperes. Heavy-duty filament transformer can cause damaging inrush currents if tubes are not protected.

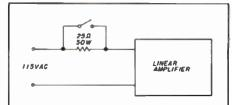
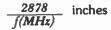


Fig. 6. A simple, series-connected resistor in primary circuit to the amplifier will reduce inrush current. The switch is closed a few seconds after the amplifier is turned on. Value of resistor shown is chosen for two 3-500Z tubes (140 watts of filament power).



And the dimension of the halfwave radiator is:

$$\frac{5904 \text{ k}}{f(MHz)}$$
 inches

where k is a factor by which the physical length of the antenna is decreased, due to end effect and the diameter of the element. For a 5/8inch diameter element used in this an-

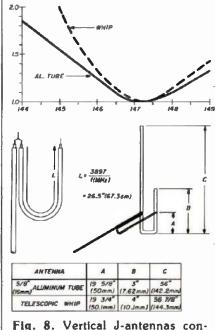


Fig. 8. Vertical J-antennas constructed by VE2CV. The chart gives dimensions; the graph SWR versus frequency.

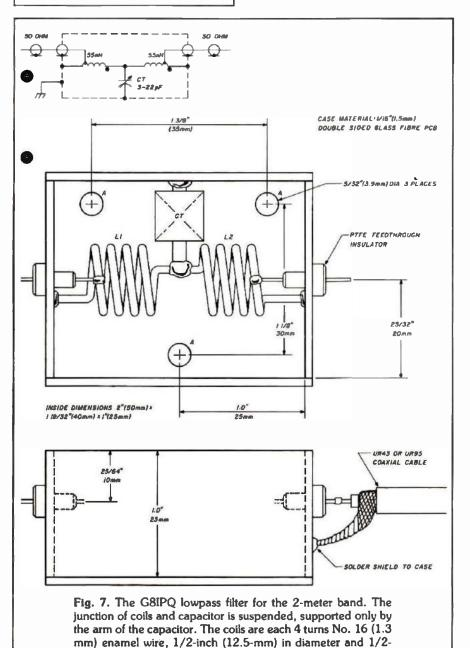
tenna, the factor k = 0.907. Dimensions for an antenna adjusted to 147.3 MHz are given in the illustration. Antenna bandwidth (exclusive of the matching system) is ± 5 MHz, so it covers the 2-meter band well.

The half-wave balun is made of either RG-58/U or RG-8A/U line, and its length is determined by the second equation with the factor k = 0.66 employed. Again, a representative dimension is given in the illustration.

When mounted in position and set to the dimensions given, final adjustment is achieved by varying the tap point of the coaxial balun and the length of the radiator. The tap point is adjusted for lowest SWR on the transmission line at the desired design frequency, then radiator length is adjusted to further decrease the SWR. A final adjustment to the tap point will show essentially no reflected power at that frequency.

A comparison between this antenna and several commercial, so-called "gain antennas" showed no measurable difference at a repeater distance of 65 miles. This speaks well for the design of this simple and inexpensive antenna.

HRH



inch (12.5-mm) long. Separation between the coils is 1/2 inch

(12.5 mm). Use of coaxial connectors is recommended.



Sometimes the difficulty in doing this column is most reflected in that it must be done so far in advance. At present, I am enjoying the first whiff of springtime, but by the time you read this, it will be the heat of July which greets you as you walk out to study your antennas. Here, I have found the summer months to be an excellent time for working DX in the Pacific, and refurbishing the antenna system for the fall DX season. Perhaps your planning this year should include something better for 80 and 40 meters, as excellent conditions may be found on 20 meters, both phone and CW. In any case, get the antennas prepared, as good DX awaits around the corner.

VKØ Heard Island

As this is being written, VKØRM/ MM has been heard en route to rare Heard Island, southwest of Australia. You'll be hearing a lot about this expedition upon their return, and so I thought it would be interesting to take a look at an earlier expedition to Heard.

Coast Guard Commander Bill Rohrer, W7IJ, was the operations officer in charge of a party assigned to take an army group to Heard in March of 1979. Recently, I spoke with him on the telephone about his

Bill operated with the call sign VKØWR. The other operator was Henry Roseing, whose present call sign Bill can't recall. Henry was the regular radio operator on the Southwind, and got his ticket just before the mission, at Bill's urging. As a result of his experience on Heard, he continued to be active as an Amateur.

The mission was to take a U.S. Army group to build shelters for a party which was to remain for several months. This party was to operate a station for satellite photography in connection with a project for accurately measuring the size and shape of the earth.

No ice was seen on the way down, and the temperature was around 40 to 50 degrees Fahrenheit during the time of the visit. There was a building left from an Australian weather station, and new facilities were built for the army group.

Bill and Henry took with them a two-element beam and a vertical antenna for use on the island, but a windstorm the first night totally destroyed them. There were some radio towers on the island, so a variety of wire antennas were tried. Best results were with a long-wire tied to a

tower on one end, slanting down to a tombstone on the other end. Equipment used was a Heath transceiver and a Swan 350. No amplifier was used, due to Australian power limits.

They found propagation conditions to be poor at best. For the entire time they were there, 24-hour-a-day operation was attempted. The only signals heard were on 20 meters; there was a variable magnetic storm the entire time of the stay. When propagation was in, it shifted from all directions, even between transmissions. Manu stations reported having to change beam headings while listening to them. During their stay, Bill and Henry managed about 3000 QSOs, with about one-third of them on CW. VKØWR's efforts were greatly apreciated by DXers.

By now, you know of the problems at VKØRM this year. Due to equipment failure, only a handful of contacts were made. However, good probability exists for a return voyage in early 1981, with ham radio in mind.

QSL tips

Much of the information here has been mentioned in various publications before, but some of my conversations with QSL managers indicate that proper procedures are still not being followed. Following these procedures will increase your rate of return.

First, start by looking at your own QSL card. Of course your call is on the front. Possibly the QSO information is also. If not, turn your card over. Now, look for your call. Is it on the back, along with the other QSO information? If not, throw it away and start again. Nothing gives a DX station or manager a "glass arm" faster than having to flip a card over to get all of the information from it. This was most graphically pointed out to me over the weekend after filling out a thousand or so cards received from contest activities. The constant flipping to get all the information pointed out that most cards are not designed for volume processing.

Now, look at the QSO information block itself. Is it designed so that the information may be easily obtained, or must one put much thought into location of pertinent information? For example, we have seen cards where the call of the station worked was not included. Also, the report came before date, and mode and band were separated. Information should be arranged in most logical order for speed in processing. A good example would be call of station worked, date, time, band, report, and mode.

Now that your card is in shape for readability, it's time to pay attention to how the information is put onto the card. The station's call sign should be printed plainly. The date should have the month written out. Something like 3-12-79 should not be used. In the U.S., this would probably be considered March 12, 1979. However, in the rest of the world, it would be 3 December 1979 - nine months difference. Also, note the time. Use universal coordinated time (UTC, GMT, ZULU, Etc.). Believe me, if it's in Pacific Coast time, you'll get it back with a "not in log" note. Of course, band in use and report are self-explanatory, but mode should be indicated as two-way if the contact was not cross mode.

When sending cards to a manager who handles cards for more than one station, be sure to use a separate en"Sending a card . . . without a return envelope or postage is the surest way to get one into a wastebasket."

velope for each station. Otherwise, your card may sit around for months waiting for the logs for all stations to arrive so that your cards may be sent together. Also, if the card is going to a manager, it's a good idea to put your call on the outside of the envelope, along with the call of the station you worked, date, and time worked. This way, if the card and envelope get separated, chances are still good that you'll receive a card. Also, don't make the mistake that some neophyte DXers make of sending a card to a manager without a return envelope or return postage. That's the surest way to get one into a wastebasket.

If you're sending a card to a DX station, a note or sometimes a photograph will be helpful in securing a return.

Following these tips won't guarantee a return, but will greatly improve vour odds.

905 Zaire

Dr. Vince Thompson, K5VT, is a specialist in surgical procedures, and his work takes him all over the world. Last year he traveled to SV5 and 5H3, and just recently returned from Zaire, where he was active for about three weeks as 9Q5VT. Even though basically on a work mission, he was able to make over 3000 QSOs, all on CW.


While in Africa, Vince made several side trips, but was unable to do any Amateur operation. He went to TN8, but could not find TN8AJ. He also went to 9U5 for two days, but was unable to get a license in such a short time. However, he did lay the groundwork for his trip there in the fall, when he will stay for two weeks. QSLs for the 9Q5VT operation go to Vince Thompson, K5VT, 4028 Perlita, Apt. 4, Los Angeles, California 90039.

STØ Southern Sudan

Chuck, K5LBU, has advised us that he will be in Juba, Southern Sudan, for about four years. He plans operation from 160-10 meters and



Martti Laine, OH2BH, operating his Drake twins as CT3BZ from the Madeira Islands during the 1978 World Wide DX Contest. This was the first time a single operator made more than 5.1-million points (photo courtesy W1HR).



CT3BZ location used by OH2BH in the 1978 DX test was 2000 feet off the sea on the northernmost Madeira Island. According to Martti, the only QRM was the passing clouds! (photo courtesy W1HR).

Oscar, and has a Dentron HF200A, and is awaiting an SB-220 amplifier. Antennas initially will be a Mor-Gain dipole and Butternut vertical. He hopes to begin operations as K5LBU/ STØ and will obtain an STØ call as soon as possible.

HKØ Baja Nuevo

HK3DEU, president of the RCA, reports receiving the call sign of HKØAB for a projected Baja Neuvo operation this month. He also expects Malpelo operation, with HKØAA the anticipated call.

5V7 Togo

Gerland Edwards, 5V7GE, is active from Togo, but on a somewhat infrequent basis. He's a ragchewer, so don't be surprised if you get drawn into a conversation with him. He says there's another local station, but he's not very active. Right now, it's QSL direct, but work is being done to try to secure stateside QSL management so that his activity may pick up.

Operating Technique?

Recently, I've spent some time listening on the phone bands, and, quite frankly, wonder how anyone works any DX. It seems that no one appears to have a receiver anymore. As soon as a DX station announces his presence on frequency, the pack goes into C.C. (continuous call). The howl continues for several minutes. drops down in level while a QSO goes on, and increases in intensity again. No request from the DX station will

shut the pack up. I find most U.S. stations don't seem to know what call area they're in, as W2s seem to respond to the DX station's request for W6s. Also, many stations appear to feel that the DX station hears better if his (the DX station's) transmitter is working, so they call while he is transmitting. What can be done? How about a little self-restraint? Why not try listening more and transmitting less?

Your chances will be increased, because, if the DX station doesn't have to take five minutes between QSOs. then he can work more stations thus increasing your chances. For better operation on the bands, try the following:

Drop your call into a pile-up only twice, then shut down and listen carefully. If you didn't bust the first time, no point in contributing to the QRM.

Don't make it a point to give your call last in the pile-up. All that happens when you try that is to get two more guys to try it, which inspires two more and so on, and so on. This seems also to inspire the DX



Operating position of Oaks Ohkoshi, JH8DSC, in Sapporo on Hokkaido Island in Japan has a nice choice of operating equipment including a Kenwood TS-820S and Drake twins (photo courtesy W1HR).

station to sneak away to another frequency or go QRT.

Many operators indicate that they believe that being the last to call in a pile-up is referred to as "tailending." It is not. Tailending is a sophisticated operating technique,

QSL via

WB6FBN

Box 111.

K2RU

K2IJL

Tonga

Nuku-Alofa,

OSL Route

AH8A (from 1 Mar.

Station

1980)

A35SM

A4XGY

A4XIQ

and will not be explained here, as it is also one that must be used with extreme discretion and caution. Improper use only creates mayhem and confusion on the bands, and most DX stations don't like it.

Listen to the DX station. Don't call

SMØGMG

WA2RPN

HB9ABV

SU1JE

DJ9ZB

DJ9ZB

American

Embassy, APO NY

09253

OD5LX

OD5ML

OD5MR

SU8JE

SV1JH

SV5JH

SVØAJ

if you can't hear. If you can hear, follow his instructions. If he says 6s, only 6s should call.

If it's hopeless, give up for awhile. If you don't have propagation on your side, all you're doing is contributing to the general confusion. Wait till the propagation begins to fall in your favor.

Following these few tips won't completely clean up the bands, but if everyone would follow them, perhaps it would be for the greater pleasure of all.

3B9 Rodriguez

Moossa Atchia, 3B8AE, is a new ham who has just received a two-year assignment to Rodriguez. He is scheduled to arrive early in March, and is taking along a crystal-controlled SSB rig. He will be operating around 14.240 MHz, and will be there long enough to satisfy the demand, if he's not driven off the band the first week he's there. The address (too new for the Callbook) is 3B8AE, Moosa Atchia, 7 Napier Broom St., Beau

Bassin, Mauritius.

Most Wanted

QRZ DX, a weekly DX newsletter. recently took a poll of its readers. The following represents the countries most wanted by that particular sampling of DXers in January, 1980:

(1)	BY	China
(2)	XZ	Burma
(3)	VS9K	Kamaran Island
(4)	VU7	Laccadive Islands
(5)	VKØH	Heard Island
	FB8W	Crozet Island
(6)	3Y	Bouvet Island
	ZA	Albania
(7)	VU7	Andaman and
		Nicobor Islands
(8)	CEØX	San Felix
	3X	Republic of
		Guinea
(9)	XU	Khmer Republic
		(Cambodia)
	70	South Yemen
(10)	TZ	Mali

Needless to say, the list most likely will have changed by the time it is printed, with activity from two of the spots occurring at the present.

HRH

A7XA	DJ9ZB		09253
A7XE	DF4NW	TA1MT	DJ9ZB
		TA1TT	DJ9ZB
A9XBE	Direct	TU2DP	Via N4BZV,
CO2JA	Jose, Box 2004,		K4MQL,
	Havana,		W6MVV, or
0011/4	Cuba		Direct with
C31XA	U.R.E.		IRCs, No
DJ1US/ST3	DF2RG		Bureau
DJ7SC/TJ1	DL6KB	UA 1PAL	UA10SM
EA9AH	Box 567, Ceuta,	VK9NS	P29JS
	Satiz, Spain	VK9NS/LH	P29JS
EA9HA	Box 567, Ceuta	VKØRM	VK3AKK
EP2GY	JH1PLL	VP1CS	KØCS
EP2TY	JR3WRG	VP1SWC	KAØBCW
FCØZN	DJ9ZB	VP2A	K4PJ
FGØAYO/FS	W2KN	VP2AZG	OE3ALW
FK8DD	WB3JUK	VP2KAH	YASME
FOØDX	K1MM	VK2KAL	· · · · · · · · · · · · · · · · · · ·
FM7WO, K5VT/	K5VT		WB8LDH
SVØ.	11.501	VP2KAM	WB8LDH
SVØAA/5 (1979)	4028 Perlita,	VP2VEG	WØDVZ
OVD/11/3 (15/5)	Apt. 4	VP5NHX	WA4FBH
5H3KS (1979 CW)	Los Angeles,	VP8SU	G3RCA
51 15115 (1717 C44)	CA 90036	VQ9DM	K1BZ
FRØACB/G	DK9KD	VQ9KJ	KØKJ
FRØACC/G	DK9KD	VS6DO	K4CIA
HKØBKX	WB4QFH	VU2CK	K3GL
HP1XDS	Dave, Box	VU2CP	DJ9ZB
TH TADS	2244, APO	VU2FC	DJ9ZB
	Miami, 34002	VU2RX	W2LOG
HP1XRK	K1RQ	WD4RCO/8R1	WA7IRD
HR3JJR	Box 207, La	W6SOT/LX	KA5CCO
11100011	Ceiba	W7KHN/KH9	W7KHN, 1980
HV3SJ	IØDUD	***************************************	Callbook only
HZ1TA	I8YCP	XE1RL	WD8NKT
JW5IJ	LA5NM	XT2AU	WA1ZEZ
JY5YK/OD	I8YCP	XT2AW	KN1DPS
JY9HO	DJ9ZB	XT2AX	DJ8XF
J28AZ	18JN	YBØACL	W4QO
JY9KP	DJ9ZB	ZD8TC	N2CW
		ZK1AC	Box 529.
J28CB	I8JN	ZNIAC	Rarotonga
KX6QC	Box 65, APO	3B7CF	3B8CF
NAADIMOC	SF 96555	3V8AC	G3TBK
N4ADJ/KG6	WB4CCT		
N4GS/DU2	Via S.C. Box	4S7JA	VE3IPR
	3015, APO	4Z4DX	WA4WTG

SF 96286

5B4DI

K4BF



Entries for this column must be by letter or post card, only. No telephone requests will be accepted. All entries will be acknowledged when received and those judged to be most informative to the most Amateurs will be answered in this column. No questions will be answered by return mail. Questions must relate to Amateur Radio.

Readers are invited to send a card naming the question they feel is most useful in each issue. Each month's winner will receive a prize, and there will be a prize for the most popular question of the year. In case of two or more questions on the same subject, the one arriving here the earliest will be used.

Did you vote?

We're really happy to see the number of questions coming in for this column, and their variety makes it relatively easy to choose some interesting ones for presentation.

But we're still waiting for some votes from you readers on which question and answer you found the most useful for each issue. C'mon, now, how're we going to award the prizes (books, subscriptions, used gum wrappers, etc.) if you don't tell us who deserves them? Just drop Questions and Answers a card, giving the name and/or call and the month it was in. Nothing in the rules forbids you from putting your own question on that same card, so do it!

Here's what came to the surface this month.

Band segments

Why does the FCC deny us the right to operate in certain portions of some bands, such as 14.1 to 14.2, 21.2 to 21.250, and 28.2 to 28.5 MHz? Our immediate neighbors, plus most of the rest of the world, can be heard there. — WB7UIE.

Let's not get the terms mixed up — rights and privileges are not the same

thing. We have operating privileges in certain slices of spectrum, and these privileges are earned by our actions in passing exams, obeying the rules, and presenting a favorable image to the rest of the world (who often look with some disfavor on Amateur Radio).

Also, it's not really the FCC's fault. They are bound by international laws and treaties, as well as our own regulations, in what they can allow or prohibit.

No one nation owns the airwaves, and they cannot keep radio signals from crossing their borders, either going out or coming in. Therefore, agreements must be made between nations so that all can use the radio spectrum in a reasonable manner. These agreements must be carefully worked out, and the process involves a lot of give-and-take on both sides. Just because we have more Amateurs than the rest of the world (possibly excepting Japan), does not give us the right to expect all the frequencies. In order to get enough frequencies so that American Amateurs will not be impossibly crowded, we have to agree that our neighbors, and others, can have segments where they will not be buried under the thousands of high-powered signals that most of the

U.S. hams put out. These segments are worked out at regional and international conferences, such as the World Administrative Radio Conference (WARC) that just ended (last November) in Geneva. Our government (including the FCC) abides by the results of those conferences, and so must Amateurs.

A couple of parting thoughts — you're not prohibited from operating in those segments, you can work all the CW you want to there. Also, where would you rather listen for a weak, rare DX station — in a band segment that was relatively quiet, or buried under a pile of local rag-chewers running kW finals? Split-frequency operation is not only legal, but often is the only way to work some of the rare ones.

Spurious letters

When I receive QSL cards, there are often letters "ARS" or "ARO" before my name. What do these letters mean? Also, when I receive an RST report, they sometimes include the letter "N," as in "RST 56N." What does that mean? — KA4LZG.

The letters "ARS" and "ARO" stand for "Amateur Radio Station" and

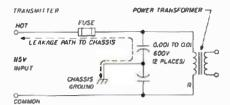
"Amateur Radio Operator." They are often put on a card by well-meaning hams as a personal whim, or to inflate your ego by implying that you are worthy of special attention because you run a radio station. Perhaps you are, but many hams would just as soon the practice were discontinued. because it calls attention to the fact that there is a ham station in the neighborhood, and therefore all the TVI and hi-fi problems can be blamed on this station, whether it is the ham's fault or not. The letters are not official, and not a required part of your address.

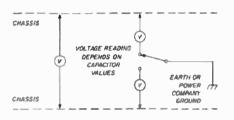
The letter "N" as part of an RST report is a shorthand way of saying "9." Try it yourself. Send "589" and then "58N." Notice the difference in ease and time. Another "shorthand" letter sometimes used is sort of a long "T." or stretched dash. This is often used in place of a zero, as in "power here is 2TT watts," with each T being slightly longer than normal. This cannot be done to substitute for the zero in an Amateur call, however, "WDTXYZ" is not a legal and proper identification; "WDØXYZ" is.

Voltages

I have noticed that there is a potential difference of several volts between the chassis of my Apache TX-1 transmitter and the Mohawk RX-1 receiver when they are not grounded. This condition disappears when they are both connected to a common ground, but reversing the ac line plugs of either or both of them does not cure the problem, although it does change the value somewhat. Why is this? Should I worry about it? - KA8COI.

Here's why it happens. The ac line is usually bypassed to the chassis with a couple of husky capacitors, as shown in Fig. 1. A capacitor will allow ac to pass through it, and the amount that passes depends upon the value of the capacitor and the frequency of the ac voltage. With the usual values found in Amateur equipment, say 0.001 to $0.05 \mu F$, the amount of power that flows through the capacitors is not enough to add anything to your electric bill, but the voltage can be enough to feel - even





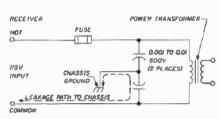


Fig. 1. An ac path exists between the "hot" side of the ac line and the chassis of the transmitter or receiver. A similar path is between the "common" terminal and the chassis. If the transmitter and receiver are not connected together (as through a common ground point), a voltage can be measured between the two chassis, or between either one of them and ground. The amount of power available through the capacitors is small, and usually not harmful unless a capacitor becomes shorted. In such cases, it could be fatal. Moral: Ground the chassis!

to startle you sometimes. It generally ranges from 10 or so volts up to 50 or 55, but the current is in the microampere range.

The reason for the capacitors is to filter out any noise that may be coming in on the ac line, and, since most of this equipment is attached to a good ground (or should be), the noise and the small ac voltage that leaks through the capacitors is shunted safely away.

However, here's where you should be concerned: if one of the capacitors should become a short circuit (due to age, a nearby lightning strike, or some other surge on the ac line), it can then apply the full line voltage, at full current, to the chassis, If the chassis is grounded, a fuse blows, and you can then find out why, and replace the defective capacitor.

However, if the chassis is not arounded, you could complete the path to ground from the chassis, and your fuse is impossible to replace! This is one of the main reasons that equipment manufacturers, authors, and publishers of handbooks strongly recommend that you have a good, heavy ground wire connected from your equipment to the power-company's ground. This is also the strongest argument I know of for using the new three-prong ac line connectors on all of your equipment.

Oscar calendar

Are there any calendars showing the 1980 equatorial crossing data for Oscar 8? - R. R. Belk.

Yes. Data sheets are available from Project OSCAR, Foothill College, Los Altos, California 94022. Send them an SASE for information and price. They previously had a complete calendar, but it was based on faulty tracking data, making it increasingly difficult to figure out how great the error was for any particular orbit. The new data sheets are accurate to a few seconds.

Close encounters

I have a dipole antenna strung a few feet from where I operate. Will the signal from my CW rig harm me in any way? - KAØGCN.

It's not clear how much harm it will do, but it certainly won't do you any good. From your letter, it is hard to tell how much power you run, and on what band. There would be little effect from low power on the lowerfrequency bands, and the effect most likely will increase as you increase either power or frequency.

Also, how close is close? Five feet? Twenty feet? Fifty? Which part of the antenna are you near — the end or middle? These things determine the strength of the rf field you are in, and, without some measurements and lengthy calculations, there's no way of knowing how strong the field is at your location. Some hams have been known to run high-power rigs feeding a dipole lying on the attic floor



the Ultimate IAMBIC PADDLE

WRITE FOR LITERATURE

BENCHER, INC.

333 W. Lake Street, Dept. A Chicago, Illinois 60606 • (312) 263-1808

- Full range of adjustment in tension and contact spacing.
- Self-adjusting nylon and steel needle bearings.
- Gold plated solid silver contact points.
- Polished lucite paddles.
- Precision-machined, chrome plated brass frames.
- Standard model has black, textured finish base; deluxe model is chrome plated.
- · Heavy steel base; non-skid feet.

At selected dealers or add \$2.00 handling. Quotation for overseas postage on request.

just a couple of feet above their heads, but then, they don't seem to be very active lately.

There are many government and industry studies being done on the effects of rf on people, and the answers are not yet clear. Until we know more about it, the best bet is to keep the rf as far from you as possible, or run the lowest power you can use. Ten watts into an antenna 10 feet away, on 80 through 10 meters, I wouldn't worry about. If you run more power than that, you'll feel better about it if the antenna is farther away.

Hot spot

Is there test equipment available to help me determine where to locate a vertical antenna? I have one for 80 through 10 meters, located about 15 feet from a house with aluminim siding and a vertical CB antenna. My TV antenna in the attic did not work until it was moved a few feet, where it picks up local channels very well. — KA2BUF.

The most sensitive test equipment you have is your receiver, especially if it has a good S-meter and you keep the rf gain control at one setting as you try different antenna locations while listening to the bands.

But, it may not work, and certainly will not be the same location for all bands. Your TV antenna works at frequencies where a move of 3 or 4 feet is an appreciable portion of a wavelength. This allows one or more "hot spots" and "dead spots" to occur within the length of an average house attic or roof. These peaks and valleys are the result of reflections from nearby metallic objects such as aluminum siding and other antennas.

A wavelength at 80 meters is large — 262 feet. That's a long way to "fish" for a hot spot. Once you find it, you might then have to look for another one for 40, 20, etc. If you cannot put the vertical on the roof, or on 20 or 30 feet of guyed TV mast (use the guy wires as radials), then you'll just have to plant it as far from the metal siding as possible, and live with the result.

HRH

Microcraft's New Morse-A-Word

Eight character moving display.

Built-in code practice oscillator.

Excellent for learning Morse Code.

Complete — no CRT or expensive extras needed.

Decodes audio CW signals from your receiver's speaker and displays letters, numbers, punctuation and special Morse characters as the code is received.



Send check or money order. Use your VISA or Master Charge. Add \$3.50 shipping and handling for continental U.S. Wisconsin residents add 4% State Sales Tax.

Microcraft

Corporation Telephone: (414) 241-8144 P. O. Box 513HRH, Thiensville, Wisconsin 53092



... at last ...

your shack organized!

A beautiful piece of furniture – your XYL will love it!

\$16450 S-F RADIO DESK Deluxe - Ready to Assemble

Designed with angled rear shelf for your viewing comfort and ease of operation.

FINISHES: Walnut or Teak Stain. Floor Space: 39" Wide by 30" Deep

Additional Information on Request.
Checks, Money Orders, BankAmericard and Master Charge Accepted.

F.O.B. Culver City. (In Calif. Add 6% Sales Tax.)

_____ DEALER INQUIRIES INVITED_____

\$192.50

S-f Amaleur Radio /ervice/
4384 KEYSTONE AVENUE • CULVER CITY, CALIF. 90230 — PHONE (213) 837-4870



Hear Ye ... Hear Ye ...

Kitty Invites You to join Barry's IN-**DEPENDENCE DAY CELEBRATION** with REVOLUTIONARY prices on your favorite Amateur Radio equipment. Remember, THE REDCOATS ARE COMING, and you'll have to hurry to be first on the FOURTH! So take a MINUTE, MAN and see the FIREWORKS at BARRY ELEC-TRONICS . . . FIRST IN WAR, FIRST IN PEACE AND FIRST IN THE HEARTS OF THEIR COUNTRYMEN!

Our lines include: **ICOM KDK ALLIANCE** KLM ANTENNA SPECIALISTS **KANTRONICS ASTRON** MFJ **MIRAGE** B & W BIRD MOSLEY COLLINS MURCH COMMUNICATIONS ROBOT SPECIALISTS **ROHN CUSHCRAFT** SHURE DSI **STANDARD** DENTRON **SWAN TEN-TEC** DRAKE **ETO TEMPO EIMAC** TRI-EX E-Z WAY YAESU HUSTLER VHF ENGINEERING AND MORE . . . HY-GAIN

BUSINESSMEN: Ask about BARRY'S line of business-band equipment. We've got it!

Amateur Radio License Classes: Wednesday & Thursday: 7-9 pm Saturday 10 am-Noon

The Export Experts Invite Overseas orders

AQUÍSE

- We Ship Worldwide

BARRY ELECTRONICS

512 BROADWAY, NEW YORK, N.Y. 10012

TELEPHONE (212) 925-7000

HI-Q BALUN

- · For dipoles, yagis, inverted vees & doublets
- Replaces center insulator
- · Puts power in antenna
- · Broadbanded 3-40 MHz
- · Small, lightweight and weatherproof
- 1:1 impedance ratio
- · For full legal power and more
- Helps eliminate TVI
- With SO-239 connector

\$10.95



HI-Q ANTENNA CENTER INSULATOR



Small, rugged, lightweight, weatherproof Replaces center insulator Handles full legal power and more

\$5.95 With SO-239 connector

HI-Q ANTENNA END INSULATORS



Rugged, lightweight, injection molded of top quality material, with high dielec-tric qualities, and excellent weatherability End insulators are constructed in a spiral unending fash on to permit winding of loading colls or partial winding for tuned traps

May be used for

- · Guy wire strain insulators
- End or center insulators for
- Construction of antenna loading coils or multiband traps

BANDS	LENGTH	PRICE WITH HI-Q BALUN	WITH HI-Q CENTER INSULATOR
		-	
80/75	1301	\$28.95	\$24.95
40/15	661	25.95	21.95
20	33	24.95	20 95
15		23.95	19.95
10	16'	22.95	18.95
d dinoles			
	901	31.95	27.95
40	45"	28 95	24.95
ipoles			
80.40.20.10/15	130'	39.95	35.95
40.20.10/15	66'	33.95	29.95
80,40/15	1301	35.95	31.95
40,20/15	66*	29 95	25.95
orteners - only, sa	ame as Indica	ted in SD mode	la
80/75			1.95/or.
40		\$1	0.95/or.
	80/75 40/15 20 15 10 ad dipoles 80/75 40 40,20,10/15 40,20/105 40,20/15 40,20/15 40,20/15 40,20/15 40,20/15	80/75 130' 40/15 66' 20 33' 15 22' 10 16' ad dipoles 80/75 90' 40 45' 40,20,10/15 130' 40,20/15 66' 80,40/15 130' 40,20/15 66' nortenere - only, same as Indica	80/75 130' \$28,95 40/15 56' 25,95 15 22' 23,95 10 16' 22,95 ad dipoles 80/75 90' 31,95 40 45' 28,95 15 90' 31,95 40 45' 28,95 15 66' 33,95 40,20,10/15 66' 33,95 40,20,10/15 66' 33,95 40,20,10/15 66' 33,95 10,20/15 66' 33,95 10,20/15 66' 29,95 1001erere - only, same as Indicated in SD mode

All antennas are complete with HI-Q Balun or HI Q Antenna Center Insulator, No. 14 antenna wire, ceramic Insulators, 100' nylon antenna support rope (SD models only 50'), rated for full legal power. Antennas may be used as an inverted V, and may also be used by MARS or SWLs.

Antenna accessories — available with antenna orders Nylon guy rope, 450# test, 100 feet Ceramic (Dogbone Type) antenna insulators \$0-239 coax connectors

All prices are postpaid USA 48 Available at your favorite dealer or order direct from.

Gorden Engineering BOX 21301, S. BUCLIB, ONIO 44121

Dealer Inquiries Invited

70/pr.

Radio Clubs — Have a Good One

How to keep your club on a "standingroom-only" basis.

BY GEORGE WILSON, W10LP

Many clubs seem to drift along, and frequently have to struggle to merely stay afloat. It has been my observation that most of the problems result from poor management. For this purpose, let us define "management" as the art of getting things done by others - in this case, the club members. There is no reason why being part of a club cannot be a great experience for all concerned; the management concepts required are simple. Let's look at some of the ways that can help to make any club a great

The purpose for a club's existence is probably the most important factor in making it successful. The narrower the purpose and the closeness with which the membership sticks to this purpose can determine success or failure. It is better to have a small group of dedicated members than to have a large group of members complaining that their interest is being neglected. This is not to say that a club's catering to the many facets of the hobby will not work. But it does say that the purpose of this type of club must be clearly known and its members must be well diversified in their interests. Such a club may well serve as a council for the special-interest clubs in the area. Here, its purpose would be Public Relations and the exchange of information between specific interest clubs. Its members should consist only of those interested in its purpose.

Even in the special-interest clubs, there is generally a division of interest between DX contest operators, ragchewers, and the technically inclined members. It is my conjecture that many clubs have failed primarily as a result of wrangles over contests. If your club is really a forum for contest planning, admit it — and have at it. Do not be surprised if the ragchewers are not interested in membership.

A brief set of by-laws calling for the use of Robert's Rules of Order as quidelines for conducting meetings is a necessity. The by-laws should state the club's purpose and requirements for membership, such as dues structure - typically full member, associate member, or newsletter only. A complicated set of by-laws is an invitation to wrangling during meetings, and should be avoided.

Here is the place to warn you about Charlie Parliamentarian. This character is always a member of your club, but usually uses a pseudonym like Bob Smith or Eddy Jones. He is an expert on Robert's Rules of Order, and will interrupt your meetings at the slightest opportunity if you deviate from the rules of order. This is why Robert's rules should be used as guides, not as iron-clad requirements. If you expect this sort of problem, write into your by-laws a provision that the rules may be temporarily suspended by a majority vote of those present.

The by-laws should define the format for regular meetings. The business meeting is not what people come to meetings for. Keep it short! Similarly, do not overdo the feature of the evening. A 45-minute talk followed by a question period is the general rule for success.

It is important to understand the proper use of committees and a Board of Directors. Most controversial matters are best handled by a small group of people. The annual contest, changes in the by-laws, selection of a new meeting location, and similar topics are best handled by committees. Do not use valuable generalmeeting time discussing specifics related to subjects that are best handled by a group of experts within your club. Once delegated to a committee, a matter should be handled entirely by the committee unless it involves the long-term operation of the club, or a substantial financial obligation. Again, the goal is to make your meetings of general interest and to avoid tedious details.

Many successful clubs handle essentially all of their business through use of a Board of Directors. This small group can meet informally and make decisions that would use hours of meeting time if handled by the club at large. Again, long-term obligations and/or substantial financial commitments should be voted upon by the club.

Legal protection

If the club can in any way incur liability for damages, it should be incorporated under the laws of your state. This will protect the officers and members from being held liable for damages that may result from club activity. The club can be sued as a corporation, but is liable only to the extent of the club's finances — which should be small in the case of a relatively small, non-profit organization. This fact in itself will make it impractical for anyone to sue the club. However, incorporation of your club in no way protects you from liability for which you are personally responsible. Make sure you are personally covered by insurance if you can be held liable for damages to others.

The cost of incorporation for a nonprofit organization is generally less than \$100, and may be well worth it to the membership and/or officers if some wild-eved claimant decides to be unreasonable. After incorporation, make sure the proper reports and fees are filed in a timely manner. These are minimal for non-profit groups, but ensure the continuation of the protection by incorporation.

Officer selection

Club officers should remember two important things when they select people for a slate of officers for next year, as members of a working committee, or to perform any other task for the club. Whatever it is, select people who are talented along the lines of the job to be done and who want to be involved in such a job. This sounds simple, but many times the popular contest winner is proposed for President when he has no talent or desire for running things. It is far better to re-elect a good President who enjoys his job than to put a new man in office who does not really want the job.

It should be kept in mind that certain people enjoy doing a particular thing and are complimented when they are asked to do it again. A mild complaint should not be interpreted as outright rejection of the job; frequently, the incumbent is too polite to appear eager to be reappointed. Do not let the old complaint that the same people do all the work make vou lose the talents of someone who does a good job and enjoys it. Some

people are competitors and some people like to run contests. And, once you have learned how to run a contest well, it is a shame to put a new person in charge — who has to learn the ropes all over again. Rather than replace a man who is doing well, see to it that he gets the help necessary to make his job a pleasure!

To be sure, a talented group of organizers will end up doing most of the work. How many talented auctioneers can you find in one club? The best way to reward these people is continued recognition by the club. Should not the Contest Director get an award along with the competitors? How about a standing round of cheers for a committee's work? Enthusiastic praise by the President for a job well done is always in order. How about rewarding the President with a dinner out for him and his spouse?

"Me first"

Many clubs suffer from the presence of a member who makes things unpleasant for the other members. Typically, he may monopolize the meeting time, insist that his subjects get first priority, criticize even those who are doing a great job, operate his rig illegally, monopolize the local repeater, or he may do any number of things that set the general membership on edge. An interesting solution to this problem has been devised by one club. Their experience over a couple of years indicates that it effectively solves the "Joe Obnoxious problem" without resorting to kangaroo courts or parliamentary means of solution. Their method is quite simple: require each member to be sponsored by a member when he joins initially, and each time he renews his membership. Even the meekest member will think twice before he sponsors Joe Obnoxious, realizing that if he does, he may not get a sponsor himself the next time around.

Programs

Clubs function best by minimizing the business conducted at meetings, and by featuring a presentation that is of interest to the members and in

keeping with the club's purpose. A frequent mistake made by the Program Committees is to review the membership, rather than the subject matter, to see what can be arranged for future meetings. A better way is to determine what would be of interest and then go looking for a speaker. both from inside the club and from outside. It is surprising how many people are pleased when asked to speak — especially knowing the 45minute limit and that others will help him prepare.

The availability of a movie projector is an asset. Even better, the availability of a viewgraph projector and the capability to make viewgraphs will make your programs easy to prepare and enjoyable to listen to and watch. The cost of viewgraph materials is small, and many businesses have proiectors that can be borrowed with a little friendly persuasion.

A great place to find subject matter for meeting discussions and presentations is to review the magazines that publish material of interest to your club. Do not be afraid to stray somewhat afield of your immediate purpose: a talk by a broadcast-station engineer would be interesting to most Amateur Radio operators. A couples' night is always in order at least once a vear: combine it with a catered dinner, and it will become an evening to eniov.

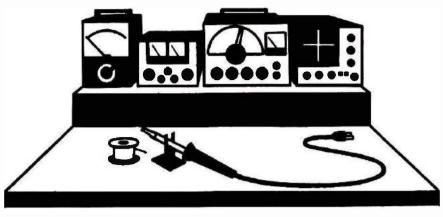
In most clubs, there is a person with some writing and editing talent who can handle a newsletter. With costs what they are, make sure you can afford the printing and mailing expenses. Better still, use the finagling technique again; many businesses are very tolerant if the cause is a good one. In any case, it is best not to attempt a newsletter if you do not have a person who will accept the job on a long-term basis; this type of talent is not easy to find. The newsletter is best omitted if it cannot be done well.

Conclusion

Good organization, a well-adhered-to purpose, and minimum debate make for a healthy club. Enthusiasm is the real spark. This can be provided in large measure by actively recognizing jobs well done. Don't wait till the wheel squeaks — use plenty of praise as a lubricant!

HRH

^{*}If you expect any problem with two obnoxious members who could sponsor each other, require two sponsors.



BENCHMARKS

FT301-D Display-Life Cure

Having purchased an FT301-D, it has been very discouraging to need to replace the frequency-display readouts every month or so. I determined that the heat generated by the LED is the problem. My first thought was to install current-limiting resistors, but found that the LED and logic circuitry shared the same Vcc pin. I noted on the date sheets a "BI" pin to modulate both types of displays. Not being an engineer, but with true ham spirit and homebrew expertise, this is what came of my observation.

A small modification of the display board was performed by adding a couple of diodes to accomplish my goal. The circuit was added to the board, but it could be on a separate board installed just behind the "tune" control where there is space. All that is necessary is to add two diodes (1N60), and hook up an existing diode (D2101) which is already on the board, but not used. First, locate the "common" bus below the displays, on the display side of the board, going to pin 13 of Q2112, D2105, and pin 11 of Q2104. Place a jumper from the cathode of D2101 to this bus. Next, cut the land between this bus and pin

11 of Q2104, and install a diode, with the cathode to the bus, from pin 11. Cut the land to pin 13 of Q2112, and add a diode, with its cathode to the bus, from pin 13. These are all the changes to the display board. Note that edge connector pin 1 is 5 Vdc, and pin 2 is ground. The drawing shows the changes I've made. With the components selected, the display will vary from a "blink" to a dim display, and the heat generated will be greatly reduced because of the 50 per cent duty cycle. I haven't replaced a single display since the modification has been installed. The total cost is less than \$3.00.

After completion of the changes, the circuit can be tried with the board removed and plugged into the cable connectors from under the rig. This is how I was able to develop and test the circuit without having to install it.

Jerome F. Walsh, WA2LSU

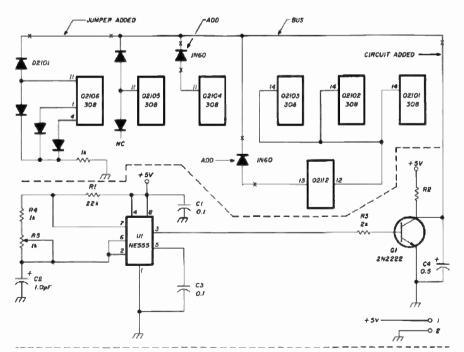



Fig. 1. All resistors are ¹/₄ watt, all capacitors are disk ceramic type except C2. Q1 is an inverter to correct the NE555 output. C4 is a despiking capacitor.



"It probably belongs to a congressman. Most of them are hams at heart."

Ham Radio's **Bookstore**

"Summer Book Sale"



ELECTRONIC COMMUNICATION (4th Edition) by Robert L. Shrader

This popular volume presents, as simply as possible, the practical basic theory of radio and electronics. In wide use as a college and technical school text, Electronic Communication is based on the latest sample questions from FCC Commercial Operator License Exams and Amateur Exams, rearranged into a more effective teaching and learning order. The author also provides checkup quizzes every few pages to greatly reinforce learning. Its bold face type and multiple diagrams make it a pleasure to read. With careful, independent home study, this book will enable you to pass any FCC Amateur. Commercial Radiotelephone or Telegraph license exam including the radar and broadcast endorsements. 783 pages. @1980.

☐MH-57138

Hardbound \$19.50 NEW

FM and REPEATERS for THE RADIO AMATEUR

by the ARRL staff

This completely new and updated edition gives you the latest in FM technology and design theory. Highlights include microprocessor control circuitry, and a Phase Lock Loop 2 meter transceiver. This mobile operator's favorite now has more to offer. If you're into FM and repeaters or just want to learn more, we have the book you're looking for. 176 pages, ⊕1978.

□AR-FM

Softbound \$5.00

RADIO FREQUENCY INTERFERENCE by ARRL

Finally! A new book that helps you understand RFI. Here's a convenient, practical source that details everything from good neighbor rela-tions to simple technical cures for RFI. Six complete chapters take you from RFI definition to good workable solutions. The final section is an FCC reprint that presents a step-by-step procedure to identify, localize, and resolve specific radio-TV interference problems. 64 pages. ©1978 MAR-FI Softbound \$3.00

ARRL CODE KIT

A good practice kit for upgrading your Novice or Technician license. Two 60 minute cassettes with 30 minutes each at speeds of 5, 7-1/2, 10 and 13 wpm. Also you'll receive an instruction booklet containing hints and suggestions on methods for mastering code.

□ AR-CK

THE ARRL ANTENNA ANTHOLOGY by the ARRL staff

This brand new book pulls together a wide selection of antenna articles from QST, Written for Amateurs of all levels and interests. Included are phased arrays, verticals, Yagi's . . . even the VHF Quagi! Detailed instructions and full illustrations make this a really useful book for any Amateur. 152 pages. @1979.

□AR-AA Softbound \$4.00



HINTS AND KINKS

Completely revised for 1978. This latest edition details the valuable work of hundreds of Amateurs — each who contributes a little inventiveness to help solve the problems encountered every day in the ham shack, Each contribution is hand-picked from the popular columns
"Hints and Kinks" and "Gimmicks and Gadgets" in QST. Topics "Hints and Kinks" and "Gimmicks and Gadgets" in QST. Topics cover everything from power supplies to test equipment and mobile gear to general shop procedures. It is a worthwhile book which is bound to give you a few new ideas, 132 pages. ©1978.

AR-HK

Softbound \$4.00

RADIOS THAT WORK FOR FREE

by K. F. Edwards

It's not often that you can get something for nothing in this world, but this book will fell you how to come as close to it as possible. "Radios that Work for Free" tells you how to build several circuits, each of which will provide you with music, news and entertainment while using which will provide you with music, news and entertailment while using only the intercepted power of the station itself. The parts used are inexpensive, or if you are a good scrounger and salvage expert, you'll find most of the parts for free, just as the signals are. Descriptions are amazingly complete. You are led through some of the mystery areas of radio such as antennas, grounds, coils, capacitors, earphones, schematic diagrams, and how to plan, layout, and wire your projects. More than just a trip into nostalgia, the book is a lesson in basic radio principles and techniques — and you can dance to the results. 137 pages. ©1977.

HO-RWF Spiralbound \$5.00

HIRAM PERCY MAXIM

by Alice Clink Schumacher

A biography of one man, who more than anyone else, fostered Amateur Radio as we know it today! For this Maxim is known as the "Father of Amateur Radio." Inventor of the Maxim silencer, holder of 49 patents. pioneer in aviation and more. Only available account of this great and unique American character. 153 pages. © 1977.

□HR-HPM Softbound \$4.50

PRACTICAL ANTENNAS

From the folks at SCELBI, PRACTICAL ANTENNAS is not quite like any of the other ham antenna books. Written by a knowledgeable DX'er. or the other ham antenna books. Written by a knowledgeable DX er, this new book is chock-full of helpful hints and suggestions on the how-to's of putting up a super antenna system. Chapters include information on design and construction of practical Yagis, quads and wire type antennas, Inside you'll also find a complete bibliography of antenna articles from the popular amateur publications. Charts and tables are designed to eliminate all those tricky calculations. And, SCELBI has included a list of computer generated beam headings from major population centers to all the countries of the world. A new format, large easy-to-read text and durable vinyl cover make PRACTICAL ANTENNAS a "must" for every amateur library. ©1979,

□SC-PA

"Summer Book Sale" "Summer Book Sale" "Summer Book Sale"





"Summer Book Sale"

SAVE TIME & MONEY! Shop By Mail

1980 U.S. RADIO AMATEUR CALLBOOK

Crammed full of the latest addresses and QSL information You'll find • Boldface calls, names and addresses for every licensed Amateur in the U.S. — It's a list that's more accurate than the FCC's • Slow Scan TV directory • The latest ARRL countries list • International Postal info • OSL Managers from around the world • Standard time charts • A complete census of international Amateur population • PLUS MUCH, MUCH MORE! A super value at an amazingly low price. The 1980 Callbook is a perfect gift for friends or for yourself. @1979. □CB-US Softbound \$16.95

THE 1980 FOREIGN CALLBOOK

DXing is a real joy, but it's even better when you get back QSL cards from the countries you've worked. The most important tool in getting those cards is to have a copy of the 1980 Foreign Callbook on your operating table. Stais to have a copy of the 1980 Poreign Callbook on your operating table. Stations are listed by country, call, name and address in bold, easy-to-read type. You also get: Great Circle Beam headings from major U.S. cities, International Postal information, DXCC Countries List, Worldwide QSL bureaus, Standard time charts and more. Get the DX information you want. when you want it. Order today. @1979. □CB-F

Softbound \$15.95

1980 ARRL HANDBOOK

Internationally recognized and universally consulted, every amateur should have the latest edition of the ARRL Radio Amateur's Handbook. The new Handbook covers virtually all of the state-of-the-art developments in electronics theory and design. Novices will find it to be an indispensable study guide, while the more advanced Amateur will enjoy building the many projects

□ Order AR-HB80 ☐ Order AR-8B80

Softbound \$10.00 Hardbound \$15.75

RADIO ANGELS

by Paul Jerome Stack, WA6IPF

This exciting book depicts the heroic, glorious efforts of Amateurs around the world serving their fellow man during the times of need. Daring rescues, emergency assistance and human compassion all in one super volume. This book was over two years in the making. Get your thrilling copy now! 160 pages. @1978.

Softbound \$4.50

THE GOLDEN YEARS OF RADIO

This exciting book from The Ham Radio Publishing Group captures the new excitement (and the frustrations) of the glorious bygone days of Radio's early years...the discoveries, people and events. You can dig into radio's past with this fine book and gain insight into Amateur Radio's heritage. 64 pages. @1978.

∐HR-GYR

Softbound \$3.95

OWNER REPAIR OF RADIO EQUIPMENT by Frank Glass, K6RQ

"The successful repair of any device results in restoring its operation at least to the level it had just before it quit." With this basic concept in mind, author Frank Glass gives you step by step instructions on how to repair all kinds of electronic equipment. Fourteen chapters cover every aspect of repair procedure from component use and failure and how to read schematic diagrams to a most important subject, safety. This book is a must for the amateur new to servicing his own equipment. 85 pages. @1979.

□RQ-OR

Softbound \$7.95

TOO MUCH

KANTRONICS THEORY CASSETTE

Here's a new, easy way to study theory for your Novice, General, Advanced or Extra class exam. Designed for folks on the run. All you have to do is drop in the cassette at home, work, or in the car and listen to an interview-style tape covering Novice, General, Advanced or Extra class theory. A great way to reinforce other study methods.

☐KT-NT Novice Class Theory Cassette

KT-GT General Class Theory Cassette

One tape \$4.95

☐ KT-AT Advanced Class Theory Cassette

Two tapes \$8.95 One tape \$4.95

☐ KT-ET Extra Class Theory Cassette

One tape \$4.95

1980 34th EDITION **WORLO RADIO & TV HANDBOOK**

The world's only complete reference guide to international radio and television. This 1980 edition has complete information on each station including address, frequency and scheduling. Much additional information such as solar activity and World Time Table is included. Unquestionably the leading book of this type, 554 pages. @1980.

Softbound \$14.95

SHORTWAVE PROPAGATION HANDBOOK

Edited by George Jacobs, W3ASK, and Theodore J. Cohen, N4XX

For many hams, both new and old, radio wave propagation is still a mysror many name, both new and bod, radio wave propagation is still a mystery. Realizing this, the authors went about the task of preparing a simplified text that could be understood by hams, swi's and engineers alike. Stress has been given to simplified explanations and charts. The authors also detail a simplified method of do-it-yoursell propagation forecasting. To assist your forecasting efforts, the book contains a complete listing of the 12 month smoothed sunspot numbers since 1749. Join those who know how to predict when the bands will open to specific areas of the world, @1979.

□ CQ-PH

\$7.50

Order \$30.00 or more and take a 5% discount. Order will be shipped postpaid.



ANTENNA BOOKS by Bill Orr, W6SAI

THE RADIO AMATEUR ANTENNA HANDBOOK

by William I. Orr. W6SAI and Stuart Cowan. W2LX

If you are pondering what new antennas to put up, we recommend you read this very popular book. It contains lots of well illustrated construction projects for vertical, long wire, and HF/VHF beam antennas. But, you'll also get information not usually found in antenna books. There is an honest get information not usually found in antenna books. There is an honest indigenent of antenna gain figures, information on the best and worst antenna locations and heights, a long look at the quad vs. the yagi antenna, information on baluns and how to use them, and some new information on the increasingly popular Sloper and Delta Loop antennas. The text is based on proven data plus practical, on-the-air experience. We don't expect you'll agree with everything Orr and Cowan have to say, but we are convinced that The Radio Amateur Antenna Handbook will make a valuable and often consulted addition to any Ham's library. 190 pages. ©1978. □ RP-AH
Softh

Softbound \$6.95

ALL ABOUT CUBICAL QUAD ANTENNAS

The cubical quad antenna is considered by many to be the best OX antenna because of its simple, lightweight design and high performance. In Bill orn's latest edition of this well known book, you'll find quad designs for everything from the single element to the multi-element monster quad, plus a new, higher gain expanded quad (X-Q) design. There's a wealth of sup-blementary data on construction, feeding, tuning, and mounting quad antennas. It's the most comprehensive single edition on the cubical quad available, 112 pages. ©1977.

□RP-CQ

Softbound \$4.75

SIMPLE LOW-COST WIRE ANTENNAS

earn how to build simple, economical wire antennas. Even if you don't know a feedline from a feed-through, W6SAI will get you on the air with an iffective low-cost wire antenna. And, apartment dwellers take note! Fool rour landlord and your neighbors with some of the "invisible" ' antennas ound here. For the old-timer as well as the beginner, it's a clearly written, well diagramed, and even humorous antenna book. 192 pages. ©1972. ∃RP-WA

After July 15 \$6.95

Softbound \$5.95

BEAM ANTENNA HANDBOOK

Here's recommended reading for anyone thinking about putting up a yagi beam this year. It answers a lot of commonly asked questions like: What is the best element spacing? Can different yagi antennas be stacked without osing performance? On monoband beams outperform tribanders? Lots of construction projects, diagrams, and photos make reading a pleasurable and informative experience, 198 pages, @1977.

□RP-BA

After July 15 \$5.95

Softbound \$4.95

THE WORKS. ALL FOUR BOOKS **\$22.60 VALUE** — JUST \$18.95

RP-OL

FOUR BOOKS \$18.95

AMECO AMATEUR LICENSE GUIDES by Martin Schwartz, W20SH

Each of these useful books contains a sample FCC- type examination, plus the FCC study questions along with easy-to-understand answers. The questions are grouped according to subject for easier study.

□16-01 Advanced Class ©1979 (revised) \$1.75 □17-01 Extra Class ©1979 (revised) \$1.75

□7-01 Novice Class License Guide — 32 pages ©1979 □12-01 General Class License Quide — 64 pages ©1979

\$1.25 \$1.75



IN A HURRY? **ORDER TOLL FREE** 1-800-258-5353

TUNE IN THE WORLD WITH HAM RADIO by ARRL staff

Learn what Amateur Radio is, how to pass your Novice exam and how to talk to other hams in the U.S. and around the world. Tune in the World with Ham Radie gives an exciting overview of ham radio highlighting various tacets of this great hobby. In addition, it has everything you need to pass the Novice exam — from a plain talk, basic radio electronics manual and study guide to a Morse Code cassette instruction course — here in one package. Tens of thousands of hams have started with this package. □AR-HR Complete package \$7.00

includes booklet, study quide, and cassette tape.

RSGB AMATEUR RADIO OPERATING MANUAL Edited by R. J. Eckersley

Compiled by the RSGB, this exciting new book covers just about every facet of Amateur Radio. Starting with a precise description of the Amateur Service worldwide, the Amateur Radio Operating Manual leads the Amateur through the steps to setting up a station correctly, how to operate properly, DX. contests, satellites, RTTY and Slow Scan Television. You also get 5 big appendixes jam-packed with more information; callsigns in use, maps, OXCC country list, time zones and international callsign assignments. 190

□RS-OM

Softbound \$9 95

\$2.00

\$3.00

GOING SAILING WITH AMATEUR RADIO

Are you into sailing? Then you need Going Sailing - an extremely helpful book, especially for the boating and yachting enthusiast who wants to incorporate Amateur Radio in his ship's gear. Whether it is just for fun or safety measures, bringing Amateur Radio aboard makes a lot of sense, Next time you're headed for sea, take Amateur Radio and a copy of this great new book for long-range radio communications, 64 pages. @1978.

☐ HR-GS Softbound \$3.95

GENERAL CLASS AMATEUR LICENSE STUDY GUIDE

by Phil Anderson, WEXI

This book was written in simple laymen's language with uncomplicated explanations and examples used to present electronic radio concepts and ideas. Throughout each chapter, questions and answers are used to strengthen your understanding of the terms and concepts presented. This book also covers several methods that can be used to improve code reception skills. The final chapter is a sample FCC exam which the author feels he would ask if he were to give the FCC exam. 160 pages. © 1979. □21617 Softbound \$6.50

ARRL Q & A SERIES

Each book is full of sample questions that cover just about every aspect of the FCC Amateur exam series. These handy study guides are a must for the soon-to-be or ready-to-upgrade Amateur. Convenient pocket size lets you take your study guide with you everywhere. Softbound.

☐AR-QA Novice ©1979

□ AR-TG Technician, General ©1979 \$2.50

☐ AR-AE Advanced, Extra ©1979



ail payment and order form to:

lam Radio's Bookstore

Greenville, NH 03048



RADIO OPERATOR'S LICENSE **0 & A MANUAL** 9th Edition

by Milton Kaufman

It's the very latest edition of the most comprehensive and up-to-date it's the very latest edition of the most comprehensive and up-to-date licensing manual available. Over a quarter of a million people have used Kaufman's book to get their Radiotelephone licenses. This 646 page all-in-one volume contains detailed study information for all commercial radiotelephone licenses from 3rd to 1st class including broadcast and radar endorsements. The question and answer format follows the FCC study guide. Full explanations of study material make sure you learn and understand, not just memorize. Simulated exams are also included Undoubtedly this is the best study guide available for each commercial

□ HA-01

Softbound \$8.95

ANTENNAS

by John D. Kraus, PhD., W8JK

This book by W&JK has been a classic in the field of antenna design and engineering since publication in 1950. Originally written as a college engineering text, it is a mathematical and physical explanation of how various antennas work. A must for any serious antenna experimenter. 543 pages. @1950.

□MH-35410

Hardbound \$32.95

AMATEUR ANTENNA TESTS and MEASUREMENTS

by Harry D. Hooton, W6TYH

Discover what happens to your signal once it leaves the transmitter. W6TYH wrote this book to be the most complete manual on Amateur antenna tests and measurements available. Hooton goes into antenna theory, but his primary emphasis is on practical application as experienced by himself and other hams. He describes antenna measurements you can make with home made test gear and little math to insure the proper operation of your antenna. Complete details for the construction of test gear is provided. Many tables and charts are also included. If you like building your own antennas (and what ham doesn't?) you'll find Amateur Antenna Tests and Measurements a valuable addition to your library, 192 pages. ©1977. **□21466**

Softbound \$8.95

73 DIPOLE and LONG WIRE ANTENNAS by Edward M. Noll, W3FQJ

With a length of wire and some feedline, you can construct a number of very effective antennas. The author describes 73 of them including the popular dipole inverted vee and longwire antennas, as well as vee-beams and rhombics. Included are appendices covering the use of the antenna noise bridge, using the SWR meter, and antenna luners. A great companion to the author's vertical, beam, and triangle antenna book. 160 pages. @1976.

□24006

Softbound \$5.50

80 METER DXING

by John Devolders, ON4UN

Going for 5 Band DXCC or just looking for a new DX challenge? This is positively the last word on working 80 meter DX. The author combines his many years of 80 meter operating experience with that of others to produce chapters on propagation, antenna systems, station equipment and international operating practices peculiar to 80 — all in a handy scrapbook format. What are the best times to be on? What's the best antenna? You'll find answers to these and many more 80 meter questions. 80 pages. @1978.

□HR-80M

Softbound \$4.50

REFERENCE DATA FOR RADIO ENGINEERS (6th Edition)

A must for any serious Amateur. In 45 chapters it covers not only every area of basic radio theory, but also goes into such modern areas as micro-miniature electronics and space communications. Literally hundreds of charts, nomographs and lables round out what is probably the most complete reference of this type. Sales of over 350,000 testify to its wide acceptance. 1,196 pages. ©1975.

□21218

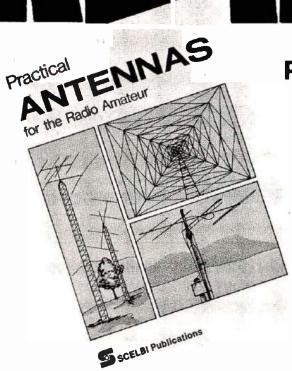
Hardbound \$30.00

Rest Bets

Prices subject to change without notice.

(OUU) JEZ-EZEZ

See Shall See Sh	Bookstore Greenville, NH 03048 CALL STATE ZIP STATE ZIP STATE ZIP STATE ZIP STATE ZIP STATE ZIP Ovve) Ovve) Ovve) Ovve) STATE ZIP STATE ZIP STATE ZIP Ovv. Price TOTAL	
--	--	--



Practical Antennas for the Radio Amateur

You've never seen an antenna book quite like this! It tells you how to choose, use and build your antenna system. Here's what you get: O How to build practical beams, quads and wire antennas O Computer-generated beam headings to every known country in the world O Charts and tables to eliminate tricky calculations O Practical ideas for the newcomer OSCAR antennas OComplete bibliography of magazine articles on antennas O Antenna safety O Trick antennas for portable work O Tips on how to keep your antenna up. Durable vinyl cover. Only \$9.95

Personal Information Management System

Keep an automatic log. Compare antenna performance. Catalog your parts and equipment. Keep a mailing list for your club. Plain-talk booklet tells how. Includes ready-to-use program for home computer systems. A bargain at just \$9.95.

Brand New Antenna Book!

New format . . . Big diagrams . . . Easy-to-read By well-known author, Robert Myers, W1XT

In a Hurry? Order Toll Free 1-800-258-5353


Ham Radio	's Bookstore	Greenville NH 03048
	Personal Information Ma	
LJ Introduction to Low	Resolution Graphics Calcu	liating with Basic
Name		
Street		
City	State Zip)
Please enclose proper a	mount for books plus \$1.00 st	nipping or credit

Introduction to Low Resolution **GRAPHICS**

Produce amazing computer graphics evan if you can't draw a straight line. Literally! Learn how to draw lines and shapes, make graphs, draw pictures and even do animation. All the simple secrets are contained in this brand new book. Only \$9.95.

Calculating with BASIC

Use a home computer to calculate voltage across a capacitor, find the value of inductance, determine the capacitance of parallel plates, compute the time to charge a capacitor and convert power, voltage and current to decibels. All the routines needed and more! Just \$7.95.



JUST GETTING STARTED?

do it right with

MADISON ELECTRONICS AND KENWOOD

The folks at Madison Electronics have long been happy to serve the newest members of the amateur community, and are proud to present these two "Getting started" packages. Pick the one that's right for you, and get started right.

STARTER PACKAGE 1



Here's your chance to start with one of the hottest new rigs around and receive a free accessory in the deal. The TS120S solid state tranceiver, featuring 80-10 meters, SSB and CW with VOX and IF shift. Small enough to go mobile! Top it with a free Palomar Keyer, and you're on your way.

TS-120S PALOMAR KEYER TOTAL \$699.00 our gift \$699.00

STARTER PACKAGE 2



You simply can't buy better reliability, performance and reputation than the 520 series from Kenwood, and the TS520 SE is no exception. This is a just plain good radio at a tremendous savings, when you consider the free CW filter (YK-88) and microphone (MC-50) too.

TS 520 SE MC-50 MIC YK-88 CW FILTER \$629.00 our gift

TOTAL

\$629.00

MADISOR

Electronics Supply Inc.

1508 McKinney . Houston, Texas 77002 . (713) 658-0268

STOP RESERVED

You may be losing up to half the available output from your vertical gain antenna because of RF spillover. The amazing AEA Isopole with unique decoupling design, virtually eliminates RF spillover and can help you multiply your power in all directions on the horizon relative to an ideal half-wave dipole, or end-fed non-decoupled "gain" antennas.

Get the Facts.

We'll send you a design for an RF spillover tester and a copy of our booklet: Facts about Proper VHF Vertical Antenna Design simply for contacting Advanced Electronic Applications, Inc., P.O. Box 2160, Lynnwood, WA 98036. Call 206/775-7373.

AEA Brings you the Breakthrough!



ANTENNA BOOKS by Bill Orr, W6SAI ALL ABOUT CUBICAL QUAD ANTENNAS

The cubical quad antenna is considered by many to be the best DX antenna because of its simple, lightweight design and high performance. In Bill Orr's latest edition of this well known book, you'll find quad designs for everything from the single element to the multi-element monster quad, plus a new, higher gain expanded quad (X-Q) design. There's a wealth of supplementary data on construction, feeding, tuning, and mounting quad antennas. It's the most comprehensive single edition on the cubical quad available. 112 pages.

□RP-CQ

Softbound \$4,75

THE RADIO AMATEUR ANTENNA HANDBOOK by William I. Orr, W6SAI and Stuart Cowan, W2LX

If you are pondering what new antennas to put up, we recommend you read this very popular book. It contains lots of well illustrated construction projects for vertical, long were, and HF/VHF beam antennas. But, you'll also get information not usually found in antenna books. There is an honest judgment of antenna gain figures, information on the best and worst antenna locations and heights, a long look at the quad vs. the yagi antenna, information on baluns and how to use them, and some new information on the increasingly popular Sloper and Delta Loop antennas. The text is based on proven data plus practical, on-the-air experience. We don't expect you'll agree with everything Orr and Cowan have to say, but we are convinced that The Radio Amateur Antenna Handbook will make a valuable and often consulted addition to any Ham's library, 190 pages. ©1978.

□RP-AH

Softbound \$6.95

BEAM ANTENNA HANDBOOK

Here's recommended reading for anyone thinking about putting up a yagi beam this year. It answers a lot of commonly asked questions like: What is the best element spacing? Can different yagi antennas be stacked without losing performance? Do monoband beams outperform tribanders? Lots of construction projects, diagrams, and photos make reading a pleasurable and informative experience. 198 pages. © 1977.

RP-BA Softbound \$4.95

Please add \$1.00 to cover shipping and handling.

HAM RADIO'S BOOKSTORE

GREENVILLE, N. H. 03048



Dear Horizons:

I enjoyed "Airborne Games" in March HRH. I've been a frustrated gamer for years — some of the fire has gone out, but could be rekindled over the air.

I did find one hitch in the article. I question the "largest and most popular" claim for SPI, but I'm like that. I lean toward Avalon Hill of Baltimore, as that is the company I first started into wargaming with.

The address in the article for Simulation Pub. Inc. was incorrect; they now reside at 257 Park Ave. South, New York 10010.

Avalon Hill (by the way, the oldest and with the broadest line) is at 4517 Harford Rd., Baltimore, Maryland 21214.

73 and happy hamming and gaming.

Bruce L. Werner, WB8TVD Big Rapids, Michigan

Dear Horizons:

A while back, I took the Winter, 1955, Callbook, and picked at random five calls from each district. I then checked in the 1980 Callbook and found out only thirteen calls out of the fifty were being used by the same Amateurs. Not a very good average.

Glen Winger, W9KXG (since 1932) Robinson, Illinois

Interesting — but there's no way of knowing how many have upgraded and obtained "better" calls, how many have moved to a new call area, and how many have dropped out of Amateur Radio.

Editor.

Dear Horizons:

I look forward to receiving Ham Radio Horizons each month. When I do, I usually read from the cover and work to the back. As I progressed through the March issue, I came across the article by N9AKT, "Understanding Keyers." I must say, for a newcomer who has not been associated with electronics very long, I found this article very enlightening and understandable. Bill Jones must be congratulated on his talent with the written word. His explanation of how keyers work was very easy for this ham to visualize. I certainly appreciate his help and your decision to publish the article. I hope he will be willing to author additional interesting works. I think possibly there are others, like myself, who will benefit from such an effort.

> Bill Rhoades, WB7RTN Lynnwood, Washington

Dear Horizons:

I first read Ham Radio Horizons back in March of 1977, your first issue, after borrowing a friend's magazine.

At the time, I wasn't a ham, but after reading Bob Locher's article, "The Far Horizon, An Evening of DX," I was off to get my ticket.

Now a General, I owe my hobby to your magazine and to Bob Locher and his very fascinating evening of DX. Thanks Bob. I hope you continue the good work. Please, Horizons, have more of Bob's writing. Thanks.

Ron Sauer, WD8TAI

Dear Horizons:

Congratulations on WB2IBE's article on Airborne Games. Wish I'd thought of it. We played checkers and chess on six meters in Syracuse, New York, when I was W2SPJ, around 1955 or 1956. Although John gives nice tribute to checkers in several spots in his article, I'll have to take him to task for repeating the popular misconception that checkers has less "prestige" than chess and that it is not as "complex." Wrong! Also, checkers has its own notation starting with square one in the upper left-hand corner, progressing to square 32 in the

lower right! Check any dime-store board. All texts on checkers use this, and only this, notation. As a matter of fact, we used a modification of this for our chess games in those days! We added the unused squares and gave all squares a number. Many hams criticized us for playing games. (Well, a few did.)

Checkers is quite a game, and those who have mastered it are nationally famous or internationally so. Its history goes way back. I'm not a master, needless to say. But my late Uncle Larry modestly told me that he, and his dad — my grandfather — (who was a checkers editor in a Syracuse paper years ago), played "blindfolded" style while riding the streetcars in that city; they just imagined the board in their minds and called out the moves by board number. For any Syracuse-area readers, the family name is Crabtree.

Good "cross-board fireworks" to all fellow ham checker enthusiasts. I've been teaching checker clubs for eighteen years and it is a grand game. Good it see it advocated in print.

D. B. Smith, KG6JJN Agana, Guam

Dear Horizons:

Could you please list in your magazine a list of ham nets that you have information on. They could be listed by time (GMT), frequency, mode (a-m, SSB, CW) and/or region.

I am new to ham radio and would greatly appreciate this, and believe other hams would benefit also.

I live on a sail boat and am interested in Pacific Maritime-Mobile nets. Problem is, I don't know where to tune my radio!

I built my first radio (Heath HW-8) on my boat, and now own a Kenwood TS1205. Both function very well.

I really enjoy your magazine.

Rick Schreiber Dana Point, California

Your problem presents us with a problem, Rick. We just don't have that kind of information at our fingertips. There are thousands of nets, both formal and informal, and most of the net organizers don't keep publish-

ers up to date on what, where, and when.

You could write to ARRL, Communications Department, 225 Main St., Newington, CT 06111, and ask for their latest Net Directory. This booklet leans heavily toward formal, message-handling nets, but there are some of the less formal types listed. To find out what is going on, check into a nearby net that is listed, and start asking questions. Most regular net attendees know what is going on in their area, and would be happy to steer you to the right frequency.

Editor

Dear Horizons:

With the confidence gained from reading Janice Shillington's article "A Mode to Share," (February, 1980, Ham Radio Horizons), I volunteered to speak to my daughter's fourth-grade science class. I was surprised at how eagerly my offer was accepted; I was even more surprised at the enthusiasm and interest shown by all of the eighty-some students assembled.

The level of excitement grew as I tuned across 15 meters. I had hung a dipole from the suspended ceiling supports within the room. I think that the biggest hits were the QSL cards I passed around. Because the class had been studying electricity and light bulbs, I hooked up a 200-watt light-bulb as a dummy load. Observing that radio energy could light a lightbulb as well as communicate around the world was of considerable interest to the class as well.

As Janice indicated, it was a very rewarding experience for me. I wish to thank her for her inspiring article and you for printing it.

George Richards, WA9GUS Houston, Texas

Dear Horizons:

I was somewhat amused at the article by Bonnie Speer, WD5HAM, in the January issue of HRH. My situation is almost reversed: I am the ham trying to interest my husband in the hobby! I'm sure somewhere there must be other women Amateurs whose husbands are not hams, but I know that's not the usual case. I've

wanted to be a ham about as long as I knew they existed but never knew one personally so I could get on the "inside." Also I had absolutely no radio background. But, with the help of two Amateurs in Melbourse, Florida, I worked up to a Technician ticket last summer, and hopefully will pass the code for General this summer while I'm in the U.S.

HRH has been great in helping to fill in some gaps in areas I know very little about. The clear way you have of presenting technical things is a great service for those of us who are amateur Amateurs!

Ginny Witte, KA4CJA Caicara de Orinoco Edo Bolivar, Venezuela

Dear Horizons:

I can see I'm going to learn from your new features, and am sending an order for books to Ham Radio's Bookstore.

I was especially interested in the article "Playing Games Over The Air." Your thumbnail sketch (page 2) says "How about playing chess with a partner from France, Italy, or Russia?" I thought I heard someplace that Soviet hams were only allowed to discuss technical matters on the air.

I'm an expert-rated chessplayer and I'd like to join the action someday.

David Ames Boston, Massachusetts

Dear Horizons:

Hundreds of former Morse telegraphers are now also hams. The Morse Telegraph Club's quarterly newspaper, Dots and Dashes, lists these hams in every issue. Dues in the club are modest, \$3 a year.

If any of you hams who are former Morse telegraphers would like to join and get acquainted with other telegrapher-hams, we will be glad to make the necessary contacts if you can post a notice to this effect.

Many thanks and 73.

John B. Milgram, President New York Chapter Morse Telegraph Club 952 East 19th St. Brooklyn, New York 11230

Dear Horizons:

According to April, 1980, Q&A, page 38 (Legal or Not?), the question of calling CQ by a non-ham was answered "yes." But no word of caution about illegal third-party traffic was given. If a station from one of the many countries that doesn't allow third-party traffic with us answers a CQ from the non-ham third-party, then the law has been broken. Even if the non-ham does not respond to the DX, communications was established and third-party traffic resulted. Even though by accident, the traffic was illegal.

Mark Danner, KB4SC Rt. 3, Box 336A Rock Hill, South Carolina

Mark, I think you have developed the art of nit-picking to the highest degree ever, but just the same, I'll refrain from ever calling CQ again, because a non-ham bootlegger might answer me, thereby causing me to initiate illegal communications. I surely don't want to get a pink ticket because the wrong quy answered me! Editor

Dear Horizons:

The membership of the Bristol Amateur Radio Club wishes to express to you their appreciation of your magazine's support of our club's recent DXpedition to Goose Pimple Junction, Virginia, for Ground Hog's Day.


Your magazine was one of three publications to lend their support out of five contacted. Thanks to your efforts, our DXpedition was a success despite seven inches of snow and temperatures from 0° to 10°F. We logged over 200 contacts and look forward to being there again next Ground Hog's Day.

I'm sure our membership (over 60) will remember those who gave freely of their support when deciding where to spend their subscription money.

Gentlemen, thank you again for a job well done. Please feel free to call on our club if we may assist you in any way.

David A. Bernard, WA4DHG Secretary Bristol Amateur Radio Club Bristol, Tennessee

PRODUCT SHOWCASE



New High-Frequency Relay From Dow-Key



Dow-Key Division of Kilovac Corporation announces the availability of the Model 401-230832, single-pole. double-throw coaxial relay. The new relay is designed for excellent rf performance in microwave systems to 18 GHz and for operation in severe environments. The 401-230832 is a failsafe relay, remotely actuated by a 28-Vdc, 475-ohm coil with a maximum operate time of 20 ms at 20°C. A bal-

anced actuator mechanism provides very good tolerance to shock and vibration. Auxiliary contacts are provided for remote position-indicator circuits

The 401-230832 can carry 10 watts of rf power at 18 GHz with isolation greater than 60 dB, insertion loss less than -0.5 dB, and VSWR 1.5:1, maximum. At 1 GHz, VSWR is less than 1.05:1, isolation is greater than 80 dB, insertion loss is less than 0.1 dB, and the maximum operating power is 75 W. At lower frequencies, the 401-230832 is an excellent choice for high isolation with low VSWR and insertion loss. The maximum power capacity of the relay is 200 watts up to 200 MHz. Typical applications include switching of antennas, components, receivers, and instruments in radar and communications.

Small quantities are available from stock. The price is \$140 each for quantities of 1-4 pieces. For complete information contact Jack Dysart. Product Line Supervisor, P.O. Box 4422, Santa Barbara, California 93103.

New 1980 kit Avionics Catalog from RST

Radio Systems Technology, pioneer designer and marketer of lowcost, high-technology, light-aircraft Avionics and test equipment kits, announces the availability of its new spring 1980 catalog.

The 16-page catalog contains a number of new products including: a UNICOM base station with sophisticated runway-light controller, an

Avionics textbook, and two inexpensive aircraft-band portable radios. RST's full kit-product line includes transceiver, audio panels, marker receivers, intercoms, test equipment, antennas, headsets, and miscellaneous equipment and supplies of interest to general aviation aircraft owners and pilots.

Copies of the catalog may be obtained free by writing: Radio Systems Technology, 10985-Q Grass Valley Avenue, Grass Valley, California 95945.

Confirmation Mailers

- 1. STAMP OR PRINT UR ADR, CALL, AND RPT WHERE * APPEARS
- 2. FILL IN OTHER STATION'S CALL, LOCATION, AND QSO INFO.
- 3. FOLD THIS FORM SO THAT OTHER STATION APPEARS AS ADDRESSEE
- 4 ENCLOSE UR OSL, POSTAGE, OR IRC'S IF NECESSARY
- 5 STAPLE OR TAPE BOTTOM OF THIS FORM CLOSED. RECEIVER
- 1 OPEN THIS ENVELOPE AT BOTTOM AND REMOVE ANY CONTENTS.
- 2. CHECK QSD INFORMATION CONTAINED FOR ACCURACY
- 3 FOLD AND REMAIL THIS OSL CARD TO SENDER, ONLY IF ALL OSO INFORMATION IS CORRECT ACCORDING TO UR LOG 73 AND TIXE

◆ FM ^厂	~ <u>`</u>	
h		
	70	_
	COPYRIGHT 1980 ROBERT P ZUTHAN, KRUJA	

Here's a neat package that will help you get a return QSL (confirmation of QSO) from those overburdened contest stations or DX operators.

Called Confirmation Mailers (CMs), the mailer is a double postal card, printed on both sides, and arranged so that you (the sender) can fill in the information needed to confirm a contact, from both your station and the guy at the other end. All the recipient needs to do is confirm that the QSO information is correct (date, time, band, report, etc.), and mail half of the card back to you.

The double card can be folded and taped or stapled so you can enclose return postage stamps or IRCs to further induce the other station to confirm the contact.

CMs are priced at \$5.50 for 30, and are available from Robert Zittnan, K9UJA, P.O. Box 94973, Schaumburg, Illinois 60193.



Larsen Improved Magnetic Mount

Larsen Electronics, Inc., of Vancouver, Washington has improved their Magnetic Mount design to give it even stronger holding power and reduce even further the chance of scratching the vehicle finish.

Larsen's super-strength magnetic assembly has been engineered to closer tolerances for more holding power per square inch. Every magnetic mount leaves the Larsen factory fully "charged" to maximum flux density.

In addition, the Larsen Magnetic Mount has a new boot of resilient Nordel that will not crack or harden, even with long-term exposure to weather and sunlight. This rubber-like boot also minimizes the possibility of scratching the finish of the vehicle to which it is attached.

Also, the capacitive coupling shield on the underside of the mount has been beefed up to make it less subject to accidental puncture.

For more information, write Larsen Electronics, Inc., P.O. Box 1686, Vancouver, Washington 98668.

IC-2A Hand-Held 2-Meter Rig

Icom is proud and excited to announce the availability of their compact 800-channel IC-21 hand-held rig.

The IC-2A will be marketed in three basic packages:

IC-2A with alkaline battery pack;

IC-2A with NiCd pack and wall charger;


IC-2A with NiCd pack, wall charger, and built-in tone pad.

The NiCd pack (IC-BP3) and Charger (BC-25UO) is available separately. The Alkaline Pack (IC-BP4) without batteries is also available. The tone pad is a user-installable, plug-in option. Price and availability of additional options, including speaker-mic, drop-in desk charger, and leather case will be announced shortly. All IC-2As are supplied with a flexible rubber antenna and a belt clip.

We are sure that the IC-2A, with its extremely compact size, unique slipon battery pack, and its easy-tounderstand operational features, at a price significantly below that of any others in the industry, will be a most popular item.

In addition, the IC-502A is now available. Similar to the IC-502, it incorporates a fine-tuning control to provide excellent band spread in an economical 6-meter portable rig. See your nearby Icom dealer, or write Icom America, Inc., 2112 116th Ave. N.E., Bellevue, Washington 98004.





Cavity Filter

The model ACF400-512VD is an adjustable cavity filter designed for receive applications in the 400-512 MHz range. Typical insertion loss and 1-dB-bandwidth are 0.2 dB and 8 MHz, respectively. Return loss is 30 dB (1.07 VSWR). Capacitive coupling is used to provide excellent lowfrequency rejection, with typical attenuation values as follows: at 300 MHz, 40 dB; at 200 MHz, 50 dB; at 100 MHz, 75 dB.

The unit is constructed from heavywall copper tubing with all surfaces silver plated to ensure deteriorationfree performance. External surfaces are finished in grey enamel. Dimensions, excluding tuning screw, are $3-1/8 \times 3-3/16 \times 5$ inches (8 × 8 × 12.7 cm) BNC connectors are standard. Other connectors or connector combinations are available. Price is \$49.95, and delivery is from stock. For more information contact: Advanced Receiver Research, Box 1242. Burlington, Connecticut 06013.


NASA Innovation Saves Energy

A new space-age device invented by NASA, and the winner of last year's "Industrial Research Award." has become a booming business for the few small companies who undertook the manufacturing of it last year. The electronic device, called a "Power Factor Converter," is simply plugged into a standard 115-volt re-

ceptacle, and it is ready to reduce the power consumption of refrigerators, typewriters, air conditioners, washing machines, or any other device which uses a 115-volt electric motor. Up to a 50 per cent savings is possible with no effect on the power output.

The unit is inexpensive (under \$30.00) and handles up to 1 horsepower ac motors. For details write to Kinco, 955 N. Lively Boulevard, Wood Dale, Illinois 60191 or call (312) 860-6800.





ONLY BOOK!

US or DX Listings

Here they are! The latest editions. Worldfamous Radio Amateur Callbooks, the most respected and complete listing of radio amateurs. Lists calls, license classes, address information. Loaded with special features such as call changes, prefixes of the world, standard time charts, world-wide QSL bureaus and more. The new 1980 Radio Amateur Callbooks are available now. The U.S. Edition features over 400,000 listings, over 120,000 changes from last year. The Foreign Edition, over 315,000 listings, over 90,000 call changes. Place your order now.

	Each	Shipping	Total
□ US Callbook	\$18.95	\$1.75	\$18.70
☐ Foreign Callbook	\$15.95	\$1.75	\$17.70
Order both books at the	same time for	\$34.65, inc	ludes

Order from your favorite electronics dealer or direct from the publisher. All direct orders add \$1.75 for shipping. Illinois residents add 5% Sales Tax.




SPECIAL LIMITED OFFER! **Amateur Radio Emblem Patch** only \$2.50 postpaid

Pegasus on blue field, red lettering, 3" wide x 3" high. Great on jackets and caps. Sorry, no call letters. **ORDER TODAY!**



ANTENNA MART



ANTENNA SWITCHING ALLOWS YOUR FEEDLINE TO WORK FIVE TIMES HARDER

Antenna Mart's Model 50 allows instant switch selection of up to five antennas with a single feedline and a control cable between the operating position and the remote switch location. Eliminate the tangle of feedlines and manual switches usually associated with multiple antennas. Antenna Mart's Model 50 has a 3KW power rating, high-speed low-loss operation, rugged weather-proof construction and LED indication of antenna in use. Order factory-direct or write for complete information on our line of available models.

ANTENNA MART

MODEL 50 Remote Antenna Switch \$150.00 + \$3.00 shipping

P.O. BOX 1010 ISU Station AMES, IOWA 50010 (515) 292-7114





Featuring Yaesu, Icom, Drake, Ten-Tec, Swan, DenTron, Midland, KDK, MFJ, Microwave Module, Tempo, Astron, KLM, Hy-Gain, Mosley, Larsen, Cushcraft, Hustler, Mini Products, Bird, DSI, Mirage, Vibroplex, Bencher, Info-Tech, Universal Towers, Callbook, ARRL, Astatic, Shure. We service everything we sell! Write or call for quote. You Won't be Disappointed. We are just a few minutes off the NYS Thruway (I-90) Exit 32

ONEIDA COUNTY AIRPORT TERMINAL BUILDING ORISKANY, NEW YORK 13424

Bob

Call Toll Free: 1-800-448-7914 New York State Residents Call: 315-337-2622 or 315-337-0203



THS 2-Meter Amplifier

A new, solid-state vhf power amplifier covering the 2-meter band is being offered by THS Electronics. The amplifier, which may be used in fixed or mobile service, is particularly intended for the vhfer who has a lowpower hand-held or similar portable rig that needs a pair of "shoes" to facilitate repeater operation from greater-than-usual distances, or must operate direct over poor terrain. The PA1-10, as it is called, accepts inputs of up to 3 watts, and provides a power gain of 10 dB, plus or minus 1 dB. The dc input voltage required is nominally 12-14 volts, negative ground, at a current of 2 amperes. Insertion loss (on receive) is less than 1 dB. duty cycle is 50% (Class-C operation) and the size is $5 \times 3 \times 2^{1/4}$ inches (12 × $7.6 \times 5.7 \, \text{cm}$).

T-R switching is accomplished by diodes and quarter-wave stubs which are ac-coupled to ground. The amplifier is factory-tuned for the 144-148 MHz Amateur band, plus or minus 1 MHz for CAP or MARS operation. Rugged, balanced-emitter power transistors ensure long life and high-SWR protection. The price is \$79.95 net. More information may be obtained from your dealer, or direct from THS Electronics, Route 1, Box 195, Greene, New York 13778. Tell them you saw it in Ham Radio Horizons.



Alliance HD-73 Heavy-**Duty Rotator For 1980**

The new Alliance HD-73 heavyduty rotator, combining wind and ice resistant features plus two-speed rotational control never before incorporated into a unit of its size and performance, features an improved meter with greater degree increments and numbers.

The new meter, a taut-band D-Arsonval type, is calibrated in 5° instead of 10° increments as with previous models, and features more numbers for even more sensitive fine-tuning. In the 1980 model, the control unit's silver bezel has been replaced with a black one to reduce reflection. The meter also is calibrated in bold S-W-N-E-S as well as degree-graduated scale for full 360° position recording.

Designed especially for the serious amateur who wishes to increase his capability with either in-tower or mast mounting option, the HD-73 features a unique, dual-speed control providing a one-minute-per-revolution speed for rotating over an extended arc, and slower speed permitting pinpoint fine adjustments for the best signal on receiving and transmitting.

Improved automatic brake action not only simplifies positioning, but reduces risk of antenna damage by sudden stops that impose high inertia stresses on antenna, tower, and rotator.

Designed to operate antennas with a maximum of 10.7 square ft. of load capacity, mast mounted, the HD-73 develops a wind load bending moment of 10,000 in. lbs., capable of withstanding the prevailing wind conditions. Icing, another weather nemesis for rotators, is overcome by a starting torque of 400 in. lbs., made possible by the heaviest steel, hardenedpitch gear teeth of any rotator in its size and price range. Consistently high performance of the unit in allweather conditions is enhanced with a lifetime, factory-installed lubricant that withstands temperature ranges of 120° to -20°F.

Of heavy duty aluminum cast construction and weighing only 9-1/8 lbs. with one set of brackets, the HD-73 rotator nonetheless provides a remarkably high vertical balanced weight capacity of 1,000 lbs., due to two full raceways of hardened ball bearings. A unique support bracket design permits a centering procedure for in-tower application without shims or difficult trial and error adjustments. Ease of installation is enhanced by a base design that permits easy fourbolt, in-tower mounting without spacers. For more information, write Alliance Manufacturing Co., Alliance, Ohio, 44601, or see your nearby dealer.



Model D70 **MORSE TUTOR**

- Produces random five character groups: all letters, all figures, or mixed.
- Calibrated variable speed (6½ to 37 words seconds) between letters for optimum learning efficiency.
- a Internal inurispositor, plus personal earpiece for private listening. And pocket
- Battery operated therefore always ready for use. Current drain is very low for long battery life.
- · Eleven IC, CMOS circuit for long internal battery life.
- · Built in tone oscillator for sending practice (key required.

159.95 Including Pre-Paid Shipping & Full Insurance Dealer Inquiries Invited

Made in England • 90 Day Warranty
Vise Mestercharge Accepted (Exclusive Importors of DATONG FL-1's)



Roy 82 Birmingham, Michigan 48012 Telephone 313/844-5698



A FLEA GROWS IN HAMERICA! YES, A NATIONAL MARKET PLACE FOR DEALINGS IN USED GEAR.

1879 POST RD., P.O. BOX 66, SOUTHPORT, CT 06490

NGM eaches Buyers with Owners of upod opigment. Perfectly! Register gaser you want its cell or tay, assimally, for only \$3.73. At least once a week, Holds emparate Buyer specifications to all available deplacement registant by Owners. For each perfect match, HGM writes Buyers the perficulties about the gear. Buyers centact

HORE GUARANTEE: Just \$3.78 per registration (a "self" or a "fluy"), and your Registration remains active for 17 enloue variotings or 17 inomits. No HGM commissions! We cannot warrant one purarantee any equipment found through HGM sloce everything is between General and Buyers. But we de guarantee unique matchings and 17 matchings or mentils. A fabulous service for the ameliour service!

REGISTER NOW Use this form or facelooke and enclose the \$3.73 has for each Registration, OWNERS: Describe unit by Type, Brand, and Model, Indicate succi Sell Price and purchase data. BUYERS have two choices. Choice #1: Type of Gear, Indicate Type and one Price Range Example Transceiver, \$700-899. Choice #2: Specific Uelt, regardless of price Indicate specific Brand and Model you went. Example: Transceiver, Ten-Toc, Contury 21.

YES, hampeermark, I need your help! I understand your Guarantee, and I'm OWNER BUYER PRICE RANGES SELL PRICE TYPE OF GEAR 40 -100 199 KEWIR SCOPE FTO 8. GEAR YEAR 200 - 299 300 - 399 RRAND NAME 525 · 699 700 · 699 MODEL NUMBER PURCHASED 900 - 1089 NEW/USED 1400 AND UP TELEPHONE ADDRESS CITY STATE hamgearmart 1879 Post Road, P.O. Box 66 Southport, Connecticut 06490

ORP Transceiver from Tedco

Here's a ORP transceiver that has been value engineered to cut out the "frills," but still provide you with good, old-fashioned operating capability on the 80-meter band. This compact battery-operated rig is not intended to be a multi-band or multimode transceiver. Instead, it has been designed and fabricated (it's not a kit) with the ham in mind. The Mark I version covers 3685 to 3755 kHz for General and Novice use, while the Mark II covers 3500 to 3600 kHz for Extra Class Amateurs. CW operation at 1/2-watt output is VFO controlled, and there is a separate receiver-tuning feature to help avoid QRM. The rf output impedance is adjustable to match most of the popular antenna feed systems, including 50-100 ohm balanced or unbalanced line.

The low-distortion sidetone output also permits the unit to be used as a code-practice oscillator. The receiver portion features direct conversion, but employs an rf amplifier and a sharp audio filter for sensitivity and selectivity. Long-lived operation is obtained with 9 built-in 1.5-volt carbon-zinc D cells. Packaged in a $9 \times 5 \times 8$ inch cabinet, the transceiver is intended for use with (optional) earphones. An instruction manual is included. All you need to go on the air are batteries, key, antenna, 8-ohm phones, and a dc voltmeter (used to tune the rig to your antenna). Priced at only \$79.95, with a 30-day money-back guarantee, this transceiver is available from Tedco, 9 Canonicus Avenue, Newport, Rhode Island 02840.



RATES Regular classified is available to commercial advertisers at 50¢ per word; and to non-commercial advertisers at 15¢ per word. Display classified (1 inch deep x 214 inches wide) is \$65, or at the 12x rate is \$50. All Ad Scan payable in advance. No cash discounts or agency commissions allowed.

HAMFESTS Sponsored by non-profit organizations receive one free regular classified ad (subject to our editing). Repeat insertions of hamfest ads pay the standard rate.

COPY No special layout or arrangements available. Material should be typewritten or clearly printed (not all capitals) and must include full name and address. We reserve the right to reject unsuitable copy. HORIZONS cannot check each advertiser and thus cannot be held responsible for claims made. Liability for correctness of material limited to corrected ad in next available issue.

DEADLINE 15th of third preceding month.

SEND MATERIAL TO: Ad Scan, Ham Radio Horizons, Greenville, N. H. 03048.

HAMS: Try the new Ad Scan! Non-commercial ads only 15¢ per word. Commercial ads, as before, are 50¢ per word. Payment with ad, please.

HYPNOSIS TAPES can increase your proficienry. Choose one of the following tapes to aid in your program. Tape #3: Learning The Code; Tape #4: Breaking The Speed Barrier; Tape #7: Electronic Theory. Send \$10.95 for each tape to: John Wolf Self Hypnosis Center, P.O. Box 497, Hayden, Idaho 83835.

HAM RADIO REPAIR, alignment. Hassie-free from anywhere via UPS. Expert, prompt, reasonable. Modern lab. "Grid" Gridley, W4GJO, Route 2, Box 138B, Rising Fawn, GA 30738.

QSLs — Clean, distinctive designs — raised printing, design flexibility — samples 50 cents (refundable) — K3QK, 191 Irwin, Pittsburgh, PA

VERTICAL USERS: Hustler endorses it! Morgain, Cushcraft, Palomar bought it! "Most interesting... very well put together..." says Ham Radio Publishing Group. 21 nationwide dealers are advertising it! What is it? Send 15¢ stamp for details about "The Comparison of Relative Performance of Commercial Trap Vertical installations Under Less than Ideal Geographic Conditions." Danrick Enterprises, Dept. 10H, 213 Davton Ave. Clifton N.I. (1701). 213 Dayton Ave., Clifton, N.J. 07011.

TERRIFIC SWAP ADSI 24 issues, plus free ad, \$6. (Sample Copy \$1). "Electronics Trader" (HH), Folly Beach, SC 29439.

YAESU FT-207R OWNERS: We have an automatic scan module for your rig. 15 minutes to install; scan restarts when carrier drops off; busy switch controls automatic scan on-off; includes module and instructions. Model AS-1. Send \$25 to Engineering Consulting Services, P.O. Box 94355, Richmond, B.C., V8Y2A8 Canada.

TO SELL: Mirage B1016 2 meter linear amplifier with pre-amp, like new - \$195. Yorx AM-FM stereo 8-track, good condition, \$75. Radio Shack variable DC supply, good condition, \$15. ADC equalizer, new condition, \$55. Yaesu CPU-2500R 2 meter mobile, like new - \$300. Optex photostat machine, \$100. Mitchell Rakoff, 6433 98th St., Rego Park, NY 11374. Phone: (212) 830-0097.

HAMS FOR CHRIST — Reach other Hams with a Gospel Tract sure to please. Clyde Stanfield, WA6HEG, 1245 Sandra Ct., Upland, Calif. 91786.

EARN CODE THE EASY WEPHA WAY! Former USAF Code Champ gives unique, simple system allowing all ages to learn quickly. Booklet, \$3.00 ppd. Free information with each order offering discounts on Giobalman hand keys, code practice oscillators, electronic keyers. Will correspond with booklet purchasers. Global America, P.O. Box 246H, El Toro, California 92630.

DISTINCTIVE QSL's — Largest selection, lowest prices, top quality photo and completely customized cards. Make your QSL's truly unique at the same cost as a standard card, and get a better return rate! Free samples, catalogue. Stamps appreciated. Stu, K2RPZ, Box 412, Rocky Point, NY 11778, (516) 744-6260.

"CADILLAC" of QSL's — FAST 100/\$9.95 — Our Design. Send \$1.00 for samples — Refundable. MAC's SHACK, P.O. Box 43175, Seven Points, Texas 75143

QSLs & RUBBER STAMPS -- All Top Quality Merchandisel QSLs: Glossy Inks and Cardstock. Rubber Stamps: Report Forms, Call Letter, Address. Card Samples and Stamp Information 50c. Ebbert Graphics 5H, Box 70, Westerville, Ohio 43081.

ICOM INTERNATIONAL USER'S CLUB — Details S.A.S.E. N8RT, Pohorence, 9600 Kickapoo Pass, Streetsboro, Ohio 44240.

MOBILE HF ANTENNA 3.2 — 30 MHz inclusive, 750 watts PEP, center loaded, tuned from the base, eliminating coil changing or removing from mount. Less than 1.5 to 1 VSWR thru entire coverage. 129.95 ea. plus shipping. Contact your local dealer, if none in your area order direct. Anteck, Inc., Route One, Hansen, Idaho 83334. (208) 423-4100. Master Chg. and VISA accepted. Dealer and factory rep. inputted in the process of the contact of the c Dealer and factory rep. inquiries invited.

QSLs SECOND TO NONE. Same day service. Samples 50 cents. Include your call for free decal. Ray, K7HLR, Box 331, Clearfield, UT

CODE act you stumped?

RELAX and worry not! Learn international Morse Code the EASY, Rus Farnsworth way. No books, no gimmicks, just listen & learn. Using the word method, based on modern psychological techniques, you can zoom past 13 w.p.m. in less than half the time! Available in cassettes @ \$10.95 and LP records at \$9.95 - you get over two hours of instruction!

EPSILON RECORDS P.O. Box 626 San Jacinto, CA 92383

SCANNERS, CRYSTALS at low Wholesale Prices! Wholesale to Everybody! Prompt Serv-ice! Send stamped envelope! Alfords, Box 339-A1, Middlesex, N.C. 27557.

THE MOR-GAIN HD DIPOLES are the most advanced, highest performance multi-band HF dipole antennas available. Patented design provides length one-half of conventional dipoles. 50 ohm feed on all bands, no tuner or balun re-quired. Can be installed as inverted VEE. Thousands in use worldwide. 22 models available including two models engineered for opable including two models engineered for optimum performance for the novice bands. The Mor-Gain HD dipoles N/T series are the only commercial antennas specifically designed to meet the operational requirements of the novice license. Our 1-year warranty is backed by nearly 20 years of HD dipole production experience. Write or call today for our 5-page brochure. (913) 682-3142. Mor-Gain, P.O. Box 329N, Leavenworth KS 66048. worth, KS 66048.

NEW, Exciting Amateur Operators' Picture Year-book, sponsored by the First United Pentecostal Church, Inc. Send call sign, address, photo, and \$20 to Lee Kent, WD@FFZ, P.O. Box 236, Malden, MO 63863, You will receive one copy of the book for each \$20. Tell everyone.

MAGAZINE SAMPLES! For a free list of over 135 magazines offering a sample copy, send a stamped, addressed envelope to: Publishers Exchange, P.O. Box 1368, Dept. 26A, Plainfield, NJ

MOBILE IGNITION SHIELDING provides more range with no noise. Bonding strap sale less than 50c each. Literature. Estes Engineering, 930 Marine Drive, Port Angeles, Wash. 98362.

QSL INSURANCE. No more QRL DX operators, managers, or bureaus. New product called "Confirmation Maller" is your best guarantee in Amateur Radio of receiving a fast direct reply. \$5.50 brings you 30 Policies! Bob Zittnan, K9UJA, P.O. Box 94973, Schaumburg, IL 60193.

QSLs with class! Unbeatable quality, reasonable price. Samples: 50¢ refundable, QSLs Unlimited, 1472 SW 13th Street, Boca Raton, FL

DX — YOU BET! The DX Bulletin — Best weekly DX Info in the world — send for FREE sample copy. The DX Bulletin, 306 Vernon Avenue, Vernon, Connecticut 06086.

STOP LOOKING for a good deal on amateur radio equipment — you've found it here — at your amateur radio headquarters in the heart of the Midwest. Now more than ever where you buy is as important as what you buy! We are factory-authorized dealers for Kenwood, Drake, Yaesu, Collins, Wilson, Ten-Tec, Atlas, ICOM, DenTron, MFJ, Tempo, Regency, Hy-Gain, Mosley, Alpha, Cushcraft, Swan and many more. Write or call us today for our low quote and try our personal and friendly Hoosier service. HOOSIER ELECTRONICS, P.O. Box 2001, Terre Haute, Indiana 47802. (812) 238-1456.

ELECTRONIC BARGAINS, CLOSEOUTS, SUR-PLUS! Parts, equipment, stereo, industrial, educational. Amazing values! Fascinating items unavailable in stores or catalogs anywhere. Unusual FREE catalog. ETCO-059, Box 762, Plattsburgh, N.Y. 12901.

COMING EVENTS

RADIO EXPO "80" — Lake County Fair Grounds, Rt. 45 & 120. September 6 and 7, Advance tickets \$2.00, \$3.00 at gate. Write Radio Expo Tickets, P.O. Box 1532, Evanston, II, 60204. Exhibitor information call (312) BST-EXPO.

KENTUCKY -- Bluegrass A.R.S. hosts the Central Kentucky Bluegrass Hamfest, August 10, 1980, at the Fasig-Tipton Sales Paddock. Newton Pike, Lexington, Kentucky. Gates open 8 AM. Admission \$3 advance, \$3.50 at gate, includes parking. Prizes, forums, exhibits, fleamarket. Food service available. Talk-in 146.16/.76. Details from Edward Bono, WA4ONE, Bluegrass Hamfest, 2077 Dogwood Drive, Lexipotes Kentingky 40504. ington, Kentucky 40504.

NEW JERSEY — Gloucester County A.R.C. Hamfest, Sunday, August 24, 1980, 8 AM to 3 PM at Gloucester County College, Tanyard Road, Sewell. Tailgaters set up at 7 AM, Indoor and outdoor spaces available. Food and prizes. Tickets \$2 advance, \$2.50 at door. Dealers and tailgaters \$5. Talk-in on 146.52 simplex and 147.78/.18. Info and tickets: Bob Grimmer, KN2QWO, 229 William Avenue, Barrington, N.J. 08007.

PENNSYLVANIA — South Hills Brass Pounders and Modulators Hamfest, Sunday, August 3, 1980 on the South Campus of Allegheny Com-munity College, off Route 885 in West Mifflin Borough, south of Pittsburgh. Air-conditioned indoor facilities, outdoor flea market, dealers, forums, demonstration, food prizes. Doors open 11 AM. Talk-in 146.13/.73 and 146.52 simplex. For information contact Doug Wilson, WA3NZP, 186.000 and 146.000 wilson, WA3NZP, 185 Orchard Avenue, Ensworth, PA 15202.



Whether you're interested in Amateur Radio, Electronics, Radio Astronomy, Old-Time Radio, VHF, SSB or just novels that involve Amateur Radio - you'll find a large selection of these books and more! Vast inventory of over 200 titles. Send your name and address to:

HAM RADIO'S BOOKSTORE Greenville, NH 03048

We'll send you our most current book flyer and add your name to our bookstore list.

KLM KT-34XA Antenna


KLM Electronics' new KT-34XA Tribander delivers broadband coverage on 20, 15, and 10 meters at performance levels equal to or exceeding that of many stacked monoband systems. With reduced weight and windload, and tower and rotator requirements, overall system costs can be kept to a minimum with no sacrifice in performance.

KLM's field-proven, four-element KT-34 is the heart of the new "X" tribander. Doubling the boom length and adding one more tri-resonant element and one full-sized 10-meter element has increased the gain to 11-11.3 dBd on 10 meters, 9-9.5 dBd on 15 meters, and 8.5-9 dBd on 20. Two driven elements are used to make the KT-34XA unusually broadbanded (a concept applied to many KLM antennas). Gain is virtually flat across each band except for 10 meters which has been optimized for the DXer, 28-29 MHz.

The traps, coils, and capacitors of conventional tribanders have been discarded in favor of integral linear loading and Hi-Q air capacitors, all composed of aluminum tubing. These give the KT-34XA a conservative power-handling capability of 4 kW PEP, and a high level of operating efficiency. Linear loading also makes full quarter-wave elements possible on 10 and 15 meters, and brings 20 meters much closer to the desirable quarterwave than any conventional tribander.

Mechanically, the KT-34XA has been built to survive. All aluminum. including the boom, is tough, weatherresistant 6063-T832 alloy. All electrical hardware and guy cables are stainless steel. Virtually indestructible Lexan insulators, just like those used on KLM's linear loaded 40-meter "Big Sticker," are used for mounting the elements and insulating them from the boom. KLM's 3-60 MHz 4:1 ferrite balun is supplied with the KT-34XA for direct connection to any 50ohm coax feedline.

U.S. price of the KT-34XA is \$519.95. Special kits to upgrade the KT-34 are also available for \$159.95. For more information, contact KLM Electronics, 17025 Laurel Road, Morgan Hill, California 95037.





TO HELP YOU FIND YOUR LOCAL AMATEUR RADIO DEALER

Arizona

POWER COMMUNICATIONS CORP. 6012 N. 27th AVENUE PHOENIX, AZ 85017 602-242-6030 or 242-8990 Arizona's #1 "Ham" Store, Kenwood, Yaesu, Icom, and more,

California

JUN'S ELECTRONICS 11656 W. PICO BLVD. LOS ANGELES, CA 90064 213-477-1824 Trades 714-463-1886 San Diego The Home of the One Year Warranty - Parts at Cost - Full Service.

SHAVER RADIO, INC. 1378 S. BASCOM AVE. SAN JOSE, CA 95128 408-998-1103 Atlas, Kenwood, Yaesu, KDK, Icom, Tempo, Wilson, Ten-Tec, VHF Engineering.

TELE-COM 15460 UNION AVENUE SAN JOSE, CA 95124 408-377-4479

Connecticut

HATRY ELECTRONICS 500 LEDYARD ST. (SOUTH) HARTFORD, CT 06114 203-527-1881 Connecticut's Oldest Ham Radio Dealer.

THOMAS COMMUNICATIONS 95 KITTS LANE NEWINGTON, CT 06111 203-667-0811 Authorized dealer for Kenwood, Yaesu, Drake, Icom, etc. - CALL US.

Delaware

DELAWARE AMATEUR SUPPLY 71 MEADOW ROAD NEW CASTLE, DE 19720 302-328-7728 Icom, Ten-Tec, Swan, DenTron, Wilson, Tempo, KDK, and more. One mile off I-95, no sales tax.

Florida

AGL ELECTRONICS, INC. 1898 DREW STREET CLEARWATER, FL 33515 813-461-HAMS West Coast's Only Full Service Amateur Radio Store

AMATEUR RADIO CENTER, INC. 2805 N.E. 2ND AVENUE MIAMI, FL 33137 305-573-8383 The Place For Great Dependable Names in Ham Radio

RAY'S AMATEUR RADIO 1590 US HWY. 19 SOUTH CLEARWATER, FL 33516 813-535-1416 Sales and Service. Your Complete Amateur Radio Store.

SUNRISE AMATEUR RADIO 1351 STATE RD. 84 FT. LAUDERDALE, FL 33315 (305) 761-7676 "Best Prices in Country. Try Us - We'll prove it."

Illinois

AUREUS ELECTRONICS INC. 1415 N. EAGLE STREET NAPERVILLE, IL 60540 312-420-8629 "Amateur Excellence"

ERICKSON COMMUNICATIONS, INC. 5456 NORTH MILWAUKEE AVE. CHICAGO, IL 60630 312-631-5181 Outside Illinois 800-621-5802 Hours 9:30-5:30 Mon., Tues., Wed., Fri.: 9:30-9:00 Thurs.: 9:00-3:00 Sat.

KLAUS RADIO, INC. 8400 NO. PIONEER PARKWAY PEORIA, IL 61614 309-691-4840 Let Us Quote Your Amateur Needs.

Kansas

ASSOCIATED RADIO COMM 8012 CONSER OVERLAND PARK, KS 66204 913-381-5900 America's No. 1 Real Amateur Radio Store, Trade - Sell - Buy.

Maryland

THE COMM CENTER, INC. LAUREL PLAZA RT. 198 LAUREL, MD 20810 800-638-4486 Kenwood, Drake, Icom, Ten-Tec, Tempo, DenTron, Swan & Apple Computers.

Massachusetts

TEL-COM, INC. 675 GREAT RD., RT. 119 LITTLETON, MA 01460 617-486-3040 The Ham Store of New England You Can Rely On.

Minnesota

PAL ELECTRONICS INC. 3452 FREMONT AVE. NO. MINNEAPOLIS, MN 55412 612-521-4662 Midwest's Fastest Growing Ham Store, Where Service Counts.

New Hampshire

EVANS RADIO, INC. BOX 893, RT. 3A BOW JUNCTION CONCORD, NH 03301 603-224-9961 Icom, DenTron, Yaesu, Drake. We service what we sell.

New Jersey

RADIOS UNLIMITED P. O. BOX 347 1760 EASTON AVENUE SOMERSET, NJ 08873 201-469-4599 New Jersey's Fastest Growing Ham Store.



Continued

ROUTE ELECTRONICS 46 225 ROUTE 46 WEST TOTOWA, NJ 07512 201-256-8555 Drake, Swan, DenTron, Cushcraft, Hy-Gain, Hustler, Larsen and more.

WITTIE ELECTRONICS 384 LAKEVIEW AVE. CLIFTON, NJ 07011 201-772-2222 Same location for 62 years. Full-line authorized Drake dealer.

New Mexico

PECOS VALLEY AMATEUR RADIO SUPPLY

115 W. WALNUT STREET ROSWELL, NM 88201 505-623-7388 Your DX, Contest and Antenna Headquarters featuring A.E.A., Hy-Gain, Azden, Butternut, and Most Major Brands.

New York

GRAND CENTRAL RADIO 124 EAST 44 STREET NEW YORK, NY 10017 212-599-2630 Drake, Kenwood, Yaesu, Atlas, Ten-Tec, Midland, Hy-Gain, Mosley in stock.

HAM-BONE RADIO (Div. Stereo Repair Shop) 3206 ERIE BOULEVARD EAST. SYRACUSE, NY 13214 315-446-2266 We Deal, We Trade, We Discount, We Please! 2-Way Service Shop on Premises!

HARRISON RADIO CORP. 20 SMITH STREET FARMINGDALE, NY 11735 516-293-7990 "Ham Headquarters USA®" since 1925. Call toll free 800-645-9187.

RADIO WORLD **ONEIDA COUNTY AIRPORT** TERMINAL BLDG. ORISKANY, NY 13424 800-448-7914 315-337-2622 315-337-0203 Res. New & Used Ham Equipment, See Warren K2IXN or Bob WA2MSH

Ohio

UNIVERSAL AMATEUR RADIO, INC. 1280 AIDA DRIVE COLUMBUS (REYNOLDSBURG) OH 43068 614-866-4267 Complete Amateur Radio Sales and Service, All major brands - spacious store · near I-270.

Pennsylvania

HAMTRONICS, DIV. OF TREVOSE ELECT. 4033 BROWNSVILLE RD. TREVOSE, PA 19047 215-357-1400 Same Location for More Than 30 Years.

LARUE ELECTRONICS 1112 GRANDVIEW STREET SCRANTON, PENNSYLVANIA 18509 717-343-2124 ICOM, Bird, Cushcraft, CDE. Ham-Keys, VHF Engineering, Antenna Specialists.

SPECIALTY COMMUNICATIONS 2523 PEACH STREET ERIE, PA 16502 814-455-7674 Service, Parts, & Experience For Your Atlas Radio.

Dealers:

You should be here too! Contact HORIZONS today for complete details.

TOLL **800-258-5353**



STUDY AIDS

KANTRONICS THEORY CASSETTE

Here's a new, easy way to study theory for your Novice, General, Advanced or Extra class exam. Designed for folks on the run. All you have to do is drop in the cassette at home, work, or in the car and listen to an interview-style tape covering Novice, General, Advanced or Extra class theory. A great way to reinforce other study methods.

One tape \$4.95 Novice Class Theory Cassette

□KT-GT Two tapes \$8.95 General Class Theory Cassette

□KT-AT One tape \$4.95 Advanced Class Theory Cassette

One tape \$4.95 □KT-ET Extra Class Theory Cassette

> Please add \$1.00 to cover postage and handling.

Available from HAM RADIO'S BOOKSTORE GREENVILLE, NH 03048

NEWCOMER OR OLD PRO . . . ALPHA POWER IS YOUR KEY TO A BIG SIGNAL

ALPHA/VOMAX boost the "talk power" of any rig up to ten times or more. The new SBP-4 spilt band speech



system more effective than rt clipping — AND distortion is extremely low so your voice sounds natural. Under tough conditions VOMAX can help as much as most linears. Combine VOMAX with a good linear and WOW! It's simple to install and operate with any rig.



ALPHA 374A is a heavy-duty "rock crusher"
a full kilowat! (2+KW PEP), No Time
Limit, all band, NO TUNE UP desk top linear
amplifier. It's a no-compromise ALPHA with
a TWO YEAR FACTORY WARRANTY.

Other superb ALPHA s include the "Ultimate LINEAR" ALPHA 77Dx and the new ALPHA 78, which combines NO-TUNE-UP maximum legal power, No Time Limit, and high speed (vacuum relay) CW break-in. Call or write your dealer or ETO direct for illustrated literature on all ALPHA products.





July 26 thru August 8, 1980

Our 21st year of successful teaching

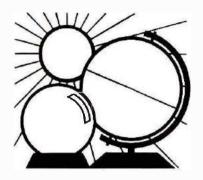
Boost your Ham Skills on the Blue Ridge "A Vacation with a Purpose"

Two weeks saturation learning program

- in Amateur Radio: · Novice to General
- · General or Technician to Advanced
- Advanced to Amateur Extra

Expert Instruction starting at your level. Code and Theory in depth along with Friendly Amateurs, Who Care About You.

C. L. PETERS, K4E Oak Hill Academy & Mouth of Wilson, V	Amateur Radio Session
Name	Call
Address	
City/State/Zip	



ORECASTER

Last-minute predictions

Ionospherically speaking, July is likely to be an uneventful month. There is the possibility of a minor disturbance on the 4th and 5th, another about the 10th, and an unsettled period of several days centered on about the 17th and again on the 28th. The unsettled periods are likely to render high-frequency communications erratic, but not impossible. The disturbed periods are likely to have a somewhat more severe, if shorter-lived effect. Perigee is on the 4th, and full moon on the 27th. A penumbral eclipse of the moon is expected on the 27th when the moon passes into part of the earth's shadow, but is not fully eclipsed.

Band-by-band forecast

Ten meters should provide excellent daytime propagation, particularly north-south path DX to South America, Africa, and Pacific areas. Expect conditions to peak during the afternoon hours. There will also be some good short-skip, and even Sporadic-E conditions on many days of the month, to distances of between 500 and 1500 miles (800-2400 km) or more

Fifteen meters will provide good worldwide DX during the daylight and early evening hours on most days of the month. You can expect conditions to peak during the late afternoon, and short-skip signals out to distances of between 500 and 2500 miles (800-4000 km) will be common into the evening hours.

Twenty meters will be open to some area of the world or another for the entire twenty-four hour period on most days of the month. The band

should peak in all directions just after local sunrise, and again toward the east and south during late evening hours. During the hours of darkness. the band will peak toward the west, in an arc from southwest through northwest, and will take in Pacific areas at this time. Short skip during the day will extend from about 350 to 2500 miles (560-4000 km), and during the darkness hours will extend from about 1000 to 2500 miles (1600-4000 km).

Forty meters can often provide good DX from sunset, through the hours of darkness, until just after sunrise, in spite of the atmospheric noise levels (static) mentioned earlier — provided you pick times when storm-related static is at a minimum, coinciding with favorable days for propagation. Not exactly like shooting fish in a barrel, but not bad. Short daytime skip out to about 750 miles (1200 km), and out to about 2500 miles (4000 km) at night will prevail.

Eighty meters can sometimes provide openings to DX areas during the hours of darkness and at sunrise, but signals will be weak and static will be strong. For these DX conditions, coastal stations often have a better chance of snagging rare ones than do stations in the center of large land masses. Daytime skip to 250 miles (400 km) will be limited by absorption levels, but at night you can work stations out to 2500 miles (4000 km).

One-sixty meters is not quite hopeless during the hours of darkness, but during the daytime, forget it! However, be advised that "DX" here means about 1000 miles (1600 km), and will be limited by static interference on many evenings.

HRH

	3 /	15	1	1	1	1	1		1	1	1	1	20	20	20	15	15	15		i	ŀ		1	15	15	NAGAL
	> ↓	15	15	15	15	15	20	20	40*	40*	40*	40*	20	20	20	1	1				i	15	15	15	15	NEM SEVEVED
ISA	NS.	15	15	15	15	20	20	20	20	20	40*	40*	40*	20	20	20	20	i		1		1	1	15	15	OCEANIA
N N	<i>ω</i> 	15	20	20	20	20	20	40*	40*	40*	20	20	20	1	ı	T	I	1	1		1	15	15	15	15	ADITORATMA
EASTERN USA	SS 🖊	10	20*	20*	20*	20	20	20	40*	40*	40*	20	20	20	15	20	15	15	15	10	10	15*	15*	15*	15*	CARIBBEAN
EAS	w †	1	40	40	40	1	20	20	20	20	20	1	1	ı	1	15	15	15	15	15	20	20	20	ı	T	S. AFRICA
	M.	20	20	20	40*	40*	40*	20	20	20	20	20	20	20	15	15	15	15	20	20	20	15	15	15	20	ENHOPE
	≥	15	15	1	1	20	20	20	١	1	1	1	20	20	20		1		1	15	15	15	I	ī	15	S. E. ASIA
	EDT	903	8	10:00	11:00	12:00	1.00	2.00	3.00	4:00	200	00.9	7.00	8:00	00.6	10:00	11:00	12.00	1:00	2:00	3-00	4:00	5:00	90.9	7:00	
	-	2	9	8	98	0	Q	0	00	0	0	0	0	0	00	8	8	8	8	0	0	0	0	0	0	
	СВТ	7:00	8:00	00.6	10:00	11:00	12:00	1 00	2.0	3.00	4 00	9.00	6 00	700	80	00 6	10.00	11 00	12 00	1:00	2:00	3:00	4:00	2:00	9:00	
	Ž /	1		15	15	15	1	1	1	1	1	53	* 40*	40*	20	20	20	20	20	1	1	1	1	1		NAGAL
	≥ ↓	15	15	15	15	15	15	20	20	20	40	*40*	* 40*	* 20	20	20	20	1		1	1		1	1	15	DNAJA35 WƏN
⋖	SW	15	15	15	15	, 15	, 15	د 20	20	20	20	40	40*	40*	20	20	20	20	20	1	1	1	15	15	15	OCEANIA ALIARITANA
MID USA	<i>ν</i> —	15	15	20	20	40*	40*	40*	20	20	20	20	1		1	1	1	1			1	-1	1	15	15	ADITORATMA
MID	S /	20	20	20*	20*	\$ú2	20	20	20	40*	40*	40*	20	20	20	20	20	15	15	15	15	10	10	2	2	S. AMERICA
	w T	1	1	1	1	1	40	20	20	20	1	ı		1		1	1	15	15	15	20	20	1	1	1	S. AFRICA
	Ä,	15	20	20	20	20	20	20	20		1	1	20	20	20		1	1		1			1	15	15	340AU3
	z 4	1	15	15	15	15	20	20	20	1	1	1	1	1	20	20	20	50	15	15	15	15			1	S. E. ASIA
	MDT	9:00	2:00	8:00	9:00	10:00	11:00	12:00	1.00	2.00	3:00	4.00	9.00	00:9	2.00	8:00	00-6	10.00	11.00	12.00	1:00	2:00	3:00	4:00	5:00	
	Ž/	15	5				1	20	20	20	20	20	20	20		1				2	5	2	2	2	ഹ	NAGAL
	≥ /	2	15 1	1	15 -	.5	- 1	20 2	20 2	20 2	20 2	+	40* 2	40* 2	20 -	20 -	20 -	20 -			-	-	1	-	5	NEW ZEALAND
SA	MS.	10 1	5*]	5* 1	5*	5 1	5 1	2	20 2	20 2	20 2	20 40	40* 4	40* 4	40* 2	40* 2	20 2	20 2	'	'	'	'	'		1	ALJARTZUA
WESTERN USA	<i>ω</i> •••	5 1	5 1	1	-1	0 1	0 1	0 1			_					,	- 2		'		<u> </u>	<u>'</u>	<u>'</u>		1	AUTORATICA
TER	S. —	5* 1	5 1	0 20	20 20	20 20	20 20	20 20	20 20	40* 20	40* 20	40* 20	- 40	- 40	- 40		1	1	-	10 [-	10 [0	5	5*	5 *د	S. AMERICA
NES	w †		_ 1	- 2	- 2	_ 2	- 2	20 2	20 2	20 40	- 4(4	<u>'</u>			20 -	20 -	20 -	- 5	5	2	-	1	-	1	S. AFRICA
_	M /	5	20 -	0	20 -	20 -	0	$\overline{}$	20 2			'		'	20 -	20 2	20 2	2	5 1	5 1	- 1	<u>'</u>	<u> </u>	5	2	EUROPE
	z 🗸		- 2	- 20	- 2	\vdash	5 20	5 20	- 2	0	0	0	0	0			-	5 1	5 1	5 1	- 2	5		-	-	S. E. ASIA
_		9:00	8	8	8:00	15	00:00	15	8	1:00	20	3:00	4:00	5:00	6:00	7:00 20	8:00	9:00	-	1		1:00	2:00	3:00	8.	
	PDT	S	9:00	7:00	60	9:00	10%	11:00	12:00	17	2:00	3.	2	ij	9	7	80	ò	10:00	11:00	12:00	-	2	8	*	1017
	GMT	0000	0100	0020	0300	0400	0200	0090	0020	0090	0080	1000	1100	1200	1300	1400	1500	1600	1700	1800	1900	2000	2100	9022	2300	
-								_																	_	•

HAM CALENDAR

Saturday	Burlington Amareur Radio Club's 6th Annual Ontario Hamferd 1980 — The Mistor Lastrocomds — 5 Annual Ontario Hamferd 1980 — The Mistor Lastrocomds — 5 Annual Redge Fargrounds — VETRZH — 5-6 Great Town DK-predition — Galatun Heim Radio Club — Bannach, Montaria — 1870 UTC Juby 5 to 1930 UTC Juby 6 — Bannach UXpredition, 417 Stautaher St. Roceman, Montaria — 5-6	South Minusukee Ameteur Radio Cleb — Sunpfeet '80 — American Legon Post #434 Oak Chauk, Wiscoman — WB9TIK — It Charleston American Radio Soriety, Inc. — 7th Annual "Charleston Hambai" — Omar Sharer Temple, Charleston, South Caroline — 12-13	The Cary Amateur Radio Club, Inc.'s 8th Annual Mid-Summer Seaglest — Cary, North Carolines — KaldiMC — 19 The 1980 Adharases Atomy MASC Convention — National Guard Amony Slytheolie, Arkannas — WISKCIVIV, ARRESH — 19-20 Maine QSO Party — Prilated Ameteur Witeless Association — 16/02 July, 19 to 20/102 July 2th — KiJili — 19-20	26	Defeator Lehigh Americus Radio Club (W3OR) and Lehigh Valley Americus Radio Club (W3OR) and Lehigh Usley Americus Radio Club (W3OR) — Hambou, Cumpountest, Electronic Fair Thince 5 farm. Berhänlern: Pennsylvania — SAM-4PM — W3CHOL — Wahington Hambou — Washington Fengrounds — Wahington Hambou — Washington Fengrounds — Wahington Hambou — Washington Manuel Shiwassee Radio Club's 3d Amanal Hambot — 4—H Engrounds — Underson Radio Manuel Manuel and Michigan Nett Plonk — McCudy Perk, Corunna, Michigan — K&U — 20 The Radio-Radio Radio Radio Radio Manuel — Boone County Engrounds — 30 RMRL — Colden Colorado Highway 93 — WARIGUIN — 20 RMRL — Colden Colorado Highway 93 — WARIGUIN — 20
Friday	Harrishurg RAC Assusal Free action Hantlest Shellsville VFW Pene Grounds KSAN 4	+	φ φ	Zota National ARRI. Consention – Sea Tac Consention – Sea Tac August Ned. Lion Marter Install Seatile, Wachington – 25-27 Cheix 1990 Annual South Dakenta – WRWCP – 25-27	
Thursday	C	5	17	24	31
Wednesday	C	7 0	National Blackerry Festival – Black Rover Amarine, Statio Culto – South Haven, Culto – South Haven, 16-20	23	8
Tuesday	AMSAT Essecost No. 3850 Usits 9 00 PM EDST 101002 Wednesday Movement AMSAT Male Comment Most 3850 Wednesday Movement Wednesday Movement Most 70 Wednesday Movement Most 70 Wednesday Movement Most 100 PM PDST 103002 Wednesday Movement Move	AMSAT Enserossi Nei 38451 kHzi 9:00 PM EDST III 1002 Wadnoeday Warmingi AMSAT Wal Continent Nei 3890 Werdneedday Warmingi Werdneedday Warmingi AMSAT Westcoatt Nei 193012 Werdneedday Warmingi Werdneedday Warmingi	AMSAT Essicoss, Nei 3850 inht 9 00 PM EDST (01602 Wedresday Manning) AMSAT Met Contrent Nei 3850 inht 9 (0) PM CDST (12002 Wedresday Manning) AMSAT Westcoss Net 3850 inht 8 (0) PM PDST (03002 Wednesday Moming)	AMSAT Eastroan Net 3R50 H-H 9-00 PM EDST (01 n02 Wednesday Marmag AMSAT Net Cast (18 250 PM CDST (18 28) Wednesday Mormag AMSAT Westcoast Net 3850 H-H 8-00 PM PDST (03002 Wednesday Mormag	AMSAT Eastroan Net 3850 kHz 9:00 PW EDST (01002 Wednestay Worming) AMSAT Wad-Comment Net 3850 Wadnestay Morming) 8:00 PW FDST (02002 Wednestay Worming) Wednestay Morming)
Monday		Fortida Ham News — Swap Net By the Broward ARC 136.31. 91 at 7.30 FM 150	Florida Ham News — Swap Net Or the Broward ARC 140.31. 91 at 7 30 PM Gleinhuist Redio Sceepy Train- mits Annaisur Redio News — 2.22 fto -2.24 26 MHz via WR2APC and 21 400 MHz	Florida Ham News — Swap Ner By the Benaed ARC 144.31. Glerhust Radio Society Tran- met Ameter Radio News — 2.22 to 2.24 26 MHz, via USB ARCAPEC and 21 400 MHz, USB ARCAPEC and 21 400 MHz, West Coast Bulletin Ediced & Floridation of the Coast Bulletin Ediced & Reply PST 3.40 why.	Florida Ham Neue — Swap Net By the Broward ARC 146;31. Garhuret Rade Society Transmit Amster Addo Neus — 222 66/224;26 MHz vin WR2APG and 21,400 MHz USB
Sunday		9	Indianapolis Amateur Radio Convention and Hamfest — Marun County Fargounds — 13 Hamfest — 51 Lous County Fargounds, Häbburg, Mumerota — WDGCCM — 13	The Two Rivers American Radio Club of McKeesport. Pennsylvanta's American Hamfeet — Perus State University. McKeesport. Pennsylvanta — 20 Reaver Valley, American Radio Association. Inc. — Beaver Valley Hamfeet — Community College of Baser Courty. Monaco. Pennsylvanta — 30AN-SPM — WIRSHIVY — 20 The Directi Lakes American Radio Club's 6th Annual Picnic and Sangletet — Long Livie Park — Nightiz — 20 The West Jersey, Radio Americans. Inc. is Hamfeet — McCure AFR. Winghistown. New Jersey — 9AM-4PM — NIZHE — 20	Neahrith: Hamfest — National Guard Amicsy, Neahrolle, Tenneswee 27 and 27 and 28 altimose Radio Amarear Tobersion Society — Annual Maydend Hambes — Payard County Farigrounds. West Premichin. Maryland — 27

1980 HANDBOOK

STEP INTO THE 80'S WITH THE LATEST HANDBOOK FROM THE EDITORS ATARRL

NEW LOW PRICE!! WAS \$10. **NOW JUST** \$795




Full of exciting new features for the 80's, NOW is the time to order your copy of the 1980 ARRL "RADIO AMATEUR'S HAND-BOOK." Internationally recognized and universally consulted, every Amateur should have the latest edition. The new HANDBOOK covers virtually all of the state-of-the-art developments in electronics theory and design. Novices will find it to be an indispensable study guide. while the more advanced Amateur will enjoy building the many new projects.

- Order AR-HB80 Softbound \$7.95
- Order AR-BB80 Hardbound \$15.75

HAM RADIO'S **BOOKSTORE**

GREENVILLE, N. H. 03048

(800) 258-5353



Larsen's clan of Kulrod Antennas deliver top performance and value!



Performance and value are built into every Larsen Antenna because of craftsmanship that accepts no compromise.

Making mobile antennas, mounts and accessories is Larsen's only business. All of the company's research, engineering and production efforts are directed to making the best antennas money can buy. The end result is the exclusive Külrod by Larsen. A Külrod antenna delivers maximum radiation efficiency instead of losing power to heat.

Larsen's antenna clan includes low band, high band, quarter wave, VHF, UHF, mobile, fixed base and Kulduckies for hand-helds. And Larsen offers every type of permanent and temporary vehicle mount — including a magnetic model that's a real grabber.

So whatever band you operate on, if your antenna is a Larsen you'll HEAR the difference!



P.O. Box 1686 Vancouver, WA 98668

In Canada, write to: Canadian Larsen Electronics, Ltd. Phone: (206) 573-2722 283 E. 11th Ave., Unit 101 Vancouver, B.C. V5T 2C4 Phone: (604) 872-8517

[®]Külrod is a Registered Trademark of Larsen Electronics, Inc.

McKülduckie is a Trademark of Larsen Electronics, Inc.

AD CHECK

... for literature, in a hurry - we'll rush your name to the companies whose names you check.

Place your check mark in the space between name and number. Example: HRH 150.

AR Tech 687	Kilovac *									
A. E. A 677 .	Kinco 842									
Advanced Receiver	Larsen 078									
Research 844	Long's 468									
Alliance 700	MFJ 082									
Aluma 589	Madison 431									
ARRL 780	Microcraft 774									
Antenna Mart 009	Microwave									
Barry *	Filter 637									
Bencher 629	Oak Hill Academy A. R. S. *									
Cushcraft *	Palomar Eng. *									
DenTron Radio 259	RSE Ham Shack 607									
Digitrex 823	Callbook 100									
E. T. O. •	Constructor *									
Gem Quad *	Radio Systems									
Hal *	Tech 422									
Ham Gear	Radio World *									
Mart *	S-F A. R. S 640									
HRB 150	THS Elec 843									
HORIZONS *	Tedco 791									
Heath 060	Ten-Tec *									
Icom *	Texas Towers 681									
KLM 073	Van Gorden 737									
Kantronics *	Wilson Sys 787									
Kenwood *	Zittnan *									

*Please contact this advertiser directly. Limit 15 Inquiries per request.

JULY 1980

Please use before August 31, 1980

Tear off and mail to HAM RADIO HORIZONS — "Ad Check" Greenville, N. H. 03048

NAME		_
	CALL	 _
STREET _		 _
CITY		 _

ZIP

FIREWORKS

ALPHA 76, 374, 78 in Stock Call
Cushcraft "boomer" 69.95
OMNI-J 2 Meter Antenna 39.95
Bird 43 and slugs, UPS paid in USA . stock
Microwave Modules, Less 10% off list
stock
Telrex TB5EM, in stock 415.00
Telrex TB6EM 520.00
Complete Line Monobanders stock
New Telrex TB5ES, 2KW
Pep version
New Palomar Transceiver preamp . 89.50
Bencher Paddles, Standard 39.95
Bencher Paddles, Chrome 49.95
Vibroplex Paddles and bugsstock
Lunar 6M-2M-220 In-line Preamps stock
Janel QSA-5 41.95
HAM-X Tailtwister Rotor 239.00
HAM-4 Rotor
Cetron or GE 572B
Cetron or GE 572B32.00/ea GE, AMPEREX, Raytheon 6146B9.95
Motorola HEP1700.29
Mallory 2.5A/1000 PIV Epoxy diode0.19
Sprague 100MFD/450VDC Cap 2.00
Aerovox 1000PF/500V Feedthru Cap 1.95
Adel Nibbling Tool
Technical books: Ameco, ARRL, Sams,
TAB, Rider, Radio Pub., Callbook,
Cowan WRTVH etc. Call
Cowan, WRTVH, etc Call New Belden 9405 (2#16) (6#18) 8 wire
Rotor cable, heavy duty for
long runs 0.38/ft
8448 8 wire Rotor Cable 0.24/ft
9888 Double Shield PG8 Foam 0.56/ft
8214 RG8 Foam 0.32/ft
8237 RG8 Regular 0.28/ft
8267 RG213 0.36/ft
9251 RG8 A/U 0.42/ft
Belden #8000 14GA
Stranded Antenna wire 0.10/ft.
Amphenol Silverplate PL259 (831SP) 1.00
Berktex RG8X 52 0HM, KW 0.19/ft.
Need a schematic?
We've got'em — \$2.00
ICOM IC ON HANDUELD
ICOM IC 2A HANDHELD
W/TTP, battery pack, Rubber Duck
and charger \$229.00
Looking for antique parts?

Looking Write spec

THIS MONTH'S SPECIALS:

New IC701, AC, MIC \$1195.00. New ICOM, IC251A — 2M \$599.00. IC55ID — 6M-100W \$599.00. IC551 \$399.00

Dentron GLA 1000l	Э.	 	 				4	295.00
Dentron Clipperton	L	 	 			٠.		599.00
Bearcat 250, 220 .		 	 	,				299.00
Bearcat 300		 	 		٠			399.00

MASTERCHARGE • VISA

All prices fob Houston except where Indicated. Prices subject to change without notice, all items guaranteed. Some items subject prior sale. Texas residents add 6% tax. Please add postage estimate. \$1.00 minimum.



Electronics Supply, Inc.

1508 McKinney . Houston, Texas 77002 713/658-0268

AD INDEX

Antenna 39.95	
s, UPS paid in USA . stock	
tules, Less 10% off list	AR Technical Products, Inc. 69
stock	Advanced Electronics Applications 62
n stock 415.00 520.00	Aluma Tower Co. 21
Monobanders stock	American Radio Relay League 38
ES, 2KW	Antenna Mart 68
	Barry Electronics 53
ansceiver preamp . 89.50	Bencher, Inc. 38, 52
s, Standard 39.95 s, Chrome 49.95	Cushcraft 1
es and bugsstock	DenTron Radio 10
20 In-line Preamps stock	Digitrex Electronics 71
	Ehrhorn Technological Operations 74
er Rotor 239.00	Gem Quad Products 80
2B32.00/ea	Hal Communications Corp. 9
Raytheon 6146B9.95	Ham Gear Mart 69
70	
00 PtV Epoxy diode0.19 D/450VDC Cap 2.00	Ham Radio's Bookstore 57-61, 62, 71, 73, 77, 79, 80
500V Feedthru Cap 1.95	Ham Radio HORIZONS 21
ol	Heath Company Cover IV
: Ameco, ARRL, Sams,	icom 7
adio Pub., Calibook, VH, etc Cail	KLM Electronics Inc. 29
)5 (2#16) (6#18) 8 wire	Kantronics 21
eavy duty for	Trio-Kenwood Communications, Inc. Cover III
	Larsen Antennas 77
or Cable 0.24/ft ield PG8 Foam 0.56/ft	Long's Electronics 40, 41
1 0.32/ft	MFJ Enterprises 3
lar 0.28/ft	Madison Electronics Supply 62, 78
0.36/ft	Microcraft Corporation 52
0.42/ft 4GA	·
enna wire 0.10/ft.	Microwave Filter, Inc. 80
rplate PL259 (831SP) 1.00	Oak Hill Academy Amateur Radio Session 74
2 0HM, KW 0.19/ft.	Palomar Engineers 79
i a schematic?	RSE Ham Shack 35
got'em — \$2.00	Radio Amateur Callbook 67
ANDHELD	Radio & Electronics Constructor 68
y pack, Rubber Duck	Radio World 68
229.00	S-F Amateur Radio Services 52
	Ten-Tec Cover II
for antique parts?	Texas Towers 73
cific need to W5GJ.	
NTH'S SPECIALS:	Van Gorden Engineering 53

Foreign Subscription Agents for Ham Radio HORIZONS

Ham Radio Austria F. Bastl Hauptplatz 5 A-2700 Wiener Neustadt

Ham Radio Belgium Sterechouse Brusselsesteenweg / B-8218 Gent Belgium

Wilson Systems, Inc. 39

Ham Radio Canads Box 490, Goderich Ontario, Canada N7A 4C7 Ham Radio Europe Box 444 S-194 D4 Upplanda Vasby

Ham Radio France SM Electronic 20 bis, Ave des Clario F-60000 Auxerte

Ham Radio Ger Karin Ueber Postfach 2454 D-7850 Loerrach Weet Germany

STATE_

1980

US Radio Amateur Callbook

To keep track of all the changes in callsigns, you ought to have a copy of the 1980 Callbook on your operating table. It's been a best seller for years because of features like these:

· Bold face calls, names, and addresses of every licensed ham in the US • ARRL countries list • QSL managers list . International Postal info . Standard time charts . and

Keep up to date. You can't afford to be without the very latest Callbook. Softbound \$16.95

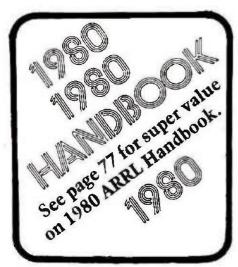
The Foreign Callbook

DXing is a real joy, but it's even better when you get back OSL cards from the countries you've worked. The most important tool in getting those cards is to have a copy of the 1980 Foreign Callbook on your operating table. Stations are listed by country, call, name and address in bold, easy-to-read .CB-F Softbound \$15.95 Please include \$1.75 additional shipping for each Callbook ordered.

HAM RADIO'S **BOOKSTORE**

GREENVILLE, N. H. 03048

(800) 258-5353



R-X Noise Bridge

All Palomar Engineers products are made in U.S.A. Since 1965, manufacturers of Amateur Radio equipment only.



- Learn the truth about your antenna.
- Find its resonant frequency.
- Adjust it to your operating frequency quickly and easily.

If there is one place in your station where you cannot risk uncertain results it is in your antenna.

The Palomar Engineers R-X Noise Bridge tells you if your antenna is resonant or not and, if it is not, whether it is too long or too short. All this in one measurement reading. And it works just as well with ham-band-only receivers as with general coverage equipment because it gives perfect null readings even when the antenna is not resonant. It gives resistance and reactance readings on dipoles, inverted Vees, quads, beams multiband trap dipoles and verticals. No station is complete without this up-to-date instrument.


Why work in the dark? Your SWR meter or your resistance noise bridge tells you only half the story. Get the instrument that really works, the Palomar Engineers R-X Noise Bridge. Use it to check your antennas from 1 to 100 MHz. And use it in your shack to adjust resonant frequencies of both series and parallel tuned circuits. Works better than a dip meter and costs a lot less. Send for our free brochure.

The price is \$55.00 in the U.S. and Canada, Add \$3.00 shipping/handling. California residents add sales tax.

Fully guaranteed by the originator of the R-X Noise Bridge. ORDER YOURS NOW!

Palomar Engineers

Box 455, Escondido, CA. 92025 • Phone: [714] 747-3343



HAMS - call for our free catalog PC-80

DEALERS - join over 400 dealers world-wide. Call us today for no-risk deal.

HAMFEST MANAGERS -UNADILLA cooperates!

US - TOLL-FREE 1-800-448-1666 NY/Hawaii/Alaska/Canada -COLLECT 1-315-437-3953 TWX - 710-541-0493

Ask for Hugh Gunnison, WA2ZOT, or Bonnie, or Emily.

FULL POWER - QUALITY

HAM ANTENNA ACCESSORIES

at your dealer



LONDON: VICTORIA: CONCEPCION: **BUENOS AIRES:** COL. ANAHUAC: HELSINKI:

AMCOMM 01 804 1166 Scalar 725 9677 Telecom Trans Chile 25471 Multi-Radio 773-1266 Radiac 2-50-32-40 Erikoismediat (90) 611258

the Old reliable W2VS Traps



·Lo-Pass Filter 2000W ·Quad Parts ·Baluns / Traps ·Insulators ·Wire & Cable ·Connectors

For over 20 years, the choice of Hams, Armed Forces and Commercial Communications - world-wide.



5-Band Antenna

GEM-QUAD FIBRE-GLASS ANTENNA FOR 10, 15, and 20 METERS

Two Elements \$159.00 Extra Elements \$113.00 Price is F.O.B. Transcona **INCLUDES U.S. Customs**



KIT COMPLETE WITH

*SPIDER

*ARMS

•WIRE

*BALUN KIT

*BOOM WHERE NEEDED

WINNER OF MANITOBA **DESIGN INSTITUTE** AWARD OF EXCELLENCE

Buy two elements now - a third and fourth may be added later with little

Enjoy up to 8 db forward gain on DX, with a 25 db back to front ratio and excellent side discrimination.

Get maximum structural strength with low weight, using our "Tridetic" arms. Please inquire directly to:

GEM QUAD PRODUCTS LTD.

Boy 53

Transcona Manitoba Canada R2C 2Z5 Tel. (204) 866-3338

Comments . . . on HORIZONS

UNADILLA / REYCO Division Microwave Filter Co., Inc., E. Syracuse, NY 13057

"refreshing change"

"dedicated people who are really making an effort"

"better and better every month"

Want to see what they're talking about?

Subscribe to HORIZONS today

12 issues \$12

AM RADIO

GREENVILLE NH 03048

Coming Next Month

- Wattmeters
- Too Old?
- Radio Clubs
- HW-104
- And more

Subscribe to **HORIZONS** today! 12 issues \$12

AM RADIO

GREENVILLE NH 03048



Easy selection.



15 memories/offset recall, scan, priority, DTI

TR-7800

Kenwood's remarkable TR-7800 2-meter FM • mobile transceiver provides all the features you could desire for maximum operating enjoyment. Frequency selection is easier than ever, and the rig incorporates new memory developments for repeater shift, priority, and scan, and includes a built-in . autopatch DTMF encoder.

TR-7800 FEATURES:

15 multifunction memory channels, easily Up/down manual scan selectable with a rotary control

M1-M13. .memorize frequency and offset (±600 kHz or simplex)

M14 . memorize transmit and receive frequencies independently for nonstandard offset.

M0. priority channel, with simplex, ±600 kHz, or nonstandard offset operation

Internal battery backup for all memories

All memory channels (including transmit offset) are retained when four AA NiCd batteries (not Kenwood-supplied) are installed in battery holder inside TR-7800. Batteries are automatically charged while transceiver is connected to 12 VDC source.

M0 memory is priority channel "Beep" alerts operafor when signal appears on priority channel. Operation can be switched immediately to priority channel with the oush of a switch

Extended frequency coverage

143 900-148 995 MHz, in switchable 5-kHz or 10kHz steps.

Built-in autopatch DTMF (Touch-Tone*) encoder **

Front-panel keyboard

For frequency selection, transmit offset selection, memory programming, scan control, and selection of autopatch encoder tones.

Autoscan

Entire band (5-kHz or 10-kHz steps) and memories Automatically locks on busy channel; scan resumes automatically after several seconds, unless CLEAR or mic PTT button is pressed to cancel scan

Entire band (5-kHz or 10-kHz steps) and memories, with UP/DOWN microphone (standard)

Repeater reverse switch

Handy for checking signals on the input of a repeater or for determining if a repeater is "upside down"

Separate digital readouts

To display frequency (both receive and transmit) and memory channel.

Selectable power output

25 watts (HI)/5 watts (LOW).

LED bar meter

For monitoring received signal level and RF output.

LED indicators

To show: +600 kHz, simplex, or -600 kHz transmitter offset: BUSY channel; ON AIR

TONE switch

To actuate subaudible tone module (not Kenwoodsupplied).

Compact size


Depth is reduced substantially.

Mobile mounting bracket

With quick-release levers.

See your Authorized Kenwood Dealer now for details on the TR-7800 .. the remarkable 2-meter FM mobile transceiver!

NOTE: Price, specifications subject to change without notice and obligation



Announcing the Heathkit VF-7401 2-meter FM Digital Scanning Transceiver



Optional Micoder II Microphone/Auto Patch Encoder lets you phone through repeaters with auto patch input. Draws power from the 7401, so no mike battery is necessary.

The Squelch Control also functions as the receiver's sensitivity control to stop scanning only upon reception of 'fullquieting' signals, skipping the wedk ones. The 100 kHz
Selector button
controls the VF7401's tuning in
100 kHz increments. The 7401's
1 MHz Selector
button lets you
choose any 1 MHz
segment of the
2-meter band.

The 10 kHz
Selector advances
in 10 kHz steps. In
Scan, as it recycles from "3"
to "0," it also
causes the 100
kHz readout to
advance by one
digit. Depress
once to resume
scon function.

LED indicates 5 kHz position.

The 0 kHz/5 kHz Switch given you an effective choice at 500/2 meter channels in 5 kHz sleps

Dim Eright Switch for based allumination of frequency read-out and taken for daytime, and lower intensity for safe mobile operation of night.

The Manual/Scan Switch lets you choose your frequency manually, or have the VF 7401 find an active chant of for you.

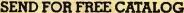
inck/Latch Switch.
In Scan Latch mode, a channel latch-up signal inhibits scan circuits when signal is detected, and the 7401 stays on that frequency. If it detects a 4-8 second break in received signal, scanning resumes. In the Scan-Lock mode, once the receiver scans to a signal, it remains on that channel until reset.

More features that make the VF-7401 the 2-meter rig that belongs in your shack and vehicle

No more searching through repeater guides while mobiling in unfamiliar territory—your new Heathkit VF-7401 will find the active channels for you. It will even alert you to band openings. You're going to enjoy building your VF-7401... and you're going to love using it. The VF-7401, the ultimate 2-meter rig...from the more than 200 Hams at Heath.

- Adjustable, 15-watt (nominal), solidstate, narrow-band FM Transceiver. Fully synthesized digital circuitry provides full-band coverage without need for added crystals.
- All-new, state-of-the-art circuits provide the exciting, exclusive features of I MHz bandwidth scanning, and Scan Lock/Latch capability on 2-meters.
- A receiver hotter than Heath's HW-2036A features dual-gate MOSFET front-end to minimize overload and adjacentchannel interference.
- "Power-up" on a pre-programmed frequency of your own choice, such as your favorite repeater.
- Convenient detachable mike using 4-pin connector.

- Power to the Micoder II Microphone (if used) eliminates need for a battery.
- Sturdy SO-239 rear-panel antenna jack.
- Chassis-mounted power and external speaker plugs.
- Improved synthesizer, eliminating need for panel mounted sync lock light.
- Tuning for Power Amplifier and output power level adjustment is accessible without removing case.
- Capability of mobile or base operation (with Model VFA-7401-1 AC Power Supply-13.8 V at 4A nominal, transmit).





The new VF.7401 is featured in the latest Heathkit Catalog. For a free copy write: Heath Company, Dept.348-674, Benton Harbor, MI 49022. Or visit the nearest Heathkit Electronic Center in the U.S. or Canada where Heathkit products are displayed, sold and serviced. See the white pages of your phone book for location. In the U.S., Heathkit Electronic Centers are units of Veritechnology Electronics Corporation.

This device has not been approved by the Federal Communications Commission. This device is not, and may not be, offered far sale or lease, or sold or leased until the approval of the FCC has been obtained.

Heathkit

THERE'S MORE FOR THE HAM AT HEATH!