# HAM RADIO HORIZONS

Or Individue

Vovember 1980 / \$1.50

Security For Your Ham Gear

The Match Game: Antennas and Rotators

November: A Good DX Month

Charley's


m

s Diary

n

ame

and much more...



# SUPER RIG



### OMNI-C 9 Band Transceiver + HERCULES Solid-State KW Linear

TEN-TEC SUPER RIG IS READY. For every band, every band condition. With the latest in solid-state hf technology, the latest in features. To make communications easier, more reliable—super.

#### **OMNI-C**

The new model in this famous series. With new coverage and new features to make it better than ever!

Ail 9 HF Bands. From 160 through 10 meters, including the new 10, 18 and 24.5 MHz bands. Coverage you can live with—for years and years.

**3-Mode, 2-Range Offset Tuning.** Offset the receiver section or the transmitter section or the entire transceiver! In 2 ranges:  $\pm 500$  Hz or  $\pm 4$  kHz. For complete flexibility in fine tuning, a DX work, or net operations.

Seven Response Curves. Four for SSB, three for CW. With new switching to select the standard 2.4 kHz filter, optional 1.8 kHz SSB filter, 500 Hz or 250 Hz CW filters, and standard 450 and 150 Hz CW active audio filters. Up to 16 poles of i-f filtering plus audio filtering to handle any situation.

**Built-In Notch Filter and Noise Blanker**. Notch is variable from 200 Hz to 3.5 kHz with a depth of more than 50 dB. New noise blanker reduces ignition and line noise. Both standard equipment.

"Hang" AGC. New, smoother operation.

Super Specs. Optimized sensitivity—a balance between dynamic range and sensitivity (2  $\mu$ V on 160 to 0.3  $\mu$ V on 10 meters) Greater dynamic range: better than 90 dB. And a PIN diode switchable 18 dB attenuator. 200 watts input on all bands! 100% duty cycle on all bands for up to 20 minutes.

Super Convenient. Built-In VOX with 3 up-front controls. Built-In PTT control at front and rear jacks. Built-In Zero-Beat switch puts you on exact frequency. Built-In Adjustable Sidetone with variable pitch and level. Adjustable ALC for full control from low power to full output 2-Speed Break-In, fast or slow speeds to fit operating conditions. Built-In Speaker eliminates desk clutter. Automatic Sideband Selection—reversible.

**Super Design.** All Solid-State and Broadbanded—from the pioneer, Ten-Tec. Modular plug-in circuit boards. Functional Styling with convenient controls, full shielding, easy-to-use size (5\%"h x 14\%"w x 14"d).

**Super Hercules Companion.** Styled to match, plus separate receiving antenna capability, plus transceiver front panel control of linear's bandswitching (one knob does it all).

Full Accessory Line including filters, remote VFO, power supplies, keyers, microphones, speech processors, antenna tuners—all in matching color.

Model 546 OMNI-Series C.... \$1189.

#### **HERCULES**

Amateur Radio's first full break-in solid-state kW linear amplifier. With the reliability you'd expect from the pioneer in high-power solid-state technology—TEN-TEC

All Solid-State. No tubes. Instead, HERCULES uses two 500-watt push-pull solid-state amplifier modules with an output combiner. Super solid.

**Broadband Design.** No knobs, no tuning. From the pioneer, TEN-TEC. For fast, effortless changing of bands. Super easy.

**Automatic Bandswitching** when used with OMNI (the OMNI bandswitch also controls HERCULES bandswitching through a motor driven stepping switch). Super convenient.

Full Break-In. HERCULES puts the conversation back into high power CW operation—you can hear between every character you send.

Full Coverage. 160 through 15 meters plus four "AUX" positions for 10-meter conversion by owner and future band additions.

**Full Gallon.** 1000 watts input on all bands, 600 watts output, typical. Built-in forced-air cooling. Driving power: 50 watts, typical. Adjustable negative ALC voltage. 100% duty cycle for SSB voice modulation; 50% duty cycle for CW/RTTY (keydown time: 5 minutes max.) Continuous carrier operation at reduced output.

**Full Protection.** Six LED status indicators continuously monitor operating conditions and shut down the amplifier whenever any one exceeds set limits (the exciter automatically bypasses the amplifier under amplifier shut-down for barefoot operation). The six parameters monitored are: 1) overdrive; 2) improper control switch setting; 3) heat sink temp.; 4) SWR; 5) overvoltage/overcurrent; 6) if output balance. Two meters monitor collector current, voltage, and forward/reverse power. And a highly efficient automatic line voltage correction circuit (patent applied for) eliminates the need for selecting transformer taps, prevents applying too high a voltage to final amplifier devices, becomes operative under low line conditions.

Super Power Supply. Provides approximately 45 VDC @ 24 amperes, operates on 105/125 VAC or 210/250 VAC. Tape wound transformer and choke reduce weight (50 lbs.) and size (7½"h x 15¾"w x 13½"d). Separate enclosure

**Super Styling**. Designed to match OMNI, the HERCULES has the same height as OMNI, plus matching bail and matching colors. The front panel is simplicity in itself with two push-button switches (power and mode) plus two knobs (meter and bandswitch), and a "black-out" monitor panel (when unit is off, meters are unobtrusive). Amplifier size is 5%"h x 16"w x 15½"d.

Model 444, HERCULES amplifier & power supply.... \$1575.



# Rack Attack from DenTron

Components are the latest in communication systems adapting to your stations' needs. The DTR-3KA and DTR-1200L are equipped with heavy-duty handles for easy rack mounting and rack brackets that can be easily removed. The DTR-1200L linear amplifier provides 1200 watts SSB and 1000 watts CW input continuous duty. It features large 3½ " shadow box, back lit meters for easy reading, and tuned input for compatibility with solid state or tube transceivers. The DTR-3KA antenna tuner handles a full 3KW PEP. It features a built in 2KW dry dummy load with thermostatically controlled forced air cooling, a remote sensor box to insure meter accuracy and 50 OHM impedance. Component racks available at your DenTron Dealer.

#### **DTR-1200L Linear Amplifier**

Frequency Ranges: 80 Meter Band 40 Meter Band 20 Meter Band 15 Meter Band 10 Meter Band

**Power Input:** Power Requirements: RF Drive Power:

DC Plate voltage: Duty Cycle: Input Impedance: Input VSWR: Output Impedance: Antenna load VSWR: ALC:

Spurious Emissions:

3.45 - 4.6 MHz 6.00 - 9.0 MHz 10.00 - 16.00 MHz 20.95 - 23.50 MHz Export Model USB, LSB, CW, RTTY, SSTV 1200W - SSB, 1000W - GW 234/117 VAC 50/60 Hz 150 Watts maximum and 65 watts minimum for 1 KW DC input. Idle + 2300V approximate 100% SSB, CW, RTTY, SSTV 50 Ohms nominal

1.5 to 1 average 50 Ohms nominal 2 to 1 maximum negative going, adjustable from front

panel MD - greater than 30 db down Harmonics - greater than 40 db down

Switchable 12VDC accessory output voltage Multimeter:

Plate Voltage Plate Current Relative Output

0 - 3000VDC 0 - 500ma Adjustable

**FCC Type Accepted** 

Size: Welaht: 5% " H x 17" W x 13" D (19" W with rack brackets) 46 pounds

#### **DTR-3KA Antenna Tuner**

Frequency Coverage: 1.8 - 30 MHz continuous Built in 2 KW PEP Dummy Load - Forced Air Cooled Input Impedance: 50 ohms (Resistive) to transmitter Antenna inputs

Coax 1, 2 & 3 - unbalanced—may range from a few

ohms to a high impedance Long wire - low to high impedance Balanced line - 75-660 ohms Power Capability: 3000 watts P.E.P.

Wattmeter: 200 watts forward 2000 watts forward

200 watts reflected Accuracy: ± 5% Remote sensor box 31/2" backlit meters

Dummy Load: with manual or automatic forced air

cooling. Integral 3KW Balun



### THIS MONTH'S



# **HORIZONS**

#### **Shortwave Listening**

Tired of the ho-hum of the daily soap opera on TV or radio? Is your daily grind beginning to get to you? Tune out your troubles and listen to the world. There's everything from music in foreign tongues to ship and aircraft messages to mysterious, coded messages that fit right into the plot of a thriller spy novel. The message starts on page 12.

#### Wire, Ropes, And Angles

There are those in the ham fraternity who believe in using power, and those who believe in using antennas. K1GZL is definitely an antenna man, and has used thousands of feet of wire and rope to prove it. Although using only a modest transmitter, his signal takes a back seat to no one. What's more, the added gain when he is listening doesn't hurt a bit. Charley's friend, W8HXR, tells what it takes to keep the air warm above a northern New Hampshire hilltop.

#### Security And Your Ham Gear

Home and vehicle burglaries are on the increase — up 28 per cent according to recent figures - and insurance costs are sure to increase just as well. There's a cheaper kind of insurance, however, called a security system. There are several kinds, and WB6NOA gives you a rundown on what each kind will do for you.

#### **DX Horizons**

November provides good DX activity on all bands. QRN levels are beginning to drop on the lower frequencies, and propagation conditions should be excellent. The CO Worldwide DX Contest on the last full weekend of the month can bring many opportunities for improving your DX score, as many DX stations devote more of their time to operating on this particular weekend than any

#### Ham Radio Techniques


An explanation of the Quad antenna, and a couple of easy-tobuild versions of it, occupies the pages of Bill Orr's column this month. Beam in on page 48.


#### Antenna Spinners

You know about matching your antenna to your transmission line, but did you ever realize that there is another type of matching that needs to be done - antenna and rotator must get along well, too. The results of a mismatch can be inefficiency or, worse, broken gear teeth and other hardware. WB2IBE has taken a look at some of the more common twisters and provides a short text on their selection, care, and feeding. Your azimuth indicator should point to page 53.

#### DXer's Diary

What to do when the rare DX station goes away when you call him? No, crying, gnashing of teeth, and pulling of hair doesn't help. But, you can use your head for something other than a support for the earphones — some careful detective work will disclose what's in the mind of the DX operator, and you'll get together at last. W9KNI proves it on page





#### The Cover

Shortwave listening, the gateway to electronics and ham radio for thousands, is this month's subject. Photo of the Poro Transmitter site, Philippine Relay Station, courtesy of Voice of America. Photo of Bill Grove listening in courtesy of his father, WA4PYQ.

HAM RADIO HORIZONS November 1980, Volume 4, Number 11. Published monthly by Communications Technology, Inc., Greenville, New Hampshire 03048. Telephone (603) 878-1441. Second Class Postage paid at Greenville, New Hampshire and at additional mailing offices. ISSN 0147-8818.

Subscription price: Domestic, one year, \$12.00; two years, \$20.00; three years, \$27.00. Canada and Worldwide, one year, \$12.00; two years, \$22.00; three years, \$30.00, payable in United States funds.

Subscription inquiries and changes of address should be directed to Ham Radio Horizons, Greenville, New Hampshire 03048. Please include address label from most recent issue if possible.

#### MFJ 941C Versa Tuner II



MFJ-941C

the most wanted features at the best price. SWR + dual range wattmeter (300 & 30

watts full scale, forward and reflected power). Sensitive meter measures SWR down to 5 watts output.

More flexible antenna switch selects 2 coax lines, direct or through tuner, random wire/ balanced line, or tuner bypass for dummy

12 position efficient airwound inductor for lower losses, more watts out.

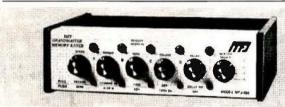
Fastest selling MFJ tuner . . . because it has Built-in 4:1 balun for balanced lines. 1000v capacitor spacing

Matches everything from 160-10 meters: dipoles, inverted vees, random wires, verticals, mobile whips, beams, balanced and coax lines.

Easy to use, anywhere. Measures 8x2x6", has SO-239 connectors, 5-way binding posts, finished in eggshell white with walnut-grained sides.

MFJ-945, \$74.95, like model 941C but less ant. switch. Optional mobile bracket for either model is \$3.

#### MFJ 484 "Grandmaster" Memory Keyer



MFJ-484

Up to twelve 25 character messages plus 100, 75, 50 or 25 ch. messages (4096 bits). Repeat any message continuously or with pauses of up to 2 min. LEDs show use.

Record, playback, or change messages instantly at touch of a button. Memories are resettable with button or touch of the paddle. Built-in memory saver — 9 V battery takes over when power is lost.

lambic operation with squeeze key. Dotdash insertion. Optional BENCHER paddle \$42.95 + \$4.

Dot-Dash memories, self-completing, jamproof spacing, instant start.

#### MFJ 410 "Professor Morse" Code Generator/Kever



Use it to learn, use it to operate. It sends unlimited random code in random groups for practice; never repeats sequences. And when you're on the air, it's a full feature keyer. Vary speed from 5-50 wpm; meter readout.

Vary spacing; give fast sound to low speed. Alpha or alphanumeric with punctuation. Built-in speaker and phone jack: tone and vol. Ideal for classroom or private use.

Full feature keyer includes vol., speed, tone and weight controls, tune switch, dot-dash memories, keys grid block, cathode, solidstate rigs. Optional BENCHER paddle \$42.95 + \$4. Operates on 9-18 VDC, two 9 V batteries or 110 VAC with optional adapter \$7.95 +\$2. Size 7x2x6". Get "Professor Morse" - you'll never outgrow it.

Panel controls: Speed (8-50wpm)/Record; Weight/Memories Combined; Tone/Tune; Delay (0-2 min.)/Repeat; rotary Vol/On-Off; Memory Select; Message Buttons select desired 25 ch. messages; Memory Reset

Ultra reliable solid state keying: grid block. cathode, solid state transmitters (-300 V, 10 mA max; +300 V, 100 mA max). Operates 12-15 VDC or 110 VAC with optional adapter, \$7.95 +\$2. Size 8x2x6". MFJ-482, \$99.95, four 25 or 50+two 25 ch. messages: MFJ-481, \$89.95, two 50 ch. messages. Get the best seller keyers-MFJ"Grandmasters.

#### MFJ Dual Tunable SSB/CW Filter "Signal Enhancer"



Dual filters give unmatched performance. The primary filter lets you peak, notch, low pass or high pass with extra steep skirts. Auxiliary filter; 70 dB notch, 40 Hz peak.

Both filters tune from 300 to 3000 Hz with variable bandwidth from 40 Hz to nearly flat. Constant output as bandwidth is varied; linear frequency control.

Switchable noise limiter for impulse noise. Simulated stereo sound for CW lets ears and mind reject QRM.

Inputs for 2 rigs, switch selectable. Plugs into phone jack. Two watts for speaker. OFF bypasses filter. 9-18 VDC, 300 mA or 110  $\overrightarrow{VAC}$  with optional adapter \$7.95 + \$2. 10x2x6". MFJ 751, \$59.95, similar, primary filter only, less high pass & noise limiter.



favorite products from the world's leading manufacturer of amateur radio accessories

#### GMT Clock/ID Timer



24 hour, solid-state, blue 0.6" digits, ID timer sounds every 9 min (also a snooze alarm), regular alarm for skeds or to awaken. power-out/alarm-on indicators, ready to use on 110 VAC, 50-60Hz, 6x2x3".

#### KW Dummy Load With Oil



MF.L-250

Rated at 1 kW CW or 2 kW PEP for 10 min., half that for 20 min., cont, at 200 W CW, 400 W PEP, non-inductive 50 ohm resistor, quality transformer oil (no PCB), VSWR under 1.2:1 to 30 MHz, 1.5:1, 30-300 MHz, 2:1, 300-400 MHz. Coax conn., vent cap., 7½"h x 6%" diam

#### 300 Watt Antenna Tuner



MFJ-949B \$129%

Does it all! Built-in dummy load, SWR, forward and reflected power meter, antenna switch, balun, matches everything from 1.8-30 MHz (coax, random wires, balanced lines), coax conn., binding post, 10x3x7"

#### TO ORDER PRODUCTS, CALL TOLL FREE 800-647-1800

For tech. info., order or repair status, or calls outside continental U.S. and inside Miss., call 601-323-5869.

- All MFJ products unconditionally guaranteed for one year (except as noted)
- Products ordered from MFJ are returnable within 30 days for full refund (less shipping)
- Add shipping & handling charges in amounts shown in parentheses

Write for FREE catalog, over 60 products



Box 494; Mississippi State, MS 39762

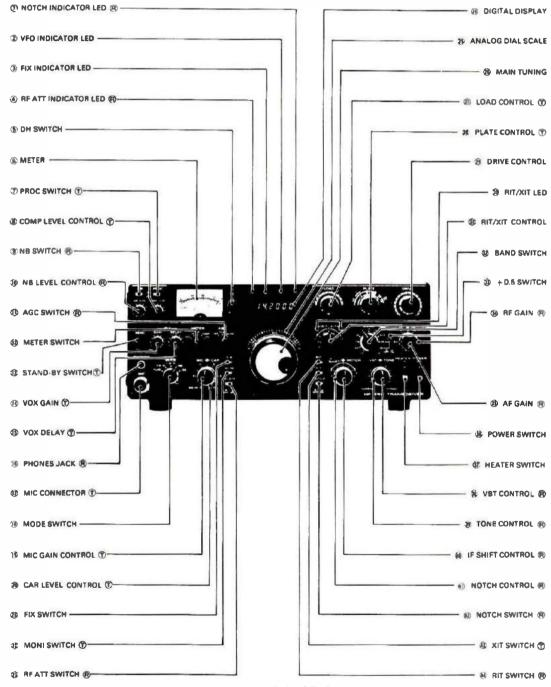


#### and Have Control(s)



1508 McKinney, Houston, TX 77010 (713) 658-0268

# TS830A — \$929.95



CALL FOR QUOTES

Plus Accessories: VFO230 — \$299.95; SP-230 — \$69.95; AT230 — \$189.95; YK88CN — \$59.95

# AM RADIO ORIZONS

November, 1980 Volume 4, Number 11

#### T.H. Tenney, Jr., W1NLB Publisher Editor in Chief Thomas F. McMullen, Jr., W1SL

#### <u>Edito</u>

# Editorial Staff Martin Hanft, WB1CHQ Administrative Editor

Robert Schneider, N6MR Joseph J. Schroeder, W9,JUV Alfred Wilson, W6NIF Assistant Editors

W.E. Scarborough, Jr., KA1DXQ Graphic Production Manager

Catherine M. Umphress Production Assistant

#### **Publishing Staff**

Peter M. Hurd, N1SS Assistant Publisher J. Craig Clark, Jr., N1ACH

Advertising Manager

Susan Shorrock Circulation Manager

Cassette tapes of selected articles from Ham Radio Horizons are available to the blind and physically handicapped from Recorded Periodicals 919 Walnut Street, 8th Floor Philadelphia, Pennsylvania 19107

Microfilm copies are available from University Microfilms, International Ann Arbor, Michigan 48103

Copyright 1980 by Communications Technology, Inc. Title registered at U.S. Patent Office

Ham Radio Horizons is published monthly by Communications Technology, Inc Greenville, New Hampshire 03048 Telephone 603-878-1441 ISSN 0147-8818

### CONTENTS

Tune In to Shortwave	12
Robert B. Grove, WA4PYQ	
Charley's Angles	20
Jerrold A. Swank, W8HXR	
Thwarting the Ham Burglar Gordon V. West, WB6NOA	29
Questions and Answers	36
DX Horizons	42
William E. Kennamer, K5FUV	
Ham Radio Techniques	48
William I. Orr, W6SAI	
Antenna Rotator Roundup	53
John J. Edwards, WB2IBE	
DXer's Diary	59
Bob Locher, W9KNI	
Airtime	64
Robert Schneider, N6MR	

Activities Calendar	76	Ham Radio Techniques	48
Ad Check	78	Horizons Locator	72
Ad Scan	70	Newsline	11
Advertisers' Index	78	Postbox	65
Airtime	64	Product Showcase	66
DX Column	42	Propagation Chart	75
DX Forecaster	74	Questions and Answers	36
Focus and Comment	6	This Month's Horizons	2



November, the month of football games, roast turkey, cool days and cooler nights, and excellent conditions on the lower Amateur bands; excellent DX opportunities on 160, 80, and 40 meters because of the decreased atmospheric noise this time of year.

The conditions are also excellent for exploring the realm of shortwave listening — and will stay so for the remainder of the winter months. How many of you got your start in Amateur Radio as a result of voices heard on a cold winter evening, as you scanned (manually, in those days) the shortwave broadcast bands, looking for a new station, a rare signal, or other entertainment during the weeks when you were house-bound by weather or lack of other activity.

From comments I've heard, and a considerable number of letters and cards received over the years, my guess is that the majority of hams who first got their license just before or immediately after World-War II were "trapped" by inadvertently tuning a shortwave set into a ham band — 160, 75, and 40 meters were the popular a-m (amplitude-modulation) phone bands of those days. Then, too, many broadcast sets of the era would receive 160 without modification, and those that would not could easily be "stretched" by any service technician or a bold listener with a screwdriver and a bent for experimenting (another requisite for a budding ham!).

I guess what I am trying to point out is that our feature article this month — Shortwave Listening — is not really out of place. It's a fascinating world, and the new crop of equipment for the shortwave listener has features never dreamed of by the designers of yesterday's 1, 2, 3, or more tube "superdynes" that tuned in on an less-crowded world.

Better filters, a BFO for CW and SSB, fm reception capability, excellent stability because of phase-locked-loop design, digital readout, timers, tape-recorder connections — the list would make one droot.

Thanks to all these modern innovations in receiving equipment, plus general-coverage capability, the doorway is once again open for shortwave listeners to become interested in ham radio by virtue of "reading the mail" on the ham bands.

Why an SWL article in an Amateur magazine, you persist? Well, Ham Radio Horizons is read by other than Amateurs . . . my barber (a non-ham) keeps a copy on his waiting-room table. Many friends and acquaintances tell me that they read the magazine and then give it to a neighbor or friend (and quite a few new hams have been "hooked" in this manner). Libraries and schools have HRH, too, so the exposure is wide and varied, as it must be if we are to introduce more people to our great hobby. As the note at the start of the article says, let us hear from you so that HRH and the author will know how enthusiastic the world is about SWLing.

Another important point is brought out in this issue — security. We hear less and less about CB-set ripoffs of late, and the reason could well be the depreciation in the price of used equipment, especially the millions of almost useless 23-channel rigs. However, home burglaries and theft of TV, hi-fi, and other equipment is increasing, and this trend is reflected in the cost of insurance. As might be expected, there's a parallel boom in home-protection devices, and one of our authors explores this area for you.

It's true that no alarm device will prevent a determined professional burglar from getting what he wants, but the great majority of these crimes are committed by relatively inexperienced newcomers to the trade of thievery, "learning the trade" to support some habit or other. Why make it easy for them? A basic intrusion alarm is relatively easy to obtain and install, and just might save your new rig. An idea worth giving serious thought is to add fire protection to the alarm system — for two reasons. All too often, a burglar will set fire to a house to cover his tracks, and, in these days of alternative energy devices (wood stoves, etc.) a smoke or heat alarm can truly be a life saver.

So, have a ball in November. Get your hamshack or listening post ready for winter, stoke up the stove, or add a log to the fireplace, and enjoy some of the best atmospheric conditions of the year.

Tom

Thomas McMullen, W1SL Editor



The IC-251A is the newest addition to ICOM's all mode transceiver line. Like the matching IC-551, the IC-251A has dual digital VFO's, three memories, scanning (even SSB), and many other features you only get from ICOM.

Both units include the no backlash, no delay light chopper, similar to the IC-701, as a standard feature at no cost. Coupled to the microporcessor, this provides split frequency operation as well as completely variable offsets.

Check the specs, and you'll agree, either way you go, ICOM is simply the best.

#### **SPECIFICATIONS**

Listed below are some of the

IC-251A's IC-551 specifications. specs are identical except where noted (in bold).

Frequency Coverage: 50~54MHz (143.8~148.19MHz)

#### **RF** Output Power:

SSB 10W PEP

 $(1\sim10W \text{ adjustable})$  (10W)

CW 10W

 $(1\sim10W \text{ adjustable})$  (10W)

AM 4W

 $(0\sim4W \text{ adjustable})(-)$ 

FM\* 10

(1~10W adjustable) (1~10W)

#### Sensitivity: SSB/CW/AM

Less than 0.5 µV for 10dB S+N/N

FM\* More than 30dB

S+N+D/N+D at  $1\mu V$ 

Squelch Sensitivity: SSB/CW/AM

΄ 1μV FM\* 0.4μV **(0.4**μ**V)** 

Selectivity: SSB/CW/AM

More than  $\pm 1.1$ KHz at -6dB(1.2)Less than  $\pm 2.2$ KHz at -6dB(2.4)

(When Pass Band Tuning Unit is

installed: less than

1KHz at -6dB)

FM\* More than  $\pm 7.5$ KHz at -6dB Less than  $\pm 15$ KHz at -60dB

Dimensions: 111mm (H)

× 241mm (W) × 311mm (D)

Weight: 6.1kg (5kg)

Spurious Response Rejection Ratio:

More than 60dB

#### HF/VHF/UHF AMATEUR AND MARINE COMMUNICATION EQUIPMENT



#### ICOM AMERICA, INCORPORATED

Sales Service Centers located at:

2112 116th Avenue NE Bellevue, WA 98004 Phone (206) 454-8155 3331 Towerwood Dr., Suite 307 Dallas, TX 75234 Phone (214) 620-2780

#### ICOM INFORMATION SERVICE

2112 116th Ave., N.E. Bellevue, WA 98004

Please send me: ☐ IC-551 specifications sheet; ☐ IC-251A specifications sheet;  $\square$  List of Authorized ICOM Dealers.

NAME ADDRESS

STATE.

=== You may send a machine copy of this form ==

#### **ANNUAL LAS VEGAS PRESTIGE CONVENTION**

# SAROC

#### **DUNES HOTEL & COUNTRY CLUB**

Las Vegas, Nevada JANUARY 1-2-3-4, 1981



Cocktail Party hosted by Ham Radio Magazine, Friday evening, for all exhibitors and FAROC registered guests.

Ladies Bingo and Program Saturday, included with SAROC registration.

Dunes Hotel Breakfast/Brunch, Saturday and Sunday included with SAROC registration.

Technical sessions and exhibits Saturday & Sunday, for SAROC registered guests. Saturday and Sunday Hourly awards, main drawing Sunday afternoon.

\$16.00 per person if received before Dec. 20 1980

Send check or money order to **SAROC**, P. O. Box 945, Boulder City, NV 89005 Refunds will be made if requested in writing and postmarked before January 1, 1981.

Special SAROC Dunes Hotel & Country Club room rate is \$35.50, plus room tax, includes telephone. Send deposit and request direct to RESERVATIONS MANAGER, Dunes Hotel & Country Club, 3650 Las Vegas Blvd. South, Las Vegas, NV 89109 or call toll free 1-800-634-6971

Clip and mail to **SAROC** REGISTRATION, P. O. Box 945, Boulder City, NV 89005 before December 20, 1980.

•			
Enclosed is \$	check or money ord	er (no cash) for	SAROC advance Registration
@ \$16.00 each, and		extra main drawin	g tickets @ \$1.00 each maximum of ten.
ОМ		CALL	CLASS
YL	lease print	CALL	CLASS
	ease print	CITY	
STATE	ZIP	Telephone no	and A/C
I have attended SAR	) C ti	mes. I plan to atten	d Friday Cocktail Party
I am interested in: ARRL.	Cocktail Party, CW, D	K, FCC. FM. MARS, RTT	Y
I receive: CQ, HAM RADIO	MAGAZINE. HAM RA	DIO HORIZONS, HR RE	PORT, QCWA, QST, RTTY, SPARKS/GAP.
73 WORLD RADIO		Put	illications. Please circle the ones received

SAROC"

BOX 945 • BOULDER CITY, NEVADA 89005

## If You Want The Finest



LABORATORIES

'MONARCH" 10, 15, 20 Meter "Tri-Band" Model TB5EM/4KWP



- Alpha 77DX: The ultimate amplifier for those who demand the finest.
- Eimac 8877 Tube 1500 watts of plate dissipation.
- 4.4 KVA Hypersil®, removable,
- plug-in Transformer. Oil-filled, 25 mfd Filter Capacitor.
- QSK CW: Full break-in, (2) vacuum relays
- Vacuum Tuning Capacitor.
  Ducted air cooling, large, quiet
- blower, computer grade.
  Warranty (limited) 24 months,
  tube by Eimac.
  Other ALPHA's: 78, 76CA, 76PA,
  78A, 274A, 778Y/(Export Only) 76A, 374A, 77SX (Export Only).










**Integrated Station** 



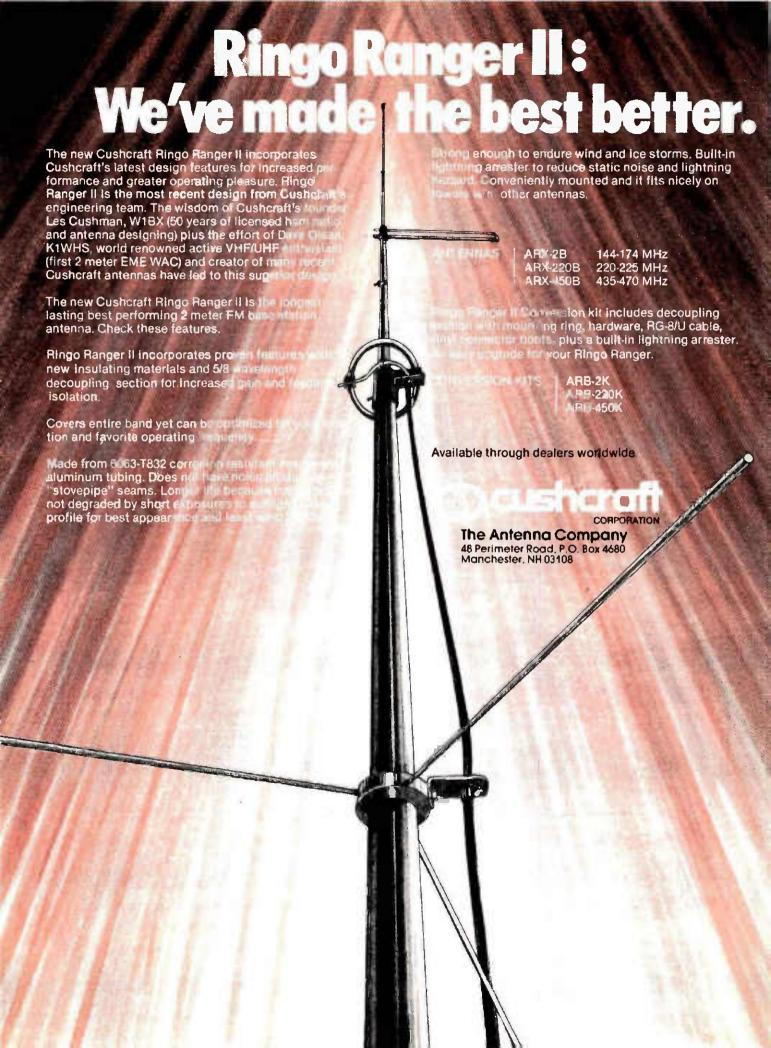
Phone Don Payne, K4ID, for Special Prices, Brochure, and OPER-ATING EXPERIENCE on the CX-11A and Alphas.

#### PAYNE RADIO

Personal Phone — (615) 384-2224 P. O. Box 100, Springfield, Tenn. 37172

- POWER OUTPUT: 150 watts CW/SSB output all bands
- (2) MRF 422 Finals.
  OPTIONAL POWER OUTPUT: 200 to 225 Watts CWI-SSB output
- SYNTHESIZED FREQUENCY COVERAGE: All amateur bands 1.8-30 MHz in full 1 MHz bands, plus 4 additional 1 MHz bands for future expansion.
- TWO PTO'S: Dual receiving, transceive on either, or split operation.
- QSK CW; Full break-in, vacuum relays. 300 Hz CW Filter built-in.
- SELECTIVITY: Two 8 pole plus one 4 pole filter deliver 20 pole 1.4:1 shape factor (6dB/60dB), plus post detec-
- tion 1.5, 1.0, .4 and .1 kHz bandwidth.

  BUILT-IN A/C supply, 115/230V, 50/400 Hz, Hypersil® transformer. IF shift, noise blanker, RF clipping, CW keyer, notch/peak filter.
  SERVICING: Self service easiest of any transceiver by
- using gold-plated sockets for transistor and IC replacement.
- RELIABILITY: Less than 1% failure. 99% of problems resolved in field.
- QUALITY: All military and computer grade. 100% American made.
- PRICE \$5900, mfg. by Signal/one Corp., Phoenix, AZ 85021.



## NEWSLINE

MORE FCC LICENSE FEE REFUNDS are to begin shortly, as the Commission begins Phase II of Its fee refund program. Under the Phase II program, all applicants who paid the FCC license fees of more than \$4 but less than \$20 between August 1, 1970, and February 28, 1975, are eligible for refunds. Almost all Amateurs who held licenses during that period should have a refund coming, but CBers, whose license was only \$4, will not.

To Apply For A Refund, request an instruction book with refund form from any FCC Field Office, or write the FCC Fee Refund Program (Phase II), Box 19209, Washington, D.C. 20036. Specific questions about the program can be answered by calling a special toll-free number, (800) 424-2901. Applications will be accepted until December 15, 1982, though applicants are urged to submit requests before next September 1. As a very large number of requests are expected, applicants will experience considerable delay.

requests are expected, applicants will experience considerable delay.

Phase I Of The Refund Program, recently completed, resulted in about \$49,000,000 being returned to FCC licensees. Phase I covered only fees of \$20 or above.

PLAIN ENGLISH AMATEUR RULES continue to move along at the FCC, with a draft covering the Amateur Satellite Service, and RACES as well, now circulating within the Commission. If this draft doesn't run into too much trouble, it's possible it could be out for public comment as soon as late fall. Plain English rules for both the CB and VHF Marine Services are already in effect, and the final version of the Radio Control rules should be out soon.

HAM RADIO MAGAZINE'S NEW EDITOR is Alf Wilson, W6NIF, who had joined the staff temporarily earlier this summer as technical editor. Alf, who'd long been one of Ham Radio's principal assistant editors under former Editor in Chief, WlHR, had come to New Hampshire just to help out in the difficult period following Jim's death in April. Happily for Ham Radio, he's now decided that he likes both the job and New Hampshire well enough to stay on Concurrently, Tom McMullen, WISL, has been named editor of Ham Radio Horizons. Tom vpromoted from managing editor in recognition of his fine work in the recent redirection of Ham Radio Horizons toward the mainstream of Amateur Radio.

"OPEN CHANNEL" IS THE NAME proposed for the United Kingdom's CB-type service, to be situated just above 900 MHz. Discussions have been going on for some time among Western European nations concerning a UHF CB service, and West Germany proposed assigning 928-930 MHz to such a service in Geneva last year. As NATO frequency coordination also involves the United States and Canada, this British proposal could well indicate the spec-

trum slot and direction for an internationally recognized UHF CB service.

What This Might Mean to the Amateur service isn't at all clear at this time. In the U.S., an ad-hoc committee to prepare a proposal for a 900-MHz Amateur band was discussed and approved by the ARRL Directors at Seattle. The committee is to be made up of Amateurs with experience in UHF spectrum management, to be selected by League President W2HD.


RECREATIONAL AREAS MAY BAN 2-WAY radios, two Ohio Amateurs learned. Visiting "Valley Fair" in Shakopee, Minnesota (owned by Cedar Point in Ohio), with their families, the two were informed that they had to surrender their handhelds to park personnel or leave the park. Rationale for the demand was that the radios could be used to "set off a bomb." The park manager also told the two that 2-way radios were barred from all park property. including the parking lots—surely news to the millions of CB-equipped motorists who visit such facilities!

THE WINNERS OF SEVEN SCHOLARSHIPS administered by the Foundation for Amateur Radio have been announced by the Foundation. The scholarships, amounts, and winners are: the John W. Gore Memorial Scholarship, \$900, WB4JZT; the Richard G. Chichester Memorial Scholarship. arship, \$900, WB8TDA; the QWCA Silent Key Memorial Scholarship, \$900, KAØBSR; the Radio Club of America, Inc. Scholarship, \$500, KAØDGT; the Edmund Redington Memorial Scholarship, \$500, N3GP; the Edwin S. Van Deusen Memorial Scholarship, \$350, WA2SFS; the YLRL Scholarship, \$300, KA8CSM. \$900, KAØBSR; the Radio

These Scholarships Were Open to all Amateurs holding at least a General class (or equivalent) license. Applications were received from 31 states and Denmark.

A NEW 10 GHZ DX RECORD, 757 km, was set July 12 when IØSNY/7 worked IW3EHQ/3 and I3SOY/3. Ten milliwatt Gunnplexers and one-meter dishes were used at both ends, from Brindisi on the south end to Col Visentin in the Italian Alps on the north. The former 10-GHz record, 633 km, was also held by Italians.

377,615 INDIVIDUAL AMATEURS were licensed in the United States by the end of July, continuing the increase noted every month this year.





Amateur Radio when they came across some hams chatting away near one of the international short-wave broadcast bands. Curiosity kept them tuned in, and they became interested in what these guys were doing. Such inquisitiveness often led to a bit of study and the subsequent obtaining

of an Amateur license of their very own. The increasing use of SSB for Amateur voice communications on the high-frequency bands caused this introductory route to ham radio to become much neglected in the past few years, since most SWL receivers were meant for a-m reception only. New, more sophisticated and more sensitive receiving equipment is deknown and active in the field about which he writes, and it is our pleasure to have him tell you a bit of the world he (and many thousands of others) listens in on.

He has asked for your reaction to the article, and we would like to second that suggestion. Let us know how you feel about the shortwave world. Not only will it tell Bob what your thoughts are but also will give us an idea of the direction of interest in the always changing world of communications and electronic hobbies. We anxiously await to hear your voice. You don't have to spend a lot of money on postage — a card will do just fine.

Editor.

#### Shortwave Listening

As active radio hams, many of us tend to ignore the world of communications outside our own bands. And vet, a considerable number of us first learned of Amateur Radio while listening to the exciting world of shortwave.

The fault is not entirely our own. Almost none of the presentday Amateur transceivers have general-coverage receiving provisions, so we spend our money in the most cost-effective manner we can, assuring ourselves of the best ham station we can afford.

Fortunately for us frequency browsers, there is a revolution going on in consumer shortwave receivers. New products by the dozens are now stocking the shelves of equipment dealers; many of these receivers offer hot performance at incredibly low prices.

Large-scale integration has been responsible for much of the abundance of high-quality, lowcost equipment. And as reluctant as many of us are to admit it, the CB boom was a strong catalyst in supporting the development of sophisticated microcircuitry which we now use in our own communications equipment. Frequency synthesizers, i-f strips, rf amplifiers, digital displays, and many other spinoffs from the CB industry have wended their way into our coveted rigs.

#### The New Breed

Not since the days of Hammarlund, Hallicrafters, Lafavette, and National have we seen such a parade of new shortwave receiving products streaming from the facilities of major manufacturers. Yes, they are mostly imported, but they carry the names of quality brands with which we are already familiar, such as Yaesu and Kenwood. Some bear the emblems of consumer-grade products like Radio Shack, Panasonic, and Sony. A few are domestic com-



The versatile NRD-515 from Japan Radio Company is available for \$1395.00 from Gilfer Associates (P. O. Box 239, Park Ridge, NJ 07656). The accessory memory unit is an additional \$250.00.



Although not designed for serious listening, the Heathkit SW-717 will provide an introduction to shortwave.

Luxury receivers are available for those with an unlimited expense account. An example of high quality is the National HRO-600 series.





# Shortwave Listening

Yaesu's FRG-7000 combines digital frequency readout with reasonable cost.





A lot of listening is packed into some lowcost multiband portables, but don't expect top performance or single sideband CW reception. Shown here is Radio Shack's former Patrolman-9 (unfortunately no longer available, but you'll find them at flea markets or in bargain flyers).



Sony's massive CRF-33K is one of the most sophisticated portables ever manufactured. It works well, and it's expensive!

munications companies like Drake, Heathkit, and McKay-Dymek. A sampling of these receivers is shown in the accompanying illustrations.

#### A World of Listening

If you haven't been listening to the shortwave bands lately, you're missing out on a lot of excitement. Spies, smugglers, revolutionaries, military maneuvers, Coast Guard rescues, emergency relief, foreign embassies, and a host of other activities tax the imagination. Even Radio Moscow has changed its hard-line anti-American stance. now soft-selling Socialism through informative, educational programming.

#### **WARC-79**

Last year, the World Administrative Radio Conference met in Geneva, Switzerland, to discuss international band planning for the next 20 years or so. Contrary to the impression given by most Amateur Radio publications, they did discuss a few topics other than ham radio!

One of the biggest plums was the restructuring of the microwave bands for satellite communications; another was the shortwave broadcast frequencies. Quite unexpectedly (and happily) the United States was not vigorously opposed in its presentations by third world countries, and we were generally satisfied with the progress made at the meetings.

The final ratifications are yet to be made, and we are not likely to see implementation of decisions for some years to come, and when they do come, they will hardly affect our shortwave listening habits.

#### The Band Plan

The shortwave bands are known officially as the "high frequency spectrum" (HF) and include 3 through 30 megahertz. In practice, few shortwave listeners (SWLs) listen higher than about 24 MHz.

Frequencies below approximately 10 MHz are primarily active at night, while those above 10 MHz are best monitored during daylight hours. The reason for this is the effect of the sun's radiation on our ionosphere, that electrically-active upper layer of our atmosphere which reflects some radio wavelengths while absorbing others.

In order to assure all services an equal opportunity to take advantage of the changing propagation at various frequencies, allocations are made in blocks throughout the spectrum. For example, international broadcasting occupies eight exclusive frequency segments in the 49, 41, 31, 25, 19, 16, 13. and 11 meter bands. In addition, broadcasting may be heard sharing the lower-frequency "tropical" bands of 120, 90, 75, and 60 meters. These wavebands correspond to frequencies centered around 26, 21, 17, 15, 11, 9, 7, 6 5, 4, 3, and 2 MHz.

As you can see, broadcasters have an opportunity to plan their transmitting schedules to correspond with the most favorable propagation conditions for their target areas at any time of day.

#### How about the utilities?

In SWL parlance, "Utilities" refers to non-broadcast two-way communications. Virtually every service which squeezes a mike button to talk, or expects a radio reply to its transmission, falls into that category. Ships, pleasure boats, aircraft, military operations, government communications, point-to-point correspondence, and many other services fit into this enormous polyglot. The shortwave bands are filled with routine day-to-day traffic . . . and also with mystery!

#### The spies

Because of the reliability of shortwave frequencies for long range coverage, many political upheavals and insurgencies are choreographed over the airwaves.

Naturally, we shouldn't expect to hear, "This is the CIA with the latest clandestine overthrow bulletin!" But knowing where to look and what to listen for can be very rewarding.

Since ham transceivers are extremely popular among subversives, much of the intrigue may be heard inside and outside the Amateur allocations. For long distance coordination, 20 meters is popular. Reportedly, Arab terrorists have been communicating at 14128, 14338-14348, and 14290 MHz (Black September group).

#### The numbers stations

Over the years, few unknowns have inspired so much controversy and speculation as the infamous (?) "numbers stations." Following a regular schedule, these powerful transmitters may be heard at all times of the day and night, any day of the week, and on dozens of alternate frequencies. While their contents differ. the format is the same. Most often, a woman's recorded voice will read a list of numbers. Typically, she will begin by announcing a two- or three-digit number, possibly the code of the party to whom the message is being directed. She then follows with a group count, informing the listener(s) as to how many 4- or 5-digit groups will follow. The message terminates abruptly, always without benefit of station identification!

Examples of these broadcasts are included on the informative cassette tape, "Sound Of Shortwave," available for \$5.95 postpaid from Grove Enterprises, Box 156A, Brasstown, NC 28902.

Who are these phantoms? Are they plotting to overthrow some government? One of the broadcasters (heard on the hour at 3060 and fifteen minutes past the hour on 3090 kHz) has been traced by sophisticated radio direction-finding equipment to Havana, Cuba. Others are reported near Washington, DC; Tampa, Florida; and

#### Shortwave Listening

even Portland, Oregon. Many others are scattered in foreign countries.

Do the numbers stations represent a threat? They have been monitored for over 20 years, so if their master plan is diabolical, they have certainly had enough time to implement it!

While most of these mysterious broadcasts are spoken in the Spanish language, some are in English, others are sent in CW. Still more may be heard in German and Slavik tongues.

Some frequencies most often reported include: 3060, 3090, 4670, 5812, 6772, 6840, 7341, 8418, 10570, and 14970 kHz. One avid Florida listener has reported over 300 different frequencies used over the last few years!

Perhaps one of our readers holds the key to this enigma that has been puzzling radio listeners for two decades. Won't you let us know?

#### The smugglers

No question about it, smuggling is a billion dollar industry. For the most part, contraband drugs, illegal alien immigrants, and weapons are brought from South America into the United States in boats and aircraft coordinated by conventional radio communications. While 20 meters is a popular spot for long-haul communications, 40 meters is used for closer work. Most of the chatter is in Spanish, but some speech is in English.

Are you thinking about hams organizing a direction-finding net to help our struggling law-enforcement agencies nab some of these purveyors of death? It's a big order; you would be informing on tough, ruthless, organized-crime activities.

#### Defense communications

With one-third of our Strategic

Air Command perpetually airborne, worldwide radio communications are vital. Listen to SAC on any of several network frequencies, upper sideband: 4725, 6761, 9027, 11243, 13241, 15041, and 17975 kHz.

The US Navy is a big user of spectrum space — in fact, the biggest! Among the most commonlyreported Navy frequencies are 3265, 4702, 6697, 6723, 9002, 11186, 11195, 11198 and 11267 kHz.

#### In-flight aircraft

While continental air routes communicate on vhf and uhf, longdistance communications across the oceans are maintained on high frequency links.

Among the most active frequencies maintained by Aeronautical Radio Incorporated (ARINC) are: 6526, 10093, 13356, 17941, and 21996 kHz. Dozens of additional frequencies may also be heard in use by international air carriers.

#### Listening guides

A few publications stand out as being especially helpful and accurate for shortwave listeners. Three of these are listed below.

#### Federal Frequency Directory —


Containing over 100,000 listings of US government communications agencies and locations in the 2-420 MHz spectrum, this directory is rapidly becoming the standard reference. It is extracted entirely from official government computer files; \$14.95 plus \$2.00 shipping and handling.

Confidential Frequency List — Concentrating on the 4-24 MHz shortwave spectrum, the CFL contains approximately 6000 of the most actively-reported utilities frequencies and their identifications; \$6.95 plus \$1.00 shipping and handling.

Both of these publications are available from Ham Radio's Bookstore, Greenville, New Hampshire 03048.

Radio Communications Guide — Features select lists of utilities communications in the most active hf, vhf, and uhf ranges. Some 2000 frequencies and their identifications: \$6.95 postpaid from Handler Enterprises, P.O. Box 48, Deerfield, IL 60015.

Amateur Radio is frequently thought of as a goal, an end unto itself. Quite to the contrary, ham radio is but one step in the enlargement of the fascinating hobby of communications. Give shortwave listening a try!





# charley's And es

BY JERROLD SWANK, W8HXR

### The Accent is on Antennas



Antenna photos by Charley Morgan, K1GZL, and the photo of Charley at the rig is by Yves Zornio, KA1DMN.



There are 51 angles to Charley's antennas in Berlin, New Hampshire, which include:

A seven-element, 20-meter wire quad firing into Sweden.

A five-element, 15-meter wire quad firing at San Francisco.

A three-element, 20-meter wire beam toward the west.

A three-element, 20-meter wire beam directed down the east

A three-element, 75-meter wire beam firing down the east coast.

The western-directed antennas fire across a valley with a drop-off angle of 12 to 15 degrees. The radio room is 750 feet (230 meters) above the valley floor. and 1835 feet (559 meters) above sea level.

These fixed antennas were chosen, rather than moveable or rotating ones, because of the desire for high gain with excellent front-to-back rejection. Also, large rotary beams would be impractical because of the high winds in the area. With a west or northwest wind over 35 miles per hour and snow falling at the same time, it will snow uphill at 5°. Can you imagine a rotating seven-element guad with a boom length of 80 feet (24 meters) in a wind which has reached 80 miles per hour?

Charley is a perfectionist when it comes to antennas. He does not need a so-called "California kilowatt;" a KWM-2 and a Heath SB-220 amplifier do the job nicely. Most of his time and money are spent improving his antenna array, thus he has not only an excellent transmitted signal, but an

almost unbelievable receiving record. How would you like, for example, to give a 5 by 9 report to a station running 5 watts to a dipole in Bahrein on the Persian Gulf? That is on 20 meters — not

Two incidents which remain in my memory show his dedication to antenna perfection: once when I was having dinner at Charley's former home in New Gloucester. Maine, he suddenly said, "Jerry, I hate to interrupt this meal, but I noticed that the reflector on my (40-meter) beam is about two inches low at one end."

He left the table and went out and pulled the rope to correct this

Another time I convinced him that the driven element on his 40meter beam was not properly resonated because he said that the



SWR changed when he switched his amplifier in and out. I told him that it should be measured either at the center of the antenna element or at the end of a half wave line, with a grid-dip meter.

He later said that he had corrected it — he had climbed the 66foot utility pole thirty times, and each time had lowered the antenna and trimmed it, until it was a perfect match. This, of course, cured the problem. It took just one day.

Whenever he found a spare piece of wire or foil, he buried it under the antenna. He even spread 2000 pounds of salt on the sandy ground in front of the antenna (at night) in a pine grove across the road.

When he and I were running phone patches for the men in Antarctica, the effort showed in his signals. In fact, he had, at one time, run phone patches for them with a DX-100 a-m transmitter (150 watts) on 40 meters.

I have a tape recording of Charley and me running patches. made at KC4VOS at Vostok, the Russian station in Antarctica. about 800 miles the other side of the South Pole. In spite of the fact that you can hear Charley on the tape complaining about the Stateside QRM, there is no sign of a single U.S. station on that 1-1/2 hour tape except for Charley's and mine. I was running my usual phased verticals and Charley his three-element wire beam. There must have been hundreds of kilowatt stations on the air, but not one can be heard on that tape. This shows what good antennas can do.

But now to the antennas in Ber-

lin. New Hampshire.

In the construction of this new array, he was just as careful. You will see in the photos some little black things on some of the wires. These are such things as lengths of rubber hose, and in one case even a hammer, suspended on the wires to bring them into such perfect alignment that all wires seem to be a single wire. Another item used in appropriate places is a small glass jar weighted with just enough sand to cause the desired sag in the wire.

While each of these things may only add a tiny fraction of a dB, the total makes a very effective

Now, Charley, tell us about the 20 meter quad:

"Okay, Jerry. This antenna (Fig. 1) fires into Central Sweden. Southern Finland, Moscow, and

continues on a great circle route to Bombay, India. The half-power point runs just south of England through Central France, Rome, and down into Israel.

#### Method of support

"This seven-element, 20-meter wire quad is supported by various types of poles. When I moved up to this location in 1972. I had five utility poles trucked up here from New Gloucester, Maine. Four of these poles are 55 feet (16.76 meters) and one is 60 feet (18.29 meters). At the top of these poles are two-by-fours and two-by-six boards, plus a few pipes for additional height.

"Three of these poles are in a direct line, and the other two are somewhat off the sides. Between the tops of the three lined-up poles are ropes. Some of the guad elements are on the poles at the correct height - others are in between. The tops of the quad elements are 5 feet (1.52 meters) below the tops of the highest ropes. To line up the tops correctly. I had to climb to the top of the superstructure at one end of the quad and look through it so I could determine what adjustments would have to be made so that all elements looked, as much as possible, like one wire when looking though the top of the quad. There are pulleys on some of these upper ropes, where a rope from slightly above passes through to the top of the quad element slightly below. The distance from the top of the quad element can be adjusted by putting a piece of stranded ground wire on the rope, with about 2 inches (5 centimeters) sticking out to catch on the pulley when the rope is pulled up. This then requires climbing the pole to the very top again to look through the quad elements to see if they are properly lined up. Between the poles, just below the

diamond shaped quad elements, runs another rope.

"This rope also has pulleys connected to it just below the quad elements, see Fig. 2. A rope from the bottom of the quad element runs through this pulley to a small pole down below. On this small pole, I have two nails sticking out to make a cleat, so that the rope can be wound on it. Fig. 3.

"This system has two advantages. By pulling or releasing the rope from the small pole, I can adjust the height of the bottom of the quad, again looking from the poles through the bottom until they are lined up. The other advantage is that wind hitting the back or front of the guad will not force the bottom of the quad far out of alignment. The sides of the guad are pulled out and the support ropes run to smaller poles made of relatively short tree trunks with two-by-fours added for additional support. These small poles are off the ends of the elements so that adjusting the ropes between the quad and the side poles allows the quad to assume a diamond configuration.

"After all this work had been completed, I noticed that the bottom section, where it slants up from the bottom, did not line up

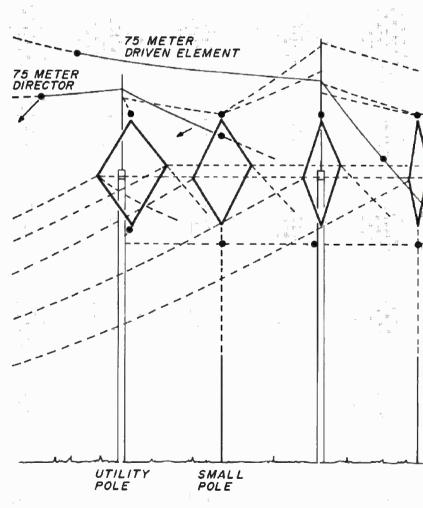
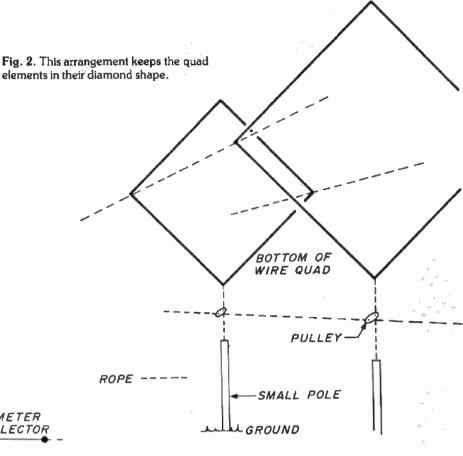
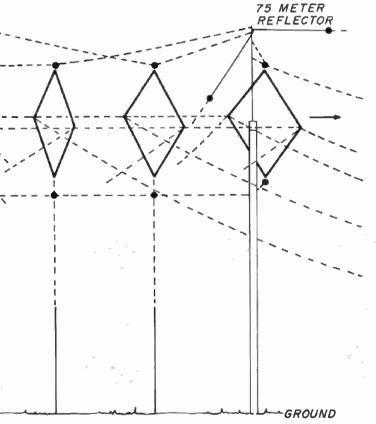


Fig. 1. K1GZL seven element wire quad to northern Europe — 20 meters.

as it should. So, I taped short pieces of rubber hose to the lower parts of the elements which were slanting up too high. Some of the quarter sections of elements had to be changed slightly. This was usually done by moving the sides lightly up or down. In some of the photos, you will notice other objects on the lower parts of the quad to help in the lining-up process.

"Except for the driven element, which is No. 12 (2.1 mm) insulated copper wire, all the elements are insulated No. 14 (1.6 mm) copper wire. Here are some dimensions:





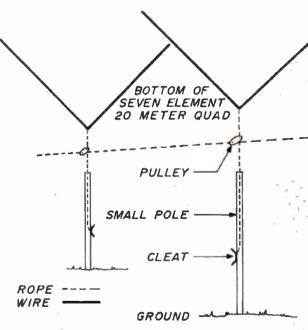


Fig. 3. This arrangement prevents wind from blowing bottom of quad out of alignment.

# **Angles**

#### **Spacing**

Driven element to first reflector, 13 feet  $4\frac{1}{2}$  inches (4.08)meters).

First reflector to second reflector, 14 feet 10 inches (4.52 meters).

Driven element to first director. 10 feet 8 inches (3.25 meters).

First director to second director. 11 feet 2 inches (3.40 meters).

Second director to third director, 14 feet 10 inches (4.52 meters).

Third director to fourth director, 14 feet  $6\frac{1}{2}$  inches (4.43)meters).

"The total distance from the front to back of the quad (the "boom" length) is 79 feet 5 inches (24.21 meters). The quad is in a diamond configuration and is fed at the bottom. The bottom is 38 feet (11.58 meters) off the ground, and the top is at 60 feet (18.29 meters).

#### Element lengths

Driven element 66 feet 41/4 inches

(20.22 meters).

First reflector

67 feet 113/4 inches (20.72 meters).

Second

reflector

69 feet 91/2 inches

(21.27 meters).

First director

65 feet 3½ inches (19.90 meters).

Second director

63 feet 5 inches

(19.33 meters).

Third director

63 feet 5 inches

(19.33 meters).

Fourth director

63 feet 5 inches

(19.33 meters).

"The SWR of the 20 meter quad is excellent throughout the phone band. Taking the velocity factor into consideration, I am using multiples of a half wave in determining the length of the feed line. The resonant frequency is very close to 14.280 MHz with an SWR

of 1.1:1; at 14.200, the SWR is 2.0:1; at 14.300 it is 1.5:1. The SWR curve rises a bit more steeply on the low side of resonance.

"To resonate in the CW portion of the band, all of the quad elements will have to be lengthened. For each 100 kHz lower in freguency add  $6\frac{1}{2}$  inches (16.5 cm). The wire Yagis should only be lengthened 3 inches (7.6 cm) for each 100 kHz in frequency.

"The 20-meter quad has a three-element, 75-meter wire beam running overhead. It seems to have very little effect on the 20meter quad.

#### 75-meter beam

"This 75-meter wire beam, with the ends slightly drooping, is firing to the southwest, down the Atlantic seaboard toward Florida and Central America. At any time during the hours of darkness, it usually covers thirty states with an excellent signal. Like the other antennas, it is fed by 50-ohm coax with a quarter-wave bazooka. The top of all three elements are at 65 feet (19.8 meters). They droop down to 40 feet (12.2 meters). This antenna seems to work best with this degree of slant.

#### Spacing


Reflector to driven element, 42 feet, (12.80 meters).

Driven element to director, 35 feet, (10.67 meters).


#### Element lengths

Reflector

125 feet 9 inches (38.32 meters).



View through the five-element, 15-meter quad toward San Francisco. The pole on the right supports the driven element of the 20-meter west beam.



Left, looking southwest toward the back of the seven-element quad, with the fourth director behind the camera. Below left. general view of the array at K1GZL, which uses more than 11,000 feet of polypropylene rope. Looking northwest, with one 20-meter, three-element wire beam firing west. Below. Charley Morgan with his Heath SB-220 amplifier and Collins KWM-2 transceiver. Father Moran, 9N1MM, of Katmandu, Nepal, once visited Charley to see first-hand what created the powerful signal from Berlin. New Hampshire.





Driven element 123 feet 2 inches (37.55 meters). Director 119 feet (36.28 meters).

"The SWR at the resonant frequency of 3865 kHz is 1.3:1, at 3895, it is 2.0:1. The SWR rises more slowly as you go below the resonant frequency, reaching 2.0:1 at 3790. Every 100 kHz lower will require the antenna to be lengthened 3 feet (0.9 meters).

"Any good balun will do the job the linear balun, or bazooka, does on all of these antennas.

"The bazooka has a wire connected to the hot side of the driven element as close to the feed point as possible. The wire runs down along the coaxial line about one inch from the feed line.

"The length should be about 95

per cent of a quarter wave. On 20 meters, I am using 15 feet 81/2 inches (4.79 meters). The wire is kept at about 1 inch (2.5 cm) spacing by pieces of garden hose taped between the feedline and wire. A good length for each piece of garden hose is 2 inches (5 cm). After the wire reaches this point from the center of the driven element it is simply taped to the outer braid of the coax.

"Incidentally, the elevation above sea level has nothing to do with the signal heading toward the ionosphere. The antenna height above the ground, and the slope of the land plus its conductivity, are very important factors. From here, the Presidential Mountain Range is in view — especially on clear days, not too far to the

southwest. To the northwest, a small bit of northeastern Vermont can be seen. To the northeast, one can see a mountain in Maine. To the north I can view a little of southern Canada, so three states and two countries are visible.

#### 15 meters

"The five-element, 15-meter guad, unlike the 20-meter guad. is fed at the top. The top is 30 feet (9.14 meters) off the ground. The bottom is only 15 feet (4.57 meters) up. The bazooka length is 10 feet 6 inches (3.2 meters).

#### Spacing

Reflector to driven element, 9 feet 2 inches, (2.80 meters). Driven element to first director. 7 feet 7 inches (2.31 meters).

# **Angles**

First director to second director. 7 feet 3 inches (2.21 meters). Second director to third director. 9 feet 5 inches (2.87 meters).

#### Element lengths

Reflector 46 feet 91/4 inches

(14.25 meters).

45 feet 81/4 inches Driven element

(13.92 meters).

44 feet 51/2 inches First director

(13.57 meters).

Second director 43 feet 1/2 inch

(13.11 meters).

Third director 43 feet 1/2 inch

(13.11 meters).

"To check the effectiveness of this antenna, which is aimed at San Francisco, I put up a reference dipole at the same height as the top of the quad, also firing in the same direction. With the aid of a coaxial switch, I could instantly change between the antennas. The S-meter on my KWM-2 showed 15 to 20 dB difference in favor of the quad over the dipole toward San Francisco. Down toward Los Angeles, my S-meter showed 10 to 15 dB, and in the direction of New Orleans the dipole caught up with the quad. Florida is 5 to 10 dB stronger on the dipole than the quad. Europe is much stronger on the dipole, showing how much gain and directivity the quad has.

"There are two three-element, 20-meter wire beams in the array. One is headed southwest and the other is toward the west. Here are the specifications on these:

#### Spacing

Reflector to driven element, 13 feet, (3.96 meters).

Driven element to director, 12 feet, (3.66 meters).

#### Element lengths

Reflector 33 feet 10 inches

(10.31 meters).



PAØGHB mobile. Gerard Vervenne, Terneuzen. Netherlands, with his Swan 350.

Driven element

32 feet 7½ inches (9.93 meters).

Director

31 feet 23/4 inches (9.53 meters).

"In front of these antennas, toward the west, the ground drops off at about 12 degrees. Also in front of these antennas, on the sloping ground, is a considerable amount of wire, and some metal, to aid the ground reflection. The wires are lying on the ground running north-south, to the west of the west antennas. They are two to three wavelengths long on 15 meters — spaced about one meter apart. This wire area is about 200 feet (61 meters) wide. I sincerely believe this helps the ground reflection by acting as a radio mirror. Firing west on 15 meters, I wanted to put out the maximum signal at about 15 degrees elevation for the strongest signal from the Mississippi Valley to the west coast and beyond.

"I thought I would try an experiment. By placing a mirror in front of a flashlight in a darkened room, and watching the light being re-

flected from the mirror — which was a little lower than the flashlight — I could control the angle at which the reflected light bounced off the mirror simply by tilting it. Tilting it down at 12 degrees, and watching the reflected ray, I could pretty well determine where to put the wires on the ground to get the best reflection centering on about 15 degrees. This has really paid

"The 20-meter antenna firing southwest is a three-element wire beam, 38 feet (11.58 meters) high, pointing down along the Atlantic coast to Florida and Central America.

"All of these antennas can be instantly connected to the transceiver through the coaxial switch. With the SWR being nearly identical on all three antennas, the loading is the same, and the rig does not need retuning once loaded to one of the antennas.

"This rapid switch certainly comes in handy when, as an example, someone asks if the frequency is in use. I simply switch to the antenna where the asking station is strongest, and let him know that it is in use. This has been very helpful.

"The advantage over one beam can, at times, be very rewarding. If an incoming signal from Europe is stronger on the back of the west antenna than on the southwest antenna, he is certainly located in southern Europe, and the reverse is also true. Stations in the U.S. can also be fairly well located by switching to the various antennas and checking the incoming signal strength. In the case of slight background of U.S. stations when working into Europe. I can switch to one of the west antennas and the European station will practically disappear, and the U.S. station will take over with a very strong signal.

#### Results

"So, what good does this all do? During the November, 1978, ARRL sweepstakes my friend Jim Breakall, WA3FET, and Bruce Long, WA3PTU, operated multiop from this station, and we came in first place. Most of the work was done with the 15-meter quad—at the time using four elements instead of five—and the three-element wire beam on 20 meters at 28 feet (8.6 meters) high. Some

of the contest was operated on the southwest 20-meter beam and the 75-meter, three-element wire beam. I am convinced that trying to improve the reflecting surface in front of an antenna is certainly worth all the effort. The ground here is wet clay.

"And that, Jerry, is the antenna story."

I am sure that many of you can visualize the antenna arrays and the amount of effort Charley has put into them. I wish, however, that you could hear what I have heard from almost daily contacts and on the tapes Charley has made for me.

When I get on the air around 2130 UTC, and want to talk with Charley, I listen around 14.260 until I hear him talking to friends overseas, and I put on my amplifier and say, "W8HXR." Back comes, "Roger, Jerry." His signal is usually about S-9 plus 10 dB.

I then turn off my amplifier, and when he gets ready to talk to me, he uses one of the 20-meter beams, and I am 50 dB over S-9, barefoot. I thus get the benefit of his antenna as well as my own modest array.

On just one day, March 19, 1980, I heard the following:

First, Charley called CQ DX, and when he stood by there must

have been hundreds of stations replying. It was not possible at first to single out just one. Finally, a single station emerged, DL7FC, Hein in West Berlin. There was heavy interference, but he was easy copy. He said that Charley's signal was so "tremendous" that he at first thought it was a local station.

Next was a mobile, PAØGHB. in Holland. His name is Gerard. He was lined up at the ferry slip. He said that Charley was 30 to 40 over S-9, and Charley was receiving him at the same strength, although he was only S-8 to me. He had picked up Charley earlier when he was going 100 miles per hour on the road from Rotterdam. Later, he received Charley at 10 over 9 while on the ferry. He was crossing the river to Goes, Holland, headed for his home in Terneuzan. He had a Hustler antenna and a Swan 350 in the car. I asked him to send me a photo of the mobile setup, which he did.

He had just returned from the world championship motorcycle racing — on ice — in Eindhoven! He said that the Russians won, as usual.

The next station was KØAX/DU2, near Clark Air Base, 65 miles from Manila, Phillipine Islands. His name is Tom and he is in the Navy.

Finally, after several other stations with equally strong reports in Budapest and Sweden, Charley was called by Igor, UK9CAE, 1400 kilometers east of Moscow, in the Ural Mountains. Igor has become a frequent contact, along with G3WRI in England. Igor said that Paul, G3WRI, and Charley were about the same strength — so dB over S-9.

Charley also has frequent contacts with Father Moran, 9N1MM, in Katmandu, Nepal, with equally strong signals both ways.

Such is the routine at K1GZL!

**HRH** 

Gerard's car and Hustler whip, which puts out a strong signal.



# from the RADAR people

#### Now

A PROFESSIONAL \$1000.00 RADAR SYSTEM THAT YOU CAN INSTALL IN MINUTES FOR LESS THAN \$300



**Seeker** 

LATEST IN ZONE PROTECTION !



- A Measure your speed with microwave efficiency.
- \* Check approaching & departing vehicle speeds.
- A Ideal for portable use X-band 10.525 GHz ± 15 MHz, 12V DC, 600MA, 100 MW power output.
- 🛣 Car rallies & races; ski contests; horse races; air shows; and many more uses.
- ★ 10 200 MPH readout accuracy greater than ± .5 MPH.
- Built-in test circuitry for 25/50 MPH.

RADAR-FOR ACCURATE SPEED VARIFICATION!

1636 W. 240th STREET HARBOR CITY CALIFORNIA 90710 (213) 539-9500

#### UPGRADE YOUR KNOWLEDGE OF —

- BASIC THEORY VHF-UHF ANTENNAS REPEATERS
- ADVANCED OPERATING TECHNIQUES
   HF PROPAGATION
- RTTY DIGITAL APPLICATIONS RFI PREVENTION
- PROGRAMMED LEARNING TEXTS FCC LICENSE GUIDES
- DX HINTS REPAIR TECHNIQUES

For our latest list, send your name & address to:

HAM RADIO'S BOOKSTORE • GREENVILLE • NH • 03048



# Bind 'em

Keep those valuable issues of both Ham Radio and HDRIZONS like new. Prevent smears, tears and dog ears. Bind 'em tegether and enjoy for vears to come. You'll be happy you did!

**HAM RADIO BINDERS** Beautiful buckram binders complete with date labels. Available in our new large size to accommodate HAM RADIO'S helty issues.

☐ HR-BDL

Each Just \$6.95 3 for \$17.95

#### **HAM RADIO MAGAZINE FILES**

Your collection of HAM RADIO Magazines is a valuable resource. Here's a brand new, inexpensive way to store them. These sturdy cardboard magazine files keep them clean, neat and up front where you can use them for quick and easy reference.

□HR-HRMF

\$1.95 each 3 for \$4.95

#### HAM RADIO HORIZONS BINDERS

Handsome washable binders complete with date labels

HR-HRDL

Each Just \$6.95 3 for \$17.95

#### **HORIZONS MAGAZINE FILES**

Your collection of Ham Radio HORIZONS is a valuable resource. Here's a brand new, inex-pensive way to store them. These sturdy cardboard magazine files keep them clean, neat and up front where you can use them for quick and easy reference.

☐ HR-HRHF

\$1.95 each 3 for \$4.95

#### **ORDER TODAY**

Ham Radio's Bookstore **GREENVILLE, NEW HAMPSHIRE 03048** 

> OR CALL TOLL FREE 1 (800) 258-5353

BINDERS		FILES		
	\$6.95 ea. 3/\$17.95	□HR-HRMF	•	
	□ CHARGE		□VISA	
Card Numbe				
Name				
Address _				
City				
State		Zio		



# **Burglars**

#### The ripoff

Far too many hams have had the experience of being robbed. Perhaps you're one of them; you pull into your driveway and discover that your front door is ajar. You hope it was the wind; a step inside, and you know it wasn't. The living room is a shambles . . . no more TV. Your video system is gone, along with your complete hifi set up . . . and those expensive new speakers!

You head for the radio room, hoping they may have overlooked your expensive ham equipment. All that's left are some ground cables and the cut ends of some RG-8/U that leads to the roof. They cleaned out your high-frequency rig, 30-ampere power supply, tuner, and wattmeter, and have even rifled through the drawers to find your new Kenwood handheld and its mobile amplifier. If only you'd had an alarm system . . .

Or, how about that quick dash into the drugstore to pick up some suntan lotion before your weekend outing. You're probably in there only five minutes, and when you return to the car, the door is ajar and the dome light is on. Maybe you didn't close it tight. You did — they didn't.

Your dash is clean of equipment. Not only did they find the obvious 25-watt, 2-meter rig, but they also followed the coax to your 160-watt amplifier, and even nailed your Bird wattmeter in the glove compartment. Once again, if only you'd had an alarm system . . .

#### Security systems

Until recently, security systems were affordable only by businesses. Seldom could you get by for less than \$2,000, spent on completely taping all windows, doors, and vents with a loop se-



PERIM-A-TRONTM by Universal Security Instruments, Inc.

curity system. Everything was expensive — especially the labor involved in covering all possible entrances with silver tape. This perimeter type of security system is still in use today — and it's still costly. Maintenance is not all that easy on this type of system, either. Vibration will sometimes put a hairline fracture somewhere in the tape that completes the circuit; you can spend hours looking for the elusive break.

Let's take a look at some different types of systems, and you'll be surprised how affordable they are in providing you top-notch protection from intruders, and giving you confidence that, when you're away, your ham equipment will stay put.

#### Perimeter systems

Perimeter systems encapsulate your home, office, or vehicle with an entry warning alarm. When someone breaks the glass, the small metal tape breaks and the alarm goes off. In vehicles, opening a door will usually turn on the dome light. When the light comes on, the alarm goes off. Perimeter systems are good if the intruder uses a normal entry approach. However, if he climbs through the window of your vehicle, if he cuts a hole in a wall to enter your business, or if he slides through unprotected louvered windows to enter your home, the perimeter system will remain armed — but with the burglar inside.

#### **Ultrasonic System Control Center**





Seeker 1, Seeker Security System, Inc.

#### Zone protection systems

These systems cover a specific area that is susceptible to intruders:

Inside vour vehicle:

Inside the trunk of your car;

In your living room, where you keep your gun collection;

In the radio room:

Inside your business, where valuable merchandise is kept;

In a hallway, through which any intruder would have to walk.


There are two familiar types of zone protection systems on the market today. One is the ultrasonic alarm system, and the other is the radar alarm system. We should also mention the more exotic, and more expensive, types of zone protection systems, such as laser beams, infrared light sources, and normal light sources. These are not as popular as the ultrasonic or the radar alarm systems.

#### Ultrasonic systems

Ultrasonic systems usually consist of an ultrasonic transmitter and a separate ultrasonic receiver. The ultrasonic transmitter sends out audio waves of around 23,000 hertz, transmitted from an amplifier of approximately 2 watts. Some people can hear these ultra-high-frequency sound waves. Dogs will go bananas when the sound transmitter is

aimed at them. And some people even complain of severe headaches when standing in a room protected by ultrasonic audio waves.


The receiver is pointed toward the ultrasonic transmitter from a distance of up to about 40 feet. Many times, you can bounce ultrasonic waves off of walls. A 2-watt ultrasonic transmitter can cover up to about 750 square feet of a concrete and steel warehouse. It will cover up to about 400 square feet of a normal room with carpets and curtains. When someone enters the protected room, the ultrasonic receiver detects a slight variation in the intensity and frequency of the returning



RF Field Disturbance System (Radio Shack)

# **Burglars**

100 foot radar alarm sensor mounted outside to protect sliding glass doors.



sound waves. These variations are caused by blocking of the ultrasonic waves as well as by Doppler shift. The receiver usually contains an alarm system that sounds a very loud horn; it may also activate lamps or alert the police automatically by telephone. Most ultrasonic systems have an entrydelay feature that allows you to go over and safely switch off the alarm before it wakes up the whole neighborhood. Ultrasonic systems are relatively inexpensive many are available for under \$100.

Ultrasonic alarms do have some drawbacks that cause them to false trigger. Besides sounding off when an intruder enters the protected area, they may also go off on other occasions, in response to such "intrusions" as these:

Wind currents from an open window;

Moving draperies at an open window:

Air-conditioner wind currents;

Fireplace hot-air currents:

The tinkling of keys;

High-frequency noises from outside, such as disk brakes or emergency-vehicle sirens;

Nearby radio transmissions from your ham rig.

Because of the relatively low price of ultrasonic systems, plus the ease with which additional ultrasonic transmitters can be brought into the system, these alarms are still quite popular with those getting started by protecting a specific room.

#### Radar alarms

Radar alarm systems, like ultrasonic alarms, also protect specific areas. However, radar alarms do not emit acoustic waves; they transmit electromagnetic radio waves at a frequency of 10,525 MHz. This is the same frequency used by the police for their own radar equipment. Driving near a home protected by a radar alarm will immediately set off your radar speed detector!

The power output of a typical



100 foot white radar sensor protects three rooms all at once.



40 foot rectangular white radar sensor protects room and radio equipment.

radar-alarm transmitter is about 5 milliwatts. Larger transmitter horn assemblies may put out as much as 20 milliwatts. A 5-milliwatt radar-alarm system easily covers a distance up to 40 feet. Larger, 20milliwatt radar systems may cover distances up to 100 feet. When translated into zone protection, a small radar system at 5 milliwatts easily covers a couple of rooms. The larger radar transmitter may cover up to four or five rooms or even a complete 100-foot-long steel and concrete warehouse!

Although radar security systems are more expensive than ultrasonic systems, they have some distinct advantages for their slightly higher price:

They are immune to air currents and temperature thermals. This means they may be used outside.

Radar systems are immune to high-frequency tinkles, disk brakes, and mechanical-siren sounds.

Radar systems won't give you that sound-induced headache!

Radar waves can propagate through walls, curtains, glass, and other nonconducting materials. You can hide the radar transmitter behind anything that doesn't contain metal.

You can cover a much larger area with radar than you can with ultrasonic security systems.

Home alarm control box blends well with hi fi equipment with wood grain finish.



#### Fewer falsing problems with radar

Radar security systems have far fewer falsing problems than conventional ultrasonic security systems. Here are some examples.

A radar security system would work well in an open garage. Ultrasonic detectors would be set off by wind currents.

Let's say you need to protect an outside patio area. Birds frequent the area and many times will fly within inches of your security system. Ultrasonic detectors would probably be set off as the birds fly through the ultrasonic wave patterns. Radar detectors, on the other hand, would discount any fastmoving object, their microprocessor "brain" knowing that burglars normally don't travel at the speeds of 40 to 50 miles an hour! Sophisticated radar alarm systems can be set to sound off only when a detected object is moving at a predetermined speed. Some alarm systems detect only targets moving at two to five miles per hour. Someone moving, bending over, turning, or creeping in a protected area would certainly trip the alarm. A high-speed bird, or a fast-moving cat, would not trigger the radar alarm. Even passing vehicles would not create a problem, unless someone's going by pushing a car that's run out of gas.

#### **Options**

With both the radar and ultrasonic alarm systems, there are plenty of add-on options. Lights, bells, whistles — even remote panic buttons that let you sound the alarm from your bedside. Built-in battery back-up systems are available to keep the alarm functional in the event the burglar cuts off your ac power.

Almost every alarm system has a built-in entry and exit delay system. This lets you get to the little black box and turn it off before it denounces you as an intruder.

#### Car systems

Both the ultrasonic and the ra-

# Antenna Baluns





1 Kw CW, 3 Kw PEP input. For dipoles, inverted Vees, beams, quads.

Dependable. Takes temporary overloads in

Specify 1:1 or 4:1 ratio.

Model 1K \$32.50

2 Kw CW, 6 Kw PEP input. Far more rugged than any other balun made for amateur use. Specify 1:1 or 4:1 ratio.

Model 2K \$42.50



2 Kw CW, 6 Kw PEP input. Our heavy duty balun with mounting bracket for 2" mast or boom.

Specify 1:1 or 4:1 ratio.

Beam Balun \$47.50

#### Only Palomar Baluns Have All These Features

- RF toroidal core for highest efficiency.
- Teflon insulated wire.
- Stainless steel hardware. Won't rust.
- Epoxy filled case. Waterproof.
- Wideband 1.7 to 30 MHz.
- White case to reflect the sun.
- Lightning protection built in.

Free brochure sent on request

How many lightweight baluns have you burned out already? Install the balun that will stay up there working year after year.

To order, add \$3 shipping/handling. California residents add sales tax.

# Palomar Engineers

Box 455, Escondido, CA. 92025 • Phone: [714] 747-3343

dar detector system may be capable of operating on 12 volts. Some will work well inside a vehi-

Another interesting type of vehicle alarm is one that detects vibrations, glass breaking, or a door opening in a vehicle. Depending how you have it hooked up, it will either sound your horn or activate your pocket-sized beeper. The system works on CB radio-control frequencies, or at 72 MHz, and you can be as much as 2 or 3



Window decals warn of alarm protected premises.

miles from your vehicle and still receive the alarm on your beeper. It's ideal if you need to go up to your office but have to leave your car in a questionable parking lot. A special, coded signal is used to set off your beeper.

#### Do it now

Right now is the time for security system planning. A recent survey indicates that buyers of security systems are predominantly those who have recently been robbed. Why tempt fate with a ham shack full of equipment? Look into microprocessor-based security systems and find out what peace of mind it's possible to have, knowing your ham equipment is protected against theft.

HRH

An Extraordinary Offer to introduce you to the benefits of Membership in ONICS BOOK of these 24 unique electronics books any (values to \$1012) for only with a Trial Membership in the Book Club that guarantees to save you 25% to 75% on a wide selection of electronics books Telephones The ECTADNICS Understanding omputer Electronics MUSIZERS COMPLETE ADVANCED RADIO CONTROL.
Including Rockets & Robots— 1059-448 p.—The Complete Handbook of Magnetic Record 106 EASY
ELECTRONICS PROJECTS
Beyond the Transistor

### Facts About Club Membership

 The 6 introductory books of your choice carry publisher's retain prices of up to \$101.70. They are yours for only \$2.95 for all 6 (plus postage/handling) with your Trial Membership.

• You will receive the Club News, describing the current Selection

tions. Alternates, and other books, every 4 weeks (13x a year) If you want the Selection, do nothing, it will be sent to you automatically. If you do not wish to receive the Selection, or if you want to order one of the many Alternates offered, you simply give instructions on the reply form (and in the envelope) provided and return it to us by the date specified. This date allows you at least 10 days in which to return the form if, because of late mail delivery, you do not have 10 days to make a decision and so receive an unwanted Selection, you may return it at Club ex-

◆ To complete your Trial Membership, you need buy only four additional monthly Selections or Alternates during the next, 12 months. You may cancel your Membership any time after you purchase these four books

♠ All books — including the Introductory Offer — are fully return able after 10 days if you're not completely satisfied

◆All books are offered at low Member prices, plus a small

postage and handling charge.

Continuing Bonus If you continue after this Trial Membership rou will earn a Dividend Certificate for every book you purchase Three Certificates plus payment of the nominal sum of \$1.99 will entitle you to a valuable Book Dividend of your choice which you may choose from a list provided Members.

ay we send you your choice of 6 of these practical May we sent you your close Minne-and-money-saving books as part of an un-usual offer of a Trial Membership in Electronics Book

tronic Circuits (\$15.95)

Here are quality hardbound volumes, each especially designed to help you increase your know how. earning power, and enjoyment of electronics. Whatever your interest in electronics, you'll find Electronics Book Club offers practical, quality books that you can put to immediate use and benefit.

This extraordinary offer is intended to prove to you through your own expenence, that these very real advantages can be yours...that it is possible to keep up with the literature published in your areas of interest, and to save substantially while so doing. As part of your Trial Membership, you need purchase as few as four books during the coming 12 months. You would probably buy at least this many anyway, without the substantial savings offered through Club Membership

To start your Membership on these attractive terms, simply fill out and mail the coupon today. You will receive the 6 books of your choice for 10-day inspection. YOU NEED SEND NO MONEY, If you're not delighted, return the books within 10 days and your Trial Membership will be cancelled without cost or obligation.

ELECTRONICS BOOK CLUB, Blue Ridge Summit, Pa. 17214

### ELECTRONICS BOOK CLUB

Blue Ridge Summit, Pa. 17214

Please open my Trial Membership in ELECTRONICS BOOK CLUB and send me the 6 books circled below. I understand the cost of the books I have selected is only \$2.95 for all 6, plus a small shipping charge. If not delighted, I may return the books within 10 days and owe nothing, and have my Trial Membership cancelled. I agree to purchase at least four additional books during the next 12 months after which I may cancel my membership at any time.

800 806 861 887 971 1006 1059 1066 1097 1113 1119 1136 1146 1167 1168 1169 1196 1199 1212 1222 1225 1234 1255 8224

Name	Phone
Address	
City	
State	Zip
<ul> <li>(Valid for new Members only For</li> </ul>	eign and Canada add 15%.) T-1180

## estions wers

Entries for this column must be by letter or post card, only. No telephone requests will be accepted. All entries will be acknowledged when received and those judged to be most informative to the most Amateurs will be answered by return mail. Questions must relate to Amateur Radio.

Readers are invited to send a card naming the question they feel is most useful in each issue. Each month's winner will receive a prize, and there will be a prize for the most popular question of the year. In case of two or more guestions on the same subject, the one arriving here the earliest will be used.

A resounding thank-you to everyone who sent in a card, or tacked a note to their letter, registering a vote for the most useful question in previous issues.

The winner thanks you too, and the lucky guy for July is KA8COI with his question about voltages between pieces of equipment.

### Ringing in my ears

When I use an audio filter with a narrow bandwidth, what causes the ringing sound? Is there anything I can do about it? - Ed Hall, AF3S.

The easy way to answer that is to say that the filter rings because of the narrow bandwidth. But, that wouldn't tell you much.

Tuned circuits tend to become "excited" by energy applied to them, and the sharper that tuned circuit is, the greater the effect of the excitement. Tuned circuits are sharp when there are few losses in the circuit, and they are broad when the losses are high. If there are few losses, the energy applied can flow within the circuit, and will stop when the natural resistance of the wire dissipates the energy. The classic example is a capacitor and inductor hooked in parallel. Charge the capacitor, then remove the voltage source. The energy on one side of the capacitor tries to get to the other, but, along the way it runs into the coil. The coil first opposes the current flow. then gives it a push, which results in the opposite plate now being charged. The current then tries to go the other way, and this keeps happening until the electrons are

at rest and the charge is equal on both plates. This back-and-forth action is called the fluwheel effect. with stored energy circulating back and forth much in the manner of the balance-wheel in a clock.

The new breed of filter uses ICs, and so closely imitates the action of the tuned circuit they replace that they, too, exhibit this "energy-storage" or "ringing" characteristic. Quartz crystals, used in filters at the i-f of your receiver, also have the same problem at narrow bandwidths.

There is not much you can do about it, since this characteristic is part of what makes a narrow filter work. It is possible to build filters that are sharp and do not have this ringing characteristic, but they are very, very expensive.

You could introduce some loss in the circuit by loading it down with resistors, but then it would not be narrow any longer.

One thing to try: since the greater the amount of energy you apply the longer it will ring, keep the volume down as low as you can and still copy the signal you want. Less energy (low volume) will shorten the "ring" time, and make things that much clearer. Try it with a tuning fork or a bell.

Belt it a good one and see how long it takes to stop ringing; tap it softly (less energy input) and it will become quiet in less time.

### **Mobile QSLs**

When operating mobile or portable, what is the acceptable practice in QSLing? Does the operator use his regular QSL card? — Warren Tuiskula, KA1JL

Certainly, you can use your regular QSL card. All that's necessary is to show where you were when the contact was made. There's no legal requirement for anything on a QSL card, or even for the card itself — a QSL card is a courtesy to your fellow ham. Some hams collect them just for the fun of it, and others need them to validate a claim for an award or certificate of some sort.

Keeping that in mind, it is easy to just write your location on the card when you made the portable or mobile contact. Putting the county on the QSL is especially thoughtful, since many hams are working toward a County-Hunter's award or endorsements.

If you are going to be at one portable location long enough to make a number of contacts, an inexpensive rubber stamp giving the added information will save you a lot of writing. Leave your permanent address intact, however, so the other guy can send you one of his cards if he so desires.

### "M1" or "/1"

I operate mobile CW quite a bit, and have signed "/M2" through "/M9" at various times. When I go to New England, I will sign "M1," but the country of San Marino is assigned M1 and I don't want to cause DX pile-ups when I am only in Vermont. Is "M1" okay in the first district? — Donald E. Wagner, W2QFC.

There is no requirement to place any modifier whatsoever after your call when operating mobile or portable. Read Section 97.84 of the FCC Rules, pertaining to station identification. The only modifiers you must append to your call are either the "interim" identifier (usually two letters) while you are waiting for your new ticket after upgrading, or the letters "RPT" or "R" if you are a repeater, (or "AUX" if you are an auxiliary station).

It makes sense, though, and is a courtesy to your fellow ham, to place a "/1" or whatever after your call, but there's no need to specify "mobile" or "M" unless you want to make a point of it.


### Going in circles

What does circular polarization mean? What is the difference between right hand and left hand circularity? I've seen these terms several times when reading about the OSCAR satellites. — Richard Clark, KA9HTW.

Good question, and one that bothers a lot of people. You've seen hundreds of 2-meter Yagis with their elements all horizontal — that's horizontal polarization. You've seen some Yagis and most ground-plane antennas, as well as the whip on a mobile installation, with the elements vertical — that's vertical polarization. Both are called plane polarization, because the maximum radiation is in a relatively flat plane parallel to the element that is doing the radiation.

Now, suppose you have a horizontal element, and place a vertical element in front of it. If you feed both of them exactly the same, you will have bipolar radiation — half vertical, half horizontal. However, if you connect a short length of feedline between the two, with the length cut to pre-

## New! Ham Operator's Chronographic "GMT"



Never wonder or worry again about the time to try for a contact or whether the time of your log entry is accurate.

New, specially calibrated GMT — the 24-hour watch built with space-age technology — instantly converts any time on earth to Greenwich Mean Time.


Without any need for adjustment, the GMT routinely displays the date, day of the week, hour, minute and second — and the instant you need it — with a touch of a button flashes Greenwich Mean Time in a special display window.

An amazing electronic breakthrough for the ham operator. Stainless or goldtone, with scratch-proof, shatter-proof mineral crystal face. One year limited warranty with your complete satisfaction guaranteed or your money back.

tion guaranteed or your money back.
CREDIT CARD HOLDERS IN A HURRY? CALL TOLL FREE (800) 358-9999 In California (800) 862-4999
Rush me my "GMT" 24-HR. Watch today: My check is enclosed

Rush me my "GMT" 24-HR. Watch today: My check is enclosed   Stainless, \$84.95 each
Goldtone, \$104.95 each
Add \$2.50 per order for delivery. In California add 6% sales tax.  Name
Address
City
State Zip
Or Charge To:
☐ VISA ☐ ☐ Master Charge
Card No.
Exp. Date
Signature
SEND ORDER TO: S.A. Direct Marketing Dept. H-11, 6519 Ave. Del Paraiso Carlsbad. CA 92008
1980 S.A. Direct Marketing

For Reader Service Information See Ad Index



### Order today! NEW 1981 RADIO AMATEUR CALLBOOKS READY DECEMBER 1st!

The latest editions will be published soon! World-famous Radio Amateur Callbooks, the most respected and complete listing of radio amateurs. Lists calls, ilcense classes, address information. Loaded with special features such as call changes, prefixes of the world, standard time charts, world-wide QSL bureaus, and more. The U.S.Edition features over 400,000 listings, with over 100,000 changes from last year. The Foreign Edition has over 300,000 listings, over 90,000 changes. The new 1981 Callbooks will be available on December 1, 1980. Place your order now.

		Each	Shipping	Total
۵l	JS Callbook	\$17.95	\$2.55	\$20.50
	ereign Callbook	\$16.95	\$2.55	\$19.50

Order both books at the same time for \$37.45 including shipping.

Order from your dealer or directly from the publisher. All direct orders add \$2.55 for shipping. Illinois residents add 5% sales tax.



SPECIAL LIMITED OFFER! Amateur Radio Emblem Patch only \$2.50 postpaid

Pegasus on blue field, red lettering, 3 " wide x 3" high. Great on jackets and caps. Sorry, no call letters.

ORDER TODAY!



cisely the right length, you will introduce a phase shift between the two antennas. The result is that one antenna receives its energy a bit earlier, or a bit later, depending upon your point of view (is a bottle half empty or half full?). This difference in phase creates "circular" polarization. There is still some vertical energy, and some horizontal, but there is also some at each angle in between.

Circularity direction is determined by the phasing line, and by which antenna receives the energy first. Right-hand circular means that the energy appears to rotate in a right-hand (clockwise) direction if you stand behind the antenna and sight along it in the direction it is pointing (IEEE definition). Left-hand is just the opposite, as viewed from behind the antenna.

Circular polarization is useful in overcoming signal fading caused by movement of the satellite. If OSCAR had a simple dipole, you would receive the signal loud and clear when the dipole was oriented the same as your receiving antenna, but when the satellite moved, causing the antenna to tilt to perhaps right-angles compared to yours, the signal could be as much as 30 or 40 dB weaker! With circular polarization, it doesn't matter what the position of the satellite is, there'll always be some signal for your plane-polarized antenna to receive. If you were to put up a circularly polarized antenna, you would be picking up energy from all angles, and you would note an increase of 3 dB over your plane-polarized an-

### Sudden SWR

What are the most likely causes of a sudden loss of output power, with attendant increase in SWR, on just one band of a multiband dipole or vertical antenna? I have both a 20/15/10 dipole and a ground-mounted 18AVT vertical, and this has occurred on both recently. — Ralph Foster, N5BUW.

Since it happened on two different antennas, you can rule out any problem with the traps (unless you did something that clobbered the same band traps on both antennas). Also, since it happens on just one band, you can eliminate the coaxial cable as a suspect.

It sounds as though your rig is breaking into parasitic oscillation on one band. This could be because it doesn't like the load presented by the antenna on that frequency. Some final-amplifier stages will oscillate if they don't see a nice resistive load.

Get a wavemeter (most dip oscillators will work as a wavemeter, too), and the next time it happens, go looking for the radiation. It could be in a different part of the band, or completely outside the band (that's why the SWR is up—your transmitter is putting out energy on a frequency that the antenna isn't made for).

If you find this to be the case, ask the manufacturer for a cure, or, fool the transmitter into thinking the load is good by putting a Transmatch in the line. You could also change the length of the feedline by a few feet, but this could work either way — it might make matters worse, or better.

### Suggested reading

The ARRL Antenna Book, 13th Edition, Chapter 12, "Antennas for Space Communications," American Radio Relay League, Newington, Connecticut 06022; \$5 (plus \$1 shipping and handling) from Ham Radio's Bookstore, Greenville, New Hampshire 03048.

HRH

### Save on Scanners! **NEW Rebates!**

Communications Electronics," the world's largest distributor of radio scanners, celebrates Christmas early with big savings on Bearcat synthesized scanners. Electra Company, the manufacturers of Bearcat brand scanners is offering consumer rebates on their fantastic line of crystalless scanners purchased between September 15 and November 15, 1980.

We give you excellent service because CE distributes more scanners worldwide than anyone else. Our warehouse facilities are equipped to process thousands of scanner orders every week. We also export scanners to over 300 countries and military installations. Most items are in stock for quick shipment. Do your Christmas scanner shopping early and order today from CE!

### Bearcat®300

The Ultimate Synthesized Scanner!
List price \$519.95/CE price \$329.00/\$20.00 rebate
Your final cost is a low \$309.00
4-Band, 50 Channel • Service Search • Nocrystal scanner • AM Aircraft and Public
Service bands. • Priority Channel • AC/DC
Bands: 32-50, 118-136 AM, 144-174, 421-512 MHz.
The new Reservet 300 is the most advanced subcr The new Bearcat 300 is the most advanced automatic scanning radio that has ever been offered to the public. The Bearcat 300 uses a bright green fluorescent digital display, so it's ideal for mobile applications. The Bearcat 300 now has these added features: Service Search, Display Intensity Control, Hold Search and Resume Search keys Separate Band keys to permit lock-in/lock-out of any band for more efficient service search.

Bearcat® 250
List price \$419.95/CE price \$259.00/\$20.00 rebate
Your final cost is a low \$239.00
Stores • Recalls • Digital clock • AC/DC
Priority Channel • 3-Band • Count Feature.
Frequency range 32-50, 146-174, 420-512 MHz.
The Bearcat 250 performs any scanning function you could possibly want. With push button ease you can program up to 50 channels for automatic monitoring.
Overseas customers should order the Bearcat 250FB Overseas customers should order the Bearcat 250FB at \$349.00 each. This model is like a Bearcat 250, but designed for international operation with 220 VAC/12 V DC power supply and 66-88 MHz low band coverage instead of 32-50 MHz.

Bearcat® 220
List price \$419.95/CE price \$259.00/\$20.00 rebate
Your final cost is a low \$239.00
Aircraft and public service monitor. Frequency
range 32-50, 118-136 AM, 144-174, 420-512 MHz.
The Bearcat 220 is one scanner which can monitor all
public service hands plus the expiting AM aircraft band public service bands plus the exciting AM aircraft band channels. Up to twenty frequencies may be scanned at the same time. Overseas customers should order the tree same time. Overseas customers should order the Bearcat 220FB at \$349,00 each. This model is like a Bearcat 220, but designed for international operation with 220 V AC/12 V DC power supply and 66-88 MHz low band coverage instead of 32-50 MHz.

### NEW! Bearcat® 210XL List price \$319.96/CE price \$209.00/\$20.00 rebate Your final cost is a low \$189.00

18 Channels • 3 Bands • Crystalless • AC/DC Frequency range: 32-50, 144-174, 421-512 MHz. The Bearcal 210XL scanning radio is the second generation scanner that replaces the popular Bearcat 210 and 211. It has almost twice the scanning capacity of the Bearcat 210 with 18 channels plus dual scanning speeds and a bright green fluorescent display.



NEW! 50-Channel Bearcat 300

### FREE Bearcat® Rebate Offer Get a coupon good for a \$20 rebate when you purchase a Bearcat 300, 250, 220 or 210XL. \$10 rebate on models 211,

210 and 160. To get your rebate, mall this coupon with your original dated sales receipt and the Bearcar model number from the carton to Electra. You'll receive your rebate in four from the carton to Electra. You'll receive your rebate in four to six weeks. Offer valid only on purchases made betwen September 15, 1980 and November 15, 1980. All requests must be postmarked by November 29, 1980. All requests must be postmarked by November 29, 1980. Limit of one rebate per household. Coupon must accompany all rebate requests and may not be reproduced. Offer good only in the U.S.A. Void where taxed or prohibited by law. Resellence, companies, clubs and organizations-both profit and non-profit-are not eligible for rebates. Employees of Electra Company, their advertising agencies, distributors and retaillers of Bearcat Scanners are also not eligible for rebates. Please be sure to send in the correct amount for your Please be sure to send in the correct amount for your scanner. Pay the listed CE price in this ad. Do not deduct the rebate amount since your rebate will be sent directly to you from Electra. Orders received with insufficient payments will not be processed and will be returned.

NEW! Bearcat® 160
List price \$279.95/CE price \$189.00/\$10.00 rebate
Your final cost is a low \$179.00
16 Channels • 3 Bands • AC only • Priority

Pual Scan Speads • Direct Channel Access
Frequency range: 32-40, 144-174, 440-512 MHz.
The Bearcat 160 presents a new dimension in scanning form and function. The keyboard is smooth. No buttons to punch. No knobs to turn. Instead, finger-tip pag provide control of all scanning operations, including On/Off, Volume and Squelch. Green easy to read fluorescent display.

### NEW! Bearcat® 5/800 MHz

NEW! Bearcat 5/800 MHz.
The world's first 800 MHz. scanner
This is a new model. Shipments will begin in November, 1980.
List price \$179.95/CE price \$129.00
8 Crystal Chambels 4 Bands AC only
Frequency range: 33-50, 144-174, 440-512, 806-870 MHz.
The Bearcat 5/800 MHz is the only scanner on the
market today that offers coverage of the 800 MHz.
with the service hands and the other public service hands. nublic service band and the other public service bands Individual channel lockout. Scan Delay. Manual Scan.

#### Bearcat® 5

List price \$129.95/CE price \$94.00

8 Crystal Channels • 3 Bands • AC only
Frequency range: 33-50, 146-174, 450-508 MHz.
The Bearcat 5 is a value-packed crystal scanner built for the scanning professional — at a price the first-time buyer can afford. Individual lockout switches.

### Bearcat® Four-Six ThinScan'

List price \$179.95/CE price \$114.00 Frequency range: 33-47, 152-164, 450-508 MHz. The incredible, new Bearca! Four-Six Thin Scan" is like having an information center in your pocket. This three having an information center in your pocket. This three band, 6 channel crystat controlled scanner has patented Track Tuning on UHF. Scan Delay and Channel Lockout. Measures 2% x 6% x 1." Includes rubber ducky antenna. Order crystals for each channel. Made in Japan.

### **NEW!** Fanon Slimline 6-HLU

List price \$169.95/CE price \$109.00

Low cost 6-channel, 3-band seanner!

The new Fanon Slimline 6-HLU gives you six channels of crystal controlled excitement. Unique Automatic Peak Tuning Circuit adjusts the receiver front end for maximum sensitivity across the entire UHF band. Indi-vidual channel lockout switches. Frequency range 30-50, 146-175 and 450-512 MHz. Size 2¾ x6½ x 1. Includes rubber ducky antenna. Order crystal certificates for each channel. Made in Japan.

### **NEW!** Fanon Slimline 6-HL

List price \$149.95/CE price \$99.00
6-Channel performence at 4-channel cost!
Frequency range: 30-50, 146-175 MHz
If you don't need the UHF band, getthis model and save

money. Same high performance and features as the model HLU without the UHF band. Order crystal certificates for each channel. Made in Japan

### **FANON SCANNER ACCESSORIES**

CHB-6 AC Adapter/Battery Charger
CAT-6 Carrying case for Fanon w/Belt Clip \$15.00
AUC-3 Auto lighter adaptor/Battery Charger, \$15.00
MOC-3 Maio adulta, agriptor, parent 1 com and 1

### OTHER SCANNER ACCESSORIES

#### INCREASED PERFORMANCE ANTENNAS

It you want the utmost in performance from your scanner, it is essential that you use an external antenna. We have six base and mobile antennas specifically designed for receiving all bands. Order #A60 is a magnet mount mobile antenna. Order #A61 is a gutter clip mobile antenna. Order #A62 is a trunk-lip mobile antenna. Order #A63 is a ¼ inch hole mount. Order #A64 is a ¼ inch snap-in mount, and #A70 is an all band base station antenna. All antennas are \$30.00 and \$3.00 for UPS shipping in the continental United States

### TEST ANY SCANNER

Test any scanner purchased from Communications Electronics\* for 31 days before you decide to keep it. If for any reason you are not completely satisfied, return it in original condition with all parts in 31 days, for a promot refund (less shipping/handling charges and rebate credits)

### NEW!Regency®: M400

List price \$379.95/CE price \$259.00 30 Channel . Synthesized . Service Search Digital clock • Digital Ilmer • M100 styling Search/Store • Priority Channel • AC/DC Frequency range: 30-50, 144-174, 440-512 MHz. The new Regency M400 is a compact programmable FM monitor receiver for use at home or on the road.

#### OTHER REGENCY" SCANNERS

\$199.00

### NEW! Telephone Products

Electra's cordiess Freedom Phone does everything an ordinary phone does and more. Because it is cordies you can take it anywhere, inside or outside-on the patio, by the pool, in the garage, in the workshop...even next door at the neighbor's.

Model FF-500 has pushbutton dialing. Rechargeable ni-cad batteries included. Battery low tight. Secure feature. Telescopic antenna. Your cost is \$179,00. Model FF-1500 has the same features as the FF-500 but also includes a charger/cradle that allows the phone's handset to be recharged away from the base station. Your cost for this cordless phone is \$199.00. The model FF-3000 has all the standard features (except charger/cradte) plus interchangeable telescopic and rubber ducky antenna. Redial feature. Belt clip. Carrying case. Greater range. Your cost is \$229.00.

### World Scanner Association™ The WORLD SCANNER ASSOCIATION is sponsored

as a public service by Communications Electronics."
When you join, you'll receive a one-year membership and our quarterly newsletter with scanner news and features. You'll also get a wallet J.D. card, an Official WSA Membership Certificate, and more. FREE classified ads for members so you can contact other scanner owners when you want to sell or buy a scanner, FREE membership in the WSA Buyer's Co-op. Your Co-op membership will allow you to get special discounts on scanners and scanner related products. Since the WSA Buyer's Co-op gives you group purchasing power, you can easily pay for your membership dues the first time you make a Co-op purchase. To join, send \$12.00 (\$20.00 outside U.S.A.) for your membership materials.

#### **BUY WITH CONFIDENCE**

To get the fastest delivery from CE of any scanner, send or phone your order directly to our Scanner Distribution Center. Be sure to calculate your price using the CE prices in this ad. Michigan residents please add 4% sales tax. Written purchase orders are accepted from approved government agencies and most well rated firms at a 10% surcharge for net 30 billing. All sales are subject to avallability. All sales on accessories are final. Prices, terms and specifications are subject to change without notice. Out of stock items will be placed on backorder automatically unless CE is instructed differently. Most products that we sell have a manufacturer's warranty. Free copies of warranties on these products are available prior to purchase by writing to CE. International orders are invited with a \$20.00 surcharge for special handling in addition to shipping charges. All shipments are F.O.B. Ann Arbor, Michigan. No COD's please. Non-certified and foreign checks require tive weeks bank clearance

Mail orders to: Communications Electronics Box 1002, Ann Arbor, Michigan 48106 U.S.A. Add 86.00 per scanner or phone product for U.P.S. ground shipping, or \$12.00 for faster U.P.S. air shipping to some locations. If you have a Master Charge or Visa card, you may call anytime and place acredit card order. Order toll free in the U.S.A. 800-521-4414. If you are outside the U.S. or in Michigan, dial 313-984-4444. Dealer inquiries Invited. All order lines at Communications Electronics are staffed 24 hours.

WSA." Scanner Distribution Center" and CE logos are

WSA, Scanner Distribution Center and Ce logos are trademarks of Communications Electronics. 
† Bearcat and Freedom Phone are federally registered trademarks of Electra Company, a Division of Masco Corporation of Indiana.

egency is a federally registered trademark of Regency Electronics Inc.

Copyright "1980 Communications Electronics"









854 Phoenix - Box 1002 - Ann Arbor, Michigan 48106 U.S.A. Call TOLL-FREE (800) 521-4414 prouteide U.S.A. (313) 994-4444

We're first with the best.™



### "Fall Book Sale"

### **WORLD TIME CALCULATOR**

Here's a very handy operating aid for your ham shack. To use it, you locate your local time, move the dial to your local time zone and voila—you know the time anywhere around the world. Besides determining time, you get a full explanation of many confusing terms such as: mean solar time, ephemeris time, atomic time, and more. Indispensable aid for both the contester and DX'er. ©1980.

UVG-TC



### **SAVE TIME & MONEY!**

### RADIO FREQUENCY INTERFERENCE

Finally! A new book that helps you understand RFI. Here's a convenient, practical source that details everything from good neighbor relations to simple technical cures for RFI. Six complete chapters take you from RFI definition to good workable solutions. The final section is an FCC reprint that presents a step-by-step procedure to identify, localize, and resolve specific radio-TV interference problems, 64 pages. @1978. □AR-FI Softbound \$3.00

### OWNER REPAIR OF RADIO EQUIPMENT by Frank Glass, K6RQ

"The successful repair of any device results in restoring its operation at least to the level it had just before it quit." With this basic concept in mind, author Frank Glass gives you step by step instructions on how to repair all kinds of electronic equipment. Fourteen chapters cover every aspect of repair procedure from component use and failure and how to read schematic diagrams to a most important subject, safety. This book is a must for the amateur new to servicing his own equipment. 85 pages. ©1979.

□ RQ-OR

Softbo

Softbaund \$7 95

### 1980 34th EDITION **WORLD RADIO & TV HANDBOOK**

The world's only complete reference guide to international radio and television. This 1980 edition has complete information on each station including address, frequency and scheduling. Much additional information such as solar activity and World Time Table is included. Unquestionably the leading book of this type, 554 pages. @1980.

WR-TV

Softbound \$14.95

### THE ARRL ANTENNA ANTHOLOGY by the ARRL staff

This brand new book pulls together a wide selection of antenna articles from OST. Written for Amateurs of all levels and interests. Included are phased arrays, verticals, Yagi's . . . even the VHF Quagi! Detailed instructions and full illustrations make this a really useful book for any Amateur. 152 pages. © 1979.

□AR-AA

Softbound \$4.00

### FM and REPEATERS for THE RADIO AMATEUR

by the ARRL staff

This completely new and updated edition gives you the latest in FM technology and design theory. Highlights include microprocessor control circuitry, and a Phase Lock Loop 2 meter transceiver. This mobile operator's favorite now has more to offer. If you're into FM and repeaters or just want to learn more, we have the book you're tooking for. 176 pages. ©1978.

AR-FM Softbound \$5.00

#### ARRL CODE KIT

A good practice kit for upgrading your Novice or Technician license, Two 60 minute cassettes with 30 minutes each at speeds of 5, 7-1/2, 10 and 13 wpm. Also you'll receive an instruction booklet containing hints and suggestions on methods for mastering code.

**□AR-CK** 

\$8.00

### RADIOS THAT WORK FOR FREE

Shop By M

by K. F. Edwards

It's not often that you can get something for nothing in this world, but this book will tell you how to come as close to it as possible. "Radios that Work for Free" tells you how to build several circuits, each of which will provide you with music, news and entertainment white using only the intercepted power of the station itself. The parts used are only the intercepted power of the station itself. The parts used are inexpensive, or if you are a good scrounger and salvage expert, you'll find most of the parts for free, just as the signals are. Descriptions are amazingly complete. You are led through some of the mystery areas of radio such as antennas, grounds, coils, capacitors, earphones, schematic diagrams, and how to plan, layout, and wire your projects. More than just a trip into nostagia, the book is a lesson in basic radio projects and rechains and rechains the second second. principles and techniques — and you can dance to the results, 137 pages. © 1977.

HO-RWF

Spiralbound \$5.00

### PRACTICAL ANTENNAS

From the folks at SCELBI, PRACTICAL ANTENNAS is not quite like any of the other ham antenna books. Written by a knowledgeable DX er, this new book is chock-full of helpful hints and suggestions on the this new book is chock-full of helpful hints and suggestions on the how-to's of putting up a super antenna system. Chapters include information on design and construction of practical Yagis, quads and wire type antennas. Inside you'll also find a complete bibliography of antenna articles from the popular amateur publications. Charts and tables are designed to eliminate all those tricky calculations. And, SCELBI has included a list of computer generated beam headings from major population centers to all the countries of the world. A new format, large easy-to-read text and durable vinyl cover make PRACTICAL ANTENNAS a "must" for every amateur library. © 1979. □SC-PA **29 95** 

### **GUIDE TO RTTY FREQUENCIES** by Oliver P. Ferrell

Radioteletype to many hams and SWL's is an exotic, complicated form of electronic communication. The author is a well known expert in this interesting field and brings to you a wealth of knowledge and practical experience. First he covers the basics of RTTY identification codes and equipment. Once you've mastered the basics, he gives you a complete rundown on how to receive and understand what you'll be seeing. And - there are over 60 pages of worldwide station listings. For your convenience, listings are made by frequency with station location and service. ©1980, 96 pages.

□GL-RF

Saltbound \$8.95

Order \$30.00 or more and take a 5% discount and order will be shipped postpaid.



### ANTENNA BOOKS by Bill Orr. W6SAI

### THE RADIO AMATEUR ANTENNA HANDBOOK by William I. Orr. W6SAI and Stuart Cowan, W2LX

If you are pondering what new antennas to put up, we recommend you read this very popular book. It contains lots of well illustrated construction projects for vertical, long wire, and HF/VHF beam antennas. But, you'll also get information not usually found in antenna books. There is an honest judgment of antenna gain figures, information on the best and worst antenna locations and heights, a long look at the quad vs. the yagi antenna, information on baluns and how to use them, and some new information on the increasingly popular Sloper and Detta Loop antennas. The text is based an account of the increasingly popular Sloper and Detta Loop antennas. The text is based and the state of the s on proven data plus practical, on-the-air experience. We don't expect you'll agree with everything Orr and Cowan have to say, but we are convinced that The Radio Amateur Antenna Handbook will make a valuable and often consulted addition to any Ham's library. 190 pages. @1978.

□RP-AH Softbound \$6.95

### **ALL ABOUT CUBICAL QUAD ANTENNAS**

The cubical quad antenna is considered by many to be the best DX antenna because of its simple, lightweight design and high performance. In Bill Orr's latest edition of this well known book, you'll find quad designs for everything from the single element to the multi-element monster quad, plus a new higher gain expanded quad (X-Q) design. There's a wealth of supplementary data on construction, feeding, tuning, and mounting quad antennas. It's the most comprehensive single edition on the cubical quad waitable. . 112 pages. @1977.

□RP-CQ

Softbound \$4.75

#### SIMPLE LOW-COST WIRE ANTENNAS

Learn how to build simple, economical wire antennas. Even if you don't know a feedline from a feed-through, W6SAI will get you on the air with an effective low-cost wire antenna. And, apartment dwellers take note! Fool your landlord and your neighbors with some of the ''invisible' antennas found here. For the old-timer as well as the beginner, it's a clearly written, well diagramed, and even humorous antenna book. 192 pages. @1972 □RP-WA Softbound \$6.95

#### BEAM ANTENNA HANDBOOK

Here's recommended reading for anyone thinking about putting up a yagi beam this year. It answers a lot of commonly asked questions like: What is the best element spacing? Can different yagi antennas be stacked without losing performance? Do monoband beams outperform tribanders? Lots of construction projects, diagrams, and photos make reading a pleasurable and informative experience, 198 pages. © 1977.

□RP-BA

Softbound \$5.95

THE WORKS. ALL FOUR BOOKS \$22.60 VALUE — JUST \$18.95

□RP-OL

**FOUR BOOKS \$18.95** 

#### KANTRONICS THEORY CASSETTE

Here's a new, easy way to study theory for your Novice, General, Advanced or Extra class exam. Designed for folks on the run. All you have to do is drop in the cassette at home, work, or in the car and listen to an interview-style tape covering Novice, General, Advanced or Extra class theory. A great way to reinforce other study methods.

☐ KT-NT Novice Class Theory Cassette

☐KT-GT General Class Theory Cassette

☐KT-AT Advanced Class Theory Cassette

■KT-ET Extra Class Theory Cassette

One tape \$4.95 Two tapes \$8.95

One tape \$4.95

One tape \$4.95

#### GOING SAILING WITH AMATEUR RADIO

Are you into sailing? Then you need Going Sailing — an extremely helpful book, especially for the boating and yachting enthusiast who wants to incorporate Amateur Radio in his ship's gear. Whether it is just for fun or safety measures, bringing Amateur Radio aboard makes a lot of sense, Next time you're headed for sea, take Amateur Radio and a copy of this great new book for long-range radio communications. 64 pages. © 1978.

☐ HR-GS

Softbound \$3.95

#### SHORTWAVE PROPAGATION HANDBOOK

Edited by George Jacobs, W3ASK, and Theodore J. Cohen, N4XX

For many hams, both new and old, radio wave propagation is still a mystery. Realizing this, the authors went about the task of preparing a simplified text that could be understood by hams, swi's and engineers alike Stress has been given to simplified explanations and charts. The authors also detail a simplified method of do-it-yoursell propagation forecasting. To assist your forecasting efforts, the book contains a complete listing of the 12 month smoothed sunspot numbers since 1749. Join those who know how to predict when the bands will open to specific areas of the world. ©1979.

□CQ-PH

\$7.50

#### ARRL Q & A SERIES

Each book is full of sample questions that cover just about every aspect of the FCC Amateur exam series. These handy study guides are a must for the soon-to-be or ready-to-upgrade Amateur. Convenient pocket size lets you take your study guide with you everywhere. Softbound,

☐AR-QA Novice © 1979

\$2.50

□ AR-TG Technician, General © 1979 □AR-AE Advanced, Extra ©1979

\$3.00

### RADIO HANDBOOK — 21st Edition by William I. Orr, W6SAI

this 21st edition includes 1080 easy to read pages on everything from oscillators to antennas. In addition you'll find new and enlarged sections on frequency synthesizers, IC design, HF and VHF linear amplifier construction and NBVM, Radio theory, construction linear amplifier and reference data—all here. projects, lests and measurements, and reference data — all here, under one cover. W6SAI and more than 20 other notable Amateurs have combined their talents to produce one of the finest and most complete Amateur Radio reference sources in print, 1080 pages.

24034

Hardbound \$21.50

### **GENERAL CLASS AMATEUR LICENSE** STUDY GUIDE

by Phil Anderson, WEXI

This book was written in simple laymen's language with uncomplicated explanations and examples used to present electronic radio concepts and deas. Throughout each chapter, questions and answers are used to strengthen your understanding of the terms and concepts presented. This book also covers several methods that can be used to improve code reception skills. The final chapter is a sample FCC exam which the author feels he would ask if he were to give the FCC exam. 160 pages, ©1979. **21617** Softbound \$6.50


IN A HURRY? ORDER **TOLL FREE** 1-800-258-5353

For orders less than \$30, please add \$1 for shipping and handling.

Mail payment and order form to:

Ham Radio's Bookstore

Greenville, NH 03048



### DX Tips for **Little Pistols**

QRZ DX, a weekly DX newsletter which I edit, has as its motto. "DX Tips for Big Guns and Little Pistols." Since we started, many have asked when we would pass along the tips for the little pistols. There's no time better than the present, as conditions are about as good as can reasonably be expected for the next eight or nine years. Thus, a good operator with moderate equipment can work DX now by applying himself to its pursuit.

The first consideration in working DX should be your station, as the station itself will determine what type of operating you will do. DX can be worked with a dipole in the attic, but it's much more difficult, and you will miss some. However, you can still work DX. If you attack the problem with an attitude of "work smarter, not harder," you'll get your share of DX in your log.

Now, look around the shack. Do you have a 24-hour digital clock? If not, it's not too late to get it on the family Christmas list, as your log must be kept in UTC in order to fill out QSL cards, and also, a glance at the clock and writing in the time from a digital format is much better than making an incorrect interpolation from an analog type.

How about a good set of earphones? I've seen many operators trying to operate with loudspeakers, and they wonder why they can't hear the DX. Frankly, a loudspeaker just won't cut it for weak signals, or in heavy QRM. Earphones will increase your ability to hear weak signals significantly. A further word on earphones: Don't use the stereo type, as they are designed for wide frequency response. This is not desirable for communications service, as the audio bandwidth should be restricted to cut down QRM and low-frequency hum. Try something by Telex or Yaesu.

As far as the rig goes, it's not quite as important as some would have you believe. The important thing is receiver selectivity and overload tendencies. Overload can be helped by an attenuator. and selectivity by good crystal filters. After-market filters from companies such as Fox Tango Corporation are available for both SSB and CW, and models are made for most rigs. Audio filters may be used, but are not a cureall, and should not be used in lieu of a good crystal filter. An audio filter is good for cleaning up the crud left after a good crystal filter. especially if it is the passive type that can't introduce hum and hiss of its own.

For the phone operator, a good microphone is essential. It must have a response tailored to your voice, and it must give audio punch for pile-ups. Some of the Japanese mics are greatly lacking in this respect, as they have too much low-frequency response.

So, your rig now has a good filter, you use a good mic on SSB, you're listening on a good set of headphones, and looking at a digital clock. Next, the antenna.

Stacked quads are nice, but not really necessary. It is necessary that any antenna you use be installed properly, and that good quality feedline is used. If coax is used, choose a brand that has very good braid coverage. RG-213

is preferable to RG-8 type, as it has good braid coverage and a non-contaminating jacket. RG-8 varies all over the ballpark as far as quality is concerned, and there's a certain nationally known electronics retail chain that sells coax that isn't even good for copper scrap.

Antenna installation can make a big difference in performance. A vertical antenna will perform well; in fact, one of the locals here worked 210 countries in nine months with one. However, radials are not optional, they are mandatory. A good compromise would be 36 radials up to 30 feet in length. Individual lengths may vary. In fact, some of mine are only 5 feet long. A five-band, trapped vertical is one of the better DX antennas for 40 and 80 if it is properly installed.

If a dipole or other wire antenna is used, install it for the lowest angle of radiation. A dipole performs better if installed as a sloper rather than as an inverted V. Also, the higher the better, up to a point.

For beam antennas, a tower should be selected which will allow one to go 70 feet, whether immediately or at some future date. This seems to be about the most usable height for all purposes, and also seems to give a substantial gain over a similar antenna at 50 feet.

With the station and antenna set up for maximum efficiency. the next place to start is the operator. The operator must be prepared to work either phone or CW, especially if he is not using an amplifier. Many countries considered rare are easily found on CW everyday. As a DX operator, you must have both patience and perserverance. You must be able to stay quietly on frequency without interrupting a QSO in progress, no matter how long you have to wait. The ability to concentrate and hear weak signals is not to be taken lightly. Many DX signals are weak, buried in QRM, and the one who hears them may work them; the one who can't, never

Now that I have at least passed over a few items for consideration, it's time for the actual DX tips. Although mostly applicable to the newer operator, I've heard many on the air that could improve their DX score by following a few:

- Spend time on the bands. I turn on the radio when I arrive home from work, check 10 meters, then go to 15 meters; the radio stays on until bedtime. If I'm watching TV, the band is checked at every commercial break. Otherwise, about every 20 minutes, I tune the band. Some nights, all evening is spent with the radio. constantly tuning. The basic idea is to find someone I haven't worked, hopefully calling CQ, or one I've worked and haven't received a card for, and work him before the pack finds him.
- Stay away from 20-meter phone unless you have a big antenna and big amplifier. This is an excellent band, offering everything in both propagation

and exotic DX, but it's also an exercise in frustration much of the time. The same DX will appear on 15 meters, with much less competition. Ten meters is also excellent in the fall and spring, and is reliable to the South Pacific the entire year. Forty meters is also very good from sunset to sunrise, especially on CW.

Read a DX newsletter. It's important to know what's happening, and what's going to happen. The most important part of a DX newsletter is the part that tells who's been heard, and where. In QRZ DX, I call it QSN (I heard you on . . . MHz). A sample section of OSN is reproduced here in Fig. 1. A study of several week's listings should turn up some interesting information. For example, a study would show that 3B8CF usually turns up on 21.027 or 14.027 MHz, sometime around 0300 to 0400Z almost daily. This is information that normally won't show in the main body of a newsletter, but can be found easily by comparison. In January of this year, I noticed VQ9KK was showing every morning at 1100Z on 7.005 MHz, so I tuned up the rig the night before, set the

Smedal, A7XD. ex-EP2LI. passes out another of his thousands of QSO's from Qatar. Mike was the first foreign national with an A7X license (photo courtesy of A7XD).





The VP1A group from the 1980 ARRL DX Contest, Ambergris Caye, Belize. Members of the Kansas City DX Club had 7.500 QSO's during the contest, and worked under their individual calls before and after the contest (photo courtesy of KØCS).

alarm for 5:00 AM, and got up the next morning. Five minutes later (including time for the rig to warm up), he was in the log. If I had been merely tuning the band, it might have taken days or weeks before I stumbled onto that information.

- Work all DXpeditions. They're usually written about in all of the DX publications, usually use standard frequencies, and work at much higher QSO rates than natives. They're there to provide QSOs and QSL cards. so many rare countries can easily be worked, while some with only regular native operators can be quite rare.
- When it's time to DX, DX. Talking to other W stations gains you nothing when you're looking for DX. Most DX info passed over the air is fourthhand hearsay, and, as such, is subject to some distortion. It's better to keep tuning rather than to stop and listen.
- Get up early. An extra 30 minutes in the morning is worth a lot, as most hams either won't make the sacrifice, or will spend it on 20-meter long path. Other

bands may prove to be more advantageous.

- · Work all DX contests. The dates and rules are in most of the magazines. The different contests bring out different segments of the DX world. For example, the All Asian and Seanet contests bring out rare Asian stations. The Romanian Contest brings out YO stations, and many rare Africans come out for the French contest. Learn the exchange sequence, and get in for a few hours.
- · Obtain a DXCC list, and memorize the names of the countries and prefixes. It helps to be able to tune the band and instantly recognize a new country, and determine whether you need to work it or not.
- Avoid list operations. It takes no less power or antenna to make a list than it does to work a station, but waiting to get on, then waiting for the list to be run wastes a lot of valuable time, time you could better use to work something else. I have yet to hear any country on a list operation that wasn't available otherwise. The list does have one advantage. It attracts the

competition like a magnet, allowing you to roam the band working somewhere else with little competition. Same thing with colossal pile-ups — look a few kHz away and find someone calling CQ with no takers.

These tips are very limited in scope, and designed merely to get you off the ground. How long would it take to work 100 countries? With proper diligence and dedication, working all bands and modes, you should be able to work 100 countries within two weeks. However, don't stop and celebrate after each new one. There's always another one wait-

### **Hong Kong**

Steve Hawley, WA4UAZ, who spent quite some time in Ecuador as WA4UAZ/HC1, and HD1A, will be in Hong Kong as VS6JR. He will be there for about two years, and plans to be as active as he was in all contests. QSL Steve via WA4QMQ.

### Willis Island

Graeme, VK9ZG, continues

Fig. 1. QSN, a listing of stations heard and worked during a recent time period. By following the appearance of a country of interest, a good idea of current activity and probable frequency may be established.

### 15m

SVØAA/9	21.029	1 May	02152	wø
A9XCE	21.028	29 Apr	0340Z	W1
XE3LPV	21.024	29 Apr	03402	W1
UL7HD	21.013	30 Apr	0156Z	W1
UJ8JAS	21.015	30 Apr	0213Z	W1
UM8MBA	21.013	30 Apr	02272	W1
KH9BKX	21.030	30 Apr	02292	W1
8Q7AW	21.035	30 Apr	02302	W1
HŠ1ALV	21.009	30 Apr	0236Z	W1
FG7AS	21.028	30 Apr	0340Z	W1
3B6CD	21.025	28 Apr	0345Z	WØ
EA9GK	21.030	24 Apr	0030Z	W1

with his operations from Willis Island, and has been active mostly on 20 meters, around 0700-1200Z. He's using an FT-101E with FL-2100 linear amplifier. The antennas in use are a horizontal vee beam for 80 and 40 meters. and a TH3 tribander. He will be there until December. QSL via VK3OT.

### Malta

Fred, 9H1FN, is active each weekend on 40 and 80 meter SSB. He begins around 2300Z. and favors frequencies around 7.087 MHz or 3.772 MHz.

### Seychelles

Bob, S79MC, has been very active over the summer, using mostly 15 meters. He is using a Collins KWM-2, and the antenna is a 1-1/2 wave "X-Q" quad at 70 feet. The QTH is Mahe, the main island in the Seychelles group.

### Haiti

A group of Haitian Amateurs recently formed the Haitian DX Club. The club is giving a certificate to any Amateur working ten HH Amateurs. Any contact made since January, 1977, will count toward the award. A list of contacts showing date, time, mode, and exact frequency may be sent. along with \$3, to the Awards Manager, HH2BM, Bernard Montes, Box 38, Port Au Prince, Haiti.

### DX Club News

New officers for the Delta DX Association in New Orleans are: President, Mike Meyer, W5ZPA; Vice President, Louis Muhleisen, Jr., K5LM; Secretary, Russ Guidry, K5OA; Treasurer, Audry Collins, WA5FYQ.

The Long Island DX Association's new officers are: President. Carl Lindeman, W2TDQ; Vice President, Allen Singer, N2KW; Treasurer, Charles Wagner, WA2YUH; Secretary, Arthur Bernstein, N2KA; Corresponding Secretary, Robert Jackson. K2YGM. All correspondence should be sent to N2KA, 387 Ave. "S," Apt. 6D, Brooklyn, New York 11223.

### Erik Sjölund, **SMØAGD**

Erik, SMØAGD, has given many DXers a new one in his travels over the last eight years. In the following letter, he tells of his most recent travels and his plans for the future.

"Dear DX-friends, I have returned to Sweden after my three-month journey through Africa. On this trip, I visited ten different countries and managed to get on the air from four of them:

> March 13-19 Guinea Bissau J5AG May 1-4 Swaziland SMØAGD/3D6 May 6-10 Botswana A22GD May 17-22 Rwanda 9X5LE

"The total ended up in some 9500 QSOs with 90 per cent on CW. 9X5LE is issued to Roland Lord, a Swedish missionary with whom I visited in Kigali, the capital city of Rwanda.

"All QSL cards go via SM3CXS: Joergen Svensson Berghemsvagen 11, S-86021 Sundsbruk, Sweden.

"I carried an ICOM IC-701 transceiver, a 14AVQ vertical, and a Bencher keyer with me all the way. Thanks to the Bencher, I eniou CW a lot more now than I ever did before. The whole trip almost

ended in a diaster, because on the return flight to Stockholm, my luggage — including all the logs was lost somewhere enroute. It took a few days of worry before the luggage could be traced to a conveyer belt in Nairobi, where it had been moving around for some time. I do consider logbooks as valuable documents. and normally I carry them with me as hand-luggage, but this time I made the mistake of packing them in my suitcase. Well, now the logs are safe in the hands of SM3CXS.

"In recent years, my duties have taken me abroad approximately 50 per cent of the time. I visited some eighty countries and I have been operating under more than twenty different callsigns, beginning with CE3AOF/Ø and SM2AGD/CEØ from Easter Island back in 1972. I had a lot of fun during these years, and I enjoyed very much meeting so many radio friends both over the air and in person.

"But things are changing and for some time I will now be more permanently posted in Sweden. I will not have so many paid trips to all those exotic places any more, but it would be difficult to stop my DX ambitions. So, I am planning some DXpeditions together with SM3CXS and The Sundsvall DX Group. One of the target areas is China. A member of our group, SM3BHY, is stationed in Peking. He has established good relations with the Chinese authorities, and he has been in meetings with the former operators of BY1PK from the early 1960s. It will take time before our negotiations result in DX activity in China. There are many branches of Amateur Radio, and we have started on a very elementary level. This work is very interesting, and perhaps in a year or two we can help a BY station to show on the high-frequency bands. I am sure many other groups around the world are

working on similar projects, and something will develop sooner or later, because the Chinese are very interested. We must be patient. I already fear the pile-up; their first operators must be prepared for it.

"I would like to express my thanks to the DXers who sent many small contributions together with their QSL cards. After return postage was paid we had a small excess which has been saved in a fund. This money will be very useful for our future DXpeditions; thank you.

"It will take some time before we are able to realize some of our plans. In the meantime, you will find me in the crowd '5-kHz up,'

trying to improve my own DXCC total which has been at a standstill since 1968."

Erik A. Sjolund

**W7LLC** 

VS6CT

Here's David Guthrie, 5NØDOG, at his rig in Lagos, Nigeria, March, 1980 (photo courtesy W4FRU).

JA2VUP

WD4AUU



VP5JAX

VP5WPX

### **OSL Route**

ig 41	1 10 T	J73D	W2OB	VP8WA	WA4JQS
1 9	,	KC6DC	AD1S	VQ8ZR	G3KTJ
Station	QSL Via	KC6DE	AD1S	VQ9DM	K1BZ
AI5P/SV1	W3HNK	KG4HC	Harry	VQ9CT	W6IMX
A4XCA	G4BWP		Chamberlain,	VQ9JC	PSC4, Box
A7XGI	DL2MY		Box 12, FPO		17255, APO
CN8CW	WA3HUP	VC41110	NY 09593		<sup>a</sup> SF 96274
CR9A	WB2KXA	KG4WC	K4EXA	VS5GM	N2OO
CT2CE	AG1K	KS6AD/KH2	VE5QY	VS6JR	WA4QMQ = _ = _
CX4CQ	CX3AN	KV4AA	K6PBT	WA1KRR/KHØ	AD1S
C21AM	Box 66, Republic	OA8AA	Richard Steele, Box 2492.	WAØTAD/OA8	N4CQ
CZIAM	of Nauru		Lima, Peru	XE1FR	W5QK
C31HD	F6BII	OD5FK	Farouk Koleilat.	XT2AU	WA1ZEZ
C31IR	F6AUS	ODSIN	c/o Trans	ZC4MT	Mike, Box 416,
C310E	N6ECX		Mediterranean		Larnica,
C31PP	DJ2ML	ļ	Airways,		Cyprus
DF4GV/HBØ	DF4GV		Beirut Airport,	ZF2CD	W3ODJ
EC9AA	EA1QF	l .	Lebanon	ZK1BD	ZL1SZ
EY2B	UK2BBB	OHØPS	OH1PA	ZL3MA/C	WB8WSM
FG7AK	Box 21, 97190	OR6XB/LX	ON6XB	ZL3QN	W4KGH
4	Gosier,	PJ2CC	28 Mar-30 Mar	3A2HB	Direct with 3
1 (	Guadalupe		1980 and 5	- 1 4 11	IRC's and 5X7
FK8DH	VE5AAP		4 Aug-13 Aug 1980 only,	,	envelope, or #
FM7WO	WB4SXX		WB3JRÚ		one dollar
FWØDD	VE3ODX	PZ1DR	WD4NBX		U.S., no
GJ4JWA	Box 100, Jersey,	SVØAU	W3FYT		envelope
	Channel	S79MC	N4NW	3D2CC	VE6AKV
	Islands	TG9XGV	K4CLA	4A4MDX	XE1OW or
GU5DJI	ON7EJ	TL8CR	YO9WL		XE10X
HC8KA	HC5KA	TR8DX	F6ESH	4B4MDX	XE1OW or
HM5KY	From 25 Feb.,	T2AAC	JA1LCX	4N1U	XE10X
	1980,	T3AC	W5RBO		YU1EXY
LID1VAT	W4KGH	T3AW	JA1LCX	5B4CX 5H3KS	OK2GMX
HP1XAT HS1ALV	WB3UGY	T3AT	G3XZF	5W1BT	DK5EC WA6AHF
	HS1BG	VE8MTD	VE4TZ	5W1CR	ZL1BCG
HS4AMI HS5AID	VE3DPB AG6D	VK9XW	VK6RU	5W1CK 5Z4WD	DF7GX
JT1BE	JT1KAA	VP2KC	W9WBZ	9H4P	N2DO
JTØFU	Oleg, Box 639,	VP2MO	KA4BOT	9K2DR	R. Roberts, Box
O I DEO	Ulan Bator,	VP2MX	VE1ASJ	JAZDA	21944, Kuwait
a L	Mongolia	VP5AA	W4ZR	9X5NH	DL8DA
, 1	# "		11	7,101111	First 1 4 a

J3AJ

J6LKU

### INTIMIDATED BY MORSE CODE?



\$99.95

THE NEW AEA MODEL MT-1 COMPUTERIZED MORSE TRAINER MAKES MORSE CODE EASY AND FUN TO LEARN.

- Automatic Speed Increase, User May Program: Starting Speed, Ending Speed, Practice Duration; 5 Letter code Groups or Random Space; Common or All Characters.
- Precise Speed Control 1 to 99 WPM (Tailor to Your Exact Requirements).
- 24,000 Character Answer Book Available (\$2.00) For 10 Starting Positions.
- Random Mode For Practice (No Answers).
   KT-1 Computerized Keyer With All Features of Above Trainer is Also Available in Same Package For \$129.95.

Advanced Electronic Applications, Inc., P.O. Box 2160, Lynnwood, WA 98036. Call 206/775-7373.

### AEA Brings you the Breakthrough!

### ANTENNA BOOKS by Bill Orr, W6SAI ALL ABOUT CUBICAL QUAD ANTENNAS

The cubical quad antenna is considered by many to be the bast DX antenna because of its simple, lightweight design and high performance. In Bill Orr's latest edition of this well known book, you'll find quad designs for everything from the single element to the multi-element monster quad, plus a new, higher gain expanded quad (X-Q) design. There's a wealth of supplementary data on construction, teeding, tuning, and mounting quad antennas. It's the most comprehensive single edition on the cubical quad available. 112 pages.

□RP-CQ

Softbound \$4.75

### THE RADIO AMATEUR ANTENNA HANDBOOK by William I. Orr, W6SAI and Stuart Cowan, W2LX

If you are pondering what new antennas to put up, we recommend you read this very popular book. It contains lots of well illustrated construction projects for vertical, long wire, and HF/VHF beam antennas. But, you'll also get information not usually found in antenna books. There is an honest judgment of antenna gain figures, information on the best and worst antenna locations and heights, a long look at the quad vs, the yagi antenna, information on baluns and how to use them, and some new information on the increasingly popular Sloper and Detta Loop antennas. The text is based on proven data plus practical, on-the-air experience. We don't expect you'll agree with everything Orr and Cowan have to say, but we are convinced that The Badio Amateur Antenna Handbook will make a valuable and often consulted addition to any Ham's library. 190 pages. ©1978.

#### **BEAM ANTENNA HANDBOOK**

Here's recommended reading for anyone thinking about putting up a yagi beam this year. It answers a lot of commonly asked questions like: What is the best element spacing? Can different yagi antennas be stacked without losing performance? Do monoband beams outperform tribanders? Lots of construction projects, diagrams, and photos make reading a pleasurable and informative experience. 198 pages. ©1977. 

RP-BA Softbound \$5.95

Please add \$1.00 to cover shipping and handling.

### HAM RADIO'S BOOKSTORE

GREENVILLE, N. H. 03048



• DEALER INQUIRY INVITED •

### **Ham Radio** Techniques

BY BILL ORR, W6SAI

No doubt about it. One of the most popular ham antennas for the high-frequency bands is the cubical quad. You'll hear a lot of them on the air and they all put out good signals.

Why is the quad so popular? Well, it puts out a very robust signal, is inexpensive and easy to build, and requires little, if any, adjustment to get it working properly. In areas of the world where aluminum tubing is hard to obtain and the construction of a Yagi antenna is out of the question, the quad, with its wood or bamboo construction is the only game in town.

The quad has been around a long time and a lot has been written about it. 1 Even so, it is "topic number one" whenever DXminded hams gather together to talk about antennas.

As far as I know, the quad antenna is the only popular beam antenna that was not laboratory designed and tested by an antenna engineer. On the contrary, the guad is unique, a stroke of original thought, conceived by a Radio Amateur in one of the little-known areas of the world as an attempt to solve a problem. The success of the quad over the past years the brainchild of W9LZX - in overcoming the myriad problems and difficulties of antenna design for a typical shortwave broadcasting station is worthy inspiration for any Amateur, as the story of the quad shows the true ham spirit of "make-do" and inspiration when confronted with "the problem that cannot be solved."

### The quad

In 1939, a group of radio engineers from the United States traveled to the South American Republic of Ecuador to install and maintain the Missionary Radio Station HCJB, at Quito, high in the Andes mountains. The transmitter operated in the 25-meter shortwave band with a carrier power of 10 kilowatts. A large 4element Yagi beam was built and aimed at North America to provide a powerful signal.

When the engineers arrived and got the station on the air. it was found that the combination of humidity and high altitude would be the station's downfall. The beam antenna reacted to the mountain atmosphere in a strange way. Gigantic corona discharges flowed from the tips of the Yagi elements; fiery streamers standing out in mid-air, and burning with a hiss and crackle. The element tips glowed with the heat of the arc, and large molten chunks of aluminum dropped to the ground as the fire slowly consumed the ele-

It became the lot of Clarence Moore, W9LZX, one of the engineers, to solve this problem. It

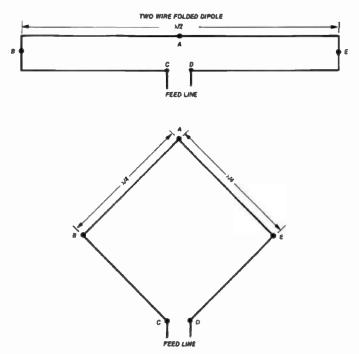


Fig. 1. W9LZX concept of the "pulled-open folded dipole." At top is a folded dipole. This antenna has the same general characteristics as a single-wire dipole except that the radiation resistance is four times as high. In addition, the bandwidth of the folded dipole is somewhat better than that of a single wire dipole. W9LZX opened the folded dipole to form a diamond-shaped loop a quarter wavelength on a side. The loop produces the same radiation pattern as the dipole but provides a power gain over the dipole of about 1.4 dB. Corresponding points on the two antennas are lettered. Quad loop may be square, circular, or diamond shaped with little change in performance.

was obvious that the easily ionized air at the two-mile elevation of Quito was causing the problem. Moving the station to a lower altitude was impossible. The die was cast, and HCJB was permanently settled in Quito.

What to do? Moore achieved a partial solution by placing six-inch diameter copper balls, taken from bathroom flush tanks, on the tips of each element. This helped a bit, but corona discharge still appeared on the antenna in damp weather. A whole new approach to the problem was required.

In the words of W9LZX, the idea of the guad antenna slowly unfolded to him, almost as a Divine inspiration, "We took about one hundred pounds of engineering reference books with us

on our short vacation to Posoraia. Ecuador, during the summer of 1942, determined that with the help of God we could solve our problem. There on the floor of our bamboo cottage we spread open all the reference books we had brought with us, and worked for hours on basic antenna design. Our prayers must have been answered, for, gradually as we worked, the vision of a quadshaped antenna grew from the idea of a pulled-open folded dipole (Fig. 1). We returned to Quito afire with the new concept of a loop antenna having no ends to the elements, and combining relatively high impedance and high gain."

A two-element quad antenna was hastily constructed and erected in place of the Yagi at HCJB. And it worked! The problem of corona was solved, and listener reports flooded the station, attesting to the efficiency of the simple antenna.

At a later date, Moore returned to the United States and was granted a patent on his unique antenna design. The spectacular rise of the quad from the wilds of Ecuador to use in radio stations throughout the world is well known, and today this simple and effective beam is one of the most popular performers on the Amateur high-frequency bands.

### The single-loop quad antenna

A single quad loop makes an efficient and inexpensive bidirectional antenna that can be supported from a single mast (Fig. 2). In addition to providing good power gain over a dipole, the loop requires only a half-turn for complete coverage of the compass. It is light enough to be turned by a good TV rotator. Design of such an antenna is straightforward, and construction requires no special tools.

A light bamboo frame supports the loop wire in the vertical plane. Each side of the loop is about a quarter-wavelength long at the operating frequency, as shown in the dimension chart. The loop is broken at the middle of the bottom section for insertion of the coaxial feedline.

### Loop Construction

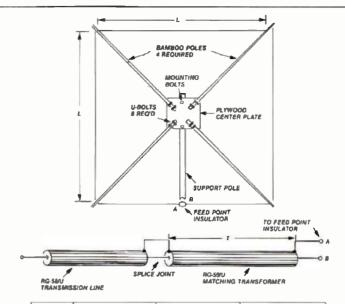
The framework of the antenna is assembled from four lengths of bamboo attached at their large ends to a plywood center plate by means of U-bolts (Fig. 2). Each

Fig. 2. The single-loop guad antenna. This simple, bidirectional antenna may be supported from a single pole and gives a worthwhile power gain over a dipole. Antenna is light enough to be handled by a single person. Wire length, drilling point, for the quad arms, and length of the matching transformer are given in the table. Make sure all joints in the coaxial line are waterproof. Antenna radiation is horizontally polarized.

pole is wrapped with vinyl plastic tape between the joints to enhance the strength of the assembly and to retard splitting of the bamboo. Small holes are drilled near the tips to pass the antenna wire which is threaded through the holes after assembly of the framework. Each end of the loop wire is cleaned and the ends wrapped back upon themselves and soldered. Sufficient tension is imparted to the wires to keep them taut by loosening the center Ubolts and spreading the butt ends of the poles.

The 50-ohm coaxial feedline is connected to the loop through a short section of 70-ohm line (RG-59/U) which acts as a matching transformer (T) between the high impedance loop and the line. It is only necessary to cut this line to the indicated length for it to properly make the transformation.

The center plate is cut from 1/2inch thick plywood, and given several coats of outside house paint or varnish to make it waterproof. Pay special attention to the edges, as water will attack the glue if the plywood is not well painted. Drill the plate for the U-bolts, and temporarily assemble the bamboo poles to the plate. Mark the exact center of the plate and measure out the distance on each pole. This is the spot where you will drill a hole in each arm to pass the antenna wire. Stretch the wire out in a straight line and temporarily attach it at the marks by means of string and tape. It should be a tight fit. If it seems too loose, you may have to mark a new hole a little farther out than the position you



BAND	L (SIDE LENGTH)		S (DRILLII	NG POINT)	T (TRANSFORMER LENGTH)		
	FEET	METERS	FEET	METERS	FEET	METERS	
10	8:31	2.64	6'2"	1 88	5"10"	1.78	
15	11'8°	3.56	8'4"	2.53	7'10"	2.39	
20	17°8"	5.39	12'6"	3.81	11′ 8″	3.61	

1 - DIMENSION S MEASURED FROM DRILLING POINT TO CENTER OF 2 - DIMENSION T INCLUDES 1" LEADS AT EACH END OF TRANSFORMER,

have just marked. When you have located the correct points. drill each pole carefully with a drill just slightly larger than the wire size. Now, pass the wires through the poles, attach at the center insulator at the bottom of the antenna and tighten things up. Don't change the wire length; that deter-

### Open folded dipole

mines antenna resonance.

The guad loop may take a diamond, square, or circular shape. The shape of the antenna seems unimportant as long as much area as possible is contained within the wire configuration. Some Amateurs have had success with triangular-shaped "loops." This antenna array is termed the Delta Quad.

In any event, the simple loop, a quarter-wavelength on a side, exhibits a figure-eight radiation pattern similar to a dipole. Best of all, the loop has a power gain of about 1.4 dB over a dipole. The radiation resistance of the single loop antenna is about 125 ohms when it is mounted about 1/2-wavelength above ground.

### The feed system

Cut the 70-ohm line to the length given, which allows 1-1/2inches at each end to make connections. Strip 1-1/2 inches of black vinyl outer jacket off the line, unbraid the shield carefully, and then twist it into a pigtail. Carefully remove about one inch of the plastic center insulation to expose the end of the center conductor. One end of the 70-ohm transformer is attached to the ends of the loop (A-B) and the connections soldered. The other end is attached to the 50-ohm transmission line. Take care in making the splice as it is easy to melt the center insulation with a

soldering gun. To make the splice, twist the center conductors together and solder them. When cool, wrap the connection carefully with vinyl electrical tape, continuing the tape over the inner insulation at each end of the splice. The braid pigtails are now carefully twisted together and soldered. The last step is to wrap the splice with two layers of vinyl tape, overlapping the windings as you go, to make the joint waterproof.

The transformer and line should be supported from the center pole of the antenna to remove the weight of the line from the antenna joint. Tape the line to the pole center plate. The connection to the antenna wires should be made so that the pigtail takes the strain if the line is pulled. After completion, the end of the 70-ohm line should be sealed with bathtub caulk to make it waterproof.

### Antenna installation

The loop antenna is quite light

and may be handled by one person. If a metal mast is used, take care that the bottom wires of the antenna do not touch the metal. When you check the SWR on the antenna, you should be happy, as it probably will run less than 1.7-to-1 across any one Amateur band. The flat surface of the loop is aimed in the direction you wish to transmit or receive.

### The twoelement quad

By far the most popular loop antenna is the two-element cubical guad using a driven loop and a single reflector element (Fig. 3). The added loop provides additional signal gain and front-toback ratio. Typically, such a configuration will provide about 7 dB gain over a dipole, and a front-toback ratio ranging from 10 to 25 dB, depending upon reflector spacing and adjustment. These values compare well with those of a three-element Yagi beam. Better front-to-back ratio for the quad is achieved with a reflector element than with a director, and power gain is equal in either case.

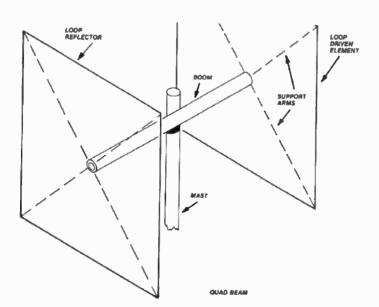
The radiation resistance of a two-element quad runs in the range of 60 to 75 ohms for element spacings of 0.1 to 0.15 wavelength, providing a good match for either a 50- or 75-ohm coaxial transmission line.

While not absolutely necessary, it is a good idea to use a 1-to-1 balun transformer between the line and the balanced quad element. It will make sure that your front-to-back ratio is not reduced by transmission-line pickup of unwanted signals from the rear of the array.

### Building the quad antenna

Quad kits are available for the Amateur who doesn't have the time to scrounge up the necessary materials. The cheapest quad assembly, however, is a homemade structure constructed of bamboo arms and a wood frame, as shown in Fig. 4. Four bamboo poles are required for each loop, bolted to a wooden center plate as in the previously described antenna. The center plates in turn are bolted to opposite ends of a wood or metal boom that is attached to the support and rotating structure.

Plywood is an ideal material for the plates, but it is quite soft. Washers should be placed beneath all nuts to prevent them from digging into the wood. For 10, 15, or 20 meters, the boom may be a section of dry 2 X 2 lumber, well painted to protect it from moisture in the air. Sanding the boom before painting is a wise measure, as this will protect you from slivers and splinters during the assembly process.



DIMENSIONS FOR TWO ELEMENT QUAD BEAM								
17514	BAND							
ITEM	7 MHz 14 MHz 21 MHz 28 MHz							
REFLECTOR	36'1" (11.0 M)	18'2" (5.54 M)	12'2" (3.71 M)	9'0" (2,75 M)				
DRIVEN ELEMENT	35'1" (10.7 M)	17'8" (5.39 M)	11'10" (3.61 M)	8'10" (2.67 M)				
SPACING	16'4" ( 5.9 M)	8'4" (2.53 M)	5'6" (1.69 M)	412" (1.26 M)				

Fig. 3. The two element quad beam is composed of a driven loop element and a reflector loop, and provides a power gain over a dipole of about 7 dB. The front-to-back ratio ranges from 10 dB to 25 dB. This design provides a ratio of about 25 dB and allows sufficient bandwidth to perform well over the designated bands. It provides a good impedance match to either a 50- or 75-ohm transmission line. Wire sizes between No. 12 and No. 16 may be used.

Fig. 4. Isometric view of two-element quad antenna. The driven-loop element is broken at the bottom for feedline attachment. Reflector loop is unbroken. Bamboo quad-loop assemblies are attached to ends of a wood or metal boom which is supported at the center. Important dimensions are given in Fig. 3.

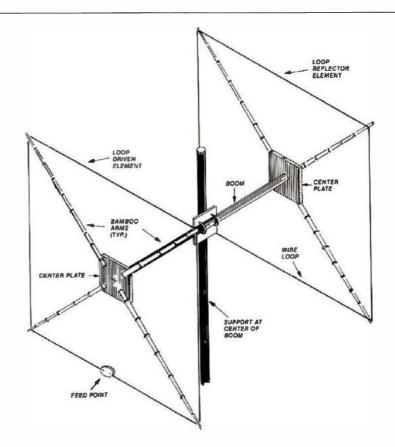
The plates are attached to the boom by means of four platedsteel angle brackets mounted slightly off center on the boom so that the retaining bolts will not interfere with each other as they pass through the boom. Satisfactory brackets can usually be found in a hardware store.

You'll find the wood-and-bamboo framework is an unwieldy structure, having as much structural strength as a jellyfish. However, once the loops are strung in position, the assembly will magically become strong and amazingly rigid. Larger quads may require light Nylon ropes as tie lines between the top tips of the reflector and driven element. A lot depends upon your assembly technique and expertise in aligning the loops.

You should assemble the quad in a clear area. A short section of pipe mounted vertically in the ground will provide a temporary support for the antenna while you are making your final adjustments. Don't let the quad rest on the bamboo arms as this will place too much stress on the assembly.

### Antenna installation

All dimensions of the quad are precut, so no in-the-air tuning adjustments are required The antenna should be mounted at least 30 feet in the air for best results. Optimum DX performance is obtained when the antenna is forty to fifty feet above the ground and there are no nearby telephone or utility lines. A crank-up tower is



recommended. If guy wires are used to steady the tower, they should be broken into six-foot sections by strain insulators to prevent unwanted resonance effects that might interfere with proper antenna operation.

### How does it perform?

That's the universal question about any new antenna. Determining actual antenna performance is a complicated matter. However, if the user can "hold his own" against similar arrays having the same transmitter power he can be reassured that most of the energy supplied to the antenna is doing some good! An SWR meter placed in the transmission line will give a good picture of antenna operation. Generally speaking, a guad antenna of this design will show an SWR reading of less than 2-to-1 across the operating band, with a reading of less than 1.5to-1 at the design resonant frequency.

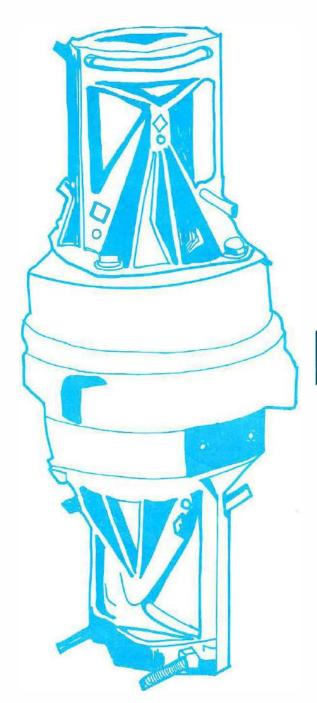
### Bamboo?

While I was preparing this article, a ham friend asked where bamboo poles could be obtained. A quick check of the "yellow pages" of the telephone directory of a large city showed that bamboo was indeed listed and could be obtained from basket shops, tropical-furniture shops, handicraft shops, bamboo-fencing suppliers, and so-called overseas importers. In addition, in the past, bamboo poles have been obtained from rug stores, where the rugs are wrapped and stored on long poles. Alternatively, Fiberglass poles may be used (fishing poles?) and some Amateurs have used small-diameter PVC plumbing pipe for 10-meter quad antennas.

#### References

1. Bill Orr, W6SAI, and Stuart Cowan, W2LX, "All About Cubical Quad Antennas," Radio Publications, Box 149, Wilton, CT 06897. Available from Ham Radio's Bookstore for \$4.75, plus \$1 postage and handling.

HRH




### Rotators

An important part of your station is often neglected


### By JOHN EDWARDS **WB2IBE**

If there were a contest to elect the most ignored piece of Amateur Radio equipment, which item would you vote for? The speaker? On-off switch? VFO dial? How about your transmitter's finals? All very logical choices. There's one device found at many Amateur stations, however, which suffers so severe an identity crisis that even if you own one you probably never even think about it until it suddenly stops working - and then you really miss it! What is this poor station component, so neglected, yet so needed? Why, the antenna rotator, of course!



Above, a heavy-duty rotator with a heavy-duty control box. A meter readout and variable turning speeds are a couple of the extra "goodles" this Alliance Model HD-73 offers (courtesy Alliance Manufacturing Company).

Below, the Radio Shack 15-1220 features a pair of lights that indicate left-right turning direction and completion of antenna rotation (courtesy Radio Shack).

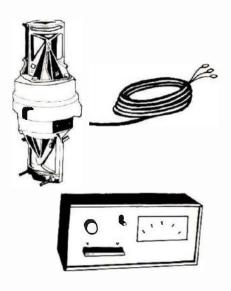


Call it a rotator, rotor, antenna twirler, or whatever, no single piece of ham gear does more work with less praise. At this point, all of you guys with verticals and dipoles are probably smirking and thinking: "Well, that's not my problem." Not quite true. If you've ever harbored the secret dream of someday improving your station and upgrading to a beam or quad, you know that it's your problem, too.

So, there it sits. Through the proverbial snow, rain, sleet, and gloom of night, your rotator awaits your beck and call to aim your trusty skyhook toward that rare DX. Only when it fails to do its job does it merit any attention. What exactly is a rotator? Obviously, it's that piece of machinery that turns your directionaltype antenna from one setting to another. Yet, there's more to it than that. The rotator is actually a sophisticated device possessing the brute force to move an antenna array nearing the height of a battleship's superstructure, while maintaining enough finesse to aim that mass of metal right at a distant station.

Still, considering the crucial role a rotator plays in DXing, contesting, or even ragchewing, under less-than-perfect conditions, all too often the choice of a rotator is given second (or lower) priority. While the average ham may spend hours leafing through catalogs and questioning fellow Amateurs about the virtues of different types of antennas (as he should rightly do), the selection of an adequate rotating system is usually an afterthought. The conventional wisdom holds that anything that'll spin an antenna is good enough. However, a few short QSOs on 75 some evening can tell one the folly of this reasoning. The airwaves resound with teary tales of burned-out bearings, and money wasted on turning a small VHF beam with a heavy-duty rotator. The secret of buying the best rotator for your station lies in the type of antennas you need turned.

### Rotator components



To know what sort of rotator best suits your station, you'll first have to know a bit about the way they work. When one speaks of rotators, one is actually referring to three distinct parts: the drive unit (the device that actually spins the antenna), the cable leading from the driver into your shack, and the control box. Each of these units plays a vital role, and a fault in any one can result in breakdown of the entire rotator system.

Taking a closer look, starting topside, the drive unit is that section of the rotator most subject to wear and tear and the elements. Unfortunately, it is also the most complex part of the system and the hardest to service. Whether it's mounted on top of a tower or mast or somewhere lower in the superstructure, the driver is, at best, in an awkward position to reach. Therefore, during the installation, it's important to get things done right the first time.

The manufacturer's instructions state that you should always inspect the driver before mounting it. Look it over carefully, taking heed of any damage that may have been done to the unit during

shipping. Once you're satisfied that the driver is in good physical shape, mount it on a solid surface (such as a workbench), and hook it up to the rotator cable and control box. Again, following the instructions, put the driver through a few complete cycles before installing it. Only after this groundbased trial can you be reasonably sure that the rotator is ready to work with your antenna.

If you have the time and space, you might also wish to test the driver's water resistance. To do this, place your rotator in an open spot — such as a backyard or lawn - and gently spray it with a garden hose. (Keep the control box far away from any possible water contact. One errant splash can destroy many of the electrical components in the unit.) After the driver is wet, give it a turn or two. If you notice any hesitation or other problem during this test. there may be a leak. For weather protection, most rotators use a small plastic plate that mounts over the rotator-cable contact screws. Before permanent installation, be sure that this plate fits snugly against the driver's body, or you may end up with a shorting problem during wet weather, not to mention eventual corrosion of the cable wire and terminals.

### Rotator cable




Depending on the model, a rotator will use from five to eight conductor cable; the exact number determined by the rotator's features and wiring system. Regardless of the quantity of conductors, most cable comes in a flat configuration - vaguely resem-

bling TV lead-in. Regrettably. many brands of cable are not as strong as most Amateur transmission lines. Because of this, extra care should be taken to see that no section of the cable rubs against the edge of your house or tower. If this happens, after a remarkably short period of time. the cable's jacket will wear away exposing the conductors to open air.

Wiring a rotator is just like threading together any other electronics project - care and patience are of extreme importance. The driver and control box each have a set of terminals marked with identical numbers. Since each manufacturer has his own scheme for rotator wiring, we really can't go into specifics here. other than to stress the point of keeping the wires in correct order. Attaching a wire from the number one screw on the control box to the number three terminal on the driver, for instance, may necessitate sending the entire rotator back to the shop. Easy does it, and always double check before applying power.

### Control boxes



This brings us to the final element of the rotator system: the control box. In just about every way, the controller is the most esthetically pleasing part of the entire setup. However, it's a bad bet just to buy a rotator system on looks alone. While a controller's features can range from variablespeed controls to end-of-rotation LED indicators and a walnut-grain cabinet, remember, you really buy a rotator for the driver, not how well its control unit may blend into vour shack's decor.

With this bit of advice aside, let's mention another peculiarity. For a reason best known to rotator manufacturers, heavy-duty rotators — those capable of moving

Table 1. Matching antenna systems to rotators. To help find the correct rotator to turn your antenna, here's a list of some popular rotator models followed by specific types of antennas. The figure after each rotator is the "wind load," and represents the maximum the unit can handle before suffering damage. The figures following the antenna models express the maximum load the system will apply to your rotator. Your job: match your prospective antenna to a suitable rotator.

Rotator Model	Load, Square Feet	,Antenna Model	Load Square Feet
Alliance HD-73	10.7	Cushcraft A3	5.6
Alliance U-100	4.0	(Tribander)	
CDE CD45	2.5	Cushcraft Boomer	3.5
CDE Ham 4	12.5	(2m. 19 el.)	
Radio Shack 15-1220	2.0	Cushcraft Boomer	4.8
Radio Shack 15-1224	2.0	(6m. 6 ele.)	
TET U.S.A. KR400	7.5	Mini Products	1.5
TET U.S.A. KR2000	32.2	(Hybrid Quad)	
TET U.S.A. KR600	16.1	Wilson System 36	8.6
TET U.S.A. KR500	7.5	(Tribander)	
		Wilson System 40 (Tribander)	12.1

something on the order of a triband beam and up - seem to have all the nifty options, while lightweight rotators tend to be Plain-Janes. This probably has something to do with rotator companies wanting to make their bigticket items more appealing, but it puts the lightweight-antenna owner in a bind if he fancies a controller that does more than just show him his beam's direction. Now, if you want to buy a heavyduty rotator to move that 2-meter beam just so you can get a better looking controller, that's between you and your wallet. However, if performance and not looks are what matters to you, then you'll want to get the best buy for your money.



Getting the best buy for your money means purchasing the rotator specifically suited to your needs. If you've been doing some shopping for directional-type antennas lately, you probably have a lot of manufacturer's literature on hand. Take a close look at some of these brochures; you'll note a statistic called "Surface Area" or "Wind Area." This specification is vital for matching an antenna to a rotator, since it tells the buyer just how much force the skyhook will exert on a rotator's mechanism. For example, a triband beam may have a surface area of 5.7 square feet, while a heavy-duty rotator will handle a system with up to 10.7 square feet of load. With this arrangement, you would have rotating power to spare, even enough to stack a small vhf beam on top of the tribander. However, if you were to use a light-duty rotator, capable of handling only 3 square feet of antenna, your rotator would groan, moan, and eventually self-destruct from the pressure. The principle involved is to use a rotator just slightly more powerful than needed to handle the job. Table 1 will give you an idea of the sort of antennas you can use with various rotators.

Antenna rotators can handle different loads depending on whether they are mounted on a mast or in a tower. Besides adding height to your antenna system, towers also have the extra advantage of giving your rotator greater protection. Bolted tightly in its perch high above your shack, a tower-mounted rotator is in a much more secure position to handle the strain of turning your antenna than is its mast-mounted counterpart. Wedged between your roof and antenna with only two sections of mast for support, a mastheld rotator fights a continuous struggle against a windwhipped antenna and an immovable house. While it's perfectly acceptable to mount your rotator on a mast, just remember to heed the reduced loading suggestions outlined in Table 1.



While we're speaking of rotators twisting between sky and earth, it's time to mention the most popular abuse inflicted upon rotators: improper braking. Consider the momentum generated by a huge beam in motion. If you've ever installed a vertical antenna for CB or ham use, remember how tricky it was to hold the assembled structure upright on vour roof? One false move, and it felt like you and your antenna were going to take the quick way down! It's the same principle tightrope walkers use at the circus. The inertia produced by the balancing pole (held horizontally in their case) steadies the performer on the wire.

Because of this inertia it's strongly recommended that you shun the common practice of braking your antenna to a sudden stop and then rapidly backing it up after missing your target. Doing this is tantamount to reversing your car on an Interstate after missing an exit. The results on an antenna system can be just as destructive. If vou're lucky, vou'll only damage some of the rotator's gears and loosen a few mast bolts. On the other hand, if you're unlucky, inertia will keep the beam going in its original direction while the rotator reverses. Your only hope in this instance is to put on a hard-hat and shout, "Look out below!"

### **Maintenance**

After your rotator has been performing its faithful service for a year or two, it's time to take a look topside and see how this most ignored part of your station is making out. You can include this check-up as a part of your periodic antenna maintenance schedule. While you're busy checking your antenna's traps, searching for stress fractures on your tower, and tightening the mast's mounting, give your rotator a look-see. Is there any physical damage to the unit? Are there any leaves or other debris caught around the collar where the mast and driver meet? Are all the screws, lockwashers, and other mechanical parts still in place? If there are any problems, be sure to attend to them at once. Winter has a way of sneaking up, and having your rotator break down in the middle of the DX season is definitely no holiday greeting.

Incidentally, just about every commercially made rotator on the market is lubricated for life, by the manufacturer, so never go to your driver with an oil can in hand. That's one bit of "maintenance" vour rotator can do without. All you'll probably end up doing is gunking up components that shouldn't be contaminated, overlubricating other spots or, most likely, a combination of the two. If vou suspect that the unit really does need oiling, send it back to the factory. Even so, many of the groans and squeaks you may hear from the ground during rotation are probably coming from the usual give and take of the antenna and masting, not the drive unit.

### Elevation rotators

For most types of operating, the usual horizontal, or "azimuthal," rotator is fine for contacting stations all around the globe. But what do you do if the "station" you want to reach is flying over your house? That's the unusual problem faced by users of the OSCAR satellites.

To meet the special antennapointing demands placed upon the operators of these aerial relay stations, a new generation of rotators has been developed to tilt conventional beams above their traditional horizontal positions. Called "Elevator Rotators," these specially designed units can precisely move a Yagi from a level setting, up to 90 degrees, and

even flip the antenna over a full 180 degrees until it's once again on line with the horizon - only now upside down.

The rotator, which mounts on top of any conventional antenna mast, features a second set of brackets to hold a horizontal boom. On this rotating boom can be secured one, two, or even more vhf-uhf beams. The only limit to the number of antennas in any elevating system is the maximum load capabilities of the elevator and azimuthal rotators used to control the installation.

OSCAR beams are usually placed either on a separate mast, or on the very top of an existing antenna system. The reason for this special mounting procedure is twofold. Besides the physical law that dictates you should always stack antennas in an ascending order of frequency coverage, it would also be a waste of rotating power to tilt your entire lowband antenna set-up along with your OSCAR beam.

### Rotator horizons

Although we often forget, being a Radio Amateur means searching for new horizons, forging into obscure territory where professionals, because of financial and time constraints, never bother to look. Just as fresh frontiers can be covered in propagation research



An elevation rotator used for tilting vhf antennas and arrays toward OSCAR satellites (courtesy TET U.S.A.)

and electronics design, rotator development is another area ripe for exploration. Perhaps the most exciting innovation to affect rotators in recent years has been the introduction of microcomputercontrolled antenna systems. In increasing numbers. Amateurs are hooking both their azimuthal and elevator rotators into home computer systems. With this spaceage set-up, after plugging in the correct program, the antenna will automatically follow OSCAR's path, relieving its operator of any need to fiddle with settings.

This new technology isn't limited to satellite work — good old-fashioned DXing can also benefit from the micro's aid. Imagine just typing the name of a city or prefix into a computer, and having your antenna zero right in on target. Don't know where ST

Table 2. Specifications and prices of some popular rotators.

		_	Mast size	Rotation Time	_		
Brand	Model	Duty	Inches, O.D.	Seconds	Degrees	Accuracy	Price
Alliance	HD-73	Heavy	1-3/8 to 2-1/2	60	360	5°	\$119.95
Alliance	U-100	Light	1-3/8 to 2-1/2	60	360	5°	\$49,95
CDE	CD45	Medium	1-1/2 to 2-1/2	60	360	5°	\$110.00
CDE	Ham 4	Heavy	1-1/2 to 2-1/2	60	360	5°	\$499.95
CDE	Tailtwister	Ex. Heavy	1-1/2 to 2-1/2	60	360	5°	\$209.00
HyGain	HDR300	Heavy	1-3/4 to 3	60	395	1°	\$499.95
Radio Shack	15-1220	Light	1-1/4 to 2-1/8	60	360	10°	\$64.95
Radio Shack	15-1224	Light	1-1/4 to 2-1/8	60	360	10°	\$52.95
TET U.S.A.	KR400	Medium	1-1/2 to 2-1/2	50	360	5°	\$84.95
TET U.S.A.	KR2000	Ex. Heavy	2 to 2-1/2	67	370	5°	\$289.95
TET U.S.A.	KR600	Heavy	1-1/2 to 2-1/2	53	360	5°	\$139.95
TET U.S.A.	KR500 (Elevator)	Medium	1-1/4 to 1-5/8	61	180	3%	\$149.95

### code reading Gets even better.



### Introducing the versatile Kantronics Mini-Reader M

At last, you can have the codereading functions for Morse, RTTY and ASCII combined in a miniature package price at just over \$300. The Kantronics Mini-Reader has all the functions of its larger counterpart, the Field Day 2, including code-speed display, automatic Morse speed tracking, demodulator output. a tuning eye, code-editing programs and a 24-hour clock.

But the Mini-Reader measures only 5.74" by 3.5" by 1" and runs on 12 volts! Its calculator size still leaves room for a 10character, vacuum-tube flourescent display.


Compare the features and price of the Mini-Reader to any similar device, and you'll find what a breakthrough in codereading it is!

### Both have full features!

See them at your Kantronics dealer.

- Morse copying ability
- \*3 to 80 WPM Morse range
- \*Computer programs for improving sloppy Morse
- Radioteletype copying ability
- \*60, 67, 75 and 100 WPM Baudot
- \*ASCII copying ability
- \*110 and 300 WPM baud (300 baud readable only at operator typing speed)
- \*Copies any shift of RTTY or **ASCII**
- \*24-hour clock
- \*Entire unit in single package

- \*Automatic code-speed tracking
- \*Morse-code speed display
- \*Tuning eye
- \*Full-year limited warranty
- \*Demodulator output
- \*Internal 200 Hz bandwidth filter
- \*All letters, numbers and punctuation with special characters for Morse, RTTY and ASCII
- \*15-day trial period (if purchased from factory)
- \*Self-test mode



### Field Day 2 \$449.95

115/230 volt AC Internal speaker Large, 14-segment displays 10" by 9" by 3.5"

### Kantronics (913) 842-7745

land is? No matter, just punch in the prefix and the computer's video diplay will automatically tell you the country's name (Sudan, in this case) while simultaneously aiming your beam in the right direction. Perhaps, someday, we'll even have scanning systems that'll continuously rotate a beam while automatically picking up the best signal bearing — all without even making the operator look at his S meter. Time will tell.

### **Armstrong** rotators

Elevator rotators, microcomputers — pretty fancy ways to turn an antenna, especially when you consider that until a few years ago the most popular antenna twister was the good old "armstrong rotator." No, this device wasn't named after Major Edwin H. Armstrong, inventor of FM radio, or some other famous wireless pioneer. Instead, it was actually named after an item found in almost any Amateur station. To use this type of rotator, bracket an antenna to the side of your house. making sure that its mast (which should be loosely held in the bracket) extends past your shack's window. Then, reach out with your arm and strongly turn the antenna in any direction you wish. Unlike conventional rotators, it's pretty hard to ignore the armstrong job. It's always "at hand," you might say.

#### For more information


Alliance Manufacturing Company, Inc., 22790 Lake Park Blvd., Alliance, Ohio 44601; 216-821-5360.

Cornell-Dubilier Electric Corp. (CDE), 150 Avenue L, Newark, New Jersey 07101.

Radio Shack, One Tandy Center. Fort Worth, Texas 76102.

TET U.S.A., 425 Highland Parkway, Norman, Oklahoma 73069; 405-360-6410.

HRH



## DXer's Diary Chapter 4

By BOB LOCHER, W9KNI

"FB8WH 21059 1319Z Jan 16"

"FB8WH 14057 0132Z Jan 18" from "The DXer's Tout Sheet," of January 24.

"Crozet Island - 46° South 51° East. Small Archipelago, French Dependency. Sub-antarctic zone of South Indian Ocean, 1,500 miles off South-East coast of Africa, made up of several small islands of volcanic origin." From "The Dictionary of Geography."

Crozet almost always appears in the top-ten-wanted-countries lists. Every few years, an operator joins the small team of French Scientists stationed there for a tour. But the work schedules are always demanding, and little time is spent operating.

Even then, operating is generally limited to SSB in the French portion of the phone bands. So, the appearance of a Crozet station—an FB8W—on 20 meter CW is cause for considerable excitement.

Certainly, such was the case for me. Crozet occupied a rather prominent space on my countries need list. January 26th

I get home late today, and sit in my easy chair, sorting through the mail. Aha! My "DXer's Tout Sheet." A day early, even. Maybe that little gift for the mailman at Christmas did some good.

After the usual aggravation of half tearing apart the bulletin because of the epoxied-in staple, I give it the usual once over treatment. Almost immediately

one item catches my eye:

"A new operator is reported on from Crozet, signing FB8WH. His name is Jean-Claude, and he expects to be on for six weeks.

Most activity will be French SSB, but some CW has been promised. QSL's via F6BFH. Tnx

F3AT."

"Note — Two reports of FB8WH have been received by DXTS. See the 'Shopping List' section for details."

Oh boy. That'll be a good one. I

turn back to the "Shopping List" section of the Tout Sheet, where DX calls heard or worked are listed. Yes, there it is.

"FB8WH 21059 1319Z Jan 16 FB8WH 14057 0132Z Jan 18" Oh boy. Let's see here. 1319Z that's 7:19 a-m local time. Heck, I'm long gone from the house by that time. It should be a good

path, though, and I'll certainly check it out

over the weekend.
Hmm. That
01322 time on
twenty meters.
Now that looks
a little better.
It's too late for
tonight,
but you
better
believe I'll be
there tomorrow.

But even if it's too late, I get up

and go to the shack for a look around twenty. Nothing unusual turns up.

January 27th





I get home at my usual time, and my long-suffering wife has gotten diner ready a little earlier than usual. Though no ham, she knows a bit of what it's all about. and supports my habit as best she can - arranging meals at odd hours, tolerating phone calls in the middle of the night, putting up with alarm clocks at 2 a-m not to mention a tower in the yard. By 7 p-m/0100Z, I'm at the rig, tuning twenty.

My first problem is to figure out where to point the antenna. Crozet shows on the great circle map at 112°, but it's so near the antipodes that any path could work. A quick tune of the band shows that two major paths are open — the Northwest shot into Japan and Korea with very good signal strengths, and the usual fine evening opening into Central and South America.

I decide to try the Northwest path — I've been hearing FB8XS on Kerguelen coming in pretty well on that path, and I just don't think that that Southeastern path is going to open up that far.

I begin turning as I consider the situation. Okay — on twenty he showed up on 14057 kHz. Pretty high in the band, about as high as he was operating on fifteen. Some of those French stations seem to like operating up high like that. I remember snagging that FH8 up there right after it became a new country. The whole world was looking for him, but he was virtually ignored up that high. I got almost the whole DX club onto him, and nearly everyone got him. But that was without a frequency being published in "The DXers Tout Sheet."

Crozet is rare enough that it's probably a safe bet that a whole bunch of stations are at this very moment looking for him, just like I am.

I decide to start at 14,050 kHz. and go up from there using the intensive search pattern - take every signal, and listen to it until both sides of the QSO are identified as not being what is sought. It's a slow process — especially when you have a lot of activity. Fortunately, tonight the area above 14,050 kHz seems guieter than it could be. I start tuning...

OK, there's a JA signing clear with a W7 — nice signal. Band must be okay. There's a JH7. Who's he onto? Oh, okay, a KL7. There's a CQ — from UAØZAC - okay, Siberian. Hmmm . . . a W6 turning it back to someone let's see if we can hear a response yes, there he is. It's an HM1, Korea. There's a CQ. Bit weak, but clear, and a nice fist. That's a goodie — it's 9V1JK. I cringe a bit as I call it on 2 meters. Hope he doesn't create much of a pileup. That would make a mess of the frequency.

I keep tuning. There's a WD5 calling CQ. I hear a YV4 of the back of the antenna, QSOing a WB4. There's a loud signal, going along at a pretty good clip. It soon becomes obvious that it's a couple old buddies having a good ragchew — not likely including Jean-Claude of Crozet.

I'm up to 14,075 kHz, and nothing yet. I take a real quick look up higher, but hear nothing but RTTY, so I hop back down to 14,050 and start tuning back up again.

Though it's been twenty minutes since I tuned there, it sounds pretty much the same. The JA is calling QRZ, the KL7 is calling CQ, and the UAØ is working a VE. I cross the 9V1 again — he signs clear and a mini-pileup begins. No locals, though. Guess nobody needed him. That's a

What's that signal? Must be stateside — it's too loud, and free of path noises - "RIG HR150 WATTS ES GP ANT TNX JEAN CLAUDE FOR QSO QSL VIA BU-REAU 73 FB8WH DE WD5LNL SK."

Wow! That five's got him. I

vank the VFO up to zero-beat the five, and kick the linear switch in. while at the same time strain to hear the FB8. Yes, there he is loud, too.

"R 73 ROD ES TU SK WD5LNL DE FB8WH SK E E"

I pause a second before I begin my call — and my heart sinks. At least ten stations are calling him and you can tell by the backscatter marks that they're all heavies clean fists, clean signals and loud backscatter. I move my VFO quickly about one kilohertz up to try to avoid being covered, and call. I listen. Two fellows finish their calls quickly — then silence. Within a couple seconds, everyone starts calling again, myself included. Again, nothing. Oh, oh, it looks as if our bird has flown the coop. Can't say that I blame him.

I watch the frequency for almost half an hour — obviously with company, as one station gives a long, slow call - then another . . . but no cigar.

### January 28th

Again, it's 0100Z, and once again, I'm at the rig. Gosh, that WD5 sure had himself a nice catch last night. Snagged him with 150 watts and a ground plane, too. Must have caught him calling CQ.

I set the receiver up on 14,050 and again begin that slow tuning up the band. Actually, it will go a little faster now. Having heard the FB8, I know what his signal sounds like — very clean and not too fast. That isn't a whole lot to go on, and I have to be careful not to be fooled by the speed, but at least I can rule out chirpy signals, and that's a help.

Conditions are not as good tonight. I hear JA's, but not as strong. I keep tuning. There's a KL7 — he's got fuzz all over his signal — must be some arctic aurora tonight. There's a KH6 off the side. Nice and clean. There's N6RJ calling CQ. Huh? He's one of the heavies — I normally only

hear him in pileups; the band must be poor tonight. There's a KX6. Hmmm — if those mid Pacific stations are coming in that well so early, things must be a bit disturbed. It figures — tomorrow is Saturday.

I tune a while longer, but it becomes obvious that tonight is a lost cause, as the band slowly dies. I move to forty CW and get into a good ragchew.

### January 29th

There must be a real storm in progress. The bands were dead this morning when I tried to look for the FB8 on fifteen CW. There was hardly a signal on the band, let alone an FB8. Tonight, twenty is a little better, but still no bargain.

Careful tuning unearths no JAs, no UAs, but I do find a DU2 in the Phillipines, and a 9M2 in Malaysia. N6RJ's calling CQ DX again, and the KL7 with the fuzz is weak, and still carrying the fuzz, trying to keep a schedule. I hear the same fellow ragchewing again with his pal. This time I catch their calls. One's a W6, the other a KA4. I keep tuning, but no FB8.

### January 30th

More of the same, but conditions do seem a little better. Fifteen was virtually dead again this morning, but opened up weakly later in the morning. Twenty is showing definite improvement this evening, though. I hear some JAs again tonight. There's a 6Y5 on 14056, with a whole crowd of JAs in hot pursuit — that's a rare catch for those boys, and a difficult shot, too. Guess maybe conditions are a lot better. Huh? There's N6RJ calling CQ DX again. Maybe he's testing antennas?

I hear a JD1 on Ogasawara calling CQ — and no takers. Strange! A JD1 is always a good catch, one that a lot of fellows need - and there he is, going begging. I call it in on two meters, and call the JD1

to hold him until a couple of the fellows on two meters can get fired up.

The JD1 comes right back — he seems glad of the chance for a QSO. I keep the contact short; I want to keep hunting for the FB8W. As I sign clear, a very respectable pileup starts on the JD1. Looks like my 2-meter buddies got a fight on their hands. Oh well, he was easy for me - and barefoot at 150 watts too. But, then, I didn't need him. 'Twas ever thus.

I move on up a bit, tuning and listening. Hey!

"OK JEAN CLAUDE 73 ES TNX QSO QSL F6BFH OK AU REVOIR FB8WH DE KL7FBA SK"

As I yank the VFO up and turn on the linear, I listen — I only hear the traditional dit dit from the FB8. I pause . . . no one is calling . . . the JD1 must have caught all the attention. I call.

I finish my call and listen . . . I hear a loud signal just below me . . . "RJ N6RJ AR" So. I'm not alone. But no sign of the FB8. I call again. Nothing. We've lost him. I call a couple more times, as does N6RJ, but without result. I salute N6RJ with a 73, and QRT to get caught up on some homework.

### January 31st

My first quick tune of the band shows conditions to be very good, even spectacular. Europeans are coming through with good signal strength even off the side of my quad. The JAs are very strong. KL7FBA isn't resting on his laurels - he's back trying to keep his schedule. N6RJ is back calling CQ DX. I hear JA's calling him, but there must be some one-way skip tonight — he's not answering them.

If that FB8 shows tonight, he certainly should be loud. As I sit there tuning, I ponder on the situation. Ol' Jean-Claude is certainly proving to be a tough nut to crack. And the funny thing is the people I

have heard working him - the WD5 with 150 watts and a ground plane. The KL7 who seems to be more interested in a good ragchew with his buddy.

And me? I'd about give a left lung, and I've spent hours tuning and listening, and I have nothing to show for it.

As I muse, I find myself listening to N6RJ . . .

'CQ DX CQ DX DE N6RJ N6RJ N6RJ DX K"



Let's see what he snags here. Hmmm. There's a JA, there's a KG6 — hev! There's FB8WH! Calling N6RJ. Maybe he won't hear him, and will pick up the JA or the KG6, and I can snag the FB8. I quickly bring up my VFO.

Hah! I should be so lucky.

"FB8WH DE N6RJ R GE JEAN CLAUDE ES TNX QSO ES NEW COUNTRY ... "

Huh? You'd think he was expecting the FB8 to call him.

Suddenly bells start ringing, lights start flashing. He WAS expecting the FB8 to call! Heck, he wasn't testing antennas. Or linears. Or propagation. He was trolling for big game - the FB8W, and he got him, too. He figured out what should have been obvious to me - the FB8 isn't interested in pileups — he hits and runs on CQs, like those of the WD5s or the KL7s. Aha!

As I sit there with a big grin, N6RJ signs, and I call the FB8,

along with half a dozen others. and with the usual result — nothing. He's gone. But now I know what to do. Sure hope that none of those other fellows wise up too - too many loud CQs will only chase Jean-Claude away. Too many cooks spoil the broth.

### February 1st

It worked! It was beautiful. I pointed the antenna Northwest, and ten minutes before the time of N6RJ's QSO the evening before. I started to call CQ, and I got him on my second CQ.

There was a horrendous pileup when I signed clear - music, music! I think the cover's been blown on my technique for Jean-Claude — there will probably be a pileup of CQs tomorrow night. If I have nothing better to do, maybe I'll come down and listen for a minute or two. Sure am glad that I figured it out ahead of the ravenous hordes.

While I sit there smiling about the trophy in my log, I reflect a bit. You know, nearly all the DX manuals warn that calling CQ DX is a waste of time. And, usually, they are correct. But there are times when a properly placed CQ DX can do wonders, especially higher in the bands, say about 50 kHz above the band's edge, and higher. There are a lot of rare stations that dislike pileups but who would like a nice QSO with a good operator with a decent signal. Some of them are even predictable, like FB8WH!

I flip on the 2-meter rig.

"So I was tuning across the band and I hear this loud CQ and it's 'KNI calling CQ DX. And you know what came back to him? FB8WH on Crozet. I didn't even know anybody was on from there. and 'KNI gets him on a CQ. Is that guy ever lucky."

I turn off the 2-meter radio and go upstairs for a cup of coffee. Lucky?

HRH



### Rob Schneider, N6MR

### Upper Chesapeake Bay Award

An Upper Chesapeake Bay award is offered by the Chesapeake Bay Radio Association of Perryville, Maryland, to all Amateurs confirming contacts with Chesapeake Bay club members. U. S. stations must work five club members (ten on vhf/uhf), DX stations must work three.

To apply for the award, submit logs showing station called, date, time (UTC), and frequency, along with \$1 to Chesapeake Bay Radio Association, Inc., P. O. Box 357 Perryville, Maryland 21903.

### International Police Association Contest

The British Section of the International Police Association Radio Club is sponsoring this year's IPARC contest, which will be on the air from 0700 to 1000Z and 1400 to 1800Z, November 8 and 9. IPARC members will try to work non-members, and vice versa, during the two-day affair.

Operation will be on all bands, CW and SSB. The highest scoring IPARC member, non-member, and SWL will be awarded a certificate and will be honored in the Award Chronicle of IPARC.

Entrants should call "CQ IPA," and exchange signal reports and serial contact numbers. IPARC members will precede their reports with "IPA," and U. S. mem-

ber stations will also send a twoletter state abbreviation.

The most active contest frequencies should be: CW — 3575, 7025, 14075, 21075 kHz; SSB — 3650, 7075, 14295, 21295, 28650 kHz; SSB DX — 3775-3800 kHz.

For scoring, every completed QSO on 20, 15, and 10 meters counts 4 points, QSOs on 80 and 40 count 2 points, and 80/40 meter DX contacts count 8 points. The contest multiplier is IPA countries and U. S. IPA states worked per band (for instance, DL worked on five bands counts for a multipli-

er of 5). Total score is calculated by multiplying total points by the total number of IPA countries/states worked. Stations may be worked only once per band, and crossband or crossmode QSOs are not permitted.

Logs showing date, time, frequency, and QSO exchanges must be submitted no later than December 31, 1980, to IPARC Secretary Richard A. Ridley, G3UTX/G4IPA, 23 Greenacre, Worlebury, Weston-Sup-Mare, BS22-9SL, England.

HRH





### Dear Horizons:

This is a follow up on the article "The Forgotten Hero" in the May, 1980, Ham Radio Horizons.

Enclosed is a photocopy of a letter and log I received from David H. Atkins, W6VX, of Los Angeles, California. It seems an American Amateur did hear the SOS sent by the Mobile, but in that day and age, with people not understanding radio and its use, he was regarded by the newspapers as just another oddball.

We must remember, though, that radio was just getting started, and that many newspapers felt this was something that would put them out of business. It wasn't too long ago that the radio industry, as well as the motion pictures and newspapers, felt television would end their businesses.

Word getting through 50 or so years later that an SOS had been received - well, it didn't do much good for those floating on the ice.

Henry Morrison, W5RIY Commerce, Texas

Copy of letter and log from David Atkins, W6VX, showing SOS and QRR from the Mobile. His letter states:

#### Dear Henry:

Your Biagi story was especially interesting to me. I know you will be interested in a copy of my log with an entry at 6:40 A.M. (1440 GMT) on the 27th of May, 1928. The SOS was copied on 40+ meters. The callsign was RA03. This may have been a Russian (6HM always operated near 7.010

R) 77' CLG HAMP 046D11 \* BAS MHD SARA 03 **RAO3** 505 505 505 SOSI GRR QRR QRR QR2 - DIRIG EABLE ITALIEN DENROL NOBILE EN DESATRE ID PARAT GULLAR! APIO ACH 40.41 MT : FRE SECOURR in ited iatethi

MA C413 **MAY 27** RIT (Q (Q CQ (Q (Q CQ CQ CØ CQ OF RADB 505 OS: ORR QRR QRR QRR - DIRIGEA BLE ITALIEN AWES GERAL NOBILE ENI ILPARAIT GUIL ARADIO QRH 40 K45 MT

PSE

MITE DIATE put issource inmediate tent - de nad3 OP THR POLET NASEWERNY ويعدونها والمعموم ومواثا ويناهدو J 201 BEDSTWIENATM AJ 422 x 35.0 FO ME . DIMBADOMOJA 74 1 V CD KAVETS - UNIM. 35. 1 AC RAG & 531 KHAS 36+ 3 DOUTHERN CROSS dirgeable italien awec general W. D. Sandy Days in Straight AIRPORT 9:00 mobile enclusa. AM FUR AUSTRAU stre ilparuit quil a radio VIA HUNGLULU geh 40K45 FIJIE

MHz and my dial readings indicate 40 meters was the approximate wavelength of the distress mes-

I phoned the nearest paper and got an "Oh yeah" response.


A couple of years ago, I met WB6JDY. Bill was a sea-going radio officer aboard a British ship near Melbourne in 1928. He'd also picked up disaster signals from the Mobile mess on his "OVL..."

I wonder what the airship's call sign was. Have looked for some record of the Italia crash without luck. If Biagi is still around, maybe we could get some information?

Thanks and 73.

Dave, W6VX





### Spectrum Communications VHF **Transceivers**

Spectrum Communications Corporation has released its Professional Communications Line base-station and mobile transceivers for production, it was announced today by Joseph deCourcelle, president, who stated, "The new line is Spec Comm's response to our customers' increasing demands for a commercial line of transceivers which are very rugged. yet attractive and low in cost. These transceivers have been in operation for our international customers with exceptional results for several months, and we are now pleased to offer these recently FCC Type Accepted units for use in the U.S.'

The PCL250 mobile unit and the PCL300 base station are 30 watt (nominal) transceivers with a 136-174 MHz range. Features include: excellent receiver sensitivity  $(0.3 \mu V)$ , very wide receiver dynamic range for superior intermod rejection, eight-pole crystal filter and four-pole ceramic filter, "super-rugged" housing (1/8" aircraft aluminum), six channels, and the highest quality design, components, and workmanship throughout.

The PCL300 base station has a built-in ac power supply with optional auto-switchover to dc battery power, front-panel status, indicator lights, optional receiver scanning function, pre-amp desk or hand-held microphone, and attractive wood grain housing.

Spectrum Communications Corporation is a leading manufacturer of quality, American made two-way radio products, specializing in professional communications line vhf and uhf repeaters and transceivers, Telephone Interconnect, and Touch-Tone\* remote control units.

For further information, write Spectrum Communications Corp., 1055 W. Germantown Pike, Norristown, Pennsylvania 19401.

\*Trademark of A.T.&T.

### **New DX-200** Communications Receiver

A new five-band receiver from Radio Shack lets you listen to news and entertainment from all over the

The Realistic DX-200 Communications Receiver tunes longwave from 150 to 400 kHz, 520 kHz to 1600 kHz a-m broadcast band, and 1600 kHz through 30 MHz for international shortwave, Amateur Radio, WWV time signals, and more.

Illuminated drum-type dials for both main tuning and bandspread tuning are said to make it easy to locate the frequencies you want. Bandspread covers both Amateur and shortwave bands. A built-in 500 kHz, quartz-reference calibrator and an adjustable cursor on the main dial assure frequency accuracy.

Other features include LED band indicators, an antenna trimmer for best reception with any antenna, an rf-gain control that adjusts for best signal sensitivity, five-element ceramic filter for selectivity, lighted signalstrength meter and a built-in speaker.

An adjustable BFO pitch control permits reception of CW (code) and SSB (single sideband) signals. The receiver also has a standby switch and rear panel "mute" terminal for use in two-way installations.

The receiver is single-conversion, with a 455-kHz i-f. Sensitivity is given as 1 µV for 10 dB S/N ratio, and selectivity,  $\pm 4 \text{ kHz}$ , -6 dB;  $\pm 8 \text{ kHz}$ . -40 dB. Operates on 120 Vac, 60 Hz. U.L. listed. In a steel cabinet with a molded front; size,  $5\frac{3}{4} \times 14\frac{1}{2} \times 8$ inches.

The Realistic DX-200 Communications Receiver is priced at \$229.95. Available exclusively from participating Radio Shack stores and dealers.



### **GEM-QUAD FIBRE-GLASS** ANTENNA FOR 10, 15, and 20 METERS

Two Elements \$159.00 Extra Elements \$113.00 Price is F.O.B. Transcona **INCLUDES U.S. Customs** Duty



KIT COMPLETE WITH

- \*SPIDER
- \*ARMS
- \*WIRE
- \*BALUN KIT
- \*BOOM WHERE NEEDED

WINNER OF MANITOBA DESIGN INSTITUTE AWARD OF EXCELLENCE

Buy two elements now - a third and fourth may be added later with little

Enjoy up to 8 dh forward gain on DX, with a 25 db back to front ratio and excellent side discrimination.

Get maximum structural strength with low weight, using our "Tridetic" arms. Please inquire directly to:

### GEM QUAD PRODUCTS LTD.


Box 53

Transcona Manitoba Canada R2C 2Z5 Tel. (204) 866-3338





**DXers** — Get new DX tables computed for your exact QTH - all DX prefixes, beam headings, reverse headings, distances, time differences, U.S. cities, country/prefix listings. QSL checklists. Choose miles or kilometers. Send call sign, \$4.00 to Willcomp. Inc., PO Box 86, South Salem, NY 10590.



## Give Ham Radio this year

and



First Gift




Save \$3.00

Each **Additional Gift** 



20%



**Giving Ham Radio** is both fun and thoughtful.



And at the receiving end of a Ham Radio gift subscription it's remembered all year long as a token of your friendship. We have a super busy year planned for 1981. Just take a look at a sampling of what your special amateur friend(s) will see in their 12 big gift issues next year:

- · Satellite tracking
- Rf power meter
- Improved single-sideband transceiver
- Fm transmitter speech processor
- Plus HR's giant annual Antenna & Receiver issues
- **Much Much More!**

There's never been a better time to give a gift of Ham Radio than now. Give now and SAVE!

NEWCOMER OR OLD PRO . . .

### ALPHA POWER IS YOUR KEY TO A

**BIG SIGNAL** 

ALPHA/VOMAX can boost the "talk power" of any rig up to ten times or more. The new SBP-4 split band speech processor uses the only system more effective than rt clipping — AND distortion is extremely




processor uses the only system more effective than rt clipping — AND distortion is extremely low so your voice sounds natural. Under tough conditions VOMAX can help as much as most linears. Combine VOMAX with a good linear and WOWI It's simple to install and operate with any rig.



ALPHA 374A is a heavy-duty "rock crusher" a full kilowatt (2+KW PEP). No Time Limit. all band, NO TUNE UP desk top linear amplifier. It's a no-compromise ALPHA with a TWO YEAR FACTORY WARRANTY.

Other superb ALPHA's include the "Ultimate LINEAR" ALPHA 77Dx and the new ALPHA 78, which combines NO-TUNE-UP maximum legal power, No Time Limit, and high speed (vacuum relay) CW break-in. Call or write your dealer or ETO direct for illustrated literature on all ALPHA products.

EHRHORN TECHNOLOGICAL OPERATIONS, INC. P.O. BOX 708, CANON CITY, CO 81212 (303) 275-1613



# Ultimate IAMBIC PADDLE

WRITE FOR LITERATURE

BENCHER, INC

333 W. Lake Street, Dept. A. Chicago, Illinois 60606 • (312) 263-1808

- Full range of adjustment in tension and contact spacing.
- Self-adjusting nylon and steel needle bearings.
- Gold plated solid silver contact points.
- Polished lucite paddles.
- Precision-machined, chrome plated brass frames.
- Standard model has black, textured finish base; deluxe model is chrome plated
- · Heavy steel base; non-skid feet.

At selected dealers or add \$2.00 handling. Quotation for overseas postage on request.

## ATTENTION DEALERS!


Interested in making a PROFIT?

Sell our magazines in your store with 100% Return Privileges

Rose will tell you how — CALL 1-800-258-5353

The Ham Radio Publishing Group
Greenville, NH 03048

### The Iambic Keyer Paddle.



Telephone (207) 775-7710



P.O. Box 7230, 476 Fore Street, Portland, Maine 04112.



RATES Regular classified is available to commercial advertisers at 50s per word; and to non-commercial advertisers at 15¢ per word. Display classified (1 inch deep x 214 Inches wide) is \$65, or at the 12x rate is \$50. All Ad Scan payable in advance. No cash discounts or agency commissions allowed.

**HAMFESTS** Sponsored by non-profit organizations receive one free regular classified ad (subject to our editing). Repeat insertions of hamfest ads pay the standard rate.

COPY No special layout or arrangements available. Material should be typewritten or clearly printed (not all capitals) and must include full name and address. We reserve the right to reject unsuitable copy. HORIZONS cannot check each advertiser and thus cannot be held responsible for claims made. Liability for correctness of material limited to corrected ad in next available issue.

**DEADLINE** 15th of third preceding

SEND MATERIAL TO: Ad Scan, Ham Radio Horizons, Greenville, N. H. 03048

REWIND JUNK TRANSFORMERS - for any voltage! Manual shows how, \$3.00, Guaranteed. Harrit, Box 495HR, Great Neck, N.Y. 11022.

THE MOR-GAIN HD DIPOLES are the most advanced, highest performance multi-band HF dipole antennas available. Patented design provides length one-half of conventional dipoles. 50 ohm feed on all bands, no tuner or balun re-quired. Can be installed as inverted VEE. Thousands in use worldwide. 22 models available including two models engineered for op-timum performance for the novice bands. The Mor-Gain HD dipoles N/T series are the only commercial antennas specifically designed to meet the operational requirements of the novice license. Our 1-year warranty is backed by nearly 20 years of HD dipole production experience. Write or call today for our 5-page brochure. (913) 682-3142. Mor-Gain, P.O. Box 329N, Leavenworth Ke sanas worth, KS 66048.

MOBILE IGNITION SHIELDING provides more range, no noise. Literature. Estes Engineering, 930 Marine Drive, Port Angeles, Wash. 98382.

QSLs & RUBBER STAMPS - All Top Quality Merchandisei QSLs: Glossy Inks and Cardstock.
Rubber Stamps: Report Forms, Call Letter,
Address. Card Samples and Stamp Information
50s. Ebbert Graphics 5H, Box 70, Westerville, Ohio 43081.

QSLs SECOND TO NONE. Same day service. Samples 50 cents. Include your call for free decal. Ray, K7HLR, Box 331, Clearfield, UT 84015.

TR7/DR7 modification information for transmitter coverage of WARC-MARS (transmit complete from 1.5 - 30 MHz). Color photo and description of modification. Takes minutes, no circuit board removal. \$20.00 — Gene DeFoe, WA7SRI, Box 211, Shoshoni, Wyoming 82649.

EARN CODE THE EASY W6PHA WAY! Former USAF Code Champ gives unique, simple system allowing all ages to learn quickly. Booklet, \$3.00 ppd. Free information with each order offering discounts on Globalman hand keys, code practice oscillators, electronic keyers. Will correspond with bookiet purchasers. Global America, P.O. Box 388RH, El Toro, California 92630.

BNR 2MTR QUAD — The rave of NW Ohio. Easy to build, reasonably priced parts. For assembly details and parts list send \$3.95 to: "BNR OUAD", 2540 C.R.181, Clyde, Ohio 43410.

HAMS FOR CHRIST — Reach other hams with a Gospel Tract sure to please. Clyde Stanfield, WA6HEG, 1570 N. Albright, Upland, Calif. 91786.

THE SUPERMARKET OF ELECTRONICS -Thousands of items for sale or trade each month. Free classified ad with subscription. Only \$5.00 to Nuts & Volts, POB 1111-H, Placentia CA 92670.

MAKE CODE EASY! Supplement your code program with a self-improvement hypnosis cas-sette. Tape #3, Learning the Code; Tape #4, Breaking the Speed Barrier. Send \$10.95 each to The John Wolf Self Hypnosis Center, P.O. Box 497, Hayden Lake, Idaho 83835.

MORSE TEACHING PROGRAM for TRS-80 Lii — 16K. 5-21 wpm. \$8.00. J. Creesy, Box 228, Phoenixville, PA 19460.

"CADILLAC" of QSL's — FAST 100-\$9.95 — Our Design, Send \$1.00 for samples — Refundable, MAC's SHACK, P.O. Box 43175, Seven Points,

304TL, 4CX1500, 6L6 metal, 7F7, etc. tubes wanted for cash or trade. Ted, W2KUW, 10 Schuyler Avenue, No. Arlington, NJ 07032. (201) 998-4246 or (800) 526-1270.

HAMS: Try the new Ad Scan! Non-commercial ads only 15¢ per word. Commercial ads, as before, are 50¢ per word. Payment with ad, please.

TOP SECRET Registry of U.S. Government Frequencies 25 to 470 MHz by K2AES. Unique book lists 15,000 + freqs. of FCC, FBI, Border Patrol, Immigration, Treasury, ATF, NASA, FAA, military, etc. Only book of its kind! \$5.95 ppd. CRB Research, Box 56-HR, Commack, NY 11725.

DISTINCTIVE QSL's — Largest selection, lowest prices, top quality photo and completely customized cards. Make your QSL's truly unique at the same cost as a standard card, and get a better return rate! Free samples, catalogue. Stamps appreciated. Stu Goodman, K2PRZ Print, P.O. Box 412, Rocky Point, N.Y. 11778, (516) 744-6260.

### CODE got you stumped?

RELAX and worry not! Learn international Morse Code the EASY, Rus Farnsworth way. No books, no gimmicks, just listen & learn. Using the word method, based on modern psychological techniques, you can zoom past 13 w.p.m. in less than half the time! Available in cassettes @ \$10.95 and LP records at \$9.95 - you get over two hours of instruction!

**EPSILON RECORDS** P.O. Box 626 San Jacinto, CA 92383

DX — YOU BET! The DX Bulletin — Best weekly DX Into in the world. For FREE sample copy, send business-size S.A.S.E. to: The DX Bulletin, 306 Vernon Avenue, Vernon, Connecticut 06066.

HAM RADIO REPAIR, alignment. Hassie-free from anywhere via UPS. Expert, prompt, reasonable. Modern lab. "Grid" Gridley, W4GJO, Route 2, Box 138B, Rising Fawn, GA 30738.

MAGAZINE SAMPLESI For a free list of over 135 magazines offering a sample copy, send a stamped, addressed envelope to: Publishers Exchange, P.O. Box 1368, Dept. 26A, Plainfield, NJ

QSLs with class! Unbeatable quality, reasonable price, Samples: 50¢ refundable, QSLs Unlimited, 1472 SW 13th Street, Boca Raton, FL

ELECTRONIC BARGAINS, CLOSEOUTS, SUR-PLUSI Parts, equipment, stereo, industrial, educational. Amazing values! Fascinating items unavailable in stores or catalogs anywhere. Unusual FREE catalog. ETCO-059, Box 762, Plattsburgh, N.Y. 12901.

CB TO 10 METER PROFESSIONALS — Your rig or buy ours — AM/SSB/CW. Certified Communi-cations, 4138 So. Ferris, Fremont, Michigan 49412; (616) 924-4561.

SELL: Knight T-80 with VF-1 VFO. \$60.00. Heath HX-10 built-in solid-state PS. Meter not working but transmitter works FB. Very clean \$95.00 or best offer. RME 4350 160-10 meter receiver—mint. \$85.00. Will consider trade. N4CSV, Phil Patton, 536 Raccoon Trail, Chattanooga, TN 37419.

THE LINEAR AMPLIFIER PLANBOOK II Containing plan for linears from 2 to 400 MHz, from 15 to 1000 watts, all transistor designs, \$11.95. AP Systems, P.O. Box 263 HR, Newport, RI 02840. Master Charge & Visa Accepted.

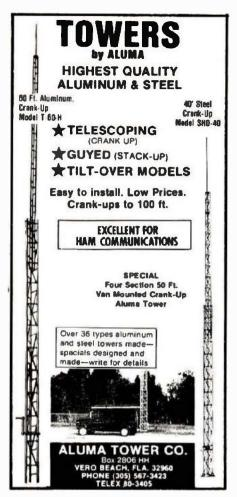
500 QSL'S, \$10. Catalogue, 743 Harvard, St. Louis, MO 63130.

CB TO 10 METER CONVERSIONS, SSB/AM/CW. Let a specialist convert your rig, or buy one com-plete. Write Conversion Engineering, Box 183, Sandwich, Massachusetts 02563.

### COMING EVENTS

MASSACHUSETTS: Framingham A.R.A. flea market, Sunday, November 9, 1980 at the Fram-Ingham Police Station Drill Shed. Doors open 9 A.M. Admission \$1; Sellers: \$5/table. Talk-in on 147.75/.15 and 146.52 simplex. Information Ron Esalka, K1YHM, F.A.R.A., P.O. Box 3005, Saxon-ville, MA 01701; tel: (617) 877-4520.

PENNSYLVANIA: Foothills, A.R.C. of Greensburg. Annual swap and shop on Nov. 8 at the St. Bruno's Church in South Greensburg. 9:00 AM - 5:00 PM. Prizes and much more. Telk-in on 146.07-.87 and .52 simplex. Dealers welcome. Advanced table reservations; Jim Yex, WB3C-QA, (412) 256-3531. More info: Chuck Hamman, WB3HZM (412) 837-9194.




NORTH DAKOTA SPECIAL EVENT BOOKLET. Eleison Radio Days 1980. Includes (free) multicolored certificate: Ben's Final Flight. Read Gleason's March 1980 HRH Arctic adventure story then order photo-filled booklet. Radios at North Cape is Gleason's account of communications during Carl Ben Eielson search. Remit \$2.50 plus \$1 for First Class Mailing. Keith Seaver, Portland, ND 58274 (701)

OVER THE HILLS and thru the woods to Wheaton Community Radio Amateurs Hamfest we go. For the bargains and buys and to meet all the guys, come to the best Winter Hamfest in the U.S.A. — January 25, 1981 — Plan on it. —

TENNESSEE: The Lakeway Amateur Radio Club will operate from the David Crockett Tavern in Will operate from the David Crockett lavern in Morristown, Saturday, November 1 from 1300 UTC until 2200 UTC. Only SSB operation on the following frequencies, plus or minus QRM: 28.560, 21.360, 14.280 and 7.235 MHz. Amateurs and the general public are invited to visit the Tavern during operating hours. The call sign to be used is WD4PEQ. For a special certificate send \$1.00 or 3 IRCs and a legal size SASE to: Davy Crockett DXpedition, Route 11, Box 28, Morristown, TN 37814.

MASSACHUSETTS: Framingham A.R.A. flea market, Sunday, November 9, 1980 at the Framingham Police Station Drill Shed. Doors open 9 AM. Admission \$1.00. Sellers: \$5/table. Talkin on 147.75/.15 and 146.52 simplex. Information Ron Esalka, K1YHM, F.A.R.A., PO Box 3005, Saxonville, MA 01701. Tel: (617) 877-4520.



- Over 600 Pages
- Over 18 New Projects
- Expanded Tables/Charts for Parts Suppliers

Optimum Guy Wire Lengths Electromagnetic Spectrum NBS design for 50-432 MHz Yagis IC Op Amp/TV Sweep Tubes

New information on EME, ASCII, Space Craft Orbital Parameters, Propagation, Phasing Line Lengths & Loss. Tube Specifications. Cooling UHF/VHF Arrays and more.

### RADIO AMATEUR'S

HANDBOOK — updated annually since 1926 — is considered the most respected. allencompassing resource book in Amateur Radio today.

### ORDER YOURS NOW

You'll get the best from the previous 57 editions PLUS all' that's new in solid state electronics for today's ham.

### At Last Year's Prices

AMA	Soft Co	ver	Clothbound
0000	\$10.00	U.S.	\$15.75
		Canada	\$18.00;
ı	\$12.50	elsewhere	\$18.00
			POSTPAID
ż	as soon	n as it's off	the press in

November. Enclosed is \$\_ the 1981 HANDBOOK or charge my ( ) VISA ( ) Master-

Name

Address

Card.

City

VISA/MC Number \_

Expiration



AMERICAN RADIO **RELAY LEAGUE** 225 Main Street Newington, CT 06111

HRH-6

### . . . at last . . . your shack organized! A beautiful piece of furniture - your XYL will love it!

### \$16450 S-F RADIO DESK

Deluxe - Ready to Assemble

Designed with angled rear shelf for your viewing comfort and ease of operation.

FINISHES: Walnut or Teak Stain.

Floor Space: 39" Wide by 30" Deep Additional Information on Request.

Checks, Money Orders, BankAmericard and Master Charge Accepted.

F.O.B. Culver City. (In Calif. Add 6% Sales Tax.) DEALER INQUIRIES INVITED.

S-f Amaleur Radio Jervices

\$192.50 4384 KEYSTONE AVENUE . CULVER CITY, CALIF. 90230 - PHONE (213) 837-4870

### COAXIAL CABLE

Also Available

loor Space: 51" Wide by 30" Deep

Radio equipment

not included

SEND FOR FREE CATALOG MIL SPECS — POLYETHYLENE RG213 noncontaminating RG11/U 75 ohms RG62/U 93 ohms LOW LOSS FOAM

30¢/ft. 18¢/ft. 17¢/ft. RG8U 97% shield, white RG8U 80% shield RG11U 18¢/ft. 17¢/ft. RG58U Re/ft RG58A/U stranded

ROTOR CABLE r/ft. 2-18ga 6-22ga 17e/f - shipping \$3 first 100 ft., \$1 ea. add'i. 100 ft. 17e/ft. 17e/ft.

CONNECTORS PL-250 Tauble Male \$0-239 Files Elbew \$1.55 UHF T (M358) \$2 — shipping 38c/pkg. UG-175 or 176 10/\$1.79

NEMAL ELECTRONICS



### SPECIAL! LIMITED OFFER!

only \$249°° New In A Box

You'll have more fun and excitement on 2 meter FM with the AZDEN PCS 2000 because of its popular, state-of-the-art convenience features such as micro-computer controlled full band scan and memory functions, CMOS PL digital synthe-sized, detachable control head, excellent receiver sensitivity, 25 watts out and much more.

Free U.P.S. - 90 day factory warranty



N.P.S. Inc. WA3IFQ 1138 Boxwood Rd. . Jenkintown, PA 19046 1-215-884-6010



### TO HELP YOU FIND YOUR LOCAL AMATEUR RADIO DEALER

### Arizona

POWER COMMUNICATIONS CORP. 6012 N. 27th AVENUE PHOENIX, AZ 85017 602-242-6030 or 242-8990 Arizona's #1 "Ham" Store, Kenwood, Yaesu, Icom, and more.

### California

JUN'S ELECTRONICS 11656 W. PICO BLVD. LOS ANGELES, CA 90064 213-477-1824 Trades 714-463-1886 San Diego The Home of the One Year Warranty - Parts at Cost - Full Service.

SHAVER RADIO, INC. 1378 S. BASCOM AVE. SAN JOSE, CA 95128 408-998-1103 Atlas, Kenwood, Yaesu, KDK, Icom, Tempo, Wilson, Ten-Tec, VHF Engineering.

**TELE-COM** 15460 UNION AVENUE SAN JOSE, CA 95124 408-377-4479

### Connecticut

HATRY ELECTRONICS 500 LEDYARD ST. (SOUTH) HARTFORD, CT 06114 203-527-1881 Connecticut's Oldest Ham Radio Dealer.

### Delaware

DELAWARE AMATEUR SUPPLY 71 MEADOW ROAD NEW CASTLE, DE 19720 302-328-7728 Icom, Ten·Tec, Swan, DenTron, Tempo, Azden, Yaesu and more. One mile off I-95, no sales tax.

### Florida

AGL ELECTRONICS, INC. 1898 DREW STREET CLEARWATER, FL 33515 813-461-HAMS West Coast's Only Full Service Amateur Radio Store

AMATEUR RADIO CENTER, INC. 2805 N.E. 2ND AVENUE MIAMI, FL 33137 305-573-8383 The Place For Great Dependable Names in Ham Radio

RAY'S AMATEUR RADIO 1590 US HWY. 19 SOUTH CLEARWATER, FL 33516 813-535-1416 Sales and Service. Your Complete Amateur Radio Store.

SUNRISE AMATEUR RADIO 1351 STATE RD. 84 FT. LAUDERDALE, FL 33315 (305) 761-7676 "Best Prices in Country. Try Us - We'll prove it."

### Illinois

AUREUS ELECTRONICS INC. 1415 N. EAGLE STREET NAPERVILLE, IL 60540 312-420-8629 "Amateur Excellence"

ERICKSON COMMUNICATIONS, INC. 5456 NORTH MILWAUKEE AVE. CHICAGO, IL 60630 312-631-5181 Outside Illinois 800-621-5802 Hours 9:30-5:30 Mon., Tues., Wed., Fri.; 9:30-9:00 Thurs.; 9:00-3:00 Sat.

KLAUS RADIO, INC. 8400 NO. PIONEER PARKWAY PEORIA, IL 61614 309-691-4840 Let Us Quote Your Amateur Needs.

### Kansas

ASSOCIATED RADIO COMM 8012 CONSER OVERLAND PARK, KS 66204 913-381-5900 America's No. 1 Real Amateur Radio Store, Trade - Sell - Buy.

### Maryland

THE COMM CENTER, INC. LAUREL PLAZA RT. 198 LAUREL, MD 20810 800-638-4486 Kenwood, Drake, Icom, Ten-Tec, Tempo, DenTron, Swan & Apple Computers.

### Massachusetts

TEL-COM, INC. 675 GREAT RD., RT. 119 LITTLETON, MA 01460 617-486-3040 The Ham Store of New England You Can Rely On.

### Minnesota

PAL ELECTRONICS INC. 3452 FREMONT AVE. NO. MINNEAPOLIS, MN 55412 612-521-4662 Midwest's Fastest Growing Ham Store. Where Service Counts.

### New Hampshire

EVANS RADIO, INC. BOX 893, RT. 3A BOW JUNCTION CONCORD, NH 03301 603-224-9961 Icom, DenTron, Yaesu, Drake. We service what we sell.

### New Jersey

RADIOS UNLIMITED P. O. BOX 347 1760 EASTON AVENUE SOMERSET, NJ 08873 201-469-4599 New Jersey's Fastest Growing Ham Store.



Continued

**ROUTE ELECTRONICS 46** 225 ROUTE 46 WEST TOTOWA, NJ 07512 201-256-8555 Drake, Swan, DenTron, Cushcraft, Hy-Gain, Hustler, Larsen and more.

WITTIE ELECTRONICS 384 LAKEVIEW AVE. CLIFTON, NJ 07011 201-772-2222 Same location for 62 years. Full-line authorized Drake dealer.

### New Mexico

PECOS VALLEY AMATEUR RADIO SUPPLY 112 WEST FIRST STREET ROSWELL, NM 88201 505-623-7388 Now stocking Ten-Tec, Lunar, Icom, Morsematic, Bencher, Tempo, Hy-Gain, Avanti and more at low, low prices. Call for quote.

### New York

BARRY ELECTRONICS 512 BROADWAY NEW YORK, NY 10012 212-925-7000 New York City's Largest Full Service Ham and Commercial Radio Store.

**GRAND CENTRAL RADIO** 124 EAST 44 STREET NEW YORK, NY 10017 212-599-2630 Drake, Kenwood, Yaesu, Atlas, Ten-Tec, Midland, Hy-Gain, Mosley in stock.

HARRISON RADIO CORP. 20 SMITH STREET FARMINGDALE, NY 11735 516-293-7990 "Ham Headquarters USA®" since 1925. Call toll free 800-645-9187.

RADIO WORLD **ONEIDA COUNTY AIRPORT** TERMINAL BLDG. ORISKANY, NY 13424 800-448-7914 315-337-2622 315-337-0203 Res. New & Used Ham Equipment. See Warren K2IXN or Bob WA2MSH

### Ohio

UNIVERSAL AMATEUR RADIO, INC. 1280 AIDA DRIVE COLUMBUS (REYNOLDSBURG) OH 43068 614-866-4267 Complete Amateur Radio Sales and Service, All major brands - spacious store - near 1-270.

### Pennsylvania

HAMTRONICS, DIV. OF TREVOSE ELECT. 4033 BROWNSVILLE RD. TREVOSE, PA 19047 215-357-1400 Same Location for More Than 30 Years.

LARUE ELECTRONICS 1112 GRANDVIEW STREET SCRANTON, PENNSYLVANIA 18509 717-343-2124 ICOM, Bird, Cushcraft, CDE, Ham-Keys, VHF Engineering, Antenna Specialists.

SPECIALTY COMMUNICATIONS 2523 PEACH STREET ERIE, PA 16502 814-455-7674 Service, Parts, & Experience For Your Atlas Radio.

### **Dealers:**

You should be here too! Contact HORIZONS today for complete details.

800-258-5353

### WHY PAY

FULL PRICE FOR AN 80-10 METER VERTICAL

> ... if you can use only 1/3 of it on 107

> ... or only 1/2 of it on 207

... or only 3/4 of it on 40?

Only Butternut's new HF5V-III lets you use the entire 26-foot radiator on 80, 40, 20 and 10 meters iplus a full unloaded quarter-wavelength on 15) for higher radiation resistance, better efficiency and greater VSWR bandwidth than conventional multi-trap designs of comparable size. The HF5V-III uses only two high-Q L-C circuits (not trapsl) and one practically lossless linear decoupler for completely automatic and low VSWR resonance (typically below 1.5:1) on 80 through 10 meters, inclusive. For further information, including complete specifications on the HF5V-III and other Butternut antenna products, ask for our latest free catalog. If you've already "gone vertical," ask for one anyway. There's a lot of information about vertical antennas in general, ground and radial systems, plus helpful tips on installing verticals on rooftops, on mobile homes, etc.





### BUTTERNUT **ELECTRONICS**

P.O. Box #1411 San Marcos, Texas 78666 Phone: (512) 396-4111

### **RED HOT SPECIALS**

AZDEN PCS-2000, 2 meters 249.00
ICOM 260A, All Mode, 2m 415.00
KANTRONICS CODE READER 360.00
ICOM 720 w P/S & MIKE
BEARCAT 220 or 250 SCANNER 269.00
ICOM IC 255A, 2 meters
SWAN ASTRO 150, New Style
ICOM IC251A, 2m All Mode
JANEL QSA 5, 2m Pre Amp
ICOM IC2A HANDHELD w Nicad 199.00
with Touch Tone Pad
ICOM 551, 8 meters
ALL MFJ PRODUCTS12% off List

Write for our Large Specials and Used Equipment Lists

### BEN FRANKLIN ELECTRONICS

1151/2 N. Main Hillsboro, KS 67063

316-947-2269

### HI-Q BALUN

- For dipoles, yagis, inverted vees & doublets
- Replaces center insulator
- Puts power in antenna
- Broadbanded 3-40 MHz
- Small, lightweight and
- weatherproof
- 1 i Impedance ratio
- For full legal power and more
- Helps eliminale TVI
- With SO 239 connector



### HI-Q ANTENNA CENTER INSULATOR



Small rugged, lightweight, weatherproof

HI-O

Ralun

Replaces center insulator Handles full legal power and more

\$5.95 With SO 239 connector

### HI-Q ANTENNA END INSULATORS




Strong paths material with high Lefer for graphers, more excellent applies of the formal strong and the formal strong and the formal strong and the strong a

Budged applying the first on motors

- May be used for • Guy wire strain insulators
- End or center insulators for anti-mas
- \$4.95 Construction of antenna loading coils or multiband traps

### DIPOLES

MODEL	BANDS	LENGTH	PRICE WITH HI-Q BALUN	WITH HI-Q CENTER INSULATOR
12.860	hu 'a	1.9	5/5/11	5/1/45
Ti 4'	40.15	bb	21tt Mee	71.95
E 50	50	9.4	256 AG	5 45
D 15	10	10	25.45 25.190	1496
Shortened		167	4	111.403
SORU	R0 175	4)	57 RG	37.94
SD 40	40	15	28.96	28.95
Parallel di				
	80 40 28 10		19.95	36.94
	40.20 16 15	(95	\$1.65	29.95
	80 <b>4</b> 1-15 4020 Bi	1 47	40,40	J1 96
		r same as in	cluded in SO me	2.10
S 801	6 5	,		31-92 11
5- Kir	4 1			\$14 M 12
Air	production of the production of	01.45 400	organization of	j. A. + . + . <u></u>
5.25	the History above 1	a 11 me	1. A. 54 4.5	n gryt H
			continue beautiful	
7, 1	nd legal preside	Antonin pust	Ly Table ( 1975 The left )	Charlett .
30.1	may a soice a	ceste, MARB	1 P. S. Wall	
Antenna a	nccessories	Manager A.	portrape in a specie	
	1980 1589 PK			53.19
teranni d	halfs on Type	phonia ma	mat on	- 61 pt
50 259 1	an impression			15
	64 -	F. Nr. 20. 501	No. 11 54 48	
Psychilble	at abus tayon ki			
Van				
	den			
		-		
	gineer		Design	r todulries invited
BOX :	21305, \$. 1 #4	LIB, OHIO 4	4131	HAMINING (UMIGO



### **DX** FORECASTER

### Last-minute forecast

November is expected to be an active month, with solar activity giving rise to ionospheric and geomagnetic field disturbances. In particular, three periods of unusual activity are expected centered on the first, second, and third weeks of the month. Specifically, it would be interesting to look at the days surrounding the 5th, 10th. and 22nd for unusual conditions of radio propagation and weather. For moon-bouncers, perigee will occur on the 21st; full moon on the 22nd, and the new moon on the 7th. Keep your receivers tuned to WWV at 18-afterthe-hour for the latest solar flux and geomagnetic data to help you plan your DX activities. In general, high flux and low magnetic-field values, or trends toward those directions spell favorable high-frequency band propagation.

### **Band-by-band conditions**

Six and ten meters are likely to provide some excellent openings on several days during the month, when MUFs climb above 50 MHz. Look for strong signals during the afternoon and evening hours, particularly to South and Central America, and even into South Africa from the East Coast. West Coasters should stay alert for openings into the South Pacific at such times. Ten should provide some excellent long-haul DX, as well as many short-skip opportunities.

Fifteen and twenty meters will be jumping with signals most of the day and early evening as MUFs rise above 21 MHz shortly after sunrise until long after sunset between the U.S. and most areas of the world. Expect strong openings on most days for north-south propagation, and moder-

ate to strong signals on east-west propagation. In particular, twenty will open sooner and stay open longer, with early-morning and late-afternoon signal peaks. Fifteen will not provide the 24-hour possibilities of twenty, but will excel at signal-tonoise ratio. Both bands will exhibit strong short-skip signals during daylight and early evening hours.

Forty and eighty meters once again become prime DX bands as summer static fads into oblivion. You will hear signals on forty around the clock, but the DX propagation begins at about sunset and lasts throughout the night. Look eastward after sunset, and westward before sunrise. Very strong north-south propagation between the U.S. and Africa, Central and South America, and even Pacific locations can occur on many days of the month. On eighty, the band opens somewhat later, with signals peaking after midnight on the transequatorial paths. Short-skip communications will prevail on both bands during the afternoon and early evening hours.

One-sixty meters — Welcome the top band back once more, as hours of darkness and sunrise provide some fine openings. You may expect slight problems from QRN, but many days of the month are likely to provide superb opportunities to work DX and short-skip stations.

As always, keep tuned to WWV at 18 after the hour for last-minute propagation information. Watch trends in the A values and solar flux index to see whether the bands are improving or deteriorating. Remember: high solar flux and low K and A numbers mean good DX propagation is likely.

HRH

NOTE:	* Means loc	ok at n	ext hig	gher ba	and for	possi	ble ope	ening.									_									
	<b>Ž</b> /	20	20	20	20	20	20	20	1	1	I	1	20	20	20	1		-	1	1	١	I	15	10	10	NAGAL
	≥ ↓	10	10	15	15	15	I	I	20	20	20	20	20	20	20	20	20	1	I	1	ı	I	1	10	10	OCEANIA
JSA	NS N	22	10	15	15	20*	20	20	20	20	20	20	20	20	20	1	1		-		١	1	10	10	10	NEW ZEALAND
A N	<b>∞</b> →	10	15	15	20	20	20	20	20	20	I					1		1	1	I	1		10	10	10	ADITORATMA
EASTERN USA	SE 🔪	15	15	20	20	20	20	20	40	40	40	20	20	15*	10	Ιΰ	10	10	10	10	10	10	10	10	15	CARIBBEAN S. AMERICA
EA	w <b>†</b>	20	20	20	20	50	20	20	20	1	1		١		-1	10	10	10	10	10	10	15*	15	20*	20	S. AFRICA
	A.	15	20	20	20	20	20	40	40	40	40			- 1	20	20	15	15	10	10	10	10	10	15	15	EUROPE
	z 🖛	1	15			1	1		20	20	20	-1	1	1		20	20	15	10	10	10	1	١	1		ASIA FAR EAST
	EDT	8:00	9:00	10:00	11:00	12:00	1 00	2 00	3.00	4.00	5.00	00 9	7.00	8.00	00.6	10:00	11.00	12.00	1:00	2:00	3:00	4:00	5:00	6:00	7:00	
	CDT	2:00	8:00	9:00	10:01	11:00	12:00	1 00	2 00	3.00	4 00	2 00	9 00 9	7.00	8.00	00 6	00 01	11 00	12 00	1:00	2:00	3:00	4:00	5:00	6:00	
	3/	10	10	10	5	15	20	20	20	20	20	1	1	ı	20	20	20	10						Popular	10	NAGAL
	≥	10	10	10	15 1	15	15 2	20 2	20 2	20 2	20 2	20	20	20	20 2	20 %	20 2	50	20	20	10	10	10	10	10	ALIARTEUA
	»S	10	10	10	101	15	15	20	20	20	20	20	20	20	20	20			1	10	10	10	10	10	10	OCEPNIA OCEAND
JSA	ω <b>→</b>	10	10	15	15	15	15	20	20	20	20	20	20	20	20	T	i	1	1	ı	1	T	10	10	10	ADITORATUA
MID USA	SE 🖊	15	15	10	91	10	10	10	10	10	10	10	10	10	10	10	10	01	10	10	10	10	10	10	10	S. AMERICA
2	w †	15	20	20	20	20	20	20	20	20	Ι	1	1	ī	ı	-	1	10	10	10	10	10	10	15	15	\$. AFRICA
	M 🖍	20	20	40	40	40	40	40*	1	1	1	I	1	I	20	20	15	15	15*	15*	15*	15	15	20	20	EUROPE
	z 🛶	1	1	1	T	ı	20	1	1	I	T	T	1		20	20	15	15	15*	15	15	15		I		ASIA FAR EAST
	MOT	00:9	7:00	8:00	8:00	10:00	11:00	12:00	1.00	2.00	3:00	4 00	9.00	8.00	7.00	8 00	00 6	10.00	11.00	12 00	1:00	2:00	3:00	4:00	5:00	
	<b>3</b> /	0	0	0	ى	2	0	0	0	0	0	20	0	20	20	20					1			0	0	MAGAL
	» I	0   10	10 10	10 10	0 1	5 1	5 2	5 2	5 20	20 20	20 20	20 2	0 2	20 2	20 2	20 2	20 -	20 -	20 -		1		10	10 1	10 1	ALJARTZUA
USA	»s	10   1	10 1	10	10 1	10 1	-		40 1	40 2	40 2	40 2	40 2	40 2	40	20 2	1 *0	15 2	2*	10	10	10	10	10	10	OCEVNIA  OCEVNIA
D N	s -	10   1	15 1	15 1	15 1	15 1	15 -	15 -	20 4	20 6	20 4	20 4	20 4	40 4	40 4	1		-				1	10	10	10	ADITORATIVA
WESTERN	SE N	10	10	15	15	15	15	20	20	20	20	20	40	40	40	20	10	10	10	10	10	10	10	10	10	S. AMERICA
WES	w <b>†</b>	20	20	1	1	1	20	20 /	20	1	1	1	1	Ì	1	ī	1	1	10	10	10	15	15	20	20	S. AFRICA
	N.	20	20	20	1	1	ı	ı	1	1		1	1	1	1	20	20	15	15	15	15	15	15	20	20	ENBOPE
	z 🗢	10	10	101	10	1	I	-	20	20	20	20	20	20	20	20	20	15	15	15	15	15*	10	10	10	ASIA FAR EAST
	PDT	5:00	9:00	7:00	8:00	9:00	10:00	11:00	12:00	1.00	2:00	3.00	4.00	9:00	9:00	7:00	8.00	00.6	10:00	11.00	12:00	1:00	2:00	3:00	4:00	NOVEMBER
	E	9	9	9	9	9			C. C	2	Q	9	8	2	8	9	2	8				2	2	2	2	
	GMT	0000	0100	0500	0300	0400	0200	0090	0200	0000	0060	1000	1100	1200	1300	1400	1500	1600	1700	1800	1900	2000	2100	2200	2300	

HAM CALENDAR	END A	1 1		F		NOVEMBER
	Monday	Luesday	Wednesday	Inursday	Friday	Sarurday
Petersburg, FL. – WESFYU = 1.2	Florida Ham News – Sooge Net By the Browned ARC 146-31. 91 at 7.30 Pto 2 at 7.30 Pto 3	ANSAT Eatroen Net 3850 http://www.webnets.ph.mm.ga. ANSAT Net-Comment Net 3850 Weetened by Porming Weetened by Porming Weetened by Porming ANSAT Weetened by Porming	5	9		ARRI Hudea Dikkton Corresadan – Piers Resent Hand is South Fallbarg NY = 279 NY = 279 The Security of the Secu
T P S S S S S S S S S S S S S S S S S S	Florida Ham News — Swap Nert By the Brownerd ARC 146:31- 91 at 7:30 PM Genthurs: Radio Sectety Tenn- mis Aminitar Radio News. — 222, 56,724,56 MHz via WR2AFC and 21,400 MHz USS	AMSAT Eastones Net 3850 kHz 9 00 PM EDST (01002 Wedneday Marring) MSAT Net Content Net 3850 AMSAT Ved Content Net 3850 Wedneday Morring) AMSAT Ved Content Net 3850 kHz AMSAT Ved Content Net 3850 kHz AMSAT Ved Content Net 3850 kHz Net No PM PDST (03002 Wedneday Morring)	7	<u>ස</u>	4	5
- Messellon Knights of Columbus	Plentida Ham News — Swap Net By the Browsel ARC 146-51. 91 at 7:30 PM 92 2 66,224 56 MHz via WR2APC and 21 400 MHz via WR2APC and 21 400 MHz via WR2APC and 21 400 MHz via Coart Bulletin Edited & Tiensmitted by WeZT 3640 PM 92 60 DYM PST 3540 PM 93 3540 PM 94 1.22 WPPM	AWSAT Eastcoar Net 3850 kHz Wednesday Mormeng Wednesday Mormeng AWSAT ANG-CONCAST (RDDD Wednesday Mormeng AWSAT Wedcommen Net 3850 kHz S:00 PM PDST (03002 Wednesday Mormeng) Wednesday Mormeng)	6	8	72	22
30	Plorida Ham News — Swap Ney By the Browned ARC 146.31. 91 at 7.30 PM Gerbhurst Radio Society Tenn- mits Armater Radio News — 222. 66/224, 26 MHz via WR2APG, and 21 400 MHz USB	AMSAT Essecoas Net 3850 kHt 9:00 PM EDST (101002 Westersky Monning) MASAT MACCOMMENT MASSO kHt, 9:00 PM CDST (202002 Westersky Monning) AMSAT Westersky Monning) 8:00 PM PDST (103002 Westerskey Monning)	26	27	28	29

### **FAST SCAN ATV**

### WHY GET ON FAST SCAN ATV?

- You can send broadcast quality video of home movies, video tapes, computer games, etc. at a cost that is less than sloscan.
- Really improves public service communications for parades, RACES, CAP searches, weather watch, etc.
- DX is about the same as 2 meter simplex 15 to 100 miles.

### ALL IN ONE BOX



TC-1 Transmitter/Converter Plug in camera, ant., mic, and TV and you are on the air. Contains AC supply, T/R sw, 4 Modules below . . . . . . . . . . \$ 399 ppd

### PUT YOUR OWN SYSTEM TOGETHER



TXA5 ATV Exciter contains video modulator and xtal on 434 or 439.25 mHz. All modules wired and tested . . . . \$ 84 ppd

PA5 10 Watt Linear matches exciter for good color and sound. This and all modules run on 13.8 vdc. \$79 ppd

TVC-1B Downconverter tunes 420 to 450 mHz. Outputs TV ch 2 or 3. Contains low noise MRF901 preamp. . , \$ 49.50 ppd

PACKAGE SPECIAL all four modules \$ 225 ppd

Maryann

WB6YSS

FMA5 Audio Subcarrier adds standard TV sound to the picture . .

### SEND FOR OUR CATALOG, WE HAVE IT ALL

Modules for the builder, complete units for the operator, antennas, color cameras, repeaters, preamps, linears, video ider and clock, video monitors, computer interface, and more. 19 years in ATV.

Credit card orders call (213) 447-4565. Check, Money Order or Credit Card by mail.



### P.C. ELECTRONICS

2522 PAXSON ARCADIA, CA 91006

Tom **W6ORG** 





### Bill Orr's famous

### Radio Handbook

21st Edition

Often referred to as the "California Handbook,' Bill Orr's 21st edition of the RADIO HANDBOOK is a must for every ham's bookshelf. 1080 pages cover extensively everything from antennas to zero bias tubes. In addition you'll find new and enlarged sections on frequency synthesizers, IC design, HF and VHF linear amplifier construction and NBVM. Radio theory, construction projects, tests and measurements, and reference data are all here, under one cover. W6SAI and more than 20 other notable Amateurs have combined their talents to produce one of the finest and most complete Amateur Radio reference sources ever put in print. 1080 pages. © 1978.

**24034** 

Hardbound \$21.50

Please add \$1 for shipping

Ham Radio's Bookstore

Greenville, N. H. 03048



### Kitty's November Suggestions

### BARRY'S HAS HAND-HELDS

Yaesu FT-207R Icom IC-2AT Tempo S-1, 2, 5 Santec HT-1200

Come to BARRY'S for your YAESU transceivers and receivers.



The outstanding FT-707 or consider the FT-107 or the NEW 9-Band FT-101ZD

See the Yaesu FRG-7000 and the top rated\* FRG-7 receivers.

### **NOVEMBER FEATURES GLA 1000B**

MIRAGE 2M amplifiers • MURCH UT 2000B

It's Barry's for the Drake TR/DR-7 and R-7

CW Ops - we've got NYE keys and Bencher paddles

### **BARRY'S HAS TUBES -**LOTS OF TUBES!!!

BARRY now carries the ALPHA 76PA with three 8874 tubes, 2,000W PEP

### Our lines include:

ALLIANCE **ASTRON** AVANTI B&W BIRD COLLINS COMMUNICATIONS **SPECIALISTS** CUSHCRAFT DSI DENTRON

AEA

**EIMAC ENCOMM** HUSTLER **HY-GAIN ICOM** KI.M.

KANTRONICS MFJ **MIRAGE** MOSLEY

MURCH ROBOT SHURE **STANDARD** SWAN/CUBIC **TEMPO** TRI-EX VHF ENGINEERING WACOM YAESU AND MORE. Ask us for details.

BUSINESSMEN: Ask about BARRY'S line of business-band equipment. We've got it!

Amateur Radio License Classes: Wednesday & Thursday: 7-9 pm Saturday 10 am-Noon

The Export Experts Invite Overseas orders

AQUI SE HABLA

- We Ship Worldwide

### BARRY ELECTRONICS

512 BROADWAY, NEW YORK, N.Y. 10012 TELEPHONE (212) 925-7000

### AD CHECK

... for literature, in a hurry — we'll rush your name to the companies whose names you check.

Place your check mark in the space between name and number. Example: HRH 150.

AEA 677	Larsen 856
Aluma 589	MFJ 082
ARRL 780	MIL 795
Barry *	Madison 431
Ben Franklin 864	Microcraft 774
Bencher 629	N.P.S 866
Butternut *	Nemal Elect. *
Certified	PC Elect 750
Comm 873	Palomar Eng. *
Comm. Elec 871	Payne 867
Cushcraft *	Cailbook 100
DenTron Radio 259	Radio World *
Digitrex 823	S A Direct Mkt 868
Drake *	SAROC *
E. T. O. *	S-F A. R. S 640
ETCO 755	Spectrum
Gem Quad *	Comm 336
Grove 848	Speedomatic 874
HRB 150	Tab Books 858
Horizons *	Ten-Tec *
Ham Radio *	Van Gorden 737
Icom *	Vibroplex 870
Kantronics *	Wilcomp 764
Kenwood *	

### **NOVEMBER 1980**

Please use before December 31, 1980

Tear off and mail to HAM RADIO HORIZONS — "Ad Check" Greenville, N. H. 03048

NAME			
	CALL		
STREET _			
CITY			
STATE		710	

### **DON & MIKE'S GOODIES**

Cubic - Swan 102BXA \$999.00
Astro 150 779.00
Astro 100MXA 499.00
Mirage B23 1 watt-30 watt
amp 89.95
DSI 5600A w/Ant/Ac 185.00
Robot 800 699.00
Cushcraft A3 Tribander 169.00
AEA Morsematic 169.00
Bird 43, Slugs Stock
CDE Ham-4 Rotor 169.00
Ham-X 239.00
FDK Palm 2 Handie with
BP/AC 149.00
Cetron, GE 572B 34.00
Kenwood Service Manuals
Stock 10.00 ea.
Telrex TB5EM 425.00
Teirex TB6EM 540.00
Telrex Monobanders Stock
Santec HT1200
Synthesized 339,00
- · · · · ·

### Order Your KWM380 Now! Old Pricing & Free Goods!

Adel Nibbling Tool	8.95
Janel QSA5	41.95
Sprague 100MFD/450V Cap	2.00
Rohn Tower 20% of	f dealer
25G, 45G Sections	
Belden 9405 Heavy Duty	
Rotor Cable 2#16, 6#18	. 38¢/ft
Alliance HD73 Rotor	109.95
Amphenol Silverplate	
PL259	1.00
ICOM 255A 2M Synthesized	319.00
ICOM 260A 2M SSB/FM/CW	429.00

### Late Specials:

Kenwood TS180S/DFC/SSB ... Call ICOM IC2AT/TTP/NICAD . . . 229.00 NEW —ICOM IC720 w/AC/mike Call Bearcat 220-\$299.00 300-399.00

### **MASTERCHARGE • VISA**

All prices fob Houston except where indicated. Prices subject to change without notice, all items guaranteed. Some items subject prior sale. Send letterhead for Dealer price list. Texas residents add 6% tax. Please add postage estimate \$1.00 minimum,

### Electronics Supply, Inc.

1508 McKinney Houston, Texas 77010 713/658-0268

### **AD INDEX**

Advanced Electronic Applications 47
Aluma Tower Company 71
American Radio Relay League 71
Barry Electronics 77
Ben Franklin Electronics 74
Bencher, Inc. 69
Butternut Electronics 73
Certified Comm. 67
Communication Electronics 39
Cushcraft 10
DenTron Radio Co., Inc. 1
Digitrex Electronics 80
Drake Co. Cover III
Ehrhorn Technological Operations 89
ETCO Electronics 67
Gern Quad 67
Grove Enterprises 47
Ham Radio's Bookstore 28, 40, 41, 47, 77, 80
Ham Radio Horizons 79
Ham Radio Magazine 68, 69
Icom America, Inc. 7
Kantronics 58
Trio-Kenwood Communications, Inc. Cover IV
· ·
Larsen 67
Larsen 67 MFJ Enterprises 3
Larsen 67 MFJ Enterprises 3 MIL industries 80
Larsen 67 MFJ Enterprises 3 MIL industries 80 Madison Electronics Supply 4, 78
Larsen 67 MFJ Enterprises 3 MIL industries 80 Madison Electronics Supply 4, 78 Microcraft Corporation 80
Larsen 67 MFJ Enterprises 3 MIL Industries 80 Madison Electronics Supply 4,78 Microcraft Corporation 80 N.P.S. Inc. 71
Larsen 67 MFJ Enterprises 3 MIL Industries 80 Madison Electronics Supply 4, 78 Microcraft Corporation 80 N.P.S. Inc. 71 Nemal Electronics 71
Larsen 67 MFJ Enterprises 3 MIL Industries 80 Madison Electronics Supply 4, 78 Microcraft Corporation 90 N.P.S. Inc. 71 Nemal Electronics 71 PC Electronics 77
Larsen 67 MFJ Enterprises 3 MilL Industries 80 Madison Electronics Supply 4,78 Microcraft Corporation 90 N.P.S. Inc. 71 Nemal Electronics 71 PC Electronics 77 Palomar Engineers 34
Larsen 67 MFJ Enterprises 3 MilL Industries 80 Madison Electronics Supply 4,78 Microcraft Corporation 90 N.P.S. Inc. 71 Nemal Electronics 71 PC Electronics 77 Palomar Engineers 34 Payne Radio 9
Larsen 67 MFJ Enterprises 3 MilL Industries 80 Madison Electronics Supply 4,78 Microcraft Corporation 90 N.P.S. Inc. 71 Nemal Electronics 71 PC Electronics 77 Palomar Engineers 34 Payne Radio 9 Radio Amateur Calibook 38
Larsen 67 MFJ Enterprises 3 MilL Industries 80 Madison Electronics Supply 4,78 Microcraft Corporation 90 N.P.S. Inc. 71 Nemal Electronics 71 PC Electronics 77 Palomar Engineers 34 Payne Radio 9 Radio Amateur Calibook 38 Radio World 80
Larsen 67 MFJ Enterprises 3 MilL Industries 80 Madison Electronics Supply 4,78 Microcraft Corporation 80 N.P.S. Inc. 71 Nemal Electronics 71 PC Electronics 77 Palomar Engineers 34 Payne Radio 9 Radio Amateur Callbook 38 Radio World 80 S A Direct Marketing 37
Larsen 67 MFJ Enterprises 3 MilL Industries 80 Madison Electronics Supply 4,78 Microcraft Corporation 80 N.P.S. Inc. 71 Nemal Electronics 71 PC Electronics 77 Palomar Engineers 34 Payne Radio 9 Radio Amateur Calibook 38 Radio World 80 S A Direct Marketing 37 SAROC 8
Larsen 67 MFJ Enterprises 3 MilL Industries 80 Madison Electronics Supply 4,78 Microcraft Corporation 80 N.P.S. Inc. 71 Nemal Electronics 71 PC Electronics 77 Palomar Engineers 34 Payne Radio 9 Radio Amateur Calibook 38 Radio World 80 S A Direct Marketing 37 SAROC 8 S-F Amateur Radio Services 71
Larsen 67 MFJ Enterprises 3 MilL Industries 80 Madison Electronics Supply 4,78 Microcraft Corporation 80 N.P.S. Inc. 71 Nemal Electronics 71 PC Electronics 77 Palomar Engineers 34 Payne Radio 9 Radio Amateur Callbook 38 Radio World 80 S A Direct Marketing 37 SAROC 8 S-F Amateur Radio Services 71 Speedomatic 28
Larsen 67 MFJ Enterprises 3 MilL Industries 80 Madison Electronics Supply 4,78 Microcraft Corporation 80 N.P.S. Inc. 71 Nemal Electronics 71 PC Electronics 77 Palomar Engineers 34 Payne Radio 9 Radio Amateur Callbook 38 Radio World 80 S A Direct Marketing 37 SAROC 8 S-F Amateur Radio Services 71 Speedomatic 28 Tab Books, Inc. 36
Larsen 67 MFJ Enterprises 3 MilL Industries 80 Madison Electronics Supply 4,78 Microcraft Corporation 80 N.P.S. Inc. 71 Nemal Electronics 71 PC Electronics 77 Palomar Engineers 34 Payne Radio 9 Radio Amateur Callbook 38 Radio World 80 S A Direct Marketing 37 SAROC 8 S-F Amateur Radio Services 71 Speedomatic 28 Tab Books, Inc. 36 Ten-Tec Cover II
Larsen 67 MFJ Enterprises 3 MilL Industries 80 Madison Electronics Supply 4,78 Microcraft Corporation 80 N.P.S. Inc. 71 Nemal Electronics 71 PC Electronics 77 Palomar Engineers 34 Payne Radio 9 Radio Amateur Callbook 38 Radio World 80 S A Direct Marketing 37 SAROC 8 S-F Amateur Radio Services 71 Speedomatic 28 Tab Books, Inc. 36 Ten-Tec Cover II Van Gorden Engineering 74
Larsen 67 MFJ Enterprises 3 MilL Industries 80 Madison Electronics Supply 4,78 Microcraft Corporation 80 N.P.S. Inc. 71 Nemal Electronics 71 PC Electronics 77 Palomar Engineers 34 Payne Radio 9 Radio Amateur Callbook 38 Radio World 80 S A Direct Marketing 37 SAROC 8 S-F Amateur Radio Services 71 Speedomatic 28 Tab Books, Inc. 36 Ten-Tec Cover II

### Foreign Subscription Agents for Ham Radio HORIZONS

Ham Radio Austria F. Basul r. oesti Hauptslatz 5 A-2700 Wigner Neuetsdt Austria

m Radio Belglum erephouse

m Radio Canada ix 400, Goderich itario, Canada N7A 4C7

Ham Radio Europe Box 444 S-194 04 Upplands Vasby Sweden

Ham Radio France SM Electronic 20.bis, Ave des Clarions F-89000 Auxerre France

Ham Radio Germany Karin Ueber Postfach 2454 0-7850 Loerrach West Germany

<sup>\*</sup>Please contact this advertiser directly. Limit 15 inquiries per request.







HRB's new LOG BOOK is here - and it is unquestionably the finest one you'll ever use. 80 big, doublesided pages of clear, legibly ruled stock, all spiralbound to lie flat for easy writing. More than 2000 entries give you twice the space for less money than the log book you are probably using now. Order yours today! 8-3/8" × 10-7/8", 80 pages.



ONLY \$1.75 each (plus \$1.00 shipping)

Order 3 or more logs and we'll ship postpaid.

Send check or money order to: HAM RADIO'S BOOKSTORE Greenville, NH 03048

### Digitrex Electronics



2 to 200 MHz Danowioni - Joe Fonts 19 dB Gain! 50 Ohms Input & Output Impedance Tiny PC Board Size(7/8" ± 1-5/8") Absolutely No Tuning Required Extremely Stable Draws only 20MA# 12/VOC

 Great Way to Increase Sensitivity of Receivers, Counters, etc. of Receivers, Counters, etc.

• Fully Assembled and Tested
• Instructions Provided, Full Warranty

Portable 600 MHz



\*table 600 MHz \*1800 MHz Range Frequency Counter • 1 KHz or 100 Hz Resolution

· Assembled and Tested Full Lifetime Warranty

.S.za 5"L . 2"/W . 15 1 • BNC Whip Antonna Opt. \$8.95

869.95 ppd (less ant ) COD Orders Weico

Digitrex Electronics 4412 Ferniee, Royal Oak Mich gan 48073 313-651-9247



### **Display 240 QSL Cards** in this FREE Album

Organize, preserve and display your QSL's in clear vinyl pocket pages. Each page holds 6 cards (back to back). With every 40 pages (minimum), receive a handsome, richly padded 3-Ring Album . . . FREE!

Great as gifts and prizes, and indispensable for your contest cards. Try the QSL Organizer for 30 days. If you're not delighted\_ return it for full refund. Fill in the Handy Mail Form -today!

	MAILFORM		U.B.	
Please send:				e Total
	min) 40 Pages .47 ea			
□ 2 FREE Albums	& 80 Pages 45 ea	36.00	3.85	\$39.85
D S PREE Albums	& 120 Pages .44 83	52.80	5.20	\$58.00
Pages, (CA resi	pkgs of 40 only . idents add 6% tax)	TOTAL	5	
Escheed:   Chec	ik 🗆 M.O. 🗀 Mash	ercharge	D M	88
		_ Exp		
Signature		_ Cal		
Name				
Address		WHISE.		_ g
City	State	Zip	10	7
Mail to: Mi	L INDUSTRIES D	ept H		

### CENTRAL NEW YORK'S MOST COMPLETE HAM DEALER YAESU DRAKE ROBOT

Featuring Kenwood, Yaesu, Icom, Drake, Ten-Tec, Swan, Dentron, Alpha, Robot, MFJ, Tempo, Astron, KLM, Hy Gain, Mosley, Larsen, Cushcraft, Hustler, Mini Products, Bird, Mirage, Vibroplex, Bencher, Info-Tech. Universal Towers. Callbook, ARRL, Astatic, Shure. We service everything we sell!

Write or call for quote. You Won't Be Disappointed. We are just a few minutes off the NYS Thruway (1-90) Exit 32 OUT OF STATE

CALL TOLL FREE 800-448-9338

ONEIDA COUNTY AIRPORT TERMINAL BUILDING
ORISKANY, NEW YORK 13424 N.Y. Res. Call (315) 337-0203

Warren - K21XN Bob - WA2MSH

### Microcraft's New Morse-A-Word

Eight character moving display. Built-in code practice oscillator Excellent for learning Morse Code. Complete - no CRT or expensive extras needed.

Decodes audio CW signals from your receiver's speaker and displays letters, numbers, punctuation and special Morse characters as the code is received.



MORSE-A-WORD Kit with 4 character readout . . . . . . . , MAWK-4 \$149.95 MORSE-A-WORD Kit with 8 character readout . . . . . . . . . MAWK-8 \$169.95 MORSE-A-WORD wired & tested with 8 character readout . . . MAWF \$249.95

Send check or money order. Use your VISA or Master Charge. Add \$3,50 shipping and handling for continental U.S. Wisconsin residents add 4% State Sales Tax.

Microcraft

Corporation Telephone: (414) 241-8144 P. O. Box 513HRH, Thiensville, Wisconsin 53092 The engineering breakthrough by

DRAKE

brings an entirely new state of the art to worldwide radio communications...

### solid state



### synthesized hf transceiving system

### continuous coverage

0-30 MHz
160-10 Meters

continuous coverage reception — no gaps — no range crystals required

Amateur Band transmission, including capability for MARS, Embassy, Government, and future band expansions



- Sophisticated
   System Concept
- Innovative
   Design Features
- Straightforward
   Simplified Operation
- State of the art performance now a pleasure
- Broadband, 100% Solid State Design.
- Exclusive Synthesized/PTO Frequency Control 1 kHz dial, 100 Hz digital readout, 500 kHz range pushbuttons.
- Continuous, Wide Range Frequency Coverage 1.5 thru 30 MHz (zero thru 30 MHz with optional Aux7).
- State of the Art "Up-Conversion" Receiver Design with high level double balanced mixer.
- True Full-Passband Tuning improves reception in heavy QRM.
- Unique Independent Receive Selectivity Optional front panel pushbutton-selected filters.
- Effective Noise Blanker true impulse-type performance.
- Special High Power Solid State Power Amplifier diagonal heat sink allows internal mounting. Continuous duty on SSTV/RTTY with optional fan.
- TR7 Internal Test Facilities "S" meter and built-in rf Wattmeter/ VSWR Bridge.
- Receiver Incremental Tuning (RIT)

Specifications and prices subject to change without notice or obligation.

### R.L. DRAKE COMPANY

7 Line Accessories

• RV7 Remote VFO • PS7 120/240V Ac

Supply . Aux7 Range Program Board

• MS7 Matching Speaker • NB7 Noise

Blanker • FA7 Fan • SL300 Cw Filter.

• SL6000 A-m Filter, 6.0 kHz • MMK7

Kit/Extender Board Set • TR7 Service/

Mobile Mounting Kit • TR7 Service

Schematic Book.

300 Hz • SL500 Cw Filter, 500 Hz • SL1800 Ssb/RTTY Filter, 1.8 kHz



540 Richard St., Miamisburg, Ohio 45342 Phone: (513) 866-2421 • Telex: 288-017

# **Small wonder.**

# Processor, N/W switch, IF shift, DFC option



An incredibly compact, full-featured, all solid-state HF SSB/CW transceiver for both mobile and fixed operation. It covers 3.5 to 29.7 MHz (including the three new Amateur bands!) and is loaded with optimum operating features such as digital display, IF shift, speech processor, narrow/wide filter selection (on both SSB and CW), and optional DFC-230 digital frequency

controller. The TS-130S runs high power and the TS-130V is a low-power version for QRP applications.

Ask your Authorized Kenwood Dealer about the compact, full-featured, all solid-state TS-130 Series.

NOTE: Price, specifications subject to change without notice and obligation.



... pacesetter in amateur radio
TRIO-KENWOOD COMMUNICATIONS INC.
1111 WEST WALNUT / COMPTON, CA 90220



## Optional DFC-230 Digital

### Frequency Controller Allows frequency control in 20-Hz steps with

UP/DOWN microphone (supplied with DFC-230). Includes four memories (handy for split-frequency operation) and digital display. Covers 100 kHz above and below each 500-kHz band. Very compact.