

There is no wavering, no swerving, in Cunningham's original steadfast purpose of creating radio tubes to bear successfully the brunt of hour upon hour of the severest service. But endurance has never been the so'e aim. Today you find combined with it in these tubes that quality which makes for absolute fidelity to the pure source-tone—

# Sensitiveness




New York

Thicago San Manufactured and sold under rights, patents and inventions owned and/or controlled by Radio Corporation of America

......

San Francisco

# Gardwell Condensers




But who wants them to? They do everything they are expected to, and more. For transmitting and receiving, they have been the ham's choice ever since they have been made, and that *proves* their quality. And now, to help along, we have made a

NEW

# FIXED AIR CONDENSER.

Why not use a LOW-LOSS condenser for blocking as well as tuning? Both grid and plate blocking condensers are at high R. F. potential—they can waste nearly as much current as a tuning condenser. Let's save the waste, and make the whole set right! And if they spark over—you



### SPECIFICATIONS

don't have to throw them away.

TYPE	CAPACITY	VOLTAGE	PRICE
NUMBER	M M FD.	BREAKDOWN	(RUBLES)*
501	250	3000	\$4.50
502	440	3000	\$7.00
503	966	3000	\$10,00
504	250	5500	\$13.00
	VA	RIABLE	
164 B	220	3000	\$7.00
147 B	440	3000	\$10.00
183 B	156	5500	\$15.00
166 B	297	7500	\$70.00
			*U.S. MONEY

Receiving condensers of all types—four to five bucks. But send your QRA for 36 page handbook and catalogue. Ask, too, for the folder on the "Tuned Grid-Tuned Plate" Transmitter. Maybe you've heard it from 2QA. 73's OM. Pse QSL.

The Allen D. Cardwell Mfg. Corp. 81 PROSPECT ST. BROOKLYN, N. Y.

2QA is on the air on 40 meters every weekday 11. to 12. and 4.30 to 5. E. S. T.

# "THE STANDARD OF COMPARISON"


SAY YOU SAW IT IN QST-IT IDENTIFIES YOU AND HELPS QST




No. 251-S 3-plates 6.2 Mmf. Min-50 Mmf. Max Price \$2.75



No. 271-T 5-plates 6.7 Mmf.Min-90 Mmf.Max Price \$2.75



No. 251-U 7 plates 7.0Mmf.Min135Mmf.Max Price \$2.75



No. 251.W 9-plates 7.5Mmf.Min175Mmf.Max Price \$3.25



No. 251-X 11-plates 8.5Mmf.Mm220Mmf.Max Price \$3.25



No. 251-Y 13-plates 9.0Mmf.Min260Mmf.Max Price \$3.25



No. 251-Z 15-plates 9.7Mmf.Min300Mmf.Max Price \$3.25



# **True Straight Line Frequency** Condensers $\checkmark$ for Short Wave Work!

THE PACENT LABORATORIES now offer to radio fans interested in short wave experiments, a complete line of TRUE Straight Line Frequency Condensers, ranging from 3 to 23 plates, from which you can select the condenser for your exact requirements.

The Pacent TRUE Straight Line Frequency Condenser is a precision instrument built for precision work because-from start to finishit is built to the strict standards usually associated only with laboratory instruments.

You can be absolutely sure of perfect straight line frequency operation with wide, accurate spacing of stations when a PACENT CONDENSER is installed in your set.

> Ask your dealer or write us direct about these and other Pacent Radio Essentials

# Pacent Electric Company, Inc. 91 Seventh Avenue, New York City

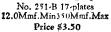
Washington Birmingham Cleveland

Chicago Jacksonville San Francisco Buffalo Minneapolis Boston Sr. Louis

Philadelphia Pittsburgh

Canadian Licensed Manufacturers : White Radio Limited, Hamilton, Ont. Manufacturing Licensees for Great Britain and Ireland: Igranic Electric Co., Ltd., London and Bedford, England







No. 251-C 23-plates 14.7Mmf.Min500Mmf.Max Price \$4.50

# THE COMMUNICATIONS DEPARTMENT, A.R. R.L.

A.D.M. D. of C. A.D.M. Maryland A.D.M. So, N. J. A.D.M. West, N. Y. A.D.M. East, Pa. A.D.M. West, Pa. A.D.M. West, Pa. A.D.M. Detaware	3AB 3HG 3EH 8PJ 3FM 8ZD 3AIS
Manager A.D.M. Michigan A.D.M. Ohio A.D.M. Illinois A.D.M. Wisconsin A.D.M. Indiana A.D.M. Kentucky	SZZ SZH 9AAW
A.D.M. Wisconsin A.D.M. Indiana A.D.M. Kentucky	9AAW 9YD 9CYQ 9EI
Manager A.D.M. Minnesota A.D.M. So, Dak, A.D.M. No, Dak,	9ZT-9XAX 9EGU 9CJN 9EFN
Manager A.D.M. Mississippi A.D.M. Arkansas A.D.M. Tendessee A.D.M. Louisiana	4MM 5AKP 5XAB 4KN 5UK
Manager A.D.M. No, N. J. A.D.M. N, Y. C. A.D.M. East. N. Y.	2BRB 2WR 2CWR 2CVR 2PV
Manager Asst, Secy. to DM.	9DXY
Asst. Secy. to DM. A.D.M. Iowa A.D.M. Missouri A.D.M. Kansas A.D.M. Nebraska	9ARZ 9RR 9CCS
	9CCS 9CJT
Manager A.D.M. R. I. A.D.M. N. H. A.D.M. Vermont A.D.M. W. Mass. A.D.M. W. Mass. A.D.M. E. Mass. A.I.M. Conn. A.D.M. Maine	1AWW IBVB
A.D.M. N. H. A.D.M. Vermont	1GL 1AJG
A.D.M. W. Mass. A.D.M. E. Mass.	1ASU JKY IBM
A.D.M. Maine	100
Manager A.D.M. Montana A.D.M. Wash, A.D.M. Oregon A.D.M. Idaho A.D.M. Alaska	TEK ex TABB
A.D.M. Wash, A.D.M. Oregon	7FD 7IT-XAF 70B
A.D.M. Alaska	7.DE
Mgr. Southern Section A.D.M. Dists. 1, 2, 3 A.D.M. Ariz. Mgr. Northern Section A.D.M. Dist. 4 A.D.M. Dist. 4 A.D.M. Dist. 6 A.D.M. Dist. 6 A D.M. Nersida Mgr. Hawailan Section A.D.M. Hawail	6BUB 6CHZ
A.D.M. Ariz. Mgr. Northern Section	6ANO 6ZX
A.D.M. Dist. 4 A.D.M. Dirt. 5	6NX 6BIP 6PAD
A D.M. Nevada Mgr. Hawaiian Section	6UO 6TQ
Manager A.D.M. West Va. A.D.M. Virginia A.D.M. No. Carolina	3BZ 3BSU-AKZ 3CA
A.D.M. Virginia A.D.M. No. Carolina	4JR
Manager A.D.M. Colorado A.D.M. Utah	7ZO 9CAA 6ZT
Manager A.D.M. S. C. A.D.M. Alabama A.D.M. Florida A.D.M. Georgia A.D.M. Porto Rico	5AJP JRR
A.D.M. Alabama A.D.M. Florida A.D.M. Georgia	5AX 4GY 410
A.D.M. Porto Rico	401
Manager A.D.M. Oklahoma A.D.M. So. Texas A.D.M. No. Texas	5ZC 5APG 5YK
	5AJT
Manager A.D.M. P. E. I. A.D.M. N. B.	1DD 1BZ 1EI
Manager A.D.M. Cen. Ont.	9BJ 3VH
Manager A.D.M. Cen. Ont. A.D.M. East. Ont. A.D.M.So. Ont. A.D.M. No. Ont.	3VH 3APP 3ZB 3NT
Manager	3 <b>BE</b>
Manager	\$GT
Manager A.D.M. Sask. A.D.M. Manitoba	4DE 4CB-9 <b>BX</b> 4 <b>DE</b>

P. E. Wiggin 714 H. H. Layton 805 CENTRAL DIVISION 714 Johnston St. 805 Washington St. 137 Hill Ave., Highland Pk. 321 First Ave. C. E. Darr F. D. Fallain E. Schweitzer, N. Crapo J. Angus C. Anderson w. 4264 Hazet Ave., 443 Newton Ave. 310 N. Illinois St. Glengary Farm C. D, DAKOTA DIVISION D. C. Wallace 54 C. L. Barker 54 M. J. Junkins George R. Moir 520 54 N. Penn Ave. 820 4th St. B. F. Painter J. W. Gullett D. F. Painter J. W. Gullett Dr. L. M. Hunter L. K. Rush C. A. Freitag Freitag HUDSON DIVISION Glaser 845 E. 13th St. Wester, Jr. 1075 Chancellor St. Mardon 1309 W. Farms Rd. Ammenheuser 173 Quall St. HUDSON DT E. M. Glaser A. G. Wester, Jr. F. H. Mardon H. N. Ammenheuser MIDWEST DIVISION ON Box 134A, Rt. 6 3006 S. 32d Ave. 116 Hyland Ave. P. H. Quinby C. B. Diehl D. E. Watts L. B. Laizure C. M. Lewis H. A. Nielson 8020 Mercier St. 312 E. Rutledge St. 4708 N. 39th St. New ENGLAND DIVISION T. F. Cushing 78 Collage St. D. B. Fancher 84 Franklin St. C. P. Saweer 11 Stark St. 
 D. B. Fancher
 86 FTal

 C. P. Sawser
 11 Star

 C. T. Kerr
 11 Star

 C. V. Green
 6 Airlie

 Miss Gladys Hannah
 2 Sumi

 H. E. Nichols
 60 Ben

 N. B. Coleman
 11 Jame

 NORTHWESTERN
 DIVISION

 Promote Kiefe
 2002 H
 6 Airlie St. 3 Summer St. 60 Benham Ave. 11 James St. NURTHWESTERN Everett Kick A. R. Wilson Otto Johnson Ashlev C. Dixon, Jr. K. S. Norquest Leo H. Machin 3802 Hoyt Ave. 4340 30th West 1350 East 36th St. Weather Bureau Box 452 
 teo H. Machin
 Box 452

 PACIFIC DIVISION

 L. E. Smith
 340 N. Painter Are.,

 W. S. Wiggins
 R. I.,

 D. B. Lamb
 220 W. First St.

 F. J. Quement
 51 Pleasant St.

 George Becker, Jr., 2875 Fruitvale Are.

 St. Clair Adams

 C. B. Newcomb

 K. A. Cantin
 1503 Pilkoi St.

 W. H. Friedly
 1825 Dole St.

 ROANOKE DIVISION

 W. T. Gravely
 424 Main St., Box 245

 C. S. Hoffmen, Jr.
 126 Chantal Court.

 J. F. Wohford
 118 Cambridge Ave.

 K. S. Morris
 413 S. Broad St.

 R. S. MOLING
 Hards S. Holde St.

 ROCKY MOUNTAIN
 DIVISION

 N. R. Hood
 1022 S. Ash St.

 C. R. Stedmain
 1841 Albien St.

 Art Johnson
 247 E. 7th South St.
 SOUTHEASTERN DIVISION A. D. Trum A. Dupre H. S. Brownell W. F. Grogan J. Morris Luis Rexach 217 Catoma St. 290 Wofford Campus Box 731 Box 816 58 Frederica St. Box 319 WEST GULF DIVISION M. Coriett 2515 M. Ehret 2904 A. Sabm Box 5 B. Forrest, Jr. 502 B 2515 Catherine St. 2904 N. Robinson St. Box 569 502 Royal St. Ŕ. E W. C. Borrett 14 Sinclair St. ₩, W. Hyndman T. B. Lacey Hyndman c/o N. B. Power Co. 
 5. Lacey
 C.9 K. M. S.

 ONTARIO DIVISION

 Y. Sloan

 167 Close Ave.

 K. WHilmas

 5.6 Madison Ave.

 A. C Harrison

 181 Hopewell Are.

 A. Varey

 A. Sutton

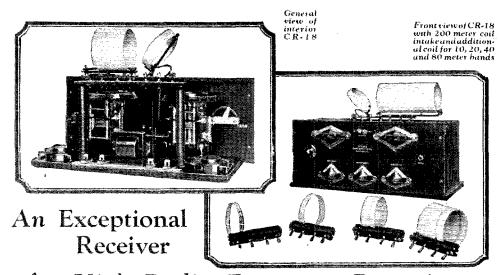
 Care of Victoria Hotel
 w W. Y. Sloan A. R. Williams F. A. C. Harrison J. A. Varey Wm. Sutton QUEBEC DIVISION Reid 202 Birch Ave. Alex Reid VANALTA DIVISION Asmussen 223 2nd Ave. N. E. A. H. Asmussen PRAIRIE DIVISION F. E. Rutland E. L. Maynard F. E. Rutland, Jr. 152 St. John Ave. 452 St. John Ave.

Washington Ten Hills. Baltimore Collingswood Buffalo Philadelphia Wilkinsburg Wilmington Detroit, Mich. Flint, Mich. Chicago Milwaukee Indianapolis Lexington Minneapolis, Minn. lenuing Bryant N. Fargo Chattanooga, Tenn. Meridian Láttle Rock Bemis New Orleans Brooklyn, N. Y. 1rvington Bronx Albany Omaha. Nebr. Omaha Ames Kansas City Yates Center Omaha Springfield, Mass. Westerly esteriv Manchester Poultney Worcester Cambridge Bridgeport Bangor Everett, Wash. Ramsey Seattle Portland Roise Cordova Whittier, Calif., Whittier Mesa Oakland San Jose Oakland Eureka Verington Honolulu, T. H. IT. Danville, Va. Wheeling Roanoka Gastonia Casper, Wyo. Denver Salt Lake City Montgomery, Ala. Spartanburg Birmingham Ft. Myers Atlanta San Juan Dallas, Texas Oklahoma City New Braunfels Waxahachis Dartmouth, N. S. Charlottetown St. John Toronto Ont Toronto Ottawa St. Catherino Ft. William Ont. rines

St. Lambert, Que.

Calgary, Alberta

Winnipog Winnipeg



for High Radio Frequency Reception

BEHIND the new Grebe CR-18 Low-Wave Receiver ing radio apparatus. This modern coupled regenerative circuit is adapted for the reception of frequencies between 1500 and 30,000 kilocycles (10-200 meters). It has several outstanding features:

An Antenna Coupling Coil which provides variable electro-magnetic coupling between antenna and grid circuit. Permits of harmonic tuning to increase signal strength, gives greater selectivity and reduces interference and induction noises.

Losses are reduced to a minimum.

Plug-in Coils allow rapid change from one frequency to another.

Grebe S-L-F Condensers insure ease

of tuning and maximum signal strength.

Beat Frequency Control permits tuning to a fraction of a kilocycle.

Plate Circuit gives smooth control of regeneration without affecting wave-length calibration and tuning.

Cushion Sockets eliminate microphonic noises.

Six Self-Supporting Air Dielectric Coils are instantly interchangeable.

Write for detailed description of this, the last word in low-wave receivers.

A. H. Grebe & Co., Inc., 109 West 57th Street, New York Factory: Richmond Hill, New York Western Branch: 443 So. San Pedro St., Los Angeles, Cul.

It is written: "Talking about viitue is not so good as practising it." It is better to test the CR-18 for yourself than to rest with our recounting of its virtues.


Stade Max



This Company ovens and operates stations WAHG and WBOQ; also lowwave rebroadcasting stations, Mobile WGMU and Marine WRMU, and stations 2ZV and 2NE.



All Grebe apparatus is covered by patents granted and pending.



VOLUME X

# **JUNE 1926**

NUMBER 6

Editorials		7
WWV May Suspend Transmission		8
Polarized Transmission	Robert S. Kruse	9
Of, By and For the Beginner	J. T. McCormick	17
High Adventure in the Northland		22
The Grebe CR-18		24
Amplifier Ins and Outs	C. T. Burke	<b>25</b>
Central Division Third Annual Indiana State Conv	ention	28
A Multi-Stage Crystal-Control Transmitter	John M. Wells & E. G. Tillver	29
The UX-874 Regulator Tube		32
Experimenter's Section Report		33
The West Gulf Division Hamfest		39
The Taurenwerfer Beam	Morris Taurenwerfer	10
Buying Inductances by the Inch		42
An Oscillator Without Battery or Transformer	Allan T. Hanscom	43
A.R.R.L. Standard Frequency Station 1XM	Killian V. R. Lansingh	45
The Maritime Division Convention		<b>48</b>
Amateur Radio Stations $4BY$ , $c4GT$ , $7AY$		49
The New England Division Convention		52
I. A. R. U. News		53
Volunteer Wanted for Standard Work		57
Pacific Division, Southern Section. Hamfest		57
Calls Heard		58
A.R.R.L. Information Service Rules		61
Correspondence		62
Ham Ads		89
QST's Directory of Advertisers		93

QST is published monthly by The American Radio Relay League. Inc., at Hartford, Conn., U. S. A. Official organ of the A.R.R.L. and the International Amateur Radio Union Konneth P. Warnen (Sconterry, A.P.P.L.)

Kenneth B. Warner (Secretary, A.R.R.L.), Editor-in-Chief and Business Manager		eyney Beekley and Advertising Manager
	M. Clayton, Technical Editor	David H. Houghton, Circulation Manager
Subscription rate in United States and Possessions, Canad postpaid. Single copies, 25 cents. Foreign countries tances should be by international postal or express money amou	not in American Postal Union, \$	3.00 per year, postpaid. Remit-
Entered as second-class matter May 29. 1919, at the post Acceptance for mailing at special rate of postage provided 8, 1922. Additional entry as second-class matter, accept Mass., authoriz	for in section 1103, Act of Octo	ber 3, 1917, authorized September
Copyright 1926 by the American Radio Relay Lee Member of the Radio M	ague, Inc., Title registered at Un lagazine Publishers' Association.	ited States Patent Office.

# THE AMERICAN RADIO RELAY LEAGUE

The American Radio Relay League, Inc., is a non-commercial association of radio amateurs, bonded for the promotion of interest in amateur radio communication and experimentation, for the relaying of messages by radio, for the advancement of the radio art and of the public welfare, for the representation of the radio amateur in legislative matters, and for the maintenance of fraternalism and a high standard of conduct.

It is an incorporated association without capital stock, chartered under the laws of Connecticut. Its affairs are governed by a Board of Directors, elected every two years by the general membership. The officers are elected or appointed by the Directors. The League is non-commercial and no one commercially engaged in the manufacture, sale or rental of radio apparatus is eligible to membership on its Board.

"Of, by and for the amateur", it numbers within its ranks practically every worth-while amateur in the world and has a history of glorious achievement as the standard-bearer in amateur affairs.

Inquiries regarding membership are solicited. A bona fide interest in amateur radio is the only essential qualification; ownership of a transmitting station and knowledge of the code are not prerequisite. Correspondence should be addressed to the Secretary.

### **OFFICERS**

President HIRAM PERCY MAXIM Hartford, Conn. Communications Manager

Vice-President CHAS. H. STEWART St. David's, Pa. ommunications Manager F. E. HANDY Hartford, Conn.

### DIRECTORS

President HIRAM PERCY MAXIM Drawer 4, Hartford, Conn.

> Vice-President CHAS, H. STEWART St. David's Pa.

Canadian General Manager A. H. K. RUSSELL 6 Mail Bldg., Toronto, Ont.

Atlantic Division DR. EUGENE C. WOODRUFF 234 W. Fairmount Ave., State College, Pa.

Central Division CLYDE E. DARR 137 Hill Ave., Highland Park, Detroit, Mich.

Dakota Division C. M. JANSKY, JR. Dept. of Elec. Eug., U. of M., Minneapolis, Minn. Delta Division BENJ. F. PAINTER 424 Hamilton Nat'l Bank Bldg., Chattanooga, Tenn. Hudson Division DR. LAWRENCE J. DUNN 480 East 19th St., Brooklyn, N. Y. Midwest Division PORTER H. QUINBY Box 134A, Route 6, Omaha, Neb. New England Division DR. ELLIOTT A. WHITE Dartmouth College Hanover, N. H. Northwestern Division K. W. WEINGARTEN 8219 No. 24th St., Tacoma, Wash. Treasurer A. A. HEBERT Hartford, Conn.

Secretary K. B. WARNER Hartford, Conn.

Pacific Division ALLEN H. BABCOCK 65 Market St., San Francisco Roanoke Division W. TREDWAY GRAVELY 508 Main St., Danville, Va. Rocky Mountain Division PAUL M. SEGAL e'o Distriet Attorney, West Side Court Bldg., Denver, Colo.

Southeastern Division HARRY F. DOBBS c/o Dobbs & Wey Co., Atlanta, Ga.

West Gulf Division FRANK M. CORLETT 2515 Catherine St., Dallas, Tex.

Address 'General Correspondence to Executive Headquarters, Hartford, Conn



# The Problem of Regulation

F THERE is any more bedeviled an art than radio we want to know what it is. For eight unhappy years there has been an unceasing effort to secure a modification of the admittedly inadequate radio act of 1912 but still "ND". There is a fine mess of fish now created by the Government's test case against Zenith, with the implications the end whereof no man can guess. Anything can happen now. But, judging the legislative future by the past, it isn't likely that anything will happen, at least not very soon.

The Court's decision in the Zenith case disclosed a large and husky Senegambian who had been carefully concealed in the Department of Commerce's woodpile. Not. that the Department and some of the more intelligent radio people like ourselves (ahem!) didn't know that he was there, but never before had the wood been neatly stripped away to leave him blinking in the sunlight before the gaze of the whole radio public. This mysterious personage was dis-closed by the decision of Judge Wilkerson that it manifestly had been the intent of Congress, in framing the 1912 radio law, to specify in the regulations in Section 4 all of the regulations that could be applied to radio administration, and that, except in the few cases of specific discretionary power given the Secretary of Commerce, he is not authorized to apply and enforce the numerous other restrictions and vegulations governing power, wave lengths, opera-ting hours, and so on, with which we have become so familiar in recent years.

But is all now lost save honor, is chaos now upon us? Not by several picofarads! Fortunately the nature of the few cases of specific discretionary power given the Secretary is sufficient to preserve control of 98% of the broadcasting of the country, and that is where it was feared the bad boys of radio might be found. Let us look into this Zenith case a bit more. The thing revolved around Regulation Fifteen of Section 4, which says that no private or commercial station not engaged in commercial radio communication or in experimentation in connection with the development and manufacture of radio apparatus for commercial purposes shall use a wavelength over 200 meters except by special authority of the Secretary. The Zenith company held that they were engaged in the kind of experimentation mentioned, and therefore were

exempt from the necessity of having the Secretary's permision to use a certain wavelength, and that they therefore were entitled to follow the provisions of Regulation One which requires every such station to designate its normal sending wave, which shall not exceed 600 meters or shall exceed 1600 meters. The Court upheld their contention, and Zenith is thus free to select any wave it wants except between 600 and 1600 meters. However, this does not mean that all the applecarts are upset. By far the great majority of the broadcast stations, 98% of them it is said, are not engaged either in commercial radio communication or in the type of experimentation mentioned, and therefore get to operate in the present broadcast band only by the discretionary special authority of the Secretary, and thus remain in his control as much as ever.

But some of the implications of this decision are somewhat disconcerting to the amateur. For instance, it is emphasized that the garden variety of broadcasting station falls within that class of stations whose normal sphere of operation is the waves below 200 meters, and that any such station is entitled without more ado to invade the the short waves, provided in the process it can avoid running afoul of some other regulation or technicality. It is also made clear that the Department of Commerce has no legal right to impose on the stations eligible to operate below 200 meters any additional regulations not expressly written into Section 4 of the 1912 law or provided for therein. Thus wavelength assignments in narrow bands, quiet hours, limitations on types of apparatus-all may be held to be without legal standing. This applies not only to us amateurs but to every other class of station found entitled to operate on waves below 200 meters.

This situation has been no secret to the officers and the Legislative Committee of the A.R.R.L. They have known of it for years. In common with other radio interests, however, they have realized that the art has far outstripped the 1912 law, that the demand for radio channels is so pressing that no one interest has a right to more than it needs, and that as long as adequate legislation is withheld by the procrastination of politicians it is necessary to govern the art by extra-legal agreements arrived at in a spirit of mutual consideration and good-will. The national radio conferences of Secretary Hoover have provided that opportunity.

Now that it has been thoroly aired that the regulations applied to amateur radio at present are extra-legal, it seems necessary to do some very plain talking in these columns. We want to say that, law or no law, the American Radio Relay League stands four-square and solidly for the "gentlemen's agreements" of the Fourth National Radio Conference to which it is a party. It believes that the progress of the art and the changes in it in recent years have been so great as to indicate clearly the necessity for applying to radio admin-istration some regulations that are in extension of the powers given the Secretary of Commerce under the 1912 law, and it subscribes to Secretary Hoover's plan of annual unofficial agreements within the art for that purpose so long as we have a hopeless radio law. All hands must admit that there is no other way out. The League believes that the agreements made at those annual conferences have a greater moral weight than would a claim to wholesale privileges invoked under the technicality that the 1912 law is still on the books. The amateur has fared well at those conferences; we have all the territory in the radio spectrum which we need, and about all to which we are morally entitled. Any amateur, therefore, who might be so foolish as to think that he can get away with operation on a wave length outside of the presently-authorized amateur bands is just begging for trouble-and it is very certain to hit him in the neck with a strength of R9.

Meanwhile there's a grand racket on in Congress about new legislation. In addition to the White and Dill bills, Senator Borah presented a somewhat similar bill providing

for regulation by an independent commission and containing very strong anti-monopoly provisions, so strong in fact that it is doubtful if the bill will find many friends. Then Senator Dill revamped his bill and now, instead of providing an advisory committee as proposed by Congressman White and in his own original bill, he has switched over to the idea of a governing commission, similar to the Interstate Commerce Commission, which would take radio control from the Department of Commerce and run it independently, reporting direct to the President. Nobody knows what is going to happen to all these bills. The Coolidge Ad-ministration wants the White Bill, with radio remaining under the Secretary of Commerce, with the commission and advisory one to the Secretary; the other bills are anti-administration. Politics is now controlling the situation. It will control both the choice of a bill and the decision whether there will be any action at all or not before Congress adjourns. This is election year and the boys are hot to get home and pass out the cigars. The fight over whether radio admisistration shall remain with the Secretary of Commerce or shall go to an independent commission promises to be a bitter one, and the best observers in Washington are of the opinion that nothing will eventuate before adjournment about early June. The League is studying the situation carefully to determine its action. It is sincerely to be hoped that matters have gone far enough now to impress upon the Fathers on the Hill the extreme desirability of early but well-thought radio legislationbut we doubt it.

-K. B. W.

# WWV May Suspend Transmissions

W E are advised that the standard frequency transmissions from WWV may be suspended on the ground that the Radio Section of the Bureau of Standards feels that the work is no longer necessary. The Bureau feels that enough calibration services are now available so that WWV's work is less valuable than formerly, also that the coming of the crystal oscillator has reduced the need for WWV's work.

In view of the great enthusiasm with which 1XM's short-wave transmissions have been met this seems doubtful, especially as there has just begun a movement to take greater care in the exact location of amateur transmitting wavelengths. The Technical Editor of QST feels that the loss of WWV would be serious. Furthermore, most of our sources of Piezo quartz crystals have just been closed, and very few laboratories are able to furnish accurate calibrations on our shorter wavelengths.

tions on our shorter wavelengths. In view of these things it seems imperative that all A.R.R.L. members using the service from WWV notify the Bureau at once, sending a copy of the letter to the Technical Editor of QST. The Bureau may be addressed as, "Radio Section, Bureau of Standards, Washington, D. C."

-R. S. K.

## QST

# Polarized Transmission An Interview with Dr. E. F. W. Alexanderson\* By Robert S. Kruse, Technical Editor, QST

• HE title of this paper, after the fashion of titles, is not exact for it suggests that ordinary radio transmission is not polarized. For the purposes of this paper, however, it is con-venient to think of all radio transmission as being polarized, horizontally, vertically or otherwise.

As soon as that is said one automatically asks for the meaning of these terms; what does a vertically polarized radio wave look like—how does it differ from a horizontally polarized radio wave? Unfortunately it is practically impossible to draw pictures that will show the thing understandably, al-though one could make wire models to show it tolerably well. The best way of getting straight on the matter is to start with some familiar thing and work that to the polarized waves we are talking about.

Suppose that we consider the ordinary vertical antennas shown in Fig. 1a and 1b. At 1a we have a vertical Hertzian antenna suspended some distance above the earth. This antenna is supposed to have gone through several oscillations and is at this instant in the condition of having the greatest current at its center (at B), The shells surrounding it represents the *electrical* field. At the same time there is present a system of *magnetic* whirls about the antenna and these are shown at 1b. We will begin by calling this sort of thing a vertically polarized radition, remembering that both the electrical field of 1a and the magnetic field of 1b are present at the same time, also that both are spreading in all directions, the diameter of the fields increasing with enormous speed. For instance the right hand edge of the magnetic field is rushing to the right at a speed of 300,000,000 meters per second.

#### The Electrical and Magnetic Fields

This point must be thoroughly straightand out before we proceed—we can investi-gate either the R. F. electrical field or the R. F. magnetic field but neither can exist without the other. The electrical field is sometimes mis-called the "static field" but that term is entirely incorrect for it means "stationary field" and is certainly not cor-rect to speak of "static" fields when things are moving with the speed of light.

If that point is straight we can proceed to the reasonably plain statment that such

a combined field can be received (which means noticed) by means of either a loop or a Hertzian antenna. This point was considered in the paper on Dr. Pickard's ex-

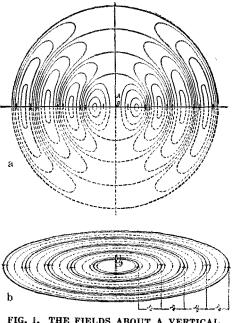


FIG. 1. THE FIELDS ABOUT A VERTICAL HERTZIAN ANTENNA a-The electrical field, sometimes mis-called the

static field. The magnetic field.

Both are present at the same time and place: boys are expanding with the speed of light,—Zenneck-Seei-ing "Wireless Telegraphy".


periments in horizontal reception.<sup>1</sup> For convenience we can consider the loop as working on the magnetic part of the field and the Hertzian (straight rod) collector as working from the electrical field. This is shown in Fig. 2 which also shows the posi-tions the two devices will assume for best reception near the sending station."

#### Marconi Antennas

Now we have fairly clearly in mind the thing we call a "vertically polarized radi-ation," but we have been thinking of a

<sup>\*</sup> Consulting Engineer, General Electric Company and Chief Consulting Engineer, Radio Corporation of America.

February 1926 QST, Page 9.
 At a considerable distance from the sending tation these results are modified as explained in Dr. Picard's article referred to above.-Tech. Ed.

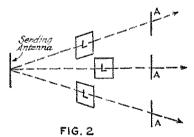


A VERTICAL AND A HORIZONTAL ANTENNA USED FOR COMPARISONS AT THE SOUTH SCHENECTADY DEVELOPMENT STATION What appears to be a T antenna is really a horizontal Herizian antenna fed by a 2-wire R.F. line which does not radiate appreciably—leaving the horizontal top

alone to radiate.

Photos courtesy Mr. W. T. Meenam, Publicity Dep't, General Electric Company.

it is cut off by the earth. This may be thought of as meaning that the advancing wave "drags its feet on the ground," there-



RECEPTION FROM AN ORDINARY VERTICAL HERTZLAN ANTENNA L. L. L. Loops set for strongest signal. A. A. Small Hertzian receiving antennas set for

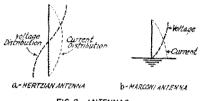
strongest signal.

by wasting energy and slowing itself down a trifle. More of that later.

#### **Effective Height**

For years we have been using antennas that were grounded or else that had coun-terpoises rather close to the ground. These antennas were worked with more or less loading and under these circumstances (at

least if wavelengths of 300 meters or more were used) it was mainly the height of the antenna that mattered. Radio texts accordingly fell into the habit of stating that the vertical part of the antenna radiated while

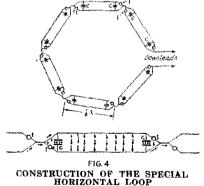


#### FIG 3 - ANTENNAS

- VERTICAL ANTENNAS Hertzian antenna which would have a field like that of Fig. 1.
- ħ Marconi grounded vertical antenna which would have the upper half of the field shown in Fig. 1 plus some earth current in the ground under the antenna.

the horizontal part (if there was one) did nothing but act as a loading capacity.

Very probably some of my readers have tried to understand this sort of statement and have wondered why it should be pos-sible for a *vertical* wire with R. F. current in it to lose energy to the ether but the same wire placed *horizontally* (with the. same sort of ether around it and the same sort of R. F. current in it) should suddenly be unable to lose energy to the ether. The explanation is simple-it isn't so. The texts did not state an untruth, they were merely careless in the way that they put their statement. What they meant to say



C C C Condensers constructed as shown in photo-

I I I Insulators breaking up each section. The current flows thru the antenna as shown trans-ferring from one wire to the other in each section. This series capacity neutralizes the inductance of the section at the resonance frequency.

was that with the sort of wavelengths we were then using and with the sort of antennas we were then using it was the vertical part of the antenna that produced the "distance effect." The horizontal part of

June, 1926

the antenna lost energy to the ether (radiated) also, but not in such a fashion as to have much useful effect at the receiver -in other words the horizontal wire did not contribute to the "distance effect" except by reason of the effect it had in causing more current to flow in the vertical wires which is the capacity loading effect previously referred to.

#### Horizontal Radiation

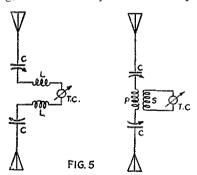
Now it is not pretended that all texts were guilty of the statements just referred to but many were—and for that matter the statement fitted our old conditions-of

A-Loaded antennas.

B-Fairly long waves

C-Ground connection or fairly highcapacity counterpoise.

However as we went down as to wave-length a variety of peculiar effects began to be noticed. Some of us found, in tests with NSF, that some wavelengths could not be heard well close to the station but could be heard well at a distance. 1XAQ at Silver Lane, Conn., could not be heard at 1XAM, at S. Manchester, Conn., but got into Washington D. C. in good shape. Ŵe also found that wavelengths below 50 met-ers were quite likely to be *better* by day-light than by night. We began to notice all sorts of irregular effects. One of the newer of these effects has been that of receiving 40-meter signals better with a horizontal antenna than with the regular vertical antenna-as was explained in the article on Dr. Pickard's work. Here was reception with an antenna having NO "effective height at all" — a thing which should not work if the waves were traveling as shown in Fig. 1. As was explained in that paper,



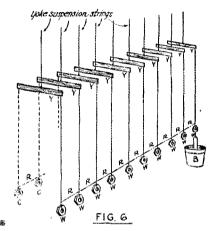
CIRCUIT OF THE EXPLORING ANTENNAS T.G. Thermo galvanomei C.C. Tuning condensers. Thermo galvanometer.

the only possible explanation was that the wave was either partly or wholly twisted around so that its axis was horizontal instead of vertical. Before this time a number of amateur stations had been sending

with horizontal Hertzian antennas (instead of the usual vertical or bent ones) and had been getting very decent results-which again was not in line with our notions on the ways radio waves act.

#### **Dr.** Alexanderson's Experiments

These facts seem to hitch together plainly enough now, but at the time everyone seems to have overlooked what was going



#### THE POLARIZED WAVE MODEL

www ccc Brass nuts representing particles of ether.

RRR YYY

Brass nuts representing particles of ether, Brass nuts acting as counterpoises to re-move effect of gravity. Rubber bands representing the elastic attraction between the particles of ether. Wonden yokes suspended to permit free vertical oscillations of W W W. Water bucket containing wooden paddle fastened to last weight. This water ab-sorbs the wave and prevents it from being reflected back. The action is exactly similar to that of the resistance at R xactly similar to that of the resistance at the end of a Beverage wire.

on-namely that we were actually able to carry on 40-meter radio transmission and reception with sending and receiving antennas having zero "effective height," showing rather plainly that the waves were not traveling in the fashion suggested by Fig. 1.

Dr. Alexanderson's attention was called to these things by some effects which were noticed near the double loop antenna shown in one of our photographs. (Page 13) This antenna system was being operated for another purpose when it was noticed that the electrical field near the antenna was apparently of a "horizontally polarized" nature-that is it was possible to receive the signal with a loop laid down flat, in which position the loop will not pick up ordinary signals at all.


Work at different distances showed some additional peculiar effects and it was thought worth while to put up an antenna system which would give out radiations almost entirely "horizontally polarized."

#### The Horizontal Loop

A special horizontal loop was built and tuned to 50 meters wavelength. This special loop is shown in the photograph on page 15. It will be seen that this is a very large loop for 50 meters. The size was made possible by the construction shown in Fig. 4. The series condensers are shown in the photograph (Page 13). The condensers are made of a pair of copper "cymbals" placed on a rod of treated wood or "mycalex" with a spacing of  $\frac{4}{5}$ " between the flanges, giving a capacity of about .00035 microfarad (350 micromicrofarad).

#### **Transmission Methods**

With this antenna-or loop-a variety of peculiar effects was observed. To investigate these things still further a horizontal half-wave antenna was erected at the South Schenectady test station where it was occasionally used to transmit at 380 meters, using the regular WGY programs and getting reports on reception from broadcast In addition to this, various Hertzian half-wave antennas listeners. horizontal were put up in different places, these antennas being fed by 2-wire R. F. lines to make sure that only the elevated horizontal part radiated. At present there is also in operation a commercial station with a horizontal elevated Hertzian halfwave antenna fed by a 2-wire R. F. line. This station operates at approximately 16 meters wavelength and seemingly contradicts the skip-distance conclusions with regard to that wavelength. This station is located at "Radio Central", on Long Island, New York and with a power of about 10 K.W. handles commercial traffic to Monte



DR. ALEXANDERSON OPERATING POLARIZED WAVE MODEL


Grande in Argentina, about 18 hours per day. It can also be heard at some points where there should be silence according to the skip-distance figures usually accepted.

The various effects referred to above need some explanation and that explanation can be given most easily by considering one example-namely the special 50-meter loop shown in the photograph and in Fig. 4. This loop was operated during the writer's visit to Schenectady and Dr. Alexanderson was kind enough to give more than a day and a half to some field demonstrations of the things that had been found out. The field near the antenna was explored with some "exploring antennas" somewhat like those shown in the photograph with the same caption. Being of later type these "exploring antennas" used improved connections as shown in Fig. 5. The scheme of using these things is simple enough. One tunes the circuit at the center to the operating wavelength and then manuevers the "exploring antenna" around until the meter shows the greatest deflection, at which time the length of the exploring antenna lies along the lines of the electrical field at that point. If the antenna field is quite power-ful this operation does not distort it too much. On the day at which we explored the space near the horizontal loop the electrical field showed an inclination of 45 degrees to the right of the vertical as one faced the transmitting station. This can also be stated in another way-namely that there was a vertical radiation and a horizontal radiation of about the same strength and that the two were in phase.

#### Corkscrew Waves

The next thing was to show what happens when one goes away from the antenna. Of course the exploring antennas will not work very far away from the station, even though there are several kilowatts of antenna ener-Therefore a loop receiver was used for gy. explorations at greater distances. This set, operated by Messrs. Rockwood and Snyder, is of sufficiently unusual construction so that it deserves description in a later issue of QST.For the present it is enough to say that it is a thoroughly shielded 4-tube job with one stage of R. F. amplification and interchangeable tuning systems—and so built that it can readily be calibrated and therefore used to give field strengths in microvolts-per-meter. Dr. Alexanderson now turned his car into a radio exploration car and took us to various points where the set could be used a little ways off the ground. Some of these points were on bridges, others at the edge of sharp drops in the surface of the state of New York places where the waves probably would not be especially deformed by objects near them,


before reaching the receiving set. Quoting from a paper by Dr. Alexanderson—"The composite picture which was obtained from this test was a continuously twisting plane of polarization with alternate points of plane and circular polarization.



DOUBLE LOOP ANTENNA The existence of horizontal radiation was first suspected when this signal put strong signals into "Radio Central" on Long Island although ordinary receivers near the station showed no response.

The plane polarization was indicated by sharp direction bearings while circular polarization was indicated by equal intensity The observations infrom all directions. dicating plane polarization sometimes gave bearings toward the transmitting station and sometimes at right angles. Besides these measurements around the vertical axis other observations were made with the loop in the horizontal plane. On flat fields the horizontal position gave nearly zero response. At the top of a steep hill and a high bridge the response in the horizontal plane was equal to the vertical. These results indicate the presence of a horizontal and a vertical wave component WITH DIF-FERENT VELOCITY OF PROPAGA-TION.

Whenever the two waves (H & V) are in phase, they give plane polarization. When they are 90 degrees out of phase they give circular polarization. The observation with

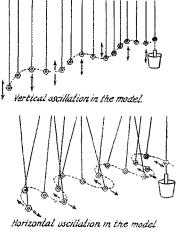


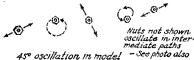
TUNING COILS AND CONDENSERS The tuning coils are used in the downleads of the multiple-tuned antenna shown in another picture. The condensers are used in the multiple tuned an-tenna, also in the special horizontal loop and other special antennas.

the loop in the horizontal position on the top of the hill and the bridge show that even a moderate elevation is sufficient with short waves to reach the point where the horizontal electromotive forces are not short circuited by the ground.

#### Making the Corkscrew Wave Visible

Again we have arrived at a point where we would like to have a picture of the thing we are talking about. This time the thing is possible—the picture can be shown. The newspapers have made familiar the apparatus shown in our photograph, "Dr. Alexanderson Operating the Polarized Wave Model" but have not furnished much of an explanation of its action. Unfortunately the photograph shows very little of the apparatus which is therefore shown in the sketch Fig. 6. Here the weights W W W W W represent small portions of the "ether" we transmit through. Now these particles are supposed to hang in space but to be free to oscillate to some extent in any fashion, always being drawn back to their normal positions as if they were suspended in a rubber sponge or a jelly. It is therefore necessary to make the brass weights have inertia—which they naturally have-but to keep them from falling. Each weight is accordingly hung by a string from a light wooden yoke on the other end of which is hung an exactly





F1G. 7 EFFECT OF SENDING VARIOUS KINDS OF WAVES ALONG THE MECHANICAL ETHER-MODEL


similar weight C C C C C which is merely a counterpoise or gravity neutralizer. Thus each of the weights W can oscillate up and

down by rocking its yolk or can swing back and forth in any direction (because it is hung on a string). We have now made the weights free to oscillate in any fashion, just as can our theoretical particles of "ether". "A screen is set up so as to hide the counterweights and avoid confusion in observing the wave motion." To complete the model it is only necessary to imitate the elastic connection between the particles of "ether" and this is done by connecting the weights W W W by means of rubber bands, R R R R R. There are 22 weights altogether, making a series long enough to observe the effects that have been tested in actual transmission by radio.

Dr. Alexanderson demonstrated the action of the model to the writer and explains it as follows.....

"We will assume that the medium through which the radio waves pass has such characteristics that the velocity of propagation for a vertically polarized wave differs slightly from the velocity of the propa-gation for a horizontally polarized wave. It is not necessary for the present purpose to try to explain the reason for this difference in velocity. We may assume that the reason for it is the electro-static or magnetic earth-effect or a retarding effect due to the closeness of the earth. Whatever the cause may be we may assume that such a difference of velocity exists and the mechanical model has been constructed so as to reproduce such conditions. The weights on both sides are tied together with rubber bands. Wave motion in the horizontal or vertical planes can thus be studied independently and these two wave motions may be adjusted for different velocities. A wave started in the vertical plane maintains itself vertically and a wave started horizontally maintains itself horizontally-(See Fig. 7.). "If, however, a wave is started in a plane 45 degrees between the V. and H. it is found that the wave motion proceeding therefrom assumes the shape of a spirial. (See photo of model.) The straight-line oscillation of the first weight is passed along as an eliptical motion which gradually (as it passes successive weights) widens into a circle. Then this circle narrows down again (as it passes still more weights) to an elipse and finally a straight line at right angles to the original line of oscillation. (See Fig. 7.) This is exactly in accordance with the theory. The point where the wave has shifted its plane of polarization 90 degrees, is the point where the faster of the two waves is half a wavelength ahead of the slower wave. From this point on the wave proceeds, repeating this peculiar spiral motion. The fact that the twisting of the waves is due to different velocities in the two planes of polarization can also be demonstrated by this model. For this purpose rubber bands are added to the counterweights. The effect of this is to change the velocity of propogation in the vertical plane whereas the velocity in the horizontal plane has not been effected because only the vertical motion is transmitted to the counterweights by the suspension yokes. The system can thus be adjusted so that the velocities in the horizontal and the vertical planes are exactly equal. After this has been done it is found that the tendency to spiral motion disappears and the wave remains strictly in the plane in which it has started.

While this mechanical experiment does not bring out any facts that were not known



EXPLORING ANTENNAS. THE CIRCUIT FOR THE LATEST TYPE IS SHOWN IN FIG. 5

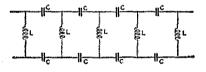
from the classical theory of wave motion it helps us to visualize the main phenomena in the radio wave propogation which we are trying to explain. The phenomenon of constantly shifting plane of polarization which we discovered experimentally in the tests between Schenectady and Long Island can thus easily be explained. This conception of the wave motion is also a help in explaining the phenomena of fading. There is much experimental evidence that fading is a phenomenon of wave interference. In other words the fading is due to the fact that the radio waves arrive at a certain point through two paths. The waves will sometimes add to each other and sometimes neutralize each other (more or less completely). If we keep in mind the observations on the mechanical model to the effect that the waves in two planes can be traced through separately and distinctly we may

conclude that the two paths of the radio wave which produce fading are not necessarily two separate physical paths but may be the two paths in the horizontal and the vertical plane of polarization. It is not hereby suggested that his mechanical equivalent is sufficient to explain the fading in actual radio transmission. It is offered for whatever it may be worth as a help to interpret the many observations in actual radio transmission which are being accumulated."

#### The Practical Effect

There are some things in radio that need explantation but which do not have such explanation at present. Dr. Alexanderson suggests that the irregularities of radio compasses (especially at sunset and sunrise), the failure to obtain a proper line of direction on an airplane which is sending with a trailing antenna and flying at a direction other than straight to or from the compass, the *failure* of these *seeming* errors of direction to show up when receiving with a Beverage wire—that all these things can be recognized as being the characteristics of waves partially polarized in a horizontal sense.

"The observation that the wave seems to come straight down from above (compass






THE CONNECTIONS OF THE MULTIPLE-TUNED ANTENNA SHOWN IN THE PHOTOGRAPH C C C Condensers coupling the different sections. L L Tuning coils for adjusting the sections to operate in phase.

Note that the system acts as if it consisted of a number of T antennas end to end, each one having an inverted T counterpoise. The end section in this case is of L form, though it may be of T form. The cur-rents in all downleads are in phase and practically equal although energy is fed to only one.


can be rotated about usual vertical axis without effect on signal) suggested an explanation that wave components radiated directly upward had been reflected down by the Kennelly-Heaviside layer. This explanation seems however less likely in view of the other facts to be considered. Putting all these facts together it seems now that the old observation on the long wave, the airplane and our recent work on the horizontal loop can all be explained as a characteristic behavior of the horizontally polarized In all three cases the wave appears wave. to come in from unexpected directions but actually it does not. When in the third case there is no direction indication, and the wave appears to come in from above this is also an illusion.



SPECIAL LOOP FOR SENDING HORIZONTALLY POLARIZED WAVES The construction is shown in Fig. 4. The double downleads neutralize each other. leaving only the top to radiate. Current rush around this top in one direc-tion and then in the reverse, producing a circular "drag" on the ether. Directly under the center of the loop (where Dr. Alexanderson is standing) there is no effect on the exploring antenna. The masis are of wood and the supporting ropes of tarred hemp to pre-vent distortions as far as possible. vent distortions as far as possible.

The question is: what really does happen? This is a problem on which the experiment with the mechanical model can throw some We must for this purpose return to light. the idea that the radio wave is a mechanical wave motion in the elastic medium ("ether"). In the model the weights represent the mass and the rubber bands the elasticity of this medium and the vertical as well as horizontally polarized wave can easily be reproduced, but when we are to imitate a wave motion over the surface of the earth, we must also in some way imitate the Presence of the earth... The earth is a conductor and therefore the elastic strains represented by the rubber bands cannot exist in the earth. Displacement currents in the electrical medium can, on the other hand, induce con-duction currents in the earth. These currents are electrons in motion which can be represented by weights which are not tied together by rubber bands in the horizontal plane, whereas they are electrically asso-ciated with the electric medium above. To imitate this condition, additional weights may be hung from the weights W W by vertical rubber bands so that they are elastically associated by the wave medium but are not connected to each other. If now a horizontally polarized wave is sent through this system it is found that the wave motion is propogated to the vertically suspended weights producing elastic strains in the vertical rubber bands. We must now remember that the elastic strains represent E.M.Fs. and these strains so produced are of the same character as if they were a part of a vertically propogated wave motion. Actually no such wave motion exists and these strains are only the electromotive forces which produce currents in the ground!! A receiving loop set broadside to

the advancing wave will not collect energy but the ground currents produced by the wave will put energy into the loop. The wave will put energy into the loop. test for horizontally polarized transmission near the earth then becomes the ability to receive with a loop set broadside to the advancing wave—at right angles to the direction of the station. If this theory is correct the effect should disappear at some distance above earth and the horizontally polarized wave should show a line of direction if observed-for instance-from an



A MULTIPLE TUNED ANTENNA FOR SHORT WAVES The connections are shown in Fig. 7. This type of antenna is also referred to as the "infinite velocity type" since the energy fed to one downlead appears in the same phase in all the other downleads. Note the condensers and inductance coils which are shown also in enclose photograph in another photograph.

airplane. Using short waves the necessary distance from the earth can be gotten with apparatus as simple as a 60-foot wooden telegraph pole and this sort of test has been made at Schenectady. The results seem to confirm the suggestion just made. It is hoped that it will be possible to make airplane tests.

#### Concerning Long Waves

"Direct observation of horizontal polarization at long waves could be made only at great heights but indirect observations through the effect of ground currents can be made by ordinary direction finders at any wavelength. If this theory is correct it means that the irregularities of direction finder indications recorded on long waves



THE FIELD SET IN ACTION Dr. Alexanderson is standing at the right. The loop is being maneuvered by Norman Snyder. The half-frozen person illustrates the way a Hartford citizen feels in up-state New York, Spring weather. Photo courtesy Mr. Rockwell.

can be explained by the presence of horizontally polarized wave components."

#### The Various Velocities

Some of my readers will doubtless be troubled by the suggestion that there are several speeds of travel for radio waves. We have become used to thinking of a fixed speed of 300,000,000 meters per second-or more correctly 299,820,000 meters per second. We know, however, that there are such effects as reduced wave velocities on wires, as is seen in the familiar Beverage wire where the advancing wave is able to build up the energy in the wire for only a certain distance and then gets ahead of the "wired wave" so that a longer wire is of no further use and a great increase in the wire length will actually result in a decreased signal. The reverse thing happens in the Alexanderson "Multiple-Tuned Antenna", such as shown in one of our photographs and also in Figure 8. Here the energy is fed into one of the downleads yet the currents in all the downleads are in phase if proper adjustment is made. Another way of looking at this is that an electrical wave motion has been sent through the system instantly so that it is at all downleads at once.

In this way one can see that the speed of waves in free space is one thing, while their speed when associated with a conductor is another thing entirely. This makes it seem quite plausible that horizontal and vertical polarization may produce different wave-speeds since they are not associated with the earth in the same degree.

# Of, By and For the Beginner By J. T. McCormick\*

**HIS** article is meant for beginners and is written by a beginner. Old Timers who need a good laugh are

 welcome. Come on in!
 The writer (the beginner of the first part)
 has had poor luck in securing advice from goodness knows! The difficulty lies in their not getting the beginner's point of view. Beginner's problems simply are not prob-

lems to the old timer—and there you are! I recently began to "get out" with my first little "peep peep" station. I believe that an account of my experience in "getting on the air" will prove rather helpful to the fellow who is just a jump or two behind me.

My first crystal set worked "right off the bat" but my first transmitter has, er-taken some of the conceit out of me. Be-fore receiving my license, I knew every-thing-yes, everything! I had built a neat little outfit, transmitter and receiver combined, somewhat as it appears in the photographs, but not quite! Changes have been made.

#### **Trouble Begins**

The original transmitting hookup was a master-oscillator power-amplifier affair, using a 96-volt storage B-battery for power supply. 201-A tubes were used. I fondly hoped to neutralize this thing on forty meters! I suppose it could have been done by using enough shielding, time and, possibly, separate batteries for each tube. I did not have sufficient patience, however. Neutralization not being entirely necessary, it remained unneutralized.

My license finally arrived and I set out to "knock 'em dead" with low power. I had no meters and so was using the usual flashlight bulb to indicate resonance in the antenna circuit. I had no difficulty in tun-ing the plate circuit of the power amplifier to resonance with the master oscillator. A flashlight bulb shunted across the antenna pick-up coil did the trick. When I tried to tune the antenna to resonance, however, I ran into difficulties. I did not have enough antenna current to light the bulb. I had forgotten the radiation resistance!


I finally conceived the idea of placing the bulb in the tuned plate circuit of the power The bulb, by the way should be amplifier. inserted in the lead going from the variable condenser to the plate of the tube. If it is placd in the other condenser lead, the current is too great and it will burn out. When the antenna circuit was then tuned more or bulb went out. resonance  $\mathbf{the}$ logg to

\* 9BHR, 1221 Monroe St., Topeka, Kans.

Simple! The bulb was then short-circuited by means of a switch provided for that pur-pose. Fine! I now knew, at least, that I

was radiating some energy. Next, I wanted to know what my sta-tion sounded like on the air. I tuned my receiver to forty meters. There was nothing but a "swish" to indicate that my transmitter was oscillating. I had expected this. however. The transmitter oscillations being comparatively strong, the receiver was drawn into unison with the transmitter. I next tune the receiver to twenty meters. Ye gads! the wave was afflicted with St. Vitus dance! I loosened the antenna coupling. Much better! I loosened it still more.

I next made a discovery. I listened on eighty meters and found that the wave seemed much steadier than when I listened on twenty. A little thought solved this mystery. For every change in frequency made by the transmitter its second harmonic goes through a change of frequency twice as great. When I listen on twenty meters I was listening to the second harmonic of my transmitter and things sounded twice as bad as they really were. When listening on eighty meters I was listening to the



# TOP VIEW SHOWING THE VARIOUS SWITCHES REFERRED TO IN THE DIAGRAM

main wave of the transmitter with the second harmonic of my receiver. All this sounds as if I had been holding the key down for hours. Not so. I believe that a fellow ought to have some sort of an idea as to what he is trying to find out before he starts to test. If I do not hear what I want to hear within a minute or two, it is time to "shut 'er off" and think it over again.

I next tried working the key. Another problem! My note had a terrible "tweet" By "tweet" I mean that the wave "skidded" every time I pressed the key, so that I heard only the dots and the beginning of the dashes or else heard only the tail end of the dashes-depending upon how I tuned the receiver. I knew, in a general manner, the cause of this, but try, as I might, I could not eliminate that "tweet". It seemed that the tube impedance began to change the instant the plate current started to flow and continued to change for a considerable fraction of a second. While the tube impedance was changing, the frequency was also changing. I did not try to "work" anybody. No one could have read such a note -though lots of folks never seem to think of that.

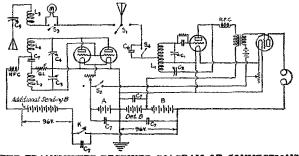
#### A Simpler Set

I suppose I should have "stuck to my bush", but I did not. I decided to work with something simpler and so discarded the whole master oscillator scheme.

I had been using a C-battery in the old hookup and continued to use it in the new one.

Grief and more grief! The same old "tweet" persisted. Moreover, I now had no means of tuning my antenna to reso-nance. I decided to light up that antenna "ammeter" or go broke. I went to the nearest radio store and spent thirty dollars for another 96-volt storage B-battery and two dollars for a Bradleyohm to serve as a grid leak.

My "ammeter" lit! Glory be! The variable leak eliminated the "tweet". When the leak was properly adjusted, my note be-gan to "toot", as it should, instead of "tweeting". If you do not understand what I am trying to say about "tweeting" and "toot-



#### THE TRANSMITTER-RECEIVER DIAGRAM OF CONNECTIONS

- Tuning condenser for receiver secondary.
- C2 Feedback or regeneration condenser of receiver.
- C3 and 4 transmitter primary tuning condensers. These really should be the two halves of a double condenser.
- halves of a double condenser.
  C5 Antenna-tuning condenser of the transmitter.
  C1. C2, C3, C4 and C5 are all receiving-type condensers with plates of a shape to give an approximate straight-line of setting against frequency. Their capacity is about 250 micromicrofarads each, though that can be changed to suit one's personal notions as to proper tuner ranges.
  L1 Receiving tuner coil—in this case having 16 turns on a 3-inch diameter with a filament tap at the 13th turn and an antenna tap at the 12th turn. Other coils can be used for other wavelength ranges.

- nument tap at the 1stn turn and an antenna tap at the 1stn turn. Other constants can be used for other wavelength ranges.
  1.2 The split sending helix, best described by the photos.
  1.3 The antenna helix, 5 turns of No. 14 cotton-enameled wire.
  S1 and S2 The two blades of the send-receive switch, which may be seen on the top of the cabinet in the photographs. The blade marked S1 transfers the antenna while the blade marked S2 cuts off the receiving filaments whenever the switch include the cut in a start of the switch in the photographs. is on the sending side. Antenna-lamp shorting-switch, to be seen on the top of the set in the photographs.
- 83 84
- Switch to short out small fixed condenser in series with the antenna. Opening or closing this switch shifts the antenna tune and avoids difficulty in making the receiver oscillate. This switch can be seen on the cabinet near the receiving coil.

The condenser C6 may have a capacity of 250 micromicrofarads (.00025 microfarads) or thereabout.

All the other small fixed condensers marked C7 may have any capacity above 300 micromicrofarads (.0003 microfarads).

-Key. C Conventional R. F. chokes of 1" diameter with single-layer winding of finest RFC wire available—no bigger than No. 30, Variable gridleak—a fixed one may be used.

GL

I chose the series-feed balanced Colpitts circuit popularized by Hoffman of the Burgess Laboratories and used in the set which was built for the Wilkins north-pole expedition. This hookup was simple and would use all three of the variable condensers which were already mounted in my outfit. I did not use a grid leak, however. ing", listen to the crystal control stations-they "toot".

I was now nearer than ever before to having a real station, but was still far from the The wave was swinging much worse goal. than had been the case when using the master-oscillator power-amplifier arrangement. I loosened the coupling until it looked

actually foolish. The swinging was improved by this, but not nearly enough. My next act was to give the neighboring BCLs a treat. I went out and guyed my aerial and counterpoise at short intervals with cotton string. (If you laugh, it shows that you don't know anything about "forty meters", so there!)

I tested again. Eureka! The wave was not entirely steady, but was good enough to try. Now to work someone! Anyone! I was really not very confident of the result. An interval of two months or so had elapsed by this time since receiving my license. Little things-such as continuous failurehave a way of undermining a fellow's faith.

I spent the remainder of the afternoon and evening trying to "raise" I called CQ somebody. I answered (properly); other fellows' CQ's, but without response. It was finally time to go to work (I work at night) and failure was still mine. (No sleep that day, of course.)

All night long, while at work, I pondered over the I remember problem. what the old-timers have told us so often-that the amount of antenna current is no indication of how well we are getting out. I had noticed, while adjusting the set, that oscillation did not seem to be very strong at the high frequency end of the forty meter band.

I had supposed this to be due to the peculiarities of the choke coil-or some such thing. I now viewed the matter in a dif-ferent light. "Perhaps," I thought, "oscil-lation is just as strong at this end of the band as at the other, but the antenna current is less because of increased radiation resistance P

The following day I tuned the set as near to the short wave end of the forty meter band as I dared. It was necessary to couple the antenna coil closely in order to find resonance, afterward loosening the coupling until the wave was sufficiently steady.


Success at Last!

9CFN was on the air. I called him with as much outward confidence as if I was in the habit of working the antipodes daily, but I had an inward conviction that my signals were having a struggle to cross the county line. I threw the switch to the receiving side—expecting nothing.

I want to tell you, fellows, that the sound of my own call letters zipping through my phones was the sweetest music I had ever heard in my life! I shall never forget it dur-ing the rest of my days. The music in Heaven will doubtless prove to be a distinct disappointment to me, provided, of course, that

Habit kept my pencil going, but my thoughts danced about in chaotic ectasy. (I am getting poetic, but dang it! I have to express myself, don't I?) 9CFN had finished and was waiting for my answer. I grasped the key. Something was wrong! It had turned into a "bug" key! I sent a string of dots at about sixty per. Per-haps I was nervous. I tried using both hands. This only made it twice as bad.

Horrors! I could not answer him! wept and overturned my chair in excitement. My wife came running-convinced that lightning had struck the shack at last! She found me leaning weakly against the



FRONT VIEW OF THE TRANSMITTER-RECEIVER From left to right the controls are, the two primary-tuning condensers of the transmitter, the antenna-tuning condenser of the transmitter, the rheostats of the sending and receiving sets respectively, and finally the receiver tuning and regeneration condensers.

wall, gasping for breath. I grinned an idiotic grin. "Gosh! Mom", I sputtered, "I worked a fellow!"


Sure, go ahead and laugh, but see what

happens when you work your first station. I was working too near to the edge of the forty meter band to be absolutely sure that I really was inside of it. Therefore, I went out and added a few feet of wire to my antenna for the purpose of increasing the radiation resistance in the middle of the band. I intend to stick right there—in the middle of the band until I know my "stuff" better.

After working a few stations, I made another discovery. I found, while testing for "swinging", that a goodly portion of the unsteadiness was caused by my wife walk-ing under the electric light fixtures. Experiment showed that the signal disappeared completely when the fixture was actually touched with the hand. This was true of any fixture in the house-and I lived in an apartment house! I solved the difficulty by es-tablishing a local "ground" for the lighting eircuit by grounding it through a condenser taken from a Ford Coil. This is as good as an actual ground so far as radio frequencies

are concerned and it will not blow your fuses if a plug happens to get turned around.

I worked more stations. By the time I had worked an "8", nearly a thousand miles distant, I was growing more and more proud of my outfit and more and more ashamed of my operating ability. Learning the code and the Q signals does not make an operator. My station has been "off the air" for some



THE SET ROLLED OVER FORWARD SHOWING THE GENERAL CONSTRUCTION

time. At present, I am just listening to the other fellows while I try to learn something about good operating-practice. Try to learn something about operating while you learn the code, fellows, it will save you time and embarrassment.

#### The Transmitter-Receiver Combination

My outfit, taken as a whole, probably will not appeal to many of you. It contains some ideas, though, that are worth passing along. The most outstanding feature is the 'toppanel" idea.

I had never liked cabinet sets. Parts are usually too crowded and many things which should be accessible are far from being so. Bread-board sets have the disadvantage of being hard to keep clean—variable condensers especially. The "top-panel" arrangement solves these

difficulties. Condensers are under cover, out of the dust, an there is no danger of their adjustment being spoiled by accidentally striking the rotor plates. The top panel provides a place to anchor your variable condensers when setting them back from the front panel—and they should be set back. Merely grounding the rotor plates is not sufficient on the short waves. Condensers should be set back and provided with an extension shaft made of some insulating material. I use celluloid knitting needles. (They call 'em "amber".). These needles are sufficiently flexible to take care of any The metal dials shown slight misalignment. are not grounded. They are allowed to "float free"

Coils, tubes and sockets are out in the open where you can get to them. Necessary controls, such as switches, grid leaks etc., are accessible and yet are not on the front panel where they would cause body capacity effects.

The bulk of the wiring is out of the way beneath the panel so that the set is easily kept dusted by means of a soft paint brush which is kept on hand for that purpose.

All parts are held high above the table and are fastened to the rubber panel—a good dielectric. Rubber panels are O. K. if care is taken to so locate the set that the sun never shines directly upon it.

Square wooden end pieces and wooden strips to re-enforce the panel edges form all the "cabinet" that is necessary.

The combination of both transmitter and receiver in one unit may be considered to be a poor idea by some, but I like it. My old short-wave receiver being a makeshift affair, it was necessary that I build a new receiver when I built my transmitter. By combining the two, I saved time and expense. No matter what kind of transmitter I eventually keep for regular use, this outfit will always serve for emergency use. Since it operates from the same batteries as the receiver, it is always ready.

One of the little "kinks" in the set is the use of glass eye-cups to support the inductances. These cups may be purchased at the corner drug store. They are fastened to the panel by means of three brass machine screws placed in a circle about the base of the cup. The receiving inductance merely rests in the hollow of the cup, four leads being carried to four binding posts on the panel. A plug-in arrangement would be handier. The primary transmitting inductance is lashed to its cup with cotton thread. The secondary (antenna coil) supported by the primary, being held in place by rubber bands.

This secondary coil is wound with number 14 cotton-enamel wire over six celluloid strips. (Larger wire would be better.) The primary is wound with copper ribbon taken from a Ford magneto. The construction has been previously described in QST. The same copper ribbon, slightly twisted, is used for flexible leads. It is also used for all the wiring in the radio frequency circuits of the transmitter.

Most of the parts used came from the "junk box." Two of the dials came from a "defunct" super-heterodyne; three from a neutrodyne. That is how the transmitter happens to be equipped with vernier dials. Straight-frequency-line condenser are, of course, unnecessary in a transmitter, but this type happened to fit best into the mounting scheme. A great deal of cheap apparatus has been used. Cheap parts are sometimes good, but it is always good policy to "work them over" because they are usually carelessly assembled.

The diagram shows the manner in which the same batteries are used for both transmitting and receiving. Placing the key in the position shown eliminates much unnecessary switching. In fact, no switches at all are needed if a separate antenna is used for receiving—although you may find the clicking of the key in the 'phones too annoying.

Two switches are necessary if the same antenna is used for both transmission and reception. These two switches are shown separately in the diagram for the sake of simplicity, but are in practice. combined in the form of a D.P.D.T. switch. S2 prevents the receiver from howling when S1 is thrown to the transmitting side.

The filament current is left turned on in the transmitter at all times to keep the set from being off-wave when first starting transmission. When it is desired to have both transmitter and receiver operating simultaneously for testing, the switch is thrown to the transmitting side and S2 is short circuited by means of a spring filing clip, such as is used in office work.

Please take note of the switch which shunts the flashlight bulb in the antenna circuit. Even if the resistance of this bulb was constant, we would not want it in the circuit. The resistance, as you know, increases as the filament heats and this, alone, will put a serious "tweet" in the note.

The conductive coupling used in the receiver is undesirable if you are bothered with local interference. Capacitive coupling can, of course, be used without adding additional coils, but I find that its use either gives diminished signal strength or else cuts down the tuning range of a given coildepending upon the amount of capacity used. Loose inductive coupling is probably the best. In case you wish to use the conductive type, remember that a little goes a long way. One fourth of one turn is more than ample on forty meters; one turn is more than enough for eighty, etc.

I have but one antenna, a forty-meter affair (more horizontal than vertical). which is used for all wavelengths in receiving. This means that thirty turns of primary are necessary for broadcast reception—which is unsatisfactory, even then. A push-pull amplifier is plugged in in place of the 'phones and a loud speaker added when the need for music is felt.

The two binding posts at the right on the front panel are used for attaching the key instead of using a jack. A jack sometimes provides an uncertain contact. In the key circuit, the loose connection is not instantly discernable, as is the case with a 'phone jack. The 'phone jack, by the way, would be better located if placed farther to the left. The 'phone cord is eternally in my way when copying.

Battery leads should be cabled. A closed loop, formed by these leads, can absorb a lot of energy. If the A negative lead goes to a rheostat, carry the A positive right along with it and right past the rheostat. Long battery leads sometimes cause howling on the shorter wavelengths. The remedy is to shunt all leads with fixed condensers at the set.

Any conclusions that I may make should not be taken too seriously. They should be taken for what they are—the conclusions of a newcomer in the transmitting game.

I believe that a beginner should start with low battery-power, not because that happens to be what I am doing, but for real reasons. Such an outfit may be harder to get into action, but that only means that the beginner will learn things *now* which will have to be learned sooner or later, anyway.

A beginner starting with a lot of power and a raw AC note is going to spoil the fun for somebody. The power will provide plenty of key-clicks to annoy the BCLs and the rotten note is going to keep some other fellow from working DX or building his message total. We are green, fellows, and we may even get off of our legal wavelengths and interfere with some other service. That means trouble for everyone.

I think that the majority of the old-timers are glad to have us come into the game. Let us do everything possible to help them keep that attitude. We are going to be old timers ourselves some day.



METER ADJUSTS HIS FIVER UNTIL HE GETS THE BEST BURN

Strays S

When old Fred Schnell left Hartford we thought that the call, 1MO, would leave us too. Not so. Miss Dorothy Menk, formerly Fred's "secretary," and now Heavy Man to Handy, is a full-fledged ham operator, and she was tickled pink when the supervisor gave her 1MO as a station call.

# High Adventure in the Northland

### This Summer's Arctic Expeditions Depend on Short-Wave Amateurs For Their Contact With Civilization

BOUT the most interesting thing in short-wave radio this summer is the several Arctic expeditions racing to be the first to visit the Pole by air and the first to explore the vast unknown area which lies between Alaska and the Pole. Chief among these are the Detroit Arctic (Wilkins) Expedition, the Byrd Expedition, and the Amundsen-Ellsworth Expedition.


It takes so long between the time a story is written for a monthly magazine and the time it reaches the reader that it is almost hopeless to present an interesting account of developments, but there are things about the radio activities of these expeditions which are of the highest interest to us, so we shall try.

The Wilkins party has continued to have its share of thrills. Their overland party, with Waskey as radio operator, finally reached Point Barrow on April 26th after a heart-breaking trek of 600 miles, which took them seven weeks. Believe us, Bob Waskey will know he has been someplace when he gets home! The party ran short of grub and had to shoot some of their dogs, either because they could not feed them or, one report had it, because they had to eat the dogs for food. Finally they succeeded in killing enough game to revive both men and dogs (the dogs that were still alive, we mean) and pushed on. The gas-engine generator for the permanent set at Barrow (ex-NRRL) however was abandoned 160 miles out of Barrow, and a special fast party is being sent out from Barrow to retrieve it. Then there will be real communication down to the States, and something we can all listen for.

something we can all listen for. During the overland party's seven-weeks mush, Waskey was in communication almost every night with Mason, back in Fairbanks, using the little battery-operated set which Mason had built, on a portable aerial. This set has two 201-A tubes, supplied by Burgess batteries. It is certainly wonderful the way those batteries lasted, particularly in the temperature of 35 below. The marvel is not that Waskey occasionally failed to get thru but that his set did so well over a length of time much greater than planned on. Meanwhile Wilkins has been freighting

Meanwhile Wilkins has been freighting gasoline and supplies between Fairbanks and Barrow in the small Fokker, carrying the Hanson-built radio set. On his third trip the radio went out after three hours and nothing more was heard of Wilkins for two weeks, while an anxious world wondered about his fate. We learn that he burnt out his wind-driven generator and so was unable to communicate. He arrived at Barrow safely but that night the tent hangar burned down, damaging the propeller of the plane so badly that two weeks were require to repair it with the limited facilities available. When the overland party was known to be approaching, a fast sledge was sent out to get Waskey and his set and bring them into Barrow in advance of the main party, and it was through Waskey and his little set that the world first learned that Wilkins was safe!

At this writing the big 3-engined Fokker is ready to shove off from Fairbanks, and then Mason will move to Barrow too, contact thereafter being from the main station at Barrow either to Fairbanks and thence



THE AIRPLANE TRANSMITTER built by Malcolm P. Hanson for the Detroit Arctic Expedition. It has a power of 50 watts, is crystal controlled, and weighs but 7 lbs. complete with tube and crystal.

by cable, or, if conditions permit, direct with U. S. amateurs, particularly 9EK-9XH. For his communication with Waskey, Mason has been using the Burgess-built portable set described in our columns, and this set probably will be installed on the big Fokker when it leaves Fairbanks.

Mr. Malcolm P. Hanson, ex-9XM, has kindly supplied us with a description of the airplane set he built for the smaller Fokker, and which on the first two round-trips to Barrows provided constant contact with Fairbanks, 560 miles air-line. This is a 50-watt crystal-controlled set, operating on

46 and 61 meters (6518 and 4915 Kc). - A wind-driven generator supplies 10 volts for the filament of a UV-203-A and 400 volts for the plate. Low voltage must be used be-cause of the limitation placed by the crystal, but a heavy plate current may be drawn and an output of 30 to 35 watts is obtained. A hand-driven gear arrangement with a speed ratio of 50-to-1 is also provided for emergency driving of the same generator in the event of a forced landing and engine failure. However, it is all one man can do to supply the power for a 50-watter for one minute with this arrangement, and so for such emergency communication a UX-210 7.5-watter with a 50-watt base is carried. The set is keyed in the C-battery line of the grid cir-cuit, and is inductively coupled through pancake inductances to the aerial circuit. When operating on the ground, on an aerial suspended from the wing-tip, an aerial condenser is used and the coupling is adjustable; in flight, however, the coupling is tightened and no condenser is used, the aerial being tuned by adjusting the length of the trail-ing-wire antenna. The antenna ammeter is located in the hollow center of the an-tenna reel. This set is 9%" high, 7%" wide,  $6\frac{1}{2}$ " deep, and weighs but seven pounds with tube and crystal. The complete installation, with generator, emergency hand-gear and three spare antenna weights, weighs 58 pounds. Many very nifty constructional features are embodied in the set, which we regret space does not permit us to describe in more detail. We understand that Mr. Hanson has supplied an exact duplicate of this set, except that the shorter wave is 43 meters, (6973 Kc.) for the big Fokker plane of the Byrd Expedition as well.

The Byrd Expedition at this writing has just arrived at King's Bay, Spitzbergen, and unloaded its airplane. KEGK, the "Chantier", base ship of the expedition, continues to dump fine signals into the States. The receiver on the "Chantier" is one of the new Grebe short-wavers but the transmitter again is the work of Mr. Hanson, who is making quite a reputation for himself as the designer of short-wave apparatus for exploring parties. Mr. Hanson accompanied KEGK across the Atlantic, making final adjustments and tests of the equipment, and has now returned. KEGK has two 250watters supplied with 500-cycle juice. On the 40-meter band the set uses a tuned-grid tuned-plate circuit after the fashion of KFUH, with the tubes in parallel, but for 20 and 13 meters it uses a radio-frequency push-pull ("back-to-back") circuit with floating filaments. The main ship's antenna is used, operating at harmonics, against a variable single-wire counterpoise.

In addition to the airplane set for the Fokker which Hanson built, the expedition also has a combined transmitter and receiver donated by Robert D. Russell of Wellesley, Mass., which will be used either on the smaller plane, a Curtiss "Oriole", or for the advanced base or for lifeboat use.

Many stations have worked KEGK. mostly on the 37.5-meter wave. Our description of the equipment is taken from a 300word message Mr. Hanson sent to the Editor via 1AMD, Providence, as KEGK approached the shores of England.

#### **KEGK Schedules**

Now that the "Chantier" has reached Spitzbergen, regular operation is being undertaken on the shorter waves. The location of a powerful set at a respectable distance, anxious to communicate with this country, gives us short-wave amateurs an ideal opportunity to try some of the shorter waves. Several rather scrambled sets of advices have reached us from the "Chantier" but from which it sems that KEGK will now pursue daily the following schedule of short-wave operation in addition to all previously-announced schedules. Experimental schedule daily on 12 meters (25000 Kc.) at 1720 G.M.T. or 12:20 p.m. ES.T. Experimental schedules daily on 20 meters (15,000 Kc.) at 2020, 2220 and 0020 G.M.T., or 3:20 p.m., 5:20 p.m. and 7:20 p.m., E.S.T. In these 12-and 20-meter schedules, KEGK will call "CQ Test" for five minutes, then listen for five minutes, so on alternating for a half hour on each schedule. From 0220 G.M.T. on (from 9:20 p.m. E.S.T., on) KEGK will be on 25.7 meters (11,670 Kc.), presumably for regular traffic work. We have received no advices, however, of the abandonment of the normal wave of 37.5 meters (8000 Kc.). News bulletins for "The New York Times" are to be broadcast daily. League members receiving such messages are requested to wire the "Times" to that effect, whereupon if the message has not already been received from other sources the paper will be glad to arrange for its transmission to them at their expense.

Meanwhile the Amundsen expedition is ready at King's Bay to receive its dirigible, the "Norge", in which it is planned to fly across the Pole and the unexplored area to Pt. Barrow, Alaska. Unfortunately the "Norge" carries no short-wave radio, as far as we have been advised. Instead she is equipped for various commercial wavelengths which we seem to remember as fitting between 600 and 1600 meters. This is too bad, as such waves probably will prove useless during the time when they may be most needed. "The New York Times" is greately interested in this expedition and has taken out a license for a station at Pt. Barrows, chiefly in this connection. The call is KDZ and the station is licensed for 21.4, 42.08, 74.77 and 149.2 meters (14,000, 7125, 4010 and 2010 Kc.). We understand that at this writing a correspondent and an operator are mushing to Barrow to operate this station, still being some two weeks out.

It looks like it's going to be a great summer for the folks on the top of the earth, and we may expect to get in on it. As usual, please report any contact or interception to Headquarters, so that we may keep the story up to date.

-K, B. W.

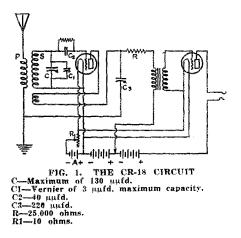
QST

### The Grebe CR-18

THE latest addition to the short wave family is the set manufactured by Grebe and called the CR-18. It is an addition we have been looking forward to and expecting for some time.

A glance at the photographs and the circuit will show you that the "18" is an old friend of ours; plug-in coils, throttle condenser, regeneration control, variable primary coupling, spacewound coils, low capacity grid condenser and correspondingly high grid leak resistance, a detector and a stage of audio amplification. In place of the usual R.F. choke in the primary of the amplifying transformer a 25,000 ohm "grid leak" resistance is used.

The secondary tuning condenser C has a maximum capacity of 130-µµfd. It is shunted by a vernier condenser consisting of a single plate widely separated from another single rotor plate. The maximum capacity of the vernier condenser is about



3-µµfd. The throttle condenser as well as the tuning condenser is of straight frequency line type, the Grebe condensers being quite small with correspondingly restricted fields. The grid condenser has a capacity of 40-µµfd. and is shunted by a 7-megohm leak. The tube slides into oscillation smoothly with a barely perceptible "plop." The regeneration control is remarkably smooth and free from dead spots.

The coils are of the Hammarlund spacewound type using No. 16 S.C.C. magnet wire, space wound on a transparent dielectric. The turns are spaced ten to the inch. Secondary and tickler coils are mounted on the same plug-in block fitted with G-R plugs. The primary coupling coil has eight turns. The coil is hinged so that the coupling can be varied. With the five coils available the tuning range is from 8.5 meters (35,000 K. C.) to 216 meters (1,380 K.C.).

By means of the very small vernier condenser quite accurate tuning can be accom-




FIG. 2. THE RECEIVER WITH ALL COILS Note that the coils are plugged in way up in the air, and that the lid of the cabinet does not have to be opened to accomplish this.

plished with the minimum amount of contortion. We wish that the tickler coil had been made much smaller and that the antenna coupling coil had been placed at the same end of the secondary as the tickler.

The receiver operates entirely satisfactorily and the workmanship is of the usual Grebe excellence.

-J. M. C.

Strays \$

Speaking of that low power transmitter, a nice form of plate supply with rectifiers can be obtained by using a Kenotron rectifier tube operating from a step-up transformer. The model 216 is available through the American Sales Company for \$1.85. At this price one can afford to use this tube in a B-battery eliminator, as a rectifier for low power sets and even paralleled for higher power operation. Single tubes will safely handle up to 600 volts at 50 or 60 milliamperes.

### QST

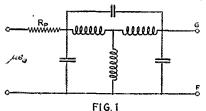
# Amplifier Ins and Outs

## By C. T. Burke\*

N designing an amplifier, two things are to be considered; what goes in. and what it is desired to have come out. Barring set noises, no more can get out than went Lots that goes in does not come out. in. This is frequently a blessing. We have heard amplifiers that almost completely eliminated the saxophone from an orchestra. This was distort on, but the effect was most pleasant.

The broadcast listener, being a glutton for punishment, usually wants to hear the music just as it is produced at the studio, saxophone and all. That is, he is after "quality" (the term applies to the produc-tion, not the entertainment.) The amateur on the other hand is intcrested only in noise. Quality requires even production of all frequencies. In telegraph work, the received signal is at a single frequency. A transformer intended for this purpose only, should amplify only a narrow band of fregencies, so that interfering noises at other frequencies are cut out. A recent QST article dealt with this type of transformer.<sup>1</sup>

An audio transformer may be reduced to the filter circuit of Fig. 1 which is a band The inductances are the coil pass filter. and leakage inductances. The capacities are coil capacities, tube capacities across the primary and secondary, and any condensers that may be added. By properly proportioning the constants of this circuit, a band as wide or as narrow as desired may be passed. This is not as easy as it looks,




FILTER CIRCUIT EQUIVALENT TO AUDIO TRANSFORMER By proportioning the constants a band of desired width may be passed.

however, as the constants are not generally independently variable, and changing one in the direction you want to go usually sends all the others the opposite way. For broadcast work the band should extend roughly from 100 to 5000 cycles. For tele-

graph work, it should be from 800 to 1200 cycles approximately.

With the transformer design established, the characteristic may be changed a good deal by external tuning. This is generally ruinous to broadcast quality, but may be helpful in telegraphic work. This is discussed at greater length in the latter portion of this article. The problem of "quality," by which is

meant the accurate and faithful reproduc-




Transformer A. The familiar General Electric "dis-tortion transformer," designed for 500-cycle spark re-ception or other signals giving a 1000-cycle tone. Also known as UV-712.

tion of the matter sent into the air at the broadcasting station, is three-fold; em-bracing tubes. transformers, and loudspeakers. As each phase of the subject is worthy of individual consideration only the second, that of transformers, will be considered here. The other two should not be forgotten, however, for the amplifier cannot be much better than its poorest element. Perfect transformers will not compensate for improperly biased, overloaded tubes or a squawky loudspeaker.

As magazines are printed, not broadcast, it is necessary to compare transformers on paper. The means of doing this is to re-produce the "amplification curve." The data for this curve is obtained by measuring the amplification at a number of frequencies. A curve is plotted of amplification against frequency, and as the principal source of transformer distortion is unequal amplification of different frequencies, a study of this curve shows even more defi-nitely than the ear could, just what is the relative rating of two amplifiers. It is not necessary to have the curve a straight horizontal line, which would indicate the perfect amplifier. A variation of twenty-five

<sup>\*</sup> Engineer, General Radio Company, Cambridge, Mass. 1. Page 29, April, 1926.

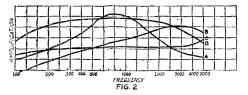
percent would not be perceptible to the average ear. The frequencies above five thousand may be lost without serious loss of quality. The curve should remain high for frequencies at least as low as one hun-



Transformer B. General Radio Type 231. The transformer used to obtain the "B" curves was actually of another make but had properties similar to the one shown.

dred cycles. Probably the most interesting part of the curve is that between one hundred and five hundred cycles. Most of the older transformers failed to amplify in this range, and its full amplificatio is essential to natural sounding music. In order to study this part of the curve, which is crowded at the lower end, a special method of plotting the curves has been resorted to. Instead of making the distance along the frequency scale proportional to frequency, it has been made proportional to the logarithm of the frequency. The effect is similar to that obtained with the "straight line frequency" condensers now so popular. The lower end of the curve is opened up, spread over more space.

Just how much transformers have improved during the last few years is apparent from the curves of Figure 2, which



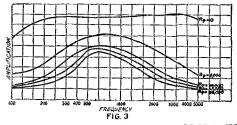
CURVES OF REPRESENTATIVE TRANSFORMERS UNDER NORMAL CONDITIONS

A and B are older types. A being deliberately designed to produce an 800 cycle peak. Peaks similar to those of A and B are sometimes produced unintentially by an inferior design.

show the characteristics of four transformers of different vintages. Transformers A and B are of the older type, designed before the period of development of quality reproduction. No's. C and D are both "new

era" transformers. The difference between the new and the old is very noticeable. A has a marked peak at about eight hundred cycles. This frequency would be amplified to a much greater extent than those above and below, resulting in bad distortion.<sup>2</sup> B lets through practically nothing under one hundred cycles and has but half its maximum amplification at four hundred cycles. Many frequencies that go into this amplifier do not come out. The result of this type of distortion, the loss of the low frequencies, is to give music a harsh mechanical sound. The transformers of curves C and D are a vast improvement over these earlformers making their appearance during the past year. The deviation of the maximum and minimum from the average amplification over this range is so slight as to be barely noticeable to the ordinary ear.

An interesting and important fact is discovered when the turns ratio of these four



THE EFFECT OF VARYING THE PLATE IM-PEDANCE OF THE PLATE WORKING INTO TRANSFORMER A. WHICH HAS A LOW PRIMARY IMPEDANCE

When the plate impedance equals that of the ordinary receiving tube (12,000 to 15,000 ohms) the curve is very peaked.

transformers is considered. A had 8.5:1, B 3:1, C 2:1, D 6:1. Note that the 8.5:1 transformer has a lower amplification than the 6.1 over practically the entire frequency range, and at both ends passes below even the 2:1. Another interesting point is that the 3:1 transformer distorts to a much greater extent than the 6:1, despite the popular idea that low ratio transformers necessarily have better characteristics than those of high ratio.

It was not entirely without reason that high ratio transformers have been viewed with some suspicion. Notice again the curve of the 8:1 transformer. This is typieal of the older style high ratio transformers. The loss of the high frequencies is easy to understand. The coil capacity acts as a by-pass for these frequencies, shortcircuting them to the ground. The loss of the low notes is due to the fact that the

2. Or else in good distortion-depending on the viewpoint. This transformer was originally produced for reception from 500-cycle spark sets. Such sets produce a 1000-cycle tone, practically in the peak of the transformer.—Tech. Ed. primary turns were kept low in order to get a high turns ratio with a small coil. The result of this practice may be explained with the assistance of the curves of Figs. 3 and 4.

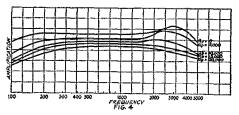
In the audio amplifier, the transformer primary is connected in series with the plate impedance of the tube, which is about 15,000 ohms for the common types of re-ceiving tubes. A considerable portion of the voltage supplied by the signal is used up in this impedance. The portion of the voltage left across the transformer primary depends upon the relation of transformer impedance to the total impedance of trans-former and tube. Thus if the tube impedance is 15,000 ohms and the transformer impedance 30,000, two-thirds of the voltage will be impressed across the transformer primary. It will now be seen why a high ratio transformer sometimes gives less amplification than one of low ratio. Suppose a 5:1 transformer had 150,000 ohms impedance at a certain frequency. Another transformer with an 8:1 ratio has but 15,000 ohms impedance in the primary. Both are used with a 15,000-ohm tube, with 10 volts available. The 5:1 transformer will have 150,000/165,000 of 10 volts or 9.3 volts across the primary. Assuming no losses the secondary voltage would be 47 volts. Only 15,000/30,000 or 5 volts will be



Transformers C. and D.—Modern "flat curve" trans-former used in making the C and D curves. C is general Radio Type 285L, having a turn ratio of 2:1 which D is type 285. having a turn ratio of 6:1.

impressed across the primary of the 8:1 transformer, with a secondary voltage of 40.

As the transformer impedance varies with frequency, while the tube impedance remains constant, the input to the transformer varies over the frequency range. This, of course results in distortion (unequal output of different frequencies). Distortion due to this cause can be reduced by means of a high primary impedance. The input to the transformer cannot be greater at any frequency than the tube voltage. If at the lowest frequency it is intended to amplify, the transformer impedance is three times the tube impedance, the input will not



THE EFFECT OF PATE IMPEDANCE ON THE OPERATION OF TRANSFORMER, D WHICH HAS HIGH PRIMARY IMPEDANCE The curves of Fig. 3 and 5 show the importance of making measurements with a resistance in series with the transformer purpose. the transformer primary. Other false impression may be conveyed. Otherwise an entirely

less at any frequency than 75% the tube voltage, that is, not more than 25% difference in amplification of different frequencies can occur. On the other hand, if the transformer has but half the tube impedance at this frequency, the difference will be 65%.

The curves of Figure 3 were taken on transformer A, using different values of plate resistance. If the plate resistance could be reduced to zero, even this trans-former would give little distortion. The curve becomes more and more peaked as the value of Rp is increased, and the amplification per stage is greatly lessened. In Figure 4 is shown a similar group of curves for transformer D. This is a transformer of high primary impedance, 155,000 ohms at 1,000 cycles as compared to 15,000 for A. It will be seen that while the curve is better for the lower plate resistances the difference is much less marked than in the case of A. The advantage of a tube of low impedance is obvious. That is one of the advantages of the new R.C.A. tubes. We have shown the essential requirement

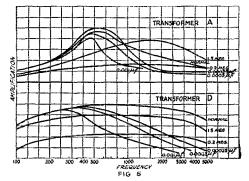
of equal amplification of all frequencies to be a high and nearly equal impedance of all frequencies. This is accomplished by the use of many turns of wire, with a large core of high permeability steel, and by proper coil design, avoiding capacity that acts as a by-pass for high frequency. This re-guirement may be met in a transformer of high ratio as well as one of low.

So far we have been dealing with the oblem of the manufacturers. They have problem of the manufacturers. met it with surprising success, as several of the new transformers show. It is up to the builder to make the best use of the

manufacturers' efforts and not spoil the result by touches of his own.

Many radio builders think it an advantage to shunt their transformers with condensers or grid leaks. While this practice sometimes helps to improve quality with the old type transformers, with a transformer of good design it generally ruins quality.

A condenser across the primary of the first audio transformer is usually advisable, and may be as large as .005 microfarads without affecting the faithfulness of reproduction. Devices across the secondary are particularly harmful. Fig. 5 shows the af-fect of several sizes of condensers and grid leaks across the secondary. The effect of the condensers on transformer A (shown in the upper half of the figure) is to make still more marked the peak in the central portion of the curve. The high frequencies are cut off with increasing effectiveness as the sizes of the condensers are increased. It is interesting to note that at some frequencies resonance effects carry the curves with shunting condensers above the normal curve." The use of grid leaks improves the quality with this poor transformer. With a leak of 1.5 megohms, a curve similar to B of Fig. 2 is obtained. This curve is poor but somewhat better than the normal one. When the shunting resistance is reduced to 200,000 ohms a very flat curve is obtained. but the 8:1 transformer gives less amplification than a 2:1. The effect of shunting condensers across



A GROUP OF CURVES SHOWING THE EFFECT OF SHUNTING VARIOUS DEVICES ACROSS THE TRANSFORMER SECONDARY The upper group was taken with transformer A, the lower on transformer D. Note that the distor-tion transformer can be made to give a flatter curve with lesser amplification but that the same devices public to the transformer D council the surve to ha applied to the transformer D caused the curve to be-come both lower and more peaked.

the secondary of transformer D is similar to that observed in A. The amplification of high frequencies is greatly reduced, with

3. This is helpful when the transformer is used in radio telegraphy. The .00025 condenser produces a noticeable improvement for this service. C. T. B.

the point at which the curve falls coming farther toward the low frequencies as the condenser size is increased. The improve-ment in quality gained by shunting the secondary with a resistance is not so marked as with the badly peaked transformer. A great loss of volume is caused by this practice. With the 200,000-ohm resistance across the secondary the amplification is cut approximately in half, with no great improvement in quality.

The radio set can be made to reproduce music as faithfully as the average phonograph, or even more so. If this is to be accomplished the whole amplifying and reproducing system must be laid out with this purpose in view. Good transformers must be used, in the way the manufacturers intended them to be used. Tubes must be properly biased, and not overloaded, and finally, all other precautions are in vain unless a good reproducer is used.

# Central Division, 3rd Annual Indiana State Convention. July, 30-31, 1926

T South Bend, Indiana, under the aus-pices of Old Timers Radio Club, this will be held. Take notice ye Hams of Indiana and neighboring States ye are cordially invited to attend this third A.R.R.L. Conclave to be holden in Ye Hotel LaSalle. Special hotel rates of \$1.50 to \$2.50 have been offered by ye management.

Ye Committee desires to say it is planning a real hamfest full of A.R.R.L. spirit as it was and is. Sight-seeing tours, swim at nearby lake including a "feed" and good meetings are all a part of the program.

Send in your reservation to A. R. Kahn, 9-CCL, Convention Secretary, 1069 Riverside Drive, South Bend, Indiana.



## QST

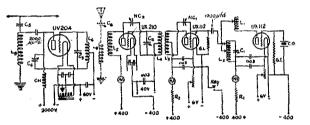
# A Multi-Stage Crystal-Controlled Transmitter

By John M. Wells\* and E. D. Tillyer\*\*

The authors explain the construction and adjustment of a crystal controlled transmitter in which a thick crystal is used to control a low-power tube. Amplification is carried on through two low power stages operating on harmonics of the crystal oscillator. Such a transmitter gets around a lot of difficulties which may be experienced when using a relatively thin crystal, and amplifier stages operating at the crystal frequency.—Asst. Tech. Ed.

UCH has been said and written lately on the subject of crystal controlled transmitters. It might not be amiss, however, to review briefly the distinct advantages of this form of transmission before going into details of the transmitter herein described.

In the first place when using crystal con-



UIG. 1. THE THREE-STAGE POWER-AMPLIFIER CRYSTAL-CONTROLLED CIRCUIT

R1, R2 12,000 ohm Lavite units.

RZ 12,000 onn Lavie units. Piezo-electric crystal. About 320 meters for operation in 80-meter band; 160 meters for 40-meter operation. Using 2nd harmonics throughout. 200 turns No. 24 D.C.C. wire on form 23/4 inches in diameter. Coil tapped at 5 C.O. 1.1

- places. 1.2 13 turns No. 18 bare wire on form 3 inches in diameter, spaced 12 turns per inch.
- and tapped in the center and also 3 turns from one end. 8 turns No. 26 D.S.C. wire wound over exact center of L4, Empire cloth insula-tion between. A tap is taken off at the center. 1.3

8 turns No. 18 hare wire on 3 inch form, spaced 12 turns per inch with a tap at 1.4 center.

3 turns No. 26 D.S.C. wire wound over exact center of L6, Empire insulation. L5 and tapped in center. 7 turns No. 16 bare wire 3 inch form, spaced 6 turns to the inch and tapped in

1.6 center.

- L8, L9 Antenna inductance for antenna you use. C1 G-R 500-µµfd.
- C1 C2
- ditto 250-µµfd. Cardwell 450-µµfd. transmitting condenser. C3
- Small antenna coupling condenser for Hertzian antenna. C5
- C6
- C5 Small antenna coupling condenser, maximum of 100-µµfd.
  C6 Antenna series condenser, maximum of 100-µµfd.
  NC2 Pyrex tube and brass rod condenser. Must stand oscillating voltage.
  C4 Neutralizing condenser, maximum capacity around 70-µµfd. Use a G-R midget C4 vernier immersed in automobile oil.
- CH
- Radio frequency choke for parallel feed. Varies with crystal. Usually around ¼ megohm.
- About 1 megohm.

trol, the emitted frequency remains absolutely constant when the circuit is properly set up, irrespective of any changes in the antenna or tube circuits. The note in the receiver stays the same pitch, assuming of course, that the receiver stays constant. This means that the signals will be much more readable than is usually the case with the present day short-wave amateur transmitter.

In the second place, the use of crystal control is very helpful in obtaining a splen-

did note.' It is common for an amateur to find that, on short waves, his note becomes very rough and hard to read in spite of the fact that a direct current generator is being used, or a source of well rectified and filtered A. C. is on hand. Such has been the case at 1CAK. Using filtered motor generators the note has been reported as being anything from "fair A. C." to "raw A. C." at the receiving end. With the advent of crystal control the note has always been reported as "pure D. C." In fact many amateurs have asked if storage battery plate supply was being Since crystal used. control has been used at this station there has been no change in the previous plate supply.


The answer to this phenomenon is probably found in the fact that the cause of most poor notes on short waves is not necessarily

ICAK, 1ZD, 1XAX of Southbridge, Mass.

<sup>\*\*</sup> Research Laboratory, American Optical Company, Southbridge, Mass.

<sup>1</sup> Anyone who has heard NKF, 4BY, 2WC, 1AXA, 4FM, 4BK, 4XE as well as 1CAK will testify to the beautifulness of the crystal controlled note,-Asst. Tech. Ed.

in the poor plate supply but is due to changes in frequency in the transmitter. These changes take place for a number of reasons. Vibration of the building and the apparatus plays an important part. Any changes in the plate voltage tend to create variations in frequency. Probably irregular heating of the tube filaments by alternating current supply has an effect upon the constancy of the frequency. The use of crystal control Another trouble experienced by a great many transmitter builders is that it is difficult to control a large tube with a small master oscillator. In the case of a crystalcontrolled transmitter this can be done if the circuits are designed and set up with care. As will be shown later the transmitter used here is controlled by a 7½-watt oscillator which feeds a 250-watt power-amplifier with normal plate voltage but somewhat



QST

#### FIG. 2. CRYSTAL TUBE AT LEFT, 1st POWER AMPLIFIER STAGE IN CENTER AND SECOND AMPLIFIER AT RIGHT

obviates these effects. With crystal control and a moderately good source of plate supply, the note will be pure.

There are several difficulties encountered when one constructs a crystal controlled transmitter. Some of these have been eliminated in the present set. First of all it is difficult to obtain satisfactory crystals for transmission purposes. They are expensive to buy and if one attempts to cut and grind them the work is difficult and the certainty of good crystals is not sure.<sup>2</sup> When one comes to crystals which oscillate in the 40-and 80-meter bands the problem becomes worse. Also at these frequencies the trouble of breakage becomes important. The trouble with thin crystals can be eliminated by the use of relatively thick ones even though the set is operated in

though the set is operated in the 80-40-and even 20-meter bands. For 40-and 20-meter work crystals oscillating around 160 meters are used, and for 80-meter transmission crystals having a wavelength near 320 meters are employed. As a matter of fact crystals oscillating around 320 meters or 240

meters can be used to work in the 40meter band with slightly reduced outputs. Using a 320-meter crystal the writer has put 300 watts into a 250-watt tube on 40 meters. increased plate current in the oscillator tube.

Due to the fact that each power-amplifier tube (except the last one) is tuned to a harmonic of the preceding tube self-oscillation troubles are eliminated to a large extent. This makes the set unusually stable for a power-amplifier type of transmitter.

Contrary to expectations it was found to be quite simple to shift from one waveband to another. it merely being necessary

С

ł

5

0

e

to change the crystal and returne the circuits with the condensers. If content with slightly reduced output on 40 meters, the 320-meter crystal can be left in place and the shift from one band to another becomes even simpler. The only real difficulty in tuning is in the original set-up and proper adjustment of inductance and neutralizing condensers, which remain fixed (except in the last stage) when once properly tuned.

#### The Various Circuits

In order to set up a transmitter of this type there is only one way to proceed in order to get quick results. Take each tube circuit separately before starting to build the next one. Make the crystal oscillator work before you build any of the amplifiers,



FIG. 3. FRONT VIEW OF SET SHOWN IN FIG 2. NOTE THAT ALL IMPORTANT CIRCUITS HAVE METERS

> and after the C. O. is perking add a stage of amplification; after this is working put on another stage and so on. The photographs, diagrams and diagram explanations should be sufficient to give the constructional details. The complete circuit is shown in Fig. 1. The crystal oscillator is a UX-112 with 400-volt generator supplying plate voltage through a 12,000 ohm resistance. The second tube is also a UX-112

<sup>2</sup> In addition it is understood that quartz as found in the U. S. is not suitable for piezo-electric crystals. Most of the crystals we know of have been extracted from quartz coming from Brazil or Madagascar. The U. S. quartz is usually too full of flaws, cracks, bubbles, phantoms and twins.—Asst. Tech. Ed.

with the same plate voltage. The third tube uses a UX-210 with 400 volts direct to the plate. These three tubes are shown in Fig. 2. These three tubes in the circuit shown make a very excellent low-power crystal-con-trolled transmitter—one that anyone can afford to build. The unit comprising the circuit this far described should be the start of almost any kind of crystal-controlled transmitter. Any additional stages of amplification one desires can be added to this original unit. As a low power set this unit makes an excellent 'breaking into crystal transmission' layout. A 50-watter can be added later on, and can be substituted for the 204 power amplifier to be described later The antenna is coupled to the inon. ductance L5, as shown in the dotted lines.

Going back to the circuit, the inductance L1 may have to be tuned with a variable shunt condenser in some cases. The grid leak may have to be varied, also, with some crystals. The crystal holder consists of two parallel brass plates between which the crystal is placed. About one quarter of a millimeter spacing is left between the crystal and the top plate. The original crystal holder was mounted to hang from a hook, suspended by rubber bands, but later this was found to be unnecessary.

The inductance L2 is tuned by condenser C1 to a harmonic of the crystal. When working in the 80-meter band, using a 320meter crystal, this coil is tuned to 160 meters. For 40-meter transmission, with a 160-meter crystal, this coil is tuned to 80 meters. It can also be tuned to 80 meters when using a 240-meter crystal for 40-meter transmission. If a 320-meter crystal is used for 40-meter transmission we have found in practice that it is *much better* to use the following set-up: oscillator tube tuned to 320 meters, first amplifier tuned to 160 meters, second amplifier tuned to 80 meters and the final stage to 40 meters. As a crystal oscillator tube it was found that the UX-112 provided greater stability than 201-A when using full power.

The first amplifier also employs a UX-112 tube. For best results it has been found necessary to neutralize this tube in spite of the fact that only harmonics are being used. The grid leak value is not critical. Keying is done in the negative lead of the first amplifier. The fact that there is a high resistance in series with the plate of this tube makes keying relatively easy, and also helps to eliminate key clicks.

The second amplifier tube is a UX-210. The same 400-volt generator is used here with full voltage on the tube. The neutralizing condenser is a Pyrex tube with a brass rod inside and a copper sleeve outside. The condenser must stand considerable electrical strain. The inductance L4 is tuned by condenser C2 to some harmonic (usually the 2nd) of the preceding tube. When using the 250-watt power amplifier in the last stage the power from the UX-210 is fed to the big tube by means of induct-




FIG. 4. COMPLETE TRANSMITTER AT 1CAK. THE 204 POWER AMPLIFIER STAGE IS IN THE REAR OF THE CRYSTAL-OSCILLATOR POWER-AMPLIFIER PANEL

ance L5. The antenna may be coupled to L5 through C6 and L9 for operation directly from the UX-210 stage. The last stage is the most difficult to put into operation. Great care must be used in the proper placing of the coils and the neutralizing condenser adustment is also very important.<sup>3</sup> This condenser is subjected to very great strains. The one used here consists of a General Radio midget vernier condenser immersed in a sponge glass full of automobile engine oil. If content with outputs of about 125 watts, the 250-watt amplifier stage can be tuned to a harmonic of the UX-210 by means of condenser C3 and inductance L6. If this is done the adjustments are much less critical. For full power, however, the last stage must be tuned to the wavelength of the 210 tube. With care power inputs to the 250-watter have been as high as 600 watts.

It might be interesting to outline the adjustment of a transmitter of this type for 40meter operation when using a 160-meter crystal.<sup>4</sup> First make sure that the crystal tube is oscillating vigorously. This will be indicated by a sharp drop in plate current of this tube. Adjust L1 and the grid leak so that this drop will be as large as possible. Next tune the first amplifier to approximately 80 meters by means of condenser C1. Vary this condenser gradually until the plate current in this tube drops to a *minimum* with the condenser set to tune the coil to exactly half the wavelength of the crystal tube. This is with grid leak control of the grid bias.

Now tune the UX-210 circuit to approximately 40 meters by varying condenser C2. This condenser is also varied until the plate current in this tube is at a maximum with

4 See also QST for May, page 43.-Asst. Tech. Ed.

<sup>3</sup> We desire to point out again that complete shielding ( when not operating on harmonics) is very desirable. More complete neutralization cau be had, and the adjustments are much easier to make.—Asst. Tech. Ed.

the condenser set to tune this circuit to 40 meters, or the 4th harmonic of the crystal. The grid bias in this stage is obtained from a C-battery.

Tune the 204 circuit in the same manner as the UX-210 was tuned. In this case, however, the antenna circuit should also be tuned at the same time as its tuning has some




FIG. 5. A CORNER OF THE OPERATING ROOM AT ICAK. TRANSMITTER NOT SHOWN BUT IS AT EXTREME RIGHT ON TABLE

effect on the tuning of C3. After all of these adjustments have been made, return each of the circuits by means of C1, C2, C3 and C5, beginning with C1, to get maximum antenna current.

It must be understood that before any of the preceding tuning can be done, the neutralizing condensers must be adjusted and the correct location of the taps on coil L2 must be found. Once set, these controls do not have to be changed, with the possible exception of the neutralizing condenser C4 which is very critical.

This set is still in the experimental stage. It has not been operated very many times. During the few hours it has been on the air, however, very enthusiastic comments have been received from all amateurs worked. Two French stations have been worked on 40 meters. Their reports were "R7-R8, pure D. C. very steady". bz2AB has been worked and GVC was communicated with when he was 1.500 miles north of Ottawa. Numerous U. S. and Canadian amateurs have been worked also.

The time spent in building and adjusting a crystal controlled transmitter of this type will repay itself many many times over for there is a great satisfaction in knowing what your note will be like at the receiving end, and in knowing that if the signal is strong enough to copy at all, the receiving operator will have no trouble in reading you.

## The UX-874 Regulator Tube

E present herewith photograph of the UX-874 regulator tube which was described in detail in the "new tubes" story appearing on page 33 of our May issue. The photographs were not available at that time.

As can be seen the tube contains a reinforced tubular plate supported from the



glass stem by several wires. Attached to the lower rim of this plate is a sort of tiny frying pan which contains the chemical "getter" used to complete the exhaust, or perhaps some material which generates gas of a kind and amount suited to the requisite glow action of tube. In the samples that

have been examined this frying pan has its lid firmly fastened except at the lower edge which is open somewhat so that gases could escape into the tube. At any rate phosphorus is seemingly used for a "getter" since a momentary

phosphorus fire of tiny proportions occurred on the stem next the little pan when the glass of the tube was broken away. This accounts for the missing corner of the stem, which the little pinpoint of flame managed to erack off. Don't be alarmed, though-the fireworks were almost too small to be seen and probably would not happen in most tubes-besides which one isn't in the habit of breaking tubes into a powder keg.

Looking at the top view of the tube we can see the

central stem inside of which is the other electrode—a wire of small diameter. This wire is surrounded by an insulating sleeve of some such material as lavite but projects a quarter inch or more. Almost touching this projection is a wire from the plate, leaving only a small gap across which the glow discharge starts—shifting immediately to the plate and with increasing loads covering larger areas of the plate as described in the writeup previously referred to.

-R. S. K.Strays

3LD fell from the top of his 80 foot mast without even scratching himself. He says he was wearing his light fall coat.

### QST

# Experimenters' Section Report

**D** NROLLMENTS in this Section have been coming in steadily at a rate that has changed very little since the re-enrollment was begun. Our estimates as to the outlines which would be in greatest demand were wrong but all have been taken care of now—the first time in the history of the Section.

#### **Outline Changes**

The outlines that have been sent are meant to be changed. The only reason for the existence of the Experimenters' Section is to exchange ideas between the members. If no ideas come in there will be none to exchange — we do not generate much experimental information at 1711 Park street, since we have neither the time nor the equipment. Therefore, by all means, begin at once to give us your ideas as to useful changes in the "outlines." It will also be very useful to tell us what you are doing or planning to do on your particular subjects. Only if we are kept constantly in touch with your work can we be of the most use to this section.

#### Correspondence


One of the main reasons for the existence of a "Section" is to provide contact between the men enrolled in the same problem. For this reason we have issued lists of the members, classified by problems. In the past these lists were great 14-page affairs that included all men and all problems. This has been dropped in favor of a separate list for each problem, so as to make more frequent revision possible. By all means get into correspondence with the other men on your problem. If the list has not reached you, ask for it.

#### Laboratory Tests

The outlines that have been sent have tried to avoid suggesting laboratory methods in much detail, since we feel that it will be better to let each man devise his own methods and apparatus. Naturally we are willing to pass on any additional information that we may have or can get. It will also be helpful to write to the other men on the same problem—but most of all it will help to keep the Section constantly advised of anything that you may have found out. It is not necessary to wait until the job is altogether done and a finished engineering report made. Frequently it is a needless piece of labor to do that. Almost always the result will be to let the information die of old age.

## Radio Surveys - Problem G-12

The weather—the barometer—the moon the sun — any number of things are likely to have an effect on radio transmission. To study them takes time and patience, system and organization. Recording the received signals is only a very small part of the whole job. For that reason the men enrolled in this problem will be put in touch



#### 2XAG-THE HIGH-POWER WGY.

The wooden "grind organ" at the front right controls the tuning, couplings etc. The main thing to be noted here is the mere size of the set and the fact that it is almost completely insulated with treated maple wood.

with such organized tests as the "April Tests" of the General Electric Company. In general we will take part in someone else's tests because A.R.R.L. Headquarters is not equipped to handle the big job of analyzing thousands of records of reception.

Several other tests are now being planned by the General Electric and others. The "G-12" men will be notified as soon as possible.


# South Schenectady and the April Tests

THROUGH the courtesy of Mr. W. T. Meenam of the Publicity Department of the General Electric Co. there follows a description of the radio test plant from which the April tests were sent for the A.R.R.L. observers. A portion of this material is from publicity releases, a portion from interviews with Mr. Meenam and the operating staff at South Schenectady, while that part relating to the 32-meter station was written for QST by one of the men at that building.

#### The Plant as a Whole

Reference to page 41 of our April issue will show that tests were sent at the same time at 15, 26.4, 32.79, 51.9 and 65.16 meters wavelength with powers from .6 to 10 kilowatt. If one happens to prefer larger numbers this corresponds to 20,000; 11,370; 9,150; 5775 and 4600 kilocycles. To carry on these transmissions at the same time calls for quite a radio plant, but South Schenectady not only did that, but in addition carried on high-power broadcasting at 380 and 1560 meters wavelength. By this time one begins to get sor · idea of the size and complexity of the test plant which occupies a 54-acre plot about 2 miles southwest of Schenectady at a place that seems to be called indifferently "South Schenectady" or "Mariaville."


On the plot is a main building  $60 \times 100$ feet and a variety of small frame buildings housing various transmitters. The main building contains the power equipment, in-



#### BY WAY OF CONTRAST

This is the crystal-controlled 7.5 wait master-oscillator which actuates and stabilizes the big 50-kilowatt 2XAG set. The operator holds the crystal and mounting. Just to his left ( the reader's right) is the 50-watt stage following the master stage. Both normally work inside the copper-lined boxes, the panels of the two stages being of brass and connected to the box lining.

cluding the plate supply rectifiers and filters, also the big modulator which supplies *modulated* plate power to stations in the smaller buildings, so that these stations do not need either a modulator or an amplifier when telephony is to be used — the same matter can be sent on all wavelengths at once. At the same time it is possible to put



#### THE TUNING BOX AT THE LOWER END OF THE 2XAF ANTENNA

Note the two-wire R. F. line feeding this tuning box. The antenna goes upward from the box as shown in the diagram of Fig. 1.

the modulator out of commission and to send C.W. from the various transmitters. A few of the short-wave sets also have separate plate supply so that they can send CW, while most of the stations are being modulated. When telephony is being used it is usually sent down via an underground line which begins at the WGY studio on the G.E. grounds, or at some of the usual outside pickup points.

#### **Plate and Filament Supply**

There are three rectifiers, each being able to supply 150 K.W. at 15,000 volts. In addition there are generators operating at 2,500. 4,000 and 12,000 volts for the plate circuits of the various smaller tubes as well as the modulating tubes. Filament current is generated at 33 volts by a 300-ampere and a 1000-ampere generator, each constructed so as to reduce the commutator and slot ripples.

#### The "Superpower WGY"-2XAG

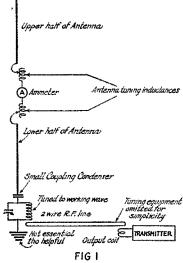
In the main building is the 50-kilowatt 379.5 meter (790.05 K.C.) transmitter which on certain days each week takes the place of the lower-powered (though still large) station WGY which is at the Schenectady plant. This set is shown in one of the photographs. The antenna slants to the top of one of the 300-foot towers.

#### The 1560-Meter Set-2XAH

2XAH resembles the Superpower WGY in all ways except that the output is 40 K.W., that the R.F. amplifiers are of the push-pull type and that the antenna is a larger affair. This antenna is unusual and must be described, as it cannot be seen in the general photograph. It looks like a single turn loop 300 feet high, hung between two of the big towers. (See Fig. 2). Actually the downleads of the "loop" terminate in tuning houses and things are so adjusted that the two downleads operate in phase—i. e., the antenna is of the 2downlead multiple-tuned variety. The power is fed into the system by means of a 2-wire R.F. transmission line which runs from the main building to one of the tuning houses, a distance of several hundred feet.

#### The 109-65.5-Meter Station — 2XK

With 2XK we arrive at the stations that were concerned in our tests. The antenna of 2XK is a peculiar triple-T affair which can be understood from the photograph if the ropes and wires do not look too nearly alike when the cut is printed. A counterpoise is used here for the first time — the longer-wave stations working against ground. The general nature of the set at 2XK is very much like that of 2XAF, hence no details are given. At this point it is well to say that 2XK and all stations from this point on are licensed to work at a



#### THE ANTENNA SYSTEM AT 2XAF

To shift the wavelength it is necessary to re-adjust both the helices at the center of the antenna, retune the circuit at the base and finally retune the set in the station. Needless to say 2XAF does not QSY at request. The system can be modified to permit easy tuning from the station. Such a scheme will be described in QST.

variety of wavelengths. They shift waves frequently, also changing antennas, power and circuits. For that reason the description given here fits the April tests—but is quite likely wrong at this moment.

#### 2XAC - The 50-Meter Station

Unlike most of the other stations, 2XAC was on a wavelength of 51.9 meters (5775 K.C.) and was operatted self-oscillating in-

stead of crystal-controlled, partly because this wavelength was not to be used a great deal, partly because the time before the tests



#### "WATCH CASE" CONDENSER USED IN THE 2XAH INSTALLATION

2XAH INSTALLATION The name is not a joke but refers to the way in which the metal discs are sprung into their rimsjust as a watch-crystal snaps into the watch case. In the great condenser just back of the operator six treated maple upright rods hold the metal discs, odd ones being held by rods 1, 3 and 5, even ones by rods 2, 4 and 6. This type of condenser is used in almost all the tuned circuits at South Schenectady.

was short. Little is to be said that was not stated in the April schedule—the wavelength was approximately the same and since the plate supply was independent this station sent CW, using the hand key. The wavelength was shifted slightly during the test.

#### 2XAF — The 32.79-Meter Station


Concerning 2XAF little will be said here —the complete description comes a bit later. This station has operated at various wavelnegth was the same and approximately lengths in the 30-40 meter region, or if one prefers, in the 7500-10000 K.C. region.

#### 2XAD - 26.4 Meters


Of 2XAD not a great deal is known at this writing. This wavelength did not come down to Hartford during the tests (as far as the writer knows) and that leaves little to say except that in general this station resembles 2XAF, though the power is considerably lower.


#### 2XAW — 15 Meters

It was an open question whether we should pay the most attention to 2XAW or



THE TRIPLE-T ANTENNA AT 2XK Ropes from the three 80-foot masts are stretched toward a central point, the last 40 feet or so of each rope being replaced by a wire. These three wires meet at the center and are connected. From the center of each wire a downlead is dropped and these join **a** short way above the station roof.





#### TWO VIEWS OF THE 109-65.5 METER TRANSMITTER, 2XK.

From left to right we have the crystal controlledmaster oscillator, then several stages of screened R. F. stages (some of which are push-pull), then the big final 'stages which operate at high voltage and are therefore surrounded by a fence to prevent accidents. Note the characteristic "watch case" condensers in the large stages, also the neatness secured by dropping all filament and plate supply leads into the wiring gutter below the floor level. 2XAF in this story. Finally the decision was made in favor of 2XAF because it operates near an amateur band, and because it is crystal-controlled. 2XAW is selfexcited, using one of the familiar push-pull oscillators and feeding a vertical antenna which is hung from a rope stretched from one of the 300 foot towers. This antenna




PLATE-SUPPLY RECTIFIERS OPERATING AT 15,000 VOLTS

In each of the three units the filter chokes and transformers stand on the floor, the filter condensers stand on the top of the frame. The kenotrons are at the front of the frames in two sets of three for each frame. The lower trio is at the level of the man's hands, the upper trio a bit above his head. They are rather hard to make out in the picture. At the right front is one of the flament supply machines.

seems to be operating in the same fashion as the one at 2XAF with the difference that the antenna is large enough so that it works at a harmonic.


Having run through the series of stations 'e can now return to 2XAF, the station that most nearly meets the conditions of amateur transmission. It will be described by one of the men associated with the station.—R. S. K.

### Station 2XAF

#### By K. B. Austin \*

T HE original transmitter at 2XAF was put into operation early in the summer of 1925. It was one of the master oscillator-power amplifier type operating on a wavelength of 40.5 meters and with a power output of approximately one kilowatt. During August, 1925, the transmitter was modified by adding a crystal oscillator and amplifier chain but still retained the same output as before. The wavelength, 41.9 meters, was obtained by taking the fifth harmonic of a 1432 K. C. crystal and amplifying that harmonic through a chain of neutralized push-pull amplifiers until the desired output was obtained. In February, 1926, the power output was increased to between 10 and 20 killowatts by the addi-

\* Radio Department, General Electric Co., Schenectady, N. Y. tion of a neutralized push-pull amplifier using two UV-207 (20-Kilowatt) water-coosed tubes. Recently the wave was changed to 32.79 meters using a system




TUNING EQUIPMENT OF THE 32.79 METER 2XAF ANTENNA LOWERED FOR ADJUSTMENT The helix frames and the central insulator of the meter-frame are of "mycalex." a material recently put into extensive use at South Schemectady for H. F. in-sulation where ordinary materials fail.

of obtaining the desired harmonic from a crystal that would be very suitable for amateur use. Following is a description of the transmitter.

The crystal oscillator tube is an SA-14 or high mu UX-210. The tank circuit' of this tube is tuned to the fundamental of the crystal or 2287.5 K. C. The next tube is also an SA-14 and is capacity-coupled to the tank of the crystal oscillator. The tank of the second tube is tuned the second har-monic or double the crystal frequency. The second harmonic is accentuated by using a higher bias than normal on the grid of the The tube in which the harmonic is taken. third tube in the crystal control amplifier is a UV-211". It is also capacity coupled to the preceding tank and its tank is tuned

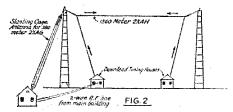
1. Meaning the tuned circuit connected to the plate of the tube.—Tech. Editor. 2. The previous tubes in the series are "7-½ watt" tubes. This one is a "low mu" 50-watt tube very similar to the 203A. The next pair of tubes is of the  $\frac{14}{4}$  K. W. size while the last pair (UV207) is of 20 K. W. output rating.

to the second harmonic of the preceding stage or the fourth harmonic of the crystal oscillator. The output of this tube is the desired frequency, 9150 K. C. or 32.79 meters and is great enough to swing the grids of UV-204-A's which are connected in push-pull and neutralized. These in turn excite two watercooled UV-207's which are also



THE SOUTH SCHENECTADY EXPERIMENTAL RADIO STATIONS

Ignoring the small tower in the background, the two 300-foot towers farthest from the reader support Two 300-foot towers farthest from the reader support the 1560-meter antenna the tuning houses for which can be seen between the towers. The present super-power WGY antenna is of the T-type, and is aus-pended between two of the 300-foot towers, one of which also supports one end of the 1560-meter antenna. Near this tower is the main building containing the power plant, also the sets feeding the two antennas just mentioned. This is the largest building in the picture. Coming from this toward the reader we find the 2XAD station house almost at the center of the triangle of towers. From this a road slants forward to the right, terminating at the 2XAW station-house next which is a row of 5 poles carrying a system of horizontal loops used in connection with 2XAC at wavelengths from 40-100 meters. Going to the left rear of the picture we find 2KK with its triple T antenna supported by three white masts. Directly in front of that are the small building and black mast of 2XAF which is described in detail in the text.



# THE MULTIPLE-TUNED ANTENNA FOR THE 1560-METER STATION


The drawing is not to scale but represents the ar-rangement. The arrows are to indicate that at a moment the currents in both leads go in the same direction, not opposite as would be the case for a loop. This system acts as two "L" antennas in parallel.

connected in push-pull and neutralized. Plate modulation utilizing four UV-207's is used on the last stage when telephony is wanted. Thus it is seen that for CW only seven tubes are required by this system to

obtain a crystal controlled output of 20 kilowatts and that only two neutralized stages are employed.



THE ANTENNA SYSTEM AT 2XAF The dark spot half w up the antenna is a split tuning coil with the antenna ammeter between—See Fig. 1. The ammeter is read by means of a surveyor's transit set out in the field-sometimes in 4 feet of snow.



CRYSTAL CONTROL OF THE 32.79 METER STATION 2XAF

A short time before the photo was taken there was being used a carefully shielded arrangement with some plain stages and some push-pull stages, all of which were neutralized. The much simpler device in the picture is now used. It is described in the text.

This is an ideal system for amateur use in that by the use of one 160-meter or one 80-meter crystal one can have a crystal controlled transmitter for use on 20, 40 and 80 meters with the minimum number of tubes and neutralized stages.

The antenna used at 2XAF is a halfwave vertical antenna, no ground or counterpoise being employed". The output of the trans-



INTERMEDIATE AND FINAL STAGES OF THE 2XAF TRANSMITTER Behind the "barndoor" panel is the UV-204-A stage. Tuning condenser control discs project thru the slots in the panel while meters are located far enough behind the size or control of the former to be a start of the size of the behind the circular openings to be safe from accidental contacts. At the left is the final stage with a pair of 20-K. W. UV-207 tubes in push-ball arrangement. Note that the water-cooling jackets of these tubes are mounted on springs to absorb vibrations which would cause a "burr" on the outgoing signal. Such sounds are often heard on these short-wave Schenectady stations but they are caused by audio fading after the signal leaves.

mitter is not coupled directly to the an-tenna but is carried over a transmission line about thirty feet long to a tuning house directly at the base of the antenna. A tank circuit is coupled to the end of the transmission line, the lower end of the antenna being coupled to one side of the tank by a

very small coupling condenser. 2XAF has been rebroadcasted very successfully on several occasions in Johannesburg, South Africa and also in England. It has been heard with loud speaker volume in New Zealand in broad daylight.

#### A.R.R.L. Work in the Tests

Of the letters sent out by the Radio Engineering Department of the General Electric Co. about 22% secured observers for the "April tests." This refers only to the

<sup>3.</sup> This is what we would call a Hertzian antenna working at its fundamental. The details are shown Photographic illustrations and Fig. 1.-in our Tech. Ed.

2000 letters sent to men whose names were suggested by the writer—that is to say, the Technical Editor of QST. This percentage is unusually good.

Needless to say the returns are not yet complete as this is being written on the 20th of April. Even after all reports have arrived there will be a huge amount of work ahead before any results can be announced. Only those who have taken part in such a job can understand fully what a terrifying amount of time is required to finish the job. Do not be too impatient for information ---very probably months will pass before the analysis is complete.

#### The Rest of Our Report

Because of the space consumed by the sta-tion description the rest of the "X" report must be dropped out this month. It will appear in the next issue.

The complete list of the stations at South Schenec-tady is as follows, the list being Thru the courtesy of Mr. Alan Rockwood we are able to present the complete list of the stations at

South Schenectady,

Station Call South Schene*tady	Wavelength assigned	Wavelength April 27
2XAD	10-50	26.00
2XAF	10-50	32.79*
2XAG (Super W	CV) 379.5	379.5*
2XAH	1000-400	1560*
2XAK	100-200	
2XAW	82-0	16
2XAZ	100-200	
2XH	50-150	
ZXK	50-150	65*
2 X O	10-50	****
t Schenectady		
2XI	Unlimited	
Broadcast serv	ice to Oakland,	Cal. 20.50
Propagation ex		53.00
* Broadcasting the	regular WGY pr	

### The West Gulf Division Hamfest

T HERE ain't no picture BUT — we got 'em told big boy, we got 'em told! Down here in this neck of the woods, where you ride all day before you can see your nearest neighbor, radio hams are not as prolific as they are in the more densely populated sections of the North and East populated sections of the North and East, and consequently such things as "hamfests" and Division Conventions cannot be had quite as often or quite as easily as elsewhere.

However, the germ of "get-together" has been silently leavening the radio mixture in and about Dallas for two years and spontaneous combustion took place and we blowed most of the roof off of The Hilton, one of Dallas' leading hotels, March 27th.

The Dallas Radio Club sponsored the idea and worked hard for two months to pull the first Amateur Hamfest ever held in the West Gulf Division. Lots of 5-watt bottles had their bases melted off while somebody was being told about the affair and being urged to come.

5NW held a three day argument with 5ZA and finally 5ZA told him he was catching the last train out to Dallas with the OW under one arm and the baby under the other. When 5ZA was introduced as coming a long way to attend a good thing, as being a winner of the Hoover Cup and as being persuaded by 5NW, he brought down the house.

Inspector McCabe gave examinations all day and got more enjoyment out of the blow-out than a half dozen others. The Dallas Radio Club certainly appreciate the courtesy extended by the fifth district in-spection department in arranging to have Inspector McCabe attend. While there was an arranged program, the meeting turned out to be more of a love feast than anything else and ham gossip thoroughly saturated the atmosphere between the splen-did talks of Division Manager Corlett, Assistant Division Manager Forest, Inspector McCabe and several others that lack of space prohibits mentioning.

It is to be realized that great distances had to be covered by a portion of the two hundred who attended. There were amateurs from Beeville and Corpus Christi, Tex.; Magnolia, Arkansas; Norman, Okla-homa; Roswell, New Mexico, and possibly one or two other distant points and practi-cally everybody that could get away from work or school within a hundred mile radius of Dallas. We were even favored with the presence of Senor R. A. Carranza, in charge of short wave communication in the Mexican Army.

5FC, operated by Whitaker and Lovelady, was represented by a glass-mouthed, silver-plated 40-meter transmitter of very excellent design. Part of the program was devoted to an explanation of transmitters in general by Mr. Lovelady. 5VF was represented also by a 40-meter silver-plated artistically arranged transmitter, which was also described by its owner, Mr. Hardy. There were so many more things crowded into the three or four hours following the banquet that they cannot be mentioned, but all served to make the meeting a success. A resolution was introduced and passed with great acclamation that Dallas make a bid for the National Convention next year. This resolution followed a very excellent talk by Z. E. Black, convention manager of the Dallas Chamber of Commerce.

The Dallas Radio Club thanks each and every one in attendance, individually, for the help and cooperation given.

The Hilton Hotel helped us very graciously and placed their every service at our disposal.

-"Rip" Bennett.

# The Taurenwerfer Beam

By Morris Taurenwerfer, Associate Editor

Editors Note: Readers of QST will recall with pleasure the interesting article by Mr. Tauren-werfer in the January 1925 issue of QST. Shortly after we staged this scoop Mr. Taurenwerfer left our organization (not at our request) to enter the Research Department of the Chinese Telephone Company. It is indeed a great pleasure to have him back with us as an Associate Editor of QST after his eight successful months in China, where several revolutionary things were unearthed.

 OUNTLESS hundreds of amateurs have written me for advice on transmitters. They assumed from the fact that I know a great deal about receiving circuits, I also must know the transmitting game equally as well. Frankly, my knowledge of amateur transmitters was extremely limited at the time I left here to go to China. While in China, however, I had a lot of time to investigate the mysteries of transmitters and transmitting circuits and, having an excellent basic knowledge of radio, it was but the work of a short while until I had mastered the transmitter. During the process of learning about transmitters I stumbled upon several new things, which other great minds, apparently, had overlooked. One of the first problems I tackled was

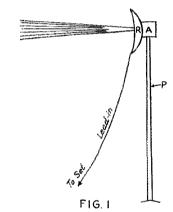
this business of beam transmission. Many people (notably Marconi, the R.C.A., Round and others) have gone at the problem in a perfectly normal and orthodox fashion. Not I. I do not do things in such fashion. I preferred to attack the beam transmitter from an entirely unlooked-at angle. And as is customary with me, I succeeded notoriously.

In the first place it is a well-established fact that the rays from an electric lamp or arc lamp when properly focussed in a parabolic reflector will be reflected into a beam of light which can be pointed in a particular direction.

Light will be transmitted in one direction only. Here is exactly what we want in a radio beam transmitter transmission in a particular direction; concentration of light energy.

Let us pause for a moment and see exactly what light is. There are two popular concepts of light. One, the emission theory, would cause us to believe that particles of the light-giving body actually travel out into space and are actually hurled from the light source to the receiver. To my mind this theory is absolutely and unmitigatedly the bunk. It is inconceivable to me that when I look at a Ford car particles of this car actually fly out at me. I take the Ford

as an example because if any substance is in a condition in which it might fly out at anyone, the Ford product is in that shape better than anything else. Going a step further, assuming that this theory is the correct one, if I looked at the Ford long enough, the particles would continue to fly off from said "car" until it was no longer



THE TAURENWERFER BEAM REFLECTOR AND TRANSMISSION POLE

where I first saw it but actually became a part of me. Admittedly impossible.

The other theory is called the undulatory theory. It assumes that the ether (which no one as ever seen, tasted, heard, measured or actually known of) is set into rapid and violent oscillation by the illuminating object (the sun is a shining example), and that said ether is filled with waves which travel from the light source to the observer. This is the logical light theory-the theory which I have accepted without reservation. I have gone a step further and have combined, in practice, the theories of light and wave propagation and have succeeded in establishing beam transmission from China to the United States when using a tube with a negative B-battery voltage of 8.61 volts.

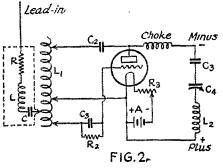
Turn to Fig. 1. A few words will expose my simple beam transmission system which

<sup>\*</sup> Radiotrician & Assoc. Member A.R.R.L. 1-M. Taurenwerfer, "Light and Darkness," S. Af-rican Radio News, Mar. 1899.

I have called, out of respect to a great engineer and research worker, "The Taurenwerfer Beam". An ordinary D.C. arc lamp (A) is attached to the top side of a 42-foot steel pole P. To the arc lamp (A) the reflector R is clamped. The pole is hollow and is mounted on a revolving platform so that it, the arc and the reflector can be rotated through one complete revolution. Through the hollow portion of the pole the The arc is a arc feeder wires are run. series affair operated in series with the commutator of a 2,125 R.P.M. 500-volt D.C. machine. When the arc is turned on it is obvious that the reflector will emit a beam of light, and that the direction of this beam can be changed by rotating the pole.

I have previously shown that the light beam from the reflector is merely a vibration of the ether in that direction. In other words the ether is highly excited. If I now couple a radio transmitter to the light source so that the radio frequency is applied to the center of the reflector, the radio frequency waves will set up vibrations along the light path, and as the ether along this path is already regenerative due to the light vibrations, the super-imposed R.F. will cause the ether to become highly conductive and the radio waves will travel readily and quite rapidly along this light beam.

The theory of the Taurenwerfer Beam was tested in the Laboratory at first and was found to be correct. I was worried for a while as to what would happen when the radio excitation reached the end of the light ray. I reviewed all available literature on the subject and found that the solution had been found years ago.<sup>2</sup> The light beam allows the radio wave to get a good start and




THE TAURENWERFER CIRCUIT

the radio wave travels on and on after it has left the end of the light, and still goes forward as a circularly polarized wave.

Several novel things will be found in the diagram of my transmitter used in connection with the Taurenwerfer Beam. The circuit, at a casual glance, appears to be an

<sup>2</sup> J. H. Newman, "Lead Kindly Light."

ordinary directly coupled Hartley circuit, the coupling being accomplished by several gadgets in the lead-in. In order to suppress as many harmonics as possible, and at the same time eliminate key clicks, I had to resort to some new tricks. The primary inductance L1 is completely shielded from itself. I found that most of the BCL interference was caused from direct pick-up from the primary. This was eliminated by winding L1 in the following fashion: The conductor itself is number 28 magnet wire. This



### FIG.3

#### MR. TAURENWERFER OPERATING HIS BEAM TRANSMITTER-BEAM SHOOTING NORTH

wire has a much smaller external field than any other wire made. In order to make the No. 28 carry the enormous current I used. I enclosed it inside a three quarter inch brass pipe filled with oil. This pipe is insulated from the No. 28 wire which is the conductor by the oil. The pipe, in turn, is grounded through a non-inductive resistance tuned to twice the second harmonic of the working wave. All direct magnetic or static fields about coil L1 have been eliminated by this type of construction.

Interference, mush, sidebands, carrier waves, static, doubly suppressed carrier waves with no side bands and re-radiation in the antenna were all eliminated by that equipment shown in the dotted lines at the left. For the want of a better name I have called this a Taurenwerfer Suppressor. The condenser C is insulated to withstand ten thousand volts, and will carry two hundred amperes on 46 meters. The inductance L is a coil of number 24 D. C. C. magnet wire wound on an iron core made of .0002 mil audio-frequency brass, and the resistance R has a value of .01052 megohms. The capacity of C will vary according to the wellknown Austin-Cohen formula (incidentally developed independently by the writer while at the BuStan). Its capacity will be found to be between .002 µµfd. and .00204 µµfd. when the 46-meter wave is used.

It will be noted that I use a negative potential on the plate of the tube. This is made possible through the judicious use and choice of C3, C4 and L2. When these units




FIG. 4 THE TAURENWERFER BEAM WORKING IN A SOUTHERLY DIRECTION. MR. TAURENWERFER CAN BE SEEN AT THE RIGHT OF THE TWO TALL TREES AT THE LEFT, RIGHT BETWEEN THE PALE GREEN ELEPHANTS

are properly used and installed, regeneration in the tube is so strong that the tube takes full advantage of the negative resistance phenomenon, and operates with a negative voltage on its plate so long as the oscillations in C3-C4 and L2 circuit are 90 degrees in phase with the voltage of the Abattery, in which case the current lags by a phase difference of one hour and ten minutes.

As I have a patent application on this latter feature I would request that the amateurs do not experiment with this feature of the circuit. You can rest assured that there is no chance of your being able to improve upon the circuit as I have gone all through all the possible ideas for improvement and this is the circuit in its final form.

At a later date I hope to be able to explain to the waiting world several other thingsI discovered while in China. Although there only eight months I succeeded in doing a lot of new things which the radio press has not been advised of. You, as readers of QST are entitled to a first hand account of all of these discoveries as long as I am connected with this organization. They will be divulged later on.

### Buying Inductances By the Inch

A NEW type of receiving inductance is now available. The coils are wound on a thin sheet of transparent dielectric .005 inch thick. Turns are spaced a distance equal to the diameter of the wire. At present two stock sizes are obtainable. For receiving coils the inductance is three inches in diameter and is wound ten turns to the inch with number 16 cotton-silk insulation. The coils are extremely strong, it being almost impossible to compress them out of shape. For R.F. chokes and ticklers in amateur short wave receivers inductance material of a different type can also be had. This inductance takes the form of a coil one and one-half inches in diameter, wound

with number 36 single silk covered wire. The wire is wound ninety turns to the inch, the spacing being about equal to the diameter

of the wire. If you are an amateur and will give your call letters, either type of inductance may be purchased by the inch in lengths up to 20 inches. These coils should make excellent S.W. receiver material. They are made by and can be purchased from the Hammarlund Mfg.

In order to have as much short wave data on the products they make, Hammarlund is also offering a 25% discount to amateurs, on all of their receiving and transmitting condensers suitable for amateur work. When writing you must give them your call letters as they will sell only to bona fide amateurs. -J. M. C.

Strays 🔬

The 300, 600, and 706 meter waves of Great Lakes land stations and ships have been replaced by a 715 and 376 meter wave. The gulf land stations have moved up to 750, 900 and 925 meters and the ships from 650 to 700.

If the owner of a station will go to the post office of his city and register his station call with his address, all mail addressed only with his call and city will come to him and the dead letter office will be robbed of a few morsels.

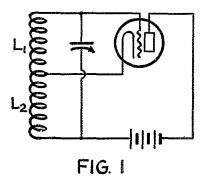
# An Oscillator Without Battery or Transformer

By Allan T. Hanscom\*

HE writer has designed a convenient portable oscillator for laboratory work and receiving set testing. It can be operated from 110 volts A.C. without the use of any batteries.

Figure 1. represents the conventional Hartley transmitting circuit. By properly proportioning the inductances L1 and L2 and the condenser C. the tube may be made to oscillate throughout a 3 to 1 range of frequencies. For any giver range the experimenter will know from ex perience what size of coil and condensers to use. It is usually satisfactory to centertap the coil.

Figure 2. The same circuit with 110 volts A.C. applied to the plate circuit of the tube. In this case the tube will act as a rectifier although it will still continue to oscillate at a frequency governed by the constants above mentioned. Figure 3 shows

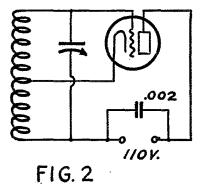


a method of heating the filament of a tube with 110 volts A.C. which requires no transformer. By combining Fig. 2 and 3 we have Figure 4 in which the filament and plate supply are both from the same source. The resistance R. in the filament circuit consists of a 25-watt lamp and the voltage drop through this lamp is 105 volts when connected in series with a standard 201-A tube. It will be noticed that the grid return of the tube is connected to the opposite side of the 110-volt line from the plate return.

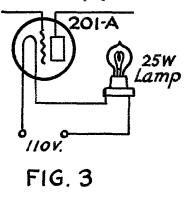
The rectified plate current is a series of impulses and because 60 cycles a second is an audible frequency, the frequency of oscillation is modulated so that an audible signal is produced in a receiving set placed within 50 feet of the oscillator. The reason for connecting the grid return as indicated is that the end of the filament to which it is connected is negative at the

\* Hanscom Radio Devices, Woonsocket, R. I.

time that the plate of the tube is positive and this is the only time that plate current is flowing.

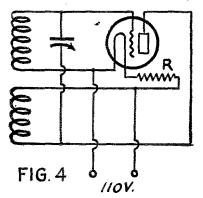


When a 201-A is used in this oscillator the total plate current, as measured by a D. C. milliameter, is less than two milliamperes. Using a 6-tube Superhetrodyne on a loop, the signal of this little oscillator has been picked up at a distance of 500 feet, although the practice of using this tester as a transmitter is to be discouraged because the tone is that of "raw A.C.," morever, in the standard commercial form of the tester, the circuit constants are arranged so that the wavelength range is from 180 to 575 meters. If 110-v D.C. supply is available the tone will be good and a neat little transmitter of the "fractional watt" type results when one uses a condenser and coil proper for one of the

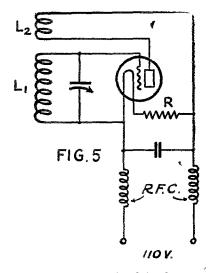


amateur bands. Coupled to an antenna such a set should work around town fairly well—tho it would not be possible to operate an antenna meter—not even a thermo-galvanometer. One would need to use a plate meter (0-5 milliamperes) and go by its readings. Of course, the reliable range of any set with an input of 2/10 of a watt is not likely to be astonishing but freaks are possible.

It will be noted from the diagram Figure 4 that the A.C. supply lines are connected at the low potential end of the system. Even though this is the case radio frequency currents seem to follow the lighting



supply lines.<sup>1</sup> For this reason it is sometimes better to test the receiving set with the ground disconnected, except in the case where the antenna and ground form a



tuned circuit and one is obliged to put up with this uncertainty.

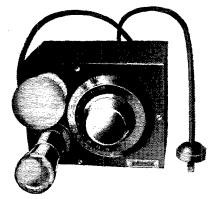
All radio repair men will welcome this device for its ability to provide a clear

1. A Common source of interference. The R. F. of amateur transmitters (especially those using "voltage feed" to the antenna) frequently gets into the 110-volt line and runs all over the neighborhood, arguing with the harmonics of the superhetrodynes it meets.--Tech. Ed.

signal on any wavelength, and this wavelength can be varied to suit the operator by means of the tuning condenser.

The dial has wavelength indications on it and while the device is not intended for a wave meter the readings are accurate enough to form a good indication of the wavelength range of a set.

In the Hartley circuit as indicated in



THE COMMERCIAL FORM OF THE OSCILLATOR This device is called the "Superunit set tester" and has a wavelength : ange of 200-575 meters. The dial carries both a wavelength scale and a 1 0-100 scale.

Figure 1 there is a tendency for the oscillations to cease when C reaches a certain value. It is therefore to some advantage to use a circuit of Figure 5 in which a tuning condenser is placed across the grid coil only. The inductance of L1 should be sufficient to cover the wavelength band when used with an .0005 condenser and L2 should have sufficient turns to insure the oscillation of the tube at the high wavelength settings. The coupling between L1 and L2 can be extremely close. It is also possible to insert chokes in the supply line as indicated in Figure 5. In this case the radiated signal will be much less and the effect on the neighbors will be less in proportion.

# Strays 33

The long awaited revision of Ballantines hambible is not to be. In the meantime a reprint of the last edition is going on and once more "Ballantine" is available. The price is \$2.00 and it is well worth ten times that much. Our Book Department will get it for you.

Starting at 8:50 p.m. E.S.T. SZU at Cornell University copied *fifty-one* CQ's from 9BDQ, all of them in a string and with no let-up. Honestly, gang, how long is this punk operating going to last?

# A. R. R. L. Standard Frequency Station 1XM By Killian V. R. Lansingh\*

XM is the experimental station of the Massachusetts Institution of Technology Radio Society.

The Radio Society has two main activities, technical meetings and its experimental station. This article will describe the latter. Technical meetings are addressed by members of the M. I. T. faculty, advanced students, and speakers from the outside, many of them nationally known in radio and allied fields. The present organization of the M. I. T. Radio Society was started shortly after the war by a group of students, many of whom had been in the Government signal service during the World War.

### The Station and Location

The station is located in the second story of a three-story steel framework building. Next door is the M. I. T. power house, whose smokestack. only about seventy-five feet from the station window, makes a conven-




FIG. 1 THE OPERATING BENCH Standard Frequency Transmitter at the right.

ient mast upon which to fasten antennas. The presence of the power house, however, is thought at least partially to account for the rather poor receiving conditions that seem to exist. A railroad beside the building accounts for additional QRM.

Though the station has always possessed transmitters that were abreast of the times, it was in 1921 that the station first became well-known due to the installation of a 500watt 500-cycle ICW transmitter, of the type which later became so well known at 2RK-2FP, 8AWP, 9ZN, and others. At this time transmission by the use of vacuum tubes was unknown to a large number of amateurs, and many inquiries were received asking how we obtained such an extremely sharp wave with our 500-cycle spark.

The majority of the apparatus of 1XM

\* Room 10-189, Massachusetts Institute of Technology, Cambridge, Mass., Standard Frequency Committee M. I. T. Radio Society, Member A. R. R. L. official wavelength station committee in charge A. R. R. L. Standard Frequency transmissions, Experimenter's Section A. R. R. L. is owned by the Society or its individual members. Quarters (general views of which may be seen in Figures 1 and 2) and power are furnished by the Mechanical Engineering Department of the institute; the Electrical Engineering Department, the Communications Laboratory, and the Department of Military Science occasionally help out with the loan of some needed apparatus. The power is obtained from 110 and 220volt, 60-cycle, alternating current mains of the Institute; direct current is also available up to 10 P. M.

Due to the experimental nature of the station frequent changes in apparatus are made, and only the station as it happens to exist at present can be described here. No regular operating schedules are maintained and so the number of reports from distant points is not large, though in proportion to the amount the station is on the air the reports are very satisfactory.

The receivers in use at the station, one of which may be seen in the center of Figure 1, are similar to those in use at most good amateur stations and need not be described here. The particular one shown has plugin coils and is arranged for the 15,000, 7,500 and 3,750—KC bands. One stage of audio




FIG. 2 POWER PANEL AND 100-WATT TRANSMITTER

amplification is generally used for amateur reception. The receiving antenna is one of about 30-foot length on the roof of the building, purposely short to minimize pickup of the many kinds of QRM from the power house and the varied electrical apapparatus in use at a great scientific insti tution.

The main transmitting antenna is suspended nearly vertical from the top of the powerhouse smokestack and consists of a




FIG. 3 REAR VIEW OF POWER PANEL AND 100-WATT TRANSMITTER

Note arc-shaking solenoid at upper left of power panel. In the 100-watt panel the filament and plate transformers stand in the bottom of the frame, the "S" rectifier tubes on the first shelf and the oscillator equipment on the top shelf.

single enameled copper wire. The counterpoise is a horizontal wire directly beneath the antenna, and about twenty feet above the ground. A smaller antenna is suspended from a point part way up the smokestack. The same counterpoise is used with both. The fundamental of the larger system is about 2800 KC, a series condenser being used for operation in the 3750-KC band; the third harmonic of the system is used for transmission in the 7500-KC band. The fundamental of the smaller system is about 5000 KC; its fundamental is used for the transmission of Standard Frequencies on KC, and the third harmonic for the 15000-KC band.

Figure 1 is a general view of the operating bench with the Standard Frequency transmitter in the background. A duplicate operating position with another receiver and duplicate transmitter controls is located just to the left of the telephone.

#### The Power Panel and 100-watt Set

Figures 2 and 3 show the front and back views of the power panel and the 100-watt transmitter. The left hand panel in Figure 2 contains the power supply for the Standard Frequency transmitter which will be described later.

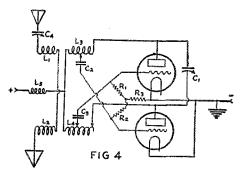
The right hand panel of Figure 2 contains the 100-watt transmitter. This transmitter uses the push-pull circuit shown in Figure 4. This should not be confused with the usual "back-to-back" scheme used in many amateur stations. The circuit is rather unusual in amateur stations, but is strongly recommended as very flexible and efficient. The single variable condenser shown will vary the frequency from about 9000 to 3000 KC; the only additional change necessary to QSY is the adjustment of the The adjustment of the antenna circuit. coupling will be found rather critical, but once adjusted the set will be found to function smoothly within the frequency limits indicated.

The two tubes are of Westinghouse make. rated at fifty watts output, and especially built with the plate leads coming out of the tops of the tubes.

The power supply for the 100-watt pushpull transmitter is obtained through an Stube rectifier set and using full-wave rectification, located on the same panel as the transmitter. The voltage range is variable from 700 to 1500 volts.

#### The Standard Frequency Transmitter

Transmitter No. 2 was built especially for the Standard Frequency schedules. A very clear idea of this set may be gained from the photographs of Figures 5 and 6. The circuit employed is the familiar tuned-plate tuned-grid or Armstrong circuit, and is given in Figure 7. The tube is a General Electric type "P" pliotron, somewhat similar to the Radio Corporation UV-204, ex-



CIRCUIT OF 100-WATT PUSH-PULL TRANS-MITTER AT 1XM

- L1, L2-3 turns edge wound copper ribbon L3, L4-6 turns, ditto
- L5-R. F. Choke, 150 turns R1, R2-5 megohms

- R1, R2-5 megohns R3-10 megohns C1-1500 μμfd. double-spaced C2, C3-2000 μμfd. fixed Faradons C4-500 μμfd. variable

cept for the heavy plate. Glass towel bars from a local five-and-ten-cent store make very convenient mountings for the coils which are made of %" seamless copper tubing. The plate-tuning condenser and the two grid-tuning condensers shown have %" spacing, and were especially designed and built for the Standard Frequency service by the National Company of Cambridge, Mass. Though normally rated at 250 watts output, the tube is generally operated at from 200 to 300 watts input. This seems to "get out" just as well and minimizes frequency changes. This set has proved very flexible over the frequency range included in the Standard Frequency transmissions though it has more controls than the push-pull transmitter. It holds its calibration extremely well as will be noted in text to follow.

#### The Mercury Arc

So many inquiries have been received regarding the Mercury arc that its essential circuit is reproduced in Figure 8. The "pi" section filter shown may be cut in or out at will. The filter is generally used with the 60 cycle supply, but is sometimes cut out when the output of the 500-cycle motorgenerator is supplied to the arc in order to get a 1000-cycle "overtone."

#### The Standard Frequency Work

Since it is the Standard Frequency schedules that have recently brought the station into prominence again, some description of the method by which they are adjusted may be of interest. All Standard Frequency transmissions are referred directly to the Standard Frequency meter which is kept in the M. I. T. Communications Laboratory. A small receiving set is adjusted to the exact frequency which it is desired to transmit by




FIG. 5 TOP VIEW OF STANDARD FREQUENCY TRANSMITTER

tapping the box of the meter and varying the receiver controls until the sound is heard in the headphones. Once the receiver has been approximately calibrated this method proves faster than the common grid-reaction meter method, and fully as precise. The output of the receiver in addition to going into the headphones is sent over an ordinary telephone line to the transmitting station several hundred yards distant. The head-and-breast-set worn by the operator as he adjusts the transmitter controls and does the keying, may be seen on the hook in Figure 1. The Standard Frequency meter





FIG. 6 BOTTOM VIEW OF STANDARD FREQUENCY TRANSMITTER SHOWING LARGE 250 μμfd. SPECIAL NATIONAL CONDENSERS

is shown in Figure 9. The coils, as may be seen, are made of very heavy copper tubing; the condenser is a General Radio Precision type with worm and gear drive for making **l**'he condenser close adjustments. is thoroughly shielded and grounded as is the permanently fastened. The transmitter having been adjusted to approximately the desired frequency by previous calibration, it is merely necessary for the operator to make vernier adjustments until he hears the signals coming back over the line. To avoid "broad" signals in the laboratory, the receiver uses neither antenna nor ground, and was especially constructed with a view to minimizing pick-up.


#### Precision

'The transmitter holds its calibration so well, and the method of setting the receiver is so precise, that, with rare exceptions, an audio frequency beat note between the transmitter and the receiver can be heard coming over the line the first time the key is closed. It is then merely necessary to adjust to approximately zero beat. It is planned in the near future to adjust the receiver to the proper harmonics of an approximately 250 KC quartz crystal oscillator which has been furnished through the courtesy of the General Radio Company, and may be seen in Figure 10. This method will probably be in operation by the time that this appears in print, so that the "announced frequency" may then be expected to have an accuracy of 0.01 or 0.02 of 1%, thus making these signals of use to the laboratories as well as amateurs. Clapp, (1BYX) an M. I. T. instructor, for many practical suggestions in putting this service into operation; to Messrs. Snyder (9BNO), Dresser (1BOB-1VT), Hilton (ex-



THE STANDARD FREQUENCY METER

1BRQ) who, with the writer, have done the actual operating of the schedules; to Mr. Briggs (1BVL-1GW) who did a large portion of the construction of the Standard



GENERAL RADIO CRYSTAL OSCILLATOR

Frequency transmitter; to Mr. Snyder who built the power panel and did a large portion of the wiring; to Mr. Dyson who built the 100-watt transmitter; and to numerous others who have helped at times.

We have just been informed that the Pliotron has at last burned out. It has been replaced by a Mueller MS-1 tube rated at 500 watts output but operated at *inputs* of 100-400 watts depending upon the frequency that is being transmitted. This tube is available for this work thru the courtesy of the Tobe Deutschmann Co., Cornhill, Boston, Massachusetts.

-R. S. K.

### The Maritime Division Convention

A NOTHER of those fine little conventions has been pulled off. The Canadian Maritime Division held its third convention in St. John N. B. on April 23rd and 24th. It was a convention typical of the kind we used to have in numbers, years ago; a collection of keen brass-pounders intent upon having a good time, transacting some business and enjoying an excellent banquet.

The convention was staged by "skipper" Atkinson, c1AK. Representatives from all the Maritime Sections save Labrador were present. Reid of c8AR came all the way from that distant Newfoundland country; Bill Borrett (need we say c1DD) and Campbell, c1DJ came from Halifax, Hyndman c1BZed represented Prince Edward Island and the gang from N. B. was both large and lively.

The first afternoon was taken up in getting acquainted. The banquet was held during the first night in the Admiral Beatty Hotel. Atkinson presided. Mayor Frink of St. John opened the fireworks by welcom-ing the gang to the city. Palmer of c1AM accepted the welcome. The Mayor then presented this years Murphy Cup award to Joe Fassett. As Joe was not with us Bill Borrett accepted. Then followed a series of talks, a wire untying contest, a nose key-punching contest, a diagram reading and correcting contest, a best Liars contest and several other prize winning features. Betwixt and between, the gang ate a delicious meal. Reid gave a short talk advertising the wonders of Newfoundland and then the initiation into the Royal Orders of Transatlantic Brass-pounders was staged for the benefit of six novices who having previously crossed the Atlantic via Radio were taken across the burning desert partaking of the Sacred Worms en route and finally emerging full-fledged ROTAB members.

The next morning the St. John street-car was chartered and the town was given the once-over.

That afternoon a business and technical session was held. Maritime Division business was transacted, Bill presiding. Two excellent technical papers by Prof. Ritchie were read by Borrett and a general hamfest followed. The night session took place in the hotel rooms, part of the gang listening on Bills S/W receiver, part trying to make his S/W low power transmitter transmit and the rest chewing the sock.


All in all this was the type of convention we love to attend. Enough fellows to make it most interesting and not so many fellows that personal contact with all was impossible. A most convival and congenial gang of darn good sports. F.B. OM's. Long live Canada and QLC, but especially Vive La Maritime!

\_\_\_\_J. M. C.

The A.R.R.L. Communications Manager, Mr. F. E. Handy, and Miss Winifred G. Richardson, formerly of A.R.R.L. Headquarters, were married in Hartford on April 17th, and have been receiving congratulations from the gang.




4BY, Savannah, Georgia



T HIS is the crystal-controlled station of J. E. Hodge, 143 Bull Street, Savannah, Georgia. 4BY is an old timer and has been described in QST previously. The former station used two 204's built in as compact a set as possible. The present 4BY is the reverse of the old one-there is plenty of room for a coupla 1 K.W. tubes and still space for one to crawl into the set and not have to tear down the whole works to change a grid leak!

4BY was one of the first crystal-controlled stations in the country. The present set uses a UX-210 crystal oscillator and two 204 power amplifiers. The frame work and panels are of poplar boiled in paraffine for half an hour. The crystal and oscillator tube are located conveniently on the small shelf between the two panels. The crystal oscillator's filament voltmeter, high frequency ammeter and tuning condenser are directly beneath the UX-210. The crystal oscillator grid inductance (small picture) is directly to the right of the oscillator tube. This inductance is an 8 turn coil of No. 14 wire, spaced by means of knotted flax thread. The turns are spaced 1/16th inch and are 4 inches in diameter. Plate voltage is 400, with a grid bias of 22½ volts.

The power amplifier inductances are cut away R.C.A. helices spaced with glass beads and supported on glass rods. For 80-meter work 12 turns are used in both helices. For 40 meters the helix in the last power am-



**REAR VIEW OF TRANSMITTER. PLENTY OF ROOM HERE FOR ANY EXPERIMENTAL WORK** plifier circuit has only 5 turns, the first power amplifier remaining on 80 meters. Normally 1,000 volts are used as plate voltage for the two power amplifier tubes. With a 90-volt grid bias the plate current is 125 milliamperes per tube.

Three separate filament heating transformers are used. With this arrangement, a master rheostat (on the front of the panel) can be used to adjust all filaments at the same time.

The change-over switch shown on the table is the only switch used. This on the send side, connects the antenna and counterpoise to the transmitter, starts the M. G. set which is in the garage, turns on 220 volts to two of the filament transformers and 110 volts to the other transformer, and also sets the relays that are used for keying. Keying has been done in a variety of places. Keying the last power amplifier bias circuit and the antenna simultaneously gives no backwave but gives rise to fierce key thumps. Keying in the center tap circuit of both power amplifiers results in less key thump and still keeps out the objectionable backwave which is due to the crystal oscillator running all of the time.

As this is an experimental station the note varies directly as the crystal in use at the moment. At times the note is not good but invariably the wavelength stays put and the note steady.

Neutralizing of the power amplifier circuits has been tried with negligible success. This is probably due to the fact that the input to the power amplifiers is so far below normal rating that serious feedback rarely occurs. The circuit is more or less the standard one, with no shielding of the crystal oscillator grid coil.

# c4GT, Calgary, Alberta, Canada



T HIS very excellent station is the product of years of work on the part of A. H. Asmussen, owner and chief operator. The station started off with the two 250-watt DeForest tubes hanging on the wall. Due to a heavy overload they passed out of the picture soon, and were replaced with a single Northern Electric (W. E.) 250-watter. This latter tube has been used regularly for over two years and a half. Asmussen has made a careful study of low input into over-size tubes, and believes that the main trouble with amateur operation is overloading the tube in the transmitter. The *input* to the 250-watt tube has never exceeded 200 watts. Some of the stations very best DX has been done with an input of only 120 watts.

The transmitting circuit is the familiar Reinartz type. Six variable condensers are used. In fact the only fixed condensers in the transmitter are the filament and plate by-pass condensers. The inductances consist of twelve turns of 3/16 inch copper tubing wound to a diameter of six inches. The turns are spaced by glass beads threaded on a string. Plate voltage is supplied to the tube from a 1100 volt power transformer, via a synchronous rectifier. The filament transformer has a center tap to which grid and plate returns are connected. In addition there is a 300 ohm potentiometer

QST


connected directly across the filament leads, the arm being connected to the filament center-tap. 4GT says that this helps materially in clearing up the note. The filament rheostat is a home-made carbon pile compression type.

There are five different aerials at the station. One of them is a thoroughly insulated wire buried in the ground. Three separate ground connections and two counterpoises are also provided. By means of the switches on the panel at the extreme right, any combination of antenna, counterpoise or ground can be picked up.

The receiver mostly used is a Reinartz-Weagant-Schnell-Austin-Young type rebuilt, remodified and rehashed every now and then. Directly behind the receiver is a small A-and B-battery panel. By means of the Jones plugs and jacks on this panel any B-battery voltage from 2 to 200 can be readily plugged in and the A-battery (two 6-volt ones) can be put on the set or on charge. The Ultradyne superheterodyne on the shelf above the receiving tube rack is used for short wave work occasionally, although it is not as good as the standard short wave one on the table.

The DX at this station has been exceptional. Schnell on NRRL reported c4GT's signal as one of the most wicked, if not the strongest, he regularly heard. QSO with Australia and New Zealand goes on almost as regularly as clockwork. The station log is always kept up to the minute and is arranged so that the operator can tell in a short while exactly when a certain station was heard or worked and what the signal was like. A fine job, indeed, OM.

# 7AY, Eugene, Oregon



THIS station has been in operation for about one year. It is manned by W. E. Slauson, an old timer hailing originally from Monticello, Iowa in the prewar spark days.

The transmitter consists of one 203-A tube operating in tuned-grid tuned-plate circuit. Parallel feed is used and the plate supply, 1000 volts of rectified A. C., is supplied by a transformer and two "S" tubes. Regulation of the input to the "S" tubes is provided for by a three way switch, a sixty watt, 110-volt lamp being connected in series with the primary of the power transformer to warm up the "S" tubes before the evenings operation starts. A filter of 4- $\mu$ fd. by-pass condensers and a 50-henry choke are used. The note is reported as being almost pure D. C.

The transmitting inductances are made of copper tubing. Eight turns are used in the

grid coil, nine turns in the plate coil and five and a third turns in the antenna coupling coil, for 40-meter operation. The coils can be interchanged almost instantly. Three turn coils can be substituted for the eight and nine turn ones for 20-meter work. Two 140-turn R. F. chokes are used, one in each high voltage supply line. The chokes are of number 30 wire on forms an inch and an eighth in diameter. The transmitter is operated a little below the fundamental for 40 meters and on the second harmonic for 20 meters.

The antenna and counterpoise lead-ins come in through the windowpane at the right of the transmitter. The antenna is a four wire vertical cage, 37 feet long. It is supported by a 57-foot self-supporting pole. The counterpoise is a "t" affair about 50 feet long. Plate glass insulation, and plenty of it, is used in both antenna and counterpoise.

The receiving set is also a tuned-grid tuned-plate set, using 201-A tubes. It has one stage of audio frequency amplification. Plug-in coils are provided to cover all wavelengths between 10 and 90 meters. The National condenser on the right of the panel is trimmed down to 4 plates. This is the secondary tuning condenser. The regenera-tion condenser is a 250 µufd. Bremer-Tully, at the left of the panel.

The transmitter and receiver are mounted on shock-proof pads. Care has been taken in the choice and location of all insulation and in the arrangement of apparatus in order to get best results. A Seattle Radio Lab wavemeter is almost indispensible.

7AY has worked (on 40 meters) 14 countries, has been reported in 3 others, has worked AQE near the South Pole and has been heard by ships in East India, China and East of Madagascar in the Indian Ocean. Eugene is a very unfavorable location for reception of African and European stations.

### The New England Division Convention

RIGHT and early Friday, April 9th, delegates from all sections of New England began to arrive and registration at the Hotel Biltmore, Providence, R. I., showed a total attendance of 250 by Satur-day afternoon. The Hudson Division had ten members present and a few from other Divisions were in evidence.

Chairman Young welcomed the delegates at the first meeting and then turned the meeting over to A. A. Hebert from headquarters, who acted in the absence of Division Manager Cushing, who was late in arriving. A detailed explanation of the new Communications Department was given and discussions took place afterwards. A very good address was given by Mr. Roger Williams of the Ceco Co. of Providence on Vacuum Tubes.

The first evening was given entirely to entertainments and a number of worth-while stunts put on. The Boston fellows had a skit that provoked some mirth; the P.R.A. String Quartette, assisted by one of their Y.L's, played Hawaiian Dance music. "Dark Waves, or the Providence Radio Assn. in 1960," was well staged and Maney was F.B. in his "technical talk." The time-honored Cracker Eating contest produced as much fun as ever, and for the first time in our knowledge was participated in by the Y.L's; IKY and 1AID showed themselves real "hams." The Liar's contest was pulled off, but the platform evidently made the com-petitors self-conscious and it was not until 2BW (Doc. Walsh) got started that competition became strong. All honors were car-

ried by Doc. Walsh, and to quote from one of the newspapers, "such an exhibition should land him in the General Assembly.

Saturday was certainly a full day with examinations for licenses by Inspector But-terworth; a trip to WJAR and the after-noon lectures so well handled by the differ-ent speakers. Prof. C. W. Miller of Brown University spoke on "The Contribution of Radio Amateurs to Pure Science;" Doctor Elliott White of Dartmouth College was interesting in his topic: "Transmitting Tube Adjustment." Mr. S. N. Read, 1CRI, gave us something to think about on, "Radio Pictures," and if our experimenters will only get busy now it will not be long before

we can see each other at our sets. Both Johnny Reinartz and Fred Schnell made everyone feel envious of their respective trips so well described, and there is no doubt that future expeditions will have no trouble finding men to go along as radio operators.

The Banquet, with Director White as Toastmaster, was unusually good. Our President, Hiram Percy Maxim and Mrs. Maxim, both gave us two very fine talks. Other addresses were made by Treasurer Hebert, Radio Supervisor Kolster and D. A. O'Connor, President of the Providence Radio Association, under whose auspices the convention was held.

The Grand Finale was a 3-act play, "How it All Began," written by 9DIP, and well staged by the Radio Transmitter's Association of Hartford, who deserve a lot of credit for the hard work put into this play, and which was enjoyed by everybody. (F.B., Hartford Gang).

It was agreed by all that this convention was the best ever held in New England and the thanks and appreciation of all delegates go to Messrs. Young, Kenyon, O'Connell and other members of the Providence Radio Association for making it such a successand not forgetting all those loyal manufacturers and dealers, whose names appear on the programme, for the prizes contributed. HARTFORD NEXT YEAR, fellows.

-A. A. H.

Strays 5

The Southern California Radio Association have formed a sorority addition which is called "The She-W Club." Next! The line forms on the right of the one with the marcel.

4DZ and 4AW have organized the "Palm Beach Radio Co." and have a station at Palm Beach with the call WOE. This will be interesting to brother A.R.R.L.ers in the com-mercial game at sea. They have a 500cycle kit, but they can also use a 60-cycle "sink" for those who want to hear that old familiar roar. WOE is located on a pier 500 feet from the shore. 1. Case




Amateur International Intermediates

A-Australia
AU-Alaska*
BBelgium
BE-Bermuda
BZ-Brazil
CCanada and Newfoundland
CH-Chile
CR-Costa Rico
D-Denmark
ESpain
FFrance
FI-French Indo-China*
G—Great Britain
GI-Ireland*
H-Helvetia (Switzerland)
HU—Hawaiian Islands
IItaly
IC-lceland*
JJapan
K-Germany
L-Luxembourg
LA-Norway <sup>4</sup>
M—Mexico
N—Netherlands
O-South Africa
PPortugal
PE-Palestine*
Q-Cuba
R—Argentina
S-Scandanavia (Denmark, Finland, Sweden)
SR-Republic of Salvador
U-United States
Y
Z-New Zealand
*These intermediates have been self-assigned
and are unofficial. They are in more or less
general use, however.
Schergt dac, However,

#### A New One

On the morning of March 29th u6OI connected with a new station o (zero) 1SR at Salisbury, Rhodesia. Contact was held for



#### THE NEW 250-WATT TRANSMITTER AT 601

forty-five minutes, a message of greeting to the ARRL being transmitted. 1SR's wave was 31 meters. Following this initial work 60I and 1SR connected several times more, working "both ways around". F.B! 60I has a new transmitter using a 250watt tube. A photo of the new set is shown herewith. On April 2nd Borden of uICMX and o1SR were QSO. Their QSO was also for about forty-five minutes although contact was broken up by QRN and QRM. o1SRs full QRA is J. W. Davidson, Box 580. Salisbury, Rhodesia.

#### Java

This boy Wentworth is hard to keep up with. As fast as he works a new station or a new country he comes back the next night and does a better job of the next one. The latest (up till time of going to press) is ANDIR the Military Airdome, Andir, Java. He and 60I connected on the morning of April 2nd. ADIR was on 37 meters with 500-cycle note.

#### **Crystal Controlled**

u1CAK and g2SZ, both crystal-controlled, connected on April 12th for the first transatlantic two-way crystal controlled work. g2SZ was on a wavelength of 50 meters with D. C. supply and u1CAK was on 42.5, also with D. C. supply.

#### Australia

V1S and u9ZT connected recently. V1S is First Squadron, Australian Air Force, Point Cook, Victoria, Australia. It is expected that several other Air Force stations will be QSO on short waves soon.

#### Austria

A number of S/W ham stations are in operation is Austria now. Their intermediate is the German O (---.). The following are in operation: AF, AR AW, BE, BH, CP, DA, FG, FH, FL, HF, HI, HR, JA, JL, KH, KK, LA, LM, LP, MH, NA, OA, OP, RF, RH, SF, SJ, SV, TA, TM, TO, TW, WA, WM. QSL's should be sent to Oesterreichischer Versuchs sendebverband, Klubsaal des Hotel de France, Schottenring 3, Wein 1, Austria. We are indebted to 8DTO for much of the above information.

#### The WAC Club

Have you applied for your WAC Club certificate yet? A photo of the first certificate

is shown herewith. The following stations have submitted applications and have been entered on the rolls of the WAC Club as full-fledged members: u6OI, u6HM, u1AAO,



THE FIRST WAC CLUB CERTIFICATE. YOURS IS WAITING HERE, OM

c4GT, pr4SA u9ZT-9XAX, b4YZ and gi5NJ. The rules for applying for membership are few. You must have worked an amateur station in each of the six continents (see pg 54 of the May QST) and you must send QSL cards received from these stations to ARRL Headquarters addressed to the WAC Club. The cards will be returned promptly and if you have qualified for membership you will receive your certificate at the same time.

#### Chile

Major Raven Hart, ch9TC, one of the pioneer DX men in Chile has left that country and is now located in Barcelona, Spain. The Major says that a short wave receiver will be in operation in Spain very soon and he hopes he can get a transmitter going also. Good luck, OM es, CUL.

ch3AN (ex ch1GW) J. Gachelin will be in the States for seveal months and is anxious to meet as many of the U. S. gang as possible. He can be reached care Delco Light Company, at Dayton, Ohio.

Company, at Dayton, Ohio. The QRA of ch2RM-chC3AO is Rodolfo Mebus, Casilla 3208, Santiago, Chile. His QRH is around 37 meters and he is anxious to get QSO as many amateurs as possible. QSL cards addressed to the above address will receive prompt replies.

#### China

Several new contacts in China have been established. ch1TM, giving his QRA as Tangku, China (about 80 miles southeast of Peking) and 60I connected recently. 1TM was on a wavelength of 37 meters and 60I reported him R6. 8ATX worked a station hk3Z who gave his QRA as Colonel Warren, Pekong Street, Hongkong, China, on April 25. 32's QRH was 30.7 meters. He was using a 5-watt tube at the time and u8ATX was using a 250 watter.

#### **Great Britain**

Due to business pressure M. G. Dixon has resigned as Secretary of the British Section of the I.A.R.U. and F. A. Mayer has been appointed in his place.

g2KF in London and a2CM at Sydney, Australia were recently QSO via telephony. 2KF's signal were reproduced on a loud speaker at a2CM by means of a short wave superheterodyne. a2CM tried telephony to 2KF and while the signals were audible in England it was well nigh impossible to understand a2CM, so most of his work was done on telegraphy. g2OD at the same time established telephone contact with a2CM.

An error in call books is causing cards addressed to g5YI to wander all over England before reaching their destination. The QRA is A. L. Goodliffe, 17 Malvern Road, Mapperley, Nottingham, England.

#### Hawaii

Another very excellent piece of DX work has been pulled off, hu6CLJ Masayuki Misamoto, at Honolulu recently worked oA3B in Johannesburg, South Africa. hu6CLJ was using a 50-watt tube with an input of 39.5 watts, operating on a wavelength of 38 meters. The distance is around 14,000 The sun was shining brightly in miles. South Africa while 6CLJ was waiting to eat his supper! This boy 6CLJ deserves a lot of watching. He is going to make a lot He is going to make a lot of the DX hounds look to their laurels. With only 2.5 watts input to a 202 he has been QSO ch3IJ, about 6,000 miles away and with either a 202 or a 201-A he has been QSO several times with rDB2. With the 50-watt tube he and BAM in Papeete Tahiti have been exchanging chats several times. BAM by the way has the follownig QRA: George Bambridge, Papeete, Tahiti, French Ocean. The 50-watt transmitter at 6CLJ has also been used to work HVA in Indo-China. Hisamoto is a High School student, working after school as radio operator, receiving broadcast press news from JAA for the Nippu Jiji Publishing Company. We wish we had a photo of 6CLJ. Maybe we will have one before long.

#### A Request

Amateurs in foreign countries will confer a great favor upon the hams in the States, who are doing their best to operate in the correct manner, by paying no attention to the U. S. amateurs who are operating off their correct wavelengths. If you hear any "U's" out of their band *please* disregard their calls.

#### India

We understand there is a new ham station in operation in South India.. The call is 2JL and the station is run by Captain R. J. Hobbs, 2nd Armoured Car Company, Ashley Park, Bangalare, South India.

55


Please let us know as soon as you are QSO 2JL

u601 has had a schedule for some time with GEFT, h.m.s. Concord, on a regular run from Singapore to Southampton. They have been swapping QSO's ever since GEFT left Singapore. If you want to QSL com-munication with GEFT address him Petty Officer Telegraphist McTaggart, h.m.s. Concord, G.P.O., London.

#### Ireland

"Licenses for transmission were only granted in June 1925, but since that time Irish stations have been in communication with amateurs in all parts of the world. 5NJ has worked Australia, New Zealand, North and South America, South Africa, India, French Indo-China, Phillipines, Egypt and many other countries, besides putting good speech into a3BQ. 21T is also QSO many parts of the world. 6YW has worked USA on 2 watts input, a record for Irish DX. 6MU is often QSO Australia, USA, Brazil and most of Europe. Other active stations are 6TB, 2WK, 6SQ, 6QD."—5NJ. 5NJ was the first licensed station in North 5NJ was the first licensed station in North

Ireland. Maximum power is 100 watts. Both an 8-tube superhet and a two-tube



#### 5NJ, THE FIRST LICENSED STATION NORTH IRELAND IN

regenerative receiver are used for short wave reception. The transmitter operates in a Hartley circuit working into a Hertz antenna.

#### Japan

Good of u6AJM-6CJP worked j3WW, Tabagawa, 4 Yamamoto St., Kobe, Japan, with a 210 tube. The actual input was 38 watts and j3WW reported him R5. 3WW's QRH was 38.6 meters at the time.


2AER has been copying commercial jJRA handling traffic with JJC on 35 meters. hu6CLJ was QSO j1SK whose QRA is Shunichi Takata, Shimoshizu, Hikogakko Chiba, Japan.

#### Madeira

Madeira and Portugal use the same intermediate signal, P. The Madeira stations have calls beginning with 3, while all the Portuguese calls start with a 1. Madeira is an island off the coast of Morocco. There are three active stations we know of there, p3GB, G, de Blanchi, Quina da Paz, Funchal, Madeira; p3CD, A.C. de Oliveira, c/o The Western Telegraph Co., Funchal, and p3FZ, J. Ferraz, Rue Ste. Maria 263, Funchal. 601 in common with a number of East Coast U. S. and Canadian Stations has been QSO p3GB who seems to be the best DX getter of the 3 Maderia stations.

#### Mexico

We are pleased to show a photograph of m9A one of the most prominent ham stations in Mexico. The transmitter uses a single 203-A obtaining plate supply from four "S" tubes. The antenna is a single vertical wire 38 feet long. A single wire



M9A, ONE OF THE BEST MEXICAN DX GETTERS

counterpoise 30 feet long is used. The station operates regularly on 38 meters. A Reinartz receiver with one stage of audio frequency amplification and two BC Ultradyne receivers (not shown in the photo) comprise the receiving equipment. m9A has a splendid list of DX to his credit, although receiving conditions are usually pretty poor in his locality.

#### Morocco

A new station in Morocco was com-municated with recently, and gents 1MK the A.R.R.L. Headquarters station was the fellow to work him! He is fm8MB, L. Bensimhon, Box 19, Case Blanca, Morocco, Rodimon was at the transmitting lever at 1MK when this communication was pulled off. fm8MB has previously been reported as being heard by u3CHG but we believe this is his first U. S. contact.

#### New Zealand

Via radio from 5ZAI we received the following news bulletin from z3AF: "The

Whaler Sir James Clark Ross, AQE, has left New Zealand regions QRD home, and by now should be in Europe. In a few months AQE will return again to the antarctic and no doubt will be glad to QSO hams in all parts of the world. Last winter did not seem to be very good for reception of American 40-meter signals, the summer (which is just ending)) being much better as far as this part of the country is concerned. A month ago DX was good but lately fewer sta-tions have been heard here. There is a new is z3AC, The Radio Society of Christ church. A fifty watter with an input of 75 watts is being parked on the fifth harmonic of a big antenna. z3AC was QSO the States the first night of operation. The ops would like to have some 20-meter schedules with Amer-ican stations. 23AF has worked German k18 three times and the QSO is good. k18 uses an input of 50 watts. z2AC has been working Portugal and other European countries and was recently QSO with SGC the motorship San Francisco in the Atlantic Ocean. He has also been QSO NRL in Russia on 35 meters. England is still being worked regularly, but very few Canadians are being listed." $-z^3AF$ . 9ZT sends us are being listed."-z3AF. 9ZT sends us this dope from z2AC: "z2AC was first station in New Zealand to be QSO p3GB and Russian NRL Also z2AC has a daily sched-ule with f8JN f8JN's QRH is 33 meters and he can be heard every morning at 7 G.M.T. He is the loudest f heard in nz and sometimes he is QRK R8! Some time ago z2AC was QSO fc8CM in China. His QRA is Elecmecani Factory, nr 544, Route de Zikawei, Shanghai, China. His QRH is about 35 meters, pure D. C."

#### Norway

The Norwegian amateurs have formed the NORSK Radioforbund, the central organization of all radio clubs in the country. It has about 35 members. QSL cards should be sent to Norsk Radioforbund, Oso, Norway. Transmitters are using 20 watts input on wavebands as follows: 2 to 5 meters; 29 to 35 meters; 69 to 81 meters and 100 to 120 meters. Both telegraphy and telephony are allowed in all bands. The intermediate is LA the calls being 1B, 1C etc.

#### Philippine Islands


Elser of pi3AA has just pulled off some splendid DX reception. He has worked g5HA when the latter was using an input of only 5.4 watts! On March 19th at 7 a. m. he overheard u9AX calling 8EO and then a CQ for several minutes. The distance between u9AX and pi3AA is about 14,600 miles! pi3AA has been in operation since January 20th. Twenty fours after the station was in operation communication was held with Brazilian stations. Very shortly after that Elser left for Manila and has just gotten back to Baguio where 3AA is located. The transmitter at 3AA consists of two 50 watters in a coupled Hartley circuit. The usual operating wave is 38 meters. His power supply is obtained from a small hydroelectric plant and the 110volt 60-cycle supply varies both up and down. Keep a watch for pi3AA from now on!

#### "I. A. R. U. Press"

A number of the fellows have been sending in IARU News Press Bulletins via radio. This is spelndid. Not only are several months delay avoided but also the messages so handled are of the best type there are going through the air today. u5ZAI, u9ZT, u9X1, z2XA, z2AC, z3AF. a2YI and several others are to be commended highly for their great help. In this connection we would like to point out that there is no way on earth in which we can find the QRA of the many new stations in new countries that you fellows have had OSO's with unless you write us. The IARU News form closes on the 20th of each month. We would like to have a line of news from every country on the globe. If you cannot make it by radio, shoot it in through the mails. The news should contain data on new stations, new contacts between your country and other countries, any exceptional DX work, account of expeditions about to sail or under way, account of any exceptional traffic handling feats, dope on new laws and regulations in your country and any other ham dope which will be of interest to the rest of the ham world.

#### Ship to Land

The photo shown is an interior view of GDVB the motor liner *Aorangi* whose sig-



GDVB, THE FAMILIAR CALL OF THE MS AORANGI Photo by Signal Corps, U. S. Army

nals are familiar to all the hams on earth. A. E. Hay is the GDVB's chief operator and holds experimental amateur license g2KG.

The first assistant operator is g2KC. GDVB is the largest motor liner in the world (23,-000 tons) and is commodore ship of the fleet of seventy vessels comprising the stock of the Union Ship Company of New Zealand. The Aorangi runs regularly between the Antipodes and the American continent via Honolulu. Much experimental work has been done on the ship on wavelengths between 22 and 49 meters with power inputs ranging from 50 watts to 3 K.W. After exhaustive tests it has been found that the best short wave signals have been pumped out when the long and high T ships antenna. having a fundamental of 435 meters, is used. The normal short wavelengths of GDVB are 36 and 38 meters. Ordinarily very bad induction trouble is caused when working the receiver as there are over 2,000 K.W. on board for electrical power purposes. GDVB is also very busy on 600 and the longer commercial wavelengths, which accounts for the fact that the short wave work is cut short at times. The operators will certainly appreciate any and all QSL's either of communications or receptions of GDVB's signals. They can be sent either to Sydney N.S.W. or Vancouver.

### Volunteer Wanted for Standard Work

VOLUNTEER station is wanted to send standard frequencies from some point in the central portion of the United States, distance north or south being a secondary consideration. The best location for such a station would be in the Midwest, Dakota or West Gulf divisions although the Rocky Mountain, Delta and Central divisions are not too far removed to be out of question. The requirements are somewhat as follows:

1--The transmitter should be controlled by an institution or individual widely and favorably known so as to inspire public confidence.

2--Accuracy better than 1/10 of 1% is necessary.

3-Ability to send standard frequency schedules one evening each week plus one schedule every third or fourth Sunday afternoon.

4-Ability to undertake the work for a considerable period of time, preferably in the summer as well as the winter.

5-Some sort of organization to insure that the schedules will be sent regularly; one man cannot do the job.

For further information see the various OWLS (SF) schedules of 1XM also the description of that station in this issue. The A.R.R.L. cannot furnish apparatus for this purpose but 1XM, thru the courtesy of

Dr. G. W. Pierce of Cruft Laboratory at Harvard University will arrange for the calibration of a quartz crystal submitted by the prospective SF station. The accuracy of calibration will be better than the ability of the crystal to retain the same excepting under absolutely constant conditions.

Please communicate with K. V. R. Lansingh, in charge A.R.R.L. SF stations, 226 Elderwood Avenue, Pelham, New York.

-R. S. K.

### Pacific Division, Southern Section. Hamfest

NE of those jolly hamfests was again pulled off by the Southern Sec-tion, at the Elite Confectionery in Los Angeles on April 9th. With an attendance of seventy members present it really had the dignity of a real convention.

Director Babcock came over from Frisco and gave us a complete report of the annual board of directors meeting and explained the recent changes in the Communications Department and the reasons therefor. We now feel that better contact will exist between the ORS' and those interested in traffic, and Headquarters.

Mr. R. B. Ashbrook of the Southern California Edison Co., who is in charge of power-line-QRM-elimination, gave us a short talk in which he expressed the willingness of the company to co-operate to the fullest extent in clearing up such interference.

Miss Flora Turner, 6BXA, the only "YL" present, received a hearty welcome. It is always a pleasure to have the "YL's" at our meetings; their presence has a benign influence upon us. "May their tribe in-

Another visitor was Mr. B. T. Withers. z3AM, who told us of amateur radio conditions in New Zealand. Ben McGlashan, 6PI, also of KFWB, made the pleasing announcement about the Warner Studios' program, which is to be carried out under their auspices with the assictance of the A.R.R.L. Southern Section. More will be reported on this later.

At the conclusion of the Banquet, 6CNL rendered a few selections on his "uke," and 6CHZ played a \$25,000 (?) composition of his on the piano. After the "gang" heard that, they all went home, but not before L. Elden Smith, Section Manager, said that this was the most successful meeting held in some time, and it was a "loud speaking" evidence that we are all pulling together, and let's hope we will continue to do this.

--6CHZ-A.A.H.

#### uIAPV-IJR, Leach & McCarroll, Wrentham, Mass. 40-meter band

6awt 6bek 6bls 6bsc 6egw 6eix 6cto 6euw 6dah 6dat 6dax 6dbf 6eb 6fz 6gk 6hm 6ih 6ji 6oi 6qi 6rn 7ay 7bb 7gj 7no 7tq 7sk ftea f8cs f8dk f8gi f8gra f8ip f8xp f8yor foeng g2kl g2lz g2od g2ob g2vq g2wj g2sz g5ls g5uq g6nf g6og g6td b4qq, b4yz bb2 bd2 bt2 by8 ilas ilay ilbw iler iler ilgw ilrm ilno bzlaa bzlab bziac bziaf bzlal bzlan bzlap bzlaw bzlib bz2sb bz6sh rbal rbg8 rfa rfb1 rfb5 rf54 ch2ld ch3ag ch3an ch3ij ch9tc zlao z2ac z2xz z3ad z3af z4az z4ac z4al z4ar zixa a2ad a2bk a2tm a2yi a3bd a3ef a3tm a3xx a3yx a5xy a5bg oa3b oa4l oa4z 'oa6n' c5ar cz99x p2fz p3gb eear21 eear22 m1k m1j m9a m9k 19k y1cd yjep ky8 k4ly hu6buc ank bam ber ntt sgc sgt.

#### u1BFT-1CO, C. B. Evans, 80 N. State St., Concord, N. H.

a2cg 2cg 2tm 2yi 2yz 3ad 3bd 3ha 3kb 3xo 5bg b3ad b2 beber ears ar22 ar24 focng f8bf 8bx 8ca 8dp 8gi 8ix 8gp 8ww 8ip 8zm 8jz 5pm 8ee 8yor 8uin g2kf 2iw 2cc 2pd 2zy 2ma 2um 2lz 2od 2nh 2nm 5dh 5fg 6lb 5rz 5is 5hs 6lj 6td 6yd 6yu 6nj 6ry 6al ilno 1gw 1bw 1as 1zw 1bd 1ad 1bb 1ma ky5 y3 19k m9a 1j npb3 pcjj pcl] 2pz oa3b 4az a6n p3kb pr4je 4kt 4rl 4sa 4ur q2lc 2mk 6kw rga2 sard uxk xz bw9 f8z f9c v (naval) ngg npg nwd nar nise nism nisp nisr napg ntt es mni others z4ac gdvb kfuh ch9tc de (Commercial) wvc wvy wvz kel fw byc byz afe kio 717 dio sgr oias ohaa vct utm jae chpz ca. bz1ab 1ac 1af 1al 1aq 1aw 1ib 2ab 5aa 5ab. All crds qsl'd.

#### 1BAD, H. A. Chinn, 30 Coral Avenue, Winthrop, Mass.

6aak 6aao 6abg 6adt 6adw 6afs 6ajj 6ajm 6ako 6akv 6am 6api 6apk 6ank 6aun 6avj 6avp 6awt 6ay 6bad 6bav 6bcs 6bek 6bgc 6bgv 6blz 6bbs 6biz 6bg 6bg 6bgl 6bsf 6btm 6buf 6bvg 6bvy 6cae 6cbj 6ccl 6cdw 6ccg 6chx 6cix 6cpf 6cqa 6cu 6cns 6crz 6ctk 6cto 6css 6cvp 6daa 6dah 6dai 6dam 6daq 6dat 6dax 6df 6ea 6fa 6hm 6hv 6js 6ky 6lr 6ob 6rn 6sb 6wt 6vf 6vt 6sr Taek 7aif 7df 7ck 7it 7kg 7ki 7ny 7ps 7nj 70y 7ru 7tm 7vh 7wu 7xf a2bk a2cs a2rj a2ss a2sw a2tm a2yi a2yh a3sd a3bd a3bm a3hl a3kb a3lm a3oh a3ot a3qh a3xo a3yx a4cm a5kn a5ay abda a5bg a6ag a7bq a7hl a7pf bb2 bj2 bo8 bp7 bt2 bu3 bwl b4yz beber b2lab b2tac b21an b21ap b21b b22ab b25ak Jzsni c1an c1cx c2ac c2bg c2cg c3ad c3ck c3do c3en c3he c3jl c3jw c3ka c3xi c4bt c4fv c5go c3sar ch2ld ch9tc csok1 d7ec ear2 ear20 ear24 f8aix f8bf f8ca f8ct f8dd f8dk f8dp f8ee f8gi f8gra f8hu f8ip f8jd f8jf f8jn f8nn f8xc f8yd f8xc f8gt f8yor f8zo f0cng g2cc g2fm g2fv g2kf g2lz g2nm g2d g2dp g2az g2wj g5at g5dh g5ds g5lf g5ls g5mh g5mo g5pm g5az g5vl g6ah g6al g6kk g6rm g6td g6tm g6yd h9ad hu6aff hu6buc hu6dbi 11as 11ad 11ay i1bw 11er 11p 11nt i1rp 11rt k18 ky5 ky8 19k n1j m1k m1n m5c m9a mdh npcjj npcuu n3gg npb7 0a8b oa4l oa4v oa4z oa6n p3co p3gb p3do p4rtx pr4ur p11fn p11hg p17x1 p11hr q2jt q2lc q3kp rba1 z2ac z2bl z2xz \$af s3f z3as z4ac z4ak z4al z4ar z4as z4av ane aqe c0pz bam bbx kfuh jb jhm jow nem ntt rxrd xda.

#### u2AGI, Karl Rossbach, 620 Wyoming Avenue, Elizabeth. N. J.

4ax 4cu 4fl 4gy 4hu 4tx 4vl 5acl 5acy 5agn 5ajk 5alz 5amg 5ann 5ao 5apo 5agy 5arn 5att 5auz 5ce 5dq 5fc 5gq 5jd 5jw 5kc 5nq 5pa 5qh 5sp 5sw 5uk 6aaf 6afg 6apk 6asd 6bhh 6bil 6bqt 6bvs 6cbp 6ccz 6ci 6clz 6cmi 6cnn 6csw 6cuk 6dcq 6ddx 6fz 6js 6jy 6uf 7ab 7df 7ek 7gi 7ig 7ya 9aiz 9arr 9avr 9bhi, 9bjn, 9bsc 9cgh 9cld 9cye 9dde 9dwd 9eag 9ean 9eb 9egh 9egn 9fj 9gn 9gx 9kd 9nk 9xh clar c4hh c6go g2ec g6ox ilad ilas.

Candida ?

#### u2GX, 40 Broad Street, Newark, N. J.

a2cm a2yi bt2 bwl bw2 b4yz b2lab bzlan bz2ab bz5aa ch3ij dTee car2 ear6 ear8 ear9 ear22 f8aix f8tav f8dd f8dk f8ee f8yi f8yr f8jd f8ja f8jf f8or f8ww f8xp g2bz g2cc g2kw g2lz g2nb g2dp g2dp g2rb g2vl g2vo g2xy g5at g5pn g5pb g5dg g5du h9ad ilac ilas ilay ilbd ilco ilgw iler ilrm l9k m9a oa3b oa3m oa4l oa4z oa6n p3co p3cp pe5yx raas s4dk ssgc smzs zlao z2ac z2gc z2xe z4ag

#### u3VA, Fred Link, 40 S. Beaver St., York, Penna. 40 meter bang

a2an, a2cs, a2cx. a2bk, a2ij, a2mh. a2ss, a2tm, a2yi, a2yg, a2yh, a2gq, a2rc, a2nz, a2im, a2rm, a2cg, a2bb a3yx, a3hl, a3xo a3jp a3wm a3bh a3ad a3tm a3qa a3sn a3bq a3bd a3lm a3yn a3ls a3ef a3bm a3kb a4an a4rb a5da a3bd a3lm a3yn a3ls a3ef a3bm a3kb a4an a4rb a5da a3bh a5xn a5ay a6ag a5bg a7bq ārcs ārcw a7gt a7hl bww b4rs b4yz beber c3ar c3wm ear9 ear20 ch2ld ear21 ear22 f8cs, f8cs, f8sf, f3st f8rbp f8vaa f8jn f8gi g2ce g2sz g5lf g6lj g6td g5qv g2lz g6tm g6uz g2qb g2kz g6qb g6al g6ym g2yq g6yu ilau ilas ilbd ilbw ilma ilno ilgw ilcr ilay kys m9a m1j mjh oa3b oa3e oa4l oa4v oa4z oa6n p3bk p3co pihr pi3aa q2by q2lc rfh4 ssmzs z1ac z1aa z1ao z1ax z1fm z1cd z1af z2ac z2ac z2bc z2bs z2gc z2ak z2ga z2bx z2ad z2mb z2av zzxa z2gj z3ad z3ae z3af z3al z3aj z3dz z3ac z4aa z4ac z4ar z4as z4am b21ab bz1ac bz1af bz1ap bz1aw bz1ag bz1al bz1ai bz1ad bz1ab bz2ab bz5ab ch3ij hu6asu hu6tq pr4ur pr4rl pr4ss c4w c4dq c4gt k1dm inda sgc.

#### u4BL, The Bryant Twins, 315 W. Hillcrest Drive, Lakeland, Florida 40-meter band

#### u3RF, E. Petersen, 1 Cold Spring Avenue, Baltimore, Md.

f8fr f8gi f8gk f8jf f8jte f8yor f8zo g5lb g6kk ilas ilay ilbd ilgw ilno ilrm mjh mli mlk m8st npb7 oa3b oa6n p3co p8gb pr4ur q2jt q2lc q8kp z4am ank bes fl ntt sgc whq srd.

the second state is a second state of the second state.

-----

冏

#### u5KC, V. L. Rosso, Plaquemine, La.

a2ij a3bq a4an bzlaf bzlar bzlib bzlic bz5ab bzrgt clei c2au c3br c3kp c3mf c3mv c3xi c3zb c4ea c4ez c4fv ch2ld ch3ag ch3an ch3ij ch5tc f8eu f8jn f8nn g2lz hu6clj hu6cst hu6dbl i1di i1er i1gw i1no i1rm mlj m9a mjh mxda ostob otkvo ostz prdri prdri q2jo rbal rljz ssgc ssic ssmyy yled yjep ziaa zlao zlax z2ac z2ae z2xa z3af z4ac z4ak z4ai z4as z4ia cz99X. Miscellaneous kfuh gdvb pcuu pt3.

# u6BBV, J. Barsby, 1010 Bates, Hollywood, Calif. 40-meter band

labt laiu lazd lga lid lig iuw lvc 2aj 2bqh 2cqz 2kg 2nz 2sq 3mp 3wm 4fb 4lk 5agu 5aiu 5ako 5dq 5ef 5kk 5rg 5zo 7afo 7dc 7hv 7vr 7wb 7wy 7xf 7zm 8dcd 8dx 8kw 8qb 8xe 9abo 9abt 9adn 9agy 9ara 9bdq 9byh 9bvs 9bwn 9bwo 9cbq 9ccj 9cgn 9che 9ckm 9cs 9cz 9dud 9dxz 9cbj 9elt 9ff 9hb 9kd c4dq hu6buc hu6cdf zlfy z2ac z2af z2bx z3af z3as z4ac z4ar z4xa a2cg a2cm a2cs a2ds a2yi a2zn a3bd a4an a5da a5kn a7cj ch2ld jlaa Tahiti bam pilhr nkf npu npg wvc npm agb.

# u7LQ-71, W. C. Mock, Jr., 1200 Brazee St., Portland, Oregon 40-meter band

a2ay a2bb a2bk a2cg a2cm a2cs a2dj a2ds a2ij a2jm a2jw a2lk a2lm a2re a2tm a2yi an3s a3ai a3bd a3bm a3bq a3ef a3hi a3kb a3lm a3lp a3tm a3xo a3xx a3yx a4an a4rb a3ah a5ay a5bg a5bm a5da a5lf a5rk a5rm a6sg a7cw a7gf a7pf z1aa ziao z1ax abit abrk abrm abag a'cw a'gt a'ipf ziaa ziao ziax zifq ziac ziae ziak zian ziga ziga ziac ziak ziaj z4aa z4ac z4ak z4am z4ar z4av z4xa kfuh hubaff hubaji hubbuc hubelj hufxi hunpm huwyq pilaa pilau pilhr pilcw pilka pick pijaz pinaji pineqq pinnb ilaa. China: glub. Borneo cecq. Java: ane anf. ch3ij. Straits Settlements: gecq ss2se. bz2ab cz99x. Samoa: 6zac numm. oa3e oa4v ssmyy pow fw fi8lbt fi8qq.

### u8AVO, A. G. Waack, 611 Madison Street. Lansing, Michigan

u2bd a2cm a2ds a2jm a2yi a8bd beber bzlab bzlac bzlad bzlaf bzlan bzlir bzlin bzsqi bz5ab ch2ld ilgw mla mlaa mlaf mlb mlx m5c m9a npcjj oa8b oa6e oa4z oa6n pr4kt pr4zi pr4ri q2it rhal zlao zlax z2ac z4ar z4ki raa8 kfuh 6zac npu nism ntt nkf.

### u8BKM, Wilburt C. Gross, 453 Mill Street Conneaut, Ohio 20-40-and 80-meter bands

6aci 6ada 6adt 6aed 6ahs 6aiq 6ais 6ajm 6ajp 6akm Galv Galx Ganw Gaon Gaos Gapk Gapw Gaop Gasd Gasy 6awt 6ben 6bgo 6bgu 6bhg 6bhi 6bih 6bis 6bln 6bmp 6btx Gawt öben öbgo öbgu öbhg öbhi öbhi öbh öbh öbn öbmö öbtx öbvö öcbj öcbö öccö öccs öcgw öchg öchk öcin öcjv öcrr öcsk öctd öctö öctx öcuö öcup öcub öcva öcvw ödag ödat ödau ödax ödh ödyd öcb öbŋ öff ögz ögj öha öhj öhv öih ökg önx öce öci öpy örf ögz övr öwd öxg öyb 7aci 7afj 7ag 7ai 7ay 7by 7cy 7df 7dm 7ef 7en 7ez 7efb 7fg 7gw 7ib 7jf 7ko 7ku 7mp 7mz 7no 7nl 7ok 7or 7ou 7ox 7qu 7rj 7rp 7sb 7sc 7sp 7uj 7un 7uz 7vl 7vn 7vr 7vy 7wj 7wq 7wu 7ww a2bg a2cs a2ij a2tm a2yi a3bd a3kb a3qh a3tm a3wm a3vx a5be a5kn b1ab b2lab b22af b22a b25ab a3yx a5bg a5kn bz1ab bz1ib bz2ab bz2af bz5aa bz5ab ch2ld ch3ag f3bx f3dk f3bu f3yor f8zo g2fm g2nm g2qm g5sz hu6aff hu6buc hu6dcf hufxl huwyq ilas mlaf mlb m5n m9a oa3b of3b p3gb prije rfh4 z2ac z2aq g2xa z3ad z3af z4ac z4ar z4av gdvb jaf kfuh nari nba npl nggi ngg2 smyy wvy 99x. All cards asl'd.

#### u8CCQ, 311 Jerome Avenue, Williamsport, Penna.

U. S. 4af 4ai 4ar 4av 4cl 4fj 4ft 4jk 4ja 4jv 4lk 4oy 4mi 4pz 4rm 5ada 5ado 5ad 5aft 5agn 5ain 5akl 5akz 5alz 5anb 5apj 5at 5atp 5auh 5dw 5eq 5le 5mi 5mq 5ql 5rg 5sp 5yb 6adt 6aem 6afs 6aiq 6ano 6akt 6apk 6awt 6azz 6bav 6ben 6bhz 6bil 6bis 6bpg 6bqt 6bvg 6cah 6ccv 6cgw 6cix 6cls 6cpg 6csw 6cto 6daa 6dab 6dag 6dam 6dax 6ay 6bq 6bx 6cq 6ct 6eb 6fa 6hr 6ih 6rj 6rm 6rn 6sb 6by 7adq 7dd 7df 7ek 7nc 7no 7pr 7ps 7tm 7uz 7wu 7xf 7ya 7zn g2bz g2cc g2kw g2nb g2od g2gh g2sh g2vg g2xy g2yg g2g g5dh g5hs g5nn g5pm g5rz g5sz g6bd g6iv g6kk g6lj g6td g6yu f8cz f8cs f8hu f8ip f8jc f8jf f8mb f8nn f8pm f8xp f8zm f8rbp f8vaa f8yor ilau ilas

ilay ilbd ilco ilgw ilno ilrm bzlab bzlac bzlaf bzlaw bzlan bzldb bzlaq bz2ab bz5ab bz6qu bzeni oa3b oa3e oa4z oa6n oa6r raf2 rbal rfh4 hu6ajl hu6buc hu6dcf npb3 npb7 n2pz mlg mlk m5c m9a mjh csok-1 ssmzs bb2 bj2 bo8 bww bu3 b4yz p3co p3gb ki8 pr4bj v99x zlao zlax z2ac z2xa z3af z4ac z4am a2bk a2cg a2cj a3bd a3kb a3km a3xo a4an a5da a5kn ch2ah ch2ld ch9tc cear9 cear20 cear2 clan clak cldd cldq cldj cldm c2ax c4gt c5ef c5go c8ar bv4 wyc wya syc nit rrn ku1 kozk hz mg e8ar by4 wvc wva sgc ntt rrp kpl kegk pkx pwa nidk ftz. All cards answered.

### u8DCW, Saranac, Michigan 40-meter band

6aak 6aai 6adw 6ael 6aem 6afs 6aja 6aji 6ajj 6akm 6akt 6akw 6alo 6alt 6ala 6amm 6anc 6ano baard baaz 6api 6apk 6aad 6ant 6an 6ant 6an 6anc 6and 6anq 6aoz 6api 6apk 6aad 6awt 6axe 6bac 6bad 6baw 6bim 6bil 6bmj 6bl 6boo 6bpn 6bre 6bre 6brs 6bim 6bil 6bmj 6bl 6boo 6bpn 6bre 6bre 6brs 6bsc 6btm 6bts 6byg 6bvs 6bwn 6bwt 6cab 6cae 6cbb 6cck 6ccl 6cdl 6cdw 6cfr 6cgk 6cgw 6chl 6cho 6chy 6clk 6cb 6ctp 6cuk 6crw 6cux 6cva 6cva 6cv 6bq 6dl 6fa 6ge 6gh 6hv 6jn 6kd 6la 6np 6rj 6rn 6rv 6rw 6ts 6dt 6du 6vr 6vr 6ys 6by 6dah 6dao 6dax 6dbe 6dbg 6dbw 6dcq 6ddo 6ddx 7ay 7df 7hb 7jx 7lq 7ok 7pu 7qz 7sw 7tm 7uz 7uw 7xf 7yc 7zm 7aaj 7adg 7aek 7ajy a2bk a2cs a2j a2mh a2ss a2yi a3wm a3yx a4an a5kn a7gt beham bzlab bzlaw bzlib bz5ab clam cldm c2al c4ac 4al c4cb c4cc c4dw c4dy c4ea c4hf c4hh c5ba c6ef c5go ch2ld ch3ij f8hm f8jn f8tk g2nm g5lf gysp (Scotland) hu6aff hu6bue hu66lj hu6dbl hu6def hu6fxl huwyq iirt mlg mlj mlk mln m5c m9a mjh oa3b oa4v oa6n pr4rx pr4ur q2jt yjcp zlao zlaw z2ac z2ae z2ar z3am z4ac z4av x4fuh aqe bg fw f8z gdvb kflt mdo? nix npm pcll pjc pow pt1 pt2 pt5 sgl sgt vad xam Xda X7u. 6anq 6aoz 6api 6apk 6asd 6awt 6axe 6bac 6bad 6bav

#### u9CN-9CXC, Chicago, Ill.

u9CN-9CXC, Chicago, III. U.S.A.—6aak 6akm 6alt 6asd 6apk 6avj 6ahp 6ay 6bcs 6bfg 6bli 6ber 6bsd 6bgv 6boo 6ben 6btx 6bwn 6btn 6vp 6cvk 6cpg 6chl 6csw 6cto 6cpf 6csx 6cae 6crz 6cur 6cev 6cej 6clj 6chy 6cep 6cel 6das 6das 6dab 6dat 6dah 6ddo 6ea 6ew 6ha 6kb 6kv 6jq 6oi 6on 6rh 6rm 6sb 6uf 6vr 6vz 6sk 6yb 6zbe 7aek 7akv 7alk 7ek 7gr 7hi 7mz 7hf 7ok 7ps 7uz 7vn 7wo 7op r-fa4 rabl bz2af bzlab clar c4cz c4cz c4dy e4fy c4gt c5gt chleg ch2ld ch9tc crfa cz99x czafe g2yb g5nn mlaa mlb mlk mlj mbc m9a mjh pr4kt pr4sa pr4oi q2jt q2rm ssrd sxsmyy wa yr5 z-kfuh rpm nol npn npu nar npg nbt nt ngg alaa a2cm a2cs a2ar a2jr a2tm a2mh a3bd a2yx a3ad a3bp a3kb a3xo a5bg a5hr a5rm zlaa zlax z2ae z2za z2gc z2xa z3af z3ad z4ar z4rb z4al z4ac z4as z4ak.

# u9DWG, J. A. Geissman, 185 Biddle Street, Milwaukee, Wis.

6abg 6agk 6aij 6akm 6akx 6akz 6amm 6aqp 6atv 6awt 6ayi 6azi 6aum 6bau 6bgb 6bby 6bgv 6bhz 6bjx 6bjy 6bjd 6bkv 6bol 6bqu 6bdn 6bmw 6brv 6bur 6bvs 6cah 6ccv 6cgw 6che 6cig 6cmq 6cpf 6css 6csw 6cto 6cub 6cqa 6cbj 6dab 6dag 6dah 6dai 6dam 6dat 6dax 6ew 6hw 6js 6ml 6ox 6tc 6ts 6ur 6si 6sz 6vc 6ws 6xad 6xag 6xav Tabb Taek 7aif 7au 7df 7gb 7ek 7ls 7lu 7ok 7uq 7uz hu6aff hu6buc hu6dbl clar c2bg c3gs c4aa c4gt c5ef c5go pr4fl pr4sa mlaa mlg mlk m9a m6e bzlab g2kf a2yi 44an a5bg a5kn zlaa z2ac z3af z4ak z4am npg npm nitz ktfl (qra?) nkf wqo wiz wir wyv (qra?) nisr.

#### pr4KD, E. W. Mayer, USN Radio, San Juan, Porto Rico 40-meter band

ladi laja lasu latv lavw lay lbdg lber lbhs lbig lbif leep leki lepf lja lkl lmk 2aei 2aev 2alw 2aqi 2arm 2awf 2bbb 2bhf 2bkl 2bkr 2bl 2box 2bqb 2bg 2bel 2bul 2bw 2bxj 2byj 2eab 2ee 2eej 2eds 2eff lehk 2ejd 2ejj 2erb 2etn 2eua 2ezn 2fo 2jn 2mk 2oe 2os 2py 2uk 2xc 3bmc 3bs 3gd 3hu 3sh 4dm 4fh 4kp 4oy 4pz 5agn 5akn 5atz 5rg 5sp 5tp 5za 6aij 6azq 7df 7el 8ahk sair 8apo 8avk 8bp 8chk 8cmm 8dan 8dft 8dh 8gk 8jw 8kw 8ww 8xae 9apn 9bi 9bjm 9bna 9bqa 9bqu 9bvh 9ekm 9epm 9evu 9eag 9ny 9og 9ox 9wi 9za blbz bu3 bziae bzlan bzlia bz6qa eldd e3xi q2le g5bs g5mq g5rg g6nf g6ye g6zi f8bf f8hf f8ix f8jn f8nn f8gra k4lv npb3

n2pz ilad ilay ecar23 ccar24 ssmuk ssmzs naw nba naj nosn nari wse kuhn kio keck sgc pow rgt.

#### Harry Kidder, U.S.S. Blackhawk, c/o Postmaster, Seattle, Washington 30 to 45 meters

#### lazo lemp lere 2ag 5aif 5ain 5amw 5aqi 5atv 5auz 5heb 5kn 5mm 5nw 5qw 5sd 5xaba 5zai 6azf 5auz 6abg 6ado 6adt 6aff 6ahp 6aji 6aji 6ak 6akw 6akx 6ann 6ano 6anr 6ase 6atn 6awt 6haz 6beh 6bhz 6bih 6bil 6bjd 6bjx 6hq 6bqe 6btm 6bue 6eae 6ecu 6ere 6ezw 6ehe 6chl 6cil 6cj 6clj 6clp 6eou 6epg 6eqa 6equ 6erj 6esw 6ctd 6eto 6eum 6daz 6daj 6dao 6oax 6oen 6dn 6ea 6hm 6ji 6js 6kb 6kg 6kt 6la 6nx 6ob 6oi 6pn 6rj 6rp 6rw 6uf 6uc 6wi 6xi 6zae 7adm 7aku 7bb 7ek 7gr 7ho 7lq 7tm 7uj 7vh 7wu 8bau 8xe 9ado 9asr 9eby 9ety 9ek 9elt 9xi 9zl fxl kfuh ngy nisu ngg npl npm npn ngu nggl ngg2 ngt nugm nugg wh.

ngg2 not nupm nung whi. oa3b oa5e oa3z oa4a oa4l oa4z oa5z oa6a oa6n oa7b olsr rebš lpw plz a2bb a2cg a2cm a2dp a2ds a2gh a2jw a2lk a2rd a2rj a2ui a2yi a2yr a3ad a3ak a3bd a3bl a3bm a3bp a5de a3ef a5hl a3jp a3kb a3lm a5gh a5ta a3tm a3wm a3xo a3yx a4at a4rh a4wi a5ah a5bg a5bo a5da a5ho a5lf a6ag a5bo a6cj avit aviz bpz b82 b2lab bzlac bzlaf bzlaq bzlar bzlar b2lac bzlab bzlac bzlaf bzlaq bzlar bzlar b2the bzlia bzlag bz2ab bz2af bzbaq ac4gt chleg ch9te fc8em gfup andix ane pkx pkh g2kf g2io g2lz g2nm g2od g2sz g2xy g5lf g5sh g5nf g8to f8ug f8ug f8bl f8bf f8dk f8gz f8bsf f5jn f8ki f8tk f8ug fw fi8bl f18qq hva x2bg g15nj ilre ilcs j1aa j1kk j1pp mlaa z1aa z1aw z1ax z1fq z2ac z2aq z2ax z2bx z2iz z2xa z3ad z3af z4ac z4ag z4ak peidh pe6mk pe6yx pe6zk ear6 ear8 ear21 ss2se anf bam crp iz 6b 82e.

#### J. M. Miller, U.S.S. Seattle, Panama to Mexico

lac laep lajp Ibes Ibhm Ibxg 1fv iga lid 1jl 1wd 2aec 2aef 2ahk 2ahm 2aim 2ate 2eel 2gk 2ha 2kg 2ku 2no 2px 3bhl 2bwj 3by 3ea 3ck 3ld 8lk 3mf 3wa 4aab 4cj 4cu 4dk 4ft 4hl 4hv 4kn 4mm 4pf 4rd 4rm 4sa 4vq baab 5aac 5aav 5aay 5acl 5acy 5afg 5afg 5agu 5agw 5ahg 5aid 5ain 5ajk 5akt 5anw 5apo 5ag 5adf 5aqp 5art 5aqv 5arh 5atw 5auz 5awa 5awf 5dg 5eb 5ft 5hs 5jd 5jf 5og 5yl 5ad 5uk 5wp 5ww 5za 5zai 5zo 6abg 6adt 6afs 6ahp 6akx 6alt 6anc 6anq 6aon 6aos 6apk 6asy 6auf 6awt 6axw 6bhq 6bjd 6bjl 6bjx 6bmw 6bon 6bts 6buc 6bvq 6bvr 6cgw 7aul 8ay 3hau 8bes 8bw 8bzu 8cd 8agh 8art 8aly 8atx 7auj 7aek 7zm 8acx 8adh 8adg 8aks 8alr 8aly 8atx 7auj 7aek 7zm 8acx 8adh 8adg 8aks 8alr 8aly 8atx 7auj 8ayi 8bau 8be 8bw 8bzu 8cd 8cgh 8evq 8ded 8dpi 8gz 8it 3jn 8kw 8pl 8xe 8xf 9abn 9adn 9ady 9afk 9ael 9agi 9ajq 9alt 9aon 9asm 9atq 9baz 9baz 9bhw 9be 9bht 9bh 9bhn 9bha 9bas 9bas 9baz 9bat 9bun 9bv 9bvh 9bzu 9eca 9exm 9ezz 9dau 9dge 9dgr 9dgz 9dlt 9do 9dol 9dpl 9dpu 9eam 9eel 9ch 9eiz 9eji 9ek 9eli 9el 9eji 9fu 9im 9np 9sd 9wi 9xi 9xw.

#### c9AL, A. H. K. Russell, 6 Mail Bldg., Toronto, Ontario

cšar cšwm bz2ab fšjw fšřbp fšyor g51f i1bk m1n m1k osén učoi učeby kegk kflt z2ac z3af z4ac.

#### ch2LD-3AG, Luis M. Desmares, Casilla 50D, Santiago de Chile 40-Meter Band

U.S.A.: iano lacl laiu iall, iar iban ich ickp icmp iga ird iuw ivy iyb 2agq 2ahm 2bw 2cjj 2cxl 3brw 3bux 3cc 3cel 3cchg 4aah 4bu 4cu 4fl 4rm 4rq 4rz 4si 4tv 5aab 5ac 5acl 5adk 5aij 5ako 5aky 5akl 5amw 5atp 5ahg 5agn 5atx 5ajj 5ov 5ew 5fc 5gj 5hy 5he 5jf 5ng 5og 5rg 5sd 5sp 5up 5xa 5xau 5xai 6afg 6aiv 6akx 6anr 6agp 6asd 6ay 6awt 6at 6apw 6aim 6bbv 6bhz 6bjx 6bjy 6bwm 6bls 6bur 6bsc, 6cah 6cbb 6cgw 6cix 6clt 6cuw 6cvp 6cvw 6cur 6css 6cat 6cul 6cto 6cqa 6crp 6ctp 6daa 6dag 6daa 6dau 6dat 6dax 6dbl 6eb 6ha 6hm 6if 6ml 6kb 6oi 6qi 6js 6vmi 6vr 6xi 6yb 6df 8abo 8aly 8bce 8bpl 3cau 8ckm 8ccm 3df 8djb 8gz 8eq 8tx 8xe 9adi 9aio 9adk 9ado 9apn 9aot 9bmd 9bxg 9bzi 9bos 9bht 9dte 9dmz 9dud 9duc 3db 9dau 9eky 9ebj 9eli 9eiz 9eel 9fj 9jh 9kv 9nv 9pn 9wo 9xi 9za 9zt a2y a4an clar c2bg c4gt c5go födk f8it f8jn f8xn hu6aff hu6ajl hu6buc hu6dcf hu6ta hu6xl ilgw jlan j1pp oa8b oa3e oa4l oa4z m1aa m1b m1j m5c m9a oa6n pilaa pilhr, Samoa 6xac zlao z2ac z2ac z2aq z2gk z2gj z2xa z3ab z3ad z4ac z4af z4ar wyd nqtn.

#### J. and G. Bivort, 37 rue Elise, Brussels Belgium

#### f8SAX-8TBY, via Journals des 8, Rugles (Eure) France 40-meter band

40-meter band iaao laci iada iain lair laiu lahb lajx lakz lapv iaw jaxa lbgq lbhm lbke iblp ibxg ical ich ick ickp icla ienf iemp idi ief igr iije ikk ikmk iouf ird irr isw iur iuw iwi iyb 2aes 2aev 2agg 2aky 2bee 2bee 2bl 2brb 2bsl 2bxj 2cgi 2cji 2cmf 2cms 2cpd 2cvj 2cxl 2cyx 2fo 2mrd 2pp 2rv 2uk 2vf 2zv 3ab 3aha 3au 3auv 3bh 3bhv 3bwj 3cdv 2dh 3hg 3jb 3jo 3jw 3pf hen 4gw 4fm 5io 4ok 4tv 4ut 4ux 8ada 8aib 8aly 8bgn 8cbi 8ccr 8cvi 8don 8gz 8xe clar c2ax c2be c2bg c2tx bzlab bzlae bzlib bzlin bz2ab fi8lbt pr4je pr4sa y5bk egeh nari not. All cards qsl'd--Pse qrk my sigs?

#### g2BQL, C. A. Richardson, 20 Craignish Ave., Norbury, England 40-meter band

40-meter band ibux leab ical lecx lemx lenf ienp leo icoj iga laao laff laiu lak lare laur laxa iazd ibhm Ibj ihn lill ikk lmk imy ipx law lsz lyb Zaes Zafo Zahm Zaky Zarm Zate Zawy Zbbx Zbir Zejj Zerb Zetf Zeyx Zgk Zgp Zih Zkk Zmk Zmm Znb Znz Sahl Sauy Sbms Scah 3dh 3ld 4la 4rz 5atx 5fu Tew Saj Sbde Sdgo Sdm Ser Sin Sxe Sxs 9adk 9ado 9anc 9bna 9dge 9dxn 9ug a2bd a2bk a2cm (fone) a2yi a3bd a3bk a3kb a3wm a6cg bzlab bzlac bzlao bzlaq bzlar

and the second second

bzlau bzlaw bzlib bz2ab bz2ad bz2af bz2bi bzsql elak clar c3kp ch3ij ch9tc ycrp yjcp jlaa pe6yx pe6zk pe6zm pilhr pr4je pr4rx pr4sa rbal rdb2 rlpz x2m (qra?-zlax z2ac z2yr z3af z4ac z4as z4wr z4xl a5al bm2cq hva hw hzg kvo kwo.

#### gi6YW, T. P. Allen, 19 Ardgreenan Drive, Strandtown, Belfast, N. Ireland Below 50 meters

labz labl lahl laiu lav lala iaof lapz ihen ibqt ibz ical icij icmp iga igr ird irr isw ixm ixz 2acp 2ahm 2arm 2atc 2av 2brb 2ccl 2cpd 2crb 2cxi 2ev 2or 2uk 2xbb(?) 3brw 3boj 3cah 2chg 3jw 3mv 3pf 4bl 4gf 4kt 4rx 4rz 4sa 4tf 4tv 4ur 6art 8ccq 8dbb 8dgo 8zr 9dqu pilhr pineqq pi4aa(.) pi8aa oafz oa6n bzlab bzlac bziad bzlaf bzlak bzlal bzlan bzlao bzlap bzlar bzib bzlic bzlak bzlak bzlal bzlan bzlao bzlap bzlar bzlib bzlic bzlak bzlak bzlak 2c2m a2ds a3bd a3bg a4rb a6ag clar cldd c2ax y2bg fi8qq fi8ibt. Various geft nkf not ntt nrk tuk rcrl. Qrk gi6yw? All cards answered.

#### Truxillo Railroad Co., Telegraph Department, Puerto Castilla, Honduras.

laso lamd lar lawe lco lpl 2acp 2ahm 2b 2box 2mu 2nz 2wh 2xaw 2xs 3sai 4aa 4ac 4av 4bl 4fs 4ft 4fx 4jr 40k 4tv 4xu 5aab 5aad 5aaf 5acl 5ahp 5ain 5ahp 5ame 5apm 5fc 5ft 5gn 5nq 5sd 5zl 6abg 6bhi 6bhz 6bjd 6bqt 6cae 6css 6cuw 6kb 6xi 8aul 8byn 8cco 8csr 8don 8gk 8jn 8xe 9aac 9abt 9bbw 9bdh 9beg 9bjz 9bzi 9ckm 9cnt 9cxc 9dbw 9drs 9eez 9eff 9im 9kg 9mn 90o 9zt mbx miw min q2lc zero-2ld pr4sa pr4je g2sz s3jh plae h8kp agb agz byz fw gbl ca kbh kdka lpz nar nba nkf pkx ug ur wgy wb wc wrf wry xam xda.

### ch9TC, Los Andes, Chile

iaao lbcc ifs 2akb 2apv 2cns 2cxl 3ab 4ai 4rm 4rz 5ain 5amw 5agz 5atz 5awf 5dh 5dq 5fc 5ms 5nz 5sd 5sp 5za 6aff 6afz 6aiv 6ajm 6apk 6asy 6azw 6bam 6bfc 6bhz 6bil 6bjd 6btk 6bjl 6bjz 6bl 6bpg 6buc 6bvg 6czz 6cdw 6cia 6cix 6cqa 6ct 6cto 6cuk 6cur 6daz 6dar 6dau 6dax 6dbg 6fa 6li 6mb 6ml 6nx 6oi 6sv 6uf 7df 7en 7nf 8ze 9adk 9ado 9aot 9axx 9bkj 9bmd 9cet 9che 9ck 9ctg 9cxc 9ded 9dqr 9dqu 9du 9ebj 9nv 9co 9pn a2bk a2rd bb2 b4yz g2bz g2cc g2nm ilas ilgw mij m9a oa8e oa3f zlao z2ak z2bx z3ai. Unknown age bam pt.

#### i1ER, Santangeli Mario, via S. Eufemia No. 19 Milan, Italy New Calls

lapv layl Ibad Iben Ibmd Lefi Ich 1kj 1ii 1jy lwy Zaep Zaev Zaje Zalz Zatc Zatk Zauh Zav Zbum Zewr Zevl 2im Zeu 2pc 2px Sacm Sain Shqj Sbrw Segs Spy Stp 4aze 4bj 4bl 4fj 4ft 4kj 4pi 4rx 4si 5ac 5acl 5mak 5sd 5yb 6mu 7wu 8afq Sagq Saj Saol 8axx Sbem Sbed 8bfn Sbkm 8bv 8cbi 8evq 8dbb 8doy 8eb Sew 8fp 8lik 8ul 9bsc 9cul 9cyr 9ek a2cg a2ij a8ef a4an bzla bzlal bzlao bzlar bzlaw bzsni cZac z2pc q2lc mša m5c pišas pied8 rdb2 z2ac 23af z4ac. Miscel-Ianeous: geft 3kp kw9 mt sgt nmr.

#### SQ2 Livio G. Moreira, Paula Gomes 6, Curityba, Brazil

laao 1bgq lcaw 1ckp 1yb 2ahm 2apc 2apy 2blm 2byc 2gk 3ahl 3ft 3mv 4bu 4dm 4rz 5ahr 5xau 5yd 6bhz 6buc 6cgw 6oyb 7df 3aly 8bpl 8cau 3dpa 8oq 8vx 9adk 9bpb 9cur 9dqu bzlas bzlac bzlat bzlac bzlat bzlah bzlai bzlal bzlan bzlao bzlaq bzlar bzlav bzlaw bzlax bzlay bzbc bzlbd bzlbg bzlia bz2ab bz2ac bz2af bz2ak bz2sp bz5ab bz5ab bz6aq bzsqi bzsqi c9cx ch2ar ch2ld ch3ag f8jn pinajd oa8b raað raa7 rbal rba2 rba3 rdd7 rde2 rdh4 rdh5 rdx1 rfb5 rfe6 rfg 7 rfh 4 rfh5 yjcp yckw. Miscellaneous: fw nkf npl kdka pcil pcuu wgy wiz wqo.

#### z2BN, S. Hislop, 8 Fitzroy Road, Napier, N. Z.

laep lal lbux lci lck luw lyb 2abk 2agq 2ahm 2amp 2ap 2bw 2cg 2cxi 2czn 2me 2xac 3agq 3bwt 3cin 3ld 3sk 4bu 4rz 5ahg 5akl 5dz 5fc 5hy 5nw 5qa 5vm 5xau 5zai 6abg 6adw 6aed 6ajj 6aka 6akm 6alt 6aos 6aps 6arw 6avi 6hbz 6bil 6boa 6btx 6cgw 6che 6cin 6cmg 6csx 6ct 6ctx 6cur 6cuw 6dar 6dau 6dl 6fg 6hj 6hm 6hv 6if 6ii 6kb 6nw 6ob 6ol 6rd 6rm 6rw 6uf 6vq 7aaj 7adm 7ay 7hb 7ho 7it 7no 7vq 8alf

— in the second seco

8bww Sccb 8ded 8dri 8er 8gz 8nx 8pl 8xe 8zk 9aac 9afp 9aon 9bn 9bsc 9bsg 9bta 9bzi 9cet 9cfy 9civ 9cn 9coo 9cz 9czy 9dez 9dge 9dkq 9dr 9dud 9ecl 9eji 9ela 9eli 9fj 9im 9kb 9nk 9uq 9vq 9wi 9zt Alaskan 7sm c3afp c3fc c3nc c5ag f8bf f8cv f8jn f8tk f18qq hu6aff hu6buc hu6est hu6def hufxi ilas ilgw ilrm 1ima mlij m5c nosn pilhr pi3aa aqe bam naj yicd.

#### J. da Rocha Saraiva, Lourenco Marques, Portuguese East Africa

laci lah lair lain lamd lan laof lbgg lbgi lbsd lbst lby lcak lcaw lemp lqx ljr lmy lsi 2agb 2aim 2ain 2aky 2als 2amj 2aul 2bse 2cey 2cft 2crb 2ds 2qw 2mk 2mu 2op 2um 2wh 2xt 3agg 3bmz 3bwj 2de 3hg 3pb 2pf 3po 3pz 3wb 3xt 4aa 4aah 4ac iav 4cu 4dk 4eg 4er 4fr 4in 4iz 4je 4jk 4jn 4js 4nw 4pl 4pz 4se 4xe 5aa 5acl 5adz 5akl 5am 5ard 5atp 5fc 5hi 5jf 5mi 5gs bsd 5se 5ux 5zai 5zl 6aak 6abl 6ael 6aje 6an 6ana 6ano 6aps 6agp 6ase 6at 6au 6azp 6beo 6bis 6bpg 6bl 6btd 6caw 6cb 6cbg 6cco 6chx 6cin 6cix 6cnn 6cpf 6eqa 6cqw 6ct 6ctd 6cuw 6dab 6dag dam 6eb 6fe 6ha 6hu 6ih 6ji 6kg 6oa 6oi 6tg 6ut 6sr.

Sada Sam Same Satr Sav Savl Savo Sawa Shau Sada Sam Same Satr Sav Savl Savo Sawa Shau Sbds Shen Shf Shnh Shg Shaf Sbt Sbww Scau Schr Seeg Sego Scyi Sadaj Sdan Sdem Sdgs Sdif Sdim Sdgz Sdw Sdzm Neb Sedq Seq Skc Smc Snx Ssi Ssj Sul Sza Szk Szr Daey Paig Day Daim Daby Dhwe Deca Deci Davj Daxx Dbht Dhme Dhm Dhpb Dhwe Deca Deci Deip Octg Devn Devi Ddc Ddp Jdpl Ddud Dece Dhp Dmx Dnv Dog Doo Dpo Dsw Duk Dvo Dwo Dxi Dxh Dzd. (20 meter band) Iel Ird Zxi Gxg.

#### z2GA, J. Johnson, Brooklyn, Wellington, N. Z.

lein luis lemp laao lyb lani 2tp 2acs 2csi 5agn 5zai 5uk 5ay 5iif 6csk 6ap 6bon 6bol 6buc 6alt 6des 6csn 6btm 6cah 6chk 6bls 6cx 7aay 7ack 9uq 9bmm 9rm 9xi 9ave 9zt 9hj 9dmz 9bzi 9uu pilhr ilno hufxl hu6aff hu6def hu6aje hu6cht huwyl g2lz 1%in f8hf f8tk ch2rm el9tc bzli bzsni a2mh a2tm a2yi a2yh a2eg a2rm a2cm a2gn a2os a2so a2wm a2hk a2ns a2lm a2vb a2ds a2hn a2ij a8hl a3xo a3ef a3ap a3kb a2yp a3gh a3hd a3wm a3jk a3ad a3ag a3tm a3ym a3cd a4an a4rb a5da a5ay a5kn a7dx a7dq aqe kfuh wvc wpm bam via fw npm npu neqq.

### A.R.R.L. Information Service Rules

1—Before writing, search your files of QST. You will probably find the answer there.

2-Do not ask for comparisons between advertised products.

3—Be reasonable in the number and kind of questions you ask.

4—Put questions in the following form: A—A standard business size (not freak correspondence size) stamped, self-addressed envelope must be enclosd.

B-Write with typewriter or ink on one side of sheet only.

C-Make diagrams on separate sheet and fasten all sheets together.

D-Number each paragraph and put only one question in a paragraph.

E-Keep a copy of your letter and your diagrams.

 $\vec{F}$ —Put your name and address on each sheet. We cannot spend time digging your address out of the callbook.

G-Address all questions to Information Service, American Radio Relay League, 1711 Park Street, Hartford, Connecticut,

# Correspondence

The Publishers of QST assume no responsibility for statements made herein by correspondence





### Greeting to the High Schools

(The following radiogram from Honolulu has been received at Headquarters via 7AFO, R. G. Olson, Tacoma, Wash., orig-inating at 6CLJ, the station of Masayuki Hismato, Honolulu. Incidentally, this is quite a message to come over that distance.-Ed.)

McKinley High School, Honolulu, Hawaii.

Greetings to all mainland high school students via the American Radio Relay League, Inc., Hartford, Conn.:

On behalf of the two thousand students of McKinley High School, Honolulu, Hawaii, I send greetings to high schools in all parts of the United States.

We feel very near to you all, right now, in spite of the more than two thousand miles of water separating us from the mainland. In spite of our location and the great diversity of races, we are progressing in our student body. We are Americans both by birth and choice. The races repre-sented in our student body are: Anglo-Saxon, Spanish, Portuguese, Japanese, Hawaiian, Chinese, Porto Rican, Korean and others.

Our high school has now four splendid new buildings, with an auditorium seating approximately two thousand students, to be built this year. Our courses and subjects are much the same as those taught all over the United States. Just now we are reorganizing our student body government. We take part in all kinds of athletics and support our teams with as much loyalty as that shown by any other high school. Our high school paper, the "Pinion," goes to all parts of the U.S.

We extend a warm Aloha to you all. Miles E. Cary, Principal, McKinley High School.

### Sulphur Insulation

1311 Spring Road, N. W., Washington, D. C.

#### Editor, QST:

Sulphur is a useful insulator for many purposes. It has its weak points, however. Sulphur exposed at summer temperature in a laboratory where mercury is present will acquire an invisible and conducting coating of a sulphicide of mercury. This impairs the insulation. The coating can be removed

with sandpaper. This effect was called to the writers attention several years ago in a course on radium by Dr. Herman Schlundt of the University of Missouri. It is not difficult to melt and cast sulphur. This can be accomplished with little or no odor if care is taken. Use a large tube or deep vessel. Do not heat too hot. Sulphur melts and runs fairly freely, and then at a higher temperature becomes stiffer and turns dark temporarily. There is considerable shrinkage in sulphur castings, pipes or holes forming in the interior. By pouring carefully and following up the shrinkage by additions of more melted sulphur, a more solid piece may be secured.

Sulphur is a good insulator for electrostatic charges, as for instance in electroscopes. It was interesting to learn from QST that it also has small dielectric losses. Melted sulphur has been poured under the bases of heavy machinery to set and hold it. Sulphur, however, will crack under some kinds of mechanical shock. Experience with it in radio should be carefully noted. -C. A. Briggs, 3CAB

### A Good Suggestion

56 Humber Road. Blackheath, S. E. 3, London, England.

Editor, QST:

I have just finished an hours watch listening to you fellows in the U. S. A. call-ing CQ and CQ Europe. It appears that much of the trouble in getting QSO is due to the fact that we are uncertain what waveband you chaps are going over to listen on, with the result that we may be shooting perfectly good juice into the sky and you are listening many meters off our waves. The real trouble lies in the fact that whilst all you fellows are around about the same wavelength, the European amateurs vary widely, especially in the continent. Then there are the BZ's and others on your side, some above and some below your bands. would put forward as a suggestion for the consideration of the hams that the wavelength or wavelengths on which you will listen be indicated during the CQ call, and a new QR signal be manufactured for this purpose. Thus: 'QRHH 30 45" would mean that when you finally get through CQing you will listen on the band between 30 and 45 meters.

The result,I am sure, would be more QSO's. For instance, on one occasion J

heard a BZ on 35 meters calling a U whom I had heard just before. The BZ goes over and gets no reply, and I heard that he didn't. On other occasions I have chanced calling him, wondering all the time whether this bird will be looking around at all, and if so whether on my wavelength, 45 meters. If I knew he would be listening around my wavelength I could call and be reasonably sure of a QSO. The above QRHH should be used only when calling or answering a CQ, and not otherwise. Hw, OM's?

-R. Bloxam, g5LS-

### Rotten QSR

#### 1476 Broadway, New York City.

#### Editor, QST:

Sometime ago we decided that if we could get a shack on top of a prominent hotel we could accomplish a lot of DX and relay work. It was intended to use the shack as a station and also as a meeting place for hams. We put the proposition up to the management of the hotel. Their verdict was sure and exact. If we could prove the value of amateur radio in relaying some of the guest's messages to distant points then the hotel was ready to allow us to use their roof and even provide a shack for it. We solicit-We received messages for ed messages. Germany, France, British Columbia and other DX points. Not having sufficient Not having sufficient power ourselves we relayed them to 2FK whose records show they were sent on their way.

Days passed. We sent out tracers. More days went by. Still no answers. These messages are on the hook or in the wastebasket in some ham station, and are staying there. Our shack is no more a possibility. Amateur radio has received a serious setback in the eyes of over 300 B.C.L.'s who had begun to think that brass pounding was done by really serious thinking men. Evidently we can relay over pre-advertised, prearranged schedules at prearranged times but otherwise our efforts are wasted and we become mere tinkerers with our "Hws the note, OM?", "Wts my QRH, OM?" "Pse send card, OM" and other such stuff which we term doing relay work.

Something has to be done. This sort of stuff simply has to stop, or amateur radio will always be the nervewrecking muddle of mere nothing that it is now. Send out your messages within 48 hours and not 48 days. Then and only then will amateur radio be on the footing it was in the good old days long past.

> -L. M. Horowitz, 2AIA -K. A. Kopetzky, 2AIA

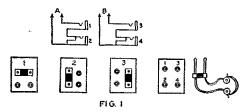
### Better Multiplex Work

At Sea, --ss West Jester, KUDG.

Editor, QST:

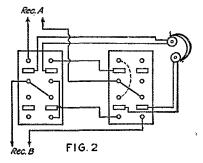
QST

In connection with the article "Multiplex Reception" in March QST, the following might be of interest: Here aboard ship I am obliged to keep a fairly sharp watch on 600 meters while at sea, and at the same time I frequently want to copy long wave



press or short wave ham stuff. The duplex stunt was originally accomplished with a plug and jack transfer scheme as shown in Fig. 1. Four jacks were mounted at the corners of a square on a piece of bakelite, and two plugs were tied together so that they fitted the jacks, either across or up and down With the double plug in position 1 a separate phone is connected to each receiver Turning the plugs upside down in the same pair of jacks "change ears". In position 2 both phones are in series on receiver A only, and in position 3 both receivers are in series on receiver B.

Later on I substituted two 4 pole double throw anti-capacity switches for the plug



and jack arrangement. The hookup is shown in Fig. 2. With both switches up both phones are in series on receiver A, while when both switches are down the two phones are in series on receiver B. With the left switch up and the right one down the duplex arrangement with one phone on each receiver is secured. Remember that the switch handles move in a direction opposite to the blades on the anticapacity switches, though.

-L.O. Doran, KUDG

### P. R. R.

Operating Department, Pennsylvania Railroad System, Philadelphia, Penna.

Mr. Hiram P. Maxim, American Radio Relay League, Hartford, Conn.

#### Dear Sir:-

The period of the A.R.R.L. emergency service for which we arranged with you is over for this season. Fortunately there were no emergencies which developed during this time that made it necessary to call on the League members for assistance, but from the tone of some of the correspondence, it is evident that some of the enthusiasts would have enjoyed handling some real messages just to prove that they were equal to the occasion; and we believe that they could have done it from the results of the tests toward the latter part of the period.

The League organization and the members who participated in these tests ,also those who stood by in readiness to bridge a gap or handle such messages as might be assigned to them, are to be commended for the excellent results in handling the test messages, and for their loyalty in standing by the League, doubtless sacrificing their own pleasure for the sake of carrying on.

This service is in the nature of insurance against interruptions to our communication system caused by severe storm conditions which usually may be expected to hit us somewhere during the winter months. Prompt and accurate communication is essential in transportation work, especially during emergencies when assistance is necessary for the relief of passengers or the prompt handling of perishable freight, etc. This kind of communication, handled promptly and with accuracy is what the tests were intended for, and there was a noticeable improvement in the later tests.

It is hoped that the pleasant relations established through the medium of this emergency work will have proved beneficial from every standpoint and that they may continue in the future, also that arrangements may be made this fall for a resumption of these activities.

With kind personal regards and best wishes to you and all the members of your organization who participated in any way in this emergency work.

> -J. J. Johnson, General Superintendent Telegraph.

### Shut In?-Not with a S. W. Set

208 N. Jackson Ave., Kansas City, Mo.

Editor, QST:

For three or four months I have been one of the many who have been causing QRM on 40 meters. I am what is generally known as a "shut-in", but I do not feel shut-in any more. I have to lay flat on my back all of the time, and can use only my left arm. Last November 9ADR made and installed a 5-watter transmitter for me. He also made a change-over switch to be operated by means of two strings. He put a six foot extension cord on the key and put a switch in the primary of the power transformer. I can work the set very easily and I can usually get back on the air as quickly as the other fellow, 9BMP gave me the tube for my transmitter and 8EQ made my receiver.

The first station I worked was 5ATX and when I heard him calling me I got so excited I didn't get a single word he was sending. I asked him to repeat and he did, but I didn't do any better the second time. 6BQ was the second station I worked. Since then I have worked many stations. I usually operate in the morning or in the afternoon and find no trouble in connecting with a lot of fellows who will "chew the rag" with me.

9ADR is the call of Ray Scrivener. He is a regular "ray of sunshine", too. Whenever anything goes wrong with the transmitter or receiver he always comes over and fixes me up. You hams are a mighty fine bunch of fellows and I am mighty proud to join your ranks.

-Max J. Colvin, 9WV

### An Italian Contest

Viale Maino 9, Milan, Italy.

Editor, QST:

The National Radio Club of Italy has organized a contest for Italian hams. This contest will occupy the period of April 1st to December 31st 1926. A prize is to be awarded for each of the following accomplishments: (1) Greatest distance for communication on wavelengths below 5 meters; (2) Greatest distance obtained in 10 radiotelephonic communications; (3) Shortest wavelength produced and received in a radius of 200 km; (4) Greatest number of two way communications with stations over 5000 Km. away. In all cases the power input must not exceed 200 watts.

All foreign amateurs are kindly requested to send their QSL directly to the amateurs in the contest or to Ernesto Montu Sec'y General, R.C.N.I., Viale Majno 9, Milan, Italy. We would especially draw the attention of the foreign amateurs to the fact that QSL to the *radiotelephonic* transmissions will only count when the speech was received perfectly clear and was perfectly comprehensible. The QSL card should be so worded that this will be apparent.

-Ernesto Montu, i1RG

### The Tone Meter

Editor, QST:

20 Duryea St., Springfield, Mass.

With reference to my article in the January issue of QST, "The Tone Meter", the following has been called to my attention. With the rectifier and filter system on no load, the tone meter should read zero. This is because the filter condensers build up to the peak rectified voltage value and the voltage remains constant there. However, if the meter does give a reading, it is an indication of leakage current, either backcurrent through the rectifier or leakage through the filter condensers. Therefore if the meter reads other than zero on no load, a very bad condition exists as leakage or back-current tends to destroy filtering action. A small back current with chemical rectification has to be tolerated.

Perhaps this information will be helpful to readers of QST.

-L. J. Wolf, 9DKT

#### NOTE

The cuts reproduced below were omitted from Mr. Tannat's letter which we printed in this Department last month.

Strip for upper window frame to rest on.

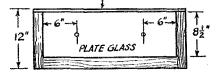


FIG. 1

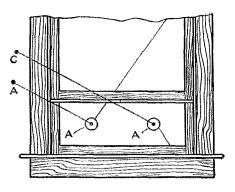


FIG. 2 SAY YOU SAW IT IN QST-IT IDENTIFIES YOU AND HELPS QST



YES SIR, ERETRIA, WHEN I CALLED BABYLONIAN ZAE ON MY U.V.199 HE CAME RIGHT BACK AT ME.




65

# THE SUPER-SYNC The Synchronous Rectifier That Can Be Filtered

The Super Sync is the only synchronous rectifier that can be filtered using ordinary type of filter circuit. Tests prove that the Super will stand up under constant use without giving the least trouble. The only attention required is an occasional oiling of the motor bearings.

The Super is rated at 4000 volts 250 M. A. This



is usually sufficient to supply the average amateur transmitter.

The commutator on the Super is eight inches in diameter and is turned at a synchronous speed by a 14 H. P. Synchronous Motor. This motor can be supplied for either 110 or 220 Volts 50 or 60 Cy.

PAT. PENDING PRICE \$75.00 F. O. B. ST. LOUIS


MARLO ELECTRIC CO..


5241 Botanical Ave., St. Louis, Mo.





# **Short-Wave Apparatus**





### The Very Best in Receiving and Transmitting Inductances RECEIVING

Basket-wound with heavy triple-cotton-covered paraffined wire.

Electrically efficient and mechanically rugged.

Each coil rigidly secured to Radion strip on which nickeled bronze plugs are mounted.

Adapted to any circuit. Complete set of five coils and mounting strip has wave-length range of 12 to 120 meters with 100 µµfd. condenser. Price, complete set, \$4.50.

Calibration-Each coil of each wavemeter is separately calibrated. This means that each instrument is accurate. A wavemeter that is not accurate is a very useless piece of apparatus.

Calibration Curve-Three curves drawn in different colors give the readings for the three coils. The chart is neatly covered with a transparent material and bound with black tape. This makes it dirt-proof.

The wavelength ranges of the coils are: Coil No. 1-Black Curve. 20 to 80 meters. Coil No. 2-Red Curve. 74 to 200 meters. Coil No. 3-Green Curve, 200 to 550 meters.

### TRANSMITTING

Unquestionably the finest short-wave transmitting inductance on the market.

Flatwise-wound nickel-plated copper strip on moulded glass separators.

Made in two sizes; type L, 5 inches diameter, for 40-, 80- and 150- meter bands and type S. 2%4" diameter, for 20-meter band and lower. Price, single unit with three clips, \$5.50;

double unit (pri. and sec.) with glass coupling rods and six clips, \$11.00.

> The REL Type "A" Wavemeter will be found satisfactory for all general purposes. It has a range of 20 to 550 meters with an accuracy within 1%. The design of the inductance and capacity is such that the high frequency resistance is as low as possible, so that the losses in the wavemeter circuit are small. Ry thus keeping these losses small the Wavemeter is more sensitive. the sharper its tuning to resonance and the lower its decrement.

The Coils are of "basket weave" design with heavy brown tripple cotton covered paraffined wire. Each coil is specially treated after winding and then nermanently mounted on an insulating strip which holds the mounting plugs. The coils are easily interchangeable by means of the REL Plug-In Method.

Type "A" Wavemeter With Neon Tube Indicator Price Complete With Calibration Curve \$22.00



SAY YOU SAW IT IN QST-IT IDENTIFIES YOU AND HELPS QST

67



intermediate sizes

> **IM PROVE** TONE RANGE AND VOLUME

T is accuracy, not luck, that makes one re-ceiver sweeter and more powerful than another that is almost its twin. Especially condenser accuracy, for the closer you come to absolute accuracy at these critical parts, the more wonderful your receiver will be. The cost of accurate condensers is small - the effect is immense.

SANGAMO

Accurate

**Radio Parts** 

Now you can get Sangamo Mica Condensers in capacities in between the usual stock sizes so you can build with greater accuracy than ever before. They are guaranteed to be accurate, and they always stay accurate, being solidly molded in bakelite. Neither heat, cold, moisture, pressure nor acid fumes will affect their capacity, because bakelite seals the delicate parts against all outside influences.

Capacities in microfarads and prices

0.00004 *	1	0.001	
0 00006		0.0015	> 50c.
0.00007 0.00008		0.002	
0.0001		0.0025	
0 00012		0.003	60c.
0.000175	40c.	0.004 )	
0.0002		0.005	70c.
0.00025	•	0.006	85c.
0.0003 0.00035	ł	0.007	90c.
0.00033		0.0075	95c.
0.0005	1	0.008	\$1.00
0.0006		0.01	1.15
0.0007	1	0.012	1.20
0.0008	J	0.015	1.25

With Resistor clips, 10c. extra 1. .

~


4.7

Also Sangamo By-Pass Condensers			
1/10 mfd.	80c.	1/2 mfd.	90c.
1/4 mfd,	80c.	l mfd.	\$1.25

#### Sangamo Electric Company Springfield, Illinois 6332-1

RADIO DIVISION, 50 Church Street, New York

SALES OFFICES-PRINCIPAL CITIES For Canada — Sangamo Electric Co. of Canada, Ltd., Toronto. For Europe — British Sangamo Co., Ponders End, Middlesex, Eng. For Far East-Ashida Engineering Co., Osaka, Japan




SAY YOU SAW IT IN QST-IT IDENTIFIES YOU AND HELPS QST

z



**Q** 



# G. I. VARIABLE AUDIO TRANSFORMER

For the first time—a transformer that really matches the characteristics of the tube. For use in any set—in detector circuit and any or all stages of amplification. Easily adjustable—merely turn the knob until reception is clearest and sharpest. No squeals, no howls; just perfect reproduction. Write for complete literature on all G. L. Products

# General Instrument Corporation

Manufacturers of Laboratory Equipment 477 Broadway New York City


# G. I. SHIELDED UNITS

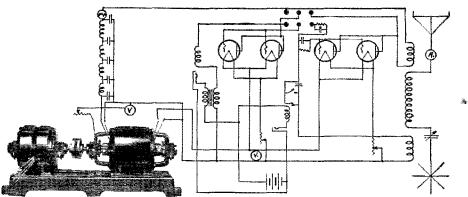
Are single stage T. R. F. Amplifiers which can be used interchangeably as detector or amplifier—increasing the selectivity and sensitivity of any set.

Can Be Used — As complete sets using from 1 to 8 tubes To replace old tuning units To add R.F.Amplification to any set.

G. I. Shielded Units cover the entire Broadcast band with absolute stability and increase amplification.

Each unit a complete receiver in itself —with dial, UX socket and S.F.L. condenser in a mahogany crystallined aluminum "can".





2 unit four bearing set, delivering 1000 volts, 600 watts for plate and 300 watts for filament. The "ESCO" Set is shown here furnishing Item 37 12 volts, 300 watts for filament. Power Supply for 4-50 watters in a phone or telegraph set. This is the Item used by CB8 in pioneer achievement of the first two way amateur wireless communication between North and oSuth America.

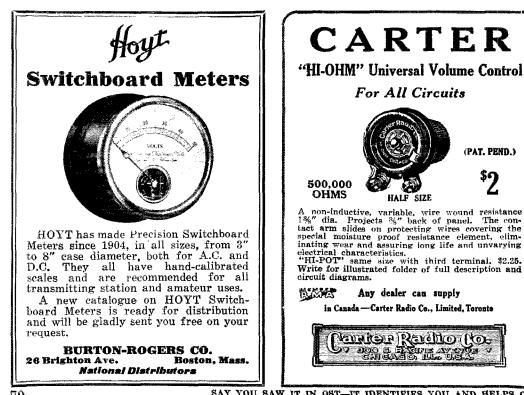
# ELECTRIC SPECIALTY COMPANY

Manufacturers of Motors, Generators, Motor-Generator Sets, Dynamotors and Rotary Converters for all radio purposes. Have you got your copy of Bulletin 237B and ESCO Filter facts? If not write for them.

# TRADE \* FSCO' MARK


225 South Street

Stamford, Conn., U. S. A. "ESCO" Engineers will help you solve that Generator problem



# For Experimenters who prefer Impedance Coupled Amplification

Type 369 Coupling Impedance



*Price* \$5.00



The General Radio Company has endeavored to make it possible for the experimenter to obtain its products with a minimum of effort. A careful selection of distributors and dealers has been made. They are best fitted to serve you. If, however, you are unable to obtain our products in your particular locality they will be delivered to you, postpaid, direct from the factory upon receipt of list price. In search for a perfect amplifier experimenters are now giving much attention to coupling impedances.

While transformer coupled amplification produces more amplification per stage than any other method under some conditions slightly better quality may be obtained by the use of impedances and resistances.

By using chokes of sufficiently high inductance, a quality of reproduction may be obtained equivalent to that produced by resistances.

The use of chokes has the added advantage of requiring considerable less plate voltage thus reducing operating costs of the set, and also giving greater amplification per stage.

A three stage amplifier using three General Radio Type 369 coupling impedances will give a combination of generous volume with exceptional purity of tone.

Write for our circular showing wiring diagram for a 3 Stage Impedance Coupled Amplifier and our latest parts catalog 924-A.

**GENERAL RADIO CO.,** 

Cambridge, Mass.



INSTRUMENTS Behind the Panels of Better Built Sets BAY YOU SAW IT IN QST-IT IDENTIFIES YOU AND HELPS QST







This is Mr. William H. Priess, President of the Priess Radio Corporation, with one of the batteries he uses in his new "Priess Straight Nine" circuits, which employ six stages of radio frequency amplification, with a detector tube and two stages of audio frequency amplification. Mr. Preiss is sponsor of radio frequency amplification and the reflex principle in America and the latter owes its name to him.

## PRIESS RADIO CORPORATION 693 Broadway 6+3 New York, N. Y.

March 29, 1926

Mr. G. Charter Harrison, French Battery Company, Madison, Wisconsin Dear Mr. Harrison:

I have been using RAY-O-VAC "B" Batteries for the past two years, and have found them very satisfactory in receiver circuits. The batteries have a low initial resistance and a consistent long life. They also have a very small battery noise.

You will appreciate, of course, the importance of this last-mentioned factor, especially in the detector tube circuit. I have found many cases in my experience where noises have been ascribed to static, whereas the noises have been merely due to noisy batteries. This destruction of reception quality caused by battery noises can be cured by utilizing batteries such as the RAY-O-VAC. Very truly yours,

PRIESS RADIO CORPORATION



## "Bill" Priess approves these batteries

. . . because of their "low internal resistance and consistent long life" . . .

**F**EW hams, anxious as they may be to pick up and amplify weak DX signals, ever put radio batteries to as severe tests as they have received in the laboratories of the Priess Radio Corporation.

When you get to working with both radio and audio frequency in the same tube, as "Bill" Priess does, you are asking a lot of your batteries. The slightest battery noise, the slightest multiplication of battery internal resistance, spoils the whole works.

So there is no wonder that Mr. Priess employs Ray-O-Vac batteries in his experimental work. No other batteries have such low internal resistance or such staying power under trying conditions.

Give your apparatus the same chance to work at its best, as Bill Priess gives his. Install Ray-O-Vac batteries and increase the range of your set for both transmission and reception. Ray-O-Vac batteries cost no more than ordinary batteries.

Your regular radio dealer can furnish you with Ray-O-Vac batteries. Ask for them by name. If you have any trouble getting them, write us for the name and address of a nearby dealer who can supply you.

## FRENCH BATTERY COMPANY Madison, Wisconsin


Also makers of Ray-O-Lite Flashlight Batteries and Ray-O-Lite Flashlight Cases

Ray-O-Vac"B" batteries in all standard sizes, both flat and upright.

Ray-O-Vac "A" batteries recuperate during rest periods, lasting longer and giving excellent reception.

Ray-O-Vac  $4\frac{1}{2}$  volt "C" batteries with 3 variable terminals give voltage adjustments of  $1\frac{1}{2}$ , 3 and  $4\frac{1}{2}$  volts.

73



## Build that Set so as to *Deserve* Rauland-Lyrics

Gone is the day of the jerry-built radio. Whether you build for use or for profit—one set or a hundred thousand—skimping on quality does not pay.

For the radio frequency stages, choose any good circuit and any type of coils you like—opinions differ. But, having chosen your circuit, be fair to it let is show what it really can do—give it the benefit of Rauland-Lyrics.



Rauland-Lyric is a laboratory-grade audio transformer designed especially for music lovers. The price is nine dollars. Descriptive circular with amplification curve will be mailed on request. All-American Radio Corp., 4205 Belmont Ave., Chicago, U. S. A.



74

# PYREX

1 BD Plainfield, Vermont, went on the the air for the first time March 29th and on April 4th from 6:00 to 6:30 A. M. worked 6BIL California and was reported R.5. The input power was not over 25 Watts.

1 BD uses Pyrex amateur type insulators.

The MacMillan Arctic Expedition of 1925 used Pyrex and the Byrd Arctic Expedition of 1926 is using Pyrex.

The Coast Guard Ice Patrol, the Navy, the Air Mail Service, the Lighthouse Service all use Pyrex Insulators.

PYREX GIVES RESULTS

CORNING GLASS WORKS Industrial and Equipment Division Corning New York





SAY YOU SAW IT IN QST-IT IDENTIFIES YOU AND HELPS QST

.

1




NO Radio Unit is any better than its Coil! Every Engineer and Manufacturer realizes this. While it is true of all Electrical Apparatus it is more true of Radio.

The performance of Battery Eliminators, Audio Transformers, Loud Speakers, and all other Radio Units is in exact ratio to the efficiency of their windings. It's the coil that does the work!

The great DUDLO Plants at Fort Wayne, Indiana, have specialized on fine Magnet Wire and Windings for many years, and DUDLO is today the chief source of supply to manufacturers in the Radio Industry.

DUDLO Engineers and Manufacturing Facilities provide you with the widest experience and knowledge and the finest methods of production. The DUDLO plants, the largest of their kind in the world, and equipped with miles of special machinery and an immense organization of trained specialists, produce better coils and windings for your product than any other source of supply—and do it more efficiently from your standpoint.

It is probable that you already are using DUDLO Coils and Magnet Wire. If not, we will promptly make up samples and quote on your requirements. No obligation—it is part of DUDLO Service. Correspondence invited.



DON'T MISS IT, FELLOWS-EVERYBODY'S COMING! The First Annual

# **ATLANTIC DIVISION** A.R.R.L. CONVENTION

HOTEL LAFAYETTE BUFFALO, N.Y.



JUNE 24, 25, 26, 1926

**Technical Talks---Contests** Government Exams---Real Short-Wave Dope

Special Illumination of **Niagara Falls** Banquet---Stunts---Fun

SEND IN YOUR RESERVATION TO

The Radio Association of Western N.Y. 598 Masten Street, Buffalo, N. Y.



Dongan Electric Manufacturing Co.

2999-3001 Franklin St., Detroit, Mich.

TRANSFORMERS OF MERIT FOR FIFTEEN YEARS

Raytheon Tubes \$6,00 List

## RADIO OPERATORS WANTED

Radio Operators are needed on board ships sailing for Europe, The Orient, Africa, South America, etc. THE EASTERN RADIO INSTITUTE can train you quickly and thoroughly because:

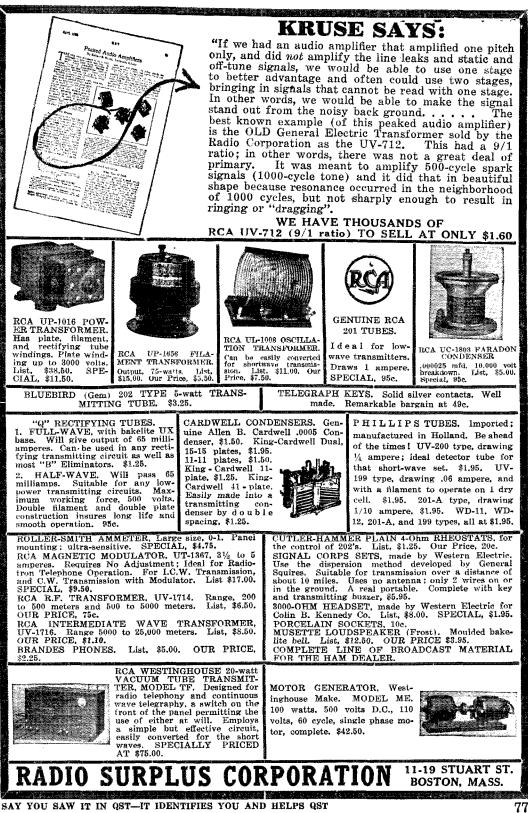
**MODERN** and **EFFICIENT METHODS** THOROUGH yet Simple INSTRUCTION New and UP-TO-DATE APPARATUS THIRTEEN Years a RADIO SCHOOL

The OLDEST, LARGEST, and MOST SUCCESSFUL school in New England. RECOMMENDED BY THE A. R. R. L. Day or Evening Classes Start Every Monday. Write for Illustrated Prospectus

EASTERN RADIO INSTITUTE **899 BOYLSTON STREET** BOSTON. MASS.



with SIGNAL High Pitch Buzzer and Key Set Built complete with key, true tone adjustable high pitch buzzer and code plate. Write us today Signal Electric Mfg. Co. Menominee, Mich



.....

## **Radio Operated Automobile**




Eagle Owners have the satisfaction of knowing they have the best Radio Receiver made, regardless of cost.

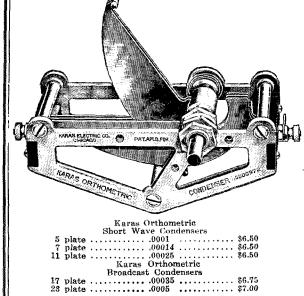
Ask Your Dealer



EAGLE RADIOCOMPANY16 Boyden PlaceNewark, N. J.



## Play Safe With Karas



## Harmonik the Favorite-Why

The Harmonik was the original audio transformer with a sufficiently large primary and core to pass the entire range of musical frequencies. With the introduction of Karas Harmonik, radio listeners heard perfect reproduction for the first time. That larger primary and larger cross section core give tone quality and freedom from lost notes. It is this principle of design, evolved by Karas, that other makers of better grade transformers are trying to incorporate.

"High voltage amplification per stage" may be something you know little about, but its presence means volume *plus*. This higher amplification per stage without distortion, is one of the exclusive features that makes the Harmonik the most popular transformer in the country.

Now that we have power tubes for the last stage of audio frequency amplification, with characteristics such that this output stage can handle all the energy impressed on it by one preceding tube and two Harmoniks, you can obtain full, round volume every time. Low notes and high notes, vital overtones and rich harmonics at all frequencies, pass through such a system without that slighting of some and over-emphasizing of others, which so long gave to Radio reproduction that "canned"

## Order Through Dealer or, Direct on This Coupon

Karas Condensers in the 23, 17 and 11 plate sizes are sold by good Radio Parts Dealers in most cities. The 7 and 5 plate sizes are not so widely stocked by dealers. Orders will be filled direct, or may be placed through your dealer and his jobber. If you prefer to order direct, use this coupon. Send no money. Just pay the postman the price plus a few cents postage.

KARAS ELECTRIC CO. Manufacturing Plant: N. Rockwell St. Offices: 1070 Association Building Chicago, III. When you undertake the construction of a multi-tube receiver (such as is necessary today), you are investing quite a sum of money in parts. Also many hours of drilling, assembling and wiring—and your reputation as a set builder.

It's a temptation to save a little on certain items—too often condensers. But—can you cell by looking at a condenser whether it is efficient, whether it will lose much of the picked up energy in leakage and absorption? itardly!

Lieutenant Schnell of the A.R.R.L. has tested many condensers—and he uses Karas Orthometrics. Milton B. Sleeper of Radio Engineering has tested them—and he recommends Karas. Scores of other well-known leaders in Radio, with facilities for tests, are enthusiastic about Karas Orthometrics.

Because every Karas condenser is as electrically and mechanically perfect as such equipment can be today, you know there will be minimum possible losses when Orthometrics are used. The bigher cost of a Karas condenser is "the price of perfection"—made necessary by quality materials, finest possible workmanship and most rigid inspection.

The Orthometric condenser has an exceptional minimum to maximum capacity range. It turns smoothly and evenly throughout that range. The skeletonized end plates are far from the stator plates. The active plates themselves are made entirely of *brass*. And with the proper coil, an Orthometric gives an absolutely equal 10 kilocycle separation of broadcast channels between 200 and 550 meters.




If you send cash with order, we'll ship condensers and transformers postpaid.

ñ

SAY YOU SAW IT IN QST-IT IDENTIFIES YOU AND HELPS QST

Gross Short-Wave Plug-in Coils



General Radio Jacks and Plugs used. Most efficient plug in arrangement on the market.

Can be handled freely without fear of injuring coils, also making possible permanent calibration of set.

Minimum amount of dialectric insures lower losses resulting in stronger signals and sharper tuning.

Without question the most rugged receiving coil on the market.

Spaced winding insuring minimum distributed capacity.

Price for 80 Meter Band complete with Base (58 to (15 meters) \$5.50. Price for 40 Meter Band (30 to 60 meters) \$5.50. Complete with Base. Separate cells only for 20, 49, or 80 meters \$3.00.

Laboratory, 30 Park Place

**GROSS WAVEMETER** Built into neat cabinet. Range 20 to 200 meters. Low Loss inductances and condensers insure a low resistance wavemeter. Accurate calibration checked against crystals. Can be used with both receiving and transmitting sets.

PRICE WITH FLASH LAMP \$18.75

The original short wave Pancake inductance Transmitting 20, 40 or 80 meters \$6.00. Quartz Crystals \$6.75.

PRICE WITH GALVANOMETER \$33.75 Transmitters—anything from a peanut tube to a 1000 watt installation. Send stamp for circulars describing complete line of short wave transmitting and receiving apparatus manufactured. Hook-up and list of parts for efficient S. W. receiver for stamp.

907 Fox Street, Bronx, N. Y. City



Sold By Dealers Everywhere PRICE \$10.00 HANSCOM RADIO DEVICES Woonsocket, R. I., U. S. A. TYPE 220

## **AUDIO TRANSFORMER**

This new SM 220 Audio Transformer gives more perfect reporduction than resistance, impedance or other transformer audio amplificat. No loud speaker on the market will reproduce the low notes it delivers. Guarantees greater amplification and less distortion than any other ever manufactured. Try out a pairyou'll find them the greatest \$12 worth of radio equipment you ever purchased. If they're not institute you've ever usedreturn them and get your money back.

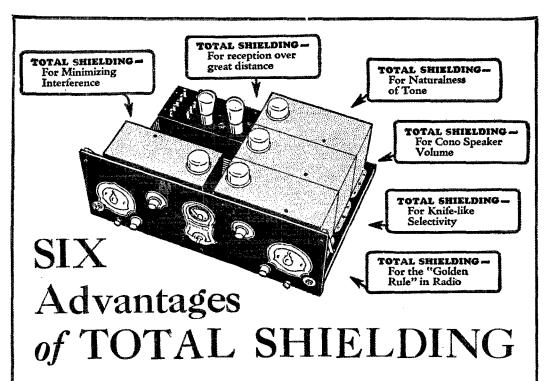



## LIST PRICE \$6 each

SEE dut sele

Handle S-M Parts at your Dealers. Find out for yourself exactly why they are selected by experts and engineers.

SILVER - MARSHALL, Inc. 858 W. Jackson Blvd., Chicago





No. 601<sup>s</sup>Receiver. treasure chest type. 6-tube; totally shielded: dual control; operates horn or cone type Loud Speaker; Equipped with voltmeter; Solid Mahogany, \$210 without accessories.



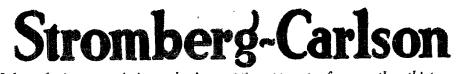
"A Stromberg-Carlson never disturbs your neighbor's receiver"

Tone quality, volume, range, selectivity, and nonradiation—all these desirable features are perfected in the Stromberg-Carlson Receiver by the total shielding of the radio frequency circuits.

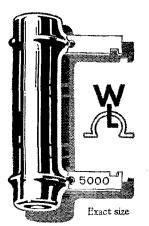
Total shielding permits employing three stages of radio frequency amplification without interstage coupling instead of two stages,—the limit in an unshielded receiver. This third stage adds not only 8 times more amplification to the detector but also approximately 50% more selectivity.

Total shielding, further, prevents any signal entering the receiver except through the antenna, and permits total neutralization of each radio frequency amplification stage independent of the other stages. This perfect neutralization means non-radiation.

Stromberg-Carlson Telephone Mfg. Co. Rochester, N. Y.



Makers of voice transmission and voice reception apparatus for more than thirty years



## Ward Leonard VITROHM Resistor Unit Kit

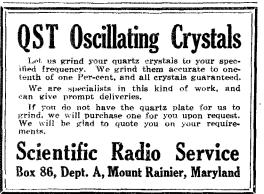
Wire wound. No carbon or graphite. Vitreous enameled. Hard to break but easy to use. Soldering iugs. Values assorted to give all desired resistances for B eliminators or radio experimental work. Eight resistors in kit.

Resistor 750 Ohms
 Resistors 1500 Ohms each
 Resistor 3000 Ohms
 Resistor 3500 Ohms
 Resistors 5000 Ohms each
 Total 21,750 Ohms

Sold by

R. H. McMann & Co., Inc., 122 Chambers Street Morison Electrical Supply Co., 15 East 40th Street NEW YORK


20th Century Radio Co., 102 Flatbush Avenue 701-7 BROOKLYN



## for Dependable, Efficient DX RECEPTION

The A. R. S. Co. Short Wave Receiver A notable achievement in short wave receiver design. Absolutely LOW-LOSS THRUOUT. Designed and built EX-PRESSLY for EFFICIENT, DEPEND-ABLE reception on the high frequencies.





Component parts are of highest quality. Include HAMMARLUND S.L.F. Condensers—Benjamin shock absorbing sockets—MARCO Vernier dials —AERO or R.E.L. plug in coils. Solid Mahogany Cabinet.

Price (Complete in cabinet less accessories) R.E.L. COILS .....

Receiver with Aero Plug-in Coils (as above) \$48.50

## The A. R. S. Co. No Loss Inductance



Wound with heavy brass on specially treated KILN dried maple. Highest Insulating Qualities. Adjustable Coupling. Maximum Energy Transfer. Q.S.T. RECOMMENDS IT

Special Price 20 and 40 meter size \$4.95 30 meter size \$5.45

Cardwell Receiving Condensers Rebuilt for Transmitting Purposes

Ideal for primary or antenna and counterpoise series. 2,000 Volt Flashover Test Capacity .0002 MFD.

special Price \$3.95



See Our Ham-Ad for Summer D X Specials

AMATEUR RADIO SPECIALTY CO. 77 CORTLAND STREET, NEW YORK Devoted Entirely 70 The Amateur Eatest Bulletin

SAY YOU SAW IT IN QST-IT IDENTIFIES YOU AND HELPS QST





## To Our Readers Who Are Not A. R. R. L. Members

Wouldn't you like to become a member of the American Radio Relay League? We need you in this big organization of radio amateurs, the only amateur association that does things. From your reading of QSTyou have gained a knowledge of the nature of the League and what it does, and you have read its purposes as set forth on page 6 of every issue. We would like to have you become a full-fledged member and add your strength to ours in the things we are undertaking for Amateur Radio, and incidentally you will have the membership edition of QSTdelivered at your door each month. A convenient application form is printed below—clip it out and mail it today.

American Radio Relay League, Hartford, Conn., U. S. A.

Being genuinely interested in Amateur Radio, I hereby apply for membership in the American Radio Relay League, and enclose \$2.50 (\$3 in foreign countries) in payment of one year's dues. This entitles me to receive QST for the same period. Please begin my subscription with the .....issue. Mail my Certificate of Membership and send QST to the following name and address.

Station call, if any ..... Grade Operator's license, if any .... Radio Clubs of which a member .... Do you know a friend who is also interested in Amateur Radio, whose name you might give us so we may write him about the League? ....

..... Thanksf

### BETTER AND DIFFERENT PLUG-IN COIL Note its advantages listed below--and try and do without it!

and not through a condenser.

coils are specially constructed so that setting of primary coil does not need to be

changed when secondaries are exchanged.

1. Positive contact is secured through General Radio plugs and jacks.

2. With 3 Coils, continuous, gapless range is secured from 140 to 16 meters. One of the 20-40-80 meters

amateur bands is the located in middle of the tuning range of each of the 3 coils. (For this a SFL Condenser, 140 mmfd. max. cap is essential.)

3. Operation of regeneration condenser has no effect on the tuning; the 2 controls are completely independ ent.

4. Antenna coupling is adjustable; by a primary coil

No.

The Kit Illustrated Covering 15 to 133 Meters Complete \$12.50 Coll No. 4, 125-250 M Price \$4.00 Coll No. 5, 235-550 M Price \$4.00

These coils are essential to the most efficient operation of your station. Order your TODAY.

AERO PRODUCTS INCORPORATED, Dept. 16, 1768-1772 Wilson Ave., Chicago, III.

### ROBISON'S RADIO TELEGRAPHY and TELEPHONY **6th EDITION** MANUAL OF

This book, written for the U. S. Navy, first appeared in 1907, the author being Lieutenant (now Admiral in command of the U. S. Fleet) S. S. Robison, U. S. Navy, This edition has been revised and brought up to date by Commander S. C. Hooper, U. S. Navy, Radio Officer of the U. S. Fleet during the past year. A review of this book appeared in the December issue of QST, in which it was stated this is perhaps

## "The Best Radio Book That Ever Came To This Desk"

Wave propagation 7—Radio Instruments 8—Radio Transmission

measurements

trigonometry)

3----Radio Laws 4-Miscellaneous

2—Radio measurements Part 3—Useful Information 1—Tables and formulas

9—Radio Reception 10—Theory of vacuum tubes

11—Vacuum-tube transmitters Part 2—Practical application of apparatus and

2-Mathematics (Arithmetic, Algebra, Geometry,

a-Miscenaneous Part 4--Index That is a tremendous territory to cover in a single volume, and it takes almost 900 pages to do the job. However, the job is done and the re-sult is a book that is not only worth \$8 which it costs but is perhaps the best fadio book that ever came to this desk."

1-Practical application of apparatus

The review was as follows:

"The famous 'manual' has, in its 6th edition, sen to entirely new heights. This last edition risen to entirely new heights. This last edition ranks with the very best of all published radio matter and adds to its usefulness the excellent printing and binding that has marked the earlier issues.

Never have we seen a book that so well followed out the plan of starting with simple theory but always keeping in mind that the reader was interested in the application of the theory, and cared nothing about the theory itself. Therefore the text progresses rapidly to the actual apparatus and discusses the modern types clearly,

This book is so universal that it deserves un-usual treatment and shall have it—here are the chapter headings in full.

1-General Theory

2--Elementary theory of electricity 3--A.C. Theory 4--A.C. Theory applied to radio

-Damped oscillations ٢.


## PRICE, \$8.00 POSTPAID

Send checks or money orders to Secretary-Treasurer, U. S. NAVAL INSTITUTE, ANNAPOLIS,

Send \$2.00 additional and the "Storage Battery Manual, Including Principles of Storage Battery and Design, 1920," by Lieut.-Comdr. L. C. Dunn, U. S. d. This book of 391 pages recently sold for \$7.00. Special Offer: Navy, will be sent postpaid.

SAY YOU SAW IT IN QST-IT IDENTIFIES YOU AND HELPS QST

85



5. Coils are space-wound solenoids on skeleton frames.

Secondary

6. Both tickler and antenna coil are at filament end of the secondary.

7. These coils cover the 3 U.S. Amateur Bands, all European Amateur Bands, Short - Wave Broadcast, U. S. Naval and Commercial Short-

Wave Stations, etc.



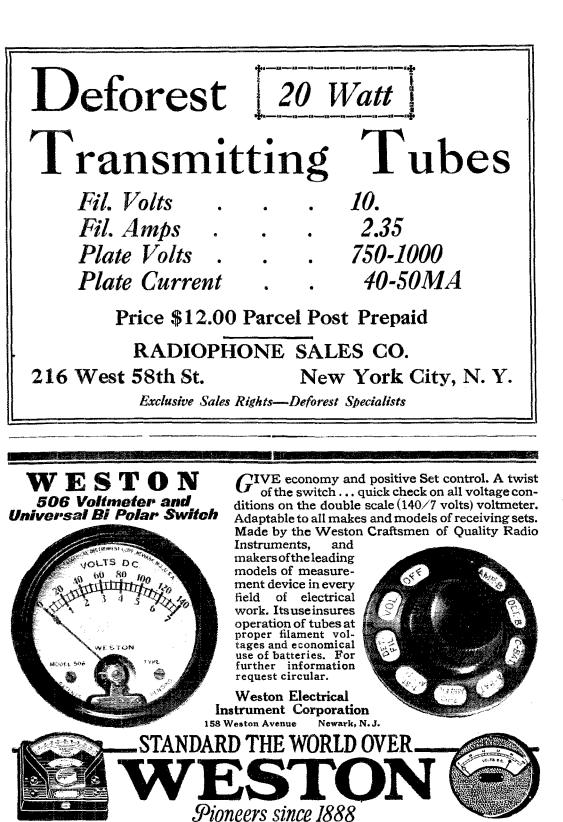
## A. R. R. L. Members -- What about your friends?

You must have a friend or two who ought to be members of our A.R.R.L., but aren't. Will you give us their names, so that we may write to them and tell them about the League and bring them in with the rest of us? The A.R.R.L. needs every eligible radio enthusiast within its ranks, and you will be doing your part to help bring this about by recommending some friends to us. Many thanks,

American Radio Relay League, Hartford, Conn.	
I wish to propose	
Mr	of
Mr	of
for membership in the A.R.R.L. I believed the the the story.	ve they would make good members. Please
	·····
	· · · · · · · · · · · · · · · · · · ·

SAY YOU SAW IT IN QST-IT IDENTIFIES YOU AND HELPS QS

c1



SAY YOU SAW IT IN QST-IT IDENTIFIES YOU AND HELPS QST



## HAM-ADS NOTICE

Effective with the July, 1926 issue of QST the policy of the "Ham Ad" Department will be altered to conform more nearly to what it was originally intended that this department should be. It will be conducted strictly as a service to the members of the American Radio Relay League, and advertisements will be accepted under the following conditions.

(1) "Ham Ad" advertising will be accepted only from members of the American Radio Relay League.

(2) The signature of the advertisement must be the name of the individual member or his officially assigned call.

(3) Only one advertisement from an individual can be accepted for any issue of QST, and the advertisement must not exceed 100 words.

(4) Advertising shall be of a nature of interest to radio amateurs or experimenters in their pursuance of the art.

(5) No display of any character will be accepted, nor can any typographical arrangement, such as all capital letters, be used which would tend to make one advertisement stand out from the others.

(6) Contracts for "Ham Ad" advertising which are now in force, and which have until later than July, 1926, to run, will be completed in accordance with the understanding under which they were made, but cannot be renewed.

(7) No new contracts will be made for "Ham Ad" advertising after March 20, 1926.

(8) The "Ham Ad" rate will be 7c per word, and remittance for full amount must accompany copy.

(9) Closing date remains as heretofore: the 25th of second month preceding date of publication.

(10) This notice will be published in the May and June, 1926 issues of QST.

TELEGRAPHY—Morse and Wireless—taught at home in half usual time and at trifling cost. Omnigraph Auto-matic Transmitter will send on Sounder or Buzzer unlimited messages, any speed, just as expert operator would. Adopted by U. S. Govt. and used by leading Universities, Colleges, Technical and Telegraph Schools throughout U. S. Catalog free. Omnigraph Mfg. Co., 13M Hudson St., New York.

HAMS. A PENNY FOR YOUR THOUGHTS, IS A TRITE EXPRESSION, "BUT" TWO PENNIES ON A POSTAL CARD ASKING FOR PRICE LIST OF TRANS-MITTING PARTS, WILL PROVE TO BE A MONES SAVER. FOR INSTANCE, PLUG IN COILS ARE QUITE TROUBLESOME TO BUILD, UNLESS YOU SAY YOU SAW IT IN QST-IT IDENTIFIES YOU AND HELPS QST

HAVE SOME GENERAL RADIO COIL MOUNTING ACCESSORIES. THEY ARE ADAPTABLE TO ANY TYPE OF COIL, SEND YOUR QRA TO THE ONLY HAM STORE IN THE FIFTH DISTRICT. FORT WORTH RADIO SUPPLY CO. FORT WORTH, TEXAS.

REAL BARGAINS: — New and perfect UP-1016. 750 watt Power Transformers, 3000v with midtap, Filament winding 10v with midtap, \$10.00; UP-1656. Filament Transformers 75 watt, 7.5v with midtap, \$4.00; UP-1658 UV-712 Audio Transformers 9/1, \$2.00; UC-1831 4000v Variable Transmitting Condensers, \$1.50; Genuine Holtzer-Cabot No. 4 Headphones, 2200 ohms, double pole, high grade, \$3.00; Genuine Cardwell Type 123-B Variable Condensers 0005 \$2.50; Signal R-48 Telegraph Keys \$2.25; Jewell Meters for immediate delivery, send for cataloge. UC-490 Filter Condensers 1760v, Imfd. \$2.25; UC-1014 Grid Condensers, \$2.25; 1000v Mica Condensers, 001 mfd. Bakelite mounted, 25c. Bakelite Navy Key Knobs, 25c. Cutler-Hammer Variable Grid Leaks, 35c. AMRAD No. 2796 Lightning Switches mounted on 5" porcelain posts, \$1.50. Day-Fan Balanced Vernier Condensers, 7 or 18 plates may be used, Bakelite ends, \$1.50—F-F Battery Chargers 6 amps, 110v AC 60 eyc, \$9.00. Send for dis-count sheet and keep in touch with bargains. 25% deposit on C. O. D. orders. All items under 4 Lbs. post-paid. STATE RADIO CO., 236 Columbia Road, Dor-chester, Mass. chester, Mass.

EVERYTHING IN RECEIVING apparatus. 25% dis-count to "hams". Over 2 pounds data, catalog, etc.--prepaid-25c. Kladag Laboratories, Kent, Ohio.

EXCHANGE-What NEW RECEIVING parts do you want? Can use perfect, latest model RECEIVING parts, in new condition, in exchange. No sets. RADIO EX-CHANGE, KENT, OHIO.

NEW Western Electric Power Amplifier, complete with horn and tubes, \$55.00. Box 1450, Springfield, Mass.

PERMANENT PLATE POWER. A LIFE-TIME STEEL ALKALINE EDISON B BATTERY. (THE SML KIND). PLECRTRICALLY WELDED FOR ABSOLUTE QUIET. 54 VOLT \$8.25, 100 VOLT \$15.00. IN FUMED OAK POLISHED CABINET. REAL EDISON SOLUTION. THAT BIG SET NEEDS A POWER HOUSE. HERE 'TIS-2000 MILIAMP HOUR. 105 VOLT \$24.00. SAMPLE CELL 30C. GIANT SUPERCELLS 4000 MILIAMP HOUR 40C CELL, SAMPLE 50C. 3 RUNS YOUR 199. PEPPY ELEMENTS-WELDED PAIRS YOUR 199. PEPPY ELEMENTS-WELDED PAIRS YOUR 199. PEPPY ELEMENTS-WELDED PAIRS Y'4C. SEPARATORS '4C. \$'4 x 6'' TUBES 2C. 1''-4C. BATTERY OR RECTIFIER SHOCKPROOF JARS 1'' x 6''-4C, 1'4 x 6'2''-5c. PURE SOFT. 032 NICKEL 1C. 0''4C HEAVY 1'4C ft. REAL EDISON ELECTROLYTE THAT'S NO LYE) LITHIUM COMPOUND \$1.25 MAKES 5 lbs. COLLOID B CHARGER \$2.00 SMALL. \$3.00 LARGE. FOR A PERMANENTLY PERFECT AERIAL NO. 12 SOLID COPPER ENAMELED 75c-100 ft. MINMUM RESISTANCE-MAXIMUM RECEP-TION. INSULATORS-PYREX ROWL LEADIN \$1.50, IMPREGNATED OAK STRAIN 20-\$1.00. WRITE IN, GANG. RADIO \$ML. FRANK M. J. MURPY. A LIFE-TIME STEEL PERMANENT PLATE POWER.

FRANK M. J. MURPY, 4837 ROCKWOD RD., CLEVELAND, OHIO.

NEW GENERATORS, rated at 275 volts 120 watts will give 500 volts \$\*. UC1831 variable 4000 volt condensers \$1.50. Bakelite 3 coil honeycomb. geared mountings \$1.50. Western Electric microphones \$1. VT2s \$4. VT1s Used generators, 30 volt direct current input. output
 volts \$8. 500 cycle 200 watt \$10. ½ KW \$15. SEND
 STAMP for list. R. Wood, 38 Way Ave., Corona, New York.

EDGEWISE wound copper ribbon, the only really satisfactory antenna inductance: 314'' outside di-ameter 10c turn; 414'' 13c turn; 514'' 15c turn; 614'' 17c turn; 714'' 20c turn, prepaid any number turns in one piece; Geo. Schulz, Calumet, Michigan.

MUELLER 150-WATT INPUT POWER TUBES \$15.00 socket FREE. CURTIS-GRIFFITH, FORT WORTH.

HEADQUARTERS FOR HAM STUFF: ASK FOR OUR CATALOGUE A-2. WE SPECIALIZE IN AMATEUR TRANSMITTING AND RECEIVING APPARATUS. NO. 12 "DYNEX" SOLID COPPER ENAMELED AERIAI. WIRE, 1c FT. NO. 10 (FOR HEAVY DUTY), 14/c FT. NO. 14, 3/c FT. PYREX GLASS TRANSMITTING IN-89

SULATORS, 12", \$1.50; 74", \$1.50. RECEIVING SIZE 45c. PYREX LEAD-IN BOWLS, \$1.50. WE ALSO CARRY THE PYREX STAND-OFF INSULATORS, FLERON LEAD-IN INSULATORS, \$1.10. BARKELEW LIGHTNING SWITCHES, \$2.50. WARD-LEONARD 5000 OHM GRID LEAKS, \$2.00. ALLEN-BRADLEY RADIOSTAT, \$6.50. TYPE E-210, \$4.00. RADIOLEAK (VARIABLE TRANSMITTING GRID LEAK), \$5.00. ACME 2 MFD, 2000 VOLT CONDENSERS, \$6.50. 2 MFD 750 VOLT CONDENSERS, \$2.50. FEDERAL 1 MFD. 1000 VOLT, \$2.00. RCA, UC-490, 1 MFD, 1750 VOLTS, \$2.50. FEDERAL MICHROPHONES, DESK TYPE, \$6.50. HAND TYPE, \$7.00. NATIONAL AND CARD-WELL TRANSMITTING CONDENSERS IN STOCK. ALL SIZES ACME CHOKES AND TRANSFORMERS, A FULL LINE OF JEWELL METERS. THORDARSON 80 WATT FILAMENT TRANSFORMER, \$7.00. 150 WATT, \$18.00. 900 WATT, \$15.00. THORDARSON PLATE TRANSFORMERS, 100 WATT, \$13.00. 450 WATT, \$18.00. 900 WATT, \$30.00. LEAD AND ALUMINUM, 90c \$0, FT. "DYNEX" KEM ELE-MENTS. 1" x 4", 6c EACH, 1" x 6", 7c. 14g" x 6", 8c. BREMER-TULLEY PLUG-IN HAM TUNER, \$8.00. BRADLEYSTATS, \$1.55. CARODD PYREX SOCKETS, \$1.50. PYREX SOCKETS FOR UX TUBES, 70c. NATIONAL, KARAS, GENERAL RADIO AND CARDWELL CONDENSERS FOR THAT SHORT WAVE TUNER. NATTONAL VELVET VERNIER DIALS, \$2.50. NO. 16 COTENAMEL, 7S. LB. THE NEW CITZENS RADIO CALL BOOK (HAM EDITION), 7c. "EVERYTHING FOR THE HAM" IS OUR THAT TARSFOR FOR DY OUR TRADEMARK. WE SHIP C.O.D. IF DESIRED. WE ARE THE "EIGHT WAVE SINCH CONDENSERS FOR THAT SHORT WAVE SINCH CONDENSERS FOR THE SOURARK. WE SHIP C.O.D. IF DESIRED. WE ARE THE "EIGHT THAT PAYS THE FREIGHT" EAST OF THE ROCKIES. NICHOLSON ELECTRIC CO., (OPERAT-ING 8BIN), 1407 FIRST NORTH ST., SYRACUSE, N. Y.

ONE KW DEFOREST Transmitter CW-1CW phone. Com-plete with tubes, 2KW motor generator, etc. R. B. Ladd, 323 N.E. 34th St., Miami, Florida.

Five new Western Electric 50 watters \$28 each. Western Filectric power amplifier, speaker and 216A tubes \$95, cost \$181. Like new. 100 volt Exide "B" battery \$20. WANTED Esco motor generator about 750 watts, reason-able. Brown, 192 South Goodman Street, Rochester, New York.

INDUCTANCES-40,80 meter transmitting. Spiral wound heavy brass ribbon. Mounted on solid oak. Variable coupling. 40 meter, \$4,90; 80 meter, \$5.25; postpaid east of Missispipi. Send for photo. H. Kaltwasser, 735 E. 166 St., New York City.

SELL, lot of transmitting and receiving sets and parts. List for stamp. Tanner, 217 East Mulberry, Springfield. Ohio.

TEE DEE (Edison element) "B" batteries are everlasting. Completely assembled; beautiful cabinet, panel and switches, 45 volt \$10, 90 \$20, 135 \$30. Write for informa-tion Discourts declaration and the second seco tion. Discounts to dealers.

RADIO ELECTRIC CO., WEST WINFIELD, N. Y.

FOR SALE: One UL1008 at \$7.00, UP1368 transformer FOR SALE: One UL1008 at \$7.00, OP1368 transformer \$15.00, UP 1626 filter reactor \$7.50, Robbins and Myers 200 watt 500 volt DC generator \$25.00, ½ HP heavy duty Wagner motor \$30, and following Jewell meters: TC RF Amp. 0-25 \$7.00, 0-500 DC volt \$8.00, 0-300 Milliamp. \$3.50, 0-10 AC volt \$4.50, and Roller Smith 0-150 AC volt \$3.00. John B. Gray, 3rd, Wilson, N. C.

??? What do you need ??? To amateurs and experimenters, we offer at reduced prices (prepaid) a full line of transmitting and receiving equipment. Write now for descriptive literature and ask for special Ham prices. M. B. S. Saies Co., Dept. H.2, 27 School St., Boston, Mass.

FOR AN EXCELLENT NOTE AND MAXIMUM DX. General Electric 24/1500 volt .233 ampere dynamotors \$45. Slightly used \$25. IDEAL FOR BATTERY SUP-PLY. \$3.00 additional for belt or battery drive. Pulleys and endless leather belt for any speed motor. Excellent results. Crocker-Wheeler 24/1500 volt 450 watt \$45.00, GE 12/350 volt \$18. Shaft for motor drive \$2.00. Holtzer-Cabot 12/500 volt \$18.00. Navy Keys \$2.00. Crocker-Wheeler 500 cycle motor generators. 1500 volt meters \$15.00. Special genuine Cardwell .005 mfd condensers \$2.00. Cut down for lower capacity. Henry Kienzle, 501 East 84th St., New York City. OO SAY YOIL S

DOUBLE spaced transmitting variable condensers com-pletely assembled with 3<sup>1</sup>/<sub>2</sub>" Bakelite Dials, hard rubber end plates, nickel plated brass parts, aluminum platea, calibrated spacers, 13 plates \$3.00, 17 plates \$5.60, 25 plates \$4.00—can be imersed in oil for extra high voltages. Prepaid cash with order-satisfaction or money back. Geo. Schulz, Calumet, Michigan.

WRITE for list of hargains in used equipment. Whigh voltage generator. R. Lewis, Princeton, Illinois, Wani

BARGAINS. Synchronous motor, \$10; UV 2011 tube, new, \$25; UV 204 tube, used, \$40; UV 203A tube, new, \$25; 500 volt Stubes, two, \$6 each; 0-1 Roller Smith hot-wire ammeter, \$3; 0-1 GE thermoammeter, \$5; UP1653 forty henry choke, \$6. UL1008 oscillation transformer \$7; 0-250 GE millianmeter, \$4; 0-5 GE thermoammeter, \$5; RCA 5 watt sockets, 75c each; UP1658 10 volt 150 watt filament transformer, \$5; 200 watt 500 cycle motor generator with 80 volt dc motor, \$15; 110 volt AC chopper motor, \$5; Western Electric 7A Cabinet power loud-speaker less tubes, \$25; Deforest hand microphone, \$2; Bruno shortwave coupler, \$2; Bremer Tully short wave coupler, \$2.50; Stromberg Carlson loudspeaker, \$8; Ward Leonard 5000 ohm gridleak, \$1.65; Bakelite panels 14 x 18 x  $\frac{1}{4}$ , \$1.50. W. M. Derrick, 80 Leslie Street, East Orange, N. J.

Building a B eliminator? Best make full wave trans-former, tapped primary and secondary \$4.95. Chokes fine job fully mounted \$3.95. Block of condensers, 2, 2, 8 and 1 Mfd \$6.25. .1 and .1 in series 95c. Salvaged 2 Mfd Condensers 75c net. UP 1016 transformer \$12.95. Write us for anything hard to get. WRAF—THE RADIO CLUB INC., La Porte, Ind.

FOR SALE-12 KW Navy Holtzer-Cabot 500 cycle motor generator-perfect condition-complete with spares. 1 Crocker-Wheeler 24 to 1500 volt DC 450 watt-6500 RPM dynamotor-never used-330. 1 Acme 300 watt power transformer-perfect-\$10. All kinds of transmitting and receiving apparatus accumulated at 1BV and 1FB since 1917-am moving-all inquiries QSLd. Cumming, 88 Mariboro St., Boston, Mass.

CURGRI-CO 5-WATT DX RABIES \$3.15 postpaid. (Dealers wanted.) CURTIS-GRIFFITH, FORT WORTH.

AN 8UX cartoon for your DX cards \$1. Don Hoffman, 34 Kirkwood, Akron, Ohio. No two alike.

MOTOR BARGAINS, 1/4 horsepower 110 volts \$8.00. 5 watt transmitting tubes \$1.00. Receiving tubes \$.60. 6 volt batteries \$2.75. 824 North Fifth, Philadelphia, Pennsylvania.

SELL 50 WATT EQUIPMENT (NEW). Send for prices. iPF.

GENERAL ELECTRIC motor new 1/4 h.p. 3450 RPM 32v. A bargain \$19.76. Snare Drum with complete set of traps. Cost new last year \$65. Sacrifice \$35. Ship C,O.D. Arthur Dunlap, Bowertson, Ohio.

Bids wanted on all or part ONE THOUSAND VOLTS three of four ampere hour separate STORAGE CELLS. Must be willing ship for approval before payment to arrive Seattle not later August. Reference Colonel Hart-man, Signal Corps, Arcade Building, Seattle. Address Paul Estle, Bethel, Alaska.

500 cycle alternators for plate excitation and other army air service equipment.

Radio Service Shop. San Antonio, Tex,

SUPER using J. K. Long Wave Air Core Transformers and standard parts. Eight tube set which cuts down in-terference, selectivity tone rich and clear. Long range on loop entirely new principle in heterodyne reception. Ask for literature blue prints 50 cents. We can furnish all parts to hams at special discount. Davisco, 30-B Euclid Arcade, Cleveland, O.

SILICON Transformer Steel cut to order .014". 10 lbs. 25 cents, 5 lbs. 30 cents, less than 5 lbs. 35 cents per lb., 4 cubic inches to the lb. .007" for radio frequency trans-formers, 50c cubic inch, postage extra. At least 1/2 cash with order—balance C. O. D. Geo. Schulz, Calumet, Michigan.

Special motor generator bargains. New motor genera-tor sets at less than secondhand prices. We have in stock

SAY YOU SAW IT IN QST-IT IDENTIFIES YOU AND HELPS QST

a few New Westinghouse double commutator 750 V. 200 W. D. C. generators direct connected to 110 V. 60 cycle A. C. motors \$45.00 each. Field rheostat extra \$4,50 each. 25% with order, balance G. O. D. express inspection al-owed. Subject to prior sale. QUEEN CITY ELECTRIC CO., 1784 GRAND AV., CHICAGO, ILL.

100 WATT power transformers 350 each side, complete. Room for filament winding, \$7.50. 9CES Frank Greben, 1927 S. Peoria St., Chicago, Illinois.

SAMPLE REPORTS.

- LE REFORTS. IT CRESTON, IOWA. THOUGHT WAS STUNG AGAIN BUT DECIDED TO STUDY AND FIND OUT. AT THIS TIME MY SPEED LIMIT WAS EIGHT PER, AND AFTER 3 EVENINGS WITH SHORTKUT COULD DO 15 AND CAN NOW DO YAD DAYUY 9BNT 20 EASILY.

20 EASILY.
4QY FORT MYERS, FLA. WAS LICENSED AND LITTLE BOOKLET LOOKED LIKE STUCK AGAIN BUT TRIED IT AND DOUBLED RE-CEIVING SPEED IN FIVE HOURS-HI. PUT SHORTKUT INTO EVERY HAMS DEN.
9CMW HICKMAN, KY. WHEN GOT RIGHT SLANT ON YOUR PAN RAISED MY RECEIVING SPEED FROM 15 TO 25 IN 3 EVENINGS.
Reports from 200 Hams and Quarter Coupon 25 cents. SHORTKUT with Appendix and Better Key Work \$3.50 to US-CAN. Elsewhere \$4: Reg. Mail: None COD: Send PO Order. Order.

DODGE RADIO SHORTKUT, MAMARONECK, N.Y. Trade Mark BKUMA YRLSBUG Registered.

Trade Mark BKUMA YRLSBUG Registered. AMATEUR RADIO EQUIPMENT THAT IS GUARAN-TEED WILL WORK! ENSALL RADIO LAB., EQUIP-MENT WILL WORK. FROM THE SMALLEST TO THE LARGEST JOB IN THE RADIO LINE WE WOULD BE PLEASED TO QUOTE ON THE PARTS ARE THE COMPLETE WORK. WE BUILD TO ORDER SPECIAL EQUIPMENT FOR AMATEUR OR BROADCAST STA-TIONS. INDUCTANCES, WAVEMETERS, RE-CEIVERS, TRANSFORMERS, ALL TYPES OF CHOKE COILS, etc., PRICES ON REQUEST. WE SUTPLY GENERAL RADIO EQUIPMENT, THORDARSON, ACME, NATIONAL, PYREX, ESCO, JEWEL, WESTON, GENERAL INDUSTRIES, AND ALL OTHER WELL KNOWN AMATEUR EQUIPMENT. THE "ENSALL RADIO'S SPECH AMPLIFIER WILL PUT A KICK ON THAT PHONE OUTFIT. THE SHORT WAVE RE-CEIVER WE BUILD HAS A WAVELENGTH RANGE HETERODYNE RECEIVERS AND CUARANTEE HEM. REWIRE AND BUILD ANY TYPE TRANS-MITTER. DISCOUNTS TO DEALERS ON ANY RE-CEIVERS WE BUILD TO ORDER. ALSO ON A NUM-BER OF THE PARTS WE CARRY. IF IT'S RADIO JUST DROP US A LINE. QUOTATIONS GLADLY GIVEN ON AMATEUR RADIO, GET QSO, THOS. ENSALL (ENSALL RADIO LAB.), 1208 GRANDVIEW AVE., WARREN, OHIO. (Designers of High Grade Amateur and Broadcast Radio Equipment). Amateur and Broadcast Radio Equipment).

IVORY RADIO PANEL, makes most beautiful set of all. cut any size 3c square inch 3/16" thick. Also dials and knobs. Guaranteed satisfactory. Write for FREE sample. Will ship prepaid or C.O.D. Ivorylite Radio Panel Co., 3222 Ave. F. Fort Worth, Texas.

MOTOR-GENERATOR-Esco. ½ h.p. three phase-220 volt motor; 1000 volt D.C. generator for one-third cost. 1015 Milam Place, Austin, Texas.

"ESCO MG For Sale-1000 volt, 200 watt, motor 110 a.c., 60 cycles, four bearing unit, new and slightly used, A.N.1 condition. Price \$95. 9EP Lexington, Ky."

HAMS: Get our Samples and Prices on Printed Call Cards made to order as YOU want them. 9APY HINDS & EDGARTON, 19 S. Wells St., Chicago, III.

NO BUNK. New tubes UV203s \$21.00. UV203A's \$29.00. "S" tubes \$7.50. Can you get these cheaper elsewhere, OM? If so, please let me know. P. Running, 706 So. Third Ave., Maywood, Illinois.

THE CRICKET is better than a Bug or Beetle. It hops faster, goes farther, sings better. Listen for 5EH or write.

UNMOUNTED CHOKES-50H-60-MA \$1.75, 30H-50MA \$1.50, 20H-30 MA \$1.25. Transformers-420v from 110 SAY YOU SAW IT IN QST-IT IDENTIFIES YOU AND HELPS QST

with 6v filament winding, center tap on filament and secondary windings, 7OMA for UX213 tube \$3.75. Un-mounted 280v from 110-60 MA no taps \$1.75. 190v from 110-6v filament, no taps for 201A "B" eliminator, \$1.75. Audio 3-1 or 5-1 ratio .90. Write for details and list of "B2" eliminator parts and "B" supply for transmitters. Radio Parts Sales Co., Box 24, Orange, N. J.

DEFOREST "H" tube. Never used. Fifteen bucks. 6CUW, Bisbee, Arizona.

RADIOMEN-Send for our radio catalog 25% discount to hams. Radio Specialty Shop, 525 Park Avenue, Kent, hams. Ohio.

PRIVATE-FOR HAMS ONLY. Better QSL cards. Send for samples and see for yourself. 6APK.

FOR SALE CHEAP, two used 250 watt DeForest 2-Q-15 WCAJ. tuper

PURE ALUMINUM and lead rectifier elements, holes drilled with brass screws and nuts per pair 1/16",  $1 \ge 4$ , 13c,  $1 \ge 6$ , 15c,  $1 \le 4 \ge 6$ , 17c,  $1 \ge 2 \ge 6$ , single ele-ments half price. Sheet aluminum 1/16", \$1.00,  $1 \le 7$ ", \$1.90. Lead \$1.00 square foot all prepaid. GEO, SCHULZ, Calumet, Michigan.

LISTEN to 5EH. Sounds like an Omnigraph. It isn't. It's the Cricket Key. No bum fists. No "glass arms" !

ESCO 500 volt 100 watt motor-generator. 120 volt DC drive. Practically new, \$20. 9UH, Milwaukee.

HAVE UP-1016 power transformer 1500 v each side, mid-tap and two "S" tubes. Want MG. Let's QSO. Roger Roger Hill, East Liverpool, Ohio.

SELL 480 volts Willard 3000 milliamp. plate supply \$100. Deliver free one hundred miles. Transmitter De-Forest H tube, three meters National transmitting con-densers, filament transformer. Make offer. Receiving densers, filament transformer. Make oner. A. P. parts. What do you need? Sacrifice everything. A. P. Southworth, Wakefield, Mass.

IVORY RADIO PANEL is a pure white grained Ivory, the most beautiful radio panel of today. Any size 3/16" thick, sent anywhere prepaid or C.O.D. Also dials and knobs. Write for FREE sample. Ivorylite Radio Panel Company, Dept. Q, 3222 Ave. F., Fort Worth, Texas.

For DE-750-WATT TRANSFORMERS 1500 each side. For DI FOREST "H-TUBES" \$15.00. 90-VOLT "B-BATTERY BLIMINATOR \$18.00. CURTIS-GRIFFITH, FOR WORTH.

Tobe Deutschmann ideal transmitting condensers. — .1 — .5 — 1 — 2 mfds, 1000 and 2000 volts (tested). Just the right condensers for plate supply filters. New 8-watt tubes, max. pl. volts 800. All parts required for receiving sets and power amplifiers, including chokes, transformers, filter condensers, fixed and variable resistances, and sockets. Get your blueprints giving full construction de-tails of the plate supply units, both for the Raytheon and Thermionic types. Write now for descriptive literature and special Ham prices. Everything sent prepaid. M.B.S. Sales Co., Dept. H.2, 27 School St., Boston, Mass.

SELL: Westinghouse Motor-generator, 1000 volts, 250 milliamperes, Motor: 110 volts, 60 cycles. GUARAN-TEED! Just from factory. BID. Also other parts. C. Fingar, Hudson, N. Y.

OMNIGRAPHS. TRANSMITTING TUBES BOUGHT, SOLD. RYAN RADIO COMPANY, HANNIBAL, MIS-SOURI.

FOR SALE-20 watt transmitter complete. Tubes, Rectifier, Filter, Transformers, Meters. All in \$65.00. Edwin Carlson, Waterman, Illinois. All in one cabinet

CERTAINLY! We have all the parts you need for that Raytheon eliminator. Also have few full wave eliminators using two 201A tubes. Bargain while they last \$9.95. WRAF, THE RADIO CLUB INC., LaPorte, Ind.

Have you received your copy of the new HAMALOG, the Original Ham Catalog, yet? If not, ask for it and we will be glad to send you a free copy. This catalog contains the most complete stock of Amateur transmitting and receiv-ing equipment in the country, some good circuit diagrams and dope on transmitters, receivers, rectifiers, chokes, transformers, B-eliminators, information on getting started in this great game of Amateur transmitting, and on operating Radiotrons at short waves. You ear't sford on operating Radiotrons at short waves. You can't afford

to be without it. Belongs on your table with QST and Ballantine. A card or letter brings it at once, FREE. Ballantine's "Radio Telephony for Amateurs" \$2.00. Citizen's Call Books, Amateur Section, 76c, broadcast, 60c. Edgewise wound copper strip, 4" inside diameter, 10c per turn, 6", 12c. Beldenamel antenna wire, No. 14, 65c per 100"; No. 12, \$1.00 per 100", postage prepaid to any point, up to 25% of value. UC-1014 Condensers, .002 mid., \$2.50; UC-496, 1 mid., 1750 voits, \$2.50. Cirid leaks: Ward-Leonard, 5000 ohms, \$2.00; 4000 ohms, 95c; 2500 ohms, 80c. Radioleak, variable, \$5.00. These are just some examples. Also have National condensers, Acme chokes, transformers, and condensers, Thordarson trans-tormers, Pyrex insulators, etc. Discounts to dealers, use your letterhead. E. F. JOHNSON COMPANY, 9ALD, WASECA, MINNESOTA.

TRANSMITTER, receiver, miscellaneous parts for sale. Amos Sorenson, 9CXP. Waseca, Minnesota.

AGENTS WANTED to sell a perfected "B" Battery Eliminator using Radio Corporation Rectron tube, and Trickle Charger using General Electric Tungar bulb at very low Agents make \$20 to \$50 weekly in spare time. For further information communicate with Peerless Radio Corporation, Newton Lower Falls, Mass.

AMATEURS1 DEALERS1 Write today for details of UNITROLA EXCLUSIVE DEALER FRANCHISE for the sale of six tube, one control UNITROLA at \$50,00. KADIO ELECTRIC CO., West Winfield, N.Y.

DO YOU WANT TO MEMORIZE THE WIRELESS TELEGRAPH CODE? THE CORYDON SNYDER CODE METHOD IS EASTEST, QUICKEST, PATENTED, Send 25c coin for complete method to Corydon Sayder, 1423 Elmdale Avenue, Chicago, Illinois.

\$2.00 each. Send and Receive, nine Terminal Cann Switches in case (British) Type SES 42. We have \$10,000 worth of United States Government Department Radio Transmitting Receiving Scis and Parts. Get our new and latest reduced price list. Send stamp for list. Mail orders answered all over the world. WELL'S CURIOSITY SHOP, 20 South 2nd St., Philadelphia, Pa.

TRANSFORMERS-CHOKES-Built to your specifica-tions. Write for estimate. O.K. Battery Service, Carthtions. Write age, Illinois.

THORDARSON 650-VOLT POWER- FILAMENT TRANSFORMERS for 5-WATTERS \$6.90. CURTIS-GRIFFITH, FORT WORTH.

Fifty Watt Broadcasting Station, with key equipment, three fifty watt tubes, thousand volt ESCO, etc. Used less than 200 hours. Specifications on request. Price \$250,00, WBBD, Reading, Pa.

BRASS ribbon for pancake Helices for 20-40-80 meters:  $3\times^{\circ}$  wide, .064" thick, 6c foot, 50 foot lots, 7c foot for less. Prepaid to 5th zone. Geo. Schulz, Calumet, Michigan.

GENERATORS—350w 500v O.K. \$12.50. 200w 500v Re-wind \$5.00. 0-10 radiation meter new \$7.50. ½ KW cycle generator \$15.00. Amplifier and 2 tubes \$5.00. 6LC.

ENGRAVER-BRANCH TOOL COMPANY'S, TWO SETS OF MASTERS-COST \$150, SELL \$120. SILVER-MARSHALL SUPERHETERODYNE \$30. STANDARD RADIO LABORATORIES, 1083 AILEEN STREET, OAK-LAND, CALIFORNIA.

THE LATEST. The Cricket Key. Pie for old hams. Beginners perfect fist in one tenth time. Call or write SEH.

NEW TYPE EDISON ELEMENT STORAGE "B" RAT-TERIES ENTIRELY ENCLOSED IN STEEL CASES. REMOVABLE LID. NO HUM OR OTHER NOISES TO HINDER RECEPTION. COMPLETE IN EVERY DE-TAIL. 100 VOLT TYPE "A" \$12.50. 140 VOLT \$17.00. 100 VOLT TYPE 5-G. 3000 MILLIAMPERE HEAVY DUTY \$19.50. WELDED TYPE "A" ELEMENTS 5c PER PAIR. WELDED S-G. %c. HEAVY DUTY TYPE 5-G WELDED ELEMENTS 9c. % x 6" TUBES. 3c. 1 x 6". 4c. NO. 20 PURE NICKEL WIRE, 1c PER FT. NO. 18. 1%c. SEPARATORS, 1/3c. SHEETS 84 x 54c", 5c. SEND FOR FULL PRICE LIST AND OTHER INFORMATION. J. ZIED, 904 N. 5th ST., PHILA., PA. 602 92

For Sale-One complete broadcasting station formerly KFLB Signal Electric. This set includes two 60 foot stee towers, complete antenna and counterpoise system, moto generator, four 5 watt tubes, three microphones, Thermo Coupled 0-10 Amp meter, three stage Magnavox amplifier The present wattage of this set is 25 watts but can b easily increased. Signal Electric Mfg. Co., Menominee Michigan

New  $\frac{1}{4}$  Horse 220 V. 60 cycle 3450 Speed motors \$8.50 110 V. \$9.50,  $\frac{1}{2}$  H. P. 220 V. 3450 RPM \$17.50,  $\frac{1}{2}$  H. P. 110 V. 3450 RPM \$18.50. Motor Generator Bargains Robins & Myers 110 V. Generator 350 V. 100 W. \$30.00 Esco 220 V. 60 cycle 3 phase 1750; Generator 400 V. 100 W. \$25.00. 110 V A C 250 V. D.C. \$25.00. 220 V Direct Current Generator 1500 V. 500 W. \$75.00. All above machines are ring oiled. Also many others, including several 3000 and 4000 V. machines. Write us for prices on anything in motors, generators and motor generators, stating kind of current, voltage, etc. Queen City Electric Co., 1734 Grand Av., Chicago, Ill.

ARE you building a B-Eliminator? Then you will want to use the new Tobe "B" Block which assembles in one single compact unit, one 8; two 2; and two 1 mfd. Tobe filter condensers. We carry all parts required for your B-Eliminator. Everything sent prepaid. Special prices for members of A.R.R.L. on many items. Write now for descriptive literature. M. B. S. Sales Co., Dept. H.2, 27 School Street, Boston, Mass.

OJO1 QUE ESCRIBIMOS ESPANOL. THORDARSON POWER TRANSFORMERS 550 each side \$9.96. SPECIAL POWER-FILAMENT 250-WATT TRANSFORMERS 360-550 each side \$10.50. ALUMINUM square foot 86c; IEAD square foot 85c. JEWELL 0-15 AC VOLTMETERS \$7.50, 0-500 MILLIAMMETERS \$7.50, 5-PLATE CON-DENSERS 49c. "HAM-LIST" 4c. SERVICE-THAT'S US. CURTIS-GRIFFITH, 1109 Eighth Avenue, Fort Worth, Texas.

THREE Electrad rectifier jars. 1 jar takes place of 2 ordinary jars with  $\frac{1}{24}$ " x  $\frac{3}{4}$ " aluminum 99.7% pure, 75c each, plus postage on 2 bs. 60c each dozen lots plus postage on 15 bs. Geo. Schulz, Calumet, Michigan.

10 DAY free trial short wave receiver, made of the best parts. Write us for this offer and our other time payment offers. HUDSON RADIO COMPANY, 1416 WYTHE PLACE, NEW YORK CITY.

DON'T spend all your money on one item. We can supply you with the same thing at half the money. Write us for our time payment plan for amateurs. HUDSON RADIO COMPANY, 1416 WYTHE PLACE, NEW YORK CITY.

DO YOU NEED SOMETHING AND HAVEN'T GOT THE MONEY? WE SHLL ALL TRANSMITTING PARTS ON TIME PAYMENT. A special offer is made to those who want to buy for cash. Write us before buy-ing anything. Our list contains over 300 items. HUD-SON RADIO COMPANY, 1416 WYTHE PLACE, NEW YORK CITY.

REAT THIS! RRAND NEW, LATEST TYPE RCA UX 210 \$6.95; UV 203A \$32.50. FYREX 74' inch \$1.20. 124' inch \$2.95, 3 inch standoff \$2.39. 7 inch \$2.49. No. 12 enameled wire 100 ft. roll \$.75. Fleron 8 inch porcelain glazed insulators \$.45. Cardwell .0005 condensers \$1.25. .001 \$1.95. Double spaced 21 plate transmitting con-denser withstand 3000 volt flashover \$3.96. Aero short-wave coils \$10.50. Bremer Tully shortwave outfit \$7.25. Allen Bradley radiostats large \$6.25. small \$3.85. Send for bargain list on Acme transformers and chokes, Thor-darson transformers, Jewell meters. R.E.L. transmitting condensers, Bunnell cootie and heavy duty keys, Tob leutschmann filter condensers and many others. It pays to deal with AMATEUR RADIO SPECIALTY COM-PANY, 77 Cortlandt St., N. Y. C.

THREE THOUSAND foreign calls, including complete British and Canadian lists. The International Amateuu Call Book. Every ham needs one. Fifty cents to, The International Call Book Co., Drawer 205, Station "A" Hartford, Connecticut, brings you one.

Jewell Meters, 25% discount, Acme transmitting and re-ceiving apparatus, National transmitting and receiving condensers with type A and B velvet vernier dials Genuine Nathaniel Baldwin phones and speakers. Philo: A and B batteries and battery eliminators. Tobe Deutsch-mann 2000 volt condensers. 12 and 14 enameled wire Magnet wire, Bakelite panels, rods and tubing, all sizes wire the cost of monoversize yout AND HEIPS OF SAY YOU SAW IT IN QST-IT IDENTIFIES YOU AND HELPS QST

Victoreen Super Heterodyne Kits are the last word in supers. Some RCA apparatus left. Bulb type chargers, special. Rectigon bulbs. Also Hydrometers, Keys, Buz-zers, Omnigraphs, Celatsite Wire, insulators, amperites, German litz wire, Yaxley and Centralab products. Be sure to get the new National Type B velvet vernier dial. Ward Leonard and Lavite Transmitting Grid Leaks. Double your DX with the new Donle detector tube. Radio Engineering Laboratories short wave transmitting induct-Double your Dat what the hard wave transmitting induct-ances, wave meters and receiving coils. Aero Products, Inc., short wave receiving coils. Cardwell Condensers, Allen-Bradley and General Radio products. Mueller and Telefunken transmitting tubes, sizes from 8 to 250 watt, F B for short waves, plate lead from top of tube. Western Electric, Kellogg and Federal Mikes. Highest quality 120 A. H. storage A batteries \$11.00. No catalogs issued. They are obsolete after 30 days. Tell us what you want and we will send manufacturer's latest descriptive and Ulustrative literature with list prices and discounts. We and we will send manufacturers latest descriptive and illustrative literature with list prices and discounts. We allow discounts to A. R. R. L. members and dealers only. Give your call letters. Write us when you need anything. We carry it in stock. Roy C. Stage, Wholesale Radio, Montgomery & Burt Sts., Syracuse, N. Y.

THERMO Gaivanometers (5) model 425 Weston 1-115 M A cost \$18.50. As good as new for \$9.00 each while they last. F. B., 1220 Longacre Bldg., New York City.

WAVEMETERS, 10 to 100 meters, two coils, individually calibrated. Accuracy guaranteed within one percent. Excellent construction and handy size, with flash lamp, \$12.50 Postpaid. SHORT WAVE COILS. set of four celluloid supported space-wound plug-in coils with mount-ing for that new receiver, 18 to 250 meters, \$4.00. We build real amateur equipment and carry the supplies you need. Send for list. Seattle Radio Laboratory, 3335 33rd Ave., South, Seattle, Washington.

## Q R A SECTION 50c straight, with copy in following form only: CALL-NAME-ADDRESS. Any other form takes regular HAM-AD rates.

1BV-L. G. Cumming, 83 Marlboro St., Boston, Massachusetts

1CIO-Philip T. Brown, 15 Bramhall St., Portland, Maine,

1CKM-C. D. Moir, Box 121, Shrewsbury, Mass.

1FB-L. G. Cumming, Prout's Neck, Maine,

1GJ-H. D. Holt, 78 Glenville Ave., Allston. Mass.

IRD-J. Raymond Decker, 212 Winslow Road, Waban, Mass.

1ZA-C. E. Jeffrey, Jr., 725 Commonwealth Ave., Newton Center, Massachusetts.

2ATM-John B. Trevor, Jr., 11 East 91st St., New York City.

2ATX-E. Dillmeier, Jr., 8408 114th St., Richmond Hill, Long Island, N. Y.

2AVP-Ex 2AHI, Maurice Gravle Suffern, 607 West Beach Street, Long Beach, L. I., N. Y.

2AWN-E. Dillmeier, Jr., 125 S. Clinton Ave., Bayshore, Long Island, N. Y.

2AXS-Paul R. Leonard, 8 Worrall Ave., Poughkeepsie. N. Y.

2CHK-Harold Sachs, 161 West 75th Street, New York City.

2MK-E. F. Raynolds, Central Valley, Orange Co., New York.

2PX-F. V. Broady, 35 Wagner Ave., Schenectady, N. Y.

2QB-John M. Avery, 131 South 29th St., Flushing, N. Y.

SAIR—Fernand Causse, Box 81, Lester, Penna.

3AKD-Roger Causse, Box 81, Lester, Penna.

4CZ-Clarence L. Durham, Box 550 Hendersonville, N. C 4GO-R. Painter, 736 Lillian Ave., S. W., Atlanta, Georgia.

6ASS-Garland Swain, Rivera, California.

SALU-J. A. Carnes, M.D., 811 Plum St., Massillon, Ohio.

8BHM-Rob-Roy Phillips, Box 231, Hornell, New York.

8CWT-Quentin D. Bellas, 402 Armstrong Ave., Apollo, Pennsylvania.

8DOY-H. C. Morrison, 333 Rohrer St., Greensburg, Pennsylvania.

SDSQ-C. A. Gillilan, Box 83, Carbondale, Ohio.

9ADZ-Henry M. Licht, 514 Powell St., Streator, Illinois. 9ARA-Robert Henry, Butler, Missouri.

9AVM-Leslie E. Jaecke, Junction City, Kansas, R. 1.

9BCQ-Ben Plunkett, Butler, Missouri.

9BGL-L. C. Campbell, Miller, So. Dakota.

9BUB-J. J. Pickhardt, 10th and Clay Sts., Jasper, Indiana.

9CDF-Heber King, Butler, Missouri.

9COR-Howard Lowen, 210 So. Chautauqua, Wichita, Kansas.

9CRX-Harry A. Douglas (& Geo, Waddell), West Liberty, Illinois.

9CVY-Walter Henry, Jr., Butler, Missouri.

9CWZ-John McNay, Butler. Missouri.

9DCG-Roland B. Cooper, 326 Nicholas St., Vincennes, Indiana.

9EAI-Lyle F. White, 523 S. Washington Ave., Kankakee, Illinois.

9EBY-C. C. Rhodes, Butler. Missouri.

BZ6QA (ex 7AA)-A. A. Santos, Box 53, Maranhao, Brazil, S. A.

The following stations belong to members of the A.R.R.L. Headquarters gang. Mail for them should be addressed care A.R.R.L., Hartford, Conn. 1MK Headquarters IES A. A. Hebert tAL H. P. Westman IKP F. Cheyney Beekley IBAO R. S. Kruse IMO Dorothy E. Menk 1BDI F. E. Handy 10A R. S. Kruse 1BHW K. B. Warner 1SZ C. C. Rodimon 1DO Low M Cleviton IXAO R. S. Kruse

1MK Headquarters
IAL H. P. Westman
1BAO R. S. Kruse
1BDI F. E. Handy
1BHW K. B. Warner
1DQ John M Clayton

1XAQ R. S. Kruse



5AQ-H. H. Green, 6119 Brvan Parkway, Dallas, Texas, SAY YOU SAW IT IN QST-IT IDENTIFIES YOU AND HELPS QST

# Frize contest

## \$25 for five words

## First Prize:

Magnavox R<sub>3</sub> or M<sub>3</sub> Loud Speaker; value \$25.00.

## Second Prize:

Set of 5 MagnavoxTubes; value \$12.50.



E want a slogan to sum up the superiorities of the new Magnavox non-microphonic tubes. Perhaps you have used these tubes and have found some unusual feature. If so, put it in words and you may win a prize. If you don't know the Magnavox Tube, borrow one from a friend, read the following, ask the Magnavox dealer or write to us for full information.

The Magnavox Tube is ideal for short wave reception as its internal capacity is only 4.5 MMF. It oscillates freely on low wave lengths without unbasing. Its amplification constant is very high, with low impedance. It is equally dependable for detecting or amplifying. It is backed by 15 years of radio manufacturing experience.

## **Rules** of Contest:

- 1. Slogan must be non-technical —easy for laymen to grasp.
- 2. Must not be more than three to five words.
- 3. Contest closes June 15th. Announcement of winners will be made in QST, August issue.
- 4. The Magnavox Company will be sole judges.

Start right now to win one of these prizes. Address entries "Magnavox Contest."

# THE MAGNAVOX COMPANY OAKLAND, CALIFORNIA 24D10 In the Radio Business Since 1911 ©1926 \$\$\$ \$\$

## -FOR YOUR CONVENIENCE-QST'S INDEX OF ADVERTISERS

## IN THIS ISSUE

Acme Apparatus Company Advance Electric Company Vero Products. Inc. Acrouot Vireless Corp. All American Badio Corporation Amateur Radio Specialty Company American Radio Specialty Company American Badio Definites	i'a	ge	76 65 85
American Badio Corporation Amateur Radio Specialty Company American Badio Engineers			· 7425
American Sales Company	9	8.	КЭ 88
American Radio Scriptinets American Sales Company American Sales Company A.E.R.L. Application Blank A.E.R.L. Recommendation Blank			88 72 84
A.R.R.L. Recommendation Blank			86
Bremer Tully Mfg. Company Buckeya Telephona & Supply Co. Burgess Battery Company Burton-Rogers Company	4th	eŭ.	66 72 vet
Burton-Rogers Company			70
Cardwoll, Allen D., Mfg, Co. Carter Radio Company Central Radio Laboratories Corning Glass Works Crescent Radio Supply Co. Crossly Radio Sorporation Cuoningham, E. T., Inc.			1
Central Radio Laboratories			$70 \\ 84$
Crescent Radio Supply Co.			84 (4)
Crosley Radio Corporation Cuoningham, E. T., Inc.	and		-86
Doute-kennen 21- 28 t	2nd		
Deutschmann Co., Tobe Dongan Electrio Mfg. Co. Dubilier Condenser & Radio Corp.			88 76
Dubiller Condenser & Radio Corp. Dudlo Mfg. Company			96 73
Eagle Radio Company Eastern Radio Institute			$\frac{78}{76}$
Eastern Racho Institute Easts Side Y. M. C. A. Electrical Engineers Equipment Co. Electrical Specialty Co.			76 93 74 70
Electric Specialty Co.			70 70
French Battery Company Frost, Inc., H. H.			70
Frost, Inc., H. H.			78 78
General Instrument Corp. General Radio Company Grebe Company, A. H. Gross & Co., J.			69
Greber Company, A. H.			Ŧġ
Gross & Co., J.			8Ô
Hanscom Radio Devices			80
Hanscom Radio Devices Hughes Electric Co., Benj., Hull & Co., S. W.,			65
			93
Jewell Electrical Instrument Co. Karas Electric Company			88 79
Magnovos Company Marlo Electric Co.			94 66
National Carbon Company National Company			$\frac{95}{72}$
Pacent Electric Company			2
QST Premium Offer	Srd	ein	:er
Radio Association of Western New York Radio Electrical Works Badio Engineering Laboratories			76
Radio Electrical Works Radio Engineering Laboratories	c		対代
Radio Engineering Laboratories Radiophone Sales Company Radio Surpius Company			· 86787
			77
Sangamo Electric Company Scientific Radio Service			68
S-C Merchandising Company			82 86 76
Silver Marshall. Inc.			$\frac{76}{80}$
Scientine Ratio Service S-C Merchandising Company Signal Flectrie Mfg. Company Silver Marshall. Inc. Stromberg Carlson Telephone Mfg. Co.			81
Thordarson Electric Mfg. Co. Toaz Engineering & Sales Co.			83 88
U. S. Naval Institute Utility Radio Company			85 88
Vibroplex Company			78
Ward Leonard Electric Co. Weston Electrical Instrument Corp. Wireless Specialty Apparatus Co.			82 27 86
X-L Radio Laboratories			88



"I WENT into my radio dealer's this noon for a couple of 'B' batteries and said, 'Tom, give me a pair of Eveready 45-volt 'B' Batteries, No. 772's.' "'How many tubes in your set, Jim?' he asked.

"'Five,' 1 answered.

"'Then what you want is a pair of Heavy Duty Evereadys-the Layerbilt No. 486's.'

"'Why?' I asked.

"'Because the Eveready 772's are meant for one to three tubes. With average use of two hours a day, and used with a "C" battery\*,

they should last a year or longer. But on a five-tube set, with average use and with a "C" battery, they will only last about four months. Anyone with a four or five tube set should buy a pair of Eveready Layerbilts No. 486. Used two hours a day and with a "C" battery they should last eight months or longer." "'Yes, but the 772's cost

only \$3.75 each,' I said, 'and the Laverbilt \$5.50.'

"'Well, figure it out,' said Tom. 'Two sets of 772's should last you about eight

SAY YOU SAW IT IN QST-IT IDENTIFIES YOU AND HELPS QST

months, and will cost you \$15.00. One set of Eveready Layerbilts should last about eight months, and will cost you only \$11.00.'"

The simple rules for this satisfaction and economy are:

On 1 to 3 tubes.—Use Evercady No. 772. On 4 or more tubes.—Use the Heavy Duty "B" Batteries, either No. 770, or the even longer-lived Evercady Layer-bit No. 486, On all but single tube sets.—Use a "C" battery.

When following these rules, the No. 772, on 1 to 3 tube sets, will last for a year or more; and the Heavy Duties, on sets of 4 or more tubes,

for eight months or longer.

\* NOTE - A "C" hattery greatly increases the life of your "B" bat-teries and gives a quality of reception unobtainable without it. Radio sets may easily be changed by any com-petent radio service man to permit the use of a "C" Battery.

Manufactured and guaranteed by NATIONAL CARBON Co., Inc. New York San Francisco Canadian National Carbon Co., Limited, Toronto, Ontario

Tuesday night means Eveready Hour -8 P. M., Eastern Standard Time, through the following stations: wing stations: wsal-Cincinnati wTAM-Cloveland wwr-Detroit woo-Davenport wooo { Minneapolis wooo { St. Paul ( Touis WEAF-New York WJAR-Providence WEBI-Boston WTAG-Worcester WBI-Philadelphia WOB-Buffalo WOAB-Pittsburgh 58D-St. Louis





An improved design making possible a wider range of capacities.

MICADON 601 The standard fixed condenser of radio

MICADON 640A Compactly made for use in resistance coupled amplifiers.

HERE doesn't seem to be much to a Micadon when you look at it. The infinite care that is given to every detail in the manufacture of Dubilier Micadons is your assurance that they will always do their job.

Micadons are a small item in the cost of any radio set. But the difference between clear and poor reception, and the change from noise to natural tones may often depend upon their use.

Send 10c for our booklet which shows fourteen ways in which you can improve your set by simple application of fixed condensers. 4377 Bronx Blvd.. New York

Dubilier CONDENSER AND RADIO CORPORATION

## 

Here's Your Wavemeter!

And it won't cost you a cent

Coil

Metal

THE LEAGUE needs 5000 new members and QST needs 5000 new subscribers. We believe that there are at least 500 loyal members

## TheWavemeter:

- accurate instrument, well made and designed to be convenient and casy to handle.
- It is equipped with a handle which makes it possible to hold it in one hand while you twist the dial with the other hand.
- Coll mounted on G-R pluga so that additional colls may be used to cover various ranges.

Wavelength range, with coil element tange, with con-supplied, is approximate-by 25 to 90 meters thus revering the 40-and Su-meter bands.

h meter is individually hand-calibrate i as only in this way can acalibrate he assured. Chart fur-hishal with each noter, from witch you can ceasily draw your own curve. Each 

Pillan naudini Baha wents misa

. .....

ALLE TAL MAN

interntor make

at present who will be willing to put a little effort How to get it: into doing a big\_service for their League and at the same time they can profit by an extraordinary offer we are able to make

for the next two months.

The C-W Laboratory has just started production on their new Type A Wavemeter. It was designed to sell for be-tween ten and fifteen dollars. We have made an arrangement with them by which we are able to make an offer which seems too good to be true.

If you are a member of

the American Radio Relay

League, we will send you

without cost a C-W Labora-

tory Type A Wavemeter in

return for your helping the

member-subscribers.c



In your sun neighborhood, fhore areat least a dozen people which are getting in-termited. In short-wave SOUTH

Every wird storth, be a sub-sectide in the stort and a metober of the League Slow there is the stort is the what they been much the these stort is the stort is the these stort is the stort is the constant of the stort is the short-wave work,

Show Their that their two fifty cannot be better spent than for a sub-ceription to QST,

田

田

H H

詽

Ш

H

H

T.

H

ĮĮ,

111

Scant in their names and re-mit ages as you land them and send your name slong with each out men-tioning that you are work-ing for the waysingter.

With the tenth one you send in; tell us to ship the wavemeter.

Please be sure to give us your full name (and nddress-not just your call 11

After you've sold your first see, so and soll ten nore Then sell the other versioner to some rich

Remember that the subscrip-fieldsw: Honory that the subscrip-field of the subscription to bring new subscriptions before the this offer this correct subscriptions this correct subscriptions this correct subscriptions that the subscriptions the subscription subscription subscription the subscription subscription subscription the subscription subscription subscription subscription subscription subscription the subscription subscriptin subscription subsc

League by securing ten new 

All right, gang send 'em in!

QST, Circulation Department, 1711 Park St., Hartford, Conn.

Address





# Contributors to your radio entertainment

RADIO

ENG

ERY probably hidden away in the cabinet of your receiving set, the batteries you use are nevertheless surrendering their power unseen and unheard.


And to be able to contribute their energy and to add to the complete efficiency of your receiving equipment, those batteries must combine every desirable factor and formula known in the electro-chemical field.

Such Batteries are Burgess—products of the Burgess Laboratories products which have been used by practically every famous explorer the majority of amateurs and the leading radio engineers.

That's why when you use Burgess Radio 'A,' 'B' and 'C' Batteries you are using batteries which assure the utmost dependability, longer life and complete satisfaction.

BURGESS BATTERY COMPANY GENERAL SALES OFFICE: CHICAGO Canadian Factories and Offices: Niagara Falls and Winnipeg

BURGESS RADIO BATTERIES



## Notice!

LL A.R.R.L. members of the Northwestern, Dakota, Hudson, and Maritime Divisions!

The Sectionalizing of territory in the Divisions named is indicated as follows:

Northwestern Division (five sections): Washington, Oregon, Montana, Idaho, and Alaska.

Dakota Division (four sections). North Dakota, South Dakota, Northern Minnesota (including all counties north of the Minnesota River and north and east of that part of the Mississippi River between the mouths of the Minnesota and St. Croix rivers), Southern Minnesota (including all counties south of the Minnesota River and south of that section of the Mississippi River between the mouths of the Minnesota and St. Croix rivers and in addition the county of Hennepin).

Hudson Division (three sections):

Northern New Jersey (all of New Jersey within the Second Federal Inspection District), New York City and all of Long Island, Eastern New York (all of New York state within the Second Federal Inspection District excepting Long Island and New York City).

Maritime Division (four sections): Province of New Brunswick, Prince Edward Island, Nova Scotia, and the Dominion of New Foundland.

Nominating petitions are hereby solicited Five or more A.R.R.L. members in good standing have the privilege of nominating any League members in their Section as candidate for Section Communications Manager. The election will take place in July and August on ballots which will be mailed from League Headquarters.

A form for nomination was shown on page 45 of April 1926 QST. Such petitions must be filed at A. R. R. L. Headquarters, Hartford, Conn. by noon of the 15th day of July, 1926. There is no limit to the number of petitions that may be filed but no member shall sign more than one such petition. April QST fully explains the change in organization will continue in force until the As previously announced, the present organizations will continue in force until the Section Communications Managers have been elected. Members are urged to take the initiative and file nominating petitions immediately.

-F. E. Handy, Communications Manager.

QST FOR JUNE, 1926

## Further Notes on Checking Messages by Cable Count

NORRECT your May QST at the top of the second column, page 40, to read, "1MK counts as three words in the signature or text of a message."

words in the signature or text of a message. The name of a state that has two parts is always counted as one in the address. It is usually counted as two in the text but may count as either one or two depending entirely on how it is written and trans-mitted. Example: If written, "NEW YORK" in the text, it is counted as two words. If written, "NEWYORK" it is counted as but one word. It is contend as the bard of the state of the state.

The word of the counter as but one word. It is customary at shore stations handling General Public Service Messages to omit the count of the name of a state in the check when it is included in parenthesis in the address. If New Jersey is trans-mitted with a parenthesis (KK. ......) before and after it, it indicates that the word has not been counted in the check.

In code messages, no word containing more than characters is accepted. ten

When messages are written in plain language, code, when messages are written in plain language and code are counted as code ten letter count) and the pas-sages in cipher take the five letter count. When messages are written in plain language and cipher, the passages in plain language take the fifteen

letter count and the passages in cipher take the five letter count.

When the letters "ch" come together in the forming

of a dictionary word, they are counted as one letter. In artificial words the combination is counted as two letters.

Don't forget that in checking messages using Cable Count, the words in address, text, and signature are counted.

C. O. S. of WFK-8LA + F. E. H.

## The Atlantic Coast QSR Line By "MP" of 8DHX

T will be of great interest to the traffic men of the A.R.R.L. to learn of the existance of a complete "sure fire" relay system covering the entire At-lantic Coast. It includes, at present, no less than twenty-nine traffic moving stations. Its complete-ness can be seen at a glance at the accompanying map.

map. This "sure fire" net has been, with some modifi-cations, in actual nightly operation for a half year's time. Included in it are some of the biggest and fastest Official Relay Stations of the East. No mes-sage, when once started in the net, ever gets stale. Delivery is guaranteed for any city within the net. Maine and foreign traffic is routed to 1ATJ who then the Atlantic Coast Line and the Maine Margare

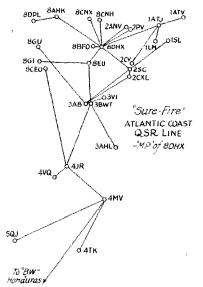
ties the Atlantic Coast Line and the Maine Message ties the Atlantic Coast Line and the Manne Message Pusher's Club\* net together. Traffic for Canada is routed via 8EU and 8GI. Far West messages go via 8CNX. 3DHX clears all New York State traffic including a great deal of that to New York City. The "hub" of the system, 3BWT, clears all south bound messages via 4JR and 4MV. The amount of traffic handled can be judged by noting the brass pounders included, some of whom are runners up for the Traffic Tronby—namely 8EU.

noting the brass pounders included, some of whom are runners up for the Traffic Trophy-namely &EU, 8DHX and 1ATJ. There is room for real traffic stations and sched-ules are needed in several places yet. A number of the members of the Atlantic Coast Line traffic sys-tem are lining up nets of stations in their states to efficiently dispose of the North-South state traffic which is handled over the trunk route. More dope

\* See 'A New Idea' - page V, Communications Dep't. May 1926 QST., Vol. X. No. 5.

is available from either 3BWT or 8DHX for anyone

Wishing to join the system. It seems to the writer that a system for Trans-Continental Relaying and for work along the West Coast can be developed along similar lines and be



great value to the A.R.R.L. Then "Chuck" of SONX wouldn't be jammed every night with a score

SUNA wouldn't be jammed every night with a score of west coast messages. Hil What say, gang? Shall we have a Trans-Conti-nental route to join to the present Atlantic Coast net? Stations and operators who can keep sched-ules, who want real traffic and plenty of it, who know how to handle a key efficiently are needed. If you are one such, join the chain without delay! GST will follow the progress of the work and give credit where it belongs. A.R.R.L. men everywhere are behind the idea are behind the idea.

## Army-Amateur Notes

2 ND CORPS AREA-Radio Nets have been organ-ized for the New Jersey National Guard, 77th, 78th and 98th Divisions, Organized Reserves. These nets are functioning, but not complete. From time to time additional amateurs will be assigned. The work in this Area is progressing very satisfac-torily. The only trouble encountered to date is the toring. The only choose encounter to the and the officer of the unit to which he must report for traffic. officer of the unit to which he must report to the officers of various military units have not had opportunity to become familiar with the plan, or traffic handling, but progress in The officers of various minute; with the plan, or opportunity to become familiar with the plan, or versed in Army traffic handling, but progress in these matters is being made. It is suggested that all Army amateurs be well versed in this plan and the possibilities for handling that traffic and offer sugges-tions or advice to their units when called upon. The National Guard net for Delaware has not been organized, lacking amateurs in the proper localities. 6 amateurs are needed for Wilmington, 2 for Dela-

6 amateurs are needed for Wilmington, 2 for Dela-ware City and 2 for Laurel. The organization of the National Guard of New

York State is held up pending information from that organization. The following amateurs have been aporganization. The following amateurs nave been ap-pointed and certificates mailed: 3jw 2cvf 3agd 2aoc 2ks 3an 2wr 8vx 2cqz 3btq 2pe 2crp 2zb 2dx 2adt 2ll 2ks 2aho 2aza 3zi 2at 3xan 8aui 8bpm 8kw 8dsi 2cer 2aob 2kr 2als 8dl 2awf 8hr 2pv 2aau. 3RD CORPS AREA—Tests were conducted through-

April with the amateurs of the Third Corps Area taking part in the Army-Amateur plan. Signal Corps Station 3sn at Fort Howard, Md., is the station designated for the purpose.

Each anateur has been assigned a time and wave-length on which to call San. Tests have been ar-ranged in mornings, afternoons, and late at nights, San transmits on 3945 Kc's at all times so that sta-tions worked have no difficulty due to a shifting wave-bencth. The ametique on all activations and length. The amateurs are all enthusiastic and co-operate to the fullest extent possible. At the conclusion of the tests, the stations needed

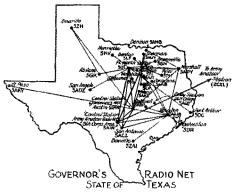
will be designated, and certificates will be issued by the Signal Officer, 3rd Corps Area. When the Net begins functioning, only those amateurs who have demonstrated their ability to Signal Corps officials demonstrated their ability to Signal Corps officials will be found operating stations therein. These tests are open to other amateurs within Pennsylvania, Maryland, Virginia and the District of Columbia, who may wish to affiliate with the Signal Corps. Upon application, the Signal Officer, Hq, Third Corps Area, Baltimore, Md, will be glad to arrange tests. 5TH CORPS AREA—The Net has been on a regu-ing schedule for two reaches upoblem across Saturday.

ar schedule for two months, working every Saturday at 2:00 pm, Eastern Standard Time, on 40 meters. Traffic has been handled in a prompt and satisfactory manner. The 83rd, 84th and 100th Divisions, Organ-ized Reserves, are rapidly filling up their Divisional Nets. Certificates have been mailed to the following

Nets. Certificates have been mailed to the following stations: Samd Seqh Sav Sgz Obj Secs Sdhj Sabp Sebw Saqf Sdp Sevr Seji Sadk. GTH CORPS AREA—Considerable progress has been made this month. The Corps net is nearly completed. The Organized Reserve net is being built up as fast as reliable stations are made available. More ama-teur stations are needed in Michigan at Marquette, Sault Ste. Marie, Escanaba, Muskegon, Grand Rapids, Lansing, Jackson and Flint; in Wisconsin at Stanley, Wausau, Oconto, Madison, Sparta and Janesville; in Illinois at Rockford, Sterling, LaSalle, Pontiac, Esat St. Louis, Ottowa, Aurora, Joliet, Peoria, Spring-field, Bloomington, Urbana, Taylorville and Centralia. Interested stations able to bandle traffic in the Army Amateur Net in the above towns should write Signal Amateur Net in the above towns should write Signal Officer, Sixth Corps Area, 1819 West Pershing Road, Chicago, Illinois, for particulars. Those chosen will Chicago, Illinois, for particulars. Those chosen win receive a certificate authorizing them to handle army traffic. Messages are now being handled over that much of the Net already organized and those doing the work find it interesting and instructive. 7TH CORPS AREA—The Governor's net in Minne-

sota having been completed, a test was conducted by the Signal Officer, on April 10. A message originat-ing at Omaha addressed to the Commanding Officers ing at Omaha addressed to the Commanding Officers of National Guard organizations at Dawson, (9efd). Luverne (9bnf); Kenneth (9egg); Crookston (9dkr); New Ulm (9bkx); St. Cloud (9cof); Rochester (9cos); Redwood Falls (9sf); Ortonville (9djw); Mankato (9btz); Stillwater (9elc) was filed with Mr. Diehl. Assistant to the Manager. Midwest Di-vision, A.R.R.L. at the Corps Headquarters con-trol station, Omaha, Nebraska, Saturday, April 10, 10:35 AM. This test message was sent by Mr. Diehl to the Governor's control station 9hay, St. Faul, 10 iso AM. Inis test message was sent by Mr. Diehl to the Governor's control station 3 hay. St. Paul, and promptly relayed by Mr. McCord to destination on Sunday, April 11 at 3:00 PM. While replies from addressees were not received with expected prompt-ness, the test was highly satisfactory insofar as the net itself is concerned. The test demonstrated that

het itself is concerned. The test demonstrated that the Minnesots net is thoroughly organized, and that traffic can be handled with speed and accuracy. STH CORPS AREA—The Governor's net in Texas is shown by the diagram. It operates on 40 meters between 6:30 and 7:30 pm, daily except Sunday. Sixty-four operators have been issued certificates of provide the fourier of an interval and the fourier for the fourier of the fourie Sitty-not operators have been issued certificates of appointment and assigned various National Guard Units in 29 cities and towns. Test messages have been exchanged between net control station Šain (Fort Sam Houston) and practically all stations in the net. The enthusiasm is all that could be asked.



When three broadcasts were sent recently, over 80%

of the appointed stations reported. A similar net in Oklahoma is now in the process of organization. It is expected to become operative

ΪĪ

May 1st after which nets in Colorado, Arizona and

May 1st after which nets in Colorado, Arizona and New Mexico will be organized. 9TH CORPS AREA-A number of assignments of amateur stations were made by the A.R.R.L. repre-sentative during the month. Certificates will be is-sued during April. Considerable difficulty is being experienced in securing stations at some points where important National Guard units are located. As an example, it has been found that there are no licensed amateur stations at Cheyenne, Wyoming, and the whole state of Wyoming is practically without a station. station.

Army-Amateur Notes follow the progress of this Anny-Anacetr Notes from month to month. The general plan was given on page 22 of October 1925 QST. Appointment certificates are being issued to the amateurs selected just as fast as the applications and information from Army units can be put together. Stations that offer their services must first be desig-nated to serve specific National Guard or Organized Reserve units.

Some interesting things have been planned for the work of the coming season. You will want to get a chance to take part in it. Better send in your appli-cation today, OM. Get lined up while the opportunity still holds good and there are some blank positions to be filled.

A.R.R.L. Representatives in the Army-Amateur Communication system have been appointed for each Communication system have been appointed for each Corps Area. Applications from amateurs residing in the different Corps Areas are referred to the proper Representative. If you do not know in what Corps Area you are located, write A.R.R.L. Head-quarters and we will see that your letter is forwarded correctly. If you do know in which of the nine Corps Areas you are located, your can send your ap-plication to your Corps Area representative:

Corps A	rea Call	Name	Address
First	1ZW P. K	. Baldwin	899 Boyiston St.,
Second	2PF David	Talley	Boston, Mass. 2222 Avenue O.,
Third	3WF Chas.	. A. Miller	
Fourth	410 J. Mo	rris	E. Baltimore, Md. 58 Frederica St.,
Fifth	8BY H. C.	Storck	Atlanta, Ga. 693 Carpenter St.,
Sixth	9AAW W.	E. Schweitzer	Columbus, Ohio 4264 Hazel Ave.,
		W. Bingham	Chicago, Ill.
			Chicago, Ill.)
Seventh	9DXY P. I	H. Quinby	Box 134A, Rt. 6, Omaha, Nebr.
Eighth	5ZAE L.	D. Wall	316 Callaghan Ave.,
Ninth	cZD A. H.	Babcock	San Antonio, Tex. 65 Market St., San Francisco. Calif.

## OFFICIAL BROADCASTING STATIONS

Changes and Additions

Changes and Additions							
				Days of Trans-			
Loc	al Stand	ard Tim	e	mission			
Call '	7.00 pm 1	0.30 pm	12.80 pn	1 Days of week			
6AIH	40-80		5-440/7-P	Tues, Thurs, Sat			
6ANO	40	40		Mon. Wed. Fri.			
6BUC		40.25		Fri.			
6NX****		g	participant.	Mon. Wed. Fri.			
8BSU****	39	January States of		Mon. Fri.			
9DZR	80		g	Fri. Sat.			
WJBA	Jacor solar server	206.8		Mon. (voice)			
c1BZ**	P.0.176	1		Sat.			
cIDD	52.5	geometric and		Sat.			
eiEI	52.5			Sat.			
c8AR***	······································			Sat.			
* 7.30 pm 52.5 meters.							
** 52.5 meters 12 pm.							
*** 46 meters, 6:30 pm.							
**** 6 pm, 39 meters.							
***** 9 pm, 39 meters, same days.							
- find of monoral monoral states							

## Traffic Briefs

THE Chicago Daily News-C.R.T.A. message serv-L ice is rounding out nicely. The traffic committee hold weekly meetings. A lot of work is being done on message organization. The problem of better relaying is also receiving proper attention. The arrelaying is also receiving proper attention. The ar-ranging of schedules and strict use of A.R.R.L.

### QST FOR JUNE, 1926

standard practice helps in this. The traffic committee standard practice heips in this. The traffic committee has undertaken to give a special message service to six hotels and hospitals in the Chicago district. Thanks is due to the Chicago Daily News for pre-paring two kinds of message blanks for collecting and delivering the radio messages.

The membership of the Maine Message Pushers Club is now as follows: 1KL, 1ATV, 1AUF, 1AQL, 1UU, 1BFZ, 1BTQ, 1AWQ, 1AYJ, 1ADI, 1AAV, ISO, 1CSY, 1BNL, 1CIB, 1BUB, 1AII and 1BIG. 8AHK is going ahead with the organization of a message-pushing network in Western New York. 1KY intends to form a club of traffic handlers in Eastern Massachusetts. Look at the Maine fellows who rated the Brass Pounders' League this month? Then start something with your local gang. Then start something with your local gang.

5WK has the right idea. His QSL card tells the 5WK has the right idea. His QSL card tells the usual things about transmitter and receiver and in addition it is a get-acquainted card. It tells a lot about himself. 1ATV uses some stationery printed along similar lines. If your cards don't seem to bring replies it may be that they lack a personal friendly touch. When you make up some new ones for the printer bear 5WK's suggestion in mind.

Mr. Leon C. Grove writes from Nenana, Alaska, that he keeps a daily schedule with 6HJ. He re-quests that all traffic for interior Alaska be routed through 6HJ. 7GZ and 7SM have been in regular touch with the Wilkins Arctic Expedition ever since the start from Nenana. 7GZ assisted materially in maintaining contact with KFZH. 7SM (Mr. Grove) handled a bunch of messages during April.

c3CK has a bunch of schedules with Canadian stations on 52.51 meters. He reports that during a big storm the last of March, several Canadian stations were kept busy handling the emergency traffic that resulted as the result of the storm. Official messages were handled for the Marconi Company and also for the Ontario Hydroelectric Company, c3FC sent a lot of press to Ottawa and Port Arthur and was in constant touch with Toronto. Besides this there were many messages for private individuals trans-mitted. Everyone made good use of our A.R.R.L. mitted. Everyone made good use of our A.R.R.L. service.

### -----

KFUH and 6HV bat them out in fine style. 200 word messages are not uncommon. All the San Jose boys can hold up their end with the key. Listen em 1

### -----

5AKT suggests using mimeographed government postal cards for temporary or portable stations. He says this procedure cuts down excessive printing rates on small lots.

### .....

6SV, the Santa Clara County Radio Association, has just concluded a five day test at Mt. Hamilton, Lick Observatory. The results were wonderful. One of the features of the tests was just an ordinary thing to the amateurs concerned but made a great impression on the Director of the Lick Observators. A 75-word technical message directed to "Gbserva-torio Asthronomico, Santiago, Chile," was given to ch2LD and promptly delivered. We guess the ob-scrvatories all over the world could make good use of amateur radio, if they got in touch with their local "hams."

(slightly below 37.5 meters)—marking the lower edge of the amateur 40-meter band. 8DAJ operates square-ly on the upper edge of the same band. FW on 7189 Ke's is also near the upper edge of the band. Any of these stations can be logged on the receiver and used in checking the wavemeter. There is no excuse for operating off-wave and amateurs who find their licenses suspended or revoked by the De-partment of Commerce have only themselves to blame.

9ZA casually mentions working KFUH and z1AO. Yes, it was two-way break-in, at 30 words per min-ute! That's *real* sport!

SZG, SPL, 9ZA, 3ZO and SAUV have worked five-way break-in many times. All are right on zero-heat talking in order. There are no unneces-sary calls, no signs necessary during the conversa-tion, and perfect contact. 9ZA gets on about 5:80, says, "dah-h-h, ge 9za." 8GX comes back with, "ge FJ hr Windy" and they're off 1 What think of

that, you chaps who say its necessary to call thirty times to raise 'em? 

After trying to handle messages with some "punk"

After trying to handle messages with some "punk" who repeated each word four times after calling you fifty times and giving you 79, it is a pleasure to work or even listen to a snappy, efficient operator. 1AAV writes in to point out the value of brevity to the traffic-handler. He is one of the MMPC operators who believes in cutting down on unneces-sary transmission. "R K" or "87 R" is all that is necessary to acknowledge a message when there is no QRM. Sending speed is of secondary consideration to good operating form and accuracy. A sizeable amount of traffic can be handled in a very short time if the man at the sending end is brief and the receiving "op" has his wits about him. receiving "op" has his wits about him.

Try to make your operating snappy and brief, OMs. Don't get a "bug" thinking that will solve the problem wholly. Study the way it is done, prac-tice with a buzzer or audio oscillator a bit, and then try the standard abbreviated procedures on the air.

In the Fifth Corps Area the Army-Amateur Sta-tions are using AA in a similar way to that in which PRR has been used for railroad emergency work. If you hear a, "CQ AA" it is simply the general call for Army-Amateur work.

2ADH always listens for at least 5 minutes followanother always instants for as the set of minutes remov-ing a general CQ. Every other good station should follow the same policy (we were surprised on logging a number that didn't). There is no excuse for calling a foreign station just because one happens to be heard while listening for answers to a CQ. A suitable time for stations to call you should be occupied with an earnest hunt for signals all over the dial. Let's try to cultivate the same courtesy shown by our foreign amateur friends. We shall be richly renaid.

## Club Activities

NONNECTICUT-The Grid and Plate Association of Stamford, held their first annual banquet and get-together April 17. The ADM and many get-together April 17. The ADM and many amateurs from neighboring cities attended. The affair was most successful and the enthusiasm shown be-speaks a bright future for the club. 1BM, 1IV, IBGC, 1CTI, 1BWM, 1ABN, 1BGC, 1BEZ, 1AXN, 1AJO, 1CJJ, and 1VY were among those present. 1BEZ was toast-master. ADM Nichols was the principal speaker

ILLINOIS—The LaGrange Radio Club had a ham-fest Sunday, April 11. The guests were 9DDS, 9BNQ, 9ELR, 9ELF, 9ELF, 9KZH, 9KC, 9GE, 9QD and 9APY. 8BEH from Holland, Michigan was present. 9CYS, 9CWL, 9DLB and 9AVZ were among the stations visited

The Chicago Radio Traffic Association was favored with a talk on club organization by Mr. Pease, 9KC. at the last meeting.

A general meeting of amateurs of Chicago and its outlying districts was held at 9BWM, Joliet, Illinois on May 9. The formation of a state traffic-handling net was discussed and we hope to include a further

report on the action taken in these columns. MANITOBA—At the April 18 meeting of the Win-nipeg Radio Traffic Association plans for the second annual Prairie Division Convention were made. 4DE spoke on the construction of power transformers. The usual buzzer practice ended the meeting. On April 27th, there was one of the biggest gatherings of Winnipeg amateurs held. A good time was had by every amateur attending the WRTA banquet. All live hams are urged to get in touch with Secretary Paterson. c4DY, and to attend the meetings. MASSACHUSETTS—The first meeting of the Radio Club of Melrose was held May 4. The 10 watt station of the Melrose National Guard will be used by club members. Lieut. Talbot and Lieut. Brown of the National Guard gave fine talks at this meeting. Meetings are held in City Hall the first Monday in each month. Mr. Cutting, LAPK, is President, Mr. annual Prairie Division Convention were made. 4DE

each month. Mr. Cutting, IAPK, is President, Mr. Graham, 1ARS, is Secretary-Treasurer and Mr. G. Shaw IIN, is Vice-President. 1FF was temporary chairman. All amateurs and professional radio men of the vicinity are invited to join. The dues are low and the initiation FB,

NEBRASKA—The local club at Omaha are taking steps to boost traffic work in the state. Division Manager Quinby is chairman of the traffic committee. The amount of traffic originated locally is being in-creased by placing numerous message blanks and

mail-boxes with explanatory placards in conspicuous places about town at the disposal of the public. NEW JERSEY-The Amateur Radio Association of Essex County have over 30 licensed "ops" as members.

Essex County have over as incensed ups as inclusion. The club has four message boxes in various hotels in Newark and have two alternate collectors every other Newark and have two alternate collectors every out night so each operator gets his share of traffic. 2KA, 2ZB, and 2KS are Army-Amateur stations. All the operators follow ARRL standard practice in respect est operater in this live club is 14 years old, the

oldest 57. The Eclipse Radio Club organized about one year ago, has progressed well. The Club Headquarters were obtained through SSU (now 2QD). A 'shack' was purchased ten miles from its present site and brought to Orange where the rebuilding and refinishbrought to Orange where the rebuilding and refinish-ing was carried out by club members. A few months ago, the first anniversary dinner was held and Treas-urer A. A. Hebert of ARRL Headquarters gave a very enlightening talk that was enjoyed by all. OHIO-The Ashtabula Radio Club are busy with the usual activities. They are trying to locate some illegal transmitters in the city and bring them to imprime

justice.

The Cleveland Amateur Radio Association had an interesting talk by Mr. Hebert of A.R.R.L. Head-quarters who stopped off on his way to the Kalamazoo Convention.

SDDQ, the station of the Norwalk Amateur Radio ssociation, continues to operate with a slight falling f in message handling due to the warmer weather. The Findlay Radio Club have started the erection off

of a Club House where the club station will be located

The Mahoning Valley Amateur Radio Club of Mc-Kinley Heights has just completed a new club station. watt MO-PA set with 1000 volt B-battery supply A 50

A 50 watt MO-PA set with 1000 volt B-battery supply will be used. The station is half way between the two cities on the Youngstown-Warren Road. PENNSYLVANIA—The regular monthly meetings of the Lehigh Valley ORS Club was held in the shack of 8CTZ, Palmerton, Pa. April 12. There was nearly 100% attendance from Dist. No. 2. Pennsylvania. Routine business was handled and better operating practice was discussed practice was discussed.

The Amateur Transmitters' Association of Western Pennsylvania had a fine turnout at their hanfest March 12. We are reproducing the excellent pros-pectus that the Association distributed before the pectus that the Association distributed before the meeting was held. It is a good example for any club and the folks who got it up are to be congratulated. There were talks by A.D.M. Wiggin, MacAuly, Young, and Buzzard. Then Coleman spent the rest of the evening with a talk on Hertz antennae and quartz crystals. With the good feed and raw-chew, the meeting was a tremendous success from every standpoint.

The American Francesco metcation of Wassers Pane ness to priving on a bandicat by creating March 12 on trajburgh Pose Hushing, Lab-re and Wood 50 Person

sha Coleman, en o NDR san une of the

and positive = and Creatal C.

longh interest. The meaning of March #2 is the first of an oriest vice bearfars. It has been made to be an far marching be done yies follows what we've get and whet we go doing Meetings will be hold every morek and the Aco-cutates will do much to being the amounts will do much to being the

in the still **\$2**00

u will be no su nexting to perso

+:

ble have to speak

Thus minu - 107 COUL **₽**₽

Hams-

Brasspounders-

## Radio Bugs!

Too drait-welding, QRM cursing, key clickers 1 you finds that sit up with the wee you'll hours a the monthly value group of the monthly rate group to the monthly for rower tweets and the rough distribute. Here a some down share you'll ble and the a too. Turn the page-read on



-

1619. (mr



a you can a table and movie there in you have or you a several respective the seur Transmitters a Associa The Associations of present acts in the transmission of a Philo active factors of the Philo

Mousing with existings south



-



have to offer constance you you mant to sign up. If will manific to do so at the more



the

THE AMATELE TRANSMITTERS A number of Vigilance Committees are clearing up

A number of Vigilance Committees are clearing up interference cases in the Pittsburgh area. The Pittsburgh Chronical-Telegraph and A. D. M. Wiggin are responsible for the good work that is being done. VIRGINIA—The Richmond Short Wave Club wass organized formally April 24. The early work will be on 40 meters 3BMN, 3CEL, SNG, 3AJR, 3AEV, 3AIK, WBBL and a dozen other "ops" were present. Mr. WBBL and a dozen other "ops" were present. Mr. Gordon Hammond was elected President and Mr. R. N. Eubank, Sec'y-Treas. The club meets twice each month at the Y. M. C. A. and interesting meetings are planned for the coming season. WISCONSIN—The Milwaukee Radio Amateurs' Club have a new stunt that is useful in boosting attend-ance. Every member who aview on the second

ance. Every member who arrives on time is given a chance at a raffle. The prizes are receiving tubes donated by the operating staff of 9DTK. The Club has taken a firm stand against untruthful radio adhas taken a hirm scano against untruthu radio ad-vertising and reports have it that results are shown already in Milwaukee. Professor Wood of the U. of W. Extension Division gave an interesting talk. Mr. Burton F. Miller, chief operator of 9XM-9DW at the University also spoke on crystal control and short wave radiophones.

## TRAFFIC SUMMARY BY STATES

URING March-April, there was a slight increase D in the total amount of traffic handled, probably due to the increasing number of traffic networks in different parts of the country. Delivery figures remain about the same as before.

The percentage of all the Official Relay Stations under each officer and the percent of TOTAL messages handled by each section are included in the sum-mary of this month's work. By comparing each column showing these percentage figures the standing of anoth section is above. column showing these percentage figures the standing of each section is shown on a message-handling and reporting basis. If the percentage shown opposite your name under "%ORS" is greater than shown under "% MSGS" it means that some of the following things need to be done: (1) Dead O. R. S. need to be cancelled. More live stations need to be appointed. (2) Message lanes need to be formed covering your territory. More schedules may help. Perhaps the fellows needs to be urged to originate more messages. (3) Maybe the messages are being bandled all right (3) Maybe the messages are being handled all right after all but the reports are not coming in as they should-which means that some letters need to be

The different Assistant Division Managers are listed below. Are you doing your part to keep your State and Division a leader? How will you stand next month?

If every station owner who reads these words will see that every message he handles is delivered or passed along promptly and report his good work, we will be able to show 100% delivery in the National scheme of things in a short time!

The problem of message RELAYING and DE-LIVERY must get some serious attention if our general service is to be one of which we are proud. The reports show that messages going over regularly The reports show that messages going over regularly scheduled routes get through with the desired speed and 100% accuracy. The figures show that there is plenty of traffic to be handled. More individual responsibility regarding prompt relaying and delivery will bring the results we want. Messages received should always be delivered im-mediately (a) by telephone, (b) in person, or (c) by mail if no other means of effecting delivery are avail-able.

able.

Never accept messages which cannot be handled or delivered without informing the chap filing the message of the circumstances.

Keep the hook clear by handling traffic on schedule daily,

	ATL	ANTIC	DIV	1810 N
--	-----	-------	-----	--------

State or							
Division	ADM 12	ORS%	Msg:	Oris	Rel.	DТ	otal
D. of C.	A. B. Goodall	.46	.123	59	46	201	306
Md.	G. L. Deichmann	.871	. 41	10	- 24	- 11	104
So. N. J.	H, W. Densham	1.39	*****			e	
W. N. Y.	C. S. Tavlor	365	4.32	307	144	653	1072
East, Pa.	J. F. Rau	8.5	4.33	114	85	461	1074
West. Pa.	P. E. Wiggin	3,9	3,76	127	160	651	937
Del.	H. H. Layton	.174			e		
		13.3	9.95	617	459	2037	3493
	CENTRAL	DIVI	610 N				
Mich.	F. D. Fallain	3.00	.527	35	- 37	51	131
Ohio		5.74	4.82	127	- 90	441	731
111.	W. E. Schweitzer	4.87	7.36	500	- \$42	996	1824
Wise.	C. N. Crapo	2,66	5.76	429	288	714	1431
Ind.	D. J. Angus	2.54	3,20	77	20	366	818
Ky.	J. C. Anderson	,93	<b></b>	••	in such	-	
		19.8	21.66	1168	799	2568	4935

.....

364	DAKOTA	DIVI	SION	306	229	7 K.R	1293
Minn. So. Dak. No. D <b>a</b> k.	C. L. Barker M. J. Junkins G. R. Moir	1.45	5.20 1.24 .20	36	24	272	332
NO. Dak.	G. R. Moir	.093	·····	12 354		1063	-
		6.9	6.64	99#	290	1003	1011
Miss.	DELTA J. W. Guliett L. M. Hunter	.297	.137	18		16 26	84 34
Ark. Tenn.	IA XX. 16000	.058	.137 .172	19	4	19	45 37
La.	C. A. Freitag	.347	.139	2	10	29 91	148
		1.24	,58 CLON	±1	10	91	140
N. N. J.	HUDSON A. G. Wester, Jr.	2.8	1.90	166	104	211 347	471 1008
N. N. J. N. Y. C. E. N. Y.	A. G. Wester, Jr. F. H. Mardon H. N. Ammenheuse	z.5 r 2.4	3.1 6.1	$373 \\ 321$	$194 \\ 124$	836	1281
		7.7	11.1	860	422	1394	2760
	MIDWEST	DIVI	SION	64	34	88	207
Iowa Kans.	D. E. Watts C. M. Lewis	$\begin{array}{c} 1.74 \\ 1.16 \end{array}$	,806 ,685	48	32	90 746	170 845
Mo. Nebr.	I. B. Laizure H. A. Neilson	$2.02 \\ 1.16$	$2.46 \\ 2.68$	63 114	$\frac{34}{67}$	268 268	455
		6.1	6.63	289	167	1192	1670
	NEW ENGLA	ND D	111810	N			
Maine N. H.	S. B. Coleman C. P. Sawyer C. T. Kerr	1.56 .87	4.97	362	227	1	1238
Vt. E. Mass.		2.69 2.04	2.98	$^{61}_{205}$	$\frac{25}{155}$	84 480	178 740
W. Mass Conn.	C. J. Green H. E. Nichols D. B. Fancher	$2.03 \\ 1.22$	1.29 .98	81 72	39 26	191 142	8 <b>20</b> 240
R. L	D. B. Fancher	1.16	.98 .56	16	12	113	141
		9.64	17.86	797	484	1710	2855
Mont.	NORTHWEST A. R. Wilson	ERN   .58	DIVISI ,269	ON	1.00g		67
Wash. Ore.	Otto Johnson A. C. Dixon K. S. Norquest	,58 1.74 1.1	2.06		2		508 93
Idaho Alaska	K. S. Norquest Leo H. Machin	.46	.407	<b></b>		,	101
BIASKA	1400 III. Matshill	4.00	3.10	Transf.		(read)	768
	PACIFIC						100
No. Sect. So. Sect.	P. W. Dann L. E. Smith	$2.72 \\ 8.87$	1.31 9,30	86 605	58 404	188 1301	326 2310
Hawaiian	K, A. Cantin	.58	2.18	446	70	27	543
		12.17	12.79	1117	5 <b>32</b>	1516	3179
Mark We	ROANOKI	E DIV	1810N 2.13	171	152	207	530
West Va. Va.	C. S. Hoffman J. F. Wohlford R. S. Morris	1.6	$1.13 \\ 1.08$	32 63	53 52	208 154	281 269
No. Car.	R. S. MOITIS	1.02	4.34	266	257	569	1080
	neevy hell		DIVIS		401	909	1000
Colo	ROCKY MOUN C. R. S edman Art Johnson	1.45	2.20	199	62	297	54 <b>9</b> 235
Utah Wyo,	N. R. Hood	,18	.94	28	10	197	
	-	2.26	3.14	227	72	494	784
G. G.	SOUTHEAST	ERNE	IVISI	N	in the second		
So. Car. Ala.	A. Dupre H. S. Brownell	23 1.85	.920	19	23	177	229
Fla. Ga.	B. J. Grogan J. Morris	1.45	1.10	77	82	111	Insuel
Porta Rics	Luis Rexact:	.058		۵۰۰۰۰ می مراجع	105		58
	WPAN 6	4.4	2.25	86	105	288	562
Okla.	WEST GUI K. M. Ehret	1.16	VISIO	- 28	23	88	
So. Tex. No. Tex.	Fi. A. Sann	r87 r87	.145	6	5	25	. Seenia
	-	2.90	.708	34	28	113	176
••	PRAIRIE	D1V1	1 <b>SION</b> .408	-10	29	33	102
Man. Sask,	F. E. Rutland F. L. Maynard	.42	,208	14	29 21		
	e	.98	,61	54	50	51	155
	ONTARIO	DIV	ISION				
No. Ont. East Ont.	Wm. Sulton F. A. Harrison		.634				157
So. Ont. Cent. Ont.	F. A. Harrison J. A. Varey A. R. Williams		.174	 	50.000		- 48 - 278
		2,3	2.16				536
	VAN-ALT		/1510N	t			
Mgr.	A. H. Asmussen	.98		25	15	44	84
Man	MARITIM W. C. Borrett	E DIV	/ISION	26	S	: 24	1 53
Mgr.				, <u>2</u> 0	2	, <u>4</u> 7	
Mgr.	QUEBEC J. V. Argle	DIVI ,46	510N	<b>0.44</b>	j	- 8774	a 1
		OR CO	UNTR	Y			
Originated 5977	Delivered 3501	00	Relay 1196	ed			Total 24920
3914	3901		1190	4			a <b>432</b> V

BRASS	POUND	ERS'	LEAG	UE				
Call	Orig.	Del.	Rel.	Total				
SEU	21	30	462	518				
SDHX	75	34	260	369				
6BJX	102	107	146	355				
pi-1CW	121	43	162	326				
8GI 6BUC	15	63	238	816				
8AYP	$273 \\ 120$	16 111	3 52	292				
9CDV	58	18	184	288 260				
PDTK	87	42	127	256				
SXE	31	18	206	255				
1BIG	36	29	182	247				
1AVJ 1ATV SCNX	46	22	164	232				
IATV	149	23	45	217				
8CNX	75	8	128	211				
SDBM	26	38	142	205				
8GZ-ZG	15	36	154	205				
8 <b>BBG</b> 4J <b>R</b>	$\frac{26}{10}$	38	142	201				
IKL	28	34 29	$136 \\ 119$	180 176				
1LM	40 4	1	170	175				
9XM	47	$2\dot{2}$	146	175				
6BQ	20	9	146	175				
9IX	54	21	96	171				
2AJE	30	13	128	171				
2CY	100	62	4	166				
2NZ	44	5	6	155				
9DOL 9DOL	35	19	. 98	152				
9DMJ	7	10	134	151				
GANO	25	3	$150 \\ 121$	150				
IAMZ	49	76	24	149 149				
VA D/D	56	1	91	149				
2FK	59	21	68	148				
6RV	12	2	129	143				
9DKS	58	56	25	189				
6CUW	15	5	115	185				
9DKA	33	84	68	135				
9EAM 9CPM	14 2	19	.97	180				
GAJM	48	33	126	128				
9CAA	28	13	40 78	121				
9DXY	25	18	80	119 1 <b>18</b>				
9LJ	6	4	106	116				
9XI	15	13	82	110				
6BDS	52		67	109				
1JL	44	25	39	108				
9DPJ	11	14	82	107				
1AAV 9RR	16	19	72	107				
9ZT	14 11	8 68	84	106				
9DWN	4	80 8	27 98	106				
9NV	87	24	38	105 101				
9AAE	32	15	54	101				
3ZO		2	99	101				
1 <b>JL</b>	44	25	81	100				
9ZK		P4	100	100				
7BB would		n liste						
Pounders' Le	eague if th	ie numb	per of m	essages				
turned in to	originated delivered, relayed and total had been turned in to Headquarters. Watch this, OMs !							
	een on the		atch this ht along	, OMs! . This				
	icceeded in	្លាល នាខ្ល ក្រសារីទោ	as atong	o first				
place and ra	tes the sta	rred re	ctangle.	SDHX				
is in second	place whi	le 6BJX	still ho	lds his				
own in this	d place.	nilCW	handlad	mara				
messages tha	n last mon	th and 1	nanaged	to pull				
up a bit so t	nat it isn't	so far	to the to	р,				

\*\*\*\*\*\*

E. L. Maneval—8EU 1470 W. Fourth St., Williamsport, Pa. Orig., 21; Del'd., 30; Rel'y'd, 462; Total 513.

## DIVISIONAL REPORTS

## ATLANTIC DIVISION

ARYLAND-SPS, operated by Midshipmen Fenton and Knight, is on 37 meters and is reported from the west coast as the loudest east coast station. 3BUR is QRW from studies at the N. A. 3WA's 50 has gone west and he is carrying on with

a fiver. 3ACW is getting out FB on 40 and 80. 3PH has been putting strong 38 meter sigs across the pond with a 50. 3AOJ is perking again with a five watter. 3QI has shot his big jugs and is going strong with a single 50. 3SF has been QSO N. Z. and Auswith a single 50. 3SF has been QSO N. Z. and Aus-tralia. 3BMO has had trouble getting down on 40 but is FB now. 3RF is breaking records with one UX210. 3ALT has blown his H tube and is going with a UX210. 3VI has dropped from 80 to 40. SAIB is QSO west coast on 40. 3HP is FB on 80. 3AHA is putting pure DC sigs into all parts of the globe. 3CGC and 3GT put out snappy sigs on 40, 3LG is QRW studies. 3MF has sold out and says he is through with transmitting. 3AA is coming back into the game. 3ARB reports not much DX. Traffic: 3ACW 32, 3WA 13, 3PS 27, 3AIB 22, 3HG 11.

SHG 11.

EASTERN PENNA .--- Dist. 1--- 3VT is now working with a 301A.

with a 301A. Dist. 2 - 3BNU was off last month waiting for a new 50 watter. 3BLP is QSO west coast R7 on 80 meters using crystal control. 3TS is slowly getting a station going on short waves. SCTZ is now working on 40 and 80 meters with a 5 watter and doing fine work. 3BLC is working on 40 meters and stepping out fine. SEK is going strong after a period of idlework. SBLC is working on 40 meters and scepping out fine. 3EK is going strong after a period of idle-ness. Easton has several new stations and should help to increase traffic totals. 3CDN and 3MQ are QRW with school work and find little time for traffic. 3TP is doing fine DX. 3CJN is the ether buster of Allentown. 3UE and 3AFW are working the short waves consistently. 8AVL is still knocking 'em dead and wins the fur lined stove pipe for DX shooting. 3LK is pounding out great on 40 meters. 3BUV is very QRW with land wire work. 3AUV has a new 500 cycle motor generator. 3BQ expects to be on 40 meters soon. 3BVA did some excellent DX work while home from college at Easter. 3NP reports QRN is showing its effect in his vicinity. 3ZO keeps schedules daily with 8ZG, 9ZA, 8PL and 3AUV. SEU's traffic hit a high point in the face of a flat 50 watter. 8UCQ added some DX countries to his 5ers large list. SAVK is flat due to moving and a poped H tube. 8CGZ QSOd A on a new MG. 8CMO is a new one and husted his Ken. rect, and is now on slop jars. 8BFE is flat due to a gang of tubes is a new one and busted his Ken. rect. and is now on slop jars. SBFE is flat due to a gang of tubes leaving and a busted inductance. SBSZ built a new xmitter and a ham receiver for a BCL. Handled code stuff from Brazil to Asia. SCDB-8AHO busts out with the low power bug—a 201A and 9OV B batts. SAFR guards his antenna and CP from BCLs with a shot gun. SCFT is fussing with 40 yet, just got his rect. fixed up. SDQG gets out wh SBIR when the

inst got his rect. fixed up. \$DQS gets out when the BC fone set is not taking all the colleges DC. 8BWI sends in a good report. \$AJF is sick. \$BLM has the low power-wave fever. \$BCQ is getting out FB. \$BFN pounds through on 80. \$BWI is going on 80. \$AOL worked G on 40. W-B hams are re-quested to cooperate and get reports, etc., to B. Warner, 14 Grant St., Wilkes-Barre. \$BIT is going FB on both 46 and 80 meters. \$AJR, \$COR and \$DTL are all pounding away on 40 and 80. \$COR says he has a hi-loss low powdered rig stepping out FB. \$BQ moved to 597 N. James St., Hazelton, where room is now at his disposal for an NSS ant if he needs it. \$BRT has a wicked 100 watt rig. \$RQ didn't get his 100 wait set in shape due to punk tubes. We understand our old friend S. Ballentine has an X license at White Haven. DON'T FORGET TO VOTE 1. \$Taffic: 3YT 1. \$AEN 2, \$ZM 5, 3PY 3, 3BLC 5,

TO VOTE I Traffic: 3VT 1, 3AEN 2, 3ZM 5, 3PY 3, 3BLC 5, 3BUV 4, 3BLP 20, 3CDN 2, 3LK 17, 3CJN 7, 3UE 12, 3AVM 4, 3AUV 43, 3BQP 6, 3BVA 44, 3NP 5, 3ZO 101, 3EU 513, 3CCQ 16, 3CGZ 25, 3CMO 6, 8WH 4, 8BIT 14, 8BCQ 9, 8BWI 9, 8AFR 1, 3AHO 16, 3BSZ 54, 3CFT 16, 3CQD 4, 8BQ 30, 3LW 6, 3AIY 12, 3HD 13, 3JN 12, 3AY 12, 3ABH 18, 3FS 5, WESTERN PENNA.-Dist 5-8AXD is now work-ior on but 40 and 80 meters SBO is now work-WESTERN FERTILE, SBOY is getting out ing on both 40 and 80 meters. SBOY is getting out very well using a 201-A. SCMP is experimenting with the ultra short waves. SXE has been doing good the ultra short waves. work on the PRR tests.

work on the PRR tests. Dist. 6--8DOQ has been having trouble on 80 me-ters. &CCI is still building the big transmitter which will have a 50 watt master oscillator, crystal control. &BES has forsaken the 50 watter. &BAA is now op-erating at &BES. &AKI is testing with 3SN for Signal Corps Army Amateur Net. Dist. 7--&BRB is on the air again with a 50 watter. &ABW has been doing excellent test work on 40 and 80 meters. &CUH has dropped down to 40 meters. &AUD is now using two 50 watters on 80 and 176 meters. &BYI has handled some traffic with the West

8BYI has handled some traffic with the West meters. Coast working both ways.

Dist. 8-8BRC has been working schedules with 8GI, 3GU. SCEO and 8BUN. 8BDJ has been quite

active. SGU and SBVK have been experimenting with loop transmitters.

Active over and over have over experimensing with loop transmitters. Dist. 9-841 is still the undisputed leader at this end of the state when it comes to handling traffic. 8BRB is living up to his reputation of the past and is trying hard to turn in a higher traffic total than 8GL. 8CEO was third best in the way of traffic. 8BBL is on the job handling his share of traffic. 8CEK has just given his entire outfit an overhauling and is on the air again. 8DNO blew the old fiver and installed a UX210. 8AGO and 8CHF have added French 8ZO to their list of stations worked. 8DKS has been inactive due to sickness but reports a new ham station, 8HM. 8BY is looking for some "S" tubes. 8AYH reports that he has perfected a new rapid wave change outfit. 8BJV is back on the air again. 8ARC is a newcomer and has done well with traffic and the PRR tests in the central region. 80W trainc and the PRR tests in the central region. 80W and 8DIO have been grinding quartz crystals for the last few months. SBT is heard often on the air. 8BHJ is rebuilding his station. 8CLV and 8BHJ are installing a shortwave transmitter and receiver for the Pittsburgh Unit of the U.S.N.R.F. 8AKU is using one 250 watter on 40 meters. 8AGO has handled a very large amount of PRR traffic this month. 8VE is knocking out some good DX as well as handling a large amount of traffic. \$10. 8BT.

handled a very large amount of PRR traffic this month. SVE is knocking out some good DX as well as handling a large amount of PRR traffic X10, 8BIT, SUIK are heard often. 8 Cogrove has high hopes that he will be on the air soon if the RI will donate him a license. 8PX is on the short waves. 8AKJ is working with 8PX on their new s/w station. 8HK and 8VX are heard often at the CM's station. Ex-8CFH is taking out a new license and will be back on the air soon on 40. 8ZD is on the air again ex-perimenting with B battery plate supply and a 5 watter. 8ZAE has been working foreign stations consistently on low power. Traffic: 8AXD 2, 8XE 255, 8DOO 12, 8CUH 23, 8BRC 21, 8BDJ 42, 8GI 316, 8BRB 51, 8CEO 37, 8BRL 15, 8CRK 8, 8DNO 6, 8DKS 6, 8BY 4, SAYH 3, 8VE 48, 8CLV 11, 8AGO 70. WESTERN NEW YORK -- With the coming Con-vention to be held at Buffalo, June 24 to 26, the grang have been very busy getting things in shape for the grand reception. E. B. Duvall will be the guest of 8JJ. Remember its the FIRST ATLANTIC DIVISION CONVENTION and SPECIAL RATES HAVE BEEN SECURED FOR THE VISITORS. AND IT'S A.R.R.L. to the core. 8KW has been appointed an Army station and have been doing fine work on 40, 8BLP has been handling traffic and attending school at same time. SARG and 8AFO are operating separate stations now. SDSI handled traffic. 3DFL is traffic chief of Radio association of Western New York and desires a new title for his office. 8ADE has moved out into the wilderness where he can pound brass without disturbing the neighbors. Cats. 8RCL will be on this summer with a 250 watter. ENS The can bound orass without disturbing the neighbors. Cats. 8 RGL will be on this summer with a 250 watter. 8BKS came home from college but the gang couldn't find him. 8RV is still on the air after schedules. 8FP, another checking station with a real wave meter, is doing fine work with foreigners. real wave meter, is doing fine work with foreigners. SUL still has the traffic sizzling through his station in great style. SQB is still working hard on the PRR tests. SAYB has traffic as usual. John Eich-mann, the Superhet expert in Buffalo, has fallen for ham radio at last and just received the call 8AOM. 8PJ now works both 40 and 80 meter bands and has a transmitter and receiver for both bands. 8DAJ is the Crystal control station in Niagara Falls. 8DAJ will check any wave meter or station on re-quest. 3BSF is on again with a 250 watter. SCTR is off the air. 8HJ is also working PRR tests. 8DFK is working Europeans since rebuilding trans-BDFK is working Europeans since rebuilding trans-mitter. 8VW still sticks to 80 and 175 meters. 8DRJ, SAKS and 8BQK are dividing honors for their SDRJ, SAKS and SBQK are dividing honors for their work on 40. SDKN is a new one in llion, N. Y. SCHN is handling schedules on 76. SAPU operates 2SZ occasionally, SAVJ and SDA have DX records and not much traffic. SDHX seems to be the star station for schedules. SCNT is a new ham in Fre-donia. SAXA is another new station. SDME is having trouble with antenna. SZU is married. SADM has trouble with nower line interference. SCVJ is a new station in Auburn. N. Y. SAHG will be on again this month. SABG is a new stat in Ithica. SCBS was heard in England on 10 watts. SDBC is working hard on checking up BCL modula-tion troubles. SDBQ is having trouble with the BCLs. SCNX does all the handling of traffic in two weeks of month. SAXA gets to Italy easily. 8BIN is experimenting with self rectification and has some H tubes. SCTL is experimenting. SABX is back after a long varation. SBHM is now in Hornell and will be on son, SPK is attending R.P.I. NT works 7s, 6s and ch's. 8UL handles messages with N.V.E. O S T FOR JUNE. 1926

at Guantanamo Bay, Cuba. 8DPL has joined the USNRF, 8CAN is also in USNRF pounding out well. 8DHX gets PBL credit this month, 7CNX as close second. 8DBC has been on the 80 meter band

close second. SDBC has been on the 80 meter page for the past seven months. Traffic: SNT 13, SBCZ 4, SHJ 8, SDFK 7, SBSF 6, SDPL 18, SADE 4, SQB 6, SCNT 26, SPJ 15, SABX 2, SAXA 7, SCTL 19, 3BIN 60, SDME 32, SCZP 13, SBFG 4, SCVJ 12, SADM 11, SZU 40, SCNH 35, SAIL 4, SDKN 16, SBQK 40, SAKS 26, SDRJ 21, SDA 2, SDHX 369, SDX 2, SUL 55, SCNX 211, SAVJ 4

DISTRICT OF COLUMBIA--The most encouraging observation made this month is with respect to new stations and new operators. There have been sev-eral such cases where the operator has not yet a station license but has received the operator's license station license but has received the operator's license and has been experimenting with transmitting equip-ment. Here's hoping this will keep up. 3BWT and 3JO report the installation of phone sets on 180 meters. 3BWT blew his 14th 50 watter this month. The 180 meter transmitter at 3BWT is in addition to the two regular ones on 40 and 80 meters. 3ASO handles practically all of the messages coming through his station by phone. Traffic: 3BWT 226, 3AB 34, 3ASO 24, 3ACM 13, SLO 2. 3HET 7.

3JO 2, 3BKT 7.

## CENTRAL DIVISION C. E. Darr, Manager

HIO-Dist. 1-8DND has rebuilt his transmitter, using a UX210. SEQ has been unable to keep schedules on account of sickness. *RBIQ* blew a tube so is off the air temporarily. *RBIQ* blew a tube so is off the air temporarily. *RBIQ* blew a still using portable and still handles messages. *RDCB* has started up again. *RAOE* is now using 5 watts and reports better work than with his 50. *SBQI* had too much noise lately so no report. The Findlay Detic (Ub) is building a your sheak and will be acady 8BIQ blew a Radio Club is building a new shack and will be ready for business in about two weeks.

for business in about two weeks. Dist. 2-8DDQ has two schedules daily. 8AGS is operating at Valpariso, Ind., under the call 9BEF. He is using the Hertz antenna scheme and says it is FB. 8WE finally got his stuff going but is still having trouble with it. 8BKQ is being held up on account of no crystal for his outfit. Expects to be going soon if new crystal is a good one. 8ZE has been sick for a month but is back on again. 8RY is still in Kentucky but expects to be back at the old location very soon. 8BCE worked A, BZ, Z and PR this month. this month.

Dist. S-Old man QRN has been on a rampage most of the past month. Bist. S-Old man QRN has been on a rampage most of the past month giving some of the boys cold feet. SDAE reports a slight decrease in activity due to the QRN and school activities. SRJ finally came down on 40 meters and seems to be stepping out FB. SAZU, SBF, SDAE as well as several others are doing very good DX. SADA deserves much credit for sticking through to the finish on the PRR tests. The Cleveland boys were mighty happy to have Mr. Hebert of HQ as guest at one of their club meetings. School has kept SBNH from being on the air but SBPL and SBTH have been vibrating the head phones of amateurs in many foreign lands. SBKM has been playing sailor on one of the lake

8BKM has been playing sailor on one of the lake SBKM has been playing sailor on one of the lake boats and as a consequence has a smaller traffic total than usual. The Warren and Youngstown gang have been busy getting their 50-watt crystal control xmitter installed in their club house. SDCH has been doing consistent work with 7.5 watts. SDRX is mourning the loss of a 50 watter. SDRY says he is getting out better lately. Dist =\_SDEM put up a tin most but it blaw

getting out better lately. Dist.  $\Sigma$ -spEM put up a tin mast but it blew down. SDSY changed back to 80 meters. 8GZ takes traffic honors in this district again. SPL is off the air for a short time. SCBP is QRW school. SCBI is modest, never says much, but the DS knows he does good work. Welcome back, SBBH. SBAU was too QRW with the Charlestown and YLs to report. 8BYN is now using a Hertz antenna, his cage having blown down.

40 meters is fading out as summer approaches and 80 is getting better. 9DOL now has a commercial-ticket. 9BKR is QRW Badger A.R.R.L. News and school. 9RH says traffic moving is better ou 40 now.

**QST FOR JUNE**, 1926

9BWO was QSO an Aussie and 2 Hu's. 9BSS is still doing good work on 80 meters. 9CDT is trying to get set for work on 40 meters. 9CIB will have still doing good work on 80 meters. 9CII is trying to get set for work on 40 meters. 9CIB will have a crystal set going soon. 9AFZ is again experiment-ing with antennas. 9ATO says not much traffic floating around these days. 9NY received a card from g5AX on 40 meter transmission, 9CKU did good work on 40 meters until his fiver went west. 9ELD will soon be on the Lakes again. 9UH is off until Sept. 9EHM's transmitter is being rebuilt. 9BTK is operating on both 40 and 80 meters. 9BEK is attending the U. of W. and only operates when he comes in from Madison.

he comes in from Magison. Dist 2 = -9 XH = K is on every Mon. Wed, and Fri. night from 8 to 12 pm, 9CM is KRW school, 9DZV's antenna tower came down in a storm so he will not be on for some time. 9BIB has trouble getting his crystal set to work. 9EGW is using a DeForest H tube. 9COI has an entrely new station now. 9EAN reports not much luck on 40 meters. 9EAR is working back is with fair success 9DID

DeForest H tube. 9COI has an entirely new station now. 9EAN reports not much luck on 40 meters. 9EAR is working break-in with fair success. 9DLD is working on 40, 80 and 175 meters. Dist. 5-9DKA is going to install a 1" tube antenna to prevent swinging. 9ANE compliments 9DKA for his reliability as an ORS. 9GGL seems to be the only active station in Sheboygan. 9BVA has his station in good working order. 9AZY makes his first report. 9CKK sent in his report on the station-ery of the Plymouth Radio Club. 9EMD is re-building for a 50 watt station. 9AEN is looking forward to vacation when he can be at the key. Dist. 4-9AZN is on the 40 band. 9CAV reports from Alma Center. 9DCX is building a permanent shack for operating. 9EIL has a new job operating a broadcasting station at Eau Clatre. Dist. 5-9ELI is the only station reporting. 9DPR has joined the ranks of the benedicts. Traffic: 9DTK 256, 9DOL 152, 9BKR 50, 9RH 26, 9BWO 24, 9BSS 22, 9CDT 10, 9CIB 7, 9AFZ 5, 9ATO 5, 9NY 5, 9CKU 1, 9ELD 1, 9BTK 75, 9VD 9, 9XH-EK 82, 90M 25, 9BIB 2, 9EGW 12, 9COI 2, 9EAN 12, 9EAR 13, 9DKS 139, 9XM 175, 9DLD 8, 9ELI 67, 9AZN 28, 9CAV 2, 9DKA 135, 9ANE 50, 9CGL 17, 9BVA 6, 9AZY 4, 9CXK 4, 9EMD 2. INDIANA - Dist. 1-9AAI must be still QRW on Superhets. 9AVE is unable to be on evening a still QRW on

9CGL 17. 9BVA 6, 9AZY 4, 9CXK 4, 9EMD 2. INDIANA — Dist. 1 — 9AAI must be still QRW on Superhets. 9AVB is unable to be on evenings as he is busy carrying the morning papers. 9ECI handled some nice traffic. 9BKJ kept the Detroit gang busy with messages concerning illness of a relative. 9DPJ and 9QR were heard in England. 9II was installed and solve were heard in England. 911 was installed at the radio show and stirred up quite some excite-ment. 9DDA works fone on 175 meters. 9EG is still saving his money for that 204A. 9EJT has sold out and is going to sea. 9EJU works fone on 177 meters with fine results. A BCL in Muncie has a five tube low mone were not the history in the foreign five tube low-wave receiver that brings in the foreign The low-wave receiver that brings in the foreign hams on a foud-speaker. 9BRG is with us again. 9CAP has a new flivver and going after the YLs strong. 9DRS is giving 40 meters a try again. 9BUQ is working 40 with a new M. G. plate supply. 9CXG is still at radio school. Dist.  $2 \rightarrow 9DHJ$  is keeping a regular schedule with 8CEP. 9DXI is working on 40 and 80 but is having QRM from power leaks. 9BK reports too much

9CXG is still at the Dist. 2 — 9DHJ is keeping a regular summary SCEP. 9DXI is working on 40 and 80 but is having QRM from power leaks. 9BK reports too much pusiness for radio. 9CUB is married and on the air as usual. 9BMT, the gang's youngest souirt, is going good on 80 with a 5. 9BVV and 9BVX are new men on 80. 9DQV is starting up with a 74/2 watter. 9AIL is forever through with YLs and is coming back on the air. 9EBF is still on. 9BO is using 74/2 watter and B battery plate supply success-fully. 9OG is using high power but complains of no messages. 9CCL is off on account of YLs day and night. 9AMI blew his ancient fiver. 9BBJ found the trouble in his set. Blown blocking con-densers, blown grid leak, and blown miliammeter, otherwise his set is FB. 9BYI reports traffic good on 40 and 80. 9ABP is on the army radio route with 74/2 watts. 9AEB is rebuilding. 9CEM is on all the time with his new set. 9BUZ is fairly suc-cessful with low power on 20 meters. 9XE is broad-casting so no traffic. 9BSK worked AXU, a whaler 6000 miles on 21 meters. 9AEE is using a 5 watter and working the 6s. 9CP is doing some unusually good work on 20 meters. 9EBW just installed a 50 watter. 9DYT is trying out a Hertz antenna. 9DDZ's set perks ok on 80 meters.

Dist. 3-9BSC has worked all continents except Dist. 3 --- 9BSC has worked all continents except Africa. 9EBW has a 50 watter on DC and getting out FB. 9NG is using all of his power (5) worked 6TS at noon. 9BEP is getting out fine on 40. 9DIE lived up to his call-he sold his set and got married. 9AHM is going strong as usual. 9BSC is building a 250 watt crystal controlled set so plug your ears. Dist 4-9CNC uses two 201As and R batteries on 40 and 80 meters. 9BQZ is using a 201A and 550

RAC, operating on 175 meters. 9DPI uses 3 201As in DH circuit, 250 volts dc on plate. 9BNP uses an H tube with 1100 on plate. 9AIP is just starting up. 9BCM is going good for a beginner. Dist. 5.—9CMQ is acting as DS for Dist. 5. 9CSC is on 37.5 meters regularly. 9CMJ has had trans-mitter trouble. 9CMQ has been handling a lot of traffic for his dad relating to the auto business he is in. 9BME is going strong on 40 meters. Traffic of his J07, 9CCI 47, 9AFY 31, 9BKJ 29, 9AAI 26, 9BUQ 17, 9CXG 14, 9DRS 13, 9AVB 8, 9EGZ 5, 9BRG 4, 9EJU 1, 9DHJ 11, 9DXI 4, 9BK 6, 9CP 17, 9ASX 10, 9BVV 1, 9BVT 6, 9ESW 23, 9AEB 18, 9BYI 22, 9ABP 2, 9CEM 3, 9BSK 15, 9AHE 5, 9ABI 42, 9ASN 20, 9DVT 6, 9EBW 23, 9BSC 37, 9CNC 3, 9BNP 35, 9BME 30, 9AQU 12, 9ADK 16, 9ASJ 10, 9CEJ 3, 9APG 1, 9ACR 2, 9DSC 12, 9CYQ 14, 9EJI 25, 9DOM 5, 9CLO 11, 9BVZ 4, 9DUC 4, 9ADN 83, 9CSC 60, 9CMQ 10, 9CMJ 12. ILLINOIS—Dist. 1—9BHT on 38 meters, worked 1BAZ. Mr. Shalkhauser, Physics Instructor of Brad-ley Poly. at Peoria, IIL, is experimenting with a 210 local oscillator for use in calibrating Peoria wave-meters.

meters.

Dist. 2 - 9ELF is back on 150 meters to chew the ag and make friends. 9BRX has a new set, using a Dist. 2 — 9ELT is back on the interest of the set of a rag and make friends. 9BERX has a new set, using a sync and No filter. 9ELR says one tube works better than two. The Radio Inspector has been holding first Grade licenses in this dictrict. Most passed OK. 9ARM is the new Village Board Trustee.

Dist. 3 - 9AH rebuilt his transmitter and has a new B-T receiver. 12-200 meters. 9CSW is again getting the fever and will be on soon. 9ATT is

new B-T receiver. 12-200 meters. 9CSW is again getting the fever and will be on soon. 9ATT is quitting the game for about a year. 9AHJ reports high waves the best of all. Dist. 6—9ALW has transmitter trouble. 9EHQ works sixes easily with 10 watts when on. 9CEC is rebuilding. 9CDG is remodelling into a low power transmitter. 9DQR is listening to G. E. Co's tests. Dist. 7—9ALK is now QRV for 40 meter schedules. 9NV is building a 250 watt 83 meter fone set. 9AXF got his commercial ticket. There is a new aerial at 9AAW. 9AHD says his old 5 watter beats his new H. 9BNA moved to 179 N. Harvery, Oak Park, III. 9DLG is now on 80. 9GE is still at school but traffics with two A tubes. 91X threatens to put In 500 watts, 9CEJ and 9FJ have been recommended for ORS. 9ALG had to come from Texas to handle traffic in Chicago. 9CIA put up a Hertz for 40 and 80 bands. 9EFF has higher power. 9CSL junked the panel for breadboard. 9APY has a new set on 40 besides the regular on 80 and 150. 9BAA and 9DXG collect messages at school. Chicago deliverd over 200 messages this month. 9QD is on 40 often to avoid QRM. 9AOA uses a Hertz on 40. 9PU is experimenting with antennas. 9DPL is out for an ORS. 9DDS is on 40. 9NK is about to enter the fifth ham stage. 9CSB worked both coars, day-light and was reported in Australia. 9DLG is off the sit for a month. 9KB lost his quiet hours. 9BFF is back on the air on 80 both fone and CW. The ops at WMAQ have a station under the call 9IM. 9BVP has a dandy card. 9ZA uses a Hertz on 40 and reports FB. 9BWS is going down to 20 meters soon. Traffic: 9IX 171, 9PU 161, 9NV 101, 9AAE 101. soon.

Traffic: 9IX 171, 9PU 151, 9NV 101, 9AAE 101, 9BVP 52, 9CXC 81, 9CEJ 79, 9ALG 76, 9DDE 75, 9RK 64, 9CSB 61, 9FJ 60, 9ENA 55, 9AIZ 47, 9APY 44, 9AAW 38, 9QD 37, 9DOX 36, 9DYD 35, 9DWH 32, 9EHQ 30, 9ALK 30, 9CNB 28, 9AXF 27, 9DLG 21, 9DPL 20, 9AFF 19, 9BBQ 18, 9DYL 18, 9DAF 14, 9CG 14, 9EJY 13, 9CSL 12, 9ALJ 11, 9BHT 11, 9DQR 10, 9DXG 10, 9AAJ 9, 9ALJ 11, 9BHT 11, 9DQR 10, 9DXG 10, 9AAJ 9, 9ALJ 1, 9CWC 9, 9ELR 8, 9AGQ 7, 9ALF 7, 9BRX 6, 9DDS 6, 9AOA 4, 9GE 4, 9CIA 3, 9AJM 2, 9ALW 2, 9BIZ 2, 9NK 2, 9RQ 2, 9DCG 1, 9MR 1, 9AHJ 1, 9BWS 1, MICHIGAN -- Traffic: 8CEP 55, 8EFP 5, 8QN 4, 8CM 40, 8ACU 3, 32H 5, 5ZZ 19. Traffic: 9IX 171, 9PU 151, 9NV 101, 9AAE 101, 3VP 82, 9CXC 81, 9CEJ 79, 9ALG 76, 9DDE 75,

## DAKOTA DIVISION D. C. Wallace, Mgr.

SOUTH DAKOTA-Dist. 1-9CKT is the President of Madison's largest graduating class and finds himself extremely busy. 9ALN continues to pound out DX. 9AJP is a new station at Sioux Falls and is going with a 201A. 9DTY is still busy. Dist. 2-9BBF had the roof burnt off over the station but the fifty and all other tubes came thru OK. 9DID is building a UV-199 transmitter for experimental purposes. Will have the big crystal con-trolled as soon as he can get a crystal ground. The

rolled as soon as he can get a crystal ground. The R. I. dropped in on the Huron gang and as a conbeing. 9DWN got his station on the air during the spring vacation and handled a nice bunch of

## QST FOR JUNE, 1926

traffic by the means of schedules. 9CJS has again completely rebuilt. 9NM wishes the gang to know that schedules cannot be kept on account of the work at this time of the year. 9BKB is getting an H tube and expects the school and YL QRM to let us somewhat. 9BDW worked KEGK. 9DZI's keno-trons went bad and he is using AC on 40. Traffic: 9DIY 2. 9ALN 22. 9CKT 16. 9CJS 16. 9DWN 15. 9DCJ 62. 9DW 11. 94KE 14. 9NM 93

9DWN 105, 9DGR 62, 9BDW 11, 9BBF 14, 9NM 23, 9DZI 61

NORTH DAKOTA-9CCT is making a loud noise on 38 meters. 9BJV is a new ORS and has been doing good work on 40 and 80 meters. 9BQD has re-built his set for 80 meters 10-watt fone and CW. 9DM is going some after being stranded for power for some time, 9CZG is back on the air again. 9DIG says he cannot be on the air much from now on. 9CRB has heen doing exceptional work on 178 meters. 9DKG is still QSO both coasts with 15 watts master oscillator on 80 meters. 9EFN is having trouble burning up his neighbor's radio frequency tubes with his stray currents.

currents. Traffic: 9CCT 35, 9DM 6, 9BJV 3, 9DIG 4, 9EFN 4. MINNESOTA—Dist. 1—9EGU has been off the air most of the time during the past month rebuilding. 9EGF will not be with us for a time. 9ADW works the west coast regularly and does fairly well with traffic. 9DKR works good DX. 9AOG just returned from a trip to California and is itching to get back on the air again. 9ADS reports hearing a Britisher at 4:30 pm. 9CKI and 9KV are the only active stations in Duiuth. 9KV worked 3 more Zedders. 9BJD had to tear his set down on account of the landlord. 9ADF is in the hospital. 9BMB, 9BPW, 9DFD and 9ADF are inactive.

Dist. 2-9GZ is an old timer back on the air again Wheaton. 9EHO has received quite a lot of ma-Dist. 2-902 is an old timer back on the air again at Wheaton. 9EHO has received quite a lot of ma-terial towards rebuilding his station which was destroyed by fire. 9COS is having trouble with his H tube. 9SF has been appointed an Army station. 9DDB will be off the air until fall. 9AIR has moved his radio installation to a shack where he can be by himself. 9EFD handled several important Army messages. 9DBW has trouble with his rectifier. 9DJW keeps daily schedule with 9BBT. 9BBV is experimenting with antennae and filter systems with good success. 9BNF keeps regular schedules and continues to work DX besides. 9EBC works on 80 meters. 9BIY suffers from a bad power leak so was unable to do much work. 9CPO is still off the air but expects to be back soon, as it is hard to keep from it. 9CAJ is back on the job again after his West Coast trip. 9BOI is rebuilding his set with changeable coils for 20, 80 and 176 meters c. w. and fonc. 9BKX was off the air for three weeks on account of sickness. 9BTZ hears everything with his 500 foot antenna. 500 foot antenna.

biol foot antenna. Dist. 3-9XI worked Africa, Japan and Tasmania. 9BVH continues to work foreigners. 9APE joined the 109 Aero squadron and is going to make some tests with 9BMK as he is in the Radio Division. 9CUM keeps schedules with 9ANE on Saturdays. 9ASW has great luck with his new H tube. 9ABK lost 8 mikes of filter condenser and his DC. 9ELJ uses a 201A with 90 volts battery. 9DHP is a new ORS using a UX-210. 9DGE has reports from 19 countries. 9ZT took 18 sheets of press from foreigners He keeps weekly schedule with NAJ and worked 7 districts in one day on 20 meters. 9DAW is on with 5 watter. 9CPM is handling big traffic. 9DWO is at a new location now with Zeppelin antenna and a 50 watter. 9BNK is back on the air again with UX210. Traffic: 9CKI 32, 9KV 37, 9EGU 6, 9ADW 13, 9DKR 6, 9EGF 16, 9CWT 45, 9BMR 25, 9CDV 260, 9SF 3, 9BBV 5, 9DBW 31, 9BIY 16, 9AIR 12, 9COS 1, 9DJW 20, 9EBC 19, 9EFD 9 9XI 110, 9CPM 128, 9BNK 64, 9ZT 106, 9DGE 81, 9DHP 8, 9ECC 63, 9KLJ 12, 9IG 40, 9ABK 25, 9BMX 5, UDYZ 2, 9BAY 57, 9ASW 10, 9BVH 4, 9CUM 6, 9GH 4, 9BTZ 6. Dist. 8-9XI worked Africa, Japan and Tasmania.

## **DELTA DIVISION** B. F. Painter, Mgr.

THE Director hopes that the four sections of this I Division have each nominated their best man for the position of SCM. The new things after electing your SCM is for each one to get behind him electing your SCM is for each one to get behind him and do all possible to help him in his work. To do this, it is necessary that each one of you write to him every month telling him what you have been doing, hope to do and what the rest of the gang are doing. LOUISIANA—5EN is having trouble with his transmitter and is not getting out as well as usual. 5KC states that he is using a 201A tube with an in-door antenna and a tin roof for counterpoise. The belgado Trades School, 5YF, just got on the air. 5UK is still working his 50 watt set. 5AEN con-tinues to kick out and has worked Australia with his 5 watter. 5APA is a new kid doing good DX work. 5SQ is building a new ACCW set. 5IC is busy with his oil wells. 5WY worked all districts again on 40 meters but is rather busy. 5ANC and 5AGJ are on 80 meters. 5AKI now has a 20-600 meter model C-7 suberhet on hoot the same as 5ML. 5AKI and On 80 meters. DARI now nas a 20-000 meter model C-7 superhet on loop the same as 5ML. 5AKI and 5ML have installed 35 foot gutterpipes and are doing fine DX on 40 and 80 meters. Traffic: 5ML 7, 5EN 6. 5KC 18, 5UK 6. MISSISSIPPI-This state reports a very great deal 6 OPM from County and State field mote and Wich

of QRM from County and State field meets and High school plays. 5QZ is always to be depended on for a report. 5AKP's transmitter is on the blink again

A report. Stars transmitter is on the onina again for no apparent reason. Traffic: 5AGS 13. 5AKP 15, 5QZ 6. ARKANSAS AND TENNESSEE—5WK reports that he has moved to Monette, Arkansas. 4HL and 4JJ visited 5AX and 5MI last month. 5AJ has started madding in second to second. The adding the is on sending in reports again. ADA advises that he is on the air on 40 meters. 4MM converted into a 250 watt master oscillator, crystal controlled. Traffic: 4AJ 27, 4HL 9, 4FP 7, 5WK 9, 5ACY 25.

## HUDSON DIVISION

## E. M. Glasser, Mgr.

↑ PF has taken over the Army-Amateur work in 2 PF has taken over the Army-Amateur work in resentative. The DM had to resign from this position because of heavy college and outside work taking up all his available time. Appointments are being made as rapidly as the army is asking for them.

being made as rapidly as the army is asking for them. ORS are again urged to report on time or their appointments will be cancelled. The Division was well represented at the New England Division Con-vention. 2 CYX, 2APV, 2NZ, 2BNL, 2PF, 2GP, 2BW and 2APF attended. 2 BW won the liar's con-test. (2PF wasn't there on time). NEW YORK CITY-Brooklyn-2WC and 2CLA are crystal controlled transmitters. 2JB manages to pound brass after operating WNYC all evening. 2NO is another op at WNYC. 2QH and 2CV are coming back on the air strong soon. 2CRB is mov-ing from Brooklyn for the summer. 2PF is too busy with the Convention to be on the air. 2BO is active on 40. 2UD is busy with crystals and YLs. 2BRB is QRW building transmitters and college work. Queens-2AVB is doing some fine traffic work. Bronx-2ALL is experimenting with antennas. 2APV is still doing great work on 40. 2BK will be on the air soon with a 50 watter using the KFUH

2APV is still doing great work on 40. 2BSX will be on the air soon with a 50 watter using the KFUH circuit. 2CVL was back from college during Easter week. 2CYX is on the road again and will make his yearly visit to the 3rd, 9th, 4th and 5th districts. Manhattan—2FK reports the gang have to study and cut the wireless work. 2AMJ is sure running in hard luck. Manhattan Electric Supply Co. has de-cided to cut down the office force and Frank has lost his job. 2KR reports that he is building a 150 watt set for a radio store. Ed Wilbur was up to the New England Convention and had a great time. 2LD is still on the job, using a MG set. 2EV is now rebuilding all his receivers. 2ALS hasn't done much. There is a good looking YL taking his time. 2CZR has at last worked Europe and his sigs were FR. 2CHK is still keeping schedules with c2BE. 2HJ has started up again amidst the experimenting in the college laboratories. 2BRB and 2AOF are at

in the college laboratories. 2BRB and 2AOF are at the key.

the key. Richmond — 2AKK is going strong on 40 and 80. 2CEP is op on board KVF. 2AYH is a new station using a fiver. 2ACZ is handling a lot of traffic with his 10 watter. 2AYW is a new station in Tot-tenville. 2CZN hopes to be going strong soon. 2AKR, 2AKK, 2CLF and 2AFV have schedules with KVF. 2ATQ is getting sick of low power and ex-pects to QRO soon. 2AFV has a new UX210 on 40. 80 and 180 matcers

pects to QRO 80001. 2AFY has a new UA210 01 20, 80 and 180 meters. Trathe: 2ALL 64, 2APY 23, 2BBX 84, 2CVL 44, 2CYX 61, 2NZ 155, 2FK 148, 2CHK 12, 2AMJ 19, 2KR 6, 2BNL 2, 2LD 6, 2LM 14, 2EY 6, 2ALS 17, 2CZR 58, 2APJ 11, 2AKK 39, 2AYH 1, 2ATQ 3, 2AKR 30, 2CEP 31, 2CZN 16, 2AFV 31, 2ACZ 94, 2AVB 38.

EASTERN NEW YORK - Dist. 1 - 2AV is doing EASLERAN NEW YORK  $\rightarrow$  Dist. 1 – 2AV is doing good DX now. 2AUL is recommended for an ORS. 2AWQ is also recommended for ORS. 2AWX is a new station. 2AJE heads the traffic this month. 2BPB has been experimenting with Lecher wires, 2AIZ blew all his tubes so has not been on the air. 2KX does not get on much. Dist. 3 - 2SZ is now on the air with a new fifty

watt set. 2CYH is stepping out in good style. 2CDH

is still doing good work in spite of being busy with his baby chicks. 2AGM worked Hawaii and Brazil. 2CTH is doing the same good DX as usual. Dist.4.-2AKH is on again. 2CYM is on some but is QRW. 2MK is reaching out as well as ever. 2BSE is on again on 80 meters and his new OW helped him put up the antenna and counterpoise. 2AII, who has been sick for a long time, expects to have a vacaiver and s low nower transmitter going

2A11, who has been sick for a long time, expects to have a receiver and a low power transmitter going soon. 2AOX is QRW school. 2COV is working out of town so is not able to be on the air much. 2AGQ is still stepping out as well as ever. 2CTF has rebuilt the transmitter. 2AJQ is using a.c. on 40, 2ANN is also using a.e. an 40 with a Hertz antenna and has worked NZ, Morocco and Tegrucigalpha in Central America with 165 watts in-put. 2 AG has gotten his crystal controlled transput. 2 AG has gotten his crystal controlled trans-mitter working on 80 meters. 2DD changed to the old Armstrong circuit and likes it better than the Hartley for ease of adjustment. 2ADH has an 32 Hartley for ease of adjustment. 2ADH has an 32 meter crystal and intends to get on with it soon. His 500 cycle note sounds too get on with it soon. His 500 cycle note sounds too good on 40 to leave that band yet. 2ALC is back on 80 with his gen-erator and a five watter. 2ASE is getting out well on 40 and handles a batch of messages. The Yonkers Radio Chub has three more new operators under way and points with pride to eight graduates who have gotten licenses. 2CIL is operating YHZ bound for Naples, Italy, and is listening for the gang on the way across. 2BOW has joined the club and will send in reports in the future. 2CNS is QSRing his traffic direct instead of relaying to distant points on 40. 2AAZ is on 80 again with a D.C. note with less. than two mikes of filter. 2BQB went to the first district convention in Providence and hasn't been on much due to school qrm.

district convention in Providence and hasn't been on much due to school qrm. 2ATU and 2CYH should report to the DS, whose QRA is Box 113, Yonkers, N. Y. 2LA is rebuilding his transmitter a la 2BHY. 2APT wants an ap-pointment as Army-Amateur net station. He has two separate xmitters for 40 and 80, 2AML in-tends to report regularly and wants an ORS appoint-ment 2AYP is on 40 meteor for achieve with

tends to report regularly and wants an ORS appoint-ment. 2AXP is on 40 meters for a change with a fiver and is doing good work. 2KV still hammers away on 40 and 80 when he gets a chance. Traffic: 2AV 67, 2AUL 18, 2AJE 171, 2AWX 10, 2AWQ 17, 2KX 7, 2SZ 9, 2AGM 18, 2CTH 21, 2CDH 70, 2CYH 11, 2ANV 11, 2AOI 23, 2AKH 29, 2CYM 4, 2AGQ 15, 2APT 148, 2ASE 36, 2AAZ 25, 2AML 28, 2BQB 11, 2AAN 10, 2CNS 8, 2LA 7, 2CTF 6, 2AJQ 6, 2DD 5, 2ADH 5, NORTHERN NEW JERSEY — We all offer our decreast sympathy to 2CJX, who had the misfortune

NORTHERN NEW JERSEY — We all offer our deepest sympathy to 2CJX, who had the misfortune of losing his father. 2ADU will operate 8CHG this summer. 2CTQ is going strong on the higher waves. 2WR, 2CQZ, 2KS and 2AOC are handling Army traffic. 2ABZ is rebuilding. 2GV has installed his transmitter in the cellar. 2AHK had a slight brush with the BCL, which resulted in an inspection by the RI, who gave the station his entire OK. 2CY handled the largest emount of traffic 2BOO is more the RI, who gave the station his entire OK. 2CY handled the largest amount of traffic. 2BQQ is more handled the largest amount of traffic. 2BQQ is mov-ing. 22B reports handling very important traffic with 6DCF and 6BVC. 2BAW complains of too many R9 reports followed by a QRM report. 2ALM is a new ORS. 2EY is busy. 2CXY is offering his entire station for sale as he desires to buy a car. 2BZJ is QRW college. 2BUY is QSO Australia. Brazil and all Europe. 2BGI is experimenting on 20 meters. 2CGK was QSO BzIAC on 20 meters. 2FC has trouble working arross the nond. 2ARS is 20 meters. 2CGK was QSO Bz1AC on 20 meters. 2FC has trouble working across the pond. 2ARS is at sea as first opr on a coast wise steamer. 2LD lost a 50 which was QSO every continent. 2AMB burned out his MG and is now using a fiver. 2DX is building a 20 watt fone for 80 meters. 2CP is helping 2JG get on the air with a tube set. 2CQZ is still going strong with his sync on all waves. Traffic: 2WR 3, 2CYV 1, 2CTQ 44, 2LD 15, 2ALM 16, 2BAW 27, 2ZB 28, 2AHK 43, 2BQQ 2, 2CY 166, 2CDR 7, 2BGI 10, 2FC 1, 2BUY 18, 2CGK 2, 2AMB 14, 2CP 34, 2DX 32, 2CQZ 8.

## MIDWEST DIVISION P. H. Quinby, Mgr.

TEBRASKA--Dist. 1-9BFG is maintaining sched-ules with 6AOS. 6HO. 9AOD. 644777 NEBRASKA—Dist. 1—9BFG is maintaining sched-ules with 6AOS. 6UO. 9AOB. 9AJW. 9AJW. 9ABL, 9AED. 9RK and 9EAM. 9DUH has im-proved his QSB considerably. 9DUO reports his transmitter completely rebuilt again. 9BYG reports no activity for himself on account of operating at 9DR. 9AIJ is on with various sets equipped with tubes from 201As up to 203s. 9CGS surprises us by getting on the air again. 9EW reports working Honolulu with his 210. 9BGK and 9CJT have been quite consistent. 9DXY is very QRW. 9DRY. 9AL and 9AWS are on. 9BNU and 9DPS report little activity. 9EBL has not been heard as regular as usual. There will soon be two new stations in Alliance.

Dist. 2 - 9BQR applies for ORS. 9BOQ reports being sick. 9DI has light traffic report but says it being sick. 9DI has light traffic report but says it will increase as soon as school is out. 9EAK has his regular DX. Short wave set installed at KFAB in charge of 9ANF, 9CIN and 9JK. 9AKS reports he had a scrap with the YL so is back to radio. Traffic: 9BFG 201, 9DUH 26, 9DUO 1, 9DR 40, 9AIJ 7, 9CGS 4, 9CJT 11, 9DI 6, 9EBL 36, 9DPS 3, 9BNU 2, 9DXY 118.

MISSOURI- Dist. 1-9DMJ says he hasn't much time for hamming and then turns in the 2nd largest tradic. 9DXN but in an emergency set with B battery supply. 9BEQ and 9BHI are building crystal sets. 9DLB is building BCL sets. 9AOT is QRV for tradic. 9DXN is QRX as for some time past. The active gang from St. Louis plan a ham excursion to K. C. Apr. 30-May 1st, returning on the 2d. It is hoped this will result in definite plans looking toward a joint Missouri and Kansas A.R.R.L. Convention some time this year.

a joint Missouri and Ransas Minit. L. Convention some time this year. Dist. 2--9AJW reports 4 hams now QRV in Joplin. 9AOB visited the gang in Wichita, Kansas. 9EAO is on 170. 9AYK says he is going to quit ham radio for no good reason. 9DNJ has had sickness in the family but is coming on 40 and 170 goon. 9CDF is using fone. on 171. 9CYK reports double barrel QRM--BCL sets and YLs. 9DIX is QRW school. 9DAE says he's on when he can wake up. 9BUE is on 176 and kept schedules with 5ES daily. 9BSE and 9CXU applied for ORS. 9ARA handled a few messages. 9CVY worked Wisconsin on fone with a 210 on 80 meters. Some more hams are reported starting in Pleasant Hill. 9BQS received an ORS. 9DKG kept schedules with 9BSE. 9RT is reported coming back on the air. 9LJ handled a good score of messages. 9AYW is another St. Joe station handling traffic. 9DRW had some traffic. Arc light QRM is still making operation after night miscrable according to 9DRW. 9DVF reports quite a few mes-sages on 38 m. sages on 38 m.

Dist. 3-9BSH is not operating. 9BDS and 9BSH have made several trips to 9DWK and boiled several owls. 9EEH has been out of town. 9BDS is married and will soon have more time for ham radio. 9BOB was heard operating at 9CZI but no amount of calling could get his attention.

Dist. 4-9RR and 9ZD handled the bulk of reported traffic in K. C. 9ADR lost a 50 wait tube. 9TJ blew up and sold out. 9ACX still working on 40 but all DX. 9RR tried to keep several schedules but they were not uniformly successful due to various kinds of QRM.

Traific: 9BEQ 32, 9AOT 6, 9BHI 8, 9DMJ 150, 9ZK 100, 9CYK 3, 9CDF 3, 9AYK 18, 9AOB 45, 9AJW 34, 9BUE 8, 9BSE 1, 9ARA 8, 9DKG 23, 9LJ 116, 9AYW 4, 9DVF 25, 9CRM 6, 9ZD 8, 9BND 70, 9CZW 15, 9EEZ 43, 9FF 11, 9RR 106.

KANSAS-9CFI was sick last month. 9DBH still pounds out the DX. 9ACQ has moved to Kansas City and will be on the air soon. 9CVL has good success with his H tube. 9BYI is on 178 and has several schedules. 9DPU is on 40 and keeps 8 sched-ules. 9RY is on again on 40. 9CV, using an H tube. 9RY is on again on 40. 9CV, using an H tube. ed France. 9CET is putting in a 250. 9AET is worked France. 9CET is putting in a 250. 9AET is alternate for 9DPU in Army-Amateur work. 9CEV is a new ORS. 9BLB is on 80 and handled some traffic. 9DHW worked NZ, Australia and Hu. 9RGX is going strong on 40. 9BRD says that all the New-ton hams are on 80 meters. 9DRD worked several As and Zs. 9DNG can't get his sink to work right. He and 9CCS attended the Midwest Convention at Ames. 9CCS put up a Hertz antenna and likes it the best yet. Traffic: 9BRD 3, 9BGX 22, 9DHW 4, 9BLB 13, 9CKV 40, 9DPUT 16 9BVV 10 9DPV cc worked France.

Traffic: 9BRD 3, 9BGX 22, 9DHW 4, 9BLB 13, 9CKV 40, 9DPU 16, 9BYI 10, 9DBH 62.

IOWA -- A good share of the ORS of the state turned out for the Midwest Division Convention at Ames. 9EFS reports he handled traffic from Hu6AFF with transmitter on 40 meters. 9DAU reports his wave is 36.5 meters. 9BZE's best DX is 6PW. 9CWG kept schedules with 9DMO. 9CGY has finally managed to get his transmitter to the 80-meter band managed to get his transmitter to the so-meter band and wishes schedules. 9DOA reports his QRH is 35 meters. 9DJA reports his QRH as 38 and using the self rect. Hartley. 9HK is using 5 watts. 9BCD is back on 80 meters. 9AXD reports best DX on 100 watts this month as Porto Rico. 9CS reports his wave on 40 meters. 9CS is also helping the RCA by making observations of the signals sent out by 2XK, etc. 9ADX is a new station in Clinton. 9BCD reports that he couldn't make the convention at Ames on account of an empty pocket book. 9CZC has been trying to get down to 40 meters but no luck. 9AED has several good schedules working now. 9BDH has been QSO KFUH, Porto Rico and Canal Zone. 9DMS is now operating with the call 9DIZ the ham set of KOIL. 9LC have their remote controlled transmitter in operation and will be on in full force. in full force.

Traffic: 9DOA 88, 9DJA 2, 9CGY 22, 9CGW 1, 9BZE 7, 9DAU 37, 9EFS 24, 9HK 5, 9BDH 28, 9AED 14, 9CZC 69, 9DMS 6.

## NEW ENGLAND DIVISION T. F. Cushing, Mgr.

MAINE — The following appointments have been made: 1BIV. 1AQL, 1ABO, 1GO, 1BFZ, 1ADI, 1AWB. Cancellations: 1ZB, 1CPN. If you doubt the efficiency of Maine's traffic organi-zation, just take a look at the totals this month. No small amount of the credit goes to the Maine Mes-sage Pushers Club, organized by 1BIG and named by 1AIME

by 1AUF. Dist. 2-1BNL was QSO his first foreigner, f8JF hist. 2-HNL was QSO his hertorom is so full of haywire that he can't retire. Four hams from Port-land attended the convention and every one of them copped a prize. IADI received his ORS certificate this month.

this month. Dist. 3-1AQL and 1BFZ received ORS certificates. 1ACK intends to spend the summer with Westing-house at Pittsburgh. 1UL has a whole new outfit on 40 and is QSO everywhere. 1UU has been getting in some good DX on 40 for the past month. 1AXU is going good on 100 watts with pure DC note. 1EB attended the Convention representing the Queen City Pactia (Upp Radio Club.

Radio Club. Dist. 5 - iBGS is on 80 with a phone set for experimental work. IAUC says its hard to get traffic around Bar Harbor at this time of year. Dist. 6 - iATV is now rebuilding both transmitter and receiver. 1BIG and 1KL attended the convention and had a wonderful time. There were ten Maine hams there and they had a whole table to themselves at the banquet. IIB is QRW the General Electric Co. and doesn't get home often enough to pound brass. brass.

Traffic: 1AAV 107, 1AQL 22, 1ATV 217, 1AYJ 282, 1BFZ 35, 1BIG 247, 1BKK 37, 1BNL 55, 1BUB 43, 1KL 176, 1UU 48, 1OR 19.

VERMONT, 1AJG, ADM — Dist. 1 — Things improved in this district. 1YD was high traffic station. FB, gang I 1BBJ is hitting on all fours and QSO 6s and 7s. 1BEB is back on 40 and reports no great DX. 1BD is on the air now and QSO the west coast on 37 meters daylight with a VT2 and 25 watts plate input. His outfit is shown in the photo. IBDX handled a lot of traffic. The northern part of the state is coming along FB. 4 new non-ORS were heard and if they report to IBDX a few times, they can earn an ORS.

Dist.  $2 \rightarrow 15$  hopes to be on soon with a new H tube. 1CQM at RPI, won a scholarship for a three year course, PG. 1AC is QSU anywhere and the cards are rolling in FB. 1APU is working out of the state somewhere this month. 1BIQ has gone to sleep.

Traffic. 1YD 73, 1BBJ 17, 1BEB 20, 1BDX 20, 1AC 20, 1AJG 12.

RHODE ISLAND—Quite a number of the boys in the Providence Division didn't report this month but we will forgive them this time as the Convention got them all excited and a little thing like reporting was forgoiten. All the boys say that they had a great time and are all set for another.

The ADM was very sorry that he could not be there as he should have been, but he had to stay away to carry on his job.

away to carry on his job. Dist. 1—1PB is changing his QRA so is off the air just now. 1AFO has a fone on 80. 1AMV has opened up in Cranston. 1AID says she has been QSO with the Fit. iAWE is using a UV203A with an H and UX210's for spares. 1BCC is running along FB. IALD says he has been QEW with his work so didn't get on much. 1DP and 1AHE are still tied up with BCL work. 1ABP reports DX getting better all the time. 1BHE is using a long antenna with a ball at the far end. 1AEI says he will be on more often now. now.

Dist. 2 - iAAP, 1CDS and 1QV all attended the Convention. 1CDS, who always was lucky, won the 2d door prize. 1AAP is building a couple of transmitters, one for 40 and the other a fone for 80. 1QV


## **QST FOR JUNE, 1926**

is using a couple of UV210s and stepping out FB. Not much doing at 1BVB due to "bread and butter" job QRM.

NEWPORT - 1BQD installed a UX210 and works everything. He and his YL took in the Convention and had a bang-up good time. Traffic: 1BQD 32, 1AEI 2, 1BHE 7, 1ABP 7, 1BCC 23, 1ALD 1, 1AWE 8, 1AID 17, 1AFO 22, 1PB 3.

1BVB 18, 1CDS 1.

CONNECTICUT-We have passed through a won-derful period when we realize that distance has been



conquered by the amateur who has persevered and brought his station up to efficiency and the future must, of necessity, bring him even greater success.

iADW says power leaks put him out of business so he hopes to form a radio club to put the leak out of operation. 1CKP doesn't find traffic very heavy so makes up for it with DX. 1BHM worked Chile and has been in contact with Europe twenty-one times during the month. 1BGC didn't like his borax rectifier so made a good one and communicated with Belgium to prove it. 1ZL experimented with a Heriz antenna during the month but still likes his old flat-Belgium to prove it. 1ZL experimented with a Heriz antenna during the month but still likes his old flat-top as much as ever. 1MV believes his transmitter can behave best "down where the corn and 'taters grow" so put in his cornfield and uses remote con-trol. 1CTI reports hearing KEGK and is working hard to get on 40 meters. 1IV attended the Conven-tion and from his description it must have been about the best yet. 1AOS hopes to be on the air while he is at home for a short vacation, but is working hard at present to get his M. A. degree. 1AVX has re-ceived an Army Station appointment and is experi-menting with phone on 80 meters. 1AOX is tubeless but not dead, although he reports one of his feet went on a strike. 1SZ has been having tube trouble. 1VY reports DX as very good. IVY reports DX as very good.

Traffic: 1ZL 2, 1CKP 9, 1ADW 37, 1BHM 24, 1BGC 11, 1HJ 14, 1MY 21, 1CTI 3, 1IV 26, 1SZ 16, 1VY 29, 1AXN 46, 1BLF 2.

EASTERN MASSACHUSETTS - Dist. 1-1BZQ is

IVY 29, IAXN 46, IBLF 2. EASTERN MASSACHUSETTS — Dist, 1—IBZQ is changing his QRA. 1LM is the star traffic station this month. 1NV is building a 60 foot lattice work tower. 1AGJ is going on 40 meters. 1BBK has spent most of the month getting his transmitter tuned to 40 meters, 1CJR hooked up with KEGK and handled some traffic with them. IJL has been doing some good DX. 1AEO has been QRW with school and YLs. Dist. 2—1AHL is experimenting now and getting ready for better DX. 1NT's transmitter raises the fis but his receiver won't detect them. 1UV can blow fuses in the local YMCA when he can't work DX. 1ACI's transmitter seems to be in a slump and doesn't like to work in the early morning. IBBM is back with us once more and has his transmitter going on 40 meters. 1OU is rebuilding again. 1YC still con-tinues to handle plenty of traffic. 1AXA has a crys-tal control set perking on exactly 39 meters. 1AVY is still pounding out. 1SL was heard in Germany on 79 meters. 1ABA, with his peanut tube outfit, is still gotting out. 1ALP shortened the leads of his rectifier and worked Europe the same day. 1BAT has been so QRW school that he hasn't had time to be on. 1BVL is getting out FB as usual. 1RF says his sigs are only heard round Boston. 1RR still has time to push the key and work DX. 1GA worked A-3BD in the PM on the 40 meter band. 1ALA worked Europe nine nights in succession. 1AHXA has a new 203A getting out FB. 1AWB has joined the Army forces. IADM get on most week ends now. Traffic: 1ACJ 6, 1AEO 18, 1BBK 7, 1BZQ 31.

TADM get on most week ends now.
 Traffic: 1ACJ 6, 1AEO 18, 1BBK 7, 1BZQ 31, 1CEA 8, 1CIT 2, 1CJR 40, 1JL 108, 1KY 66, 1LM
 175, 1NV 28, 1WD 18, 1BMS 66, 1AVY 14, 1AXA 8,

1YC 88, 10U 6, 1BBM 2, 1AWB 27, 1AHL 1, 1NT 10, 1ACI 20, 1AIR 6, 1RF 5, 1BVL 6, 1BAT 1, 1ALP 10, 1ABA 12, 1SL 23, 1RR 1, 1GA 19, 1ADM 8.

WESTERN MASSACHUSETTS-Dist. 3-1ARE is WESTERN MASSACHUSETTS-Dist. 3-1ARE is dusting off the old ether buster for summer activities with some of the expeditions. 1AMZ has daily sched-ules with stations in all directions. 1AAE has in-stalled 6HM's circuit and is knocking holes in the ether. The skating rink in 1CLN's shack is disap-pearing and he will soon be on again. 1AMS has installed a 50 watter and is working DX stations at will will.

will. Dist. 4 — Springfield is turning BCL. The Radio Assn. has invited BCLs to learn the code. 1BLU has moved to Boston. 1AWW reports QRW from work but manages to keep the dust off the key. Dist. 5 — IAOF has been ill. 1BOM has joined the ranks of the married men. Poor thing. Dist. 7 — Worcester County is quite alive although only a few stations are continuously active. We have three new ORSs in the stations. 1BIV, IGR, 1AJK. 1DB is on 30 meters every night. The BCLs like 1ASU's antenna wire very well and remove it from his stick frequently. 1AQM is quite busy and finds little time for radio. 1AAL is running two trans-mitters, one on 40 meters and the other on 80 meters. IANP and 1ANE are new stations in Worcester. IAKZ is still cutting holes in the ether. 1BDP worked Australia. 1ABY is using fone on 170 meters and is working 1500 miles. 1BBP, 1AJM, 1BAL are all on. all on.

Traffic: 1AWW 8, 1APL 6, 1EO 20, 1AMZ 149, 1AAE 57, 1AJK 1, 1AAL 6, 1XZ 1, 1DB 7, 1AKZ 46, 1ASU 19.

## NORTHWESTERN DIVISION Everett Kick. Mgr.

7EK was QSO with South African O-A6N some 11,000 miles, which is believed to be the first communication from this district.

WASHINGTON — 7FD. ADM — Spring evidently turns a young man's thoughts to something other than radio from reports for last month. 7BB leads the Division for traffic. 7AFO works As and Zs on schedules. 7DF. 7GB, 7TG, 7UO and 7AW report good traffic work. 7ABF and 7BY have shipped out as commercial ops. 7TT and 7AD, ex7AAX are going up north to pound brass at canneries. 7AD will be on the air soon. 7CY shct his third H tube. 7AIM, 7RL, 7UL and 7WQ are increasing power. 7GE is on with a 250. 7AIB, using an H tube on 80, reports good DX. 7NH works As and Zs on a 74 watter. 7DC is rehashing his rectifier. 7UQ and 7OT are rebuilding. 7AG, 7NL and 7HO are on. 7PK and 7TX are new Scattle stations. 7DU gets out well with two 201A tubes. 7BO also does well. 7CS works As and Zs with a 210. 7VV is on occa-sionally. 7AAB is a new Everett station. 7GY and 7PZ have consolidated and are now 7VK. 7VL gets out using his counterpoise as antenna. 7OB is a new Spokane station on 40 and 80. 7AF will be back with us soon. 7TJ is a new station at Oppor-tunity. WASHINGTON - 7FD, ADM - Spring evidently tunity.

Traffic: 7BB 148, 7EK 97, 7AFO 62, 7GE 53, 7UO 30, 7DF 27, 7GB 25, 7TG 16, 7AW 15, 7ABF 10, 7NH 8, 7RL 6, 7BO 6, 7OY 5, OREGON-7IT, ADM-Traffic took quite a slump this month. 7UJ will be on steady soon. 7AY, on account of poor health, is at the Open Air Sanitor-ium at Portland. 7AA added Chile, Tasmania and Alaska to his DX. 7SY is getting out real well. THB and 7OZ use KFUH circuit with H tubes. 7OK ways if bis H tube doasn't show some upp he's going SHB and YOZ use KFUH circuit with H tubes. YOK says if his H tube doesn't show some pep, he's going to use it as a detector tube. 7AKH is on occa-sionally. TEO rebuilt both transmitter and receiver. 7AEK handles a lot of QTC with HU. 7PP is still off but when he comes back, it will be to handle traffic. TLQ is rebuilding. 7FE has a new plotron. 7ND pushes out a tremendous AC sig. 7KY has a UX210 to re-place bis Ser. 7ME sent is since report for 7ACM who pushes out a tremendous AC sig. 7KY has a UX210 to re-place his 5er. 7MF sent in a fine report for 7ACM who has been ill with smallpox. 7QJ is a new station reaching out well. 7NZ is having trouble with his transmitter. 7LS and 7MF set up a 50 using AC for plate supply at their High School. 7RW is con-templating a low power transmitter. Traffic: 7AEK 41, 7OK 21, 7SY 16, 7AJQ 8, 7EO 5, 7IT 1.

IDAHO--ex70B, ADM - 7YA has seedules every 1DAHO -- ex70B, ADM -- 7YA has seedules every day handling air mail traffic. 7PS was going fine with a new 50 watter when he blew his plate trans-former. 7ST is starting up with a 4d coil on a 201A. 7BT is the chief op at 7YA so doesn't pound brass at home. 7PJ has gone back to Alaska. 7GW reports ND for too much sunshine. 7JF is using a

Hertz antenna with extra good results. 7ZN is on some when he can't see to play tennis. Traffic: 7YA 60, 7JF 41. MONTANA-TNT, ADM-The ADM is making a business as well as pleasure trip through the East and reports having a wonderful time. 7PU is the top-notcher this month for breaking the old gag that DX couldn't be worked from Montana. 7ACI is institute on securit of deceased bottles. 7DD has that DX couldn't be worked from Montana. TACI is inactive on account of deceased bottles. TDD has a lo-loss transmitter in construction. 7ZU still re-ports heavy school QRM. TAGE will be going as soon as he gets a new aerial working. TFL is studying hard for he is expecting to graduate. TBI would like a schedule with someone to send to him for code practice. 7JX uses a UX210 on 88 meters.

Traffic: 7PU 43, 7JX 20, 7DD 3, 7BI 1.

### PACIFIC DIVISION

## P. W. Dann, Manager Northern Section

THIS is the last report that the present Asst. Communications Manager for the present Asst. Communications Manager for the Northern Sec-tion, Pacific Division, will forward to Head-guarters, as my appointment expires April 30. I wish to take this opportunity of expressing my thanks and appreciation to ALL of you who have made the Northern Section what it is today. If you give my

and appreciation to ALL of you who have made the Northern Section what it is today. If you give my successor the same undivided support that you have given me in the past two years, the N. S. will be one of the largest in the Pacific Division. Probably the most interesting achievement last month was the five day tests at Mt. Hamilton, con-ducted by the Santa Clara County Amateur Radio Asan. A message for the Chilian Observatory was delivered half an hour after receipt at experimental station 6SV. The answer to this was received by 6CKV last week. 6APS, 6CKV, 6AMM, 6BON, 6NX and 6OI are on the job every day. 6NX spant most of the month checking waves of amateurs and send-ing out cards to those below the band. 6BON is bothered by bad power leaks. 6CKV is handling traffic with Chile for the Lick Observatory. 6AMM has schedules every morning. 6OI put in a 250-watter and worked O-1SR in Rhodesia, South Africa. 6BMW worked Chilian 3LJ and NGY-NQY in China. 6APS is another Meissner man and putting a terrific signal into Australia and NZ. 6CEI just got a Commercial ticket and is back home pounding again. 6ALW is one ham that hasn't let Super DX get the best of him. 6AIH is QRW school. 6CLP is second highest traffic man. 6BVY has schedules with 7AY, this being a Naval Reservist and Army Relay Station. 6CUL has changed from a fifty to a five watter. Dist. 6 - Adams advises things are slow around Eureka. as 6SA is off the air on account of remodel-

Dist. 6 -- Adams advises things are slow around Eureka, as 65A is off the air on account of remodel-ing his set. 6BWR is also remodeling and is going to use copper tube inductances. 6BAF received the belated replacement on his 50-watter and of course is pleased.

is pleased. Dist. 7—Nevada—6UO, the only one reporting from Nevada, says there is very little activity, as the gang up there seem to have lost interest since the con-templated change in organization was announced. Traffic: 6UO 33. 6CJD \*, 6CIS 14, 6CCY \*, 6BVY 23. 6CLP 52, 6ADB 3, 6NX 9, 6BON 12, 6CKV 15, 6AMM 80, 6OI 17, 6BMW 21, 6APS 30, 6ALW 4, 6AIH 2.

## Southern Section L. E. Smith, Manager

This month the gang held the biggest of any of the A.R.R.L. banquets yet held in the Section. Mr. Babcock journeyed down from Oakland to speak to us. The coming change in the traffic department was discussed and explained so that all might understand.

discussed and explained so that all might understand. A good time was enjoyed by all. Dist. 1.—6HU reports working BAM at Pasete, Tahiti. 6AXU and 6AOY are new stations in Santa Ana, 6AOY is a 250-watter installed by 6APP, 6CGO and 6OP, 6EC says that U. S. mail is the only traffic route into Los Angelos, 6CHS has just re-turned from an op job on a tanker. 6AJM worked j3WW at Kobe, Japan, with a 7.5 watter. 6BQ keeps schedules with several p. i. and u. stations. 6SB reaches England regularly. 6ZH is now one of the ops at a new 1000-wait B C station. 6OP, 6CNK, 6CGC, 6BAS all threaten to get on the air soon. Dist. 2.—QRN is getting so heavy on 80 meters that most of the stations are being forced to drop to 40. 6AEs set doesn't suit him. 6AFG is QSO hu often. 6BBV works 'em all from his new QRA and is putting in a 500-cycle MG. 6BCS has COP, BCD HUNC 1000

QST FOR JUNE, 1926

Rosa Island. 6BHI is a new ORS on 40 meters. 6BJD keeps schedules with uu and pi. 6BJX is going to take a portable set on his vacation and try to keep his schedule with pi on 10 watts input. 6CAH filters his sync and gets pure DC. 6CND is an op at KSMR now. 6CTO reports trying a Hertz antenna. 6DAH is on with a 7.5 watter. 6HI is suffering from a soft 50. 6UT says he can't work



**Miss Flora Turner 6BXA** 

YLs and radio at the same time, pi-1CW is going strong with a flock of schedules. 6CGK is reported to have a mysterious schedule with a certain WI at sea. 6CAE has been QSO all continents but Europe, with his 50. 6AJI is getting better after getting rid of a big stick and a flock of guy wires. 6RN worked pi and Japan. 6ML is now 6BXD. As a result of his training, his YL now has a license and will soon be on the air. 6BLS has a message at the local American Legion post. 6CQA has fin-ished his new transmitter and is doing good work. 6AHP is taking traffic from pi, 6BUR can't keep on the air and be SM and go to college at the same time. 6BUW is experimenting as usual. 6CSS has fallen for the YLs but promises a comeback. 6CIX has a new Chevyy and we suppose will turn shelk now. now.

now. Dist. 3—6BAV is the new DS. 6BVM is handling traffic on 80. 6KB, 6AJJ and 6BAV are on every am. Some new ORS are promised soon. Traffic: 6AE 12, 6AFG 61, 6BRV 37, 6BCS 10, 6BGC 20, 6BGV 3, 6BHI 20, 6BJD 82, 6BJX 385, 6CAH 11, 6CSW 84, 6CTN 75, 6DAH 6, 6HI 2, 6RF 40, 6UT 4, 6BC 23, 6DAA 18, pilCW 326, 6CGK 11, 6CAE 27, 6US 10, 6BVO 16, 6ANI 27, 6RN 40, 6ML 97, 6BBQ 50, 6BLS 109, 6CMQ 63, 6BTM 80, 6AKW 8, 6CQA 10, 6AHP 38, 6CSS 2, 6BUR 18, 6BQ 175, 6AJM 121, 6SB 9, 6BAS 5, 6CGC 3, 6NW 9, 6HU 8, 6APP 5, 6EC 8, 6BVM 7.

ARIZONA -- The ADM, 6ANO, is now busy on a cattle ranch but 6AMW is keeping the set on the air. 6CUW is still knocking 'em over, having now worked So. Africa. 6CBJ says he can hear 'em from all over the world using his 300-foot receiving antenna. 6YB works everything possible. 6ARX gets out well. 6DCQ is a new station. 6RS is still doing his stuff with the traffic. 6AMW, 6BTV, 6AMZ, 6PZ ord 6GS will be on soon Traffic: 6ANO 149, 6CUW 185, 6CAP 40, 6YB 8,

6CBJ 28.

### **Hawaiian** Section K. A. Cantin, Manager

Due to an epidemic of BCLitis local amateurs are Due to an epidemic of BULits local amateurs are being accused of causing considerable interference to the broadcasting fans. The matter is being handled by an interference Committee but it is hard to con-vince the BCL that the amateurs are willing to co-operate and eliminate interference — providing they are accused. are causing it.

Message delivery from Hawaii to the mainland is very disappointing due to the lack of delivery. Please, fellows, make an effort to relay or deliver messages from the Hawaiian Islands.

essages from the nawanan seminos. 6BUC broke all local records for traffic handling, -3 is reductorily observing the quiet hours. 6AFF and is voluntarily observing the quiet hours. 6AFF had trouble with his 250 watt tube. Established contact with pi-CD8 and 1HR. 6CLJ with a power input of 38.5 watts worked South Africa O-A8B. 6CFN is working with 800 watts input—contact was established with G-5LK. This is the first time that local stations have communicated with England. local stations have commuicated with England. 6BDL, another new station in our ranks, has established communication with pi-3AA and 2AMG.

**QST FOR JUNE, 1926** 

6CST using 500-cycle is putting out an excellent signal. 6TQ confines his work to the 6th district. Australia and NZ. 6CFQ, with a ten watter, is going after the Australian and New Zealand stations. 6ASR is about QRV to test his new 500-watt cW and phone set. 6ASE left for a trip around the world. On reaching Calif., the first lap of his trip, the sign of all the swateru sets much him homesick world. On reaching Calif., the first lap of his trip, the sign of all the amateur sets made him homesick. He is back in Honolulu again. 6OA, 6CMH and 6DBL are on the air occasionally. Capt. Adams and 6DCF working at FX1 have been experimenting with phone on the low waves. Using phone, contact and communication was carried on with KFUH, who was somewhere near New Zealand. Contact was also es-tablished with NEF.

tablished with NKF. Traffic: 6BUC 292, 6AFF 87, 6CLJ 42, 6CFN 87, 6BDL 36, 6TQ 22, 6CST 14, 6CFQ 13, pi-3aa 125.

## ROANOKE DIVISION W. T. Gravely, Mgr.

WEST VIRGINIA - 8ALG got R-9 report from WEST VIRGINIA - 8ALG got R-9 report from New Zealand. 8AUL worked f8ZO and f8BX several times. 8CDV is handling nine-tenths of the messages and getting them through too. 8BSU is experimenting with 8AKZ. 8BSK is com-ing on again on 40, 8DOH is a new station in Wheeling. 8BJG worked 7RU and 7OK, using one UX-210 with 4 watts input. 8BXF, 8AWV and 8CYR are very active. 8ALG is contemplating big tubes now. 8AMD says he has a 2 ampere YL! The Huntington Transmitting Amateurs Club claim the call 8BFW. 8AMD is experimenting with ervstay Huntington Transmitting Amateurs Club claim the call 8BFW, SAMD is experimenting with crystal sets. 8SV has schedules with 8GZ. 8IT is operating on a steamer on the Lakes for the summer. 8SP and his pardner 8CSR are going good. 8CSR and SACZ are new ops. 8CSR is visiting Wheeling. 8ZW will probably be on the air soon. 8ZW is in Florida overhauling a BC station. Traffic: 8SP 14, SAUL 17, 8CDV 37, 8BSU 8, SDOH 2, 8BJG 21, 8BXP 8, 8CBR 68, 8AMD 13, 8SV 51, 8AYP 233, 8DRR 32. NORTH CAROLINA-Dist. 1--4RF has been ap-pointed an Army Amateur Station.

pointed an Army Amateur Station. Dist. 2 --- 4TS has been experimenting with BCL sets. 4MI has had the "flu" for a month. 4GW lost his ORS for not reporting.

lost his ORS for not reporting. Dist. 3-We are very sorry to lose one of our best stations 4TJ, now operating at WDBO. 4BX has been experimenting with antennas. Both operators at 4AC gave 4JR the once over. 4JR continues to handle a lot of traffic on schedules. Dist. 4-4RW has QRM from school work. 4WE has a new 70 foot cage and a new power supply. 4NT has a 201-A. Traffic. 4TS 11 4MI 67 4RX 19 4JR 180 4WE4

Traffic: 4TS 11, 4MI 67, 4BX 19, 4JR 180, 4WE 4. VIRGINIA-Dist. 1-3MK is keeping schedules with

VIRGINIA—Dist. 1—3MK is keeping schedules with 3CO. 3CKA now operates on 80 and 40. 3QF worked KEGK. 3AHL is using a five watter till his "H" tube arrives. 3SB has dissolved partnership with 3AHL. 3TI is still working as usual. Dist. 2—3BMN is coming back on the air with a bang. 3ATB is just back from Miami. 3AUU is QHW with shop work. 3NO is working hard to get the xmitter going. An active radio club is now op-erating in Richmond. Seems there is some life in Richmond and we have a report that a flock of the old timers are coming back. 3MO and 3TJ will be back on the air shortly. 3AJR hasn't pounded the key since he came back from the hospital. 3AEV worked 7GV using one fiver. 3AIK is erecting a sixty foot mast. sixty foot mast.

Dist. 3 - 3IW on again using remote control and break-in. 3KG has been logging quite a few foreign stations. 3AAI is on the air at present. 3BGS is working on 39 meters. 3RX has schedules with 4TG

every Sunday afternon. Dist. 4-3CKL has made a trip to Washington but no report as to whether he got in jail or not. 3BZ suggests the Division adopt a standard wave for di-vision communication. 3CA was QSO 4DA for the first time in three or four years. 3BDZ is hitting the

high spots. Traffic: 3CKA 18, 3CKL 57, 3RX 2, 3IW 6, 3BGS 12, 3MK 48, 3QF 74, 3AHL 6, 3TI 6, 3CA 0.

## ROCKY MOUNTAIN DIVISION N. R. Hood, Mgr.

OLORADO-9QL has been working hard. 9CAW Greports he is getting through to NZ and Australia regularly now. 9WO shot 3 S tubes and what was once a perfectly good high voltage transformer. 9CAA reports that things have improved as to QSR west on 80 meters which is his normal wave. 9CDW

works out good now with his 7½ watter. still hitting high with the traffic. 9AJQ 9EAM is still hitting high with the traffic. 9AJQ discovered it isn't always the YL who walks home. No, you got him wrong. He took the YL home but when he decided to go himself, the cars had quit running out where he lives and he walked 4 miles, in a snow storm to get home. 9DQG is busy running a broad-casting station. 900 gets his report in just as this is being written.

Dist.  $i \rightarrow 9DVL$  is rebuilding. 9DEU reports that he kept his family in touch with the condition of a relative in Los Angeles during a serious illness. 9AOI is rebuilding.

Dist. 2 — The D.S. reports that the gang are not reporting regularly. 9CHD says that the thrill a 5 watter got out of its first weeks working DX must have affected its heart, as it died very suddenly. 9DZY will probably leave the state in the near future. A couple new stations are expected on the air soon. DUI learned along with a couple of other Denver

hams that it costs money to ride in a taxi. Traffic: 9ADI 60, 9DFH 8, 9CDE 49, 9CHD 1, 9EAE 10, 9EAM 80, 9WO 15, 9CAW 7, 9QL 2, 900 58. 9CAA 119. UTAH - 6CVA is a very active station.

UTAH  $\rightarrow$  6CVA is a very active station. 6FM reports moving his transmitter to a new radio shack and is building an additional phone set. 6BTX keeps schedules with 9CAA and 6AJP twice a week. 6BUH and 62T have been too busy with other work to handle any traffic. 6CRS's transmitter is doing good work on 42.3 meters. 6RV heads the list for traffic handling this month. 6FM re-

Traffic: 6BTX 71, 6CRS 8, 6FM 7, 6RM 6, 6RV

## SOUTHEASTERN DIVISION A. D. Trum, Mgr.

DORTO Rican hams are doing splendid work with P foreigners. Florida hams are coming back with stamina and vigor never heard of before. Georgia is the home of wide awake DX hounds. South Car-olina is doing its share. Alabama hams are the cat's whiskers. Alabama lost one of her best amateurs in 5AC who went aboard ship for a while.

5AC who went aboard ship for a while. PORTO RICO-Atmosphere conditions in the pre-sent month have not been of the best and our gang is having difficulty at steady communication with Europe and the Mainland. 4KT has done the best work handling most of the U. S. Traffic. 4SA has done most of the South American and Furopean message handling. 4JE, 4BJ and 4UR have all been doing their bit to boost our traffic total. Traffic: 4KT 18, 4SA 16, 4JE 10, 4UR 9, 4BJ 3, 4RL 2. IRL

GEORGIA—Georgia Tech Radio Club is going strong and is now an ORS. 4AV has 6 good ops ready for traffic all the time. 4AAD works France. England. and Anatralia regular. 4AAE is piling up a long list of DX on a 7.5er. 4CC, portable of 4RM, worked c8GG on a 201-A with 2 watts input. 4FC is now with the Power Co. and has a 250 on 20 meters there. 4GO is the fone and low power station of 4HW is still expounding theory for "Dad" there. 4AAE. 4AAE. 4HW is still expounding theory for "Dad" Wills at the Power Co. 410 has been sick but is back at the key again. 4KV is now on fone on 80 with FB signs. 4MC, portable of 4AAD, is making a good record. 4KW is bursting holes in the ether with a 5er. 40A is heard occasionally but is about out of the game. 4PX is a new station. 4RM is about the same as usual. 4SI is the most consistent station in four doing good DX. 4X is the wors testion of the town doing good DX. 4XJ is the new station of the Ga. Ry & Power Co.

FLORIDA—Our new ADM is just getting ac-quainted with the boys and says he is going after good operating, fine traffic handling and rag chewing. He is going to make Florida the best state in the S. E. Div. 4DM did fine work this month. 4BL has been on 40 most all the time. 4QY just made himself The is some 4DM did fine work this month. been on 40 most all the time. 4QY just made himself a new B-T receiver. The following are on regular: 4DD, 4WB, 4BL, 4DF and 4UA. On account of the change in ADMs in the past few months, quite a few good reports failed to get in. All stations in Florida are requested to send in their reports to Mr. Grogan  $e^{t} 40V$ . 40B is working fine. 4TV is still with us when he has time.

when he has time. Traffic: 40B 79, 4TV 1, 4DM 79, 4BL 82, 4QY 34. ALABAMA—The ADM has been exceedingly busy with business this month. 5ARJ is QRW with school. 5QP blew a perfectly good plate supply due to mis-placement of some of the wires. 5AIW works out on fone FB. 5ACM seems to have lost interest. 5GP will open a set of his own at Auburn this summer. 5AWF is rebuilding. 5AX is the most consistent station in Birmingham. You can hear 5VV calling

and chewing the rag most any time. 5AMH and 5UP are heard once in a while. 5AC was on the air more than any other Mobile ham this month. 5AC offered a prize to the station handling the most traffic this month. 5DL won it. 5DL shot his H-tube and was only on one week this month. 5LC shot his plate transformer and reports ND. 5QF is still on with his fiver. 5QF also handled a message this month. 5QK was not on much on account of his OM having to sleep in his room and can't stand the clicking of a to sleep in his room and can't stand the clicking of a to sleep in his room and can't stand the clicking of a relay. 5AC-QF has crected a portable set on 40 meters under the auspices of the AJAX Athletic Club. 5AAD heard 11GW. 5AR has been pretty busy lately and hasn't had time to do his stuff. The boys in Montromery have just finished fixing up a club set at 5NL's house. 5ADA is working on all bands. 5AJP is heard often working 40 meters but says that 80 is the best working band. 5ATP was laid up two weeks with the mumps. 5DI and 5WI are pounding the bross at 5YB.

the brass at 5YB. Traffic: 5AC 18, 5AAD 4, 5ADA 50, 5AJP 20, 5ATP 20, 5AX 51, 5AWF 10, 5DL 21, 5QF 1, 5QK 10. 5VV

## WEST GULF DIVISION F. M. Corlett, Manager

ORTHERN TEXAS-The report for this section was lost!

SOUTHERN TEXAS-Activity has not been SOUTHERN TEXAS-ACTIVITY has not been so great this last month. Traffic figures seem to decline. 5MS reports that he has handled no traffic due to building a new shack. 5HS and 5VL visited the ADM Sunday. 5HS has borrowed a chemical rec-tifier and is back on the air. The RI paid San Antonio a visit recently and complimented the Bexar County Radio Assn. for their good work. 5ZAI has while the act wairs a trued plate and grid. 5APM rebuilt his set using a tuned plate and grid. 5APM has also been moving his shack.

Traffic: 5EW 2.5ZAI 30, 5HS 4. OKLAHOMA-Springtime, fancies, the old fishing hole and numerous other diversions have crept in and reports were somewhat lax this month.

reports were somewhat lax this month. Dist. 1—5AGN reports very bad QRM from school. 5APG worked As and Zs three times with his new UX210. 5AAV works consistently with the far east. 5APG and 5AAV have been working on a group of photographs of Oklahoma City stations and hope to have them in QST soon. 5ARQ, 5ASW and 5AVT are bent on putting Newkirk on the map. 5ANL, 5VH, 5ADO, 5ASK, 5DQ and 5ATO recently passed amateur first grade examination with an average of 85%. 5AFC is now QRV at Ponca City. 5ADO AML is very QRW with school. 5ABO is on fre-quently now. 5ATK is off the Yls for life and is getting the old wreck back on the air more frequently. getting the old wreck back on the air more frequently. 5SW spent most of his time trying to run down a "hot check" 5VM gave him. 5ATO is a fireman and sometimes has to QRT right in the middle of a message to put out a fire.

Dist. 2-5GJ has been doing his stuff with a 5er while waiting for the big Esco M. G. to arrive. Dist. 3-5JU appears to be the only station oper-

ating.

ating. Dist. 4-5ED-5AVF is busy trying to get his station perking decent. 5AJM reports traffic dull but plenty QRM from YL. 5AGO has been doing some good work. Rumors are flying thick and fast that 5VM has gone to Old Mexico. Before the present ADM fades out of the picture, let's have at least one more keen report for next month. Traffic: 5APG 12, 5SW 20, 5AGN 6, 5ADO 2, 5ANL 31, 5ATO 23, 5ABO 16, 5JU 15, 5ED 5, 5AJM 10.

## CANADA

## MARITIME DIVISION W. C. Borrett, Manager

**RRANGEMENTS** are being made in the Division A RRANGEMENTS are being made in the Division to reorganize on the Section System with each Section Manager reporting direct to the CGM. It is hoped that with this system that each section will show more pep and try to heat other sectons out in the matter of members and traffic or communica-tions activity. IED put over a nice bit of work by means of a schedule with a Boston amateur reporting the result of the Boston Marathon Race in which his fellow townsman distinguished himself by winning the result of the Boston Marathon Race in which his fellow townsman distinguished himself by winning the race. ICX and IDM are the two other CB stations working mostly on schedule. 1BZ of PEI is on with a strong signal on 40 meters. 1AI the DC gent has three schedules with USA hams and complains of lack of 52 meter signals. All NB stations are on the air but little traffic. 1DD has QSO'd two more Europeans on 52 and has schedules with c8WM, who with B-battery 200 volts works is, 2s, 3s, Ss and 4s in USA. &AR reports working England 47 days out of 100 and has heard all kinds of strange ones. The Maritime Convention was held in St. John and a report will appear in the editorial space of QST. This traffic report may seem small but until we can get more members we cannot get more space. Listen for 1DD at 7pm Saturday and Sunday on 55 meters for weekly QST. 1AK stands out this month working Denmark, France, Portugal Italy and New Zealand, in one week.

Traffic: 1DD, 9, 1AI 8, 8AR 4, 1CX 3, 1ED 3, 1AK 31.

## ONTARIO DIVISION

## W. Y. Sloan, Manager

GLISTENING INSULATORS ANGER NEIGH-BORS WHO MAKE HAM REMOVE OFFEND-ING SPARKLERS. AMATEURS ASSIST DUR-ING SLEET EMERGENCY. INDOOR AERIAL AT 3FC WORKS HAWAII TWO-WAY. ANOTHER ROTAB INITIATION TO BE HELD. 9AL WORKS BYRD ARCTIC EXPEDITION.

3AJ, 3BL, 3BY, 3AZ, 9AG and 9BJ are other locals that are heard pounding away early and often. NORTHERN ONTARIO-3GG has arrived down on the short waves at last. 3HP has had to take down his antenna system, because the neighbors who are all ardent BCLs, objected to the reflection of the sunshine from his plate glass insulators. 3NI has lost his second op but it took the Aurora to interfere with the regular schedule with 3FC. NI kept the bocky fans posted during the playing of the final game of the amateur championship of the world which was played at Toronto. G5AX reports 3NI K6 on the 20-meter band at 19.00 GMT. EASTERN ONTARIO-3XL has secured his ticket and is all set to sail the briney. 3DO has an H-tube

EASTERN ONTARIO-3XL has secured his ticket and is all set to sail the briney. 3DO has an H-tube perking and in addition to leading the Eastern Division in traffic, has worked some foreign stations. 3MP is also working DX with an H-bottle. BCLs are on the track of 3KT whom they blame for poor reception. Suggest they page Mr. A. Borealis who has been active on super power. 3XM is suffering an attack of YLitis. 3JL sounded the last post over another fiver.

SOUTHERN ONTARIO—3ADY is contemplating taking the drop to 40. 3ABG is reaching out fine on his 50. 3ACO is selling out. Who is she, OM? 3DH leads the traffic hounds again. 3DU has a real tuner and can now say "Nil Hr" in ten languages. 3FU has a fiver on 40, and a fifty on 80. 3GX is ex 3UJ of British Guiana fame. New live-wire ham club in London. 3GY banging away on 20 and 40. 3IA QRW but coming back on low power. 3MF thinks a diet of 4400 would agree with the fifty better than the 2200 he is now feeding it. 3TB is also selling out. 3VW says 40 meters is not up to the label on the bottle. Lost strayed or stolen—none other than old 3XI. 3ZD is QRW school work. 3ZB lost his bottle. 20 meters proved too much for it. clBV is now with the St. Catherines gang. A real ham from a real ham town—Halifax.

···--

QST FOR JUNE, 1926

Traffic: 3BEL 60, 3FC 53, 3CK 35, 3MV 22, 9AL 23, 3BY 21, 3BR 19, 9BJ 21, 3BL 9, 9AG 8, 3AZ 6, 3AJI, 3NI 58, 3DO 73, 3JL 44, 3AFP 23, 3KT 11, 9CC 6, 3DH 21, 3ABC 11, 3KA 6, 3ZB 2, 3FU 1, 3KP 1, 3ZD 1.

### QUEBEC DIVISION Alex Reid, Manager

THE Old Ham fever seems to be spreading, there will be four new notes on the air shortly. Spring seems to have dulled the old game somewhat, but 2CG, 2AL, 2AX, 2CB, 2HV and 2BE are still working hard for traffic and DX. 2CG has a schedule with z2AG Wednesday and Saturday nights and carries on tests on various wavelengths. 2BE worked a BZ and Z station. The Westend Gang have formed a new club and are collecting funds for the erection of an up-to-date shack, where technical meetings and Hamfests will be held. During the recent storm in Ontario when all wires between Montreal and Toronto were down for some days, 2CG and 2BE pushed through some real traffic and handled information for the Press. 2DB and 2AX have been carrying on some fine experiments with a portable transmitter and receiver and have interested the Gang to such an extent that we understand most of the boys who own fivvers will equip them with portable sets this summer. 2CN is going out of the game and is selling his valuable equipment. 2BG is moving so we will miss old Tommy's fist for at least a month. The DM would like to have applications for ORS certificates and applications for two OBS stations.

### PRAIRIE DIVISION F. E. Rutland Manager

SASKATCHEWAN — Some fellows in this district can't seem to learn to write or else have paralysis. 4AL is putting 350 volts into a Myers dry-cell tube and is QSO Toronto and the 1st U. S. district. 4AC is also putting a fine signal in the air and was QSO Toronto every night for a week. These two stations are working schedule on 160 meters and invite others. 4FA is working FB on 80 meters with 4AQ. Both of them with 201A's and 200 volts on plates. 4AQ is working 1000 and 1500 miles consistently. He worked 12 stations in one night. He thinks he is using too much power and is changing to a 199 tube. 4FA got a QSL card from g6CJ and his hat no longer fits his head. "Dad" Maynard of 4CB has worked c1AR and c1EJ and is trying 20 meters. 4AV is married. 4AO is on occasionally on 52.51 meters and is gradually getting his 250 bottle in shape. 4HH is on consistently with 250 watts. 4BF is going strong but finds 600 volts rather meagre for his H-tube but gets R5 on 20 meters in Los Angeles.

with 250 watts. 4BF is going strong but finds 600 volts rather meagre for his H-tube but gets R5 on 20 meters in Los Angeles. Traffic: 4HH 15 4BF 8, 4AQ 11, 4AC 11, 4CB 8. MANITOBA.—The gang are showing much more pep but still a lack of stations working on 52.51 meters. Several stations failed to report this month, and are warned that two such failures mean a cancellation of their ORS certificates. 4DE has been experimenting with various types of antennae and has little traffic to report. 4DY has a regular schedule with c3NI. 4EA's traffic total is small. An old-timer 4DT, has opened up again and is on 40 meters. 4AW is working with a UX210 and S tubes and is looking for some schedules. 4BT hands in a nice traffic total. He is minus a tube but will be QRV when he gets a UX210 delivered. 4AD has opened up with 10 watts. 4DU is using AC supply while getting a rectifier lined up. 4EH has rebuilt his set and has erected a new antennae. 4DW works on four wavelengths with very good results. He handled a third word message from the Mayor of Chatham. 4DY will carry on with the OBS while 4DE rebuilds. Treffic 4DE 6 dDY 26 dEA 8 4AW 4 4DW 14

Traffic: 4DE 6, 4DY 26, 4EA 8, 4AW 4, 4DW 14, 4DF 2, 4BT 42.

## VANALTA DIVISION A. H. Asmussen, Manager

THE DS for Vancouver district complains of inconsistent operation of the stations in his district but 5CT manages to keep schedules and therefore has the best traffic report in the Vancouver district. 5GF reports 52 meters FB. 5AS threatens to go back to 80. 5GO is stepping out FB, having landed on the third harmonic and should be the next appli-

cant for WAC honors. We hope to have two more stations reporting next month-old 5HG and a new-We hope to have two more cant for WAC honors. We hope to have two more stations reporting next month—old SHG and a new-comer. 5HK having been laid up with a bum arm, is again going strong on 40. 5AW is stepping out FB with 201-A's. 4CL reports being QRW getting the family PHORD in resonance. 4AH is going strong and sends in a fair message total. 4AK paid the DM a visit and expects to get out better soon. We have a new comer at Medicine Hat that should be stepping out by the time this gets into print. 4AF tops the division in traffic handled working on both 40 and 80. AL's traffic suffered due to the loss of a stick. The OW at 4DQ keeps the OM busy charging batts and hands in a fine message total. 4GT got his WAC certificate but hasn't been on much due to OIL. 4IO managed to run up a better traffic otal this month and keeps a schedule with the coast twice a week. 4CC and 4CG are moving a little traffic on 40 meters. 4AG finds time to do a little operating on the key and the mill. The AREA gang have novel QSL cards—have you received one? Traffic: 4AF 25, 4AH 4, 4AL 6, 4DQ 10, 4GT 4, 4IO 12, 5GF 5, 5GO 8, 5CT 10

## Late Reports

5DW is on 20 meters. 5OT will be on about June 5DW is on 20 meters. 5OT will be on about June 1. SAOR is on 80 meters. 8BQA worked GOC sev-eral times. 8BYN is experimenting with filter and keying systems. 3BO is inactive. 1BEH, 3KY, 9ALK and 1AER are QRW. 1EF hopes to have a spark coil cw set soon. SACY has been sick. 9HP was heard in Mauritins Islands. 9BHM is on again. Traffic: 5DW 6, 8BQA 19, 8BYN 44, 8KY 10, 1BDH 4, 1EF 2, 1AUC 7, 1AER 8, 9HP 1, 9OX 1, 9ALK 30, 9RHM 5.

9BHM 5. -----

## Late Traffic Briefs

On May 4, 6XBR, the portable station of Warner Brothers Motion Picture Studios (March QST, p. 31) started from Holloywood for a tour of the United States. A wavelength in the 40 meter band will be used for amateur contact. Orders and reports will be sent regularly via amateur radio. All amateurs are requested to keep an ear open for 6XBR and 6KY (the base station.) A daily message is sent to 6KY at 9:30 P. S. T. after establishing contact. A \$500 award will be made the amateur turning in the most complete and correct copy daily. Second prizes of award will be made the amateur turning in the most complete and correct copy daily. Second prizes of \$200 and \$100 are worth trying for. Further prizes will be given for the best story of the trip and for reporting the signals from the greatest distance. The Section Manager of the Southern Section of the Pacific Division and two League members picked by him will serve on the committee of eight in awarding the writes. Because he latter or and chould go to the prizes. Reports by letter or card should go to Radio Dep't, Warner Bros. Studios, Hollywood, Cal. During the tour of 6XBR, a monthly program, con-

ducted by the Southern Section gang of the A.R.R.L. will be put on at KFWB. The first program, May 9, was a great success. There was plenty of talent and lots of the necessary pep to put it across! A. R. R. L. songs and stunts were balanced with interesting talks about the amateur, his traffic work, his DX, his apparatus, and his position as a radio technician. FB, everybody I

## Midwest Division Convention

OUNDLY one hundred hams from at least six states assembled at the Campus of Iowa State College at Ames for the annual Midwest Convention and Radio Short Course, on Friday, April 16th. In the afternoon 9DNG, Fergus Mc-Keever, of Lawrence, Kansas, started the ball rolling with his talk on International Communication. Upon the conclusion of this, Mr. Porter H. Quinby, Midwest Divi-sion Director-Manager, took the stand and told all about the general condition of the A.R.R.L., the significance of our worthy organization, and the recent changes made by the last Director's meeting. Our DM and Director is an enthusiastic and sincere supporter of the League and deserves a great

deal of credit for the sacrifices he has made Next Mr. and is making in this regard. E. W. Phillips, 9BGK, of Omaha, told us about filters, their construction and usage. The manner in which he presented his subject made it easily understandable to all present, even the young squirts.

The banquet was pulled at the Cranford Banquet Hall over in "Campus Town." There was not a single empty chair at this festivity. Between courses elections were held on the "most popular ham," "best brasspounder," etc. 9CCS copped the former distinction, while Fred Schnell and Quinby tied for the latter. A tie would not do, so two pieces of pie, exactly alike, were obtained, the contestants blind folded, and set to work. Quinby finished a little over a mouthful ahead of Schnell. After the dinner moving pictures were shown of Trans-Oceanic and Marine Radio. The prizes were then awarded. Some very fine pieces of ham and BCL apparatus were given away by courtesy of the manufacturers, all of whom are consistent advertisers in QST. 9BSL snaffled first, with 9DEX, 9CCS and 9BOS coming along as 2nd, 3rd and 4th. Many other prizes were given, their num-ber prohibiting mention. C. T. Norton, of 9CL and the Campus Radio Club, was an able toastmaster. It kept him busy, too.

Saturday's functions commenced with Fred Schnell's very interesting description of his trip with the Navy. The writer takes liberty to represent the whole Midwest gang in thanking Fred for coming to Ames and lending us his spirit in Amateur Radio. It is hoped that the ideals and spirit shown by him will incorporate themselves in all those who were present, to champion and perpetuate our A.R.R.L.

Arthur Collins, 9CXX, of Cedar Rapids, the next speaker, described a transmitting and receiving circuit, each using two tubes, the transmitting circuit generating equally both halves of the R.F. cycle, and the receiver rectifying both halves of the R.F. cycle.

The afternoon was spent on the subject of brasspounding. Schnell and Quinby gave very good talks, assisted by others.

Thanks are due the Campus Radio Club and the Alpha Sigma Delta frat for the splendid program arranged. All meetings were presided over by Mr. Don E. Watts, ADM of Iowa, who handled the program in a very creditable manner.

-Louis R. Huber 9DOA-9AEJ



QST FOR JUNE, 1926