

A^{RE} you proud that you are an amateur — proud of your A.R.R.L. *member-ship?* Then proclaim it! Let the hams who meet you on the street, in the radio store, or traveling, know it. Wear your A.R.R.L. emblem!

The distinctive League emblem comes in four different forms. Its use by *members* is endorsed and encouraged by the League. Every *member* should endeavor to display the insignia of his organization in every possible way.

THE PERSONAL EMBLEM, in extra-heavy rolled gold and black enamel, just 1/2" high, supplied in lapel button or pinback style, is recognized as the sign of a good amateur. Wear your emblem, and feel proud of having taken your rightful place in the radio fraternity. Either style, \$1.00, postpaid.

THE AUTOMOBILE EMBLEM, heavily enameled in yellow and black on sheet metal, will gain you friends. On the road, traveling, it identifies you as a real amateur. $5 \ge 212''$, holes top and bottom. 50c each, postpaid.

THE EMBLEM CUT, a mounted printing electrotype, the same size as the personal emblem, is for use by *members* on amateur printed matter, letterheads, cards, etc. \$1.00 each, postpaid. Special EMBLEMS for HANDY'S HENCHMEN

All the King's horses and all the King's men couldn't have more attractive colors than those available only for

Section Communications Managers Route Managers Official Relay Station Appointees

OFFICIAL A.R.R.L. EMBLEM in Special red color for the S. C. M. . . . Special green color for the Route Manager . . . Special blue color for the Official Relay Station appointee

Note: Red and green colors in pin type only. Blue emblem available both in pin and lapel button types. $\frac{3}{6}''$ size \$1.00 each

The American Radio Relay League West Hartford, Connecticut







The Ham Super has been designed especially for amateur communication service. The greatest names in amateur radio men for whom you have the most profound respect — have contributed their advanced engineering knowledge to give this instrument features heretofore unavailable in amateur receivers.

It is a seven-tube AC (or optionally six-tube battery) operated superheterodyne covering the range of 1500 to 15,000 kilocycles in four bands, each with full band spread and c.w. features for the 1700, 3500, 7000 and 14,000 kc. amateur bands. It provides a degree of sensitivity and selectivity exceptional in amateur receivers.

Through the use of the new Shielded Unit Inductors, all three coils for r.f., first detector and oscillator circuits are *simultaneously* changed in a single operation

1136 W. AUSTIN AVENUE

M^cMURDO SILVER

from the front panel, and full dial band spread tuning for the four amateur bands is instantaneously provided by a half-inch movement of the Unit Inductor in use. The use of a tuned r.f. stage preceding the first detector makes for the elimination of "repeat spot" or image frequency interference.


Regeneration makes overall sensitivity so high as to be difficult to measure, but sensitivity will approximate better than 1 microvolt absolute, or $\frac{1}{4}$ microvolt per meter.

Unquestionably . . . The Ham Super is the most useful receiver ever designed for the amateur. Mail the coupon with 3c stamp

Address

for complete specifications and performance facts.

CHICAGO



1

	RDO SILVER INC. 7. Austin Avenue, Chicago
Send me	e all details of The Ham Super and othe transmitting and receiving specialties.

Say You Saw It in QST -- It Identifies You and Helps QST

INC.

The Amateur's Bookshelf

C OOD TEXTBOOKS and operating manuals should be on every amateur's bookshelf. We have reviewed practically all the books in which the amateur would be interested, and have arranged to handle through the QST Book Department at A.R.R.L. Headquarters those volumes which we believe to be the best of their kind. Take pride in a small but good radio library; buy a few good books and get into the habit of reading them. Prices include postage.

Elements of Radio Communication, by Prof. J. H. Morecroft. This is a new book by the author of the "Principles" listed below. It is about half the size of the larger work, and the subject is treated in more elementary fashion. Simple algebra is sufficient. An excellent book for the "first-year" student. 269 pp., 170 illustrations......\$3.00 Radio Theory and Operating, by Mary Texanna Loomis. Although giving a moderate amount of theory, it is essentially a practical handbook for commercial and broadcast operators, and as such ranks among the foremost publications of this sort. Used as a textbook by many radio schools. A good book for any amateur. 1000 pp., 800 illus trations....\$4.25 The Radio Manual, by George E. Sterling, Another excellent practical handbook, especially valuable to the commercial and broadcast operator, and covering the principles, methods and apparatus of all phases of radio activit Over 900 pp..... \$6.00 Practical Radio Telegraphy, by Nilson and Hornung. Written particularly for the student training for a com-mercial license, and covering theory and apparatus. A practical handbook. 380 pp., 223 illustrations.......\$3.00 Thermionic Vacuum Tube, by H. J. Van der Bijl. For many years this has stood out above all other works as a theoretical textbook and treatise on the vacuum tube and vacuum tube circuits. A knowledge of higher mathematics is required. Not a book for the beginner, but for the laboratorian and engineering student it is without a peer ... \$5.00 How to Pass U. S. Government Radio License Examinations, by Duncan and Drew. Intended as a companion volume to "Radio Telegraphy and Telephony" by the same authors, as a guide to the applicant for commercial licenses. It is not a text in itself. The chapter arrangement follows that of the sections of the commercial theoretical examination, each being made up of typical examination questions and their answers. 169 pp., 92 illustrations.. \$2.00

Theory of Radio Communication, by Lt. John T. Filgate, S.C., U. S. Army. An excellent book on the theory of receivers, transmitters and associated equipment for those familiar with elementary electricity and magnetism. 250 pp., 180 illustrations. \$2.00 Radio Traffic Manual and Operating Regulations. by Duncan and Drew. A book for students, amateurs or

AMERICAN RADIO RELAY LEAGUE, INC.

West Hartford, Connecticut



Published monthly, as its official organ, by the American Radio Relay League, Inc., at West Hartford, Conn., U. S. A.; Official Organ of the International Amateur Radio Union



devoted entirely to AMATEUR RADIO

Editorials	9
Time-Frequency DX Chart	10
A Power Type Electron-Coupled Exciter Unit	•. •.
Clyde J. Houldson, W1KP	11
Checking the Behavior of Ultra-High Frequency Waves	
Event C Louise D'CALE	14
	18
A Versatile Temperature-Controlled Master Oscillator Unit	
	19
Ten More Tubes	23
	27
	29
	30
A Duplex Plate Supply Using Type 83 Tubes	
G. E. M. Bertram and R. S. Quimby	31
	33
	37
Amateur Radio Stations	39
A.B.B.L. Affiliated Club Directory	11
	*1 15
Experimenters' Section	r0
AN M.O.P.A. TRANSMITTER USING RECEIVING TUBES -	
STRAIGHTENING OUT SINGLE-WIRE FEED - OVERMODULATION	
INDICATOR A SINGLE-TUBE CONVERTER ANOTHER	
	17
Standard Frequency Transmissions	51
I. A. R. U. News	52
Calls Heard	54
The Communications Department	55
Correspondence Department	75
The Atlantic Division Convention (Report)	32
The Missouri-Midwest Division Convention (Report)	34
	34
)T
)4
YOT S HILES OF AUVERSEIS	7-f



VOLUME XVII NUMBER 3 Kenneth B. Warner (Secretary, A.R.R.L.), Editor-in-Chief and Business Manager; Ross A. Hull, Associate Editor; James J. Lamb, Technical Editor; George Grammer, Assistant Technical Editor; Clark C. Rodimon, Managing Editor; David H. Houghton, Circulation Manager; F. Cheyney Beckley, Advertising Manager; Ursula M. Chamberlain, Assistant Advertising Manager.

Editorial and Advertising Offices 38 La Salle Road, West Hartford, Conn.

Subscription rate in United States and Possessions and Canada, \$2.50 per year, postpaid; all other countries, \$3.00 per year, postpaid, single copies, 25 cents, Foreign remittances should be by international postal or express money order or bank draft negotiable in the U.S. and for an equivalent amount in U.S. funds.

Entered as second-class matter May 29, 1919, at the post office at Hartford, Connecticut, under the Act of March 3, 1879, Acceptance for mailing at special rate of postage provided for in section 103, Act of October 3, 1917, authorized September 9, 1922, Additional entry at Concord, N. H., authorized February 21, 1929, under the Act of February 28, 1925. Convergence of the section of the secti

Copyright 1933 by the American Radio Relay League, Inc. Title registered at United States Patent Office.



The Only Professional SHORT-WAVE RECEIVER With Air-Dielectric I.F. Tuning Condensers..



NOW — single signal characteristics on C.W., plus even greater sensitivity and selectivity on phone — with *easy tuning* for which the COMET "PRO" is famous.

Increased selectivity and sensitivity are gained in two ways. *First:* The I.F. transformers are tuned by *AIR DIELECTRIC, Isolantite-insulated condensers* which *hold their peak setting CON-STANT* regardless of temperature or atmospheric conditions. They take the "if" out of the I.F. amplifier by insuring stability never possible before.

Second: The improved "PRO" has a beatfrequency oscillator, with knob control, which permits varying the beat frequency over a small range, so that an interfering signal is lowered on the tuning curve while the desired signal is held full-strength at the peak.

Professional and amateur operators throughout the world hail the "PRO" superiority. Now, with these *exclusive* improvements, the "PRO" again steps out ahead of even its original leadership.

The new Hammarlund Air-Tuned I.F. Transformers are available for replacement in former COMET models — or for markedly improving other super-beterodynes.



JG

Vithout an

The

IMPROVED

COMET "PRO"

HAS THIS

TRANSFORMER

Say You Saw It in QST - It Identifies You and Helps QST


 $\mathbf{4}$

Section Communications Managers of THE COMMUNICATIONS DEPARTMENT, A. R. R. L.

		ATLANTIC DIVISION		
Eastern Pennsylvania Maryland-Delaware-District	W3GS	Jack Wagenseller	210 Main St.	Pennsburg
of Columbia Southern New Jersey Western New York Western Pennsylvania	W3NY W3QL W8DSP W8CUG	Harry Ginsberg Gedney Rigor Don Farrell C. H. Grossarth	2305 N. Pulaski St. 412 2nd Ave. 213 Hickok Ave. R. F. D. 3, Eicher Rd.	Baltimore, Md. Haddon Heights Syracuse Emsworth, Bellevue,
Iilinols Indiana Kentucky Michigan* Ohio Wisconsin	W9WR W9TE W9OX W8DYH W8BAH W9FSS	CENTRAL DIVISION Fred J. Hinds Arthur L. Braun Cari L. Pfumm Kenneth F. Conroy Harry A. Turmonds Harold H. Kurth	6618 West 34th St. 1321 Spruce St. P. O. Box 359 7553 E. Robinwood Ave. 2073 West 85th St. 2550 N. 8th St.	Pa. Berwyn Indianapolis Louisville Detroit Cleveland Milwaukee
North Dakota South Dakota Northern Minnesota Southern Minnesota	W9DGS-IFW W9DKL W9DOQ W9EPJ	DAKOTA DIVISION Wm. Langer C. B. Miller Paimer Andersen Norman Beck	313 First Ave., S. 449 N. 5th St. Route 1, Box 270 415 Grand St.	Jamestown Redfield Duluth Winona
Arkansas Louisiana Mississippi Tennessee	W5ABI W5WF W5AZV W4AFM	DELTA DIVISION H. E. Velte W. J. Wilkinson, Jr. William G. Bodker F. F. Purdy	4017 West 10th St. 1624 Allen Ave. 1013 Bratton St. P. O. Box 173	Little Rock Shreveport Jackson Kingsport
Eastern New York N. Y. C. & Long Island* Northern New Jersey	W2LU W2AZV W2CO	HUDSON DIVISION Robert E. Haight E. L. Baunach Walter A. Cobb	1080 Helderberg Ave. 7823 10th Ave. 28 Ampere Parkway	Schenectady Brooklyn East Orange
lowa Kansas Missouri Nebraska	W9FFD W9FLG W9EYG-HCP W9FAM	MIDWEST DIVISION George D. Hansen O. J. Spetter C. R. Cannady Samuel C. Wallace	Box 27 305 Western Ave. 210 W. McCarty Green St.	Salix Topeka Jefferson City Clarks
Connecticut Maine Eastern Massachusetts Western Massachusetts New Hampshire Rhode Island Vermont	WICTI WICDX WIASI WIASY-WIRB WIATJ WIAWE WIBD	NEW ENGLAND DIVISIO Frederick Ells, Jr. John W. Singleton Joseph A. Mullen Earl G. Hewinson V. W. Hodge N. H. Miller Roy Gale	N 19 Merrill Rd. 16 Mercier St. 33 Cortland St. 8 Sullivan St. 25 Philips St. 41 Beacon St.	Norwalk Wilton Ashmont Springfield Claremont Providence Barre
Alaska Idaho Montana Oregon Washington	N W7AYH W7AAT-7QT W7ABZ W7RT	IORTHWESTERN DIVISIO Richard J. Fox Charles R. Thrapp O. W. Viers Raymond L. Cummins John P. Gruble	N Box 301 1011 East Jefferson St. 4835 N. Amherst St. 1921 Atlantic St.	Ketchikan Boise Red Lodge Portland Seattle
Hawaii Nevada Los Angeles Santa Clara Valley East Bay San Francisco Sacramento Valley* Arizona Philippines* San Diego San Joaquin Valley	K6COG W6EAD W6AT W6ZM W6CAL W6DVE W6BJF-W6QC KA1XA W6EOP W6DZN	PACIFIC DIVISION C. D. Slaten Keston L. Ramsay H. E. Nahmens Bruce Stone S. C. Houston Byron Goodman Geo, L. Woodington Ernest Mendoza Newton E. Thompson Harry A. Ambler G. H. Lavender	Pearl City 1151 Buena Vista Ave. Box 903 R. 1, Box 311 2523 23rd Ave. 141 Alton Ave. 716 Redwood Ave. 1434 East Madison St. 714 Tennessee 4101 Hamilton St. R. 6, Box 425	Oahu Reno Long Beach San Jose Oakland San Francisco North Sacramento Phoenix Manila, P. I. San Diego Stockton
North Carolina Virginia West Virginia	W4DW W3AAJ W8HD	ROANOKE DIVISION H. L. Caveness R. N. Eubauk C. S. Hoffmann, Jr.	2303 Clark Ave. 2817 Montrose Ave. 126 Washington Ave.	Raleigh Richmond Wheeling
Colorado Utah-Wyoming		CKY MOUNTAIN DIVIS T. R. Becker C. R. Miller		Denver Provo, Utah
Alabama Eastern Florida Western Florida Georgia-So, Carolina-Cuba-	W4KP W4NN W4MS	SOUTHEASTERN DIVISIO L. B. Elwell Ray Atkinson Edward J. Collins	N 1066 Waverly St. 329 East First St. 1517 East Brainard St.	Tarrant Jacksonville Pensacola
Isle-of-Pines-Porto Rico- Virgin Islands	W4PM	Chas. W. Davis	668 Cooledge Ave., N.E.	Atlanta
Northern Texas Oklahoma Southern Texas New Mexico	W5RJ W5VQ W5BHO W5AUW	WEST GULF DIVISION Roy Lee Taylor Emil Gisel David H. Calk Jerry Quinn	1614 St. Louis Ave. 1st Baloon Co. 6726 Ave. Q 518 W. Marquette Ave.	Ft. Worth Fort Sill Houston Albuquerque
Maritime	VEIDQ	MARITIME DIVISION A, M. Crowell	69 Dublin St.	Halifax, N. S.
Ontario	VE3HB	ONTARIO DIVISION H. W. Bishop	258 Egerton St.	London
Quebec*	VE2AP	QUEBEC DIVISION J. C. Stadler	4334 Westmount Ave.	Westmount, P. Q.
Alberta British Columbia	VE4HM VESAL	VANALTA DIVISION C. H. Harris J. K. Cavalsky	10806 125th St. 4808 Blenheim St.	Edmonton Vancouver
Manitoba* Saskatchewan	VE4GC VE4EL	PRAIRIE DIVISION Reg. Strong Wilfred Skaife	284 Marion St. 2040 McTavish St.	Winnipeg Regina

* Officials appointed to act until the membership of the Section choose permanent SCM's by nomination and election.

IN LIKE A LION with the greatest array of Apparatus we have ever offered at one time



Factory Wired Receiver	\$26.46
Coils (per pair)	. 5.88
5880—AB Power Pack	. 13.41

GENERAL RADIO FORMS

The new G.R. porcelain coil forms in stock. Designed especially for low powered transmitters, buffers, &c. These efficient forms may be put to a wide variety of uses.

677-U coil form	.35c
677-PL spacers	.15c
274-P plugs	. 6c
678-P plug base	.35c
678-J jack base	.35c
274-J jacks	. 5c

The New NATIONAL FB-7

The new NATIONAL FB-7 Super Heterodyne receiver in stock. This lates National receiver strikes a new note in simplified operation, combining as it does true single dial control with greater sensitivity, 10 kc selectivity and complete "image" suppression in a 7 tube circuit especially developed around the new "50" series of tubes. Wavelength range 15–200 meters in five steps and "ham spread" 20–40–80 and 160 meter coils.

We know you will say F.B. seven time seven when you read these FB-7 prices We have a complete stock of National parts and receivers on hand at all times, including th S.W.3-S.W.58-S.W.34 receivers and th A.G.S. commercial type short wave super het erodyne. Bulletin and quotations furnished by return mail.

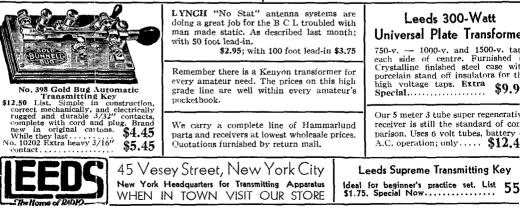
WESTON 566 SET ANALYZERS Brand new, original tons, up to the mi



Brand new, original catons, up to the minut factory guarantee. Conplete with 6 and 7 pronadapters. Now you casecure these analyzers abetter than the distributor price, only......§55.9.

A few of the tube checke: and oscillators advertise last month are still avai able at sensationally to prices; listed in Feb. QS7. Descriptive bulletins e request.

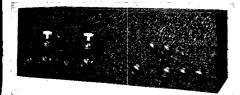
NEW LOW CRYSTAL PRICES



Say You Saw It in QST — It Identifies You and Helps QST

OUT WITH A LAMB Receiver developed to successfully cope with

every receiving condition encountered in the regular amateur bands



Hundreds of other items at Big Special Prices.

The "SUPREME" Single-Signal Super

"Sensational" and many other adjectives may be aptly applied to this adaptation of J. J. Lamb's Single-Signal receiver design to commercial construction. But we feel it to be of greater interest to know that the operating

to be of greater interest to know that the operating characteristics of the "Supreme" conform to the high standards of Single-Signal reception, including additional features such as amplified automatic volume control, plug-in oscillator coils, etc.

T.R.F. stage with 58 tube; 270° gang tuning with 58 linear first detector. Electron-coupled oscillator employing type 24-A tube. Coils for these three tubes are standard National plug-in type, so that dials track closely in all cases. Each stage completely shielded. Sensitivity control on r.f. and detector tubes to prevent cross modulation and overloading. Shielded crystal filter unit, including one-inch square crystal and air gap holder, with selectivity control and crystal switch on panel. 2-stage 465-kc. intermediate amplifier employing r.f. and intermediate amplifier gain. Manual or A V C control at the flip of the switch. Headphone position on front panel.

High-C 56 beat-oscillator circuit adjusted to prevent "masking" of weak signals with modulation "hiss." Off-On switch and tuning control on panel. Resistance-coupled 247 power audio working dynamic speaker, with tone control to insure quality to suit the taste. Built-in 110-volt 60-cycle oversize power supply with 24- μ fd condenser and speaker-field filter, insuring humless operation with 280 rectifier. All shielding, including case, 1/16" steel cadmium plated inside. Black crystal finish case 26 x 11½ x 9½".

Ham-spread 20-40-80-160 coils (3 coils per range) or regular 15-200 meter National coils in five ranges may be used without circuit changes. Complete kit including all parts with drilled cabinet and chassis, complete set of 9 Arcturus tubes, 8" Rola dynamic speaker and any three ranges of matched ham-spread coils, with detailed instructions for building and operating this simplified receiver. Only a screw driver, diagonals and soldering iron required. No deductions, substitutions or discounts at the remarkable price of \$95.00. Extra coil ranges \$6.50 net. Prices on custom built receivers furnished on request.

SPECIAL GENERAL RADIO BARGAINS

334-M — Metal end plate vernier .00025 condensers	.50
565-A — Half wave 200 w. transformer 1-600 v. winding 2-7½ v. 2½ A winding, and 1-2½ v. 4 amp.	
winding	2.50
373 — Double impedance unit for audio amplifiers, contains two 55 H. chokes & coupling cond	
369 — Parallel feed impedance 98 H. 15 M.A.	
285-H — Audio transformer — 6:1 ratio	1.20
285-D — Audio transformer — 2.2:1 ratio	
277 — Bakelite coil form 2¾" O.D. drilled to take G.R. 274 plugs	.25
366 — Double choke for medium size power supplies	1.75
• ••	



Say You Saw It in QST — It Identifies You and Helps QST

Accompanied by 10% Deposit

The Home of RADIO

The American Radio Relay League

DIRECTORS

President HIRAM PERCY MAXIM......WIAW Drawer 2102, Hartford, Conn.

Vice-President CHARLES H. STEWART......W3ZS St. David's, Pa.

Canadian General Manager ALEX. REID......VE2BE 169 Logan Ave., St. Lambert, P. Q.

Atlantic Division EUGENE C. WOODRUFF......W8CMP 234 W. Fairmount Ave., State College, Pa.

Dakota Division LAWRENCE E. LINDESMITH......W9GKO 1055-85th Ave. W., Duluth, Minn.

H. W. KERR. Midwest Division Little Sioux, Iowa

Northwestern Division RALPH J. GIBBONSW7KV-W7BIX 35 Park St., Walla Walla, Wash.

Pacific Division (ELECTION IN PROCESS)

Southeastern Division J. C. HAGLER, JR.....W4SS 2424 McDowell St., Augusta, Ga.

West Gulf Division FRANK M. CORLETT......W5ZC 2515 Catherine St., Dallas, Tex.



HE AMERICAN RADIO

RELAY LEAGUE, INC., is a non-commercial association of radio amateurs, bonded for the promotion of interest in amateur radio communication and experimentation, for the relaying of messages by radio, for the advancement of the radio art and of the public welfare, for the representation of the radio amateur in legislative matters, and for the maintenance of fraternalism and a high standard of conduct.

It is an incorporated association without capital stock, chartered under the laws of Connecticut. Its affairs are governed by a Board of Directors, elected every two years by the general membership. The officers are elected or appointed by the Directors. The League is non-commercial and no one commercially engaged in the manufacture, sale or rental of radio apparatus is eligible to membership on its board.

"Of, by and for the amateur," it numbers within its ranks practically every worth-while amateur in the world and has a history of glorious achievement as the standard-bearer in amateur affairs.

Inquiries regarding membership are solicited. A bona fide interest in amateur radio is the only essential qualification; ownership of a transmitting station and knowledge of the code are not prerequisite. Correspondence should be addressed to the Secretary.

A directory of the amateur societies affiliated with the League showing their times and places of meetings, is available upon request.

OFFICERS

President......HIRAM PERCY MAXIM, W1AW Hartford, Connecticut

Vice-President......CHARLES H. STEWART, W3ZS St. David's, Pennsylvania

Secretary......KENNETH B. WARNER, W1EH West Hartford, Connecticut

Treasurer.....ARTHUR A. HEBERT, W1ES West Hartford, Connecticut

Communications Mgr., F. EDWARD HANDY, W1BDI West Hartford, Connecticut

General Counsel......PAUL M. SEGAL, W3EEA 1010 Shoreham Building, Washington, D. C.

Address all general correspondence to the executive headquarters at West Hartford, Connecticut



REMEMBER the fee bill of a year ago, seeking to charge for licenses? The thing has popped up again at this session of Congress and is a live issue at this writing. Partly by revising the amateur rates and partly because our licenses are all issued now for threeyear terms, the proposed charge on amateurs has been lowered to an average of \$1.67 a year.

But that is too much. Any fee for amateurs is too much, we say. People who ought to know attribute much of America's leadership in radio communication to the wise national policy of encouraging amateur radio. We think of that policy as a kind of partnership between us and the government whereunder, in return for that encouragement, we train ourselves as technicians and operators for industry and government, contribute to the art, provide emergency communication, and accomplish all those other things of which we are so proud. What is the idea of one partner in an enterprise taxing the other? It is wrong in principle. Let them tax all the others in radio if that is proper; we're different --- we are the only ones not in it for profit, the only ones who derive no income, the only ones who invest all available cash in it with no hope of monetary return. And the amount! If you think that amateurs can spare \$60,000 a year easily, reflect that that is half again as much as all the amateurs of America pay into the League for the dues that keep our organization going. We would be paying the salaries of all five commissioners and then some. The government would be making a profit on us, for it doesn't cost anything like that to administer amateur radio.

At the hearings on this bill our league was represented by its secretary and its general counsel, who told our story, opposing any fees on amateurs — which is the policy of our Board. What will happen to the bill now we don't know. We're waiting now to see which way the cat jumps. Congress dies with this issue of QST and the story will be told by then. If in the meantime anything more is necessary, remember that A.R.R.L. is on the job.

S PEAKING of three-year licenses, there is another minor A.R.R.L. accomplishment. With one-year licenses and 60-day applications and a rule that the license had to be displayed in the shack all the time, life was becoming just too complex. Twelve months slip around like nothing at all, and with all the rigmarole of forms the frequency of renewal applications was plumb annoying. So we asked for longer terms of station license. Rule 27(e) of the Commission now reads:

The licenses for amateur stations will be issued for a normal license period of three years from the date of expiration of old license or the date of granting a new license or modification of a license.

The Commission is now sending out slips to every amateur licensee notifying him that his existing station license is extended two additional years, as a result of a proclamation issued on January 6th. These slips are to be filed and displayed with the license. All new hams are getting three-year licenses. And if you have to send in your license for modification, as for a change in address, for example, it comes back with a new expiration date of three years from the date of modification.

Regular amateur operator licenses have been on the three-year basis for some months now. That doesn't apply to the "temporary," however, which is still issued for but one year and isn't renewable. The idea is that every operator must be examined and the "temp" is merely to tide him over until the exam. Once examined and regularly licensed, however, renewals are granted without reëxamination. Moral: Don't let your license lapse.

What we'd like to see some day is a consolidated station and operator license in one document, authorizing the bolder to maintain an amateur station and to operate any amateur station. One application, one examination, one document. There ought to be a pocket "traveling card" too, certifying the existence of the license back home on the shack wall, so that the amateur in effect has his operator's license with him all the time, ready to try out anybody's brass. Some day we think we'll achieve that.

THERE is really a great deal of interest in the ultra-high frequencies. Undoubtedly they contain the answer to many of to-day's pressing radio problems. Our amateur work of the past two years has contributed a lot to this interest and has brought forth complimentary references to amateur development in government annual reports. As part of a policy of encouraging particularly development above 40 megacycles, the Commission has adopted a temporary rule reading:

Any person holding a valid radio operator's license of any class issued by the Commission may operate any station licensed for, and operating on frequennies above 40,000 kilocycles, provided in the case of amateur operators such operation shall be in conformity with Rule 363.

Rule 363 is the reference to personal aim and no pecuniary interest. An amateur operator license does not authorize the operation of any kind of station for pay; to work as a salaried operator you have to possess some class of commercial license. But if no compensation is involved a licensed amateur operator may now operate any kind of station on its authorized frequencies above 40 mc. The idea is to stimulate work in this field. The particular benefit to the amateur is in the case of experimental stations, which heretofore have required a commercial operator, and in the further fact that most experimental licenses for frequencies above 40 mc. permit mobile operation, denied to amateur stations. A secondary result of the new rule is that commercial operators, hitherto required to take out an amateur operator license to be permitted to operate a ham station, may now operate amateur stations in the 56-mc. and 400-mc. bands on their regular license.

The commission gives no indication of change

in its policy of being just a bit hard-boiled about applications for experimental licenses. They will not give them to amateur applicants if the work proposed can be done just as well in amateur bands. Where mobile work is necessary and the ultra-high frequencies are the object, however, it ought now to be easier.

WOULDN'T you like to have a station so patently good that all you had to do was call CQ a couple of times and sign, and hundreds of hams would hear you and reply? Well, you have, O.M.! Any amateur has, unless his rig is putting out a jittering gurgle, when no amount of CQ-ing will induce a hard-bitten brother to answer him. But any decent xmitter these days puts out a transocean sig the minute the key is pressed. Everybody on your frequency hears your first CQ and those not on you never will hear you. Moreover, if you CQ too long, many of those willing to reply will become disgusted and tune away from you. Simple but disregarded, that is the reason for the "three times three" recommendation in CQ-ing: it actually produces the maximum replies.

After four months of Madrid "vacation," your interpreter this month is again к. в. w.

											-		·																									
TIME		(50	E	A	Ν	IA	N.					ł	43	5	A	•			S). A	M	ER	IC	A			E	UF	2 C	P	E			Ľ –		CA	TIME
E.S.T.	10	AUST		1	LOCI V			N E K	ZEAL.		MANUA	VTINAM			SHANGHAI			TOKIO			BUENOS	AIREN		RIO			MOSCOW			GERMANY			ENGLAND			-NNAHOU	SYNC2	E.S.T.
.7PM	14 mc	7 mc	3,5 mc	14 MC	7 mc	3,5 mc	14 mc	7	3.	5 1. C 1	4 7 10 m	/ 3 ic n	.5 I	14 nc	7 mc	3.5 MC	14 mc	7 mc	3.5 mc	14	7 mc	3.5 MC	14 mc	7 mc	3.5 MC	трм												
8PM								17	T	T		1	-1							1		Π	1	1	Т		Т	Т		-	Т		Ţ	П	Γ	T	Ţ	8PM
9PM								1-	t	T	1	T	1							1	li	Π	1		IT			T		1			1	П	—	Π		9PM
IOP M							1		T	T			T		_		1		1	1	Î	Ħ	1	ÌÌ	T					П	T		!	T		T		10 PM
IIPM			-			-	1	1	╈	$^{+}$		T	-					1	F		İΤ	Ħ	<u> </u>	Ħ	Ħ	1				Ţ	Ľ		i	T	1			IIPM
12PM			-				İ	T	1	T	\uparrow	╈	1				T	T	F		Ħ	Ħ	1	П	Π				:	_			П	Ħ	T			12 P M
IAM	<u> </u>	\square	1			—		1	Π	f		1	-				I.	1	Γ	1	Π	Π	T	T	T	1			ī	-	_		Ţ	1	Π		-	LAM
2 AM			—			-	T	T	Т	T	F	1	T						Γ		Π	T	It	Ŧ	1	If			Ŧ			—		Γ	1			2 AM
3AM	T				t	t		Π	П	٦,		T		t			-	T		1	Ŧ	Γ	T			Ţ			T			ł			Γ			3 AM
_4AM		1			Т	П		I	1			Т	1	T	Ŧ	4		IT	T	11	1		1		Γ	Г						ПŢ		Γ	Г			4 AM
5AM		t	1		Ŧ	T.		Γ	Т	Т	1		*	Τ	Ţ	ŧ		Π	Ţ	T	Γ	—	Γ		ł										—			5 AM
GAM								Г	Т	Т	1	T	1	Π					Γ																Γ			6 AM
7AM				t		-	1		Γ	Т	1	Т	Т	Τ						Γ	Γ		T		-							Γ		Γ				7 AM
8AM	T			Ţ			I	Γ	Г	1	H.	Τ	Т	Ŧ			f		Г	Γ						Γ.								Τ	T			8 AM
9AM								Γ	Г	Π		Т		L			ł			1	Γ			[l l					-	F		1	1			9 AM
IDAM	1							Γ		T			T	٦							Γ																	10 A M
ILAM								Γ	Τ	Т	Π	Τ	Τ						Γ			Γ																ILAM
12 AM							ł		Г	Т	T	Т	Τ							Τ	Γ																	12 AM
IPM							{	1	Т	Т	Τ	Т	Т								ŗ	Γ														Γ		IPM
2 PM										Τ			Τ																					Γ	Γ			2PM
3PM							Γ	Γ	Т	Т		·						—	Γ				Ŧ			I			1			IT		1	Ŧ			3PM
4PM							It		Γ	Τ	T	Τ	Τ		ŧ			ŧ		T			Ŧ			ł						Ŧ		Γ	I	Γ.		4PM
5PM	IT			t			I				T		T		+						4								1		4							5PM
6PM	IT			ł						Γ		Ι	T							ļ	IT	It		T	t			1			I		t			IT		6PM
7PM									Γ	Γ			1											1						1			ł			Γ	f	7PM

TIME-FREQUENCY DX CHART

The above chart was taken from a similar summary of data by M. L. Presout of the General Electric Company. The chart shows the time predicted as "best" (based on experience up to early 1932) for using different frequencies in attempting two-way communication between North America (Schenectady, N. Y.) and certain points in the five other continents. Note that the time given is Eastern Standard Time. The information is of course equally useful for amaccurs in other countries who wish to communicate with North America.

A Power Type Electron-Coupled Exciter Unit

By Clyde J. Houldson, W1KP*

SINCE the introduction of the electroncoupled type oscillator in QST for January, 1932, it has found a variety of uses, particularly in heterodyne frequency meters, lowpower transmitters and in the high-frequency and beat-note oscillators of superheterodyne receivers. For the low-power transmitter application, various tubes such as the '24, '35, 57 and several others may be used. But with these tubes only small power is delivered and it is usually necessary to employ two or more intermediate

stages before sufficient power is obtained to excite the final stage. Tubes of the next larger type, such as the 865 and 844, do not seem to operate so well as electron-coupled oscillators, probably because the internal shielding or screening is not sufficient. But there is one tube that works unusually well and at the same time delivers sufficient power to excite a couple of 860's or 852's, or even a 500-watt 861. This tube is the 860, which we know normally as the 100-watt screengrid amplifier. By using it we can eliminate the several intermediate amplifier stages that are required when using the receiving tubes.


Several circuits could be used, but most of them present some constructional difficulty, such as pulling the filament leads through the oscillator tank inductance, trick variable condensers connected across the oscillator tank coil or heavy

radio-frequency chokes in the filament leads. The circuit that was finally chosen is shown in Fig. 1, recognizable as a Hartley arrangement. The filament of the 860 is operated above ground with respect to r.f. The strength of the oscillation and the harmonic content in the output are controlled by the position of the filament tap on the oscillator tank coil L_1 . This connection, when using a high-C tank having 12 turns of copper tubing 23% inches in diameter, would be approximately three to four turns from the grounded end. The coil is tuned by a $480-\mu\mu$ fd. receiving type condenser, which proves to be quite satisfactory. The grid resistor is a 100,000-ohm two-watt size. This seems rather small for a tube of this size, although during the tests in which the key was locked no heating was noticeable.

In the output stage a Cardwell 110- $\mu\mu$ fd. type

* Technical Information Service, A.R.R.L., West Hartford, Conn. 183 was used for tuning the inductance L_2 . For best results this circuit should have a low-C value. C_5 is the usual plate by-pass condenser and should have a voltage rating somewhat higher than the plate voltage to be employed. The remaining components are as specified in Fig. 1. The entire assembly is mounted on a 12x23-inch breadboard, which makes it ideal for experimental work, as each part is within easy reach for any adjustments that have to be made.

With the electron-coupled oscillator a signal



THE EXPERIMENTAL POWER TYPE ELECTRON-COUPLED OS-CILLATOR HARMONIC OUTPUT ADEQUATE TO EXCITE A HIGH-POWER STAGE IS READILY OBTAINABLE

The frequency generating circuit is to the left and the output circuit is to the right of the aluminum baffle shield. The filament transformer is mounted under the baseboard, immediately below the tube.

> comparable to one emitted by the average crystalcontrolled set can be obtained. When using this circuit with the proper amount of shielding it is possible to realize all of the good features of the usual oscillator and separate amplifier arrangement because changes occurring in the output circuit — such as detuning, change of plate voltage, etc. — do not react to an appreciable extent upon the frequency generating circuit. In this way it is possible to retain the good points of the oscillator-amplifier but with a single tube.

> The output circuit may be tuned to the second, third or even the fourth harmonic. Of course the power output decreases as the harmonic order increases and the recommended method is to tune the output to the second harmonic of the generator frequency. In other words, if one desired to operate on the 3500-kc. band, the oscillator coil should be designed to cover the 1750-kc. band; or if one planned to operate on the 7000-kc. band,

the oscillator should cover the 3500- to 3650-kc. band. The coils shown in the photograph were designed so that the output frequency would be in the 7000-kc. band. The output also may be tuned to the third harmonic. However, steady operation when using harmonics above the third is not recommended because then most of the power is dissipated in the tube which would undoubtedly result in shortening of its active life.

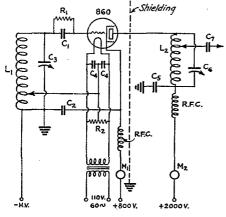


FIG. 1 -- CIRCUIT OF THE POWER TYPE ELECTRON-COUPLED UNIT

 - 100-μμfd. Sangamo receiving type condenser.
 - .05-μfd. Faradon condenser, Type UC-2200, 1000-volt rating.
 - 480-μμfd. Cardwell receiving condenser, Type 123-B.
 - .01-μfd. Dubilier fixed condenser, Type 9, (1200-volt article) rating).

 C_{δ} .002-µfd. Aerovox by-pass condenser, 5000-volt

rating. 110-µfd. Carawell transmitting condenser, Type 183.

R 100,000-ohm grid resistor, 50-watt rating.

- 70-ohm center-tap resistor; may be omitted if trans-former has a center-tapped secondary. R₂

- 0-50 milliammeter. M1 -

- 0-200 milliammeter.

RFC - 21/2-inch winding (275 turns) of No. 36 d.s.c. wire on a ½-inch wood form. L1 and L2 — See text.

The output stage could be tuned to the same frequency as the oscillator, but this is not particularly recommended as it is accompanied by quite a bit of reaction or change in the oscillator frequency. Better results are obtained when the output is tuned to the second or third harmonic of the oscillator frequency. Although not absolutely necessary, it is advisable to use shielding between the oscillator and the output portion of the set. This helps in reducing the reaction on the oscillator when changes of load occur in the plate circuit. If it is planned to use the odd harmonic for operation in any of the amateur bands, then the entire oscillator circuit should be well shielded. For instance, the oscillator would cover the 4666 to 4800-kc. band when tripling frequency to the 14,000- 14,400-kc. amateur band. This means that the oscillator frequency would be outside the amateur bands and there would be likelihood of interference to other interests if the oscillator

output should be radiated. Complete shielding of the oscillator is especially urged if the oscillator is to be keyed. Various coil combinations may be worked out for operation in any amateur band by using the convenient coil table shown in the new Radio Amateur's Handbook (tenth edition).

ADJUSTMENT AND PERFORMANCE

When starting up, the screen voltage should be reduced to approximately 400 or 450 volts, while approximately 1000 to 1200 volts should be applied to the plate. In this way it is possible to prevent the set drawing excess plate current during preliminary adjustment.

When the set is operating satisfactorily, the frequency of the oscillator circuit should be adjusted to the desired value by varying the capacity of C_3 and checking with the heterodyne frequency meter or monitor. Then the output stage should be adjusted by varying C_6 . Up to this time the plate current will be anywhere from 75 to 150 milliamperes; but when the C_5 is set so that the circuit resonates at the fundamental or a harmonic frequency of the oscillator, then the plate current will immediately drop to approximately 40 to 50 milliamperes. This decrease in plate current at resonance is similar to that noted when tuning an amplifier stage of the m.o.p.a. set. After the L_2 - C_6 circuit is tuned to the frequency desired in the output, then it is safe to increase the screen and plate voltages to 800 and 2000 volts respectively. Without load the average screen-current is 12 milliamperes and the plate current 50 to 60 ma. With the tube running cool at the increased plate voltage, connect the load, preferably a dummy antenna system.

It is always best to use this unit to excite a power amplifier, a suggested arrangement being either two 852's or 860's. Another arrangement for those desiring higher power could be an 852 or 860 for the buffer and one or two 861's for the final stage. It would be better to employ blocked grid keying in the final stage, thus allowing the oscillator and buffer units to operate constantly.

The curve shows plainly the amount of power that may be obtained from the set when the output stage is tuned to various frequencies. For instance, with 825 volts on the screen and 2000 volts on the plate, the output was 85 watts with the output circuit tuned to the fundamental frequency of the oscillator. With the plate circuit tuned to the second harmonic, the output was 62 watts and when tuned to the third harmonic was 51 watts. The total input was practically constant. The curves of Fig. 3 show the plate efficiency as well as the relative power output for the various harmonics.

Although the plate efficiency may seem rather low, if one were to use a separate oscillator exciting an 860 power amplifier and figure the total power consumed (including filaments) and power obtained in the output, this 860 electron-coupled rig actually would be more efficient. Hence the single-tube unit would be advantageous in simplicity of adjustment, in requiring only one power supply, and in the stability peculiar to the electron-coupled arrangement.

POWER MEASUREMENT

The method used to measure the power output is of interest. It is shown schematically in Fig. 2. A Weston Photronic cell and a standard lamp socket were mounted inside of a discarded wooden meter box measuring about 8 x 8 x 10 inches. Any box would do. The "Photronic wattmeter" was calibrated against a standard a.c. wattmeter, using 60-cycle supply. Calibrations for several power ranges were made, using lamps of 25-watt to 100-watt rating. The calibration is actually watts input for illumination obtained from the lamp, as measured by the current generated by the Photronic cell and indicated by the d.c. microammeter or milliammeter. In making the calibration, the resistance in series with the lamp was varied to give readings approximately every 10 to 12 watts. Curves were then drawn for the various bulbs including 25-, 60- and 100-watt sizes. The principle of operation is, of course, that when the light from the bulb strikes the Photronic cell it causes a current to flow in the external circuit, through the d.c. meter. In other words, for every reading obtained on the a.c. wattmeter, another in either microamperes or milliamperes would be obtained on the microammeter. In this way is obtained a curve that shows the number of watts consumed by the bulb in

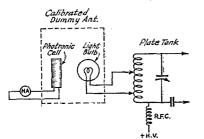


FIG. 2—SCHEMATIC ARRANGEMENT OF THE PHOTRONIC RADIO-FREQUENCY WATTMETER AND DUMMY LOAD USED FOR MAKING THE POWER MEASUREMENTS

terms of direct current from the Photronic cell. After the unit is calibrated it can be connected to the transmitter output to serve as a calibrated radio-frequency wattmeter and dummy load. The leads to the lamp are tapped on the tank inductance so that maximum power output is delivered with minimum plate input.

With the electron-coupled oscillator, as with any self-controlled rig, it should be kept in mind that the construction must be as mechanically stable as it is possible to make it. Any movement or vibration reaching the grid coil of course will cause wobbling of the frequency. However, by careful construction and precautions against mechanical vibration it is possible to duplicate the signal of the average crystal-controlled set on the air at the present time, and at the same time

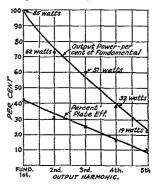


FIG. 3—POWER OUTPUT ON HARMONIC FREQUENCIES

eliminate the crystal-controlled oscillator and the several frequency doubling stages that are usually required. This one gives a d.c. signal, as checked by an electron-coupled frequency-meter-monitor, and as soon as the 860 filament reaches a constant temperature (a few minutes) no frequency drift is noticeable.

But one complaint has been received of unsteadiness of the signal, and this frequency wobble was finally discovered to be caused by the vibration from an energetic keying relay that made the grid coil move slightly. This was eliminated by mounting the relay on sponge rubber. With this done, the note immediately lost its chirp and crystal pure d.c. reports were received.

We are all familiar with the "adequate filter" clause in our regulations. We also know that highvoltage filter condensers cost real money. Therefore, one other point that should be stressed is the simplicity of obtaining a d.c. signal when only a very small filter is used with an oscillator of this type. In the power supply used the filter consisted only of a 9-henry input choke plus a onehalf mike 2500-volt filter condenser. And the signal is "steady d.c." free from any a.c. ripple.

At first a small 10-volt shell-type transformer was used for furnishing the filament voltage for the 860. But with this transformer it was not possible to obtain a d.c. signal and plenty of a.c. ripple was present. Radio-frequency chokes were used, by-pass condensers were connected to ground, but to no avail. Finally an old 10-volt core-type transformer was tried — and the a.c. ripple immediately disappeared. Evidently the rather large electrostatic coupling between the primary and secondary windings of the shell-type transformer was causing the trouble. In the core-

(Continued on page 86)

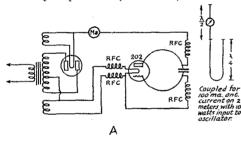
Checking the Behavior of Ultra-High Frequency Waves

Interesting Transmission Tests Using Directive Antennas

By Frank C. Jones, W6AJF*

THE writer's home is located near the top of a range of hills overlooking San Francisco Bay area, and is north of most of the cities located around this bay. Such a location is ideal for 56-mc. work and allows the use of a directional antenna system, providing the transmitted beam is not too narrow. Such being the case, a number of experiments were undertaken on 56 mc. (5 meters) and also some constant oscillator output experiments on 150 mc. (2 meters). The latter frequency was chosen simply because of the small dimensions of various reflecting and directing systems which made the work much easier.

The experimental results from the 150-mc. tests checked closely with some 4.41 meter tests made by Japanese experimenters, so are un-



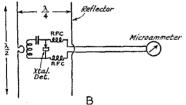


FIG. 1—(A) CIRCUIT OF THE 150-MC. (2-METER) OSCILLATOR USED IN THE TESTS (B) THE RE-CEIVER ARRANGEMENT USED FOR EXPLORING THE RADIATION FIELDS

doubtedly suitable for the amateur 56-mc. band. Some empirical formulas were developed and used on the 56-mc. band with quite satisfactory results for 'phone transmission tests covering almost all of San Francisco Bay area.

THE TEST EQUIPMENT

The 150-mc. oscillator consisted of a split Hartley circuit, as shown in Fig. 1, with a plate *1152 Grizzly Peak Blvd., Berkeley, Calif. power input of ten watts using rectified but unfiltered current. The r.f. current at the center of the half-wave antenna was maintained at 100 ma. and this antenna was fed by a quarter-wave Zepp r.f. feeder which placed the oscillator and power supply out of the antenna field. Wave-

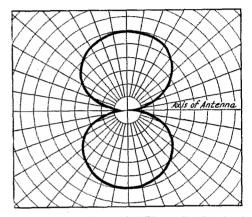


FIG. 2 — RADIATION PATTERN OF THE HORI-ZONTAL HALF-WAVE ANTENNA OPERATING AT 150-MC. (2 METERS)

length measurements were made by means of a long Lecher wire system using a copper shorting link at half-wave points as indicated by dips in the antenna current meter. A check on these measured values was made by means of beat notes in an oscillating radio receiver set at 20 meters and 22 meters, the tenth and eleventh harmonics beating against the 2 meter oscillator.

The field measuring equipment consisted of a half-wave antenna and reflector actuating a crystal detector and microammeter. This detector was used because no sensitive thermocouple was available. Its impedance was too high to insert directly into the center of the antenna so it was connected in series with a .001-µfd. condenser and three turns of wire 2 cm. in diameter. These turns were close-coupled to a single turn in the antenna and so gave a better impedance match and greater rectified received current as noted in the microammeter. These three turns plus miscellaneous capacities resonated at two meters. The microammeter was connected by long leads across the detector through a pair of small r.f. chokes suitable for 150 mc. The reם א ג

中国政府的地址

p

r: D M

y Iv

С

d

flector wire was placed a quarter wavelength in back of the receiving antenna, on a light wooden framework, mainly to enable a person to carry this equipment around and make readings quickly without appreciably disturbing the field around the receiving antenna. The human body is a good reflector at this wavelength so some form of "shielding" such as the reflector wire was necessary. With this equipment numerous field patterns were plotted, some of which are shown in Figs. 2 to 9 inclusive.

THE ANTENNA SYSTEMS

The transmitting antenna was made up from the familiar formula 1.56 times wavelength in meters equals length in feet. This is the same as .475 times wavelength in cm. equals length in cm. The antenna length is not exactly a half-wavelength, because of the end effect of the antenna; it isn't a filament of infinitely small diameter without end capacity. The exact amount of "shortening" depends on the insulators used, and the diameter of wire or rod, but above relation holds for average conditions. The end effects also shorten reflector or director wires by about the same percentage and so it should be possible to derive empirical formulas for their design similar to the one used for antenna length calculation.

It has been stated that reflector wires should be equal in length to the antenna or slightly longer. A study of the mathematics of radiation

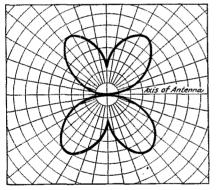


FIG. 3 – PATTERN OF THE HORIZONTAL FULL-WAVE ANTENNA AT 150-MC.

uncovered the fact that the reflector wire should have inductive reactance (be resonant to a lower frequency), and a director wire should have capacitive reactance (be resonant to a higher frequency). Stated in ordinary English, generally the radiation field is 90° out of phase with the antenna current at the antenna but is in phase a quarter-wavelength away. Since the induced voltage in the resonant reflector would be 180° out of phase with the voltage of the antenna, the reflector's field would be 90° out of phase with that of the antenna at the reflector position. Added vectorially, the resultant field would be larger. However, if the reflector is made to have inductive reactance, its radiated field may be made nearly 180° out of phase with the antenna field at the reflector position, so reducing the

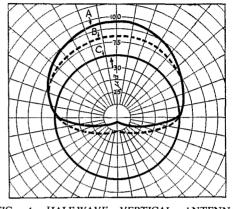


FIG. 4—HALF-WAVE VERTICAL ANTENNA FIELD

Curve C is without reflector, curve B with reflector too long and curve A with proper reflector length.

resultant field nearly to zero. By the same reasoning the reflector field at the antenna, or ahead of the antenna, would be nearly in phase with and would add to the antenna's field when the reflector wire had the correct inductive reactance. The net reactance is X_l -X_e and lengthening the wire would increase both L and C but would make the inductive reactance term greater than the capacitive term. The two terms are equal at resonance, of course. A similar study of radiation fields shows that a straight wire having capacitive reactance would increase the radiation field in its direction, reaching a maximum effect when it has a critical capacitive reactance (length less than resonant) and is located in an optimum position in the antenna's field.

150-mc. measurements

These mathematical ideas are easily checked experimentally, although in this case the experimental work was done first with the practical objective of improving my five-meter 'phone station. Most of the tests were made with vertical antenna and reflector systems, although the curves of Figs. 2 and 3 show the field intensity as measured around a half-wave and full-wave horizontal antenna. It can be seen that the signal intensity is nearly zero in line with the antenna providing it is clear of nearby objects. Many amateurs have noticed this phenomena on 7 and 14 mc, when using horizontal Hertz antennas. This is particularly noticeable on 7 mc. at my station, where the horizontal antenna runs nearly north and south. Reception and transmission to

South America and Alaska are nearly zero, and there is no other apparent reason since the antenna is on top of a hill with no hills north or south for many miles.

The two-meter signals horizontally polarized were reflected from the earth much more than the vertically polarized waves, even though the

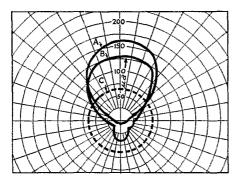


FIG. 5— HALF-WAVE VERTICAL ANTENNA Curve C is for no reflectors, while B and A are for three reflectors, one a quarter-wave back and one a half-wave to each side. B is with the reflectors too long and A with proper reflector length. The frequency is 150 mc. (wavelength 2 meters).

transmitting antenna in each position was adjusted above ground for best low angle radiation. The receiving antenna had to be raised up into the air considerably for the same received energy when horizontal as compared to the vertical position for both antennas in each case. More will be said about five-meter wave polarization later. Fig. 4 shows the microammeter readings for a

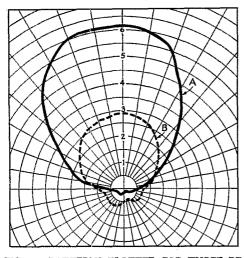


FIG. 6—PATTERNS PLOTTED FOR THREE RE-FLECTORS, A BEING GALVANOMETER DEFLEC-TIONS FOR CONSTANT DISTANCE FROM THE ANTENNA AND B DISTANCES FOR CONSTANT GALVANOMETER DEFLECTION

constant distance away from the transmitting aerial using vertical half-wave antennas. Curve C is for no reflector wires, while A and B are for one reflector wire spaced a quarter-wave in back of the transmitting radiator. Best reflection was obtained when the reflector wire was adjusted to optimum length. The "beam" is very broad but it will be noticed that the radiation is considerably improved in a forward direction.

Fig. 5 shows the same conditions but with three reflector wires, one a quarter-wave in back and one on each side at about a half-wave distance. It will be noticed that the radiation is considerably improved in a forward direction and that the beam is sharper. Fig. 6 is shown as a matter of interest in that it shows the crystal rectifier to be a nearly square law detector. One curve is for constant distance and variable rectified crystal current and the other is for constant deflection at variable distance. Curve B is more subject to the tilt angle in a vertical sense, so would vary with the distance in that way also.

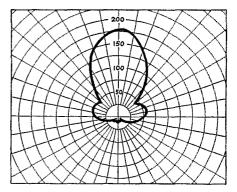


FIG. 7—PATTERN WITH THREE REFLECTORS (ONE BACK AND TWO SIDE) AND TWO DIREC-TORS, SIDE REFLECTORS TOO SHORT AND DIREC-TORS SLIGHTLY OUT OF TUNE

The plot is for galvanometer readings at constant distance.

Fig. 7 shows the effect of using both directors and reflectors but with neither correctly tuned. Fig. 8 shows the same set-up with the threereflector and two-reflector wires more correctly tuned. The intensity was increased so much that the readings were made around a circle further away. The beam is much sharper as compared to Fig. 5.

Fig. 9 shows the same two director wires but with only one reflector wire. More leakage takes place out at the sides and the beam is not as sharp.

Experiments were made with one director wire for best length and spacing on both the transmitting and receiving aerial. Best results were obtained when the wire was a certain length and spaced about $\frac{3}{6}$ of a wavelength in front of the antenna. The microammeter reading was approximately doubled when a director wire was added. As many as five director wires were tried with an increase of rectified received current corresponding nearly to the square of the number of director wires. The beam also became sharper. From these measurements the optimum spacing for a director wire was $\frac{3}{5}$, $\frac{6}{5}$, $\frac{9}{5}$, $\frac{12}{5}$ wavelength, etc. That is, one every $\frac{3}{5}$ wavelength for as many as were used in front of the transmitting or receiving antenna. The best director length worked out to be, 435 times wavelength in cm. equals length in cm. This corresponds to 1.425 times wavelength in meters equals length in feet, which is seen to be smaller than the 1.56 value for the antenna itself.

Similar tests with reflector wires gave the best length as .485 times wavelength in cm. equals length in cm., or 1.60 times wavelength in meters equals length in feet. Slightly greater lengths gave nearly the same results, but shorter lengths caused a rather rapid drop in received current.

In proportion, the reflector wire is longer than the antenna and the director wire is shorter. This is because a reflector wire is a quarter-wave from the antenna, when directly back of it, while the director wire is $\frac{3}{8}$ -wavelength away. When the director wire was moved up to a quarter or an eighth wave from the antenna, its length had to be increased for best results. Tying the reflector or director wires along a stick for rigid support made the optimum lengths drop down 4 or 5 cm. and

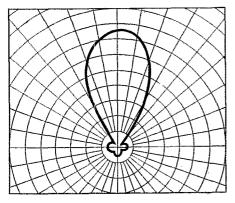


FIG. 8 — THE PATTERN IS IMPROVED WHEN THE THREE REFLECTORS AND TWO DIRECTORS ARE MORE CORRECTLY TUNED

the radiation dropped off also. Insulating spacers such as stand-off insulators are highly desirable.

These figures of .485 for reflectors and .435 for directors were used to check some experimental results obtained on 4.41 meters in Japan, and checked nicely. Next a 56.5-megacycle antenna system was built, using a single reflector wire spaced a quarter-wave in back of the antenna and a single director wire spaced nearly $\frac{3}{6}$ -wave in front. A frequency of 56.5 mc. corresponds to 532 cm. wavelength, so the reflector length worked out to be .485 x 532 equals 258 cm., or 102 inches. Likewise, the antenna length was .475 times 532 equals 252 cm., or 90 $\frac{1}{2}$ inches. The reflector was spaced $\frac{1}{4}$ -wavelength in the rear, which is

$$\frac{532}{4} = 132\frac{1}{2}$$
 cm.

or 52 inches. The director wire was spaced nearly $\frac{3}{6}$ -wavelength to the front, approximately 200

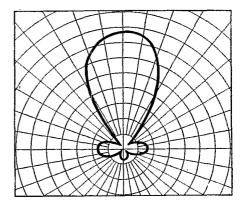


FIG.9—WITH TWO DIRECTORS AND ONLY THE BACK REFLECTOR THERE IS MORE LEAKAGE TO THE SIDES

cm. or 79 inches. The antenna was fed with a single wire connected 14 inches from its center and coupled to the 56-mc. oscillator in the same fashion as the usual single-wire r.f. feeder is used. The resulting signal seems to be quite satisfactory over the whole San Francisco Bay area except in one locality where several small ranges of hills intervene. Possibly a director chain could be placed over the top of each hill to re-direct the radiated waves down into the valleys. Some such idea may be necessary to put ultra-high frequency television signals into dead spots such as valleys in suburban districts.

A few tests were made on 56-mc., using a 500 cycle plate supply with the transmitter coupled to various antennas. The receiving set consisted of a half-wave antenna, that could be swung horizontal or vertical to check polarization, a tube detector and one stage of audio amplification. The transmitter was left running while the writer walked around the nearby hillsides. The directional effects checked when using directional systems, the latter putting out much stronger signals than the half-wave vertical or horizontal antennas, or the 40-meter Hertz worked on one of its harmonics.

The following results were obtained when using a vertical half-wave transmitting antenna:

First, the received wave was vertically polarized until some small hill intervened, at which (Continued on page 26)



STRAYS



An Apartment-House Station on Wheels

That ever-present problem of the ham living in a small apartment — space for the set — has been solved by George R. Underwood, W9GFK. He has his whole outfit built in one box — with the box mounted on the "chassis" of a small steel rubber-tired coaster wagon. When not in use the station is parked in a closet.

When W9GFK wants to go on the air the set is hauled out of its garage into the kitchen, the



power plug is inserted in a wall socket, antenna feeders connected, and all is in readiness. The photograph shows the set in position and ready to be operated.

The transmitter is crystal controlled, using a pair of 10's with 750 on the plates in the last stage, which operates on the 7-mc. band. The receiver is completely a.c. operated, having the usual tuned r.f., and ending up in a 47 which operates the loudspeaker on top of the station. The key sits on a small platform just to the right of the receiver.

It seems to us that this is just about the ideal way to have a station when there isn't any space for a regular operating table and all the other gadgets.

W1BVS has called our attention to a few minor errors in the dimensions given in the draw-

ing of the "Sure-Fire Condenser Microphone" described in November QST. The two dimensions $1\frac{5}{16}$ " $-1\frac{5}{16}$ " on the alternate mike head drawing should be inside, not outside. This should be obvious because the outside diameter of the head is three inches. In the drawing of the diaphragm tension ring the lip should be $\frac{3}{52}$ " instead of $\frac{1}{16}$.

Since the article was written it has been found ' advisable to do away with the back-plate tension spring and put a small set screw through the side of the mike head to lock the back plate in place. W1BVS also suggests using a shielded lead from the head to the first amplifier. The use of such a lead makes it possible to carry the mike anywhere around the transmitter while making adjustments to the r.f. end without the slightest sign of feedback or howling.

A Chance for Ten-Meter Records

Starting March 15th, Baron P. D. Hoyningen-Huene, of Tientsin, China, will be listening for 28-megacycle signals for the first fifteen minutes of every second hour from 0200 to 1400 G.M.T., continuing daily until April 15th. Three special directional antennas will be used, pointing south, east and west respectively. Each fifteen minutes of listening will be divided into three five-minute periods as follows: First five minutes, on the antenna pointing east from Tientsin: second five minutes, on the antenna pointing west; last five minutes on antenna pointing south. The receiver is a single-signal superhet. Baron Huene requests that the transmissions be made in the following form: "QST QST QST AC2BHH AC2BHH AC2BHH de XXXX XXXX XXXX," repeated three times and followed by a one-minute dash.

Here's a good opportunity to cover some real DX on the ten-meter band. All stations heard will get QSL cards from AC2BHH. Remember that 0200 G.M.T. is 9 p.m., E.S.T., 8 p.m., C.S.T., etc., and this means that the tests actually start on the evening of March 14th for U. S. amateurs. If you live in the eastern time zone, transmit from 9:00 to 9:15 p.m., 11:00 to 11:15 p.m., and so on up to 9:15 a.m. of the following day.

We missed a name in the list under our photo of the amateur group at the Madrid conference, page 15 of our last issue. Top row, fourth from left, is Sr. D. José Mercé Luque, EAR219. Sorry, OM.

A Versatile Temperature-Controlled Master Oscillator Unit

By T. H. Kemp, W2AJA-W2BCN*

OPERATION of modern amateur transmitters requires that they can be adjusted accurately to a certain given frequency, that this frequency shall be held to a minimum drift or change under operating conditions, and that the emitted signal shall be clear and sharp. The unit to be described is designed to meet these fundamental requirements and in addition it has been found possible to incorporate the desirable features listed below:

1. Plug-in crystal control with output either at the fundamental frequency of the crystal or at its second harmonic.

2. Relatively high output as a stable self-controlled oscillator on any band to excite directly a Type '10 tube feeding the antenna.

3. Vernier control under all conditions.

4. Elimination of a doubler stage for transmission on the higher frequencies by doubling in the plate tank of the oscillator itself.

5. Simplified thermostatic temperature control without heat insulation, by thermostatic operation based on temperature gradient in heat radiation.

The circuit of the unit and values of resistance, inductance and capacitance used are shown in Fig. 1. A pentode is used as oscillator tube because it permits greater output for a given mechanical and thermal stress on the crystal and because its plate circuit can be operated high in harmonic content to permit effective doubling. The fundamental circuit, with the possible addition of the

second harmonic tank circuit, is similar to those which have been covered in detail in recent issues of QST. A grid leak resistance of 9000 ohms is used because this value gives sufficient negative bias to bring out the harmonics in the plate tank circuit and at the same time permits the generation of sufficient power when the unit is used as a selfcontrolled oscillator. However, this value is not critical. An accelerator grid resistance of 30,000 ohms, made up of 2-watt carbon type units, maintains about 125 volts on the accelerator grid with 400 volts on the plate. In a compact unit of this character it is desirable that the r.f. chokes be of some small type having individual shield cans over their windings.

In locating the condenser, inductance and resistance units it was found that in such a compact oscillator it was expedient to group all

electrically related units into close mechanical relationship. The accelerator-grid resistors are held firmly in place underneath the condenser bypassing them to ground; the filament center-tap resistance and by-pass condensers are securely bolted together and this assembly is fastened to the sub-base close to the filament terminals of the socket. All tuning inductances and the crystal have been mounted on G.R. plugs and jacks, discriminately located so as to provide the desired circuit flexibility discussed later.

CONSTRUCTIONAL DETAILS

The complete oscillator may be basically divided into four major portions, viz:

1. The aluminum shield case.


2. The oscillator sub-panel containing tube socket, crystal holder, fundamental-frequency tank circuit, miscellaneous condensers, resistors, etc.

3. The second-harmonic tank circuit with its high-

and low-C variable condensers, and plug and jack arrangement.

4. The temperature-control unit.

The aluminum shield case is made up of 3/32''aluminum and its overall dimensions are $5 \ge 6 \ge 9$ inches. The individual pieces are held firmly together by heavy corner pieces tapped for 6/32machine screws. No slotted corner pieces or



^{*73} Lyall Road, Allwood, N. J.

sliding joints are used, but each metal panel is held to the corner piece by means of four machine screws. This type of construction makes the unit extremely rigid and, in addition, gives ready access to the interior.

The sub-panel, on which is all of the apparatus except the second-harmonic tank circuit, is assembled on a 3/16-inch bakelite plate whose dimensions are 5 x 6 inches. A sub-panel tube

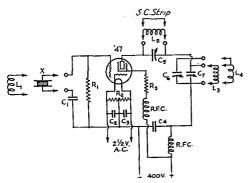



FIG. 1 - THE VERSATILE OSCILLATOR CIRCUIT L1-27 turns on 1-inch tube for 7000-kc. self-controlled

- operation. 50 turns on 1-inch tube for 3500-kc. self-controlled
- 50 turns on 1-inch twoe for 3300-kc. scy-controlled operation.
 L2 29 turns on 1%-inch tube for 3500-kc. crystal-controlled operation.
 43 turns on 1%-inch tube for 1750-kc. crystal-controlled operation.
 L4 10 turns on 1%-inch tube for 2nd harmonic of 3500-kc. crystal.
 1% turns on 1%-inch tube for 2nd harmonic of 45 turns on 1%-inch tube for 2nd harmonic of 45 turns on 1%-inch tube for 2nd harmonic of 45 turns on 1%-inch tube for 2nd harmonic of 45 turns on 1%-inch tube for 2nd harmonic of 45 turns on 1%-inch tube for 2nd harmonic of 45 turns on 1%-inch tube for 2nd harmonic of 45 turns on 1%-inch tube for 2nd harmonic of 45 turns on 1%-inch tube for 2nd harmonic of 45 turns on 1%-inch tube for 2nd harmonic of 45 turns on 1%-inch tube for 2nd harmonic of 45 turns on 1%-inch tube for 2nd harmonic of 45 turns on 1%-inch tube for 2nd harmonic of 45 turns on 1%-inch tube for 2nd harmonic of 45 turns on 1%-inch tube for 2nd harmonic of 45 turns on 1%-inch tube for 2nd harmonic of 45 turns on 1%-inch tube for 2nd harmonic of 45 turns on 1%-inch tube for 2nd harmonic of 45 turns on 1%-inch tube for 2nd harmonic 5 turns on 1% tur
- - 15 turns on 15 inch tube for 2nd harmonic of 1750-kc. crystal.
- Li 5 turns on 1% inch tube for 7000-kc. self-controlled operation 9 turns on 15%-inch tube for 3500-kc. self-controlled
- operation. C1.
- 0.006-µfd. mica fixed condenser. C3 0.01-µfd. mica fixed condenser. 0.002-µfd. mica fixed condenser. 25-µµfd. midget variable. C2, C3-
- \mathbf{C}
- 500-µµfd. maget variable. 500-µµfd. receiving type variable. 25-µµfd. midget variable. 9000 ohms. \mathbf{C}
- R
- 100 ohms, center-tapped. 30,000 ohms (three 10,000-ohm 2-watt resistors in series). Crystal in plug-in holder.

socket is mounted on the left side near the front with the filament center-tap resistors and condensers directly in back of it. The fundamental plate tank inductance is located in the rear of this filament circuit group, and is connected by means of G.R. plugs and jacks. On the left side at the rear of the sub-panel the three 10,000-ohm accelerator grid carbon resistors are held in place by means of their by-pass condenser. On the right side of the sub-panel in the front is located the crystal holder (on top of the panel) with the grid resistor directly underneath. In the rear of this group the fundamental plate tank tuning condenser is placed. The shaft of this condenser extends through the sub-panel and is further extended by means of an insulating shaft so that it will project through the top of the shield can permitting adjustment of the fundamental crystal tank circuit from the top of the unit. Filament and plate connections are brought out to a strip of four binding posts mounted perpendicular to the sub-panel beside the tube socket so that the binding posts will project through the shield case. This arrangement can be seen in the photographs of the bottom and side.

The second harmonic tank circuit consists of a 500- $\mu\mu$ fd. condenser, a 7-plate midget vernier condenser, a sub-panel with the requisite G.R. plugs and jacks to mount the inductance, and a fixed by-pass condenser. All of these integral parts are mounted on the aluminum panel forming the front of the shield case using insulating grommets around all through bolts. The 500- $\mu\mu$ fd. variable condenser is mounted by means of angle brackets so that its shaft will project through the side of the shield case. The vernier condenser, for adjustment of the second harmonic circuit when using crystal control and for




ARRANGED FOR CRYSTAL CONTROL, WITH TWO SIDES AND THE TOP OF THE CASE RE-MOVED TO SHOW THE INTERIOR. IN PLACE ARE THE FUNDAMENTAL TANK CIRCUIT AND CRYSTAL HOLDER

closer frequency location when operating as a self-excited oscillator, is mounted with its shaft projecting through the front of the shield case and further extended so that it will project through the front of the apparatus panel of the assembled transmitter. The inductance subpanel is located beside the large tank condenser over the vernier condenser; on it are three G.R. jacks so arranged that when the coils for selfexcitation are used the large tank capacitance is connected in the circuit, providing high inertial stability; whereas when the inductance for picking off the second harmonic of a crystal is inserted only the vernier midget condenser is in the circuit, thus effecting maximum excitation to the grid of the next amplifier. The lead from the "high" side of this tank circuit is taken through the center of a stand-off insulator bolted to the side of the shield case opposite to where the large tank condenser shaft comes through.

TEMPERATURE CONTROL

The effect of temperature on frequency is something to be increasingly reckoned with as we make greater efforts to put a transmitter on a certain frequency and have it stay there. Curves plotted from the results of studies along these lines indicated that some form of temperature control would be entirely worth while both for a crystal-controlled oscillator and for a selfcontrolled arrangement. But a crystal oven in which temperature is controlled with the aid of a heat insulator is a rather expensive and cumbersome device. However, further investigation of the thermal requirements to be satisfied in order to effect a condition of very low frequency drift from temperature change indicated another possibility.

If a source of heat is placed within a metallic case and no heat insulation is provided around the metal container, then the metal surfaces will radiate heat and a straight-line, constantly descending, temperature gradient will exist from the source of heat to the outside surface of the container. Provided this source of heat radiates constantly the same amount of energy, the temperature gradient throughout the box will shift with the external temperature as a result of increased or decreased heat radiation from the surfaces and consequently the temperature of any given point within the case will be a function of the external temperature. Now, if a thermostat of some character is inserted between the source of heat and one of the radiating surfaces, it will operate at its own temperature and hence the shift of the temperature gradient passes through a certain value, determined by adjustment of the thermal contacts. If the makeand-break contacts of this thermostat are made to control the source of heat, the temperature



WHEN USED FOR SELF-CONTROLLED OPERA-TION THE GRID COIL AND HIGH-C PLATE TANK INDUCTANCE ARE PLUGGED IN

of the thermostat will tend to remain constant and hence a certain point on the temperature gradient will become fixed. Since the angle of the inclination of the temperature gradient tends to remain constant over the range of temperatures to be encountered, the temperature of all points in the case from the source of controlled heat to the radiating surface tends to remain at some constant value governed by the setting of the thermostat. If we assume further that all surfaces of the shield case have equal radiating ability per unit of surface, then it can be seen that the

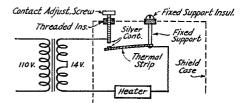



FIG. 2 — THE TEMPERATURE CONTROL CIRCUIT The transformer has a 110-volt primary and two 7.5volt secondaries connected in series to give 14 volts. The heater consists of three banks of 1.5-vout 3-volt lamps, each bank having five lamps in series and the three banks being connected in parallel. The lamps used are Graybar Type 2F. Alternatively, ordinary dial lamps could be used. The construction of the thermostat is described in the text. Its bi-metal strip material can be obtained from the Radio Control Co., 76 Rodney St., Glen Rock, N. J.

temperature gradient is fixed from the source of heat to each surface of the case and it follows that everything within the case has its temperature fixed by the thermostat, once the entire mass has reached its ambient temperature. Of course, objects within the case at different distances from the heat source will assume different temperatures, but this is immaterial for our purposes so long as the temperature they do assume is unchanging.

To utilize this effect, a bank of fifteen 1.5-watt lamps is suspended from the cover by means of small-sized stand-off insulators, thus separating it about one and one-half inches from the aluminum cover plate. The thermostat control consists of a 4-inch strip of duplex or bimetal with 20-watt silver contacts at its free end. The fixed end is firmly supported from the cover by a brass spacer $\frac{1}{4}$ -inch in diameter and $\frac{1}{2}$ -inch high. The variable silver contact is mounted on a threaded brass rod passing through a tapped bakelite insulating plate bolted to the cover. The thermostat contacts are shunted by a $0.1-\mu$ fd. condenser to prevent visible sparking and a click in the receiver when the contact is made or broken. The heater and thermostat circuit is insulated from the cover in order to eliminate any possible effect it might have on the oscillator. It was found that a heater unit of 22.5 watts was sufficient to bring the whole oscillator unit to its normal operating temperature within 20 minutes with a room temperature of 65 degrees.

The operating temperature can be varied by moving the variable contact closer to or further away from the free end of the bimetal strip and should be about 20 degrees higher than the



BOTTOM VIEW WITH THE BASE OF THE CASE REMOVED, SHOWING WIRING AND ARRANGE-MENT OF PARTS

maximum room temperature to be encountered to allow for the heating effect of the tube and resistors. Thus in our case it was set at 125 degrees.

OPERATION AND PERFORMANCE

When operating as a self-excited oscillator the 3500-kc. tank coil is removed and a short circuiting strip substituted. The crystal holder is replaced by a grid choke and the high-L coil used to pick up the second harmonic of the crystal is replaced by a five-turn coil made of heavy wire having three plugs, two of which are strapped together within the coil. The function of this third plug is to connect the 500- $\mu\mu$ fd. condenser across the coil to give a Hi-C circuit. With the coil constants given in the diagram, this circuit will oscillate smoothly over a range of approximately 6000 to 15,000 kc. by tuning the 500- $\mu\mu$ fd. condenser only. The 7-plate vernier in parallel with the large condenser will then spread the 7000-kc. band over approximately 90 percent of its 100-division scale. This same arrangement can be made to spread any of the amateur bands over the entire scale of the vernier condenser by properly adjusting the number of turns on the plate-tank coil.

If the output of this self-controlled oscillator is fed into a Type '10 tube in a conventional amplifier circuit with 500 volts on the plate of the amplifier, antenna power of approximately 20 watts can be obtained. The coupling condenser between the oscillator and the amplifier grid should not exceed 100 $\mu\mu$ fd.


The circuit, functioning as a self-controlled oscillator, is adjusted by leaving the vernier set at midscale and varying the large tank condenser until the center of the band is passed as indicated by a monitor. Then adjustment of the vernier

either way will permit the location of the frequency accurately in any desired part of the band.

For crystal operation the short-circuiting strip is removed from the plate tank circuit and a coil which will resonate to the crystal's fundamental frequency (in the 3500-kc. band in our case) is plugged in. The crystal holder replaces the grid choke and the 3-jack low-L coil is removed and a 2-jack Hi-L coil is substituted in the secondharmonic tank circuit as shown. Now the cover of the shield case is bolted in place and the temperature-control device connected. The filament and plate voltages are applied and the tank circuit resonating at the crystal's fundamental frequency is tuned by means of the shaft projecting through the top of the case. Resonance is indicated, of course, by a dip in the external plate milliammeter. When this has been obtained the second harmonic tank circuit is tuned until a slight rise in plate current is indicated on the milliammeter. The point at which resonance occurs in the second-harmonic tank circuit can also be detected by means of a light bulb or thermogalvanometer in a coupled circuit or by listening on a monitor set at the second harmonic. When a monitor is used it will usually pick up the crystal's second harmonic whether or not the second harmonic tank circuit is at resonance. However, when the tank circuit passes through resonance it will be indicated on the monitor by increased volume.

When using this unit as a crystal oscillator to excite a Type '10 tube, a power of 9 watts in the antenna should be obtained. However, when using the unit as a crystal oscillator most satisfactory overall operation is obtained by feeding the output of the oscillator into a Type '10 tube (functioning either as a straight amplifier or as a doubler), from the '10 to a '65 and thence to a Type '52. In this way operation can be had on the 80-, 40- or 20-meter bands from an 80-meter band crystal; or on the 160-, 80-, 40- and 20-meter

(Continued on page 32)



THE TEMPERATURE-CONTROL ASSEMBLY IS MOUNTED ON THE UNDER SIDE OF THE COVER. THE HEATER, CONSISTING OF THREE BANKS OF LAMPS, AND THE BI-METAL THERMAL STRIP (RUNNING UNDER THEM) FIX THE POINT OF OPERATION ON THE TEMPERA TURE GRADIENT AS EXPLAINED IN THE TEXT

Ten More Tubes

L OOKS as though we were a little over-optimistic in hoping that there would be a breathing spell in the release of new-tube types (a hope expressed, it may be remembered, when the tube tabulation was published in September QST). The new-tube business is still going strong, as evidenced by the fact that ten — at least — new numbers have been announced in the interim. And what numbers some of them were! No more simple two- or three-digit combinations; henceforth a new tube is likely to have a cabalistic designation from which can be gleaned some inkling of the kind of tube it is. More about this later, however.

Releases on some of the types to be described in the following paragraphs are just hot off the press, but a few of them have been out for three or four months. Let's clean up these old ones first. They are the Types 19, 48, 59 and 79. Only one or two of them are likely to have general interest for amateurs.

The Type 19

֮

The Type 19 is a two-volt battery tube designed for Class B operation. Really two tubes in one, it is a complete Class B amplifier, but is not one of those tubes that can be used as everything from a triode to a pentode. When properly excited it will deliver approximately two watts of audio power with a plate voltage of 135. The bulb is the same as is used for the 37 and 56. The tube has a 6-pin base. The grid bias used with the tube may be between zero and 6 volts, depending upon the output power required and the plate battery drain considered desirable.

The ratings and operating conditions of the 19 are as follows:

Filament voltage	2.0 d.c.		
Filament current	0.26 amp.		
Plate voltage	135	135	135 volts
Grid voltage	Ũ	-3	-6 "
Plate current (no sig-			
nal)	10	4	1 ma.
Plate current *	27	25	22 "
Load resistance (plate			
to plate)	10,000	10,000	10,000 ohms
Power output	2.1	1.9	1.6 watts
Input power required			
(on grids)	170	130	95 mw.

This tube should work nicely as the modulator in portable 5-meter 'phone transmitters, in addition to its obvious use as an audio power tube in battery receivers. For the latter application, the tube will deliver about 1.25 watts when excited by a single Type 30 tube used as an audio amplifier after the detector. For the higher powers shown in the table above, an additional audio stage will be necessary. The data on the 19 is from Sylvania.

* Signal 50 volts grid to grid.

The 48

The 48 is a power amplifier for the 110-volt d.c. broadcast receiver. A four-element tube, it has the general characteristics of a pentode without actually having a suppressor grid. A special ribbed plate construction minimizes secondary emission. The tube has an indirectly-heated cathode, the filament operating at the rather high potential of 30 volts.

Following are the ratings and operating conditions:

Heater voltage	30.0 volts d.c.
Heater current	0.4 amp.
Plate voltage 95	125 max, volts
Screen voltage 95	100 " "
Grid voltage20	-22,5 "
Load resistance. 2000	2000 ohms
Amp. factor 28	28
Plate resistance 10,000	10,000 ohms
Mutual conduct-	
ance 2800	$2800 \ \mu mhos$
Plate current 47	50 ma.
Screen current 9	9 ma.
Power output (to-	
tal distortion	
9%) 1.6	2.5 watts

The 48 has the large dome-top bulb and a 6pin base. It is a standard item with all manufacturers.

The 59

Here is the first tube to have one of those longheralded seven-pin bases. The 59 is a triple-grid power amplifier — with an indirectly heated cathode. It can be used as a Class A triode or pentode amplifier, or as a Class B amplifier by making the now-customary switches in the grid connections. Heater voltage is 2.5, a.c. or d.c., and the heater current is 2 amps.

For use as a Class A triode, the innermost grid (No. 1) becomes the usual control grid and Nos. 2 and 3 are tied to the plate. With these connections we get the following operating conditions:

Plate voltage	250 max. volts
Grid voltage	
Amp. factor	6
Plate resistance	2400 ohm s
Mutual conductance	$2600 \ \mu mhos$
Plate current	26 ma.
Load resistance	5000 ohms
Undistorted power output	1.25 watts

By using No. 1 grid as the control grid, No. 2 grid as a screen and connecting No. 3 to the cathode the 59 becomes a pentode with the following ratings:

Plate voltage	250 max. volts
Screen voltage	250 "'''
Grid voltage	18 "
Amp. factor	100
Plate resistance	40,000 ohm s
Mutual conductance	$2500 \ \mu mhos$
Plate current	35 ma.

Screen current	9 ma.	
Load resistance	6000 ohms	
Power output (total distortion 7%)	3 watts	

The following operating conditions obtain when the 59 is used for Class B work, in which Grid No. 3 is tied to the plate and Nos. 1 and 2 are connected together:

Plate voltage	300	400 volts
Grid voltage	0	0"
Static plate current (per tube)	10	13 ma.
Dynamic peak plate current (per tube)	200	200 ma.
Load resistance (plate to plate)	4600	6000 ohms
Power output (2 tubes)	15	20 watts

The 59 can dissipate continuously 10 watts on the plate and 1.5 watts on the Nos. 1 and 2 grids.

From the above it is apparent that as a Class A triode the 59 is about the equivalent of a 45; as a pentode it is similar to a 47, and as a Class B amplifier is approximately the same as a 46. It can likewise be put to the r.f. uses which those tubes perform in low-power transmitters. The indirectly heated cathode is advantageous because no filament by-pass condensers are needed and because a single filament transformer can serve for all the tubes in the transmitter, while at the same time each tube has an independent cathode. This is fine if center-tap keying is to be used on one of these tubes in an amplifier stage.

The 79

This tube is another "twin" Class B amplifier — two high- μ triodes in one envelope. It belongs to the 6.3-volt series of tubes, has a small dometop bulb, a six-pin base, and sports a grid cap on top. Power output of about five watts at 180 volts which isn't bad for the modulator in a small 'phone set. Typical operation is as follows:

Heater voltage	6.3 volts
Heater current	0.6 amp.
Plate voltage	180 volts max.
Grid voltage	0 volts
Static plate current	7.5 ma.
Dynamic peak plate current (per plate)	90 ma. max.
Load resistance (plate to plate)	7000 ohms
Power output (with average grid power	
380 mw.)	5.5 watts

The 79 is capable of dissipating 7 watts continuously on its two plates.

The ER-1

The four tube types just described are, as we pointed out at the beginning, not exactly new journalistically speaking because they have been purchasable for the past three or four months, although no doubt a large number of amateurs have never heard of them. The group we are coming to now is unique because none of the tubes in it are multi-purpose affairs but are either bigger and better versions of some of the old straightforward types or else are miniature rectifiers. Number one of this bunch is the ER-1, made by Eveready-Raytheon. The ER-1 is a half-wave high-vacuum rectifier. It has an indirectly-heated 6.3-volt cathode, and is intended to be used in series-operated a.c. receivers ("transformerless") or in automobile "B" substitutes, replacing the gaseous rectifiers in the latter. It has a small dome-top bulb and a 4-pin base. In looking at this (and other tubes of this miniature rectifier series) one can't help but be impressed by the unbelievably small separation between plate and cathode, yet all these tubes are rated to handle 250 volts r.m.s. on the plate. The voltage drop in the tubes is low in comparison with other high-vacuum rectifiers, probably as a result of the construction.

The ER-1 has the following ratings:

Heater voltage	6.3 volts
Heater current	0.3 amp.
A.C. plate voltage	250 volts r.m.s. max.
D.C. output current	50 ma. max.
Peak current	250 ma. max.
Heater-cathode bias	300 volts max.

This last refers to the maximum allowable difference of potential between the cathode and heater. In rectifier circuits for which this tube is intended the source of heater potential usually will be grounded, while the cathode will, as in other rectifier circuits, usually be at the plate potential above ground.

The 84 (6Z4)

. The 84 (or 6Z4 under the new system of notation) is a full-wave companion to the ER-1. It is also being made by Eveready-Raytheon. It is designed for use in "B" eliminators made for automobile receivers, has an indirectly-heated cathode, and its ratings are approximately the same as the ER-1. They follow:

Heater voltage	6.3 volts
Heater current	0.3 amp.
A.C. plate voltage (per plate)	225 volts r.m.s.
D.C. output current	50 ma. max.
Peak plate current (per plate)	125 ma. max.
Heater-cathode bias	300 volts max.

The 84 has the small dome-top bulb and a 5-pin base. And now a word about the new system of tube designation. Each designation consists of a numeral, a letter and a second numeral, as in the alternative designation given above for the 84. The first numeral refers to the filament voltage (i.e., the number 6 means that the tube has a 6.3-volt filament), the letter identifies the particular tube, and the last figure gives the number of elements in the tube. Tubes carrying the letter "Z" are rectifiers, while those having "A," "B," etc., are radio and audio amplifiers, detectors, etc. Thus, the "6Z4" can be identified roughly as a rectifier with a 6.3-volt filament and having four elements — in this case the heater, cathode and two plates — if one has the key to the cipher. It looks as though the new system should be useful even though it does not tell exactly what the tube is — and it *does* have some logic to it. The old system certainly didn't.

The 25Z5

Knowing the idea behind it, we immediately call this one a rectifier with 5 elements and a 25-volt filament. But why five elements in a rectifier tube? It's quite simple, after all: the 25Z5 has a heater, two cathodes and two plates; in other words, two entirely separate half-wave rectifier tubes with a single source of cathode heating.

The two separate cathodes make it possible to use the 25Z5 as a voltage doubler in a.c. receivers not equipped with transformers. Voltage doubling circuits (which, incidentally, are shown in The Radio Amateur's Handbook) will give a higher d.c. output voltage than could be expected from the source with ordinary rectifier circuits, but the regulation is generally poorer. The 25Z5 can be hooked up to the 110-volt line without any transformer but simply a series resistor for the heater and will deliver d.c. output voltages of the order of 180 at 100 milliamperes if the filter condensers are big enough. The tube also can be used as a half-wave rectifier in "universal transformerless" sets working from the 110-volt line, either a.c. or d.c. Seems superfluous to "rectify" the current from a 110-volt d.c. line, but that makes the receiver "universal." When used in this way the drop through the tube is extremely small — a matter of about 6 volts with a current of 100 milliamperes, better even than a mercuryvapor tube could do.

The ratings on the 25Z5 are as follows:

Heater voltage	25 volts
Heater current	0.3 amp.
A.C. plate voltage	125 max. per plate
D.C. output current	100 ma. max.
Peak current (per plate)	250 ma. max.

The information on this tube comes from Eveready-Raytheon and RCA Radiotron-Cunningham.

The 25Z5 has a small dome-top bulb and a 6pin base.

The 2A5

The 2A5 is a power pentode, indirectly-heated cathode, 2.5-volt heater. Its general performance is so nearly like that of the 59 when the latter is used as a pentode that we can't help but wonder just why it was thought necessary to bring out a separate type for pentode use only. Here are its tentative ratings and characteristics:

Heater voltage	2.5 volts
Heater current.	1.75 amp.
Plate voltage	250 volts max.
Screen voltage	
Grid voltage	
Plate current	34 ma.
Screen current	
Plate resistance	100,000 ohms approx.
Amplification factor	
Mutual conductance	$2200 \mu mhos$

The 2A5 has a medium-size dome-top bulb and a 6-pin base. The information on the tube came from RCA Radiotron-Cunningham.

The 2A3

The introduction of Class B audio provided the means of obtaining relatively tremendous power outputs to take care of the fortissimo passages of large orchestras and at the same time made it possible to get a decent amount of audio power with an economy of plate input power. From the standpoint of the set manufacturer, however, it has its disadvantages. The exciter stage has to be capable of delivering real power also, which sometimes necessitates an extra audio stage, and the harmonic distortion is not so easily controlled, since an amplifier which has satisfactory distortion at full output may, to the hypercritical, have more-than-permissible distortion at low output.

So we find that the 2A3 tube is a step back toward fundamentals. It is a real he-man Class A triode amplifier. A 2.5-volt tube with three (only three!) elements; filament, grid and plate. This tube is not yet available, but the bulletin on it issued by RCA Radiotron-Cunningham states that a pair of 2A3's in push-pull can deliver 15 watts of audio power. Instead of a single filament the 2A3 has a large number of coated filaments arranged in series-parallel to give a large cathode area, which results in unusually high mutual conductance and low plate resistance.

The tentative ratings and characteristics of the 2A3 are given below:

6.0		
Filament voltage		2.5 volts
Filament current		2.5 amp.
Interelectrode capacitances:		
Grid to plate		
Grid to filament		9 μμfd.
Plate to filament		4 μμfd.
As a single Class A amplifi	er:	
Plate voltage		250 volts max.
Grid voltage		42 volts
Plate current		
Plate resistance		765 ohms
Amp. factor		4.2
Mutual conductance		
Load resistance.		2500 ohms
U.P.O		3.5 watts
In-push-pull:		
	Fixed Bias	Self-Bias
Plate voltage	300 max.	300 max. volts
Grid voltage	-62	-62 volts
Plate current (per tube)	40	40 ma.
Load resistance (plate to		
plate)	3000	5000 ohm s
Total harmonic distortion	2.5	5%
Power output	15	15 watts

It is apparent that a single 2A3 is the equivalent of two 45's in power output as a straight Class A amplifier. The push-pull ratings are interesting because the operation runs into the variable plate current region. The tubes are slightly overbiased so that large grid swings can be handled without grid current being drawn. The second-harmonic distortion in each tube is quite large in this method of operation, but it is cancelled in the output because the two tubes are in push-pull. Hence the power output obtainable for a given percentage of total distortion is much greater than twice that of a single tube.

The 2A3 may turn out to be a fairly good tube for r.f. as well, although from the published characteristics it would appear to have some disadvantages. The inter-electrode capacitances are rather large, and the plate resistance is so low that loss of bias probably would mean that the tube would draw dangerous plate currents.

The 2A3 has a large dome-top bulb and a 4-pin base.

The 5Z3

With a couple of tubes like the 2A3 going into a receiver, something has to be done about the plate supply. A Type 80 rectifier won't stand the gaff and the mercury tubes introduce filtering difficulties; consequently we find the 5Z3 being brought out. This tube is a high-vacuum full-wave rectifier capable of handling about twice the current that can be passed by an 80. The ratings on the 5Z3 follow:

A.C. voltage per plate	5.0 volts 3.0 amp. 500 volts r.m.s. 1 250 ma. max.	nax.
D.C. output current	250 ma. m	ax.

The 5Z3 is just like the 2A3 in external appearance: large dome-top bulb and 4-pin base.

This completes the list of new tubes announced since the publication of our tube table in September QST. Undoubtedly some of them will find favor for amateur purposes. At any rate we now have an infinite variety of vacuum tubes with all sorts of cathodes and for all sorts of jobs. It seems, however, that the end of the procession is not yet in sight, for rumors are going the rounds that more new tubes are to be released in the immediate future. The "good old days" of three or four types which everybody knew about are gone forever—but the only people who are shedding any tears about it are the ones who refuse to keep up with technical progress.

--- G. G.

Checking the Behavior of Ultra High-Frequency Waves

(Continued from page 17)

point there seemed to be elliptical polarization with the vertical component about three times as strong as the horizontal at the distances used in these tests. Second, going down over a small hill, the antenna usually had to be kept in a vertical position with respect to ground for maximum received signal; in other words, perpendicular to the wavefront. Results similar to the latter were observed when using a horizontally transmitted wave, i.e., the receiving antenna always gave best results when perpendicular to the wave front of a transmitted beam such as plotted in Fig. 2 or 3. With the horizontal half-wave transmitting antenna, the vertical component was as strong as the horizontal down behind small hills but on top or in direct view, the horizontal was much stronger. Very little change of polarization seemed to take place on any type of simple antenna at distances of 10 or 15 wavelengths but beyond that, hills seemed to change the polarization.

Using a 40-meter half-wave horizontal antenna with single-wire feed, just as used in the 7-mc. band with no changes in feeder location, the vertical and horizontal components seemed to vary. Some places one would be louder than the other and further along in the same direction, or at a different angle, the other component would be stronger. There seemed to be several loops or beams from this antenna for both horizontal and vertical waves. The r.f. feeder was apparently radiating a fairly strong vertical component, itself being mostly vertical, because on the axis of the horizontal wire no horizontal component could be detected though a vertical component could be heard nicely. The horizontal loops or beams were much more noticeable than the vertical values of maximum signal.

The results of these tests indicated that either vertical or horizontal antennas could be used for distances of more than a mile or so but with usually better results if both receiving and transmitting antennas were in the same plane. Intervening hills seemed to alter these conditions, especially if the hills were near the transmitter.

Similar results were obtained when listening with a super-regenerative receiver to various 56-mc. 'phone stations. Sometimes a half-wave horizontal antenna would be best, even when the transmitter used a vertical antenna. However, by an average ratio of about 3 to 1, a vertical receiving aerial gave better results regardless of the type of transmitting antenna. The location of the transmitter with respect to hills and large buildings seemed to have an important effect on the degree of vertical or horizontal polarization at the receiving end. Often the combination of a long, high antenna plus a short vertical (halfwave) one gave the best received signal and is the one most used at this station. The directional antennas also work very well for receiving providing the natural resonant period is not at the wrong end of the amateur band - a director wire for the low-frequency end of the five-meter band becomes nearly a reflector at the other end.

One advantage of a vertical antenna is that its radiation is equal in all directions in a horizontal plane whereas the horizontal half-wave antenna has a figure-eight directional characteristic with minimum signal in its line of axis.

On the Top of New England

The Story of an Expedition of Radio Amateurs Coöperating with the "International Polar Year"

By Alexander McKenzie, WIBPI*

A THOUGH this will not be an exceptionally cold winter, scientists all over the world are concerting their efforts in certain polar weather studies. It has become well known that atmospheric processes in the polar regions play a predominant part in weather conditions of the moderate latitudes. Not less important is the part played by polar phenomena in the study of terrestrial magnetism and the aurora. Problems of radio propagation, for instance, can be more profitably studied with further additions to our knowledge of magnetic disturbances. This, in brief, explains the interest of the scientific world in the Second International Polar Year on the Fiftieth Anniversary of the First Polar Year.


Joseph Brooks Dodge, W1UN, manager of the Appalachian Mountain Club chain of huts, residing in Pinkham Notch on the eastern side of Mount Washington, has been for some years an experienced amateur meteorologist. Alwavs interested in the weather of Mount Washington, Joe Dodge decided that this winter was the logical time to find out more about it. Presenting his facts to the N. H. Academy of Science, he gained the support of that body to the extent of \$400. Thus encouraged, he and Robert Scott Monahan, mountaineer and Alaskan explorer, went ahead with the plans which they had been forming for some time.

Salvatore Pagliuca and Albert F. Sise were chosen to complete the staff. Mr. Pagliuca is an electrical engineer by profession who has served as hutmaster in one of Joe's huts. Al Sise is probably best known as W1ASF of Brookline, Mass. Unfortunately, Mr. Sise could not accept the invitation, and his berth was offered the writer, who snapped up the job with alacrity. However, W1ASF has proved invaluable in handling the Boston end of the radio work.

The coöperation of the Blue Hill Observatory of Harvard University has made a scientific study of weather conditions possible. Blue Hill and the U. S. Weather Bureau have both loaned weather instruments, various food companies have contributed, individuals and societies have supported the project with cash, while miscellaneous equipment and wearing apparel has been supplied by interested parties.

The Stage Office, only summit building suitable for our purposes, was very kindly loaned for the * Mount Washington Observatory, P. O. Gorham, N. H. winter by the owner. Also we have access to the Summit House.

In short, here we are reading temperatures (which have gone as low as -26 degrees), cleaning frost from the anemometer on the roof (which then registered a wind velocity of 132 miles per hour), sending up hydrogen-filled balloons to determine upper air currents, cooking, washing,



W1FEX'S SHACK JUST AFTER A TOUCH OF BLIZZARD

One member of the expedition is to be seen chopping ice off the lead-in. His companion is taking readings from the various instruments.

building up and tearing down, hauling coal, repairing the ravages of stormy weather and rather enjoying it all.

But what you are most interested in is the radio end of the work. Because of the nature of our enterprise, which is mutually coöperative with no salaries mentioned, it is possible for us to use W1FEX with a clear conscience and no infringement of amateur regulations.

The primary source of power is a $1\frac{1}{2}$ kw. Kohler lighting plant delivering 110 volts d.c., not to mention a flock of storage batteries and B batteries. The Manhattan Electric Bargain House has loaned a motor generator with output of $220 \cdot 1$ ts, 500 cycles. This output is conveniently stepped up or down with transformers to be rectified by a pair of 866's.

Aside from ultra-high frequency equipment to be described later, there are two rather modest transmitters, one a TNT operated in the 1715-kc. band with a 210, pushed, at present, by 500 volts of B batteries. The other transmitter employs a Type 46 crystal oscillator on 3573 kc. with two 46 tubes in parallel as output amplifiers.

For reception on the lower frequencies the National Company has loaned one of their SW-3 receivers with a complete set of coils. Frequency measurement is attained with a feeling of security from the electron-coupled frequency meter described in the tenth edition of the *Handbook* (courtesy of A.R.R.L.), the meter calibration being checked as often as feasible from standard frequency transmissions. For rougher frequency checking a harmonic monitor has been calibrated.



With the temperature outside probably Absolute Zero and with winds blowing at 130 miles an hour, Joseph Dodge and Alexander McKenzie (be-whiskered) calmly tune up the 56-mc. transmitter.

Antennas were a problem until it was decided to abandon, temporarily, the erection or replacement of any outside wires. Frost forming on antennas to a diameter of 3 inches, coupled with gusty winds not less than 40 miles per hour and not infrequently twice that velocity, were instrumental in eventually getting the antennas too near the ground for any practical use. Accordingly, a single-wire feed radiator was erected in the upper hall of the Summit House and a leadcovered cable brought along the railroad trestle to the Stage Office. It was previously found necessary to erect a receiving doublet in the Summit House in order to cut down noise from the power plant and motor generator. This antenna was transformer-coupled to the leadcovered pair lead-in and one side was grounded to the sheath at the receiver. Our ground, incidentally, is the cog railroad which runs up the western slope of the mountain.

For broadcast reception, the American Bosch Company has furnished us a specially wired allwave set which pulls in almost anything you want on about any frequency. This set serves as an emergency amateur receiver.

When not washing dishes, cooking, or doing the thousand and one tasks which develop in living so close to nature, most of the time spent on radio has been diverted to 56 megacycles.

General Radio has succeeded in disguising the earlier Ross Hull five-meter transmitting and receiving set so that they look too commercial to be true in an amateur station. (In fact, it is only recently that we have ceased to dust them daily.) One of their primary uses has been for communication with W1UN at Pinkham Notch, our base of supplies and meteorological comparison station. Thrice daily we exchange weather reports which are sent via 80 meters to W1ASF in Boston, who distributes them. Our mail is read to us and information sent down. Despite line telephone connection here, 56 mc. is our only link with Joe Dodge, who has no telephone service. Since there is no optical path between this particular point of the summit and Pinkham Notch, it seems rather lucky that communication is so easily effected. Power is low, type 201-A tubes being used as oscillators with 200 volts of B battery on the plates. Experiments show that an outside antenna about 10 feet higher than the one in the attic normally used brings about a tremendous increase in signal strength to W1UN.

Daily skeds are now being kept with W1FGA in Exeter, N. H., which is 91 miles distant and also out of the optical path. This station is operated by Mr. Henry Shaw, chairman of the board of the General Radio Company, to whom the Observatory is indebted for relatively huge quantities of General Radio apparatus, crystals, a frequency meter of the absorption type and great personal interest. Although reception from W1FGA is perfect, using a vertical doublet of about 61/2 feet in overall length, coupled, through a twisted pair lead and a single turn of wire to one of the receiver coils, W1FEX is not putting a satisfactory signal back. When this story goes down the mountain, a pair of Type 71-A tubes will be packed back up for use in the 56-mc. transmitter. The W1FEX signals have been heard very well on Stratham Hill near Exeter, and visible from Mount Washington.

On two occasions, W1ASF, in the guise of portable W1CSP, has contacted W1FEX from Mount Wachusett, Massachusetts, 130 miles distant and in an optical path. As would be expected, even with not more than .1 ampere in the transmitting doublet here, this circuit has proved reliable with loud speaker volume at both ends. At another time, W1DPA climbed Wachusett to work, in the opposite direction, the circuit he had so successfully used last summer. Inasmuch as Wachusett is an excellent location for 56-mc. DX, W1CSP was able to act as relay between W1FEX and W1DPP, W1CID and W1EXI, all in Greater Boston. The big thrill came in the wee small hours when W1FEX dropped voice transmission to send i.c.w. to W1NW in Brookline, via W1EXI in Winchester and W1CSP on Mount Wachusett, a total distance of 180 miles.

It is with hesitation that we offer the following under "calls heard on five meters." They are (Continued on page 32)

A New A.R.R.L. QSL Forwarding Service

District Manager Distribution System, Effective Immediately, Will Permit

Forwarding All Foreign Cards

By A. L. Budlong, Assistant Secretary A.R.R.L.

ELL, gang, we've finally got a system for QSL card distribution that will enable the much-desired forwarding of all foreign QSL cards — listener cards, QSO confirmations, or what have you — and will accomplish it with more dispatch than ever before. Not only do we have the system, but we've been giving it a trial in the second district, and for ten months it has demonstrated its ability to work perfectly. On this basis of proved performance, then, we now announce its extension to other districts.

League members will recall that on page 24 of the March, 1932, QST there was announced a change in the League's QSL forwarding service whereby the handling of "listener" cards was discontinued, and the service confined to cards relating to actual two-way work. We regretted the necessity for that step, but simply had to do it — we were being completely snowed under by floods of cards then and were forced to take steps to lighten the load.

Almost immediately, however, we began searching around for a solution that would enable us to again forward all cards, regardless of their nature. In April we doped out a system that looked as though it had possibilities. Briefly, it involved the appointment of a "District QSL Manager"a volunteer worker - for each of the nine call areas. Here at League Hq. we'd receive and sort all incoming foreign cards by districts, and then ship the sorted batches to the various district managers. These fellows would maintain an alphabetical file of addressed envelopes furnished by the amateurs themselves, and the incoming cards would be sorted and put into their respective envelopes. When an envelope was full it would be mailed out to the amateur concerned, who would immediately send his district QSL manager another stamped envelope to take its place in the file.

The system looked good. The burning question was would it work out in practice? We yearned to find out. We'd been having some correspondence on the general subject of QSL forwarding with Mr. H. A. Schmidt, W2AEN, of Brooklyn, N. Y., a public-spirited ham if there ever was one. He came up to West Hartford for a visit about that time and we immediately "propositioned" him on the idea of giving the system a whirl in the second district, with himself to act as the QSL manager. Very kindly he agreed, and so we got out a letter to all League members in the Hudson Division (which corresponds to the second district) explaining what we were going to try and telling them to send stamped envelopes to W2AEN, if they wanted to receive QSL cards.

That was early last May — just before the Board met for its annual meeting. The system has been working in the second district ever since, has the whole-hearted approval of everybody, and can definitely be regarded as the solution to the problem.

Now, to start off, let's name the new District QSL Managers who have volunteered to get this thing going. Here they are:

- District District QSL Manager
- 1st Jack Keim, W1VP, 287 Warren St., Needham, Mass.
- 2nd H. W. Yahnel, W2SN, Lake Ave., Helmetta, N. J.
 - (Note: Second district amateurs are advised that Mr. Yahnel is replacing Mr. Schmidt for the second district, effective immediately, W2AEN now finding it necessary to relinquish the job.)
- 3rd No appointment yet.*
- 4th Thomas G. Smith, W4ATZ, 815 Telfair St., Augusta, Ga.
- 5th No appointment yet.*
- 6th Charles E. Spitz, W6FZQ, Box 1804, Phoenix, Ariz.
- 7th L. Q. Kelly, W7BPC, 4919 So. Prospect St., Tacoma, Wash.
- 8th F. W. Allen, W8GER, 30 Central Ave., Dayton, Ohio.
- 9th H. C. DeMuth, W9FJB, 1411 Dempster St., Evanston, Ill.

What do you do about it? Simply this: From the list above, pick out the name and address of the QSL manager for your call district. Then mail him *immediately* a single stamped envelope, with 3c postage on it. Send only ONE envelope. Be sure that it bears your name, your address and your call on the outside. The call is important, since envelopes will be filed in alphabetical order by calls. It is suggested that your call be printed in ink *prominently* in the upper left-hand corner of the envelope, where a return address is usually inserted. Your name and address go in

(Continued on page 40)

^{*} Appointments have not yet been made for these two districts; amateurs who wish to volunteer for the work are invited to get in touch with League headquarters immediately. Pending appointment of 3rd and 5th district managers, cards for amateurs in these two districts will continue to be forwarded direct by A.R.R.L. Headquarters.

Straightening Out the Socket Connections

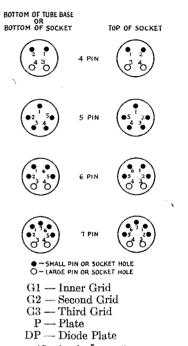
R^{EMEMBERING socket connections for the multitude of tube types available these days requires a memory of more than ordinary capacity. Sometimes the information is furnished in the wrapper that comes with the tube — but who saves the wrappers? The accompanying drawing and table gives the connections for all standard receiving tubes and a few others.}

The left-hand column of the drawing shows how the bottoms of the various tube bases look, with the pins numbered consecutively on each base according to the system adopted by manufacturers. This column also goes for the lugs on the bottom of a sub-panel mounting socket. The right-hand column shows the corresponding numbering looking at the top of the socket. The table indicates the element connected to each pin number and also the cap on top of the tube if it is so equipped.

The letters in the table refer to the following elements:

F	- Fi	lament
---	------	--------

- H --- Heater
- C Cathode
- G --- Control Grid
- SG Screen Grid
- S --- Suppressor Grid



(Continued on page 86)

TUBE			Pin 1	Nume	BER				Товы			Pin	Num	SER			
Туре	1	2	3	4	5	6	7	Сар	TYPE	1	2	3	4	5	6	7	CAP
	$\begin{array}{c} \mathcal{C} & $	₽ ₽ ₽ ₽ ₽ ₽ ₽ ₽ ₽ ₽ ₽ ₽ ₽ ₽ ₽ ₽ ₽ ₽ ₽	ЬНьььнппппппппппппп ыььььцыныьььььь	АПЪЪЪННННЪНПННЪЪЪЪЪНАНЪЧЪЪЪЪЪЪ	Pi C C S CCCCC CCCC 35C3	Gi G G G G G		G G G G G G G G G		$ \begin{array}{c} G & G \\ G \\ D \\ P \\ G \\ S \\ G \\ G \\ G \\ G \\ G \\ G \\ G \\ G$	на 1946-1946-1946-1946-1946-1946-1946-1946-	ынырлыпынырындырырындыны	ыныыыыныныыыыныныыыыыы	$\begin{array}{c} G2\\ C\\ SG\\ SG\\ \end{array}$	DP S G3 C DP G3 G C2	G1	G G G G G G I P P

QST for

30

A Duplex Plate Supply Using Type 83 Tubes

By G. E. M. Bertram and R. S. Quimby*

A POPULAR type of amateur transmitter is that requiring a power supply of 1000 volts. Ordinarily this represents a considerable outlay for transformers and rectifier tubes. As a solution of this problem, a method of using inexpensive 83 tubes has been developed.

The new type 83 mercury-vapor tube lends itself readily to a bridge connected rectifier for obtaining 1000 volts, 250 ma. — a quarterkilowatt of d.c. As these rectifiers are full-wave with two anodes in each tube, only 3 of them are required for bridge connection. Two of these are used half-wave with the plates connected in parallel and the other one is used full-wave for the other side of the bridge. This gives about the

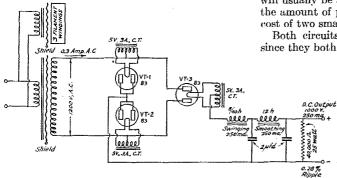


FIG. 1-BRIDGE RECTIFIER USING 83 TUBES

VT-1 and VT-2 operate as half-wave tubes with plates in parallel. VT-3 operates as full-wave tube. This allows double the normal output voltage of the Type 83 tubes. The plate transformer is rated at 350 v.a. The three filament windings are on a separate transformer, total rating 45 v.a. Both transformers are for operation on 115-volt 60-cycle supply.

cheapest combination possible for obtaining this amount of r.a.c. power. The combination will operate a m.o.p.a. transmitter with one 203 or other 50-watt tube in the output, and three lower stages such as an oscillator, buffer and doubler. Of course it can also be used to supply plate power for many other applications, such as the high-power audio amplifier or modulator, with a low-voltage tap for the preceding stages.

The diagram in Fig. 1 shows the connections together with proper constants for a filter which will give a ripple of less than 0.3% in the output. For telegraph operation the second filter section might be omitted, in which case the output ripple will rise to about 6%, which is pretty close to the maximum ripple that should be allowed.

An ingenious development in connection with this rectifier is the use of a center tap, which is shown in Fig. 2. Half voltage can then be drawn from the 83 tubes numbers 1 and 2 as in the ordinary center tapped full-wave rectifier connection. This makes a duplex rectifier circuit with one set of tubes, giving 500 volts from the center tap connection and 1000 volts from the bridge connection simultaneously. A separate filter section is necessary for the low voltage tap, the elements necessary to give a ripple of less than 0.1% being shown. This filter makes use of electrolytic condensers, for economy, and allows small chokes to be employed, but still provides excellent smoothing. A single-section filter could be used here but this practice is not recommended since the supply voltage ripple in the first stages will usually be amplified in the transmitter; and the amount of power drawn is so small that the cost of two small chokes is not objectionable.

Both circuits must have choke input filters since they both draw power from mercury-vapor

> tubes, which require protection against high current peaks. The total current drawn from both circuits should not exceed 250 ma., in order to keep within the tube rating. The inverse peak voltage just meets the tube manufacturers' recommendations. It is advisable when using mercury-vapor tubes close to their maximum allowable inverse-peak-voltage to employ a separate filament transformer.

> This circuit has been set up and tried out thoroughly in the laboratory and the ripple values

given above are the result of actual test. They check closely with computed values along methods discussed in previous articles in this magazine. A special search for tunable hum showed it to be practically absent. It was necessary to make direct capacity coupling between the rectifier and a receiving set to obtain any audible hum from this cause. As bridge rectifiers frequently are more difficult to control in this respect than the more normal center-tapped fullwave type, comparisons were made with a power supply using 2 Type 66 rectifiers and the usual center-tap connection. With the same method of coupling to the receiving set the tunable hum was of approximately the same magnitude. With ordinary antenna arrangements no tunable hum was observed at all. Freedom from this trouble was partly the result of the satisfactory operation of the tubes, partly the control by employing a swinging choke in the output and partly limiting

^{*} Delta Mfg. Co., Cambridge, Mass.

the_radiation of parasitic noises by properly grounded shields between primary and secondary in both transformers. Buffer condensers and r.f. chokes were not found necessary.

A swinging choke is recommended for use in

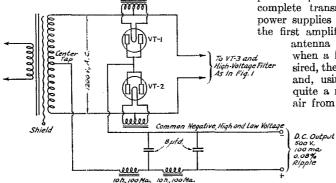


FIG. 2 -- CONNECTION FOR HALF-VOLTAGE TAP

The plate transformer provided with center-tap delivers half voltage to the common negative, the tubes VT-1 and VT-2 operating as two half-wave rectifiers in this circuit.

the high-voltage power supply since the load connected at this point will usually be variable and the regulation is thus materially improved. The actual regulation obtained in laboratory tests was 11.2% from 25 ma. to 275 ma. In the 500-volt circuit chokes of fixed inductance are recommended, since the load on this part of the rectifier will usually be constant. If the load is not constant the first choke also should be of swinging type.

SUMMARY OF OPERATING RESULTS

High-voltage output with circuit shown in Fig. 1:

Voltage, 980 Current, 250 ma. (plus 25 ma. bleeder) Ripple, 0.28%Regulation, 11.2%

Output with circuit shown in Fig. 2:

	1000 Volt Tap	500 Volt Tap
Voltage	1000	500
Current	25 to 150 ma.	100 ma.
Ripple	0.25%	0.08%
Regulation	7%	3%

A Versatile Master-Oscillator

(Continued from page 22)

bands from a 160-meter band crystal, by also using the '65 as a doubler. When 80-meter output is required from an 80-meter crystal, the normal fundamental tank circuit is short-circuited and the 80-meter tank coil is placed in the normal second-harmonic tank circuit, thus operating with only one tank circuit in the crystal oscillator.

This oscillator unit is mounted in the transmitter as shown. It can be noted that this transmitter is made up of three distinct frames, a lower or power frame, the middle or oscillator and first amplifier frame and the upper or highpower amplifier frame. The middle frame is a complete transmitter in itself, containing all power supplies necessary for the oscillator and the first amplifier, together with an auxiliary

antenna coupling coil. In the summer when a light portable transmitter is desired, the middle frame is merely removed and, using the oscillator self-controlled, quite a respectable signal is put on the air from it alone. When the transmitter

is brought back to the main station the middle frame is placed back in combination as shown in the photograph, crystal control substituted as described above; and a high efficiency, high power, versatile transmitter results.

On the Top of New England

(Continued from page 28)

W1VW Fall River, Mass., and W1FFY, who happened to be in Stoneham, Mass., at the time heard. W1FEX in turn has been reported heard directly by W1EXI in Winchester and also on Institution Hill in Newton, Mass.

At the present, a tone is being sent out every evening from W1FEX between 7:45 and 8:15 E.S.T. It is about 600 cycles in pitch and is interrupted about 72 times per minute. The station call is, of course, signed at the middle and end of transmission. Although gasoline is precious and low power desirable, an attempt will be made to use increased power on Saturday and Sunday evenings. The transmitter used will probably have a pair of 852's with 3000 volts, 500 cycles on their plates. If it is found that these i.c.w. signals are getting out well, the possibilities of a higher power 'phone will be explored. Please QSL to Gorham, N. H.

Things are moving fast now. By the time this report goes to press we hope to have found out a great deal more about the 56-mc. possibilities from up here on the top of New England.

Strays "

Don't worry about not being able to keep all the new tube numbers straight. Even their daddies miss one now and then. RCA Victor's own *Broadcast News*, for instance, shows a 50gallon 862 being supported by a swell YL — and sez it's a "UV-864," which everybody knows is a little battery bottle no bigger than a 99!

Getting the Most from the Single-Signal Superhet

Lining Up the Filter Circuit and Checking Its Performance


By James J. Lamb, Technical Editor

ESPITE the seeming complexity of the Single-Signal receiver as described in the August and September, 1932, issues of QST, hundreds that have been built have gone into operation with little reported difficulty. "Straight" superhet operation has been successful almost without exception. However, the crystal filter has failed to come up to expectations in some cases and it is the purpose of this article first, to point out features to be observed in setting up this essential of the receiver's circuit; and second, to give a sure-fire routine of adjustment that has been developed as a product of further experience.

Although the filter circuit is not temperamentally cranky, as radio-frequency circuits go, there are limits to what it will tolerate in the way of long leads and high stray circuit capacitance. Particularly, the crystal, the phasing condenser C_{15} and the switch should be closely grouped with short interconnecting leads. They are so arranged in the original receiver. All three are mounted on the one small bakelite panel, as illustrated and described in the August article, and are connected by leads so short as to be inconsequential. Also, none of these elements has appreciable capacitance to ground; all are spaced an inch or more from the surrounding shielding. The leads to the filter input tuning condenser C_4 , which is below deck, are several inches long but are symmetrical and spaced well away from the shielding throughout the greater part of their length. Perhaps these incidental features were not sufficiently emphasized as important in the first description. Ordinary good practice should dictate their observance without such emphasis. But we have examined several receivers, supposed to be "just like QST," in which the crystal mounting and C_{15} barely cleared the shielding, and in which a sub-base filter switch was so far away as to require connecting leads almost a foot long. One job in particular had these elements so widely separated and leads run close to the shielding for such length that the stray capacitance was high enough to make it impossible for the circuit to be tuned to resonance with the switch in the series position. Anyone experiencing such difficulty should look to his tilter arrangement — and straighten it out before calling any names or putting all the blame on the crystal.

CRYSTAL AND HOLDER

Another point that still seems to need reiteration, although quite explicitly covered in the original description, is the type of crystal and holder that can be expected to give satisfactory results. The crystal should be a good one; one



THE CRYSTAL, THE PHASING CONDENSER AND THE FILTER SWITCH SHOULD BE CLOSELY GROUPED, WITH SHORT INTERCONNECTING LEADS They are so arranged in the original receiver.

that oscillates poorly, or not at all, in the regular oscillator circuit may show some signs of life as a resonator and filter, but the more active crystal that is a good oscillator will be the better resonator and better performer as a filter. It is generally likely that X-cut crystals, because of their greater mass and greater equivalent inductance, are better qualified as filters than Y-cut crystals of equivalent frequency. When we can get our hands on a tourmaline crystal (an ambition of long standing) we hope to find it even better, because it will have even greater mass and equivalent inductance for the same frequency. We thought of that right at the start, and have proposed it to several people having access to tourmaline. Rumors indicate that the suggestion may bear fruit in the near future. But quartz is still the cheaper and satisfies our present requirements.

As to the general dimensions of satisfactory plates, we still lean to those of usual face dimensions (approximately ¾-inch square or ¾- diameter if of the disc variety), although several builders have expressed satisfaction with midget "chip" crystals. However, the little fellows have less mass and, hence, should have less equivalent inductance. In addition to these general qualifications, off-resonance response points that may exist (described in the previous articles) should be several kilocycles or so from the main peak. Only one of a number of crystals that we have tried fell down in this respect. That one had a chipped corner, however, and was, therefore, not a normal plate.

¢

The holder should be of the air-gap type. There is no alternative. Remember that the crystal is to work at its natural resonant frequency as a series resonant circuit and not at anti-resonance as it does in the grid circuit of the standard oscillator circuit. It should be relieved of mechanical load, to keep the equivalent resistance as low as possible. The simplest of arrangements is required to give the necessary gap between the crystal and top electrode. One completely satisfactory mounting that is popularly used has four small

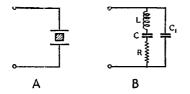


FIG. 1 — THE CRYSTAL WORKS AT ITS NATURAL RESONANT FREQUENCY AS A SERIES RESONANT CIRCUIT

Its equivalent clectrical is shown at the right. The effective essentials are L, C and R, whose approximate evaluation for a 500-kc. crystal are L, 3.5 henries; C, 3.0 $\mu\mu\beta$ R, 9000 ohms. The extremely high ratio of inductance to resistance accounts for the high selectivity. The parallel capacitance C₁ is that of the electrodes with the quartz as a dielectric. This capacitance is modified by the phasing condenser.

bakelite cubes, slightly thicker than the crystal, to space the two electrodes. The holder is otherwise the same as used for ham-band crystals in transmitters. The amount of spacing is not critical. About one-thousandth inch, just enough gap to allow the crystal to slide freely, is satisfactory. Whatever the spacing arrangement, the top and bottom electrode plates should be parallel.

We cannot go further without saying something about the phasing condenser C_{15} . In the original receiver a compression-type adjustable mica condenser of 70- $\mu\mu$ fd. maximum capacitance was used, simply because one happened to be on hand and because it was readily fitted into the assembly. But, as was specified under Fig. 1 in the September article, a 50- $\mu\mu$ fd. midget air-type condenser could be used just as well. After further experience with mica-type condensers, it is our recommendation that the airtype is considerably more suitable. It seems, unfortunately, that the more convenient mica condensers do not run so uniform and are too susceptible to temperature and humidity effects. Also, they may not all have the same characteristics. Mica may vary but air is pretty much the same from day to day the world over. A suggestion of this was given in the above-mentioned article in connection with the i.f. tuning condensers, air-type being proposed for that job too. Since then we have designed and had built up such i.f. transformers, and are using them in a receiver that we expect to describe in an early issue. But when putting in an air-type condenser to replace the other kind, remember the necessity for short leads and low capacity to the shielding. Don't just drill a hole in the aluminum, insulate the condenser with a couple of fiber washers and expect to get away with it.

THE TUNING PROCEDURE

The first step in tuning up is the alignment of the i.f. circuits to approximate resonance with the crystal frequency. This has been described but will bear repeating. The filter switch is placed in the "Off" position, making the receiver a straight superhet. The crystal, removed from the receiver, is connected in the grid circuit of an ordinary crystal oscillator, temporarily rigged up for the occasion if necessary. This oscillator can have a tank circuit consisting of an ordinary broadcast-band coil and a 500- $\mu\mu$ fd. variable condenser. The tube can be a Type 01-A, 27 or whatever triode happens to fit the filament supply available. Plate voltage of 135 or so will be plenty. Check for oscillation by the dip in plate current, as usual.

To couple to the i.f. circuits, use a length of insulated wire with one end looped around the oscillator tank inductance. The other end is first coupled to the grid of the second i.f. stage, by hooking the insulated wire around its grid cap. Starting at maximum capacity (adjusting screws all the way to the right), the tuning condensers of the i.f. transformer between the second i.f. and detector tubes are adjusted to resonance, as indicated by maximum second detector plate current. The coupling between oscillator and grid circuit should be loosened if the detector plate current goes past a half-ma. or so, to avoid detector overload. When this circuit has been lined up, the coupling is transferred to the first i.f. tube and the tuning procedure repeated on the other i.f. transformer. Then the coupling can be transferred to the first detector grid and the tuning of condenser C_4 adjusted to resonance. After this a few signals should be tuned in, just to make sure that the front end is working properly.

Now the crystal is restored to the receiver and the filter switch set in the "Parallel" position, connecting the crystal across the filter input circuit. The remaining adjustments are carried out best with a steady ham-band signal furnished by a local oscillator, such as the station frequency meter or crystal oscillator of the transmitter. The routine to be followed is this: 1. With the filter switched to "Parallel," tune in the local signal by adjusting the high-frequency oscillator and r.f.-first detector circuits. The c.w. beat oscillator should be "off." Adjust the selectivity-control condenser, C_4 , to resonance. "Resonance," of course, is always indicated by maximum second-detector plate current.

2. Switch the filter to "Off," shorting the crystal and putting C_{15} in parallel with the filter input. Without disturbing the selectivity control C_4 or any other adjustment except the high-frequency oscillator, vary the phasing condenser C_{15} to the point where resonance is again indicated. This adjustment makes the capacitance of the phasing condenser approximately equal to that of the crystal assembly and is extremely important. If it is impossible to strike resonance by adjusting the phasing condenser, there is too much capacitance in the circuit with C_{15} in parallel. Look for excessive stray capacitance in the wiring or too-large minimum in C_{15} .

3. Switch the filter to the "Series" position. Adjust the selectivity control C_4 , simultaneously adjusting the high-frequency oscillator tuning very carefully for the maximum response of the crystal. The peak adjustment of the selectivity control should be not more than 10 or 15%different from peak setting for the "Parallel" and "Off" positions (10 or 15 divisions on a 0-100 dial). If it is way off, or impossible to find, there is something radically wrong with the circuit arrangement. If the crystal performed satisfactorily as an oscillator, it isn't the fault of the crystal. If the stray circuit capacitances, previously covered, do not explain such a difficulty, and if the shielded lead from the filter to the grid of the first i.f. tube is not more than 8 inches or so in length, there is but one other possibility. The grid lead may be too short and the capacitance shunting the filter output may be too small. This consideration requires special treatment and introduces a newly uncovered feature of quartz filter operation.¹

IMPROVING THE FILTER OUTPUT CIRCUIT

As has been stated previously, the quartz crystal behaves as a series-resonant circuit and, hence, will not tolerate excessive resistance. Inspecting Figs. 3 and 4 of August, 1932, QST, it is evident that this series-resonant circuit includes not only the crystal, but also part of the input circuit (across one side of the selectivity control condenser C_4) and the grid coupling resistor R_8 , as well as the by-pass condenser C_{14} . If the resistance of R_8 , as shown in the schematic diagrams, were the only element across the series filter output the thing would not work at all. Fortunately it is shunted by the inevitable input capacitance of the first i.f. tube (some 10 $\mu\mu fd$.) and the capacitance of the shielded lead (some 25 $\mu\mu$ fd. more). There are likely to be a few $\mu\mu$ fd. of additional stray capacitance, bringing the total to something like 40 to 50 $\mu\mu$ fd. in the usual case. These strays give sufficient capacitive reactance at frequencies around 500 kc. to nullify largely the damaging series resistance of R_8 . Complete removal of the resistor would be a solution were it not necessary to have a d.c. path for grid bias to the tube. On the other hand, increasing the shunt

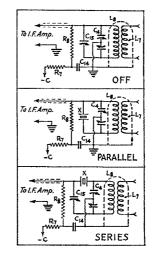


FIG. 2—THE CIRCUIT CONNECTIONS OB-TAINED BY OPERATION OF THE FILTER SWITCH

The 5.5-millihenry primary of the input transformer (L_i) is connected to the first detector output and closely coupled to the 1.5-millihenry secondary (L_i). The splitstator tuning condenser C_i has 140-µµfd. her section, 70µµfd. for the two in series. This is the selectivity control. In the "Off" position the crystal is shorted, placing the phasing condenser C_i across the secondary, in parallel with C_i. In the "Parallel" position C_i is shorted and the crystal replaces it. The shunt capacitance of C₁s at "Off" should approximate that of the crystal at "Parallel," as explained in the text. In the "Series" position, the crystal becomes the coupling element between the input transformer and grid of the first if, amplifier. How excessive resistance from the 1-megohm grid resistor R is kept from spoiling filtering action is explained in the text. The actual filter arrangement is shown in Fig. 3, page 13, August, 1932, QST.

capacitance, while improving the crystal's operation as a good series-resonant circuit, drops the r.f. voltage applied to the grid of the tube. Trial has shown that with a 525-kc. crystal, anything larger than 50 $\mu\mu$ fd. or so makes no improvement.

Now theory points out that the reactance can be either capacitive or inductive in this position. A relatively large r.f. choke can be used without upsetting the circuit, because the 500-odd-kc. crystal's electrical equivalent is an inductance of over 3 henries in series with a capacitance of a few hundredths of a $\mu\mu fd^2$ Quite a few millihenries more in series are negligible. So we can shunt the grid resistor R_8 with a broadcast-band type r.f. choke of 10 to 60 millihenries and not only

² Terman, Radio Engineering, page 264.

¹ Colebrook, "High Selectivity Tone-Corrected Receiving Circuits," (Radio Research Special Report No. 12). Obtainable from the British Library of Information, 5 East 45th St., New York City; price, 35 cents.

make a filter with too-small output capacitance work well, but also make one that is working well work even better. Where some $50 \,\mu\mu fd$, give capacitive reactance of but a few thousand ohms across the grid, a choke of 50 millihenries will give over a hundred thousand ohms inductive reactance — even with cancelling stray capacitive reactance considered. The increased reactance means just so much more sock to the grid.

The actual application fits in beautifully. The choke is simply connected between the otherwise blank "Series" point of the switch, and the junction of R_7 and R_8 . The choke should be shielded from chokes and coils in other circuits to prevent feedback coupling and possible oscillation. The insertion of such a choke in the original S. S. receiver gave for the series connection an increase of 35% in receiver gain and a corresponding improvement in selectivity. It is not useful for the "Parallel" and "Off" positions, where the input is strictly a parallel-resonant circuit. It will be found particularly helpful in receivers having a short shielded lead of low capacitance between the filter output and grid of the first i.f. tube. The only thing to watch for is a choke and stray capacitance combination that might resonate to the crystal frequency to give a parallel resonant circuit across the filter output. That would put the high resistance right back and spoil everything. There is little danger of this, however, with usual b.c. band type chokes.

ADJUSTING FOR SINGLE-SIGNAL RECEPTION

When series filter operation is according to specifications, the final step is to switch on the beat oscillator and make the single-signal selectivity adjustment for c.w. reception. This is not to be confused with the "off-set" tuning adjustment described for less selective superhets in previous articles. As has been stated, "everything is 'on the nose' with the series filter." Only a Single-Signal receiver will give true single-signal selectivity, it should be remembered, although superhets of less selectivity will give something of the single-signal effect with off-set adjustment. Continuing from Step 3 of the routine, the procedure is as follows:

4. With the switch on "Series," and adjustments of the selectivity control C_4 and highfrequency oscillator tuning for maximum response, switch on the beat oscillator and set for a beat-note of approximately 1000 cycles. The beat condenser can be tuned from either maximum or minimum capacitance, but remember the side from which zero beat is approached.

5. Without touching any other adjustment, shift the *high-frequency* oscillator tuning so that the beat-note goes down to zero and then comes up to approximately 1000 cycles "on the other side." This is the audio-frequency image of the signal and should be much weaker than for the first setting. Now carefully adjust the phasing

condenser C_{15} to the point where this image signal is minimum. There should be a fairly sharp null point, with the signal louder either side.

6. If there seems to be a response peak on the image side, where the signal should be reducible almost to inaudibility, it is probable that one of the off-resonance humps of the crystal is there. It can be escaped by repeating the process, this time tuning the c.w. oscillator from the side opposite to that used in the first case. The idea is to put both the desired and undesired humps on the same side of zero beat, to express it descriptively.

USING THE SELECTIVITY CONTROL-'PHONE RECEPTION

In the previous articles the unusual and useful working of the filter input, tuned by the selectivity-control condenser C_4 , was described. With the series connection, manipulation of this control gives a continuously variable range of selectivity from the highest that is practicable for c.w. reception to a grade sufficiently broad for intelligible 'phone reception with greatly reduced interference from other stations and from background noise. At that time a partial explanation was given by the statement that the maximum selectivity came with the input circuit tuned to give either capacitive or inductive reactance for the resonant frequency (circuit tuned to either slightly lower or higher frequency); while the broad setting was that at which the circuit was tuned to resonance so that its parallel impedance was maximum. At resonance it therefore acts like a pure resistance. In explaining the necessity for reactance in the filter output circuit, a little way back, it was pointed out that pure resistance in series with the crystal was undesirable for maximum sharpness of filtering and filter efficiency. The same reasoning applies to the input circuit, with the exception that here there is compensation for maximum resistance because the input voltage rises to maximum as resonance is approached and the resistance increases. The consequence is that the sensitivity of the receiver remains practically constant over a wide range of selectivity.

A further peculiarity of the selectivity control is that it distorts the resonance curve of the filter as it is varied, making it steeper on one side or the other as the reactance shifts from the inductive reactance side to the capacitive reactance side of resonance, or vice versa. This is particularly helpful in 'phone reception, because in many cases ruinous sideband and carrier interference from an interfering station can be reduced sufficiently to give intelligibility to the desired signal simply by shifting the selectivity control from one side of resonance slightly to the other side. This lops off some of the sideband energy of the desired signal, of course: but what of it? What's lopped off was all tangled up with the interference and was useless anyway.

Armistice Day Message, 1932

THE fourth annual Armistice Day message from the Chief Signal Officer, U. S. Army, to members of the Army Amateur Radio System and all other radio amateurs was transmitted from WLM (6990 kc.), W3CXM (3554 kc.) and W3CXL (3605 kc.) on Monday night, November 7, 1932. This message, broadcast every hour, on the hour, and every hour on the half hour, from 6:00 p.m. until 1:30 a.m. (Tuesday) E.S.T., was copied and mailed to the Chief Signal Officer by 1003 licensed amateurs.

The Armistice Day message to the Army Amateurs was inaugurated in 1929, and the results of the four years' activities including 1932

are as follows: In 1929, 125 amateurs mailed in copies; in 1930, 234 mailed in copies; in 1931, 542 received the message and sent in copies; and in 1932, 1003 stations copied and mailed in their copies of the message. The increase in personnel of the A.A.R.S. this year over last year was approximately 16%, whereas the increase in mailed-in messages was 85%. This indicates both a much higher A.A.R.S. efficiency and an increased interest in this annual maneuver on the part of the amateurs in general.

The nine A.A.R.S. corps area organizations were in competition relative to the reception of the message. The two points to be considered were (1) the percentage of active A.A.R.S. stations who copied and mailed in the message, and (2) the accuracy of reception. The leaders under the first point were the Fifth Corps Area (L. G. Windom, WLH-WSGZ, Radio Aide), the Third Corps Area (Corporal Fox, W3SN), and the Second Corps Area (Captain David Talley, ORC, W2PF, Radio Aide). The leaders in percentage of accuracy, point two, were the Sixth Corps Area (Lieutenant C. W. Roth, ORC, W9DOU, Radio Aide), the Third Corps Area, and the Eighth Corps Area (Lieutenant A. J. Mandelbaum, Signal Corps, Liaison Officer). The relative standings of the corps areas is shown by the table below.

The text of the Chief Signal Officer's message for 1932 was as follows:

"To all Army Amateurs:

I desire again to express my admiration of the Army Amateur. Without material recompense he devotes his time and effort voluntarily

to the cause of preparing himself to function in case of national or local emergency, and to furnish communication to the American Red Cross when established agencies fail. His services in the past have been invaluable and to him I extend my heartiest congratulations. Once more we pause to honor those who died to maintain our national honor and integrity. To us they have passed the signal torch. Pro Patria Vigilans. IRVING J. CARR,

Major General, Chief Signal Officer."

All transmissions from the Army net control stations were effected on the dot and the percentage of accuracy of reception of the message was the highest yet attained, in this annual contest, the grand average being 99.66%. The A.A.R.S. efficiency (percent of participation) was also the highest yet attained, reaching 77.46%, an increase of 18% over last year. The Chief Signal Officer is very pleased with the results

Corps Area	Active A.A.R.S.	Copied Message	Percent Efficiency	Corps Area Total All Stations	Percent Accuracy
	7556461345861184159158	42 48 40 110 56 42 157 87 129	56.0 85.71 86.956 82.09 96.534 68.852 85.32 54.71 81.0	54 85 62 129 76 65 220 106 177	98,929 99,723 99,600 99,623 99,815 99,917 99,700 99,701 99,690
Potals Unidentified Grand Total	931	711		974 29 1003	

ARMISTICE DAY MESSAGE, NOVEMBER 7, 1932

MAJ-GEN. IRVING J. CARR



and desires to express his appreciation of the very gratifying response of all those who participated. The Honor Roll is as follows:

W1YU W1BJC W1BVR W1BZD W1HI W1BGW W1BMX W1BWB W1BAC W1ATM W1DCW W1IP W1ET W1CCS WIDHX WIDGW WIAIM WIDGW WIF WIEL WICG WIDHX WIDGM WISC WIDND WIBD WIAZN WIBDI WIBBJ WIDVJ WIDMX WICFG WINR WIBER WIBVW WIFL WIDXJ WIAMQ WIAXN WIALI WICPV WIAHN WINX WIAUC WIBII WIATF WICGG WICBB WICCJ WIBEZ WIBWY WIBJP WIBFA WIAAU WISZ WIDTM WICLN WICFU WIAXU WIBAS WIDF W2ACD W2AJQ W3AIW W3BAK W2DIU W2BJA W8CYG W2DTB W2AGW W3BAK W2DIU W2BJA W3CYG W2DTB W2AGW W2AHG W3ZI W2BZW W2BCQ W3DMJ W2OP W2ATI W3FOY W2DIW W2DEN W2AIQ W2BLU W2QM W3AXP W2DHK W3BME W2ATM W3AKF W2BRU W3ASG W2AMV W2AZV W2DYJ W2SC W2FJ W3AOV W2CA W2DAT W2CBY W3FDY W3BFG W3AWX W2BGO W2HF W2AFT W3ESY W2UV W2FA W2PF W2DGO W2HF W2AFT W3EIST H2CV W2FR W2FF W8JU W8ATA W3CMC W2AUS W8DZU W8CID W8BYO W8CN W2WP W8EEN W2AQJ W2AHN W8BYO W8CN W2WF W8EEN W2AQJ W2AHN W3AKH W2AHH W3AEJ W8KR W8FU W2CGT W3DQ W3ARN W3HC W8ERP W8EFO W8DOH W2DBQ W8DEQ W8ELU W2AA W8ERU W8DES W8BUU W3CMI W2AOI W2CUH W8JE W8DXF W8AGW W8CFF W3NB W3BRQ W8EUX W3AHD W8ASE W8VI W8GN W8AIT W3ANZ W3AWU W8FCB W3COO W3AFF W3BOL W8DJY W8AJE W3FJ W3CMJ W3AKB WSAFI WSBED W3ADE WSBU W3ASE WSFA WSFA WSAAB WSAFI W3BED W3ADE WSEU W3OK W3FL WSBNH WSCEO W3BEY WSUV WSDVA WSOFE W3ATX W3CAH WSKX W3AQQ WSVD WSDBP WSEDG W3BWT WSFLA W3BIO WSELZ WSCEN WSDGW W3BAI W3MC W3BKS W3BXN W3APT W8EPL W3SN W8FJF W3ASO W8YA W3ON W8AXH W3BNS W8DYF W8APQ W3BRH W3OO W4ACH W4AAO W4ZH W4MA W4NF W4AFM W4AYA W4AEH W4ACB W4BL W4DW W4NF W4AFM W4AYA W4AEH W4ACB W4BL W4DW W4AVT W4KV W4ALH W4OI W4TJ W5FQ W4RO W4PDX W4SS W4TS W4MI W4BFK W4AJI W4AUO W4AHG W4UC W4PT W4DL W4JL W4WQ W4ZS W4FL W4ACZ W4BIN W5ANX W4OH W4ANT W4APK W4HM W4TR W4AGS W4AGO W4SK W4GQ W4AFK W5CDZ W4DU W4AEZ W4AP W4OL W4TL W4RS W4ASQ W4AFV W4ANU W4SM W4AFQ W4DS W4WZ W4AAY W4BIH W4GS W4KM W4PM W4AHU W4ALA W5ABS W5QJ W4SI W4AKJ W4ATZ W4AGR W4BW W4WS W5API W5BUI W4BMN W4AHU W4ALA WARDS W54RJ W4ANJ W4ANJ W4ANJ W4AUK W4BW W4WS W5ARJ W55UI W4BMN W4AJH W4ACU W4BAM W4AAS W4EX W4LY W4OT W5WF W4QZ W5ZK W4BNX W51D W5AGI W5AO W4BGE W4JB W4AGW W4KP W4OV W4ANB W4KA W4AWW W4KB W4BAI W4AYJ W4AV W4ADB W4AAE W4AKV W4BIZ W4AWO W4MN W5CEK W4LU W4VU W5AZV W5CNG W4ABM W5BAG W5FR W4SP W4EG W4AAD W4KR W4AZY W4AGI W5ANI W4AYB W4NB W4ACL W5CLD W8DVZ W8BGS W8ARP W8OK W8CZ W9FUT WSTI WSCRU WSCYN WSANB WSBPI WSEL W9BWJ W8UW W8CZR W8AEL W9EQO W8EIK W8CKX W8DDS W8DVL W8EBY W8NP W8BJU W8JC W8CCP W8BKM W8DQA W8DQY W8SI W9BOF W9CIM W8BYD W8CIO W8CMI W8BZL W8HD W8DTW W8DWT W8FAO W8CZS W8QC W9CKB W9BOI W9FQ W9HPQ W8BOW W8ZG W9EXL W9ARR W9HBS W9HYF W8BAS W9HAX W8MN W9CIS W9EOM W9BJA W9ERH W9KCZ W9TE W9BCP W9GJS W8CNO W8CDW W9CNE W8APC W8VP W9ESU W8FAZ W9YB W8CGR W8DCI W8GVV W8BAH W9FYB W9FYZ W9CSB W9DOU W9RN W9ANR W9VT W8BDI W9IUP W9FCW W9NN W8HL W8CEU W8HLY W9FCM W9JCK W8COW W9FKO W9ATS W9CJM W9BNI W9CVI W9HRM W9HZB W9DOW W3CST W9AFC W8QT W9GGF W9ACE W9FF W9EGP W8DCQ W8ERQ W9IHM W9IVF W9JO W9FRA W9DZU W9BRR. W8ACU W8DCT W9FHU W9BXR W9CGP W9BIB W9GRW W9HUM W9HK W9AEX W9ALA W8AZQ W9AMO W9ABM W9ABS W9HDT W9GYO W9FSK W9DRO W8BMG W9AVG W9IYA W9BNL W9HDP W8ZZM W9DDE W9ACL W9FNL W9IFI W9ECE W9DJX W5IQ W5FM W9FRK W9BRA W9IO

W9ABP W9BPG W9IMI W9JDO W9IXI W9FDO W9CWM W9EFK W9BJP W9CSU W9FYC W9FSZ W9CSY W9DCM W9IJD W9EPJ W9BPK W9DHC W9DVQ W9FYM W9GTK W9EFC W9BYM W9DMX W9FJL W9EFK W9FZX W9BB W9ECF W9DHA W9JQL W9IBK W9GP W9CWG W9FLI W9FFD W9EIV W9GQI W9DUN W9HTU W9FKF W9EKK W5BRI W9BQR W9IQE W9EVT W9FUW W9KJP W9BNN W9DH W9HRH W9BXC W9ERY WOHIC W9FNH W9IGZ W9FEP W9HCW W9AZR W9GCL W9DJN W9ABE W9KCR W9KDO W9CRL W9IHS W9AFM W5BED W9DZU W5ABI W9AFR W5AAJ W9CSD W9KCR W9KDO W9EYY W5LV W9FAL W9JBR W9JDH W5BCS W9EHS W9EXP W9LCP W9FAL W90BA W9DA W9DCS W9EAD W9HCP W9PTW W9EYG W9EDI W9DPP W9FYU W9CZI W9ENF W9CJH W91XO W5BSG W9FFJ W9BNU W9CDM W9GQZ W5CR W5BXM W9CJR W9JEF W9JCD W9IAA W9GWT W9HUG W9FGS W9DCC W9DMY W9FWC W5SI W5BZK W5ZZE W5WH W5BMI W5BDR W5CCY W5JK W9EWO W5ABL W9KFQ W9JSU W9TJA W9EVQ W9BWF W9AIR W9DM W9GUZ W9BNZ W9BKK W9DYA W9BKX W9FSF W9EUN W9CKV W5BUX W9HTH W9JFH W9IDN W9FHV W9FYP WODID WOFFL W9FNO W9RR W9EIB W9KG W9JAR W9HUI W9FLG W9FFY W9HNG W9EPD W9HZU W9ESL W9DZK W9ANE W9HCH W9BGL W9ELY W9ANY W9FLM W9IK W9BYJ W9IVM W9EHW W9COA W9DNZ W9HGV W9JVL W9FJV W9YC W9HSN W9IDW W9ALO W9DKL W9FOQ W9GCB W9FB W9FC W9HDN W9HDN W9FDQ W9FOQ W9GCB W9FD W9HNM W9CMW W9FUI W9ELZ W9BNT W9CHG W9EIF W9IGR W9IEK W9EEW W5LK W9CUF W9GLM W9GXA W9BDJ W9EEW W5LK W9CUF W9GLM W9GXA W9BDJ W5FX W9FWL W9DGS W5FB W9KHY W9DDS W9IEK W9DDS W9HMM W9AQG W9BN W9AIJ W5GN W9CAU W5MU W5BZT W5BZJ W5ANU W9CDE W5AEV W5AUL W5WW W5AKX W5BOE W5CT W5SE W5AJG W9HFW W5BPM W5BOR W5CNC W5BVR W5ALD W5NH W5AET W5HL W5CAV W5AHY W5BLT W5AHY W5CEZ W5BTD W5BHN W5CFM W5AUI W5DO W5IT W5AAZ W9AYP W5ASF W5ABT W5BUV W5AHJ W5OW W5UX W5CNN W9EAM W5AJQ W5CIJ W5ASU W5IX W5TQ W5MN W5BAW W5ABA W5CGO W5AUE W5BII W5BKF W5BEZ W5BFI W5AHC W5AA W5BMU W5OJ W5CMG W5ASA W5ARS W5RV W9AUI W5AFQ W5BOB W5NU W5BJU W5BDH W5RA W6BMC W5ADE W5AOP W6GBN W5CEG W9JYW W5BZW W5CON W5CDS W5CGB W6DOW W6CLL W5APW W5MX W5AVB W5ACE W9GYV W5BJG W5AVB W5CCD W5CBS W6EFC W5BYF W5BRS W6DVJ W6ALU W5GA W5BKJ W9GNK W5BUZ W5ALV W5RH W5CKJ W6BJF W6CEC W5MS W7AMK W6DPO W7AEC W7HX WOBJT WOEDS WIMEN WAMA WODTO WARDO WARD WTAXG WODXT WTBFA WODWH WODQZ WTAMU WTBAY W7FL W7AFY W7ASQ W6EYS W6FLY W7BME WTBAA W6DLI W7BGC W6CBY W7FL W6GOO W6ENN W6EII W6EGJ W6FEO W6CZZ W6BHM W6EDW W7CHT W7WR WTAXJ W7AWH W7AWI W7ACP W7GL W6AYW W7AYP W7SY W6EU W6BAR WTACP WTGL WGAVW WTAYP WTSY WGEU W6BAR W6HJ W6AQY W6PQ W6BUF W6DQV WTAED WTBNL W6DLT W6DVD WTACH W6DZW W6BFH W6DFR W6CKO W6FII W6BEE W6AJG W6AUB W6DEH WTADS W7BGM W7AHF W7BCE W7BNU W7BMF W6DEU W6DAM W6CCJ WTAZB W7DP W6EUQ W6BSW W7NR W7CCN W7IK WTAFT W7BNI W6DHE W6COJ W6DKN W6BSV W7BIU W6DZN W7BZZ W6COJ W6DKN W6BSV W7BIU W6DZN W7BZZ W7ASY W7BZS W7ID W6ETJ W6BPU W6CTP W6FW W6CDA W6BSE W6EUP W6CQM W6AAX W7BMR W6APE W6UO W6EKC W6BPC W6CVL W6DQR W6ENA W7NV W7BUF W6CBW W6EYZ W6BCO W6CGM W6CMN W6DQA W6FAE W6AK W6APM W7AFS W7ZZZ W6FIO W7AHJ W7ANP W6BRU W7BLN W7AJX W7AWG W7APE W6AAN W7IC WYAEM WEALF WECVT WEBLS WELEV WEDPJ WEAHD W7BHH WEDCI WEDWP W7AOD W7CBY WAENER W6FVD W6DNA W6AKW W7AIG W7APS W7PE W7BUT W6EWB W6FSF W7CFE W6GEG W7FNY W6ETM W6DYJ W6BRV K7ARL K7PQ W6BZB W6EDM W6AJP W6AV W6BZU W7KV W7AWJ W7BDG W6ETY W6EBK W6CLV W7ALO W7BZJ K7BMY W6FUO K7FF KA1HR KA1LG




Amateur Radio STATIONS



W3NR, Washington, D. C.

THE call W3NR was assigned to Willard R. Burton, at 2631 Garfield St., N. W., in Washington, D. C., in May, 1926.

W3NR started off with a Type 10 in a Hartley circuit with a.c. on the plate, went through the usual rebuildings, ending up with a fifty-watter in an m.o.p.a. which lasted until January, 1931, when W3NR joined the ranks of the benedicts.



W3NR

Then came the necessity for condensing the outfit. After trying several small self-excited outfits, experiments with crystal-control were begun last summer, resulting in the present layout.

In the photograph, going from left to right, are the calibrated monitor, receiver, control panel and the transmitter.

The monitor is of the conventional heterodyne type with a high-*C* tuning circuit which is helpful in maintaining the calibration. The wooden cabinet which houses the monitor is lined with copper.

The receiver employs a stage of 235 tuned r.f., a 235 detector, and optionally, one or two stages of 227 resistance-coupled audio, the stagechanging switch being the knob on the left end of the receiver cabinet. The receiver is completely a.c. operated, the power supply being housed in the metal box visible beneath the table, directly below the receiver.

A plug and jack system is mounted on the control panel in conjunction with a milliammeter, to permit reading the current to each stage of the transmitter. This panel also holds the switches controlling all apparatus.

Perhaps the most novel feature of the transmitter at W3NR is its compactness. The aluminum box in and on which it is built measures 10 x 12 x 6 inches. The right-hand dial on the panel controls the plate tuning of the 47 crystal oscillator. The left-hand dial tunes the plate circuit of the 47 buffer-doubler. The plate and antenna

tuning controls of the final push-pull stage project above the top deck. This final stage utilizes a pair of 46 tubes, used as pentodes, the plate input being fifty watts. On the right hand end of the cabinet, not visible in the photograph, is a switch for selecting the crystal to be used. Three crystals are housed in the transmitter cabinet, and any of them may be selected at will. On the left end of the cabinet is an anti-capacity switch, used to change inductances in the buffer-doubler stage. This system was worked out to avoid the necessity for removing the top deck to plug in coils when changing bands. No measurable loss of efficiency resulted from the change from plug-in to switching system.

The power supply for the transmitter is in a box on the floor to the right of the table. A single Type 82 mercury rectifier, with choke


input filter, supplies 575 volts to the final stage, 450 to the doubler and 200 to the crystal oscillator.

The transmitting antenna is a 7-megacycle flattop, center fed with 45-foot feeders, spaced 2.5 inches apart. This antenna is used on 3.5 megacycles as a partly folded half-wave system.

The DX at W3NR consists of 24 countries in four continents, and all U. S. and Canadian districts. This station is an ORS and always MK for traffic.

W2AYN, Brooklyn, N. Y.

THE present owner-operator of W2AYN was on the air with spark in 1911. When amateur radio was shut down during the late war, he enlisted and served as radio operator with combat troops in the U. S. Regular Army, A. E. F., in France. Service at sea as radio operator and other itinerant positions delayed his return on the ham scene until 1926, when W2AYN went on the air from the same QRA as at present, 3204 Avenue L, Brooklyn, N. Y. W2AYN is capable of being completely automatically operated in a manner similar to commercial high-speed automatic operation. A Kleinschmidt electric keyboard perforator is used to punch the Wheatstone code in a paper



W2AYN

tape. This machine is shown in the photograph without its silencing cabinet. The operator at W2AYN types on a conventional typewriter keyboard, and the Continental code is electrically punched in the tape. This tape is almost simultaneously run through an electrically driven tape sending machine, which in connection with a Western Electric polarized relay reproduces the Continental code at speeds up to 500 w.p.m. While W2AYN has been recorded perfectly at 155 w.p.m., in practice 40 w.p.m. is rarely exceeded.

W2AYN is also equipped with a syphon ink tape recorder which is capable of recording signals up to 250 w.p.m. The receiving automatic equipment is rarely used however, as it has been found that because of QRM and unsteadiness, records of amateur signals are rarely satisfactory.

The accompanying photograph shows the operating position of W2AYN. W2AYN occupies an 8-foot by 12-foot room built for it in the cellar. In the photograph, on the shelf at the extreme right is a Wireless Egert dynatron frequency meter. To its right, just out of view, there is a monitor equipped with a Type 30 tube.

To the left of the dynatron meter is a National AC SW5 receiver. A 15-foot indoor aerial is used with this and found to give all the sensitivity desired. Although this receiver looks inaccessible, it can be tuned without discomfort when the silencing cabinet is upon the perforating machine, which then serves as an arm rest. To the left of the receiver is a three-tube Gross crystal transmitter unit. Only slight changes have been made in this. A 47 crystal oscillator, then a 10 doubler, and a 10 buffer amplifer are contained in this metal cabinet. The output of the second 10 buffer is used to excite the grids of two 852 tubes in push-pull, which form the power amplifier. The 10 has been found to give ample excitation at inputs to the plates of the last stage of up to 850 watts. However for the good of the signal, inputs to the last stage of up to about 500 watts are never exceeded.

To the left of the Gross crystal transmitter unit is the home-made rack-built amplifier unit, with power supply in the base. This whole unit was formerly a self-excited push-pull oscillator using two 852 tubes. By inserting a grid coil, it can be converted to a self-excited affair in a moment. Similarly, by inserting a set of antenna pick-up coils, the Gross unit can be put on the air in a moment, using the final 10 as the power amplifier.

Normal operation, by the use of an 80-meter crystal, is in the 40-meter band. By the use of a 40-meter crystal and changing of coils throughout, 20-meter operation is possible. Good reports, both by QSO's and by listeners, have been received at extreme distances, the best being an R7 by a long-way-round 14,000-mile QSO.

A New QSL Forwarding Service

(Continued from page 29)

the usual place, of course, on the face of the envelope. In order to make it easier for your QSL manager to maintain the system, it is earnestly requested that a standard size envelope be used, $9\frac{1}{2}$ " by $4\frac{1}{3}$ ". This is known as size No. 8 and is obtainable at any post office. And don't forget the postage.

That's all there is to it. Your District QSL Manager will send you your envelope with cards in it whenever he has any for you. The thing for you to do then, of course, is to supply him with another similar stamped envelope immediately.

So there it is. We know the system works, without any hitches. Needless to say, prompt action on the part of every amateur in sending his envelope to his QSL Manager is essential, if the thing is to get started without delay. Incidentally, while it is intended that the service be supplied to all amateurs in the United States, we have thought it only fair to instruct the QSL managers that their primary duty is to League members (of whom they have a file) in case the work should occasionally get a little behind.

In closing, we want to express our deep appreciation to the men who have accepted appointment as district QSL managers. Theirs is volunteer service, in many ways a thankless job, and undertaken because of their desire to help their fellow-amateurs. A line of thanks from time to time will let them know you appreciate their work. And last but by no means least we want to express our appreciation to "Herm" Schmidt for making it possible to give this a trial in the second district and for the sterling job he's done in that section for the past ten months. FB and tnx, W2AEN.

A.R.R.L. Affiliated Club Directory

EGINNING amateurs and active amateurs who have not heretofore availed themselves of the benefits of local club organizations but who now wish to do so will be interested in the directory of active affiliated radio clubs presented herewith. This list of clubs is presented alphabetically by states. Club secretaries will appreciate inquiries regarding membership in their several associations. Visitors are welcomed at regular club meetings, and the meeting place and dates of regular meetings has been included wherever possible to make it easy for QST readers and amateurs who travel to visit and benefit from club discussions, technical talks, code classes, and other activities sponsored by every live-wire club.

Club secretaries returning information too late to appear in our list may expect a listing of their club in our next published list which will appear in September 1933 QST. If your club is affiliated with the A.R.R.L. and is not included in our

Club

Glendale Amateur Radio

Pasadena Short Wave Club

Santa Clara County Amateur Radio Ass'n

Amateur Radio Research Club The Connecticut Brass

Hartford County Amateur Radio Ass'n Norwich Amateur Radio Club Twin City Radio Club of Connecteut Incorporated Yale Radio Club

Washington Radio Club

Pounders Ass'n

Oakland Radio Club

Radio

Club Modesto Amateur Club

Amateur Radio Club of San Amateur Radio Chub of San Bernardino Amateur Radio Research Club Associated Radio Amateurs of San Francisco East Bay † Section

directory please see that your club secretary (if he has not already just done so) sends us the necessary information at once, not only for listing, but so that your club can be reinstated on the mailing list for A.R.R.L. bulletins which are sent only to active clubs, i.e., only to clubs from which we have current and up-to-date information.

Suggestions for "an amateur radio course of study" suitable for club work, a "sample constitution" containing many useful suggestions and helps for newly formed groups, and "how to organize and maintain interest in the radio club" are all available to any amateur group on request. Also already organized clubs that may be interested in establishing an affiliation with the American Radio Relay League are invited to write for the suggested "resolution" to be considered by their organizations as a first step in bringing the subject before the A.R.R.L.'s Executive Committee for action.

-F. E. H.

Active A.R.R.L. Affiliated Radio Clubs

CALIFORNIA

Los Angeles City Hall of San Francisco, Room 228 Gibson's Cafe, 1800 So. Main St.,

CALIFORNIA Secretary Clarence R. Reynolds, 2133 Lugo, Naipi R. Short, 4933 Malta St., Los Angeles John Slater, 595 Marina Blvd., G. G. Culver, 2303 7th Ave., Oakland Koland L. Hansen, 610A East Elk Hugh D. Avary, 1423 Ward St., Herkeley Ora F. Martin, 680 N. Bresee St., Baldwin Park Mone L. Hansen, 680 N. Bresee St., Baldwin Park 228 Central Trades School, 12th and Jefferson Sts. Glendale Chamber of Commerce, 116 East Wilson Ave., Glendale Arteraft Studios, 906 10th St., Modesto Members' houses

Chamber of Commerce Rms., Cor. 7th St. and 8th Ave., Greeley 1315 North Weber St., Colorado

Chin Room, 5/3 Broad St., New London Clubrooms, 1 block north of Sol-ders' Home, on right side of Noroton Ave., Noroton Heights Hatry & Young Store, 119 Ann St., Hartford Norwich Armory

Room 3. Howard Theatre Bidg., 416 Howard Ave., New Haven Room 330, Dunham Lab. of Elec-trical Engineering, Yale Uni-

trical Engineering, Yate Uni-versity, New Haven COLUMBIA Benj, Murch Junior High School on Davenport St. During sum-mer months at members' houses. Call W3CDQ for information

	201 0 20		meeting at
	FLOR	LIDA	
Jacksonville Amateur Radio Operators' Club	Mrs. Elerce Atkinson, 329 E. First St., Jacksonville	Monroe St., Jacksonville	First Monday mouth
Lake Worth Amateur Radio	D. S. Exline, 531 North O St., Lake Worth	-	Every Tuesday
Seminole Radio Club	E. B Vordermark, 25 E. Bay St., Jacksonville	Seminole Hotel	Every two wee
	GEOF	RGTA	
Atlanta Radio Club	G. A. Love, 1105 Stillwood Drive NE. Atlanta	Chamber of Commerce Bldg., or at some member's home	Thursday near teenth of eac
Amateur Radio Club of Au- gusta, Ga.	F. E. Clark, 2356 Williams St., Augusta	Physics Lab. of Junior College of Augusta and at Ga. Power Co. office	1st and 3rd We
†Section organization inclue	led at request of SCM.	omce	

Leonard, 1320 10th St., Greeley Radio Amateurs E. E. Leonard, 100-Greeley Carl C. Drumeller, 411 North 1315 North Weber St., Colorado Cedar St., Colorado Springs Mrs. A. H. Haase, See, 4 Patterson Valley Road, Rocky Ford Valley Road, Rocky Ford CONNECTICUT CONNECTICUT E. E. The Pikes Peak Amateur Radio Ass'n Rocky Ford Amateur Radio Ass'n

William Beckwith, 40 Cope Ann Court, New London William D. Gibson, P. O. Box 214, Glenbrook

Forrest F. Howell, 3 Edgerton Pl., So. Manchester Sigrid Anderson, R.F.D. 4, Nor-

wich

wich John J. Morris, 74 Gorham Ave., Hamden Robert F. Wilson, 111 Grove St., New Haven

DISTRICT OF Elizabeth M. Zaudonini, 3633 Ev-erett St., N. W., Washington D. C.

March, 1933

First Wednesday of month 2nd and 4th Wednesdays

Dates

2nd and 4th Fridays 8:00 p.m. Every other Thursday, Jan. 12, 26 etc. Second and fourth Fridays Every Thursday 8 p.m.

Every Monday 8 p.m.

Every 2nd and 4th Thurs-day Every Thursday evening at 7:45

Alternate Friday nights 7:30 p.m.

Every Monday 8 p.m.

Every Thursday 7:30 p.m.

Wednesday other Every commencing Jan. 4. Weekly (Tuesday)

Every Tuesday night each week. No regular date

Second and fourth Fridays of month when meeting at the public schools and second and fourth Satur-days of month when meeting at other places

av of everv y 8 p.m.

eks

arest the fif-ach month Vednesdays

41

Pearl St., Clubrooms between North Marengo and Summit Avs. on Pearl St. Chamber of Commerce Bidg., Cor. Market & West Santa Clara Sts., San Jose ADO Mae E. Amarantes, 680 No. San Pedro St., San Jose COLORA

Club Chicago Radio Traffic Ass'n The Chicago Suburban Radio Ass'n Egyptian Radio Club Fox River Radio League

The Illinois Ham Club

Mississippi Valley Amateur Radio Club Rock River Radio Club

South Town Amateur Radio Ass'n Tri-Town Radio Amateur Club Vermilion County Radio

Ass'n Fort Wayne Radio Club Indianapolis Radio Club

St. Joseph Valley Amateur Radio Club

Des Moines Radio Amateur Ass'n Tri-State Amateur Radio Club

University Amateur Radio Club

Imperial Radio Club

Kaw Valley Radio Club

Sunflower Amateur Radio Club

Portland Amateur Wireless Ass'n Queen City Radio Club

The Amateur Radio Club of the U. S. Naval Academy

The Deimarva Amateur Ra-dio Club

Falmouth Radio Club First Corps Area Radio Club

Hoosac Valley Radio Club M. I. T. Radio Society

North High School Radio

North Shore Amateur Radio Springfield Radio Ass'n Worcester Radio Ass'n

The Chair Warmers Club

Copper Country Radio Amateurs The Gratiot County Amateur Radio Ass'n

Jackson Amateur Radio Ass'n Lakeland Radio Club

The Monroe Amateur Radio Society

Arrowhead Radio Amateurs Minneapolis Radio Club

The Saint Paul Radio Club

Hannibal Amateur Radio O. B. P.

South Missouri Ass'n of Ra-St. Lo Club dio Amateurs Louis Amateur Radio

42

ILLINOIS

 Secretary
 Meeting Place
 Dates

 H. A. Hoym, 5519 Agatite Ave., Atlantic Hotel — Clark St. & Jack-Chicago
 Atlantic Hotel — Clark St. & Jack-son Blvd.
 Every first and third Thurs-day 8 p.m.

 George F. Levy, 5730 West 23rd Place, Cloero
 At homes of the members
 Every second and fourth Fiday of each month Stat St. Louis

 East St. Louis Dwight S. Young, RFD 1, Oswego
 Club Shack, Cor, Warren & St. Clair Kuights of Columbus Bldg, porter
 Ist and 3d Thursdays of 2nd and 4th Thursdays of

C. F. Schultz, 1600 Lake Ave., Wilmette Elmer F. Eymann, Jr., Warsaw

F. P. Richards, 506 West 9th St., Sterling

Sterling Jack Trant, 7744 So. Ladin St., Chicago Dayton L. Warner, 15423 Honore Ave., Harvey Joseph Dentrou, Box 85, Westville

INDI Ivan Welty, 4006 Arlington Ave., Fort Wayne Robert K. Caskey, 2355 Stuart St., Indianapolis

C. R. Putnam, 1116 Erwin St., Elkhart

C. K. Futuan, A. School, Mishawang Ekhart IOWA E. A. Pedersen, 1808 Pleasant St., Savery Hotel, 4th & Locust Sts., Des Moines Walter H. DeKay, 416 W. 1st St., Club Rooms, Chamber of Com-merce, 6th and Nebr. Sts., Sioux City

Paul E. Griffith, 45-B Quadrangle, Iowa City Clifford W. Johnson, 1305 North 1305 No 8th St., Independence

W. A. Beasley, 1451 Byron Ave., Topeka
 E. Earl Harden, Nickerson

Stanley D. Mayo, 33 Merriam St., At homes of members Portland D. H. Sutherland, 201 Wilson St., 245 Parkview Ave., Bangor

Brewer MARYLAND

Midshipman C. C. Butterworth, Room 1109 Bancroft Hall, 4261 Bancroft Hall, U. S. Naval Naval Academy, Annapo Academy, Annapolis Snow Hill West Church St., Sallsbury Rd., Sallsbury

MASSACHUSETTS C. A. Illgen, Box 552, Falmouth Chas. H. Tuesley, Army Base, Bos-

D. H. Bacon, 1257 Salem St., Mal-den Gen Gordon F. Slas, 11 Girard Ave., R. F. D. 2, Springfield, Mass. Rudolph R. Lind, 25 School St., Worcester MICHIGAN

Walt J. Colpus, 23 Henderson St., Pontiac Curtice, Ohio

Ralph Ziegenbein, 237 Douglas St., Houghton Paul Woodland, 412 E. Downle St., Alma Donald L. Devendorf, 1106 Fourth St., Jackson Walt J. Colpus, 23 Henderson St., Pontice

Adolph R. Peles, 824 S. Monroe St., Monroe MINNESOTA Jr., 226 So. 70 Palme

MINN John Anderson, Jr., 226 So. 70 Ave., W., Duluth Gene Charles, 3545 Elliot St., Minneapolis

C. Bowlin, 554 Fuller Ave., St. W Paul

MISS Ralph Gregory, 601 Olive St., Hanulbal Dr. Chus. L. Klenk, 3148 Halliday Ave., 420-21-22 Metropolitan Bidg., St. Louis

C. R. Cannady, 210 W. McCarty, Jefferson City Harvey Glatstein, 734 Kingsland Ave., University City

Club Shack, Cor. Warren & St. Clair Ave., Highway Routes 3 and 4 Kuighte of Columbus Bidg., corner of Lincoln Ave. and Main St., Aurora. Use Lincoln Ave. en-trance, turn right downstairs Rotated between homes of mem-

bers

Y.M.C.A. Bldg, at Sterling

St. Cyril's School, 6357 S. Dante Ave. Club rooms at 167th St. & Park Ave., Markham At members' houses

INDIANA

- Club rooms, 333-336 Farmers Trust Bidg. 460 Century Bidg., northwest cor-ner of Maryland and Pennsyl-
- 1st and 3rd Thursdays of each month 8 p.m.

vania Sts. Room 200, Mishav School, Mishawaka Mishawaka High

Engineering Bldg., University of

1st and 3rd Friday 7:30

1305 North 8th St., Independence

Ve., Chamber of Commerce, 7th & Jackson, Topeka Kansas National Guard Armory, 100 E. Sherman, Hutchinson NAINE St. A topology

Room 1109 Bancroft Hall, U. S. Naval Academy, Annapolis

8th Floor, Section "F", Army Base, Boston Attic of Police Station, North Adams ton Base Boston "F", Ar Base Boston Ave., Pittsfield cambridge Thomas H. Kelly, 49 Coolidge Rd., North High School, Worcester

308 International Highway (Oppo-site the Muller Airport) Rear 76 Cortland St., Springfield, Mass. 274 Main St., 3d Floor, Worcester

s p.m. Every Saturday night 8 p.m. Every Monday 7:30 p.m. Members are shut-ins, one meeting each year at Curtice, Ohio, usually an early date in fall and

Various places. Call Secy or W9YX for information as to meetings Members' Homes

Colonial Theatre Bldg., East Michigan Ave. No permanent club rooms. See Secy for information Homes of various members

Palmer Anderson, Box 270, Route 1, Duluth

re., St. Banquet Room of the central Y.M.C.A. of St. Paul MISSOURI

2622 Radeliff Ave.

Homes of members in alphabetical order. Telephone Secy Laclede 2834 or Jefferson 5004 for infor-mation Indefinite

when convenient to those who can go. Last Friday of the month

2nd and 4th Thurs. of month Every 2nd Fri.

Twice monthly

1st and 3rd Fridays of each month 7:30 p.m.

lst and 3rd Fridays of each month

irst Friday of every month First

Every Wednesday evening at 7 p.m. Every other Tuesday

Indefinite

2nd and 4th Thursdays of each month

1st and 3rd Tuesday of each

Every Tuesday evening at 7:30 p.m. Every other Friday

1st and 3rd Thursday evenings

Every Friday evening 8 p.m.

1st & 3rd Friday of each nonth Alternate Wednesdays, namely, 1st and 3rd

1st and 3rd Fridays in every

p.m. Alternate Wednesday even-

ings 7 p.m. 1st and 3rd Sundays 1:30

Every other Wednesday

Frequently, but irregular

Tuesday night of each

Every Monday 5:30 p.m.

Every Friday 1:10 p.m. commencing with 3rd one in Sept. and ending with 3rd Friday in June Every Thursday evening

Every Friday 8:30 p.m.

Every Friday night

Every Friday evening

month

Every Friday

month

p.m.

week

Undecided

Every 8 p.m.

Clut Associated Radio Amateurs of Helena

Electric City Radio Club

Cornhusker Amateur Radio Ass'n

The St. Paul's School Radio Club

Bloomfield Radio Club

Central Jersey Radio Club

Cumberland County Ama-teur Radio Club Delaware Valley Radio Assn.

The Eastern Amateur Radio League Greater Camden Amateur Radio Ass'n Hudson City Radio Club,

Inc

Inter-County Amateur Radio Ass'n Newark Amateur Radio Ocean County Radio Ass'n

The Passaic County Radio Amateurs Ass'n of Paterson, N. J. Raritan Valley Radio Club, Inc

South Jersey Radio Ass'n

Union County Amateur Radio Ass'n

Adirondack Amateur Radio Club

Bronx Radio Club

The Crystal Radio Club

Elmira Radio Amateur Ass'n Finger Lakes Transmitting Society Hunts Point Amateur Radio Club Jamestown Amateur Radio Assn. Long Island Radio Amateurs

Manhattan Radio Club

Nassau Radio Club

Radio Ass'n of Western New York

Radio Club of Brooklyn

Rochester Amateur Radio Ass'n Southern-Tier Transmitting Amateurs Staten Island Rado Club

Sunrise Radio Club

Syracuse Amateur Transmitting Ass'n Williamsburg Radio Club

Associated Radio Amateurs

Charlotte Amateur Radio Ass'n Winston Salem Amateur Ra-dio Club

James River Radio Club

March, 1933

MONTANA

Floor

(after June 1, Tobias) NEW HAMPSHIRE W. T Y.M.C.A. 13th & P Sts.

Robert H. Shaw, St. Paul's School, Concord NEW JERSEY

John Reynolds, 326 High St., Pas-Saic N. Dmytrow, 308 West 5th Ave.,

Roselle Durst, 34 Institute Pl., K. A. Dur. Bridgeton

Great Falls

Ed. G. Raser, 315 Beechwood Ave., Trenton

Albert S. Rydberg, 338 Hamilton St., Harrison Harold A. Johnson, 6336 Wyndam Rd., Merchantville J. V. O'Hara, 37-39 Sherman Ave.,

Jersey City

Leonard C. Hicks, 23 Shafer Ave., Phillipsburg Harold R. Richman, 401 Roseville Ave., Newark J. Burton Hall, Toms River

Theodore Rhem, 327 Burhans Ave., Haledon

. A. Ambler, 109 No. 5th Ave., Highland Park, New Brunswick W.

Carroll D. Kentner, 389 Park Ave., Collingswood J. Watson, 956 Monroe Ave., Elizabeth

NEW YORK

James H. Viele, 40 West Main St., Malone

Jack Berliant, 740 Prospect Ave., Bronx

Theodore R. Harvey, 4 Maltbie Ave., Suffern

G. Meeker, 624 Reynold St., Al-

mira Harold D. Gallery, Ensenore

Murray S. Keliman, 1135 Ever-green Ave., Hronx Norman Smith, 10 Morse Ave., Jamestown Robert M. Forster, 78-37 79th St., Glendale, L. I.

Michael Reuter, 1128 Findlay Ave., Bronx Geo, K. Graham, 192 Merrick Rd., Rockville Center, L. 1. R. J. Cunningham, 341 Colvin Blvd., Buffalo

A. M. Wessel, 480 Linden Boule-vard, Brooklyn

Vincent J. Dwyer, 74 Orchard St., Rochester Francis E. Latham, 112 Seneca St., Penn Yan George L. Percy, 79 Clinton St., Stapleton C. W. Fields, Jr., 216-19-111th Ave., Queens Village

- L. R. Swartout, 604 W. Onondaga St., Syracuse Harold A. Metter, 261 Reid Ave., Brooklyn NORTH CAROLINA Alva Parham, 1711 West Lee St.,

Morris E. Dodd, Box 1042, Charlotte L. C. Hull, Care Western Union Teleg. Co., Winston Salem

Clayton Koth, 502 Milwaukee St., E. Jamestown

Secretary Fred A. Jeswine, 1125 Livingston Ave., Helana Walter Jundy, 1511-Sth Ave., N., Y. M.C.A. 101-Ist Ave., N., Second

NEBRASKA

First Wed. of each month, 8 p.m. Every other Sunday 7:45 p.m.

Westinghouse Laboratory of St. Paul's School

RSEY 82 Broad St., Rear Community House, Bloomfield Recreation Hall, Taylor Park, Main St. & Ridgewood Rd., Millburn, T. Rear Community

- Bridgeton Fire Hall
- Old School House, Moon Tract, Morrisville-YardieyRoad (about 1 mile west of Trenton Ave., Morrisville, Pa. C. Robert Reybolt, 163 Stover Ave., No. Arlington Steelman Business School, 4th Filoor, 25 Broadway, Camden 37-39 Sherman Ave., Jersey City, Corner of Franklin St.

556 Main St., (3rd Floor), Bethlehem

hem Newark Y.M.C.A. annex, 107 Hal-sey St., Newark W2BQY, 15 Messenger St., Toms River one month; W2AWR, 118 4th St., Beach Haven the next month Room 409 of the Y.M.C.A.

Engineering Bidg., Rutgers Uni-versity, Bleeker Place, New versity, Bleeker Place, New Brunswick American Legion Hall, Graisbury

Ave., Audubon Star Wheelmen Ass'n, 449 Mar-shall St., Elizabeth

Orta At homes of members, in rotation. See secretary for information as to meeting place 740 Prospect Ave., Bronx Corner of East 156th St., 2 blocks from Prospect Ave., station Club room, Blauvelt on the West

Highway, on the Leiper ern estate

Members' homes

Basement 1163 Wheeler Ave.

Homes of members

Calvary Episcopal Church, 966 Bushwick Ave., (near Grove St.) 966

Calvary McAve., (near Grossen Bushwick Ave., (near Grossen Brooklyn Putble Library, 503 W. 145th St., N.Y. O. Cor. of Atlantic Ave., & Court St., Oceanside, L. I. Gratwick Laboratory, 113 High St., Buffalo

Flatbush Chamber of Commerce. National City Bank Eldz., Church and Flatbush Ave., Brooklyn Central Y.M.C.A. Auditorium on Gibbs St., Hornell W2AMO, 79 Clinton St., Staple-ton, Staten Island Central Queens Y.M.C.A. 89-25 Parsons Blyd., Jamaica

Y.M.H.A., Cor. Montgomery and Jefferson Sts., Syracuse Y.M.H.A., 284 So. 9th St., Brook-Upn

Y.M.C.A. (Greensboro)

Charlotte Chamber of Commerce Clubhouse on Bellvue St., Ard-more, Winston Salem, near Westover Golf Club

NORTH DAKOTA

Clubroom, Booth 12 in Grandstand at County Fairgrounds on South Fourth Ave.

Dates 2nd and 4th Tuesdays of each month Every Wednesday night at 8:00. Code practice at 7:00

Every Wednesday night S:00 p.m. 2nd and 4th Friday eve-nings of each month

1st and 3rd Wednesdays of

2nd & 4th Tuesday of each month 8:30 p.m. For Trustees first Tuesday each month. Code classes every Sat. night 10 p.m. Thursday of each week

Every Tuesday evening 7:30 p.m. Every second Monday of each month Tuesday evening

Every Friday evening 8:30

2nd & 4th Tuesdays every month 8:00 p.m.

2nd & 4th Mondays of each month

Every Wednesday 8:00 p.m.

Last Sunday of each month

Every Friday 7:30 p.m. to 11 p.m. Every other Friday evening

1st and 3rd Monday of each

2nd and 4th Saturdays of the month except during July & Aug. Every second and fourth Friday 8:30 p.m.

1st and 3rd Thursdays 8:30

Every Friday evening at 8:00 8:00 8 p.m. Friday nights on al-ternate weeks in the month beginning with the first Friday in the month lst and 3rd Tuesdays

Every Monday 7:30 p.m.

1st & 3rd Fridays of each month 7:30 p.m. Every other Wednesday 7:30 p.m. January 6 and every two weeks thereafter

Wednesday

7:30

43

Every fourth Saturday

Every Friday 8 p.m.

Every Friday 8:30 p.m.

every

hird Thursday month

Third

Every Friday

Every Friday

month

p,m

Every p.m.

Twice a month

each month

Every other Friday

Club

- Bluffton Amateur Short Wave Radio Club Buckeye Short Wave Radio
- Ass'n he Cleveland Amateur The
- The Cleveland Traffic Ass'n Cleveland Heights High School Amateur Radio Club Cleveland Heights
- Amateur Radio Club Columbus Amateur Radio
- Ass'n The Lakewood Radio Club
- Maumee Valley Radio Ass'n
- The Mike and Key Club
- Norwalk Amateur Radio Ass'n The Ohio Northern Univer-sity Radio Club
- QRK Amateur Transmitting Club of East Liverpool, Ohio
- Frederick Amateur The Radio Club Tulsa Amateur Radio Club
- Key Clickers Club
- Coos Bay Amateur Radio Club
- Deforest Club of Grant High School Rose City Amateur Radio Club
- Valley Radio Club
- Amateur Transmitters Ass'n of West Pa. Beaver Valley Amateur Radio Club Chester Radio Club
- "CQ" Club
- Electric City Radio Club
- Erie Amateur Radio Club
- The Frankford Radio Club
- Haverford College Radio Club
- Lansdowne Radio Ass'n
- Lehigh Valley Amateur Radio Club Quakertown Amateur Radio Club
- The Sylvania Transmitting Amateur's Ass'n * Western Radio Club of the West Philadelphia High School The Western Radio Com-munication Society The Wilkes-Barre Amateur Radio Club The Williamsport Radio Club

- The
- Associated Radio Amateurs of Southern New England, ___Inc.
- The Providence Radio Ass'n
- The Aberdeen A Radio Ass'n Redfield Amateur Club Amateur Radio
- Chattanooga Amateur Radio Chuh
- Corpus Christi Radio Club Dallas Amateur Radio Club
- The
- he Galveston Amateur Radio Club * Affiliation pending.

44

- Secretary Meeting Pla Wentz, 118 E. Elm St., 107 ½ South Main St.
 - Russell Karg, 2155 W. 81st St., Cleveland Harold Greenberger, 2985 Wash-ington Blvd., Cleveland Heights

 - D. A. Young, 914 Energy Columbus Frank P. Fix, 2124 West 105 St., Cleveland Lee H. Kemberling (Pres.) 1827 Cone St., Toledo Donald Heisner, 1305 14th St.,
 - Lorain
 - Homer Lawrence (Pres.) 16 So. Garden St. John W. Howard, Phi Mu Delta Fraternity, Ada
 - Kenneth E. Wright, 938 Railroad St., East Liverpool
 - OKLAHOMA OKLAHOMA Wen Fry, 319 N. 11th St., 1021/2 West Grand Ave., Frederick Frederick Owen Fritz Ossenbeck, 1708 So. Newport, Tulsa V. Ball, 315 W. Hazel, Ponca City Α.

 - PENNSYLVANIA PENNSYLVANIA R. M. Francis, 3577 Elmhurst St., Eighth Floor City-County Bldg., Pittsburgh, Pa. John S. Thel, 1031 Indiana Ave., The Penn Beaver Hotel, Brighton John S. Theil, 1031 Indiana Ave., Monaca, Frank D. Gorman, 330 Taylor Terrace, Chester A. C. Brown, 60 N. 63rd St., Philadelphia

 - James Porter. 1009 N. Taylor Ave., Erie Frances V. Rice, 202 E. Gorgas Rice, 202 E. Gorgas ances V. R. Lane, Phila.
 - Robert F. Hunsicker, Haverford College, Haverford
 - Russell Simons, P. O. Box 4, Lansdowne George Hart, Raubsville
 - Willis P. Smell, S. Main St., Quakertown
 - K. S. Walborn, 2. Bradford Frank K. McNaul, Jr., 2517 So. Pershing St., W. Philadelphia 719 S. 52nd S. Walborn, 27 Melvin Ave.,

 - John W. Callaghan, 719 S. 52nd St., Philadelphia Walter Riley, 431 George Ave., Wilkes-Barre F. Alan Glaes, 31 Washington Blvd., Williamsport

 - Edwin Biltcliffe Jr., 171 Mendon 54 Kelley Ave., E. Providence Ave., Pawtucket
 - Thomas O'Connell, 432 Friendship Reservoir & Ansel Aves., Provi-St., Providence

J. F. DeBar Galveston

- B. Juell, 505 S. State St., ŦE.
- Aberdeen Albert Dobratz, Redfield
- TENNESSEE W. F. Gamble, 120. St., Chattanooga F. Gamble, 1231 Worthington Members' homes
 - TEXAS
- Ethel Henderson, 1107 Coleman Office of Oak Park Addition Ave., Corpus Christi C. D. McCary, 2710 Gratton Ave., Chamber of Commerce Bi-balas J. F., Debarbieris, 4701 Ave. 014 Club rooms, 4016 Avenue M
 - Bldg.

Meeting Place

Dates

Every Monday night 8:30 Every other Tuesday

Every Wednesday evening

Alternate Fridays 8 p.m.

Every Friday 8:00 p.m.

Every Friday night

1st and 3d Tuesdays

Every Tuesday night 8

p.m. Every Thursday 8:00 p.m.

2nd and 4th Thursdays

Every other week starting Jan. 23 Every Friday night

Every other Wednesday

First Friday each month ist and 3rd Wednesday of

each month Every Thursday 8 p.m.

Every Tuesday at 7:30 p.m.

2nd & 4th Monday of each

2nd & 4th Tuesday each month 8:30 p.m.

2nd & 4th Tuesday of each month at 7:15 p.m. (No meetings during summer vacation.) 1st & 3rd Thursdays of each

Every Tuesday at 7:45 p.m.

First Sunday of each month 7:30 p.m. Every Monday 2:30 p.m.

2nd & 4th Monday of each month 1st & 3rd Thursdays of the

Every Monday 8:30 p.m.

Every Friday 8:30 p.m.

Every Friday 8:00 p.m.

1st & 3rd Tuesday of each month 8:15 p.m. 1st & 3rd Thursdays of each month

Last Friday each month

1st & 3rd Friday of each month 8 p.m.
1st & 3rd Fridays of each month 8 p.m.
Every Tuesday 8 p.m.

QST for

month Every other Friday

month

month

Business meeting every fourth Friday Every Tuesday 8:00 p.m.

Every Wednesday

- In rotation at members' homes, alphabetically During summer at WSGQU, 3645 Cummings Rd., Cleve, Hts. During school year at Heights High School, Cleve, Hts. 58 E. Gay St., 4th floor, O.N.G. Armory, Columbus 13666 Detroit Ave., Lakewood
- II. S. Armory Toledo
- Doberty Men's Fraternity Rooms in the O.P.S. service bidg., Olive St., Elyria Central School Bidg., 3d foor, East Main St., Norwalk Left Bidg. on the campus of Ohio Northern University, So. Main St., Ada Rear of 901 St. George St., East Liverpool OMA
- Every Monday 7:15 p.m. 2nd & 4th Tuesdays of every month

- Room 207, Public Service Bldg., 6th & Main, Tulsa Club shack, located in the Conoco Playgrounds, 214 miles east of

- City City OREGON George W. Worthley, 635 South Junes G. Kirwan, 4524 NE Broad-way, Portland Bradley Thompson, 1860 Willa-Bradley Thompson, 1860 Willa-mette St., Eugene Menter

 - Ave., Rochester 1013 Butler St., Chester
 - Rear basement of the residence of faix4 Morris Park Rd., Over-brock, Philadelphia Just west of Blind Institute, Reception Rooms of broadcasting station WQAN, Scranton
 Club Rooms, 4th Floor of the Y.M.C.A.
 Portable Schoolhours, Chelten-ham Ave. & Oakland St., Frank-ford, Philadelphia
 Radio room in Sharpless Hall, Haverford College, Haver.ord Rear basement of the residence of

 - 16 N. Wycombe Ave.
 - Benj. Achey's Sons Office Bldg., 2nd Floor across Railroad tracks at Phila. & Reading Station Third floor, City Bldg., Bradford
 - Rooms 224, 226 second floor west in West Philadelphia High

 - in West Philadelphia High School Dietrich's Hall, 60th & Girard Ave., 3rd floor, Philadelphia 427 George Ave., Wilkes-Barre. Phone 3-2255 Williamsport Y.M.C.A.

 - SOUTH DAKOTA
 - Aberdeen Y.M.C.A.
 - Room 38, Issenuth addition, North Main, Redfield

sider other possible factors.

Club Secretary Meeting Place Meeting Mee San Antonio Radio Club Vic C. Besancon, 1320 Fresno St., St. Anthony Hotel, San Antonio San Antonio Lon G. Wainman, 512 Myrtle Ave., P. O. Box 1433, El Paso Mrs. J. R. Martin, 816 10th St., Wichita Falls Club room, El Paso Electric Co., 504 West San Antonio St. Nafziger Bldg., Cor. Magnolia and Smarsh Sts. Transmitting Amateur Ass'n Wichita Falls Amateur Radio UTAH UTAH South St., Salt Lake City Lake City Dick VIRGINIA Josby Room 201 Central Y.M.C.A. Lloyd L. Huckstep, 1609 Mosby Room 201 Central Y. St., Richmond D. L. Webster, Jr., Co. N, V.P.I., Patton Hall at V.P.I. Blacksburg Diavasouis WASHINGTON The Amateur Radio Club of Bill Beach, 5621 Park Road, Y.M.C.A. Bidg., Room 610, 4th Seattle Radio Club of Tacoma, Ind. C. J. Ganes, 5420 Thompson Ave., Clubhouse, 1462 So. Oakes St., Seattle C. L. Ganes, 5420 Thompson Ave., Tacoma (Send communications to clubhouse) Tacoma N. B. Slee, 905 East 18th Ave., Spokane, Wash. James Whitman, 4836 38th Ave., Coeur d' Alene Hotel Room 224, Roosevelt High School, E. 66th St. and 15th Ave. ROUM 224, ROOSEVEI High School, E. 66th St. and I5th Ave., N.E., Seattle Assembly room of the Pacific Power & Light Company Club rooms, 2nd floor of Y.M.C.A. Bidg., 6 South 4th St. N. E., Seattle Vance C. Prewitt. 221 South Roosevelt St., Walla Walla Albert Mowery, 302 N. 2nd Ave., Yakima Yakima Yakima C. J. Thompson, Box 82, Bluefield Ross J. Arrick, 136 North 11th St., Wheeling Wheeling West Virginian Hotel (telephone 2349L or 625 for information) City-County Bidg., counter of 16th & Chapilne Sts., Wheeling WISCONSIN A. D. Sanial, 424 Cass St., La Edison Steam Electric Plant at the Crosse Louis A. Wollaeger, 1606 Martha Washington Dr., Milwaukee Bob Johnson, 1239 So. River St., Trustee's Room of the Milwaukee Public Library Determined by vote at each pre-ceding meeting Eau Claire Harold Reynolds, 1008 East Ogden Ave., Milwaukee Robert Artman Vocational School Bldg., Room 2 CANADA Nova Usually a dinner in the Basement Dining Room of the Home Dainties Cafe, 8th Ave. W., R. J. Dunn, c/o Bank of Nova Scotia, Calgary, Aita. Calgary Clubhouse, 2961 E. 5th Ave., Vancouver, B. C. Radia Room, Free Press Bldg., Winnipeg, Man. Ed S. Brooks, 2961 5th Ave., E., Vancouver, B. C. Earl Harp, 116 Lipton St., Winnipeg, Man.

TEXAS-Continued

 $\mathbf{S}_{\mathrm{tors,\ either\ with\ Type\ 10\ or\ 46\ tubes,\ are}}^{\mathrm{OME\ fellows\ using\ low-power\ Class\ B\ modula-tors,\ either\ with\ Type\ 10\ or\ 46\ tubes,\ are}$

getting swell results. Others sound not so good.

Those experiencing punk quality of course follow

the line of least resistance and blame everything

on the Class B system as such, neglecting to con-

Now the worst that can be said of Class B as a

Club rooms, 1816 Ottawa St., E., Every second Wednesday Windsor, Ont. Distortion With Class B Modulation

> conditions distortion of as much as 15% is lost on most ears. We have used a pair of '10's in Class B for the power stage in a public-address amplifier that ran a trio of 10-watt speakers for all they were worth, and with better high-level quality than the same horns put out with the 20-watt Class A amplifier they were used to; and the lowlevel output was OK, too.

Most of the distortion troubles with Class B arise not because the system is used but because it is abused. The people who have trouble with it are the same kind that have the same type of trouble with Class A modulators and are not unlike those who expect a \$125 microphone and a

Dates Every other Friday night with meeting on January 6, 1933 Every Friday 8 p.m.

2nd & 4th Friday of each month 1st & 3rd Tuesday

Every other Thursday 8 p.m. starting Jan. 5, 1933

Every Tuesday 8 p.m.

Every Wednesday 7 p.m.

Every Tuesday 8 p.m. Tuesdays 8 p.m.

Mondays 8:00 p.m.

very Tuesday of th school year at 3:20 p.m Every the

Every other Thursday

Every Friday 8 p.m.

Each Sunday

1st & last Friday of each month

First Tuesday of every month except June, July and August Thursdays 8:00 p.m.

Last Tuesday of each inonth Wednesday nights 7:30

Every Thursday 8:00 n.m.

Once a month at 6:45 p.m. (No regular date)

Every Tuesday

Thursday evenings, except during June, July, Au-gust & September 4th Tuesday

1st & 3rd Wednesdays

nd & 4th monthly 2nd Saturdays

45

Room 107, Regina College, College Ave., Regina, Sask.
306 Degnaulniers Blvd., St. Lambert, P. Q.
2024 Carnarron St. & members' homes. Inquire phone E-2729
At VE2AP, 4334 Westmount Ave., Westmount, P. Q.
Various homes of members Arthur Driver, 1900 Robinson St., Regina, Sask.
B. E. Franklin, 4405 Hingston Ave., N.D.G., Montreal, P. Q.
David Scholes, 1748 Davie St., Victoria, B. C.
Rohert Prisslek, 27 Bellevue Ave., Westmount, P. Q.
B. Trainer, 4 Shornellife Ave., Toronto 5, Ontario
Arthur Walker, 320 Mill St., Sand-wich, Ont.

Utah Amateur Radio Club

Houston

Club

Richmond Short Wave Club The V.P.I. Short Wave Club

Radio Operators' Club

Roosevelt High Radio Club

Walla Walla Amateur Radio Ass'n Yakima Club Amateur Radio

Bluefield Amateur Radio

Club The Ohio Valley Amateur Radio Club

La Crosse Radio Amateur Club

The Milwaukee Radio Ama-teurs' Club, Inc. Northern Wisconsin Radio

Club The School of Engineering Radio Club Sheboygan Radio Amateurs' Club

Alberta Radio Experimenters Ass'n

British Columbia Amateur Radio Ass'n, Inc. Manitoba Wireless Experi-menters' Ass'n

Regina District Radio Ass'n

South Shore Radio Club

Victoria Short Wave Club

The Westmount Radio Club

Wireless Ass'n of Ontario

Frontier Radio Club

Arthur Driver, 1900 Robinson St.,

corner of Front & Jay Sts.

Twice monthly 1st Friday

crystal in the oscillator to compensate for all the deficiencies in the outfit. In most cases the modulator is simply overloaded. When a modulator is rated at 25 watts output, and 100 ma. input to the Class C amplifier at 500 volts is specified to give a modulator load of 5000 ohms (see the Handbook), these ratings are meant to be observed. Class C amplifier plate current of 130 ma. or so may seem little different from 100 ma. on the meter. But it means dropping the modulator load resistance from its rated 5000 ohms to less than 4000 ohms — and giving it a severe handicap. Don't overload the modulator and expect full output without distortion.

Another source of distortion on the peaks is tubes of the wrong kind in the Class B sockets. In our experience every Type '10 tube that had an oxide-coated filament was a bad actor. The trouble with such tubes is that the grids "go positive," or start to emit electrons, when the tube works hard. It seems that such grid emission is almost inevitable with oxide coated filaments because some of the active filament material will get on the grid. Then, when the grid gets hot, it begins to act like a cathode. The grid current, instead of flowing from grid to filament, in the external circuit, actually reverses and flows the wrong way. That's bad business. If oxide filament tubes must be used, keep the excitation (and hence the output) below the level where distortion starts - or put in tubes with thoriated filaments. At plate voltage of 500, thoriated-filament Type '10's in Class B will push out as much as 40 watts of audio, we have found, without distressing distortion. The plate voltage must stay put over the varying load range, of course, because poor supply voltage regulation will give distortion on its own hook. That requirement is easily satisfied by using a mercury-vapor type rectifier and a swinging input choke in the filter.

-J. J. L.

An early morning CQ from W2BJP raised VE1AS, who thereupon volunteered the information that the only reason he was awake at such an hour was that the house was on fire! Further explanation revealed that the noise of firemen chopping away in the basement had awakened him. Which would seem to prove, we think, that VE1AS is hardly an excitable individual.

From VE2BT comes a page from a ham catalog offering a well-known manufactured receiver equipped with a "special election-coupled oscillator!" We suppose the set is at its best on certain November days.

W5AEJ has worked Japan three times on 'phone, using a 50-watter with grid modulation. The dope is in the Experimenters' Section in November, '32, QST.

Not long ago W6DOO worked W2DOO. No doubt that sort of thing has happened lots of times before, but here's some more: Both these hams have the same name, G. Siegel, and an exchange of QSL's showed that both had crystal transmitters with 47 oscillators and 852 amplifiers, both have the same kind of antennas and their frequencies are only 50 kc. apaft! Neither had ever heard of the other before the QSO.

W4AAE (working a station that had lots of punch), "You sound like an 852."

Other station coming back, "Thanks, am using a 204-A!"

W4AAE now keeps his ideas about the other fellow's station to himself.

Information Service Rules

PROMPT handling of inquiries concerning amateur equipment and problems will be greatly facilitated if the following rules are observed when writing to the A.R.R.L. Technical Information Service:

1. Before writing, consult The Radio Amateur's Handbook and your files of QST. Nine times out of ten you will be able to find the answer in QST or the Handbook.

2. If reference is made to the Handbook, mention the page and the edition to which you refer. If reference is made to QST mention the page and issue you have in mind.

3. Write on one side of the paper only, and use a typewriter if possible.

4. Number the questions and make a separate paragraph for each question. Make the questions as brief and as direct as possible.

5. Make diagrams on separate sheets of paper and fasten them to your letter with a pin or paper clip. All diagrams should be schematic — do not send pictorial diagrams.

6. Print your name and address in full on each sheet of paper. A return address on the envelope is not sufficient, as the envelope is destroyed by the office manager as soon as the letter is opened.

7. Keep an exact copy of your questions and diagrams, and mention that you have done so.

8. Do not ask for opinions on, or comparisons of, business concerns or their products.

9. Enclose postage for the reply but do not send an envelope. It is much more convenient for us to use our own envelopes with our stationery.

10. Address all questions to the Technical Information Service, American Radio Relay League, 38 La Salle Road, West Hartford, Conn.

Any back copies of QST to which we refer you may be obtained from our Circulation Department for twenty-five cents each.

The observance of the above rules will be mutually beneficial.


for the



An M.O.P.A. Transmitter Using **Receiving Tubes**

By Philip Neil, VE3PN*

FOLLOWING is a description of a transmitter, using receiving-type tubes throughout, which has recently been put into service at VE3PN. As shown by the circuit diagram, Fig. 1, it consists of a series-feed Hartley oscillator using a Type 56 tube, a Type 24 buffer or doubler, a second buffer stage with a pair of 24's in pushpull, and a final stage with a pair of 46's in push-



AN INSIDE VIEW OF THE RECEIVING-TUBE M.O.P.A. Showing how the compartments are divided off for the various stages. The plate and antenna coupling coils in the final stage compartment are mounted on porcelain stand-off insulators.

pull. The accompanying photograph is an inside view of the transmitter and shows the layout.

The box in which the transmitter is built is made of $\frac{3}{32}$ -inch aluminum and is 8 inches high by 24 inches wide by 10 inches deep. The panel is bakelite, 8 x 24 inches. The inside shelf on which tube sockets, coils, etc., are mounted is made from pieces of bakelite salvaged from the junkbox. It is mounted about 134 inches above the bottom of the cabinet. The oscillator is in the compartment at the extreme right, the other stages following in regular order to the left. All tuning condensers and meters are mounted on the panel, as is also the keying jack, J in Fig. 1. Radio-frequency chokes, by-pass condensers and resistors are mounted below the shelf. The neutralizing condensers for the 46's in the last stage are Pilot midgets cut down to 4 rotor and 3 stator plates, double-spaced, and the neutralizing setting will be found to be at about half capacity. The radio-frequency chokes in the transmitter

*452 Runnymede Rd., Toronto, Ont.

are sectionalized affairs wound on slotted forms made from large-size wooden thread spools. The flanges at each end of the spool are turned down flush with the spool and four slots cut in at regular intervals. Each slot is ¹/₄-inch wide and ¹/₈-inch deep. The slots are wound full of No. 30 d.c.c. wire and the finished choke is then baked in wax. Regular manufactured chokes could be used instead, but these are inexpensive and easy to make if one has access to a wood-turning machine. R.f. chokes mounted near coils should be shielded; a simple shield made of tin foil has been found to be perfectly satisfactory for this purpose.

> Tuning and adjustment of the transmitter are the same as with other oscillator-amplifier transmitters. Specifications are given for coils for the 7- and 14-mc. bands, the two in which VE3PN is chiefly interested. Suggested specifications for 3.5 mc. would be: for L_1 , 12 turns similar to the 5 turns for 7 mc.; for L_2 and L_3 , 30 turns, center-tapped, on tube bases; for L_4 , 20 turns No. 12 wire wound on a 2½-inch form of sufficient length to mount in the same way as the coppertubing coils for the higher-frequency bands. The 56 oscillator will draw about 12 milliamperes under load; the 24 buffer-doubler takes about 8 ma., the push-pull 24's approximately 20 ma.

(both tubes) and the final stage between 110 and 130 ma.

The radio-frequency choke in the negative power-supply lead to the 46's, shown in Fig. 1, has been found necessary to prevent the final amplifier from reacting on the preceding stage. In this connection, it is also important that the shields between stages be continued below the shelf, particularly between the last two stages. Shielding between the oscillator and bufferdoubler does not seem to be absolutely necessary, but is nevertheless advisable.

The meters indicated in Fig. 1 are as follows: oscillator plate, 0-15 ma., buffer-doubler, 0-15 ma., push-pull buffer, 0-25 ma., final stage, 0-200 ma. All are Readrites, mounted on the panel at the top of each stage compartment. The filaments of all tubes are heated from the same source, although the final stage has a separate plate supply.

Straightening Out Single-Wire Feed

Having concluded a series of tests and experiments with the single-wire feed antenna I would like to pass some good practical dope to other amateurs who are hunting around for some definite and accurate way to tune such an anantenna system the feeder should be arranged to run at right angles to the flat-top portion at least one-quarter of its entire length. Sharp bends in the feeder should also be avoided.

To make rapid comparisons of currents with the dummy antenna and feeder, a single-pole double-throw switch should be connected in so

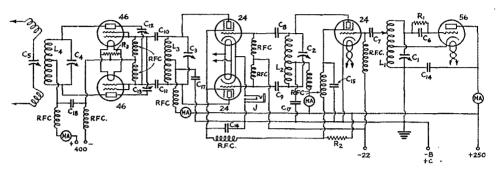


FIG. 1 — CIRCUIT DIAGRAM OF VE3PN'S M.O.P.A. TRANSMITTER ble condenser. R1 — Variable grid leak (Pilot Resistograd).

R.

 $R_3 - G$ $L_1 - G$ $L_2 - G$

L

- 8600 ahme

with No. 18 wire.

 $\begin{array}{l} C_1 & \longrightarrow 500 \text{-}\mu\mu\text{fd. variable condenser.} \\ C_{1} & \longrightarrow -100 \text{-}\mu\mu\text{fd. variables.} \\ C_{6} & \longrightarrow 500 \text{-}\mu\mu\text{fd. variable.} \\ C_{6} & \longrightarrow 250 \text{-}\mu\mu\text{fd. fixed.} \\ C_{7} & \longrightarrow 500 \text{-}\mu\mu\text{fd. fixed.} \\ C_{7} & \longrightarrow 300 \text{-}\mu\mu\text{fd. fixed.} \\ C_{10} & \longrightarrow 250 \text{-}\mu\mu\text{fd. fixed.} \\ C_{10} & \longrightarrow 120 \text{-}\mu\mu\text{fd. fixed.} \\ C_{10} & \longrightarrow 120 \text{-}\mu\mu\text{fd. fixed.} \\ C_{10} & \longrightarrow 110 \text{-}\mu\text{fd. fixed.} \\ C_{10} & \longrightarrow 110 \text{-}\mu\text{fd. fixed.} \\ C_{10} & \longrightarrow 100 \text{-}\mu\text{fd. fixed.} \\ C_{10} & \longrightarrow 100 \text{-}\mu\text{fd. fixed.} \end{array}$

tenna system. The idea conveyed here is not original, being a copy of the method used by United Airlines engineers in tuning their antenna systems.

The figures in the Handbook show that the feeder is attached at a point on the flat-top distant from the center by a length equal to 14% of the entire length of the flat-top portion. The length of the feeder is of course optional. With such an arrangement, the feeder will have a characteristic impedance of 500 ohms.

Now if the transmitter is tuned to a frequency which resonates exactly with the flat-top radiating portion of the antenna, and if the feeder is attached at the correct point, the r.f. current in the feeder and the plate current drawn by the final amplifier will exactly match the readings when the transmitter operates into a dummy antenna consisting of 500 ohms of non-inductive resistance. Such a dummy may be rigged up of carbon lamps — not Mazda or tungsten, which have some inductance --- the size of the lamps being determined by the amount of power output. Here at W6AEW, I am putting out .5 ampere r.f. into the feeder, and use four 120-volt 120-watt lamps in series. Such a dummy is good from .4 to 1.5 amps r.f. and will serve everything from medium power up to and a little over 1 kw. output. Between these two figures, this dummy has a pure resistance of 500 ohms. Parenthetically, before one starts pruning and tuning the J-- Closed circuit jack. that the transmitter can be switched quickly from one to the other. Connect the switch blade to the tap on the transmitter tank coil; one jaw goes to the dummy the other and of mich comes head

– 8600 ohms. – Center-tapped resistor, 20 ohms. – 5 turns No. 18 wire on 2-inch form. Ls – Center-tapped coils wound on tube bases; 14 turns total for 7000 kc., 6 turns for 14,000 kc., both

- 12 turns copper tubing on 2½-inch diameter for 7000 kc., 6 turns same for 14,000 kc.

tap on the transmitter tank coil; one jaw goes to the dummy, the other end of which comes back to the low-potential end of the tank; the other jaw goes to the feeder.

First, tune the transmitter with the dummy as a load. Do an accurate job of it, and use your meters. The meters should not have too great a range. The chap who has a 0-1 or 0-1.5-ampere r.f. meter and an accurate milliammeter in the final amplifier can do an excellent job of tuning up. Now throw the switch to the outside antenna without touching any adjustments on the transmitter, and observe the readings. If by a stroke of luck the antenna length and feeder position are right, the meters will read exactly the same when the transmitter is connected either to the outside antenna or to the dummy. Chances are, however, pruning and tuning will be necessary.

I would suggest that first the feeder be tuned for the correct position. At first move the feeder a foot at a time and note which way the meters go. It will be quite apparent if you are going in the wrong direction. The final and accurate adjustment will require moving the feeder an inch or two at a time. If attaching the feeder at various points within reasonable distance of the 14%point does not bring about a match, it is an indication that the frequency of the transmitter does not resonate with the flat-top portion of the an-

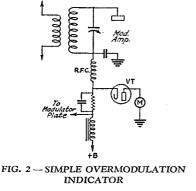
tenna. If crystal control is used, pruning the antenna is in order. Cut off or add on about two feet at first. Then go through the process of moving the feeder around. If you added antenna where it should have been shortened, it will show up because in sliding the feeder around the match will be further off than before. Cut off the length added, plus a couple feet more. Now tuning the feeder will bring closer results. Keep this up until the absolute match is found. If a self-excited oscillator is used and frequency can be shifted at the transmitter, no pruning or adding will be necessary unless the antenna tunes out of the band, or one desires to work at some particular spot. Merely shift the frequency at the transmitter and watch the feeder current. The feeder current can be matched by this method, but if the feeder is attached at the wrong point, the plate current will differ from the reading shown when on the dummy. As the correct point is approached, the plate current will come nearer the match. And so, back and forth, until the objective is reached - a perfect match on dummy and outside antennas.

As for results, I can safely say that time spent getting this antenna system tuned up properly is worth while, as it certainly increased my DX per dollar. Also, I_2R will give you the power output, from which the efficiency can be computed. And that will show up many things which may lead to further studies to increase the watts per dollar.

-J. H. Gurr, W6AEW-W6ZZCD

Overmodulation Indicator

The circuit of Fig. 2 is contributed by Howard A. Seyse, W8AGW, as a quite simple but effective indicator of that most common ailment of amateur 'phones — overmodulation. The only addition to the ordinary "100% modulation"



circuit is a rectifier tube, VT, and a low-range milliammeter, M. The other circuit components shown in Fig. 2 are the usual modulation choke,

dropping resistor and by-pass condenser, as well as the tank circuit of the-modulated amplifier.

W8AGW explains the operation of the device as follows: With full 100% modulation the carrier will at certain parts of the audio cycle be reduced instantaneously to zero amplitude, but if the modulation percentage is greater than 100%these negative peaks or modulation "valleys" will be widened out, making discontinuities in the carrier and resulting in distortion. The peaks are cut off as far as useful radiation is concerned, but in effect they are pushed across the zero line and when that happens the plate voltage on the modulated amplifier actually reverses. This reversed voltage is rectified by the vacuum tube and the resulting current read by the milliammeter. So long as the transmitter is not overmodulated, however, no reading will be observed on the milliammeter dial.

Almost any type of tube can be used in the rectifier. Its plate-to-filament insulation must be good enough to stand the plate voltage on the modulated amplifier plus the modulation peak voltages, as must also the insulation of the filament transformer. Tubes of the 45, 80, 12-A, 10 and 50 types have been used by W8AGW with equal success. The milliammeter may be any low-range instrument, preferably having a full-scale reading between 1 and 25 milliamperes.

A Single-Tube Converter By R. B. Kingsbury*

Most ham receivers are operated with headphones, which are not very well adapted to letting the rest of the family hear the interesting things going on in the region below 200 meters. But with a couple of midget condensers, some coils and a few other odd parts it is quite easy to make a converter which will do the trick if one has a sensitive broadcast receiver. The outstanding features of the circuit, Fig. 3, described here are simplicity and very low cost; nevertheless it will give excellent results.

The converter will couple into any sensitive receiver using a screen grid tube in the first r.f. stage. No external power sources are required, since filament, screen and plate voltages are picked up from the broadcast receiver itself through the adapter plug — an old 5-prong tube base — which replaces the first r.f. tube in the receiver when this tube is placed in the converter.

The circuit resembles that of an ordinary single-tube regenerative receiver. The plug-in coils are wound on tube bases (only 4 prongs are necessary), both windings being in the same direction with the plate and grid terminals at the extreme ends to insure oscillation. The spacing between L_1 and L_2 will depend upon a number of factors and can be determined by experiment. *215 N. 11th St., Wilmington, N. C.

The prime requisite is that the tube must oscillate. The primary coil is fixed and consists of 6 turns of No. 16 d.c.c. wire so placed that it surrounds the lower part of the plug-in coil when the latter is placed in its socket.

Several values of grid leaks should be tried. A 5-megohm leak has been found to be entirely satisfactory in most instances, however.

There will be one spot on the tuning dial of the broadcast receiver at which the converter will be the most sensitive. This spot must be determined

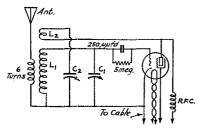


FIG. 3 - SINGLE-TUBE CONVERTER CIRCUIT

Ci. C: - 50-µµfd. midget condensers. RFC -- Short-wave choke (this choke must be big enough to permit the tube to oscillate but not big enough to choke off the if, signal fed through the plate wire to the broadcast receiver. Use a small choke.) 2500 bit - 12.20 turner 1.2 turner Coils -

by the builder himself, but the writer suggests that the receiver be tuned first to a frequency setting close to 800 kc. If this combination does not work well then another setting should be tried until the correct one is found.

Instructions for operating are very simple:

First: Remove the 1st r.f. tube from its socket and put it in the converter.

Second: Place adapter plug in vacated socket of the receiver.

Third: Plug one of the coils in the coil socket of the converter.

Fourth: Turn on switch in broadcast receiver and you are now ready to begin tuning in the short waves.

The broadcast receiver can be used as a vernier tuning control after a signal has been brought in, performing this function simply by changing the setting of the intermediate frequency. Should a broadcast station be coming in through the shortwave signal the offending signal can be entirely eliminated by shifting the intermediate frequency and then retuning the converter to bring in the desired one.

To log the converter, simply make a note of the setting of the broadcast receiver and the converter setting at which the signal was heard. Changing the intermediate frequency changes also the dial setting on the converter.

If the converter has been wired properly and the receiver used in conjunction with it is at all

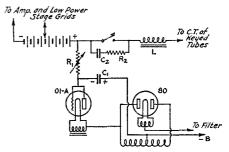
modern no trouble should be experienced in bringing in foreign broadcasting stations in eastern U. S. as well as all kinds of domestic short-wave broadcast and amateur 'phone signals.

(EDITOR'S NOTE. - The ultra-simple type of converter, in which the functions of oscillator and first detector are combined in a single tube, is particularly subject to image interference and two-spot tuning. For casual listening, however, a converter such as Mr. Kingsbury describes can be built in a comparatively short space of time, whereas under the same circumstances the construction of a more elaborate converter might never be attempted.)

Another Blocked-Grid Keying Arrangement

A blocked-grid keying system which does not require a separate source of blocking voltage and which permits grounding the filament transformers of the keyed tubes as well as the negative power supply line is shown in Fig. 4. This diagram shows the essentials of the keying arrangement used by Bob Eubank, W3AAJ. An additional advantage is that the current in the key circuit is small so that thump elimination is not difficult even with a transmitter of sizable power.

The principle of the keying scheme is the familiar one of adding high bias to the grids of the keved tube or tubes when the key is open and shorting it out when the key is closed. In this case the additional or blocking bias is secured



4 --- BLOCKED-GRID KEYING WITH BIAS FIG. SECURED FROM OSCILLATOR PLATE TRANS-FORMER

- 500-volt filter condenser, 1 µfd. or more.

 $C_1 \longrightarrow 500000$ plat: Tomaenser, 1 plat or more. $C_2 \longrightarrow 5$ plat, 300-volt rating. $R_1 \longrightarrow Bradleyohm, 1000-100,000 ohms.$ $R_2 \longrightarrow 350 to 500 ohms.$ $L \longrightarrow App. 2 henrys. Secondary of bell-ringing transformer$ satisfactory.

from the transformer which supplies the plate power for the crystal oscillator. The regular Type 80 rectifier for the oscillator plate is shown for the sake of completeness. The blocking bias voltage is obtained from one side of the transformer and is rectified by a Type 01-A tube. Condenser C_1 acts as a filter; its chief purpose is to build up the rectified voltage to the peak value, however, since filtering in this circuit is not needed. W3AAJ likes the 01-A as a rectifier since it does not pass much current, which reduces sparking at the key. This one has been run on an unused 210 filament winding, showing that the filament voltage is not particularly critical.

The adjustment of the system is quite simple. With the key open, set R_4 for zero plate current on the keyed tubes. When the key is closed the extra bias is taken out of the circuit.

The inductance L, condenser C_2 and resistor R_2 constitute a thump filter which may or may not be found essential.

Standard Frequency Transmissions

Date	Schedule	Station
Mar. 3. Friday	A	W6XK
Mar. 5. Sunday	С	W1XP
Mar. 8. Wednesday	A	W1XP
Mar. 10, Friday	в	W9XAN
,	в	W6XK
Mar. 15, Wednesday	BB	W1XP
	C	W9XAN
Mar. 17. Friday	в	W9XAN
	A	W6XK
Mar. 22, Wednesday	в	W1XP
,	BB	W9XAN
Mar. 24, Friday	BB	W6XK
	Ā	W9XAN
Mar. 25, Saturday	BX	W6XK
Mar. 26, Sunday	ē	W6XK
Mar. 31. Friday	Ă	W6XK
Apr. 2, Sunday	ē	W1XP
Apr. 5. Wednesday	A	W1XP
Apr. 7, Friday	B	W9XAN
	В	W6XK
Apr. 12, Wednesday	BB	W1XP
	C	W9XAN
Apr. 14, Friday	B	W9XAN
(spir) = (= \$	Ā	W6XK
Apr. 19, Wednesday	В	W1XP
	BB	W9XAN
Apr. 21, Friday	BB	W6XK
	A	W9XAN
Apr. 22, Saturday	BX	W6XK
Apr. 23, Sunday	С	W6XK
Apr. 28, Friday	Ā	W6XK
Apr. 30, Sunday	$\overline{\mathbf{c}}$	W1XP

STANDARD FREQUENCY SCHEDULES

Evening Sched. and Time Freq. (kc.)		Time	Afternoon Sched. and Freg. (kc.)		
(p.m.)	A	B	(p.m.)	BB	Ċ
8:00	3500	7000	4:00	7000	14,000
8:08	3600	7100	4:08	7100	14,100
8:16	3700	7200	4:16	7200	14,200
8:24	3800	7300	4:24	7300	14,300
8:32	3900		4:32		14,400
8:40	4000				

Time (a.m.)	Sched. & Freq. (kc.) BX
6;00	7000
6:08	7100
6:16	7200
6:24	7300

The time specified in the schedules is local standard time at the transmitting station. W1XP uses Eastern Standard Time, W9XAN, Central Standard Time, and W6XK, Pacific Standard Time.

TRANSMITTING PROCEDURE

The time allotted to each transmission is 8 minutes, divided as follows:

2 minutes — QST QST QST de (station call letters). 3 minutes — Characteristic letter of station followed by

call letters and statement of frequency. The characteristic letter of W1XP is "G"; that of W9XAN is "O"; and that of W6XK is "M." 1 minute — Statement of frequency in kilocycles and

announcement of next frequency.

2 minutes - Time allowed to change to next frequency.

THE TRANSMITTING STATIONS

W1XP: Massachusetts Institute of Technology, Round Hill Research, South Dartmouth, Mass., Henry G. Houghton in charge.

W9XAN: Elgin Observatory, Elgin National Watch Company, Elgin, Ill., Frank D. Urie in charge.

W6XK: Don Lee Broadcasting System, Los Angeles, Calif., Harold Peery in charge.

REPORT BLANKS

Blanks for reporting on the S.F. transmissions will be sent postpaid upon request. Just send a card or message to Standard Frequency System, · QST, West Hartford, Conn., asking for s.f. blanks.

WWV 5000-KC. TRANSMISSION

The 5000-kc. transmissions of the Bureau of Standards station, WWV, until April 1st will be given every Tuesday from 10:00 a.m. to 12 noon and from 8:00 to 10:00 p.m., E.S.T. Effective April 1st transmissions will be given continuously from 12:00 noon to 2:00 p.m., and from 10:00 p.m. to midnight, E.S.T. The accuracy of these transmissions is to better than 1 cycle (one in five million).

---- J. J. L.

In April QST-A New Type Receiver!

JIM LAMB has cut the cost of singlesignal reception. As a sequel to the hot-dog original S.-S. superhet, which was disclosed in August and September, 1932, issues of QST, he has wangled an entirely new five-tuber that almost rivals its big brother in performance. It's a real superhet, gives honest-to-gosh single-signal selectivity on c.w. and all the selectivity that can be used on 'phone - and has plenty of sock to boot. Best of all, existing tuned r.f. regenerative receivers - like Ross Hull's "Unorthodox," George Grammer's "Rationalized" rig, National SW3, etc. — can be rebuilt into the new S. S. Five at small additional cost. It comes in our next issue. Don't miss it.

• I. A. R. U. NEWS.

Devoted to the interests and activities of the

INTERNATIONAL AMATEUR RADIO UNION

President: H. P. MAXIM

Vice-President: C. H. STEWART

Secretary; K. B. WARNER

Headquarters Society:

THE AMERICAN RADIO RELAY LEAGUE, West Hartford, Conn.

MEMBER SOCIETIES

American Radio Relay League Associazione Radiotecnica, Italiana Canadian Section, A. B. R. L. Deutscher Amateur Sende-und-Empfangs Dienst

Dienst Experimenterende Danske Radioamatorer Liga Mexicana de Radio Experimentadores Lwowski Klub Krotkofalowcow

Nederlandsche Vereeniging voor Interna-tionaal Radioamateurisme Nederlandsch-Indische Vereeniging Voor Internationaal Radioamateurisme New Zealand Association of Radio Trans-New Zealand Association of Radio mitters Norsk Radio Relæ Liga Radio Society of Great Britain Rede dos Emissores Portugueses

Rescau Belge Rescau Emetteurs Francais South African Radio Relay Lengue Suomen Hadioamatöörilii to r.y. Sveriges Sandareamatorer Unión de Radioemisores Españoles Unión Schweiz Kurzweilen Amateur Wireless Institute of Australia Wireless Hociety of Ireland

Conducted by Clinton B. DeSoto

THE first of February found the membership roster of the International Amateur Radio Union augmented by the addition of two new member-societies, admitted to membership as a result of the vote in their favor registered by the Union membership. The new societies are the Liga Mexicana de Radio Experimentadores (L.M.R.E.) and the Nederlandsch-Indische Vereeniging Voor Internationaal Radioamateurisme (N.I.V.I.R.A.), representing Mexico and the Dutch East Indies respectively.

The new societies are each devoted entirely to the interests of two-way amateur communication and experimentation in their respective countries. and the influence of each substantially covers the country in which it is located. Both societies are comparatively small, insofar as numbers are concerned, but each is rich in amateur spirit and embraces within its ranks the active amateur element in its territory. Their entrance into our federation will add considerably to the strength and geographical importance of the Union.

The official headquarters addresses of these two societies are as follows:


L.M.R.E., Sinaloa 33, Mexico City, Mexico.

N.I.V.I.R.A., Bothstraat 4, Bandoeng, D. E. I.

The election of these new members is of particular importance at this time in view of the right granted the I.A.R.U. at the Madrid Conference to participate in the 1934 meeting of the C.C.I.R. at Lisbon. For this reason, the entrance of other active amateur societies in other countries of the world is especially desirable during 1933, and applications for membership from bona fide amateur societies, each preëminent in its own country and substantially covering it geographically, will be welcomed. These applications should be addressed to I.A.R.U. headquarters at 38 LaSalle Road, West Hartford, Conn., U. S. A.

Effective January 1st, the official headquarters address of the N.Z.A.R.T. was changed from P.O. Box 617, Christchurch, to P. O. Box 517, Dunedin, New Zealand.

At the annual general meeting of the R.S.G.B., held in London on December 21st, J. Clarricoats,



VK4JB, OWNED BY J. R. KLING, 13 VALLEY PA-RADE, SOUTH CAMBERWELL, S. E. 6, VICTORIA, AUSTRALIA

formerly Honorary Secretary, was appointed to the position of Secretary. This change will enable Mr. Clarricoats to devote his full time to the conduct of R.S.G.B. affairs, and is an excellent indication of the growth in strength and effectiveness of the society and of British amateur radio in general.

The other officers of the society remain unchanged, except for the election of E. A. Dedman, G2NH, to the council. A complete report by the Secretary, outlining in review the past year's work, was published in the January issue of the "T & R Bulletin."

Among the normal membership activities being inaugurated by the newly organized Philippine Amateur Radio Association will be that of a QSL forwarding service. The address, for the present, is that of the secretary, S. Mathew Dakis: College of Engineering, U. P., Manila.

· · · · ·

The rather involved system of VP prefixes has been considerably changed by official instructions recently issued. Jamaica is no longer VP2, but is



CTIAZ, OWNED BY ALBERTO BARATA PEREIRA, AV. SA. DA BANDEIRA, 91, COIMBRA, PORTUGAL Ten watts to a UX245 in a Mesny circuit has contacted 33 countries in six continents.

now VP5; Barbados has been changed from VP2 to VP6. VP2, on the other hand, is now reserved for the colony of Fiji, according to C. L. Isaacs, formerly VP2PA, now VP5PA.

The new arrangement is as follows:

- VP1 Ellice Islands, Zanzibar
- VP2 Fiji
- VP4 Trinidad
- VP5 Jamaica
- VP6 Barbados
- VP9 Bermuda

The remainder of the numerous V prefixes remain the same, so far as is known.

Perhaps the best bit of inter-antipodes daylight (American end) work that has come to our attention is the QSO between C. S. Taylor, VE1BV, Stewiacke, Nova Scotia, and L. A. Paul VK3LP, Northcote, Victoria, at 1945 G.M.T. on January 1st. Taylor used 50 watts input to a '10.

The Norwegian Riiser-Larsen Antarctic Expedition, which started from Norway on New Year's Eve, seeks coöperation with amateurs all over the world. Original plans called for starting work with amateurs in the 14-mc. band on

January 8th. The call is LMZ, the frequency near the low edge of the band, and the working times every Sunday from 0700–0800 and 1900–2000 G.M.T. The transmitter used will have a power input of 80 watts.

The expedition expected to be at about 30° north on the first Sunday on its way southward. The Antarctic work will start at the southern polar ice region at about 60° east, just south of Madagascar, reports G. H. Petersen, President of the N.R.R.L. Little is known of radio conditions in this region, and reports will be very much appreciated by the N.R.R.L., as well as any information relayed from LMZ.

Scotland claimed all the honors in the recent R.S.G.B. 1.7-mc. contest. Overwhelming victories were scored by S. A. French, G6FN, the winner, and runners-up R. Miller, G6ND, and E. G. Ingram, G6IZ, according to J. Clarricoats, G6CL.

By the time this sees print hundreds of amateurs in dozens of countries of the world will be working feverishly to get their transmitters working tip top, in preparation for the slow approach of the zero hour (speaking in Greenwich) on March 11th, when the A.R.R.L. 1933 international tests begin. Better get busy if you haven't started preparations yet — it's going to be a great party!

The N.R.R.L. headquarters station, LA1C, has succeeded in making itself tremendously popular among Norwegian amateurs during the few months it has been in existence. Following preliminary tests during early summer, the station began its regular program of N.R.R.L. broadcasts, code practice sessions and general membership contacts in August, soon after the general meeting. Much valuable data regarding 3.5-mc. propagation data throughout Norway was gathered through the autumn months, and the same result is anticipated in connection with 7 mc. working, which is being inaugurated during the winter.

Ordinarily, of course, LA1C calls CQLA when general contacts are desired, and foreign calls are not answered. On those occasions when CQ alone is called, however, the station will be glad to enter into communication with any station answering.

A great deal of Norwegian activity at the present time is centered around the organization of a reliable inland amateur net, with the headquarters station LA1C as keypoint for the net.

The International Amateur Radio Association of China recently renewed publication of their official organ, "QSO," putting it out in printed form and making the new dress very attractive. (Continued on page 86)



CALLS Heard have outlived their usefulness in the manner we have been presenting them during the past years. International DX on the 14- and 7-mc. bands is no longer of great interest, since it is an everyday occurrence. This department needs to be revised to keep up with the times. We are therefore eliminating 7-mc. Calls Heard completely save for exceptional work. At the same time we believe further stress should be given other frequencies and we are therefore going to use only Calls Heard which come under the following classifications:

- 1. International reception on 1715-kc. band.
- 2. Coast-to-coast reception (on any continent) on the 1715-kc. band.
- 3. International reception on 3500-kc. band, both c.w. and 'phone.
- 4. Coast-to-coast reception (on any continent) of 'phone on 3500-kc. band.
- Exceptional reception on 7-mc. band. (Example: AC, J, VS, KA, etc., heard in Eastern U. S. A. or Canada; W6, W7, VE5, K6, K7, KA, etc., heard in Europe, or vice versa.)
- 6. Exceptional reception on 14-mc. band of c.w. signals (as above).
- 7. International 'phone reception on 14-mc. band.
- 8. Any reception on the 28- and 56-mc. bands.

If you wish to report reception of signals which would not rate publication in this department it is suggested that the QSLL card method be used, reporting directly to the station heard.

- Editor.

W1MK, A.R.R.L. Headquarters, 38 LaSalle Road, West Hartford, Conn.

(7-mc. band between Jan. 21 and Feb. 3) kally kalna kalne jleg jlff vs6ae ar22he

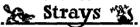
Mathew Sheridan, Leggah, Castletown, Havan, Co. Meath, Ireland

(3.9-mc. 'phones)

wlaah wlaby wladm wlahv wlauk wlaub wlber wlbes wlbic wlbir wlbse wlbtz wlewh wldtj wlei wlfl wloo w2acj w2acr w2aih w2au w2az w2bnu w2bok w2ce w2che w2cif w2cmh 2co 2coj 2dka 2go w2is w2kr w2wq w3ab w3ahr w3aih w3aiz 3auj w3arr w3biz w3bms w3cq w3cqn w3is w3sm w3ud w4aad w4acz w4arz w4ln w4tr w4ok w8avl w8ccs w8me w4mx velda ve2au ve2ba ve2da

(3.5- to 3.7-mc. 'phones) d4uak g2lz g5sz g6cb g6mn on4au oh4ds pa¢am pa¢ap pa¢asd pa¢dw pa¢im pa¢mc pa¢mh pa¢wsm uo1cm

(14-mc. 'phones) w1dmo 2bg 2cif 3ky 8bly 8avu 8glg ye2ca



Roger H. Hertel, W9CHB, chief engineer of KMMJ in Clay Center, Nebr., requests all hams in his region who wish to donate old BCL sets and parts for the use of shut-ins otherwise unable to enjoy radio broadcast reception, to send them to the "KMMJ Gospel Radio Singers," who have instituted a charitable radio fund for this purpose. To date more than 125 sets have been distributed as a result of gifts of sets, parts or money, and the number of applications is constantly mounting.

Silent Reys

It is with deep regret that we record the passing of these amateurs:

Clarence E. Adelman, W8CBH, Butler, Pa. Henry Bridges, W1EWX, Winchester, Mass.

Ben Buell, ex-7AFT, Seattle, Wash.

- Stewart P. Cornell, W2BKN, Dobbs Ferry, N. Y.
- Raymond W. Fowler, W9BK, Frankfort, Ind.
- Robert C. Harlow, W9GID, Sturgis, S. Dak.
- Archie D. Kramme, W5BQM, Kingsville, Texas.
- Willard J. McElree, W9FBO, University City, Mo.
- James W. E. Nigh, W8BPN, Columbus, Ohio.
- Clyde M. Renfroe, W4ADD, Valdosta, Ga.

Franklin B. Rowell, W1AMU, Pawtucket, R. I.

Permit P. Sanders, W6AYK, La Mesa, Calif.

Ralph J. Stephenson, W8DMS, Highland Park, Mich.

THE COMMUNICATIONS DEPARTMENT F. E. Handy, Communications Manager E. L., Battey, Assistant Communications Manager

Preparedness

A MATEUR radio is recognized as an invaluable aid in time of communication failures. Time and again has amateur radio served as the sole means of "emergency communication" when telegraph and telephone wires have been brought down by devastating storms. Amateur radio will many times in the future again be called upon to prove her worth. Appreciating this fact, farseeing amateurs in various sections of the country are organizing "nets for emergency communication" in order that "amateur radio will be prepared when the elements again go on a rampage." Organization of the following networks has been brought to our attention.

THE GULF COAST STORM NET

The Galveston Amateur Radio Club has organized a network of amateur stations bordering the Gulf of Mexico from Brownsville, Texas, to Key West, Florida. This will be known as the Gulf Coast Storm Net. The principal purpose is to take care of emergency communications from areas affected by Gulf disturbances in case the established lines of communication are put out of commission. Stations in the net are: Texas: W5CGO Brownsville-Corpus Christi, W5ABH Bay City, W5BD Angleton, W5AHK Wharton-Galveston, W5BUZ Port Arthur. Louisiana: W5AMZ Opelousas -- New Orleans, Alabama: W4OA Mobile, Florida: W4ASV Pensacola, W4BPI Perry, W4AFV Tampa, W4ANI Key West. Regular schedules are held once a week. In order to keep the net actively functioning it is also used to handle everyday amateur messages along the coast.

FLORIDA HURRICANE RELIEF

Members of the Lake Worth Amateur Radio Club of Lake Worth, Florida, have organized a special group for relief in case of hurricanes. Past performance has convinced the citizens of Lake Worth that amateur radio is an essential in the communication facilities of the community, and that city provides a room and power to the group for use in carrying out its work. Throughout the entire storm season the club keeps a record of weather reports from NAA. Also, when a hurricane is imminent, late weather reports and urgent news is obtained from the Weather Bureau in Washington by WLM (Army Amateur Control Station) at half hourly intervals and is sent direct to the club station, W4AWO. Since time is a very important factor in time of hurricanes, amateur radio is found an invaluable ally, for the information gets through first by amateur radio! A state-wide Florida net used in past emergencies is always ready for future operation.

THE WEST INDIES NET

During the hurricane season in the West Indies and vicinity, an amateur radio emergency net is in regular operation. This net has more than once been used to advantage, especially in obtaining storm warnings and weather reports (via NAA). Among the most active net members are VP5PA, Jamaica, and VIBA, Bahamas. Numerous Cuban stations also play an important part in the operation of the West Indies net, as well as valuable coöperation being given by the "Florida emergency net stations."

PENNSYLVANIA STATE PATROL

The Pennsylvania State Patrol is being organized by WSCEO in conjunction with the West Penn Power Company. This net will cover Pennsylvania and West Virginia and will be ready to handle emergency communications in that area.

THE AIRWAYS PATROL

W8AOW, Syracuse, N. Y., A.R.R.L. Route Manager, Western New York, has organized what he terms "The Airways Patrol." He has observed while listening on the Airway's channel (3480 kc.) that sometimes planes in flight have difficulty contacting ground stations due to QRM from amateur transmissions. In time of bad weather such QRM could prove mighty serious, especially when the plane is depending on the ground stations for vital information. The Airways Patrol has been organized to prevent the occurrence of any disasters due to "amateur carelessness." The purposes of the Patrol are (1) to maintain a listening watch on the Airways channels when the weather is bad to ascertain when QRM exists, (2) to notify the offending amateurs immediately by QSO, if possible, or, this failing, to make formal report of the illegal operation to the proper authorities, and (3) to do everything possible to bring help to the planes whenever possible, and needed. A.R.R.L. Official Observers are extending full coöperation, especially during "heavy" flying weather, in listening on this frequency and "piping down" and reporting any off-frequency stations that might endanger Airways communications. This is a truly worthy move on W8AOW's part, and the cooperation of other amateurs will be appreciated by him. Also, if you careless fellows who get "out of bounds" would check your frequency more accurately, and, perhaps, more often, there would be little need for the Airways Patrol. How about that?

Traffic Briefs

LMZ

Amateurs the world over are requested to watch for the Norwegian Rilser Larsen Antarctic Expedition signing LMZ near the low frequency end of the 14-mc. band. LMZ works Sundays from 2 to 3 a.m. and from 2 to 3 p.m. E.S.T. Contacts will be made en route southward and antarctic work from south of Madagascar will be from region where little is known of radio transmitting conditions. Please try to QSO and report LMZ via A.R.R.L.

······

The Second Annual Hamfest for Central New Jersey will be held at Turn Hall, Elizabeth, N. J., March 20, starting about 8:00 p.m., under the auspices of the Raritan Valley Radio Club and Union County Amateur Radio Association. Cost will not be over 35 cents. Features will be prizes, short technical talks, entertainment and eats. Notify W2DRV of your intention to be there.

Article Contest

WE INVITE contributions on every phase of amateur communication activity. New ideas and viewpoints, criticisms of and remedies for conditions, hints on DX, suggestions concerning radio club organization, information on interference elimination, exceptional two-way communication work covering emergencies, athletic games and trips, timely attention to operating practice, commentary on radio-telephony, experimenting or development work in present-day amateur radio, data on low-power possibilities, 1750-kc. operation, etc., all are needed. Read the contributions presented in this department this month and throughout 1932 issues of QST. Then give us your views on different communications subjects of interest and importance to amateur radio.

In addition to publication of all the best articles on timely subjects (on any phases of amateur communications whatsoever) in QST, the author whose article appears to have greatest value to amateur radio of all those received marked for contest consideration, has his choice of one of the following: (1) A copy of *The Radio Amateur's Handbook* bound in leather cloth; (2) six pads of message blanks; or (3) six of the new type A.R.R.L. station-log books. This offer will be continued until further notice.

- Communications Manager.

The following contribution by Mr. F. H. Schnell, W9UZ, wins the C.D. article contest prize for this month. Your articles on any phase of amateur communication activity are solicited. Send yours today.

--- F. E. H.

Superfluous—Meaningless Signals By F. H. Schnell, W9UZ*

DURING a recent period of recuperation I have had on amateur radio. I pass them along with experience of many years of "key pounding." In this regard, where a *4915 N. Sawyer Ave., Chicago, Ill. CQ is one of our most effective calls, and yet it seems to be the most abused by improper use. By actual count I have recorded 119 CQ's before a sign. Most of you know that long CQ'ing is the rule rather than the exception. We won't go into that; we all know it is bad. Let's take this form which is suggested by the Communications Department: CQ CQ CQ DE W9UZ W9UZ W9UZ CQ CQ CQ DE W9UZ W9UZ W9UZ CQ CQ CQ W9UZ W9UZ W9UZ AR. There are three CQ's and three signs, repeated three times. By getting into resonance with the second hand of the electric clock, this takes just one minute, one complete call and sign every twenty seconds. There are times when a two-minute call is used, following this same procedure. The point is, get a system and stick to it and it will work. Other amateurs get to know your habits. If they are good habits they will be followed. The proper use of CQ is extremely effective as you will learn once you try it.

Next, we find the amateur, who, in answering your CQ and when calling you, will call and call and call before he signs. The same procedure, with slight modification, will serve admirably in answering a CQ. Here's how to do it: W9UZ W9UZ W9UZ DE W1MK W9UZ W9UZ W9UZ DE W1MK W9UZ W9UZ W9UZ DE W1MK — this also requires about one minute. It is somewhat of a relief to run across an answering station using this form as compared with the one which calls and calls and calls for several minutes. Unfortunately there are all too few of the first kind.

Here is another example of excess waste of power and a cure. Usually this is what we hear: "UR PDC SIGS QSA5 R9 HR IN PODUNCK." Let us examine that closely and see what we can do to break it down into brevity and good sense. Every amateur knows what his own signals sound like, whether they are P.D.C., N.D.C., R.A.C. or R.R.A.C., or he *should* know. If he doesn't, he should give some thought to a monitor and *frequency meter*. Therefore, is it necessary to mention the character of the signal every time communication is established with another station? I don't think so, in fact, I see no point in mentioning it at all because reports are bound to be conflicting and the sum total still has accomplished nothing. Likewise "SIGS" can be eliminated from the report.

What really counts is the *reliability of communication* and not always the signal strength. As proof, there are times when you can copy a signal which is reported R3, and copy it solid, and there are times when the reported QSA5 R9 PLUS signal hasn't been copied because interference jammed the QSO at that point. Instead of using

Relative Standings of the Ten Highest Sections-Dec.-Jan.

Messages Per Station (25%)	Stations Reporting Traffic (25%)	Gain or Loss (Traffic Reports) (25%)	Traffic Total (25%)	Standing Based on Average of All Four Ratings %	Section Communications Manager
P. I. 405.5 Hawaii 239.8 MDD.C. 235.2 Nebr. 201.8 Ark. 175.4 S. Minn. 163.9 W. Pa. 136.7 E. Pa. 134.7 F. Mass. 123.2 Alaska 122.3	Los Ang. (680)* 212 Mich. (624)* 119 Mo. (324)* 109 Ill. (890)* 94 Va. (158)* 77 Vis. (353)* 58 Wash. (374)* 55 Conn. (370)* 51 W. N. Y. (563)* 46	Ohio +19 111. +18 Neb. +13	Mich. 11616 Los Ang. 10762 Ill. 9171 Neb. 8277 S. Minn. 7377 Ohio 6802 Mo. 6188 E. Pa. 5391 Conn. ₹ 5087 W. Pa. 5060	Illinois57.5Nebraska52.5Ohio50.Michigan47.5Los Angeles47.5Wisconsin35.Missouri30.So. Minnesota27.5Philippines25.Hawaii22.5	Hinds, W9APY-WR Wallace, W9FAM Tummonds, W8BAH Conroy, W8DYH Nahmens, W6HT Kurth, W9FSS Cannady, W9EYG Beck, W9EPJ Thompson, KAIXA Slaten, K6COG



ILLINOIS carries the Bannerl December-January was another record breaking month in traffic activity. $\sharp 155$ stations report a grand total of 179,597, an average of 83.4 m.p.s. Never before in A.R. R.L. history was there such an active traffic month. Los Angeles again has over 200 traffic reporting stations while Michigan and Missouri each have over 100. Virginia, although smaller in size,* breaks through with 77 traffic reporting stations. The following Hections lead all other Sections in their Divisions, order of itsting shouting relative standing of their different Divisions; Illinois, Western Pennsylvania, Nebraska, Connecticut, Southern Minnesota, San Diego, Oregon, Colorado, Southern Texas, Northern New Jersky, Virginia, British Columbia, Tennessee, Georgia-S. C.-Cuba.

* Size membership of these A.R.R.L. Sections, as of mid-1932, is shown parenthetically,

.

BRASS.			LEAGL	JE -	
	Orig.	Del.	ARY 15TE Rel.	Total	
W3CXL W2DIU KAIHR W9FUT W9EPJ K6EWQ W9VS W50W W9DSA W9DSA W9DSA W9PSA	593 623	$364 \\ 374 \\ 315$	1507 1454 1168 1821 1740 1192 1441 970	9464	
KAIHR	623 565	374 315	1454	$2451 \\ 2048 \\ 2010 \\ 2010 \\ 100 \\ $	
W9FUT	105	84	1821	2010	
W9EPJ K6EWO	565 105 112 414	81	1740		
W9V8	81	84 81 289 182 126 75 35	1441	193318951704164715501504	
W50W	$5\overline{42}$	126	979	1647	
W9ENH	212	35	1257	1504	
W8PP	56	68 73	1335	1459	
W6PQ	148	73	1084	1305	
W6BMC	117		1264	$1504 \\ 1459 \\ 1324 \\ 1305 \\ 1302 \\ 1256 \\ 1228 \\ 1200 \\ $	
W3BKQ	201	74	953	1228	
W9BMÅ	$\begin{array}{r} 46\\ 148\\ 17\\ 117\\ 201\\ 315\\ 85\\ 17\\ 24\\ \end{array}$	$133 \\ 72 \\ 12$	$\begin{array}{c} 1441\\ 979\\ 1466\\ 1257\\ 1335\\ 1276\\ 1264\\ 1084\\ 1264\\ 1084\\ 953\\ 754\\ 1012\\ 1132\\ 1041\\ 758\\ 961\\ 909\\ 692\\ 698\end{array}$	$1202 \\ 1169$	
W9LN	17	12	1132	1161	
W4WZ	.24	46	1041	1111	
WICJD	233 30 34	46 87 71 82	961	1078 1062 1025	
W5BMI	$\frac{34}{206}$	82 89	909	1025	
WIUN	293	192		987 923	
W8CPE	106	104 73 73	710 754 727	920 895 854	
W9HYR W2BJA	68 54	73	754	895 854	
W9HGG	18 61 21	- bh	702	846 843	
W7ACH	21	191 56	591 764	841	
W9FAM	26	14	764 784	824	
W6CDA W6ETL	29 126	$\frac{36}{166}$	758 530	823 822	
W9HK	126 91	55 39 23 42	658	804	
W6DPJ W8DZ	$139 \\ 51 \\ 352 \\ 209 \\ 209 \\ 100 \\$	39 23	612 701	790 775 774 731	
W3ATY	352	42	701 3i0 426 657 574	774	
W6CDU W1AFB	209	96 28	426 657	731	
W9AUX	15 84	38	574	696	
W3BWT WSFF	$173 \\ 361$	38 112 31		693 688	
W6GVU	51 77 51	222	296 98 529 64	688 685 642	
W8VP W1ASF	77 51	36 526	529 64	641	
W3PP W3PFRA W6PQ W3BKQ W3BKQ W3BKQ W3BKQ W3BKQ W3BMA W3DN W4WZ W4WZ W4WZ W4WZ W4WZ W4WZ W4WZ W4W		······	638 427	638 636	
K7BFO W8DDS W9DGS VE3AD W9BNT W9BKK W1MK W9AND W9JID W6FGT	78	131			
VE3AD	$40 \\ 26 \\ 105 \\ 61$	66 48 286 36	524 552 233 518 337 531 368 368		
W9BNT W9BKK	105	286	233 518	624 615	
WIMK	140	136	337	613	
W9AND W91TD	$\substack{\substack{\textbf{140}\\\textbf{54}\\\textbf{122}}}$	$136 \\ 22 \\ 112 $	531	607 602	
W6FGT W9BN	10	22	500	592	
WORDT	28 81	56	490	$574 \\ 569$	
W8HGG	$ \begin{array}{r} 158 \\ 126 \\ 18 \\ 15 \\ 61 \\ 37 \\ 29 \\ 29 \\ \end{array} $	142 126 89 30 29	$ 346 \\ 273 \\ 340 $	557 555 553	
W8HEE	J26	89	340 505	555	
W9HTU	15	29	505 506	550	
W3CL	61	135	352	548 547	
WECVF	29	135 55 86	423	539	
WSHCG WSHEE W9DHA W9TU W3CL W3CL W3CL W3CL W3CL W3CL W3CL W3CEU W405 W405 W405 W405 W405 W405 W405 W405	98 61 131 97 101	-49	352 355 423 389 266 364 372 256	536 532 524	
WSCEU	131	29	364	524	
WIBEU	- 97 101	205 29 47 158 46 66 45 28 28 24	372	516 515 515 513 513 513	
W9FGS	101 69 17 392 12 12 87	46		515	
	392	66 15	430	513	
W9BB W9KG W9FA W1ASI W9FHV W8DBX	12	28	430 76 471 472 292	011	
W9FA WIASI	12	126	472	508 505	
W9FHV	é	$126 \\ 25 \\ 22$	474 474	505	
W8DBX W7B8X	6 8 9	22	474 408	504 502	
W7B8X W9KBM W8FTW	71	85 23 14	408	$502 \\ 502$	
	96 20		392 426	500	
These stations "make" the BPL with <i>totals</i> of 500 or over. Many "rate" extra credit for one hundred or more deliveries. The following make the BPL for delivering 100 or more messages; the number of deliveries are as follows:					
over. Many "rat	e" extra	credit for o	ne hundred	or more	
deliveries. The fo	the num	nake the BE	eries are as	follows:	
Deliveries count			1440 640		
W6HM, 319	KAL	LG, 123	W9GVL	109*	
VE3GT, 205 OMITB, 153	W9A W8B	WP, 121 SV, 119	W9C8V	104	
W9FRC. 147	W6D	KM, 119	WIAMG	102	
W6EKZ, 135 W1FEX, 133	W6N W91	W, 118 YA, 117	W9AUC	101	
W6HM, 319 VE3GT, 205 OM1TB, 153 W9FRC, 147 W6EKZ, 135 W1FEX, 133 W6CEO, 132 W9GVL, 127	W9A	NR, 116	WOAMN	1, 101	
Deliveres count w6HM, 319 VE3GT, 205 OM1TB, 153 W9FRC, 147 W6EKZ, 135 W1FEX, 133 W6CEO, 132 W9CVL, 127 W6NF, 124	W6E	LG, 123 WP, 121 SV, 119 WK, 119 W, 118 YA, 117 NR, 116 VF, 116 DW, 114	W9GVL, VE5HP, W9CSY, W1AMG W9HCP W9AUC, W6AMM W3CJS, W4MR,	iŏi	

WOINE, 124	W DED W, 114	WENTE, IUI
A total of 500 c	r more, or just 10	0 or more delireries
will put you in line	e for a place in the	B.P.L. Make more
schedules with reli	able stations. Take	e steps to handle the
traffic that will gu	alify you for B.P.I	. membership also.
* Listing for thi	s station for Nove	ember-December.

QSA5 and R9, suppose we substitute some other signal such as QRK4. That indicates something on reception. I think it is worth trying, especially since we should do what we can to decrease the number of wasted watts and, with more and more stations coming on the air, it will be of some help. The rest of the above report can be dismissed entirely.

What have we done? Let's look at the report and compare it with the suggested one. First we have: "UR PDC SIGS QSA 5 R9 HR IN PODUNCK" . . . There are 24 letters and 2 figures, and does it suffice? We substitute a signal - "QRK4" - of 3 letters and 1 figure and pass along better information. In other words, the amount of unnecessary transmission has been reduced more than 80% and the meaning is more effective. If somebody wants to know your QRA and doesn't find it in the call book, he will ask for it, to be sure.

Brevity and clearness are two requirements of the sincerely interested traffic handler and it won't hurt any of us to clear up the air a bit by eliminating meaningless and superfluous signals.

INTERNATIONAL TESTS ON 28 MC.

The Experimental Section of Reseau des Emetteurs Francais announces a series of 28-mc. tests for the week ends of March and April. The test periods will be from Saturday at 8:00 a.m., E.S.T. (1300 G.M.T.) to Sun-day at 7:00 p.m., E.S.T. (2400 G.M.T.). The test call will be "CQ" or "Test" TEN or 28 MC. North American stations should transmit only the first ten minutes of each even hour. The other five continents will transmit in rotation during the rest of the "even hours," so N. A. stations should use that time for listening. Each "odd" hour is reserved for attempts at two-way communication. Please report results of these tests to R.E.F. direct or via A.R.R.L.

CODE PRACTICE

The following schedules supplement the list of "1715kc. Stations Sending Code Practice." December QST, and the additions to that list, page 60, January QST: W7CAC and W7BHG (alternating), Oroville, Wash., 1915 kc., Mondays, Wednesdays, Fridays, 7:00-7:30 p.m., P.S.T.; W8FAZ, Cleveland, Ohio, 1775 kc., Fridays, 10:00 p. m., E.S.T. We are interested in hearing from other amateurs who are able to send code practice for beginners on the 1715 kc. amateur band.

W2CZD, Bronx, N.Y.C., 1901-kc., Sundays, 10:30-11:30 a.m., E.S.T.; W7AEM, Tigard, Oregon, 1900-kc., Wednesdays, Thursdays, 8:00-9:00 p.m., Mondays, P.S.T.: Effective with this issue of QST the following stations in Toledo, Ohio will discontinue their code practice service: W8ARF, W8DDX, W8DPN, W8FO.

ATLANTIC DIVISION

WESTERN PENNSYLVANIA - SCM, C. H. Grossarth, WSCUG -- It is with sincere regret that we learn from W8BBW's report of the passing of W8CBH. W8CPE leads the pack this month. W8HGG finally makes the BPL. W8HEE is now AA control station for W. Pa. WSDLG says QTA on schedules. The holiday vacation bumped W8YA, W8EIS is keeping up to scratch. W8GBC is new ORS. W8DYL applies for ORS. W8ELZ wants morning schedules. W8DYF reports for W8HAJ. W8CCD is looking for schedules East. W8FKU expects to build a new receiver. "If Xmas would come oftener we would have more traffic," says WSCLG. WSCMP had to invent "better" electron coupled oscillator for his new SS а receiver. W8BKS is pounding away. W8AJE promises a crystal signal. W8BML reports all five hams in Tyrone on crystal. W8EDG says new Zepp is FB. W8DGW, W8 DXI, W8CFR and W8VI-GN report. W8DYV reports a new ham, W8ASV, in Tarentum. W8DVZ has been working 7 mc. W8DRO uses low power. W8GUB has some nifty QSL cards. W8CQP is becoming quite a traffic fiend. W8AEG reports for W8DNV. W8HOS wants schedule with W8HGG. W8GYH worked seven countries. W8FCV says DX is improving. W8HPQ fell heir to about 300 dry cells! W8AVY went back to work. W8GSV and W8DKL are active. W8KD is coming back, YL or no YL! W8AMP and W8BBW report for first time. W8CUG has new PP amp. W8BSZ is fooling with 56 mc.

Traffic: W8CPE 920 HGG 557 HEE 555 DLG 332 YA 322 EIS 316 VI-GN 261 GBC 243 ELZ 235 CCD-HAJ 206 FKU 164 CUG 153 CLG 152 DYL 102 DKL 50 DYF 34 CMP 25 BKS 27 AJE 26 BML 23 EDG 20 DGW 18 DYV-DVZ 14 DRO 13 CQP 12 AEG 11 GUB-DNV 10 HOS 7 GYH 6 FCV-BSZ 5 DXI 3 HPQ 2 AVY 1.

SOUTHERN NEW JERSEY - SCM, Gedney M. Rigor, W3QL - W3APN is lining up World Fair schedules. W3UT won a medal in SS. W3BDL is building a new c.c. job. W3ZI made nice record in Army contest. W3ARV may go in for 'phone. W3BYM says skip bad. W3BDO made a fine report. W3AEJ enjoys schedules. W3AOV is station of the 112th Field Artillery. W3PC is new ORS. W3ALG is having condenser trouble. W3ADL and W3BPD are on 14 mc. W3BPT's outfit went haywire. W3ATJ is QRL business. W3APV reports a new ham, W3CVB, in Atlantic City. Some nice delivery work was done by W3AXU on 1.7 mc. 'phone. W3IS took traffic from Los Angeles on 3.9 mc. 'phone, phoned to Newark and got reply back to Los Angeles in few minutes. W3ASG has his hands full with Cup contest. W3BWW reports for first time. W3BUU has heavy line noises. W3BFH has two '52s in his outfit. W3BSC reports complete rebuilding. W3BYR watched his fifty go west. W3AYA is having lots BCL QRM. W3BO is interested in Army work. W3BIC is back with more traffic. W3CLQ is rebuilding. W3VX at the mike of W3XAE handled important traffic on 56 mc. from W3XAF. The Greater Camden Amateur Radio Assn. elected W3ASG president, W3BSC vice president, W3COD recording secretary, W3CLO corresponding secretary, W3NS treasurer, W3BPH sergeant at arms, Directors, W3AYY and W3CMR. They meet the second and fourth Tuesdays of the month at 25 Broadway, Camden. All are invited. W3BYK was heard in Germany on 3.5 mc. W3BWR and W3ATJ are holding 56 mc. schedules. W3AWL took a cruise to Panama on USS Wyoming. W3CNR rebuilt his 7 mc. c.c. rig with 211E in final.

Traffic: W3QL 227 UT 138 BDL 83 APN 72 ZI 56 ARV 48 BYM 43 BDO 48 AEJ 34 AOV 32 PC 18 ALG 13 ADL-BPT 11 ATJ 10 APV 6 BPD-AXU 4 BWW-BUU 3 AVA 7 BYR 29 CLQ 5 XAE-XAF 2 BGP 1 BAA 20 GU-AKI 1 BIC 5 BO 3 AKF 6 IS 3 ZX 2 ASG 20.

MARYLAND-DELAWARE-DISTRICT OF COLUM-BIA — SCM, Harry Ginsberg, W3NY — W3BAK, E. L. Hudson, RM. W3BWT, Eppa W. Darne, Chief RM. The hams at the University of Maryland have formed a radio society. At recent election of Westminster Amateur Radio Club W3BOR was elected president, W3CPQ vice-president, W3CDG secretary, W3BRS treasurer. The Frederick Amateur Radio Assn. has new QRA on 3rd floor of Frederick, Md. City Hall. W3HI and W3DG are running aeroplane 56 mc. tests. Non-ORS should write the RM for test schedule. District of Columbia: W3CXL complains of skip. W3BWT is making preparations for the Governor-President Relay. W3IL hammers out a few. W3AJL will soon be c.c. W3ASE has portable W3CVH. W3NR underwent appendectomy. W3CDQ is consider-ing a move to 3.5 mc, Maryland: W3CJS makes BPL on deliveries. W3CDG rebuilt c.c. rig. W3CQS is doing excellent traffic work. W3SN is rebuilding. W3CTD has new Antenna Poles. W3BGI's new receiver works FB. W3BRS reports WARC code class going strong. W3CV has been sick. W3CIZ added a pair '45s. W3AFF is still hanging on. W3AOO was on during holidays. W3WN is experimenting with QRP. W3AVD is still pending on ORS schedule with W3BWT. W3ADO will handle Gov. Ritchie's message to our new President. W3ZT is using QRP on 14 mc. W3CKJ is new ham in Baltimore. W3BHE's license expired. W3BT has new layout. W3LA is using 4 50s with 1 KW input. W3NY is QRL work. Delaware: W3BAK is hitting his stride with FB total. W3CPG gets good results from 45 MOPA.

Traffic: W3CXL 2464 BWT 693 CJS 190 BAK 353 CDG 157 CQS 126 SN 113 CTD 35 BGI 26 BRS 24 IL-CV 11 CIZ 8 AFF 7 AOO 6 WN 5 AVD-AJL 3.

EASTERN PENNSYLVANIA -- SCM, Jack Wagenseller, W3GS-W3BF --- W3BKQ and W3CL make the BPL. The SCM visited several radio clubs. The Quaker Radio Association is new Phila. Club. W8CFF says his light bill looks like the treasury balance. W3MC was on only 30% of month. W3BEY increased power. W3CAA tried 3.5 mc. W3JF worked Holland on 3.5 mc. W3FY is **QROing.** W3TX is changing transmitter. W3ANS says traffic is picking up. W3ATR reports for W3BUK. W8VD is experimenting with cameras. W3AQN reports for W3CIK. W3AKB has switch to change from c.c. to regular MOPA. W8FLA has DX fever. W8EOH joined the AARS. W8FJF works west coast regularly. W3AHD is settled now. W3ZZD is in Florida. W3CJA can't get a message into Phila. on 7 mc. W3BPX was heard in China on 3650 kc. W3CQU and W3CQD report for first time. W3CHU reports in person. W3AAV, W3BRH, W3ALX, and W3YC are in line for ORS. W8CVS broke his record at playing chess over the air. W3BYS raised his power. W3OK says skip hinders schedules. W3ADE is going on 56 and 1.7 mc. W3NA reports the Quakertown Club now on the air. The Chester Radio Club wants some traffic handling competition from other clubs. Look at W3BKQ total! W3QP has new frequency meter. W8CFF is an OBS. W3WG moved to Bernsville. W3BBV is new OO.

Traffic: W3WG 21 MC 336 BKQ 1228 BEY 71 CAA 35 FY 17 TX 130 ANS 17 BUK 6 ATR 9 AQN 121 CIK 35 AKB 226 AHD 31 ZZD 11 CJA 9 CL 548 BFX 24 AZF 28 CQU 9 CHU 148 AAV 74 YC 206 BYS 7 AVI 5 ALX 229 OK 439 ADE 54 NA 32 QP 15 BRH 315 BBC 2 BF 47. W8AIT 15 VD 14 FLA 98 EOH 45 FJF 89 CVS 433 CFF 212.

WESTERN NEW YORK - SCM, Don Farrell, W8DSP-GYV — W8BJO handled a bunch of important traffic. W8FDY would like to hear from those around Utica interested in A.A.R.S. W8BFF is on every morning. W8BHK writes that the S.T.T.A. are holding a QSO Contest. W8DHQ handles a little traffic. W8CPC and W8CN have completely rebuilt. W8DHU and W8BLH are QRL. W8DII is going strong. W8BR visited the SCM. W8AWX schedules VP4BA. W8GWT has been rebuilding. W8BQJ handled important AARS traffic. W8BFG moved to Auburn, W8BLP reports DX poor on 14 mc. W8DEJ reports FB QSOs on 1.7 mc. W8DSA will be in the hospital for several weeks. W8AFM is getting things lined up for Atlantic Division Convention. W8AED is awaiting new plate transformer. W8BGN is building new receiver. W8AYU had over 200 foreign contacts between July 17th and Dec. 10th, 1932. W8EWT beat W8BJO in traffic and wins the monthly prize donated by the SCM. These prizes will be awarded for five more months. W8DBX turns in a fine bunch of traffic. W8AOW is on "Airways Patrol." W8CJJ had several European QSOs. W8AGS had a bad case of flu. W8EUY contacted a bunch of foreign stations. W8DSS is lining up his old schedules. W8GWZ is spending the winter in Florida using portable W4PAU. W8DME has 500 watt outfit on 14 mc. W8CXQ is building c.c. job. W8AJS reports for first time. W8GPV, W8GWS and W8FFU want ORS. W8FYF and W8FTB have c.c. W8GEH wants N.Y.C. schedule. W8DMJ has reported each month for four years. W8AKX is getting out fine. W8ACY had a 100% QSO with England. W8ERU and W8HNZ have c.c. on 3.5 mc. W8EFO is on 7 mc. W8EEB is having transmitter trouble. W8ERP worked six countries in two nights. W8BDK reports the gang in Gloversville will hold a hamfest. W8DEQ joined A.A.R.S. W8HKF has been QRL business. W8EKM graduates from high school. W8DPS has a 200 watt rig. W8AAP is home from college. W8DSU gave a fine talk on vacuum tubes at the Dec. 23rd meeting of the Mohawk Valley Brasspounders. W8EXT lost \$90.00 in a QSO with a stickup man. W8GWP had his first W6 contact. W8ADG has an s.s. receiver. W8DT has a 65 ft. chestnut pole. Several of the Syracuse gang attended the Rochester hamfest. W8CP was seen wearing a new derby. W8FOY

is winding transformers for the SCM. W8QP can't get c.c. job perking. W8GZM is planning on attending radio school at Port Arthur, Texas. W8EWE operators are QRL the woods. W8CDB is building a 1.7 mc. 'phone for W8AXU. W8EMW is handling traffic again. W8AKC has a new junior op. W8BGL expects to lose his job again. W8FMF reports. Watch for the SCM on Sunday AMs on 3672 kc. W8DLA lost his mast in a recent high wind. W8QL is back on 3.5 mc. W8AXC will be on for the DX Contest. W8AFY and W8KV have been working Duplex 'phone on 56 mc. W8DES has been rebuilding. W8ABX is QRL the installation of new WHAM transmitter. W8BEN gets on for a day or two a week.

Traffic: **W8**BJO 1078 FDY 270 BFF 122 BHK-DHQ 35 CPC 34 DHU 32 DH 24 BR 18 AWX 14 GWT-BQJ 8 BFG 3 CJJ 64 AGS 39 EUY 35 DSS 30 GWZ 27 EWT 1169 DBX 504 AOW 478 DME 26 BDK 18 DEQ 15 HKF 8 FTB 4 QL 35 ERU 41 AKX 3 GEH 1 FYF 2 GWS 11 FFU 7 GPV 70 DMJ 27 EMW 58 CDB 43 EWE-AKC 7 BGL 4 FMF 75 DLA 15 AFY 71 AXC 9 ABX-DES 1.

CENTRAL DIVISION

K ENTUCKY - SCM, Carl L. Pflumm, W9OX - All RMS and NCS A.A.R.S. are meeting in Louisville to organize state uet and prepare for World's Fair traffic. W9BJA has been appointed RM. W9BAZ is Chief RM. Speaking of shacks, W9FBJ uses an Essex Sedan! W9EZG is coming on air. W9FQQ has new transmitter and receiver. W9CEZ is new station in Lexington. Santa brought W9IFM new power supply. W9CNE is working up 56mc. state net. W9AUH is resting from effects of SS. W9BAN built e-c frequency meter for cost of 45 cents. Prohi agents note — W9IQK was seen hauling a load of corn. W9DQC is having trouble erecting mast. W9DLU can't get out on 7 mc. After years of rebuilding W9ARU is on to stay. W9ERH is hunting 14-mc. DX. W9ZZBZ is building three transmitters with break-in. W9KYA has his station on 40-foot tower. W9IPG has new bread-board rig. W9ELL is struggling on new '51 transmitter. W9FZV requests booby prize for traffic. W9EYW is building new speech amplifiers. W9DK attended I.R.S.M. Convention in Chicago. W9QT is experimenting with x-rays. W9FKM installed '10 pp amp. W9BZS is rebuilding transmitter for all bands. W9BPB is experimenting with 3.9-mc. 'phone. W9CKH and W9OX build dynamic mikes.

Traffic: **W9**BJA 172 EAZ 172 JYO 159 OX 133 FBJ 81 HAX 63 FQQ 62 IFM 49 EQO 45 CNE 44 AUH 30 BAN-ARU 27 ERH 20 ZZBZ-IPG 15 ELL 7 FZV 3 IQK-EYW 1.

ILLINOIS - SCM, F. J. Hinds, W9APY-W9WR RM N. E. Section W9DDE Ed Wilcox - RM N. W. Section W9ERU E. A. Hubbell, Old 9CA is on the air again under same call. Emergency traffic was handled at W9KJA in regard to Port Arthur Texas fog signal failure at Passage Island Lighthouse. W9KWZ is trying to get d.c. note. W9KOQ and W9FKI have new a.c. receivers. Equipment at W9BIN is "home-grown." W9OQ is building s.s. super. W9ZZBS worked W10XV. The Ogle County Radio Club has a Doctor, a Druggist and an Undertaker as part of its membership. Hi. W9EWN gets out well. W9FRA had to cancel some schedules due to key clicks from W9HFK. W9DOU rebuilt. W9AAR completed new rig. W9ATS is getting 1.7-mc. 'phone into operation. Over half of W9JKW traffic was handled with W9KEQ. W9AXM rebuilt to c.c. W9BYX is going on 14-mc. c.w. and 1.7-mc. 'phone. W9AD and W9DFH blew transformers. W9PU and W9BDU are on again. W9KHD spent Christmas cash on new rig. W9DCI received two new bottles from Santa. W9GVX did splendid emergency traffic work with W9MW, W2AFV and W9FSK in getting supply of lemons up to Red Lake, Ontario, to combat a flu epidemic. W9AYO was QSO K5. W9HSG and W9CHM were QSO CM. W9BPU says "c.c. forever." W9ERU is building new c.c. rig. W9BSR has a new crystal. W9BRX worked G5BY on 'phone. W9HVA purchased an aeroplane. W9IVG is experimenting, W9KEH worked 9 countries. W9KIM is building MOPA. W9FWD has a 50-foot mast. W9LW

W9FOD tried 'phone. W9HSN has two '61s in last stage. W9HQH finally worked W1MK. The "Squawker" is a fine Army-Amateur bulletin put out by W9ANR. W9FYZ will soon be c.c. W9DZU has been appointed 5th dist. NCS A.A.R.S. W9CBW is on 3.5 mc. W9EZV says skip bad. W9PK is building small 1.7-mc. 'phone. W9FPN says Chicago Suburban Radio Ass'n going full blast. W9EGA is at work on the carrier-suppression system. W9CUH is at work on new outfit. W9CNO has a s.s. receiver. W9HUX uses three '80s in bridge rectifying system. W9JCK says Peoria Ham Club meets every 2nd and 4th Saturday and has broadcasts over "WMBD" at 12:00 midnight, Saturdays. W9DZG is erecting new antenna. W9FCW is on 1.7 mc. W9HPK is getting 'phone bug, W9AFN puts 400 watts into final. W9ALW and W9LAI use 1.7-mc. phone. W91UF has 300 watts input. W9GSU is joining A.A.R.S. W9VS is getting tired of skip. W9DPD rebuilt. W9IVU worked first CM. W9FGD is building 56-mc. portable. W9EWV is back at W8CFI. W9IYP uses '10s PP. W9IJA blew filter. W9ICN has c.c. New c.c. job at W9DJG. New 'phone at W9ATS. W9JO and W9IVF are experimenting with 56-mc. W9FKO says: "Do your ticket shopping early." W9INJ is putting in c.c. The tubes at W9HFK gave up the ghost, W9IWZ is holding QSO parties with his brother through WSQT. W9FXE is grinding crystals. W9HZB uses 1.7 mc. exclusively, W9CSB's c.c. rig is going "Hot." W9CF is on at Wilmette. W9LET is new station. W9AFB put in '04A. W9DBO's brother is W9LNI, W9LIG is new ham at Mark. W9CZL reports weather poor. W9GDI says 5 hams in his town, W9ISM is playing with 1.7-mc. phone. W9HOS is working 14-mc. 'phone. W9EMN reports W9LBE and W9LIV new hams. W9BTT says the Rock River Radio Club puts on a stag party in Sterling, Ill., the second Thursday of every month. W9EXS is trying 7 mc. W9FGV is

is working DX. W9KSB bought an 800-kc. crystal.

trying to get MOPA going. Traffic: W9VS 1704 ENH 1504 FRA 1324 AND 607 ANR 283 IVF 281 IYA 264 FCW 260 DOU 203 CGV 173 HFK 166 ALA 147 CRT 129 GVX 127 BTT-EWN 101 IEP 92 ATS 81 FXE 76 KEH 74 DBO 73 HKC 72 FGN-FO 56 HOS 53 CDI-HZB 43 BPU-HMB 42 AFN-EWV 41 KJA 40 CZL-FKI 39 AMO-HQH 38 AD 34 CSB-DZU 33 APY 32 FKO 29 IVG 28 FGV-IWZ 26 IBA-JKW 25 AVB 22 LW 21 PA 20 BYZ-FYZ 18 FDJ-HUU 17 AXM 16 AFB-KA 15 ILH-JKJ 14 JCK 13 FGD-IJA 12 DJG-EMN-HUX-JO 11 DZG-HPK-IVU 10 CEO-FF 9 ACE-CHD-INJ 8 CNO-ICN-IYP 7 ALW-CF-HVA-FWD-ISM 4 AZI-DCI-IUF 3 BIN-BRX-DPD-GEP-IYP-KIM-LNI 2 ACU-BSR-ERU 1.

WISCONSIN - SCM, Harold H. Kurth, W9FSS --District No. 1 -- W9GVL RM, W9GVL makes the BPL. W9FSS received a present from W9JDP and YF. W9HRM returned from Toledo. W9EYX is drawing sparks from anything metallic on his shack. W9ESE is good O.O. W9VD sends OB. W9RH is grinding crystals. W9ESJ is interested in ORS, W9EYH calls attention to his high W9DTK W9LAD and W9DOR are on 56 mc. W9JBI has a d.c. note. W9HFI boasts new receiver. W9HQK is a service man. W9ESF hasn't told us about his new plans yet. W9ENP finished high power c.c. rig. W9EQP is known as "Barnacle Bill." W9HFA is on 14 mc. W9BVR is "spark coil Bill." W9GIL is running a pool hall. W9GHN pulls teeth. W9GKE is known as "Silent Cal." W9GSQ is going to use low power. W9HFJ is not seen in his old haunts. W9HHG transmitted the lion's roar from the zoo nearby. W9HKD is busy with poultry. W9IVN plans a new station. W9IZO and W9JWZ report. W9FMI's sister passed the exam. W9JPK is heard occasionally. W9NY razzes W9GVL. W9KVW is active in U.S.N.R. W9KWV has a hot 3.9-mc. 'phone. W9AFC brags about A.A.R.S. W9AFW is an experimenter. W9ANA has evaded the secret six of "QRZ." W9ATO is wanted at U.S.N.R. and M.R.A.C. meetings. W9BVB says business burn. W9BYE sold his 56-mc. rig. W9CPW cured BCL trouble. W9CRG declares traffic handlers should be doused! W9DAI is announcer at WTMJ. W9EPO attends State Normal College. W9FSV tells funny stories at M.R.A.C. W9GDT is reported married. W9ITZ has portable-W9LKB. W9ITU is building into c.c. W9KHE is on 3.5 mc. W9LJU, ex-9EHM, is on 7 mc. W9FHG is located in Milwaukee. District No. 2-W9AVG RM. W9HGG makes the highest total of the past year. W9GWK has studies to attend to. W9BIB has YL QRM. W9AVG operates on all bands but 23 mc. W9KXA kept four schedules. W9AMB, Ex-9ANU-K7LT, is Morse man. W9EEQ has five schedules. W9IYL uses 5 watts. W9GFC is a highpower station. W9DGW is building an e.c. set. W9QC built a 400-watt 'phone. District No. 3 - W9AUX RM. W9AUX makes the BPL. W9ERS is a fast op. W9DXV sleeps days. W9JDP is recovering from holidays. W9HMS is almost finished with 56-mc. job. W9IQW has trouble keeping his crystal warm. W9JCH is showing an interest in traffic. W9KLL spent most of month chewing fat. W9BQM handled some U. S. Marine traffic. W9DIA is building 'phone. W9HKL wants "QRZ." W9FTH sends first report. W9ISD has been working 1.7-mc. 'phone. W9HBG has local QRM. W9GH is on 3.5 mc. W9HVB is working 7-mc. DX. W9GFL is back on. W9ARE talked on code practice at the NWRC. W9JXU draws big sparks off his antenna. W9KJR is interested in ORS. W9HSK applies for ORS. W9HNX has 'phone bug. W9IDG also. District No. 4-W9AZN RM. W9AON kept schedules. W9EOX would like to work an Aussie. W9GPQ handled weather messages. W9DNU is school teacher. W9ZY is in state ORS Net. W9HDP works three bands. W9DIT worked K5AR. W9FAW promises to be on regularly. W9ESZ blew high tension power pack. W9JNU dropped his crystal and "it go boom." W9GUT is known as "police." W9APB is giving 7 mc. a run. W9DRO has been oping at W9ZY. W9IQH has trouble with receiver. W9HSL lives on a farm. W9HYM got a crystal. W9ASQ reports. New Wisconsin hams: W9ENS, W9KYY, W9JBF, W9LOH, W9LAS, W9LNG, W9EHY, W5RM-ZZZ visited some of the Milw, hams. W9DKA is QRL YL. W9GAF is still at Sparta (YL). W9IUZ is the Sheboygan High School. W9JDP's YF presented him with a bug.

Traffic: W9HGG 846 AUX 696 GVL 436 KJR 188 FSS 165 HSK 156 ERS 152 DXV 125 HMS 120 AON 103 EOX 93 JDP 86 GWK 71 GPQ 66 FAV 57 DNU 55 ZY 54 ATO 51 HDP 47 DKH 42 DIT-BIB 41 AVG 39 KXA 35 AMB 33 EEQ 32 HRM 30 BVR 26 IQW 24 EYX-JCH 22 JCW-IYL 21 KLL 20 BQM 19 GFC 18 FAW 17 ESE 16 ESZ-DJA 14 VD 13 JXU 15 RH 12 FTH-JNU-ESJ-HKL 10 GUT 9 APB 7 EQP 6 ISD 5 HFA-IHG-ASQ 4 DRO 3 IQH 2 EYH 1 HTZ 34 EHD 14.

INDIANA - SCM, Arthur L. Braun, W9TE - Club News: W9CRP reports the gang around Warsaw have organized "The Tri City Amateur Radio Club." Mem-W9FBK. The Ft. W9KLS, W9CRP, W9JRG, W9JSQ, W9FBK. The Ft. Wayne Club has elected new officers. New officers of the Indianapolis Radio Club: W9TE, pres.; W9CRV, vice-pres.; W9DNQ, secy.; W9CUD, chief op.; W9CYQ and Mr. Johnson, directors. The Lafayette gang are trying to line up a hamfest. The Indianapolis gang have an unofficial QSO party every Sunday. W9DET can't make his rig perk on 3.5 mc. W9HIU is building a 50-watt c.c. rig. W9JIY is working on 1.7 mc. W9RS is planning a c.c. rig. W9KPD has new receiver. W9AET goes in for ORS party. W9JOQ is new ORS. W9HPQ uses both 'phone and c.w. W9FIY has lots of trouble. W9AUT has gone c.e. W9FUT is going strong with schedules. W9FQ and W9FRY have MOPAs. W9FZQ uses '45s in PP TNT. W9EGE blew a 50-watter. W9DHJ blew a filter cond. W9HUO has a new Jr. op. W9CKG is QRL Purdue, W9AEB is looking for an easy way to grind crystals. W9HUV increases traffic totals. W9JRR is building a c.c. rig. W9CRZ has his hat in the ring for ORS. W9CHA says no DX, no traffic no nothin'. W9KNJ worked a VK5. W9HML keeps schedules. W9CKB organized a local A.A.R.S. net. W9BKJ has new speech amp. W9GGJ is DXing. W9FYB says nix. W9EXL wants OBS. W9JNX goes c.c. W9AIP

is trying 7 mc. W9ABW is on when possible. W9GFS is lining up schedules. W9AXH is QRL the flu. W9JFA blew his filter. W9HUF has new SW3. W9YB has new manager now. Jack McMahan promises to do big things up there. W9HSF gets on now and then. W9HIU and W9DJU are putting in 50-watt c.c. rigs. W9GNY blew a power transformer. W9HKH shows an increase in traffic, W9QQ promises to be back soon. W9AKJ has new e.c. freq. meter. W9CIN works DX with couple '10s. W9JSD is on 7 mc. W9EPT is going to let the doctors cut on him. W9CB is going strong on 1.7 mc. W9DOD and W9TE get out FB on 3.9-mc. 'phone. W9ARR is organizing an A.A.R.S. 'phone net. W9KDD promises to stir up activity at Terre Haute. W9LLV is new ham at Goshen. W9JZP is coming on the air. W9HTX is building a new rig. W9DHK is prospective A.A.R.S. W9GGP is trying to make a DeForrest "H" perk. W9CZD is trying to get out on 1.7.-mc. 'phone. W9ESU has departed to 1.7 mc. W9KPN has a new Zepp. W91OB likes the way his c.c. rig perks. W9HZH reports again. W9BZZ worked a K5. W9KJD gets out FR. W9KQE wants a c.c. layout. W9KYX uses a '45. W9AMT uses a couple of '216As. W9KOZ reports for first time. W9LMD and W9LMP are new hams in Indianapolis. W9FBP is going back to school. W9AHL has trouble with his 'phone W9KJF uses class "B" mod. W9DWL operates 3.9-mc. 'phone, W9ARK took a vacation in Fla. W9MQ gets on now and then. W9DSC has rebuilt. W9CTV is back on 3.5 mc. W9EMR tries to work DX on 14 mc. New Indiana hams: W9LKI, W9LLE.

Traffic: W9FUT 2010 ESU 244 FIY 266 YB 145 CKG 108 BKJ 51 EXL 32 EPT 23 GFS 19 HKH 15 CKB 87 HSF 9 GNY 8 AKJ 8 HML 18 KNJ 8 CRZ 41 JRR 7 HUV 47 AET 7 AXH-JFA 4 DJU 2 KDD 1 AIP 3 DHJ 76 EGE 7 FZQ 24 FRY 10 AUT 14 JRK 4 HPQ 51 JOQ 11 FQ 5 RS 18 JIY 12 FSP 23 KOZ 8 TE 34 ILV 5 KPN 1 JHY 150.

MICHIGAN - Acting SCM, Kenneth F. Conroy, W8DYH -- Say! Lookie that total-ing -- 11,616 handled by 119 good amateurs! 136 stations reported! A bulletin containing dope on all stations reporting is mailed free to all stations reporting on 16th of month to SCM. DARA meets at Radio Specialties, 127 E. Jefferson, Detroit, at 8 p.m., second Thursday each month. W8EGI is now secretary JARA. W8BMZ is troubled. W8HSH reports U. of M. High-School Radio Club as W8IEK. W8GQQ, W8IFE W9LDC (!) W8HQB and W8FDX are new reporters. W8AKN punctured one and shattered another crystal. OH! that W8FEE vs W8HFU "Battle of the century" ! W8CEU BPLs with three schedules. No, W9CE, W9HK's YF will not burn this ORS certificate! W8GBB yells 'cause W8DFE and W8HBZ grab all the traffic. W8EDO is stepping up! W8DA is MOPAie. W8GQS — yes and no. W8DSQ (C.W.C.) isn't taking any back-seats. W8GDR-W9IJH, "Abfalter Trunkline," am faltering "becuza" skip! WSAYO BPLs with nice schedules. It looks like W8HBZ will be next ORS around here. WSCST is slowing down for the big spurt. Looks like "wimmen" got WSCJZ, spills W3WGI WSFAV is knocking 'em silly. WSFRW wants good, fast schedules. WSDED OBS's on 3800 kc. Wednesday, 8:30: Friday, 7 p.m., and Sunday noon. WSECG turned civilized with filter on his amplifier! W8FTW makes the BPL and wants the banner again . . . So do we! Any suggestions for a QSO party? It looks like we (DARA) get that Ontario-DARA traffic contest trophy this time !! W8DYH (Mrs.) announced change in O.B.S. schedule: Monday, Wednesday, Friday, 5:45 p.m., followed each time with beginner's code practice for 45 minutes on 3838 kc. W8PP still leads the pack! Yes, W8COW, that adv. in Bulletin by W8FX was because of a snag in latest romance! W8DFE brothers say, "You won't need a microscope to see next month's report." We're almost proud to say W8DZ is our bro.-in-law. W9BBP reports W9LKR and W9LNN as new. W9HXB schedules a flock. W8EVC is organizing N.E. Michigan. W8BMG gives advice to love-lorn, too late! W8GUC spent 100% on traffic, W9DAB threatens libel! See last Bull! W8GRN

claims ambidextrous-ity — only one in world can send with either foot! WSSS still pushes the old '10 TPTG. And do we thank WSCUX and WSCTD for FB contribs to Bulletin! Add to e.e. stations: W91HM, WSIX, W8AZQ, WSBJ, W9DQT, WSFTW, WSEGX, WSFWG, WSHUD, W8BIK, WSQT. WSDWX and W9LBU bow. WSGUN '46s on 7 mc. W9DSJ says the U.P. gang is doing things. WSHLC: Don't forget your call on card next time, please. WSPQ is gradually getting back to his first love. W9ADV is sticking to 7 and 14 mc. W8GTN can't get the p.d.c. outa his rig! W8BGY handles nice schedules. WSRX has transmitter wired! W8HL is getting AARS organized. W8ARR pounds W8NR, W8DUR and ops at WPDX. W8AIU is coming back! W8NR needs more U.S.N.R.-ers. W8ICX is really doing things! WSCRP isn't so worse. W9EFM operates W9XY occasionally. WSGQB claims his is a "Zilch antenna"! WSBTK is building Grahams (cars). GET W8DA a job ... he's gonna contrib when he gets one! W8HPH reports with no dirt. W9EQV, promises to get going again. Sure, W8HKT, bring the gang to DARA second Thursday each month at 8 p.m. Flash! WSFX doesn't want to sell that ring — they made up.

Traffic: W8PP 1459 DZ 775 AYO 547 FX 532 CEU 524 BMG 513 FTW 502 GBB 438 DFE 380 CST 325 EVC 554 QT 220 FRW 213 BMZ 206 EGI 200 GUC 164 BGY 143 JX 125 DYH 105 HBZ 103 EDO 99 HOT 95 EHD 78 CPY 74 DA 73 GRN 69 ARR 63 AZQ-AKN 41 HUD 39 BlK 38 HPH 37 ICX 35 GQB 33 CFZ 29 BDH 28 FAV 25 GDR 23 DED-IDB 22 SS 21 BJT 20 BJ 19 NR-BTK-BHH 18 DUR 15 FPK-CUX 13 CRP 11 FTP-DWX-EGX-GWB 10 AFH 8 HFU 7 UD-CUP-NQ-FQD-FEE-GQQ 6 GUN -HL-ECG-GTN, DCQ-DSF-HSH-HQB-IFE 5 GMB-HA 4 FRI-HKT-GSP-WR 3 DSQ-FRF-HLC 2 GQS-ALL-DVQ-FWG-WG-ERQ-HZN 1 DCT 63 HZO 5 EJR 10 WO 2 CSG 11 FTV 293 AW 23. W9HK 804 CE 230 BBP 227 HXB 186 IHM 32 EEM 80 VL-CSI 71 DAB 70 HIS 34 EXT 31 HSQ 27 DCN 17 DQT 12 LDC-CEX 10 LGU 7 EQV 6 ADV 3 DSJ 2 GQF 20 FSK 1(24 AAM 4 LJH 11 CGP 38.

OHIO-SCM, Harry A. Tummonds, W8BAH W8DDS Chief RM. District No. 1 RM W8DVL: W8DVL wabba chief han, bishte vo. 1 km wabvil, wabvil is still pushing 'em through WSPP. Reports are ae-knowledged from WSGUL, WSCEJ, WSBCC, WSBRB, WSRN, WSCIY, WSZZAQ, WSZZBA, WSHSX, WSHTM works his rig in a beauty shop. WSFF, Fenn College, leads the state. W8DDS makes the BPL. W8BAH maintains six daily schedules. W8CQF breaks the ice with a fine total. W8BMX wants schedules. W8BYD says W8HRI is being neglected, W8HUS has 50-watt MOPA. 50-watter at W8FGC. W8AGL is busy as usual. W8FVL has good total. W8EBY spends plenty time calling DX. W8FJX piles his up on 7012 kc. New a.c. receiver at W8FGP. Nice total from W8DVL. W8FXH is going well. Give W8DUP a buzz. W8BFT increases activity. W8CZT entertained members of CATA. W8EPP wants sched-ules. New c.c. rig at W8HVX. Back again reports W8DAT. First report from W8HGE. W8GKG is on 7060 kc. W8DQI almost got ten. An e.e. frequency standard at W8FFM. W8GDQ is a new reporter. W8CIO can operate on six different frequencies. Unlimited 'phone license for W8EFW. W8GNG ran out of report cards. W8BGZ wants 56-mc. tests. W8HXC reports by QSL card. We welcome back W8BAC. "Been on three weeks," says W8ICS, W8UC is now OBS. District No. 2 RM W8BKM: 2 to 3 watts on 3750 kc., says W8EJ. W8EEZ is at Fairport Harbor, W8UX applies for OBS, W8BKR reports by radio. W8BKM wants some support from the gang around Youngstown. District No. 3 RM W8APC: W8GOD has a job in Detroit. W8APC is called the "Boy Wonder." W8CMY schedules W8PP. W8DIH "Boy Wonder." W8CMY schedules W8PP. W8DIH schedules W9ENH. W8CSB schedules W8APC, W8BTT is at 184 13th St., Columbus. W8FO has a 56-mc. 'phone. The Maumee Valley Radio Assn. reports via W8EVS. District No. 4 RM W8EEQ: Fine report from W8DEM. W8WE delivered a message in Galion from an only son WSAFU. W8UW is getting out FB. W8PO has portable

W8EEQ has been under the weather. District No. 5 RM W8FGV: W8FGV schedules W8BAH, W8VP, W8APC, W8BKR. W8BLV and W8DCU report. New crystal at W8BMK. W8FDV got W8DRL to report this month. W8HWV uses two '45s in last stage, '52 perking at W8BSR. First report from W8DRL. Busy on 1.7 mc. at W8EXI, W8BZL reports by radio. W8HYY reports for QRK Amateur Transmitting Club at Liverpool. Visitors are welcomed at any time. Call at 901 St. George St. for information. District No. 6 RM W8BBH: W8BBH makes good BPL total. W8GDC is getting set at new QRA. We understand that Director Windom, W8GZ, has been sick and trust that he is now up and around and all OK. WSEQC sends some real dope. "Trying to keep body and soul together," reports WSCNM. C.W. and 'phone at WSARW. "Hit air Dec. 22nd," reports W8IET. W8CXF has been on 14 mc. W8GSO will soon be ORS. W2ZZGA is located at Antioch College. Nice report on Springfield Amateur Radio Club by W8GCJ: Officers are: Pres., R. Hatfield; vice-pres. and traffic manager, Jerry Heeger; treas., V. Bowdle; secy., H. King. Write to 132½ Liberty St., Springfield, Ohio, for com-plete dope. W8HEY reports for W8HFR, W8GWG, W8ICF, W8EEX, W8IBT. District No. 7 RM W8VP: Please note change in district, W8VR has been off the air. W8CKX is rebuilding. W8EQB has a new mast. W8VP wants map of his district. District No. 8 RM W8CGS: Welcome back to the ranks of regular reporters, W8ALQ. New reporter from Ciney, W8IDY. W8CGS had transformer failure. District No. 9. No RM yet: W8FRV hails from good old Bridgeport. Let's see who is reading this report. Let's have a message RIGHT NOW. I am informed that plans are being laid for one large radio club to meet in Cleveland once each month. Hamfests are planned in February by the Medina County Radio Club and the Lakewood Radio Club. Ohio ORS party every month, the Sunday before the 16th. Ohio

W8HSG, W8DAP reports a real total, W8QQ tells of

fine work of Findlay Radio Club on Christmas traffic.

RM party, the Sunday after the 16th. Traffic: W8FF 688 VP 642 DDS 636 BBH 569 DVL 500 FGV 451 BAH 322 QQ 220 CQF 205 EEQ 204 GOD 150 PO 146 APC 140 GCJ 110 BKM 107 BMX 88 CMY 84 BYD 74 BZL-CGS 72 HUS 67 GZ 66 BKR 62 UW 50 FGC 49 AGL 50 BMK 46 EQB 44 FVL 43 EBY 42 FJX 33 FDV 34 HWV 33 DIH 32 FRV 27 FGP 24 DVI 25 AFU-WE 19 HEY 18 FXH 17 UX-DUP 15 BFT-ALQ-EF7-HGE-DAT 14 HVX 13 EPP 11 CZT-CNM-EQC 10 DQI-GKG-ARW 9 FJ-BSR 8 CSB-BTT 7 IET 6 FFM-DEM-GSO-CIO 5 DRL-GDQ 4 FO 5 BGZ 4 GNG-EFW-CXF 3 CKX-ICS-BAC-HXC 2 DAP 126 EXI 1 UC 9 GHF 39 GBG 2 HSG 7. W2ZZGA 67.

DAKOTA DIVISION

NORTH DAKOTA — SCM, Wm. A. Langer, W9DGS-IFW — W9HJC is using W9KXW, his portable call at new location. W9JVP reports newcomer, W9LBI. W9DPT is new ORS. W9IK is planning to increase power. W9ENM's m.g. went west. W9GCB is using B Battery plate supply. W9IHS is QRI. A.A.R.S. W9FIV sends nice report. W9FSF, W9DYA and W9GCB are active on 1.7 mc. W9CFL and W9EVQ are awaiting license renewals. W9JAR is keeping couple schedules. W9AZV is working on a second doubler stage. W9DM worked 8 districts in first 24 hours with new rig. W9JZJ has a liking for 14 mc. W9EGI is QRL semester exams.

Traffic: W9DGS 630 HJC 387 IK 155 JVP 142 DPT 127 IGR 56 FIV 52 DYA 51 FSF 33 GCB 25 EVQ 15 JAR-AZV 9 DM 4.

SOUTH DAKOTA — SCM, Carrol B. Miller, W9DKL-W9GIO — Congratulations to W9BLZ, winner of South Dakota Section medal in the SS. District No. 1, W9DGR, RM: W9DKL leads this district. W9BJV is out for BPL. W9HBA reports a higher sky-wire. A new 'S2 rectifier works FB, says W9GYG. Receiver difficulties at W9IQD. W9BAE is rebuilding. W9CFU's new 50-watt c.e. rig is about ready for launching. W9FOQ has neglected schedules. W9LGO is new ham at Redfield. W9GLK reports an '04 on the air. W9CAU completed a trip through N. Dak. W9TY is off air. District No. 2, W9IQZ, RM: W9AZR takes Section traffic honors. W9FKL and W9HHW are going hot in A.A.R.S. W9ALO says join the AA ranks and you'll get traffic. W9CPB is about to create QRM with a four-tube PP rig. W9IQZ isn't having much luck with his flea power 'phone. W9HHW carries a pack of schedules. W9JLA is using a pair of '45s. W9HSY is using a Spark coil power supply. W9DUT wound a 750-0-750 power transformer. W9IDW says traffic FB on 1.7 mc. W9FLM worked Mexico on 3.9-mc. 'phone. W9GTG is working schedules. Be sure to get the next issue of the 'Voice of the Amateur' for complete details on the Inner-South Dakota traffic contest. Prizes: Year's subscription to QS7, Handbook, etc. Contest starts February 16th, ends April 15th. Traffic: W9AZR 309 HHW 250 FKL 242 IDW 235

Traffic: W9AZR 309 HHW 250 FKL 242 IDW 235 DKL 143 BJV 105 DGR 104 IQZ 76 ALO 53 FLM 43 FOQ 31 GTG 22 HBA 19 JLA 16 HSY 10 CFU 2 DUT 1.

NORTHERN MINNESOTA - SCM, Palmer Andersen, W9DOQ - W9HZ starts the year with a total of 229. W9BBL dropped to 14 mc. W9GWR is a preacher. W9ISA is putting up a doublet receiving antenna. W9DJW is building an e.c. frequency meter. W9JIE is keeping two daily schedules. W9EGU is starting in again. W9IJS moved to Litchfield, W9EHI has new 56-mc. receiver. W91PN is ready for business. W9BHH is busy with the YLs. Eberhardt reports W9LFO, a new ham at Staples. W9BRA is busy keeping the wolf away from his door. W9BVI has gone in for high power. W9FNQ received appointment as Ensign in U.S.N.R. W9IAA is being kept busy. George Hanson reports W9LIP and W9LEX new hams in St. Paul. W9IPA reports. W9AEL wants to be ORS. W9AVZ ran up a nice total this month. W9HDN is on with c.c. W9KJT gets a lot of fun out of his little '45. W9FNJ has been shielding his oscillator and buffer. W9BAR reports on the St. Paul gang. Talk of a Division Convention is in the air. W9HEO is an ex-Navy op. W9GQP knocks 'em over with new MOPA, W9BGG enjoys Class V - and whist! W9GLM keeps A.A.R.S. schedules. W9FQI uses organic rectifier.

W9EHO has c.c. on 3.5 mc. Traffic: W9BBL 122 HZ 229 IEA 7 GWR 3 ISA 11 DJW 7 JIE 152 IPN 4 BHH 1 DOQ 17 BRA 53 FNQ 30 IAA 21 AEL 60 AVZ 138 HDN 16 KJT 30 LEX 18 FNJ 5 BAR 51.

SOUTHERN MINNESOTA - SCM, Norman Beck, W9EPJ-CGR-EMQ-I wish to thank the gang for the honor in this election of a new SCM. Six BPL members this month: W9EPJ, W9LN, W9BKK, W9JID, W9BN and W9CSY. W9LN is RM of Minneapolis. W9BKK is Chief RM of Section. W9DH, W9BHZ and W9CSY are new ORS. W9BN maintains their place in BPL. W9BNN is now OBS. W9BKX got home safely from Faribault. W9FCS blew some tubes. W9YC starts another winter traffic contest. W9HRH kept a flock of schedules. W9EPD is rebuilding receiver. W9DEI went back to Milwaukee to school, W9JBA is in the Army now. W9JLV promises lots of traffic. W9EYS has a new receiver. W9ELW, W9KMG and W9KKM are new reporters. W9AQG crashes through with an FB report. W9CPP is rebuilding with '03A in final. W9GLE hopes to make BPL. Thanks for congrats, W9EFK. W9HMV has trouble with c.c. W9GNU had trouble with new rig. W9JMV is playing with an orchestra. W9ATD is building 56-mc. transmitter. W9GCN wants traffic schedules. W9DGE reports W9DGH rebuilding; W9ERT has five ops; W9JEQ blew his 211D. W9FNK says dental QRM! W9JQA is QRL school. W9IAE blew a 5000 voltmeter, W9FCC reports a new YL passed test with 90%. W9ZT sold the 1 KW tube. W9COS is very QRL W9EVG and W9IAT say, "No news is good news." W9DMA says DX reception worst ever last month. W9CSJ visited in the Tall Corn State. W9EYL changed QTH. W9DLQ is new ham at Lamberton. W9LEN is the teacher of W9KDI and W9IDF. W9AIR acquired a new dynamotor. W9FMA received a copy of

"OTC" from ZT1H, W9DHP moved to 3.5 mc, W9FLE inished another good receiver. W9FFY says, "Changes in set: None." W9JHG is QRL Univ. W9DRG blew in set: None." filament transformer. Ask W9IXQ regarding the meeting of SMRA there. W9LMR is new station in Minneapolis. The Minneapolis Radio Club elected officers: Pres., W9DCM; vice-pres., W9LN; secy., W9ILM; and treas., W9EPD. A meeting of SMRA was held at Faribault, Jan. 15th. W9DVH gave a 56-mc. demonstration. Remember, gang, all ORS in So. Minn. MUST average 25 messages per month or look-out! W9CSU put in condenser mike. W9GZQ is interested in traffic network. W9AJU erected 3.5-mc. zepp. W9CYA is dissatisfied with DX. W9FLE rebuilt his dynamotor. The Section extends sympathy to W9HQG, W9BTZ and W9GBZ on the death of their fathers. W9JEF rebuilt "bigger and better." W9ATP and W9HGN are QRL sports.

Traffic: W9EPJ 1933 LN 1161 BKK 615 JID 602 BN 574 BHZ 347 CSY 330 BNN 284 BKX 233 FCS 140 YC 134 AIR 100 HRH 99 EPD 85 DEI 75 JBA 74 JLV 69 FYS 54 ELW 46 AQG-CPP-GLE 42 EFK-HMV 33 GNU-JMV 30 DH 22 ATD-GCN 18 KKM 15 DGE 14 FNK 13 JQA 10 IAE 9 KMG 6 FCC-ZT 5 GUX-AQH 4 COS 3 EYG-IAT-DMA-CSJ 2 CSU 16.

DELTA DIVISION

Traffic: W5AYZ 11 BID 6 WG 2 BYX 10 BMM 9 BZR 49 BYY 19 BYQ 16 CW 104 CEN 64 KC 18 BPL 2 PM 12 AXU 25 WF 19 YW 10. MISSISSIPPI - SCM, William G. Bodker, W5AZV

MISSISSIPPI — SCM, William G. Bodker, W5AZV — W5CLD has QRM. W5BUI has been working DX. W5AWU is new station in Gulfport. W5AZV and W5VJ are building new a.c. receivers. W5ANX turns in nice total. W5ANI now has c.c. W5ARJ has increased power.

Traffic: W5ANX 141 BUI 112 CLD 37 BJO 16.

TENNESSEE --- SCM, Fremont F. Purdy, W4AFM ---W4HA again leads in traffic. W4BOZ, KA, ABM and ACU are new A.A.R.S. Ex-4QT is contemplating a revival. W4RO and W4AFM are coöperating with W9BAZ to handle southern traffic from the World's Fair. W4BFH hopes to strike a happy medium with his outfit. W4ZZ and W4AYV want traffic schedules. W4BQK sends first report. W4EX acquired portable, W4BSF. W4ACU is QRL visiting. W4OV's outfit is on a rampage. W4EM has a Comet Pro. W4ADX's schedules went haywire. W4ABX is off until he can take exams. W4RO, our Chief Route Manager, will line the traffic hounds up. Write him, fellows. W4BBT sends a nice report. W4AAO is alternate NCS A.A.R.S. W4AXN says: W4ASC is re-building, W4TM is QRL the new YL, W4BDZ "I Tappa Key" Club is looking for new quarters, W4OI is sobering up after holidays, W4ABY is op at WPEC, W4BDZ wants calls from Tenn. gang, and Ex-4ANC, ZZAD, got married. W4BGQ and W4BOZ are new ORS. W4HA is RM for the second district. W4LU reported the Chattanooga gang's activities direct to the SCM by W4AAD's ingenious radiophone-land telephone remote control system. Forty members attended the Dec. 29th meeting of East Tenn. Amateur Radio Assn. held at Johnson City. W4ATE QSOs plenty. WANTED: Report from every Tenn. station!

Traffic: W4HA 188 AFM 183 PL 141 RO 133 BOZ 115 BBT 101 AAO 97 EX 90 AAD 53 OV 51 ACU 30 MU 27 ADX 25 AYV 21 ATE 18 LU 17 OJ 14 BQK-BFH 13 BIZ 8 KA 7 ARP 5 ZZ 2.

ARKANSAS - SCM, H. E. Belte, W5ABI - Fellows, I want to thank you for re-electing me SCM. I will do my best. W5BMI works day and night! W5BXM reports by radio. W5BJF is handling traffic. W5FM is keeping schedules for W5IQ. W5BED had the flu, W5BZK sends second traffic report. W5SI is busy drilling the Navy. W5JK will soon be c.c. W5NJ is on 3.5 and 7 mc. W5BRI handled an emergency message, reporting a fog signal out of order at Passage Island Lighthouse, near Port Arthur. W5BDB is trying to get on the air. W5BDR is on with '52. W5BUX is planning on ORS. W5AHS is newcomer, W5ZZE-W5ZB has 50-watter, W5CR is in Missouri. W5ANR sends lots of dope. W5VZ is rebuilding. W5BMV is c.c. W5CFE gets mad if no more than one VE comes back to his CQ. W5EG and W5BMV are on 56 mc. W5CGW is back from Rio Grande Valley. W5CNK tried 1.7-mc. 'phone. W5BBS is on 1.7 mc. W5BRW lost a pair of '10s. W5AAJ and W5ABI get out well.

Traffic: W5BXM 8 AAJ 160 BJF 67 FM 124 IQ 185 BED 352 BZK 21 JK 42 BRI 16 BDR 3 AHS 5 7ZF 54 ABT 394

HUDSON DIVISION

EASTERN NEW YORK - SCM, Robert E. Haight, W2LU - Congrats and best wishes to our new Director, W2BEG. W2BJA breaks all traffic records for Section. W2LU visited W2BJA, W2ANV and W2ENC. W2DTB is third high. W2ENC reports O.B. from W2ACD. W2BVR sends in nice total. W2BC pushes through to west coast on 3600 kc. W2ANV built click preventer. Why not handle some real traffic, W2EGQ? 'Much unnecessary QRM around," reports W2ACD. W2UL built new power supply. W2ATM heard D4AFK on 3600 kc. W2DMH signed up with U.S.N.R. W2DVY blew all receiver tubes. W2DIJ is QRL regents at High. W2ENR is welcomed on the air. W2EGF joins the ORS boys. W2BLL visited W8DMJ. W2CJP QRL pounding from W2ENR. W2QY desires 1.7-mc. schedules. W2CFU is on daytime. W2DEL reports W2AUT on 1.7 mc. comes in nicely on 3.5 mc. W2EFU is now on 3.5 mc. W2ENY is putting in '52s, "Poor weather for local con-tacts brings down traffic," reports W2OP. W2BZZ is all set for more traffic. W2BJP reports many off-freq. stations. W2CBN promises c.c. W2CJS' sky hooks came down. W2KW is going to try 1.7-mc. 'phone. W2AMM is using 'phone so the YF knows what it's all about now.

Traffic: W2BJA 854 LU 381 DTB 311 ENC 208 BVR 204 BC 148 ANV 85 ACD 83 UL 83 ATM 63 DMH 47 DVY 41 DIJ 37 ENR 19 EGF 19 BLL 15 CJP 12 QY-CFU 11 DEL-EFU 7 ENY-OP 6 BZZ-BJP 5 CBN 3 CJS 2.

NORTHERN NEW JERSEY - SCM, Walter A. Cobb, W2CO - The Raritan Valley and Union County boys are holding a joint hamfest in March, W2DRV, ex-W2BME, is back on the air. W2DV schedules W1AJW. W2BXM handles messages whenever he gets a chance. W2ERL is new ham in Passaic. W2EKM handled traffic originated by AC2UA. W2CJX wants ORS renewed. W2CDG, W2BPZ and W2DPB keep in touch with other hams by visiting every Friday night. W2ETI is a new arrival in Rutherford. W2CIM built a breadboard transmitter. Local schedules at W2BCG. W2DIU has 126 schedules weekly, or 18 per day. 1.7-mc. traffic picked up, writes W2CIZ. W2DQU gives the lowdown on local events. A radio club has been started in East Orange High School, with W2CEQ as president, W2EIJ as secretary and W2AZF, vice-president. W2ELP is a newcomer. W2BPY has lots of fun every Sunday with gliders at flying club. W2CGG is now ORS. W2TP handles many messages on 'phone. The Ocean County Radio Assn. reports new officers: W2AWR, pres.; W2BYM, vice-

pres.; and W2BQV, secy.-treas. W2AON worked all districts first 24 hours on the air. W2FR is master control for the southern division of the Army Net. W2AWR has new rig going, W2BYM hopes to have 1KW outfit working soon. W2BQV and W2DYR are tasting the fruits of 56 mc. W2DZW is moving his QRM foundry to New York City. W2CPZ works real DX on 14-mc. 'phone. W2EII is trying to master a bug. W2BKO has a yen to rebuild, W2APP is still blocking ZLs with his '12A. Paterson is very much on the amateur map, according to W2ETQ. W2BTT is building a 50-watt outfit. W2CEC is in the market for a mast, W2CNW has new receiver. W2BHN is on with c.c. W2DNX is busy with MOPA. W2DOV pounds brass regularly on 14 mc. W2ETR is new ham in Paterson. Two additions to hamdom are located in Jersey City, W2EQS and W2BLQ. W2EOH found the cause of his poor note to be one of his rectifier tubes. W2DUJ wants to get Western schedules. W2BPG offers an accurate QRH with every QSO. W2ALD is now Ensign, U.S.N.R. A daily schedule with OH5NG was accomplished on 14 mc. during January by W2CDP. Visiting W1CGV kept W2EJK from handling much traffic. Low power on 1.7-mc. 'phone is working out well, says W2BYJ. Six years ago, the SCM, at W2JX, handed W8BPL a group of 11 messages. The QSL card covering this particular QSO was returned to the SCM by W2ABT, ex-W8BPL, who has long since moved from Akron to Verona. W2JC, Bloomfield Radio Club station, is now actively engaged in traffic handling. W2FL, W2AFB, W2VQ and W2EK are inspiring the local fellows to build s.s. receivers. W2CO borrowed an RCA transceiver using the call W10XT, and floating around the countryside one chilly winter evening for 4 hours, between W2GG and W2MO. W2CBA, W2EIC and W2DIU applied for ORS. W2EIC and W2BZB are candidates for OBS. Ex-2PW is liable to bust out with a new call any day.

Traffic: W2BPY 279 DPB 118 CWK 62 CIZ 40 CJX 24 CGG 18 TP 12 DV 7 DIU 2451 EKM 94 BCG 88 ALD 31 FR 28 BXM 27 EJK 23 DUJ 18 BQV-ABT 11 CDP 10 AON 8 FIC-DZW 6 EOH 5 CO-AFC 4 DQU-DYR 2 EDV 1.

MIDWEST DIVISION

TOWA - SCM, George D. Hansen, W9FFD -- W9EIV and W9BPG, RMs. W9ABE turns in a good total. W9IO has a new e.c. frequency meter, W9ACL placed ban on Christmas traffic after 25th Dec. W9BPG has schedules working better. W9FFD still holds the "fort." W9HMM handled Kiwanis messages. W9LAR, ex-9FLI of So. Dak., is with us. W9CWG is improving the transmitter. W9FYC is QRL A.A.R.S. W9HPA starts toward ORS. W9DUN and W9CYL are new ORS. W9JZC uses 25watter, W9DLS is another roving portable, W9EOE says rig perks OK. W9DEA worked his first YL. W9FYX curtails activity to week-ends. W9BWF is QRL rebuilding. W9GWT is QRL night work. W9DMX, no news is good news we hope. W9DUE has c.c. on 3665 kc. (The W9DHE mentioned Feb. QST should have been W9DUE.) W9DNZ has new MOPA. W9CWQ is on 14 mc. W9DLT is active. W9FEA is QRL school. W9AFQ has 'phone on 3.9 mc. W9ERY and W9FEB get a few. W9AHX says the transmitter is "buggy." W9JMB and W9JZM report. W9LBF, W9HPZ and W9IBK are first reporters. W9JZO has trouble with frequency drift. W9GPL says, "How come QSA5 in Ohio and QSA3 six blocks away?" W9CCY requests A.A.R.S. application blanks. W9FZO was active in the ORS. W9GP been under the weather. W9BJP says the "depreshun" is on at his shack. W9KBM makes BPL. W9DFZ has WAC aspirations. W9EIV reports arrival of a Jr. op!

Traffic: W9ABE 351 IO 221 ACL 189 BPG 145 FFD 119 LAR 116 CWG 102 FYC 70 HPA 68 DUN 66 JZC 55 DLS 53 EOE 50 HMM 54 DEA 45 FYX 38 CYL 22 BWF 19 GWT 18 IBK-DMX-DUE 17 DNZ 16 FEA 13 AFQ-AHX 9 ERY 6 JMB 2 JZM-LBF-HPZ 1 JXO 3 CCY 20 FZO 24 GP 91 BJP 127 FEB 22 KBM 502 DFZ 10 EIV 94. W6ZZBL 4.

KANSAS - SCM, O. J. Spetter, W9FLG - It is with great sorrow that we must record the passing of Mr. Wm. Lohr, a KVRC member. W9KG has moved. W9CFN built receiver per Jan. QST. W9FLG is making e.c. oscillator. W9BYV is on with 50-watter. W9HSN has '61A PP rig. W9IOL, W9IEL and W9LFN are new A.A.R.S. W9HL handles some traffic. W9IQI is on 14 mc. W9CYV and W9CPY are going in for real traffic handling. W9GHI is going to Radio School in K.C. W9DVQ says local 'phone QRM too much for him. W9BTG put up new lattice work mast. W9GCL has been accounted for! A former KVOR operator is second op at W9JVC. W9GQA was quarantined for scarlet fever. W9CJY is new ham at Clyde. W9PB is building 14-mc. rig. W9BYM, W9KCR and W9COA are new ORS. W9BUY handled a bunch of congratulatory messages for the Governor during his inauguration. W9HTF built a PP '45 rig. W9BEZ is NCS for U.S.N.R. W9DSD is moving to the new Federal building. W9AWP and W9CVV are keeping 7-3.5 mc. Newton-Wichita duplex schedule. W9ABG blew receiver tubes. W9GUO and W9LCC are new stations in Wichita. W9DAL is heard discussing plans for a new station. W9DMF is on 7 mc. W9CVN is again active. W9EAQ-GRI and his brother, ex-W9CCM, are attending Wichita U. W9DWO is planning new rig. W9CKV has bad QRM from local BC station harmonic. W9LFB is becoming active. Ex-W5AKX is now in Wichita. W9BDB continues to pound brass. W9JMS is suffering with the flu. W9LGR-LLF is building c.c. rig. W9TV will soon be on. W9DEB reports following new U.S.N.R. members: W9KCR, W9LFN, W9COA, The Wichita Amateur Radio Club has been WOCVN, vice-pres.; W9AWP, secy.-treas.; W9BEZ, editor and publicity manager. W9GAY of Chicago is a Wichita visitor. The men behind the KNG station at Wichita are W9ABG, W9LFB, W9AWP and W9LCC. W9IOL reports the organizing of the Winfield Amateur Radio Club with Aug. McCollom as chairman. W9FMX, secretary Sunflower Amateur Radio Club, reports an initiation into Royal Razz Degree, Jan. 6th, and W9BSK far in lead on holiday QSO contest sponsored by the club. W9GXV, secretary of Hiawatha Amateur Radio Club, reports his club taking steps to become affiliated with A.R.R.L. The Kaw Valley Radio Club held their annual election of officers with following result: W9FLG reelected pres., W9LJL vice-pres., W9FRC reëlected secy., W9LFN ass't secy., W9DEB reëlected editor, W9KCR circulation manager. New Topeka calls; W9JIV, W9LJG, W9KXB, W9KSY, W9GRA, W9EKO, W9KQO, W9LJL, W9LJN and W9ABX. W9FRC has been promoted to captain Headquarters Co., 69th Inf. Brig. W9KTG is new station in Augusta.

Trailie: W9KG 511 FRC 433 FLG 380 AWP 354 IOL 215 KCR 162 H8N 131 DVQ 127 CKV 120 DEB 119 BUY 112 IOV 82 IEL 79 KDO 76 GQA 74 KFQ 56 BTG 53 BSK 52 NI 52 PB 47 BGL 40 BYM 47 JVC 36 CYV 33 GCL 30 BEZ 25 CFN 23 ESW 20 FMX 19 CPY 18 CSK 16 HWW-LJN-HL 15 BYV 14 IQV 11 COA 9 IOG-HLE-HJF 5 LFN 2 IQI 1.

MISSOURI - SCM, C. R. Cannady, W9EYG - RMs: W9BMA, D. B. Lane for Western Mo., and W9FTA for Eastern Missouri. Another advance! Missouri leads the Contest. So let's win it! W9BMA led in both traffic and the Activity CUP race. W9CJR overcame the lead of W9FTA in the year's CUP standing and ended in a tie for first. St. Louis: W9BUL is teaching in St. Louis. W9EFC reports W9FAL out of hospital. W9HWE is FB OBS. W9EKY worked an F8. W9GIH has portable W9KWC. W9DOE reports for W9EQ, W9GGI, W9BC and W9EZX. W9DOE is Chief Engineer at KWK. W9GCH reports new Jr. op. W9GAC comes back for more. W9HVT and W9KHQ visited W9GCH. W9HHK is coming back. W9GPC uses MOPA. W9HVJ hunts new reporters. W9GTK installed RF stage. W9CCZ put 50watt c.c. rig on 7 mc. W9BAF is on 3.9-mc. 'phone. W9III is using all 'phone bands. W9KIR uses 7 mc. W9KIK gets out on 3.5 mc. W9HWF is doing FB on 7 mc.

W9FAB got his extra first. W9KFL has c.c. rig. W9FZJ celebrates his first anniversary, OBP: W9PW resigns as ORS and RM, W9BGE-KJK gets traffic. St. Louis Amateur Radio Club: W9GDU reports for W9EKY, W9DUD works all bands. W9FTA is getting new traffic reporters. Kansas City: W9GSF is rebuilding. W9RR reports for W9ZZ, W9NP, and W9CFL. W9BMA blew Rectobulbs. W9AUC, W9CU, W9DPA, W9EL, W9EQC, W9FHV, W9FNO, W9GBB, W9HON, W9HFO, W9JOS, W9LBB and W9KGX report traffic through RM W9BMA. State News: W9JAP reports for first time. W9DCB keeps his New Year's resolution to report. W9DLC gets on 1.7-mc. phone. W9ARA is QRL. The YLs from Jamestown, W9FBF and W9FSI, send an FB report. W9ESI is in school at Warrensburg. Ex-W5CRK is now at Jefferson. Bks. W9DHN is QRL exams. W9DVV asks how much an amp, of rf in the sky wire is worth to a technocrat!! W9FYM has a hard time finding time to operate. W9FINI is QRL "giving" exams! W9FSU has trouble with a.c. receiver. W9JVL handles traffic. W9HVW handles FB traffic with W9ZZAC in Calif. W9CRM was down with the flu. W9CXB is home from the hospital. W9GAR is QRL BCL sets. W9IGX is strong on 1.7-mc. 'phone. W9IEF is working on 56-mc. rig. W9ECE keeps up FB reports. W9CZI is on 3.9-mc. 'phone, W9GEF is working on 56-mc. rig. W9JBV wants Mo. schedules, W9BGS still stays true. W9GQY is back after Texas visit. W9AIJ says c.c. rig working like nobody's business! W9IOU works some DX. W9JBZ keeps up good work. W9GLY has an e.c. '24 osc. W9ASV is on with new rig. W9CLQ is QRL WMBH. W9ENF is new O.O. W9FSL holds down regular schedules. W9KLJ reports for W9INX, W9HIZ-W9IGC and W9BWS. W9FJV needs more men in A.A.R.S. Hannibal Radio Club: At new election. W9GBC, pres.; W9FGJ, secy.; W9IRR, vice-pres.; and W9HBJ, technical director. W9FSZ and W9CJH continue AA work. W9CNS and W9FNH stick to 'phone. W9HSZ adds to his traffic total. South Missouri Association of Radio Amateurs: W9LCJ increases activity. W9HUI reports by radio. W9EYG-2 coming back. W9EHS is getting the rig harnessed. W9IXO wants his that way. W9GBJ got in on ORS Party. W9DUM uses remote control from two Frat houses. W9HUG gets ORS. W9IGP is joining A.R.R.L. W9GJR is QRL Court. W9FVM gets little traffic. W9FYU has receiver trouble. W9EYG is now in temporary quarters at 210 West McCarty, Jefferson City. W9HUN and W9BTD are QRL college. W9EME is c.c. on 3.5 mc. W9AZL and W9CWH have new ops licenses. W9BAU built new e.c. frequency meter. W9FIZ is QRL business. New Missouri hams: W9EDK, W9IYU, W9JPI, W9KPX, W9LDF, W9DIC, W9LLN, W9LKQ, W9LIT.

 $\begin{array}{c} {\rm Traffic: W9BMA\ 1202\ EYG\ 536\ FHV\ 505\ AUC\ 237} \\ {\rm EFC\ 245\ FJV\ 228\ CJR\ 215\ EQC\ 210\ AIJ\ 164\ HNM\ 161} \\ {\rm FTA\ 146\ NP\ 117\ FSL\ 110\ GCG\ 104\ HCP\ 102\ HVW\ 102} \\ {\rm KIK\ 72\ JBV\ 70\ CU\ 66\ FNO\ 64\ HON\ -GSF\ 59\ IXO\ 57} \\ {\rm JPT\ 52\ EME\ 50\ IJW\ 48\ ENF\ 45\ RR\ 44\ KLJ\ -EL\ 42} \\ {\rm JAP\ 30\ HUQ\ 37\ FYU\ 36\ GDU\ 35\ COZ\ -JYC\ -CCE\ -HUI} \\ {\rm 34\ IMZ\ 33\ GTK\ 30\ KW\ 29\ BG\ 28\ EHS\ -VL\ 25\ GLY\ -DLC\ 22\ DCB\ 16\ HSZ\ -INX\ -AQX\ 14\ BMI\ -HVJ\ 13\ CJH\ -GEC\ 12\ JBZ\ -HWE\ JOS\ -IOU\ -GBI\ -CRM\ 11\ DOE\ -DUD\ -LBB\ -HIZ\ -BC\ 10\ DPA\ -DUM\ -GU\ -CLJ\ 9\ FYM\ -HFO\ -FE\ -LLJ\ -HK\ -BLR\ -IOS\ 8\ FZJ\ 7\ LC\ -FVM\ -HFO\ -FK\ -FL\ -LXW\ 4\ BWX\ -EWT\ 3\ DHN\ -GCH\ -CON\ -KNH\ -ILI\ -HOW\ 2\ FSZ\ -FSU\ 1\ BIU\ 4\ KIP\ 2\ EKY\ 4\ BWS\ 10\ IVU\ 38\ FZI\ 12\ AUB\ 10\ BAU\ 4. \end{array}$

NEBRASKA — SCM, S. C. Wallace, W9FAM — W9FUW got scared and started busting the ether for fear Nebraska might lose the chance of winning the traffic contest ending Feb. 15th. W9HYR has not been asleep at the switch either! W9FAM comes dragging in third. W9BNT is still "up and at 'em." W9DHA comes in fith. W9DMY won the medal for Nebraska in SS. W9DI is keeping tabs on the Lincoln gang. W9DFF is transferred back to Nebraska from No. Dak. W9EHW says A.A.R.S. traffic FB. W9EWO reports new hams W9CYJ,

W9LAH and W9LMT, W9DXY is QRL U.S.N.R. W9ISJ reports other stations active there, W9IRZ and W9KLD. W9BBS says the railroad business pretty slow. W9BCX is now ORS. W9DGL has now worked 12 countries. W9BQR let his ORS lapse. W9EEW can't get the 211E to perk. W9HTU busts loose with a fine total. W9FGS applied for ORS. W9BB lands in the BPL. W9IFE keeps his part of the state on the map. W9DHC says depression, half day, and half pay have slowed him up terribly. W9CWM is hitting on all six, W9HGO and W9EW consolidated. W9KPA says, "Look out for next month's W9JQD sends first report. W9FZX has good report." schedules. W9EXP is still at it. W9GQW turns in good report. W9IRZ, W9KLD, W9FWC, W9JLP, W9AFD, W9CYJ, W9DZK and W9KQK report. W9DCC is working both coasts on 1.7-mc. 'phone. W9EDI is helping the Lincoln gang. W9EKP has been trying to have the flu. W9DEP is looking for schedules.

Traffic: **W9**FUW 1256 HYR 895 FAM 824 BNT 624 DHA 553 DMY 249 DI 101 DFF 115 EHW 100 EWO 174 DXY 75 ISJ 21 BBS 16 BCX 13 DGL 8 BQR 3 EEW 2 HTU 550 FGS 515 BB 513 IFE 402 DHC 151 HGO 230 CWM 60 KPA 68 JQD 47 IRZ 5 KLD 2 GQW 130 FWC 16 EXP 110 JLP 6 CYJ 1 DZK 4 FZX 137 DCC 68 KQK 120 EDI 31 EKP 8 DEP 13 AFD 61.

NEW ENGLAND DIVISION

VERMONT -- SCM, Roy L. Gale, WIBD -- WIATF sends large traffic total. WIDHX and WICBW desire ORS. WIEZ has a '52 on 3.5 mc. WIAXN's station license expired. WIDEZ, WIERU, and WIEMQ are experimenting with 56 mc. WIAAK received unlimited 'phone license. WIELR is back down cellar. WICNX is back at school. WIAWF, who is also W4AEA, sends a report from Florida. WIATF, WIBJP, WICUN, and WICGV are on 1.7 mc. WICGV's traffic took a drop. WIDGU originates much traffic. WIDHX is using remote control. WIBZD blew his filter. WIDAJ rearranged his shack. WIBNS is waiting station license. WIEFC gets out well. WIBD revamped his SW3 per Jan. QST. WIBCK drives a weekly bus to Rutland. WIERJ reports traffic.

Traffic: W1ATF 269 BJP 69 DHX 62 BZD 58 BD 52 CGV 30 EFC 3 ERJ 15.

MAINE - SCM, John W. Singleton, W1CDX --W1BEU leads off with a bang, W1BOF comes next. W1CDX has been experimenting. W1CFG was on the WiEWN attended Providence hamfest. WIAPR and W1BWS are roommates. W1OR is getting out fine. W1BLI is working to keep Maine on top, W1BNC located a missing wife and got a message for the husband. Hi. W1CIP is better after an illness. W1DFQ has new zepp. W1DHH is joining A.A.R.S. W1EF is busy these days. W1CPT says to ask W1CFG how to make love via amateur radio. W1AXJ says W1OG is back. W1APU is getting ready to push traffic. W1BAE handled a few. WIBYV is ready to go. WIAPX is ice boating on Rangeley Lake. WIBWB is QRL. WIEFX is new ham in Stonington. W1VF reports traffic. W1EEY is having trouble with sky wire. W1FNG is new ham in Strong. The Queen City Club is sponsoring a broad-cast over WABI. W1DAW went hunting and cracked a couple of ribs. W1ANH is on the air again. Get ready for another big Maine Section traffic contest and some nice prizes. Contest will start Feb. 16th and continue for three months.

Traffic: W1BEU 516 BOF 291 CDX 227 CFG 167 BOZ 155 CRP 94 APR 92 OR 67 BLI 66 BNC 65 CIP 55 DFQ 50 DHH 38 EF 32 CPT-DIW 30 AXJ 26 APU 24 BAE 20 EWN 15 EJS 12 BVY 13 APX 10 BWB-DEB-CBO-EFX-ELE-VF 2 BVF-EEY 4. RHODE ISLAND - SCM, N. H. Miller, W1AWE -

RHODE ISLAND — SCM, N. H. Miller, W1AWE — W1BUX was laid up with the grippe. W1CAB is QRL U.S.N.R. W1AWE is QRL BCL business. W1EOF reports a new ham, W1FEI in Barrington. W1EOE is new station in Providence. W1DDY is new ORS. W1BOP, W1BML, W1DBA, and W1AXS are on Sunday U.S.N.R. drills. W1ATM, W1BDQ and W1CMG are on 7 mc. The P.R.A. had a real hamfest on Jan. 14th; hams attended from as far as Portland, Me. W1BES is QSO the world on 3.9-mc. 'phone. W1BGA, our RM, says 56 mc. got the best of him. W1CGO joined the A.A.R.S. W1ASZ is building new 150-watt job. W1AOP, W1AAD, W1ELU, uphold the reputation of Pawtucket. W1BTP has 3 schedules. W1ALI is on 3640 kc. W1CPV is having trouble with BCLs. W1TZ is getting out well. W1AGB was QRL.

Traffic: W1EOF 40 ALI 24 CGO 12 ASZ 9 BTP 8 AWE 5 BUX 1.

CONNECTICUT - SCM, Fred A. Ells, Jr., W1CTI W1CJD pushed out a record total of 1062! W1AFB asks who the mysterious YL is who pulled WIBMP out of a certain pond! W1MK continues to pound out a bunch of traffic. RP applied for ORS for W1RP. W1AMG made BPL on deliveries. W1BDI missed BPL by two deliveries. The e.c. transmitter at WIDGG sounds better than a lot of crystal rigs. W1BHM handles New Haven end of Conn. net. W1APZ is working on '04A job. W1DOW is going in for c.c. W1FIO is now ORS. W1EAP did some rebuilding. W1BFS is building a c.c. portable. W1AVB passed operator's exam. W1YU was off due to vacation. W1AJB says W1FLQ is a new ham. W1FGV has been testing on 56 mc, with state Aviation Dept. Aeroplane, W1XL, W1ERU rebuilt for 1.7 mc, W1DMK-FIX says W1DBW got W1FIP as a portable. W1AUK, WIAKI and WIBWM report by radio. WIAPW rebuilt to 100 watts c.c. W1BEW is building a c.c. job, W1ADW gets on for Naval drills. W1CIG is resuming schedules. WIEBT blew a rectifier tube. WICNU-ZZBM had QRM from neighbor's ice box S.F.T. night. WIAGT pushed traffic on 7 me. W1BVW says traffic slow. W1GC put an "Consistent-DX-QSOs Contest." WIUZ works W6 and W7 on 3.5 mc. W1FIE is studio engineer at WTIC. W1EMV schedules W1DDX. W1DEP reports W1EEQ WIEFW-EWZ and WIFIP report duplex operation with W1XL. W1FDM reports departure of an '03A. W1DGC says W1PF was heard in Germany on 3.5 mc. W1BOD has been appointed Commander Unit Five, Section 1, U.S.N.R. W1TD was laid up with the grippe. W1EAO continues to send in long lists of off-Frequency stations. W1BNP was busy working on his S.S. receiver. W1DF demonstrated his beginner's crystal transmitter at a meeting of the H.C.A.R.A. W1BQS has portable W2ESR. The Bristol Radio Club has a 60-watt lamp on their 70-foot mast, connected to the key; it can be seen as far away as Farmington. W1ADW says W1OS is the proud mamma of a five-pound YL op. Congrats. W1CTI has a filter at last! Over forty hams attended a recent meeting of CBA at which U. S. Supervisor of Radio, Walter Butterworth, gave the gang a fine informal talk, The New Canaan Amateur Club has been issued the call WIFLA. Following report traffic: WIRP, W1FL, W1AOK, W1BNB, W1CVD, W1NE, W1AHC, W1BYW, and W1ES.

Traffic: WICJD 1062 AFB 700 MK 613 AMG 416 BDI 357 DGG 346 ES 232 BHM 148 APZ 105 DOW 100 FIO 72 BYW 71 EAP 67 BFS 75 CTI 59 AVB 50 YU 48 AJB 45 FGV 44 ERU 42 DMK 40 ABC 34 AUK 31 APW 29 BEW 35 NE 19 ADW-CIG-EBT 18 CNU 17 AGT-BWM-BVW-GC 16 ATW 14 AKI 12 CVD 10 UZ-FIE 9 EMV 8 BNB-DEP-AOK 7 EFW-FDM-DGC-BOD 5 FL-TD 3 EAO 2 RP 1.

EASTERN MASSACHUSETTS — SCM, Joseph A. Mullen, WIASI — WIASF leads off as high man. WIASI at last tops the RM. WIABG is getting active again. WIKH regrets losing out on the Providence Hamfest. WIYS cancelled schedules due to QRM from work. WIWU was in bed with the "flu." WIWV is awaiting a 56-mc. receiver. WIABF reports from San Juan, P. R. WIAGA is still agitating 1.7-mc. activity. WIBZQ does what he can to help the Section's traffic. WILM is lonesome without "VS." WIACH is reporting again. WICAW has added a P.P. amp. WIBBY spends 100% of his time on traffic. WICHR has promised to give the Section better support along traffic lines. WIATX is high and dry with mid-year exams at M.I.T. W1CUO is the secretary of the new Norfolk County Radio Club. W1BFR has been appointed alternate Trunk Line Station on Trunk "C." W1BMW is having key click trouble. W1JL is new ORS. W1CD is cancelling schedules. W1BEF is going on 'phone. W1BZO is on the list for ORS. W1AFP is lining up schedules. W1EVJ is ex-W3PM. W1BLU has a '52 on 7 mc. W1DZG reports the "goings on" from Melrose. Middlesex Amateur Radio Society had election of officers; W1EHT is new president. W1BYF is playing with c.c. W1AF is in DX contest with WEEI ops. W1AZ gets on once in a while. The new officers of the E.M.A.R.A. are: W1KH, pres., W1BRI, vice-pres., W1PH, seev., W1DK, treas. W1ALP reports a new ham in Wollaston, W1EUW. W1EVE reports for first time. W1BO is planning on high power. W1AAL and W1CCP reports traffic. The Secy. of the Mystic Radio Society reports: W1VH acquired a new YL as result of BCL trouble! W1FFH is nearly as good a chiesler as W1DAR. W1AIO and W1VH are regularly seen at W1FJW's for "spaghetti feeds."

Traffic: W1ASF 641 VS 425 ASI 505 LM 399 CD 279 BFR 150 BBY 102 AGA 86 JL 78 ABG 77 KH 71 BZO 62 ACH 56 WV 48 CAW 45 AFP 40 BEF 34 CHR 33 BZQ 30 BMW-EVJ 28 CUO 21 BLU 9 ATX 7 ABF 3 CCP 28 AAL 43.

WESTERN MASSACHUSETTS - SCM, Earl G. Hewinson, W1ASY-W1RB - W1BCX leads this month. W1AZW comes next. The traffic contest is going hot! Don't forget the prizes T. F. Cushing made the goal of the contest. W1EFM now owns portable call. The SCM and RM, WIBVP, spent an enjoyable evening as guests of the Worcester Radio Assn. WIBZA sports portable WIIE. Mr. Hebert and Mr. DeSoto of A.R.R.L. were guests of the Springfield Radio Assn. on Jan. 21st. when Mr. Hebert was the principal speaker over WBZ on the opening a mateur program. WIOF sends a fine traffic report. W1BVR is "carrying on" A.A.R.S. W1CJK applies for ORS. W1ARH is now c.c. W1BWY is constructing new receiver. W1APL sports his fourth receiver, "Miss 1933." W1AJD says traffic is slipping. W1DIE and the SCM had an FB QSO. W1EUU is a new Worcester amateur, W1EFJ has a new "Zepp," W1DLD is knocking them dead. W1DJQ wants form 1. W1EVZ is building c.e. 50-water. WICGV is QRL school. WIADF reports a new ham, WIFNY. WIDCH says the depresssion has finally hit Baldwinville, W1TX and W1EBH are having a feud over a YL. W1DVW reports WIAUM back in town, WIEFQ reports WIFOY new ham. WIBNL is making his transmitter the last word. WIECE is a "Worcester Tech" ham. WIBPT is number 30 ORS. WICIR would like 1.7-mc. 'phone schedules. W1CIZ got his "First" license. W1BPN is back on the air. W1COI is experimenting with crystal holders. W1CCS' rig is "on the bum." WIAIC moved to Pittsfield. W1FDB reports for the Clinton gang: W1ADN and W1BCU await station licenses. W1DWO has worked all districts. W1DXK is on 1.7-mc. phone. W1FPY is on 3.5 mc. W1FKG has school QRM. W1FKM is active. W1FKO is coming back soon. W1FNV gets out FB. W1EXF tried 14 mc.

Traffic: W1AZW 86 EFM 68 BZA 62 OF 56 BVR 51 CJK 42 ARH 40 BWY 31 AFI 29 APL 28 AJD 27 DIE 25 ASY 23 BKQ 22 FFJ 22 DLD 19 AQM-DJQ 17 EVZ 15 CGV 14 BVP-CCH-ADF 13 DCH 12 DVW 11 EFQ-BNL 10 ECE-BPT-CJR 8 CIZ 7 BPN 5 COI 4 CCS 1 BCX 132.

NEW HAMPSHIRE — SCM, V. W. Hodge, W1ATJ — W1UN continues to be high man. W1AEF's new 1.7-me. rig is working FB. W1FEX schedules W1FGA, 90 miles away, on 56 mc. Outside work is cutting into W1IP's trattic. W1EZT is rebuilding 'phone. W1AUY is experimenting with 56 mc. W1CCM contacted 107 stations on 'phone in two months. W1FCI is keeping daily schedules. W1CGH is at Phillips-Exeter. W1BRT and W1BCP are trying 56-mc. 'phone. W1BLA has new '52. Comet-Pro at W1DUK's is pulling in DX. W1BGL handled a bunch of traffic. W1DNC hopes for schedule with Dartmouth College. W1APK has been appointed

SCS, A.A.R.S. New receiver has been taking up W1AXL's spare time. W1BAC is building 56-mc. sets for locals. W1DSX is new reporter in Suncook. W1BMM is back after a year's absence. W1EES passed op's exam. W1DVG is on 56 mc. under call W1EOJ. W1BEO keeps regular schedules. W1SK is new ORS. W1DMI is breaking in the YL. W1ATJ is back with '10 c.c. on 3676 kc.

Traffic: W1UN 923 FEX 475 BAC 89 AXL 52 DMI 35 APK 29 SK 28 BEO 27 DNC 26 BGL 23 FCI 17 CCM 16 DVG 12 ATJ 11 AUY-EZT 5 IP 4.

NORTHWESTERN DIVISION

MONTANA -- SCM, O. W. Viers, W7AAT --- W7ASQ schedules W7ACH, W7BCE, W9ESA and W9CAB. W7FL took exam in Butte. W7BHB will soon be on. W7AOD worked T15FI. W7BYR schedules W9DKI, W7CCR and W7BNI. W7BMX worked K6EWQ. W7BMX is ORS, W7MC, W7AQN and W7CRH applied for ORS. W7BQG wants reliable schedules. W7BVE uses crystals 5/16 of an inch square. W7BOZ is now e.e. W7BSU reports W7AEB new station at Great Falls. W7CRH has regular license. W7AHF has extra first. W7CCR wants tratific. W7AFS is building a.e. receiver. W7BCE reported by radio to W7COX, the Montana XYL. W7BDS is new station at Roundup. W7BCE has four FB schedules. W7BKM has been QRL BCL "junk." W7BQG received his first-class license. W7COX raised voltage to 750 on the final stage. W7BSU had no luck grinding X cut crystals. W7AAT is busy pounding brass at W7COX.

Traffic: W7ASQ 415 AAT 4 FL 18 BHB 11 AOD 12 BYR 160 BCE 213 BMX 23 BVE 24 BOZ 30 BSU 17 CRH 118 BDS 8 COX 7 BKM 11.

IDAHO -- SCM, C. R. Thrapp, W7AYH-CKO --W7BBE is building c.c. rig. W7BAA boosted traffic in A.A.R.S. ZAG contest. W7CHN is old Morse man. W7BKA annexed a YF. W7AOT has 250-watter. W7ARS built MOPA. W7CAP says schedules keep him QRL. W7BRU is QRL rebuilding. W7ADO is QRL sugar factory. W7AVZ is on the air in Twin Falls, as is Mrs. W7HN. W7BLT reports W7HN on regularly. W7JW and W7CJF are QRL KFTI. W7BLL has a bad case of YLitis. High School Station W7HK is being overhauled. W7CGR reports new gang at Nampa: W7CMD, W7AJH, W7CGU, W7CGW, W7CGB and W7CQT. W7AT was hampered by sickness. W7AT is new OBS. W7BRY is going to high power 'phone. W7BAR has FB portable with e.c. osc.

Traffic: W7BAA 77 BRD 39 AYH 23 CAP 12 BLT 11 BBE 8 AT 5.

OREGON - SCM, Ray Cummins, W7ABZ - W7ACH leads the state with the best total so far. W7AMF wants a reliable schedule into Portland. W7AIG is new ORS. W7KR and W7BEE attended banquet at Walla Walla. W7AIP is having grief with new transmitter. W7BKD is not bothered by the depression. W7AQX is getting out FB. Pendleton Radio Club expects to have station on the air in near future. W7PL manages a few QSOS between rebuildings. W7BZS now has MOPA. W7DP has 50-watter in final. W7BKL reports. W7BMA, W7BQY, and W7AYV changed Q'TH. W7BOO's antenna broke and pulled transmitter thru window onto roof, W7BNK hooked his first "J." W7CBA has his eye on e.c. W7CLW is new ham in Astoria. W7AID wants 3.5mc. schedules. W7COU reports traffic. W7AXO is back on the air. Finally heard from W7PE. W7AYN will do his part in "ALL OREGON TFC CONTEST." W7AXJ has two bugs. W7YG, Oregon Tech. station, holds open house. W7ZZAL spent most of last month with W7BQK. Klamath Falls has c.e. outfits in W7BUT, W7QP, W7ZZAR, and W7LI. W7LT can QSP anywhere. W7CRK is new Coos Bay ham. W7ZZZ rebuilt receiver with e.c. osc. W7BWD has new receiver. W7AZJ is c.c. on 3592 kc. NOTE: Correction - The Coos Bay Convention will be held April 8th and 9th. W7BLN types a mean letter. W7CEJ's antenna came down. W7PK put it up again. W7AHJ and her OM, W7AJX, are making a long trip to boost the Coos Bay Conv. W7AHZ continues to pep up the Eugene gang, W7BEK finally got his 'phone on 14 mc. W7QW cut twice too many spreaders for the new ant., boiled half of them, then used the wrong half. W7BDU moans the loss of his best headset. W7BGF entertains Valley Radio Club in his new radio shack. W7BRH burnt up an '83. W7UJ is bothered with local QRM. W7CFM is building a superhet. The Unholy Quartet is W7APF, W7BTH, W7CNV, and W7AQY. W7BLR works ZL with his '45s. Glad to hear from W7EO, W7AEM sends 1900 kc. code practice every Mon., Wed., and Thurs., from 8 to 9 p.m. W7ANX has the right idea on reporting. W7HD is fighting with his the right idea on reporting, WALD is including with his bug, W7CBD's portable is W7CTE. W7CGD paid the SCM a visit, W7APE is active, W7COR handles quite a bit of 7-mc, traffic, W7BMR blew his power trans-former, W7CRG is ex-W9HKI. W7AWH gives up his TLS. W7BWK is among the unemployed. W7QY is going to get up a calls heard list. W7BVH acknowledges receipt of SCM's Bulletin. W7ED has his '04A going. W7ALM is looking forward to DX contest. W7BOH is troubled with frigid shack. W7SY has new power supply. W7AMF has ORS renewed. W7AKY conquered his c.c. rig. W7AOL won crystal from Univ. of Pennsylvania for his work in Consistent DX Contest, W7WR does FB work in lining up reports from out-of-town stations. The YF at W7ABZ presented the OM with a '52 for Christmas. W7AMQ is temporarily out of cash. W7MF promises more traffic. W7AWI is going 1.7-mc. 'phone. W7BYC is out a power supply — to W7AJW. W7AMR has TEST NOW UNDER WAY. Let's go, gang!

Traffic: W7ACH 841 LT 370 AWH 327 AEM 168 AXJ 163 WR 156 AHJ 144 CEJ 115 DP 95 MF 96 AQY 74 AIG 61 AMF 61 ATC 55 SY 51 CBA 43 COR-HD 42 BLN-PL 33 YG 31 BWK 24 BMR 22 BTH 15 BVH-APE 14 QY 12 AHZ 10 ABZ 9 AMQ 8 BZS 7 ZZAL-BOH 4 EO-ANX 3 BLR-BOO-AOL-COU 2 CNV-AZJ 1 AYN 16 AWI 64 PK 6.

ALASKA — SCM, Richard J. Fox, K7PQ — This report received by radio at W7JF and mailed to HQs. K7ASM was appointed Ensign in U.S.N.R. K7BFO pounds the music box at Anchorage BC station. K7ZD is laid up in the hospital. K7BNW raised his plate voltage. K7AVU is new ham at Ketchikan, K7VH is on at Juneau. A very efficient emergency net-work composed of K7BFO, K7LW, K7ANQ and K7BVH has been doing some good work during the past months. K7ATD is on daily. K7LW made a flight to Kenai. K7BBQ got . on the air. K7CKK and K7BZX have gone south. K7COF is new ham at Akiak. K7PQ has a low power 'phone on 3950 kc. K7TF reports 7 mc. FB for working east coast. K7BNW made trip to the States. K7ANQ turns in a fine total. K7FF is busy suaring traffic. K7BFO made BPL! K7BMY is around again. K7ARL is visiting in Ketchikan.

Traffic: K7BFO 638 BND 289 BOE 194 LW 173 BVH 124 ANQ 111 FF 97 PQ 70 COF 34 CDV 32 BZX 18 TF 18 BNW 14 ASM 14 ALT 9.

WASHINGTON-SCM, John P. Gruble, W7RTtention: We're out to re-gain our "gain-in-reports" record lost to L.A.! Report promptly on the 16th of the month and do your part. RMs W7QI and W7AYO will help you with traffic problems. W7BSX and W7AUV schedule K6EWQ. W7IG makes a high place. W7AAF and W7CPI apply for ORS. W7NR reports via radiogram. W7BHH does heavy traffic-handling on 3.5 mc. W7AAX reports new hams in Tacoma. Both ops at W7LD possess 'phone licenses. W7BJV, of the "South Side Radio Club" reports two extremes in radio, both near Ocosta: W7ADR, who weighs about 250 lbs., and W7CND, who weighs only 80! W7EM and W7BCC are preparing for higher license. W7CSS is new op at Walla Walla. W7BGO gets east consistently. Our new Director, W7KV-BIX, should have his high power 'phone rig going by now. Congratulations to W7H-AMY, the groom of the month. W7BYG is now c.c. on 7016 kc, W7PC repairs BCL sets. Low power at W7BZC. Parties at W7BBD are declared to be FB. W7BVM sold out. W7AGP is Acting Commander of Walla Walla VCR Unit. New c.c. rig at W7BEX. W7AAM is going on 1.7-mc. 'phone. W7BKZ,

W7AHH, W7BPM, and W7BDD are active, 1/2 KW isn't Winding according to W7BCV. Holiday traffic helped W7AFC. W7BCB is Seattle YL op. W7BUL-W7BAI has worked all districts. W7CNS is Ensign connected with Coast Guard cutter Haida, A new man at Seattle is W7CTM. W7CJS clicked a W4 and a W8. A new '10 and a 600-volt transformer at W7CHIL W7CWI turns in his ol' reliable total. W7CCF kept three schedules, W7BRE hear from W7BLX. W7BUK's portable is W7CTW. W7BBB's portable is W7ZZAN. W7AZI is busy truckdriving. Power at W7JF has been raised to 400 watts. No schedules at W7APR. W7AVM is very busy. W7CLJ works all districts. W7BMU is to be c.c. W7BDW is afraid the "big traffic men" will envy his total. W7BNI sends report on Wenatchee activity. W7BRW sends fine total. Frequency at W7AG-SL 3964 kc. W7CLK reports Aberdeen men interested in 1.7-mc. 'phone W7AWF handled a message from W9JAP to Oregon. W7AHQ schedules W9s. 135 volts of B batteries power at W7CCN. W7BYS reports from Sunnydale. New Olympia station, W7CPF, reported by W7AIT, W7BWU clicked his first Australian. W7LM is another newly-wed. W7BBB is reat W7BFB. W7CMJ teaches radio at night school. W7BIW, QRO 25-watter. W7BCC comes through with FB total. W7EX gets on occasionally. W7BVR is VCR member. W7BFG, W7CLH, and W7BGH took away most of prizes at Walla Walla banquet. W7BGL is on 1.7-mc. phone. W7VY clicks Africa, S. A., etc. New a.c. receiver at W7BWG. W7BB, new O.O., will coöperate with W7KO in giving precision frequency checks. W7BUL gets plenty of DX on 14 mc. W7ARQ is attending U. of W. W7BDQ is in hospital due to a motorcycle mishap, W7BHO says new handbooks are FB. A new Zepp will soon be working in conjunction with new rig at W7CPK. W7CKA inrecased power. W7AOP and W7OJ are holding the fort at Rochester, W7AOP is new ORS. A pair of '10s at W7CJG. W7TZ doesn't like the fall in Washington's traffic standing. W7APS does his bit. Ex-SCM Piety, W7ACS, would like more Tacoma experimenters on 28 mc. 25 schedules per week at W7BKE. W7CQB reports by 'phone. W7AJ made the Navy Day Honor Roll for 1932, being among the highest twenty-five. W7HS is new president of Spokane Radio Club. W7AXT is dropping traffic activities, W7RT clicked XU1U at 10:30 a.m. P.S.T. on 7 mc. W7JD is announcer at KPCB. W7UU clicks K7s on 3.5 mc. for QSP Alaska. Ed Cross, Renton, received call W7CUC. 1.7-mc. phone for W7CFV. W7BVA had a two-hour chat with Australia, W7ADS reports serious illness of YF. W7AAO is at Littell, Crystal grinding keeps W7HE and W7BRS busy. W7BAC pounds out on 14 and 7 mc. NOTE: A STATE-WIDE FIELD DAY IS BEING PLANNED FOR JUNE 10-11, 1933. Prepare now for a week-end of fun and experi-ment. A regular "radio expedition" of Seattle amateurs will leave for Mount Whitehorse and vicinity, on that date, where portable equipment on all bands will be used. Call letters W7CCZ, W7CEN, and W7ZZH will be employed. Reports on other parties are welcomed . . . let's make this the biggest and best field day ever held. We are especially interested in 56-mc. 'phone, 28mc. c.w. and any other portable work on other bands. Remember the date: June 10th-11th.

Traffic: W7BSX 502 IG 401 BHH 281 AUV 202 BNI 162 WY 135 BRW 106 BCC 104 CLJ'103 AHQ 89 NR 84 BKE 70 AFC 57 BCV 67 BIW 59 BB 57 BRE 55 CCN-RT 51 CCF 49 BGH 44 ACS 41 BFG 38 APS 35 AAF 31 BYS 27 CNS 24 TZ 23 AAX 22 CHH-BMU 21 AF-UU 20 AIT-CJG 16 CQB 14 CJS 12 APR 11 BGO 10 KO-CPF-BLX 8 BEX-AWF-SL 6 BDW-CND 5 OJ 4 BCB-AYO-BKZ 3 AHH-LD-BUL 2 CLK 1.

PACIFIC DIVISION

PHILIPPINES — Acting SCM, Newton E. Thompson, KAIXA — OMITB and KAILY are c.c. KAIRE is added to P. I. list.

Traffic: KA1HR 2048 JR 515 LG 434 NA 422 LY 284

CO 223 XA 88 CM 255 TS 17 KA9WX 77 KA4HW 20 OM1ITB 483.

SANTA CLARA VALLEY - SCM. Bruce Stone. W6AMM - Please POST your report on the 16th to insure inclusion in this report. W6HM is glad the Christmas rush from the Orient is over, W6AMM's 200 messages came from 8 one-hour schedules with P. I. RM W6FBW has been trying to scare up more traffic stations. W6YG's total was cut down by vacation. W6CEO has daily schedule with KA1CO. W6BMW is keeping K6 traffic moving. W6BHX is looking forward to increased activity. W6DSZ is preparing for QRP contest the Santa Cruz Club is sponsoring. W6DBB expects to re-enter college. W6CDX uses 3.5- and 1.7-mc. bands. W6YL has new c.c. rig. W6QR is getting a big thrill out of 1.7-mc. 'phone. W6DDS sends a fine report. W6ALW has an '04A on 3.5 mc. W6FIK has new KW transformer. W6FPL has an SW3. W6GFW is another 1.7-mc. 'phone hound. W6DBQ spent Christmas vacation in other parts of the state.

Traffic: W6HM 464 AMM 200 FBW 198 YG 178 CEO 171 FQY 131 AZC 79 BMW 72 BHX 44 DSZ 40 FMT 39 DBB 27 DJP 18 CDX 13 YL 11 QR 8 DSE-DDS 6 NJ 4 ALW 3.

SACRAMENTO VALLEY - Acting SCM, George L. Woodington, W6DVE - W6CKO is high traffic man. W6DVD is AARS NCS. W6EAG is building his rig into a desk. W6CGJ reports new station in Maxwell, W6HER. W6APE has a fine c.c. rig. W6CRN is QRL college. W6GFX has a 56-mc, job. W6CIR is all by his ionesome in Rocklin, W6EHH having moved to Roseville. W6EHH is the proud papa of a brand-new YL! W6GSD is new ham in Roseville. W6DLO was heard pounding CQ on 7 mc. W6GAC schedules W7CAP and W6EOQ. W6DOA and W6CUE report FB results on DX. W6FEJ reports for Yuba City and Marysville. W6AIM is having key click trouble. W6GCM has 1250 volts on an '03A. W6FPH is using TPTG PP. W6GSS is new ham in Yuba City. W6GUK is new ham in Marysville. W6FYY is now using his portable W6GTZ. W6FEJ is having trouble keeping '45s in his transmitter. W6GFP is the only 'phone man reporting traffic. W6CDC is leaving on a trip around the world. W6FEJ, W6GUK, W6FYY and W6AIM joined the U.S.N.R. W6BYB reports traffic.

Traffie: W6CKO 66 CGJ 40 DVE 36 EWB 16 CMA 14 GAC 12 GR 10 DVD-CIR 8 GFP 7 AID 3 APE-GBA 2 BYB 21.

SAN JOAQUIN VALLEY - SCM, G. H. Lavender, W6DZN-W6EXH has an FB portable. W6GKE says skip is getting him down. W6DQR says holidays make mail men out of poor hams, W6FYM QSOed his 14th country. W6FZA, W6GKE and W6BFH are new ORS. Ex-W9GXY-W9ITI is signing W6GXE. W6BAR and W6FIO report for first time. W6AME put in c.c. W6FYM received portable W6HEX. W6EPQ has a hard time getting his transmitter on 14 mc. W6FBQ is rebuilding. W6FZA is youngest ham in the Section. W6BHQ had six crystals stolen from his car. W6FRH got job at KWG. W6DJQ is building e.c. frequency meter. W6FKL and W6GCP are keeping Atwater on the map. The Modesto Radio Club installed new officers. W6FFU has new fre-quency meter-monitor. W6FNO has new antenna. W6DIY and W6SM shipped over for another four years in U.S.N.R. W6EZG and XYL visited the SCM. W6EXB reports for Lodi. W6CUL schedules W6FLS, who is in W6BIL reports for Tulare. W6GTO and W6GZE dispute the Los Angeles Section regarding having the closest stations in the Division; they claim that honor by having their stations only 20 feet apart. W6GFR and W6GUZ joined the A.R.R.L. W6GZE is old spark 6AB. W6ASV has 50-watt c.c. job. W6BIL is working DX with portable W6ZZAK. W6EMI is QRL KJBS. W6BTN got married. W6GEG installed his 500-cycle 500-watt c.c. job in his apartment; BCLs cut his power mains! W6GEG has FB portable in a suitcase. W6DZN has longest flat top! 4500 feet long, FB on all bands.

Traffic: W6EXH 156 GKE 154 DQR 142 CYY 110 AV 98 CUL 82 AOZ 64 EUQ 52 DZN 51 AGV 48 BUZ 40 AME 36 FYM 36 GXE 33 CVA 33 FZA 29 AOA 28 CGM 23 FFU 22 GEG 19 DQV 17 BAR 13 FKL 14 FIO 9 GEL-GSX-ZZAK 8 GQZ 7 DJQ-CCW 6 FBQ 5 EXB 4 EPQ 3 GFR-GUZ 2.

EAST BAY - SCM, S. C. Houston, W6ZM - J. H. MacLafferty, Jr., W6RJ. Alameda County: W6CDA leads the county and section! W6AF has been rebuilding in one rack. W6CIZ pound out a few. W6GMX has been handling Trunk "F" traffic. W6ZM handled a few Christmas messages from the Associated Charities through W6NM. W6AKB schedules W6ZZS (W6CUG), who is in Florida for the winter. W6RJ and W6DHS joined the A.A.R.S. W6YJ has been working XU1U (ex-W6AZH). W6CBE is trying the fourth crystal. W6FAH is a new E. Bay reporter. W6CTE is a "sixteen-year-old squirt." W6DBP reports again. Contra Costa County: W6EJA has a 1.7-mc. 'phone. Napa County: W6CAN blew his filter. W6EDR is building e.c. oscillators. W6CPE moved just two houses away from W6AVU! The Section cordially invites any amateur to attend the Section meetings, which are held at the Central Trades School at 12th and Jefferson Sts., Oakland, on the first and third Fridays of each month.

Traffic: W6CDA 823 AF 342 GMX 293 ZM 128 AKB 118 RJ 78 YJ 52 DHS 16 EJA 16 CIZ-CBE 10 CAN 11 CTL 6 FAH-CTE 8 DBP 5.

SAN DIEGO-SCM, H. A. Ambler, W6EOP-W6BMC makes the BPL and then some! W6GVU (ex-KA3AA) is with us with a BPL total, mostly transpacific; he re-ports W6HCU portable is W9HJR. W6EUC is in Encinitas. W6CYI is in Solana Beach. W6DQN turns in FB report. W6AXV lost a 50-foot mast in wind storm. W6EFK delivered some important traffic from Guam. W6AXN reports a message received and an answer back in eight minutes. W6CNB rebuilt receiver. W6BGL is on 7 and 1.7 mc. W6CNK has a pair of '66s. W6DWA is going on 'phone. W6DKN is busy in A.A.R.S. W6ACJ reports the Helix Radio Club still progressing. W6BOW has new receiver. W6DNS is trying for commercial ticket. W6AMO worked five countries. W6BHV has new 50-watt rig. W6GTM and W6GNT report. W6FQU's receiver is working FB. W6AKY put up new antenna. W6BLZ is new reporter. W6CTP reports antenna and shack wrecked by wind storm. W6QA reports a nice meeting of the Imperial Valley Radio Club. W6BCF is looking for K6 schedule. W6FCT reports new ham in Santa Ana, W6GSZ. W6BAM has a 28-mc. transmitter and also reports a new ham in Santa Ana, W6CIG. The SCM would like to receive reports of traffic from all new stations. W6CNQ has a new c.c. rig. We regret to report the passing of W6AYK of LaMesa.

Traffic: W6BMC 1302 GVU 685 DQN 220 EOP 91 AXV 64 EFK 59 AXN 53 CNB 46 BGL 17 CNK 16 DWA 14 DKN-ACJ 12 BOW 11 AMO 9 BHV-GTM-FQU 8 GNT 7 AKY-BLZ 6 CTP-QA 4 BCF 3 CNQ 1.

NEVADA -- SCM, Keston L. Ramsey, W6EAD --W6DSD has '01A' with B eliminator. W6ZO returns after long absence. W6FUO increased power. W6EEF is installing buffer stage. W6FMS is adding a pair of '03As. W6BUR is doing good work on 7 mc. W6BYR tried e.w. after a year on 'phone. W6UO took over W6AJP's point on Trunk Line B. W6CRF has four '10s in the last stage. W6GZH has been on the air a month. W6AFR schedules W6UO. W6AAX is doing good work as A.A.R.S.

Traffic: W6UO 218 AJP 62 EAD 10.

ARIZONA-SCM, Ernest Mendoza, W6BJF-W6QC-W6CDU is the Section traffic leader. W6FZQ is printing QSLs. W6CEC is c.c. on 7100 kc. W6ZZBC has weekly 1.7-mc. 'phone schedule. W6BRI wants an ORS. W6ELP visited W6EK, W6CMQ and W6ZX. W6CVW's 1000watter puts seven amps into feeders! W6GBN works all districts and Canada on 3600 kc. W6GFK received a QST subscription from his YF for Christmas. W6BVN added Hawaii to her DX. W6BJF's transmitter is at W6GFK! W6FLG delivered a talk on 'Army Radio Procedure'' at the ASWRC. W6CQL will soon be active on 7 mc. W6FIP takes part in dramas at KUMA.

W6DPS is getting ready for activity in New Mexico. W6HEU and W6GHC are new calls in Phoenix. W6HAX is newcomer in Cottonwood. W6CLL and W6CVW are only two blocks apart! W6DVJ shifts from 7 to 3.5 mc. by just turning his condenser dial a quarter turn! W6EUT reports two new hams in Tucson, W6HBF and W6HBQ; the latter 12 years old! W6CAP is still rebuilding W6AWH had 8CVP for his first license, in 1914! W6CQF wants information on ORS. W6BEP worked ZT2L. W6DCQ has new speech amplifier panel. W6DJH says the police radio is performing even above expectations. W6HCX reports new hams in Douglas: W6GUQ and W6FFK. W6GUQ has 500 volts on a '45. Ex-6DFE is attending the U. of A. W6FKX is QRL "servicing." Ex-5FU is operator at KGUPA Wolke will have c.e. on 14 mc, W6EFC is experimenting with 14-mc, 'phone. W6COI will soon be at W5YH, where he will study for commercial ticket. W6DOW is an enthusiastic AA. W6GJC returned for his family to join him at the gold claim near Prescott. W6GFS is dividing time between 7 and 3.5 mc. W6FGO will rebuild his receiver. W6EKU has a new rack and panel job.' W6AEK goes hamming with his new 8-cylinder bus! W6EJN and W6CVR were heard on 3900-kc. 'phone, W6BM is moving to Louisiana soon. W6BYD operates on 14, 7 and 3.5 mc. W6FAI on 3.9 mc. works duplex often with W6FOH and W6EFD. W6FPF is a retired Army "doc." W6FOH returned from a trip to California.

Traffie: W6CDU 731 FZQ 120 BLP 53 CEC 36 ZZBC 34 BJF 33 BRI 31 CVW 16 GBN 7 GFK 6 BVN 3 DOW 2 BYD 12.

LOS ANGELES - SCM, H. E. Nahmens, W6HT -Another rousing report! Over the 200 mark for the second month. TEN stations make the BPL: W6BPU ETL FGT CVF BSV EDW NW NF EKZ and DKM. We welcome these THIRTY-THREE brand-new reporters: W6FZK GGZ WT GQL BPD GLX GDH FDO GSL AFA EWY ZZCL GMA GXM AMF CEV GWJ EMT EVY FQK HCB ADJ FAP GOX AXQ GNK GAD BRB CWB GMC EZL DOJ. Los Angeles County: W6BPU leads the entire Section. W6ETL has been appointed A.A.R.S. relay station for Guam. China and P. I. "Who didn't make the BPL this month?" queries W6FGT. W6CVF handled rush messages to Orient and back. W6FRB of W6SU is working on state wide hook-up of unemployment relief net. W6BSV qualified for ORS. W6EDW schedules WLJ. W6NW is resting on San Nicolas Is. W6AUB is coming to front, Bogue of W6NF-CFN has been appointed Unit Commander of Unit 2, Section 1, U.S.N.R. W6EKZ received auto license 35-73-88. W6HT let the guy in line behind him walk away with 1Y-88-73! W6ACL blew plate trans. W6AAN received ORS. W6ADH gets '83 replacements after putting 1000 volts on the things! W6DKM, W6DTS and W6FKF had Naval Reserve cruise to San Diego. The s.s. super at W6DEP built by W6TB is a peach. W6LN comes across with a report. W6FGS receives traffic daily from KA1CM. W6CVZ uses e.c. with ½ k.w. on '03A final! 200% rise in traffic at W6DVV, W6EGJ won first prize (3000-volt filter condenser) in Army ZAG contest for 9th Corps Area. W6FMK is building 800-watt MOPA. W6EK worked her 5th YL. W5AAX, ex-W6ETA. W6ENV and W6FKC are only 50 feet apart. Directional receiving antennas are in use at W6AM. W6AKW and W6AIF handled emergency traffic out of Lancaster and Antelope Valley during storm Jan. 17th-19th. W6DBC has phone on 1.7 mc. W6GYR is YF of W6DBC. W6HX has new '52s, W6CEM a new '03A and W6EAK a new '52, W6BVZ is all atwitter over 3.5-mc. card from VK2XO. W6DQZ has portable signing W6HEO. Clear your Alaska traffic through W6CJZ, W6EUV lost a power trans. W6FEW is traffic chairman of San Gabriel Valley Radio Club. W6BQF reports 56-mc, activity nil, Vacation cut into traffic at W6YBB. W6DWP finds his new QTH FB. W6ZZCL is portable of W6CVZ. W6FOW and W6GLX plan to consolidate. W6FZK is portable of W6ETJ. W6FWN is in line for ORS. W6BXL is QRL exams at U.S.C. W6EMT would like to know where all his DX QSLs are going! New '52 final at W6FKF. Portable

W6ZZBK is used for U.S.N.R. research work. W6DQ is Wollding house (with help of W6ADP) on ranch in Mojave desert. W6BCT built new QST Autodyne, W6BXH is op on "Chicken of the Sea." W6DIO worked all districts on 3.5 mc. in 31/2 hours. W6BLS is rebuilding. New rig at W6DQL W6COF hears X1UT on 'phone on 7 mc. W6CGE is now on three bands, 250 watts on '11 at W6FMH, W6AFU worked VS2 at noon. W6FLC has 7-mc. rig for DX traffic. W6HAG is new San Fernando ham. Ex-W2DGO is now W6EMT. W6CES tried to get on 14-mc. 'phone. W6LY has s.s. super. W6DH reports A.R.R.C. disbanded. W6CLY reports new hams at W6GFG: W6BGN, W6CMK, W6HEB and W6BEX. W6AXQ put low-powered 'phone on 1.7 mc. YU2AM is 51st country worked by W6CXW. W6TN is looking for work, PP '52 rig at W6EOG, W6CIX craves OBS, W6GNM is all-band-man, DX improving at W6FZY. W6DZP used W6XK and W9XAN to calibrate new frequency meter-monitor, New linear amplifier at W6EVY. W6AYF and W6DSP have new c.c. rigs. 'Tri-county gang operated portable W6CWB on 'phone at Lake Arrowhead, W6ERC came back with injured knee, W6CUH worked 60th country. W6EJZ garnered flock of Christmas traffic, W6MA has tourth operators' license. W6WO is bothered by power leak. W6EWY uses '12D in c.c. final. W6BGF shifted sky wire. W6HCB received her license. W6ESA needs a monkey or sumpin' to put a new rope through the pulley on bis antenna pole, "Wimmin" interfering at W6FPU, W6EMJ is bothered with 7150-ke. harmonic from KECA. There are 23 hams within a radius of ½ mile around W6EYJ. W6AM reports his son Bill can soon keep the home schedules when W6ZZA is on road. W6GAD is home from Stanford, W6BHP took 'phone exam. W6BZX has 'phone on 1.7 mc. Wind storm brought down mast at W6AGF. '10 at W6BER runs cold with 75 watts. W6EAT uses '10 in MOPA final, W6BOB has new single wire-fed hertz. W6GNZ improved note. W6ETX worked a Cuban. W6DOK gets less than 50% return on QSLs. W6IL has worked all districts. W6DOP claims if we could see his gal, we'd know why he's so nertz about her. Crystal at W6FEW is camel cut - two humps! W6GEX rebuilt. W6BEE and W6FXI are trying to span the harbor on 56 mc. W6CZT and W6GEU await return of licenses, W6BP schedules W2AFV, W8BAS, W8AKV and W3ARN. W6GYI is new Glendale ham, W6GPX worked his first Mexican, W6EV has completely rebuilt. New officers of South East Radio Experimental Assn, are W6EJZ, pres.; W6FMO, vice-pres.; W6BPP, treas.; W6TH, secy. San Bernardino County: W6FYT is in first place. New antenna at W6GKZ. W6FTV is looking forward to ORS. W6CVV says Ontario stations 100% c.c. W6GNS is new Ontario ham. W6GPS is new in Upland. YL W6EVA paid the old gang a visit. W6FNG acted as U.S.N.R. unit control station, W6BRB makes first report. W6BIK, W6DDJ and W6DXC located a bootleg station. W6CUJ reports another new Upland ham. Wind blew down W6FEC's sky hook, W6ERM is installing '52, W6AMF and W6EVV are starting new code class. Santa Barbara County : New rig at W6BZF, W6EZK is constructing c.c. rig. W6HBD and W6HBG are new Santa Maria hams. W6FFF received a 250-watter for Christmas. W6AWY claims Santa Maria has more hams for its size than any other city in the world, W6DYQ was laid up with flu. W6EMY changed QTH. W6EDZ, W6DJS, W6ENJ, W6LC, W6GDH and W6GDU report. Ventura County: W6DTY leads county. W6GWJ, W6CEV and W6FAP are new reporters. W6GVB is new portable. W6EYE, sister of W6DCJ, joined the A.A.R.S.! W6FET rebuilt on bread board. W6ERU is building new receiver. New junior op at W6CVK, Cecil Goar, Activities Manager of Ventura Short Wave Club, expects call soon. San Luis Obispo County: W7ZZK is in lead. W6ALQ was in car wreck. W6DWW reports. W6FNP is trying to sell rig. Mono and Inyo Counties: W6FVD is new ORS. W6CUY reports 18 inches of snow. Riverside County: W6RJ has c.c. rig. W6EFY reports W6FEQ c.c. on 7 mc. Mail your next report (March 16th) to new SCM - whoever he may be. 73.

Traffic: W6BPU 843 ETL 822 FGT 592 CVF 538 SU 422 BSV 403 EDW 370 NW 354 BZF 323 AUB 265 NF 234 EKZ 198 ACL 178 AAN 177 EBK 176 ADH 170 DKM 135 CZZ 131 EZK-FYT-DEP 123 LN 119 FGS-EDZ 106 CVZ 105 DVV 104 FVD-EGJ 100 EII 97 ETJ 82 FMK 80 EK 73 ENV-GKZ 72 AM 71 DLI 70 BGN 65 AWY 58 BYF-AKW 55 DBC 54 HX 49 BVZ-DNA 48 DQZ-CJZ 47 EUV 46 GLX 44 FTV-FEW-BQF-YBB 43 AFO-EQW 40 DJS-EXQ 39 CAH 38 CVV-DWP 37 ZZCL 36 FSE 34 FZK 33 FWN 32 BXL-DZC-EMT 29 FNG-FKF-ADP 28 DTY-GLZ-BCT-DIO 27 EVL-GMA 26 BLS-DQI-ALD-FFN 25 GNK-GLZ-COF 24 CGE 23 FOW 22 HT 21 BXU-GQL 20 FMH-AFU 18 FLC 17 GXM-DYQ-BRB-FQK 15 CES-LY-DH-AIX 14 DRQ-BIK-FMP 13 CUY-BPD 12 GFG-DEL-FFF-BIF-AIF 11 FJT-AXQ-ALQ-ENJ-CXW 10 TN-EOG-LC-CIX-GNM-ERL-FZY 9 GWJ-EMY-CWZ-BVC-GOX-DOK-DZP-BCK 8 EVY-FLY-DSP-AYF-EHZ-CUJ-FHQ-FEC-PD-CWB-FDQ 7 DTX-ADJ-ERC 6 CUH-DQG-EJZ-ANN-FDM-MA-TJ-EZL-WO5EWY-CEV-FQG-FGH-FDE-DWW-BGF-ETX 4 GMC-HCB-DZR-BYU-GDH-GDU-ESA-EWK-FPV-AAE-EMJ-EFY-EYJ-DZK-ZZA-FJS 3 GSL-DOZ-GAD-DOJ-DLN-GGZ-VO-FVW-FMO-BHP-ON-FXF 2 ERM-BZX-GRF-FET-DCJ-WT-FDO-AFA-FNP-UU-AGF-BER-EAT-DYH-BOB-GNZ-CTZ 1 CJS-RZ 3 ETM 128 FPP 6 GVS 5 EIW 3 ZBJ 2. W7ZZK 28.

SAN FRANCISCO - SCM, Byron Goodman, W6CAL - And still we climb! W6PQ leads as usual with some total. W6NK has a nice total. W6BGW is going in part-nership with W6OC. W6DZZ has a good schedule with XU1U. W6CIS listens to Europe between schedules. W6DNC is to take that fatal plunge - matrimony. W6ARG heard 45 countries in all continents in three weeks on 7 mc. W6BTZ is good "trafficker." W6EYY likes 1.7 mc. A new Comet Pro at W6GIS. 3.9-mc. 'phone DX is FB at W6EQA. Another trans-Pacific schedule is that of W6BVL with KA1NA. W6CAL is back at U. of C. W6MV worked Mozambique. W6FPU finds some time to warm up his '52. W6ZS is back on. W6DQH is on 75 mc. using the call W6XAR, W6WU and W6DWJ worked India on 7 mc. The NR on 3.5 mc. keeps W6WF busy. W6BIY, ex-W6ADK, is back. A new rig is being built at W6GKO. W6GUU reports for first time. W6GMD wants to know who "this guy W6ADA" is. W6IU is awaiting license return. Wait until you see the new c.c. rig of W6ZF! W6WB is sharpening up the super for the Internationals. We get another report from W6BII. W6AZK blows '10s so he'll have an excuse to put in a '03A. Remember, gang, you get your copy of "HAM FLASHES" when you report your activities.

Traffic: W6PQ 1305 NK 174 BGW 162 DZZ 136 CIS-DNC 116 ARG 105 BTZ 54 EYY 61 GIS 59 EQA 43 BVL 37 CAL 35 MV 13 WU 10 FPU-ZS 8 DQH 7 WF 6 BIY 5 GKO 5 GMD-GUU 4 ZF-IU 3 DWJ-WB 2 BII 1.

HAWAII — SCM, C. D. Slaten, K6COG — This report received by radio at W6AOR and mailed to HQs. K6GUA collects traffic from local stations for K6EWQ. K6FAB, in filling out his license application blanks, stated his frequency as 748 kc. instead of 7048 kc. Hi. K6ALI's dynamotor supply caused too much QRM. K6DHW ordered parts from the coast. K6EWQ, RM, schedules K7UT and others. See his total! K6AIU is suffering from YLitis. K6EDH is active. K6CRT is going to remain on Oahu. K6CIB has been working the coast on 3.9-mc. 'phone. K6GQF and K6DBE have been on 1.7-mc. 'phone. RM K6AJA reports for Hilo. K6FOL is erecting two 60-focters. K6BMY is doing nice work with pair '52s. K6ANA is "in love — etc." Hilo High School will soon return to the air.

Traffic: K6EWQ 1895 GBY 204 CRT 85 GAS 75 GQF 54 EDH 33 EEI 20 ACW 16 COG 10 CIB 6.

ROANOKE DIVISION

WEST VIRGINIA - SCM, C. S. Hoffmann, Jr., W8HD-W8NS - W8ELO took exam for entrance to Annapolis. W8HWT has portable W8HWS. W8ETX and W8EZJ are building c.c. jobs. W8BKG wants to join

A.A.R.S. W8BJB desires 7-mc. traffic schedules. W8DSI wants to exchange notes with someone who has built the "Unorthodox Receiver." W8HCL worked his first "6." A new Antenna-Counterpoise is helping DX at W8DJD. W8AZD worked OA4AL. W8DPO is rebuilding for International Contest. W8EL wants to swap stuff for a '52. W8ELJ is new A.A.R.S. with W8CMJ joining on Sunday mornings, W8GUQ is new Huntington ham, W8CAY moved to Elkins. W8CZ and W8OK are on 1850 kc. Ex-W9FQQ, a YL, is now in Charleston. W8HIU and W8BKI are experimenting on 56 mc. W8CHM and W8CHP are working DX on 3.9-mc. 'phone. W8LS is changing from 'phone to c.w. W8DMF is working ZLs. W8BTV and W8GBF have been ill. W8GBF schedules W8GEG, W9FUT, W2AFV, W3CAH and W4WZ. W8GAL, W8AII, W8HSA, W8CBS and W8HBB are on 1.7-mc. 'phone. W8SP had his license renewed. W8CVX schedules W3BOE. W8FQB is back at college. W8HHP is getting out FB. W8IB says the "repression" has at last hit his station! W8HSA says someone is illegally using his call. W8GEG has e.e. on 3620 ke.! W8TI is doing good O-O work. W8MN, W8BIZ and W8EIK visited Roanoke, Va. W8BIZ is teaching a YL radio. Mrs. W8HD will be on at W8HD soon. W8DFC handled important death message.

Traffic: W8GBF 216 GEG 205 OK 64 CMJ 48 BWK 44 EL 42 CFB 36 CVX 35 BJB 32 HSA 34 FQB 30 TI 19 AZD 18 DPO 14 HCL 11 BOW 10 DJD 7 HD 6 ELO-GRJ-DFC 3.

VIRGINIA — SCM, R. N. Eubank, W3AAJ — S. T. Terry, Jr., W3CVU, Chief RM. C. E. Hedrick, W3WO. Asst. Route Manager. W3NT has 3 fast ops. W3ATY has fine schedules. W3AG schedules K5AA. W3AKN is president Peninsula Radio Club. W3AUG is back in traffic. W3BRY is rebuilding receiver. W3CAH had license QRM. W3AAJ had to cancel schedules due to working hours. W3BAD uses remote control. W3CVN is ex-4CE of Dillon, S. C. W3CSY is adding a stage. W3AIJ has plenty wallop. Following stations are new reporters: W3CVN, W3ASK, W3BFQ, W3BZA, W3CFL, W3CLX, W3CNY, W3CVU, W3IQ, W3AJA, W3APF, W3MT, W3BUY, W3GY is O.O. W3AGW entertained the R. I. Virginia had 29 ORS active at October ORS Party out of 30 in state. W3AHC schedules Venezuela, YV2AM. W3COJ has new c.c. rig. W3KA wants schedules. Following appointed W3CVN - W3BLE - W3BAD - W3CVU ORS: (ex-W3AGH)-W3KA. W3BZA sends nice report. W3AVU is QRL work. Richmond Club had 45 at Jan. 17th meeting. W3BAI is going to increase power. W3BGS' antenna broke down in storm. W3BSM is secy.-treas. Richmond Club. W3BPI is rebuilding to c.c. W3BZE has new a.c. receiver. W3CMJ sends new ham QRA. W3HV had receiver trouble. W3BXP passed exam. W1ZZAR is still at Norfolk. W3CLH is QRL work. W3CNY and W3BIW are on 1.7-mc. 'phone. W3BEK reports two new hams. W3CUV is new call in Norfolk. W3CSD and W3CUV are new at Norfolk. W3BAN is world's best O.O. W3BWA is on 3507 and 7014 kc. W3BUR reports 30 took exam at Roanoke. W3MQ, our Radio Inspector Foley. gave 211 amateur exams during month, W3BYA is rebuilding. WIZZBO-3CVU is ex-W3AGH, our Chief R.M. W3AAF is using e.c. '59 Osc. W3BPR is moving to suburbs. W3ASK is c.c., thanks to Santa. W3CPN is putting in c.c. W3FE is now c.c. W3NE QSOS OK with antenna down. W3BFQ has c.c. '47, '46, '11. W3CLX is building 1.7-mc. 'phone. W3CLD worked a "6" on low power. W3IQ has rectifier trouble. W3BTR is building rig for 7 mc. W3CFL is going after BPL. W3AEW is planning 'phone. W3GE has numerous rigs. W3TJ says 'extension" saved his license. W3VZ is new call of ex-3TC-3PQ-3BAM. W3AOT suggests 1.7-mc. party. W3BRA is QRL business. W3AAR passed exam. W3ADD uses e.c. Osc. W3BSW has new receiver. Every station reporting only one message or more will receive next month's Virginia Bulletin with compliments of Section Manager. W3APU is using c.c. W3AJA is now on 3.5 mc. W3CVQ is new call at Roanoke. W3BSB worked all W and VE on 3.5 mc. W3BPA was off most of month.

W3BEP says Norton 100% c.c. and 1st class tickets. W3BTM has been sick. W3BLE is ORS. W3BJX received ORS. W3CXM reports QRM holidays. Staunton Radio Club reports fine activity. W3ALS is secy. VPI Radio Club. W3BCI is building c.c. rig. W3BNH has new high power rig. W3MT changed QTH. Va. A.A.R.S.: W3FJ - W3NB - W3ATY - W3CAH - W3BAI - W3CMJ-W3BTM-W3WO, W3ZA is 100% 'phone. W3WM works lots DX. W3BXL is new in Norfolk, W3CDW is c.c. on 7100 kc. W3BUY schedules his brother, W6CAL, weekly. W3BKS is too QRL to make schedules. W3AZU has new a.c. receiver. W8HXM is ex-3RS. W3BUO is operating at 3NB. W3QN, Miss Gwynn, is Club Librarian. W3BJE is now at Langley Field. W3AVR is on little. W3BZ has business QRM. W3JG will operate W3AZI. W3JG passed exam. W3BIG passed 'phone exam. W3RL is back on air. W3BEN is attending R. M. College. W3NO is QRL WTAR. Send stamps for Virginia Bulletin to W3AAJ, or report traffic to get it FREE. W3ADJ is trying 1.7-mc. phone. W3APT has new a.c. receiver. W3CHE has been in hospital. W3ARX is V.P.I. Club president.

Traffic: **W**3NB 987 ATY 774 CXM 191 AAJ 183 FJ 172 BJX 153 BKS 95 AG 96 BEP 72 AKN 58 AUG 57 BRY-CAH 52 BAD 44 BLE 43 CVN 40 BTM 38 CSY 37 AIJ 34 GY 25 AGW-AHC 20 COJ-KA 19 APF 17 BZA 16 AVU 15 BAI-BNH 14 BGS-BPI-BZE-CMJ-HV 12 BUY 11 BXP 10 BPA-CLH 8 CNY 7 BEK-BIW-CDW-CKM 6 BAN-BWA-BUR-BYA-WM-ZA 5 AAF-BPR 4 AJA-ASK-CPN-FE-NE-MT 3 BFQ-CLX-CLD-IQ 2 APU-AZU-BSB-BTR-CFL 1 ADJ 48 APT 21 CHE 8 MQ 4 CLV 15 BSY 4 TN-CEY 4 BKS 92 LY 1. W1ZZAR 10 WIZZBO 5.

NORTH CAROLINA - SCM, H. L. Caveness, W4DW One of the most successful hamfests yet was held in Raleigh on January 8th with between 60 and 70 hams present. W4RV invited the gang to meet with him in Durham on February 5th, and on March 5th the hams of Greensboro will entertain the Club. Be there. Have you seen a copy of "The Tarheel Ham"? Write the SCM or either RM and ask for a copy. Are you taking part in the Sunday afternoon parties on the air? Congrats to W4TO on leading North Carolina in the SS and to W4ZH in leading the Fourth Corps Area in ZAG contest. The Naval VCR, under the direction of W4CQ, now has several members in the State. W4AOA got unlimited 'phone bicense, W4TR's 'phone gets out exceptionally well. W4ABW reports. W4TJ is still flying, W4JR and W4NC complain about skip ruining schedules. Exams at W4AOE kept the operators off the air. W4ALD is a consistent traffic man. W4AGD lost time account of sickness. W4AEH resigned his AA work. W4TP has c.c. rig ready for 3.5 mc. W4ATS finds some traffic on 14 mc. W4BHR rebuilt. W4AMC has his c.c. rig nearly ready. W4AVT changed QTH. W4TN is working from W4WE. W4AAE is back again. W4DQ had a bad case of "flu." W4AGF has fine traffic total. W4RE is VCR Commander Unit 5, Section 3. W4AIS will give a crystal holder to the ham in the Roanoke Division making the highest score in the International contest in March. W4MR made the BPL on deliveries. W4AL's push-pull job is putting out real 1933 signals, W4ANN and W4BKH are heard on 7 mc, W4ABN was off due to sickness. W4AXZ was heard in ZL on 3.5-mc. 'phone. W4ANE is changing to c.c. W4TH and W4AWZ have FB c.c. jobs. W4EG is building 14-mc. c.c. job. W4TS hopes to be on regularly. W4TO observes: "When you deliver a message, you make a friend for amateur radio."

Traffic: W4ZH 450 DW 397 NC 280 VN 132 JR 127 MR 110 AGF 102 ALD 93 AIS 92 AVT 68 AOA 44 TO 36 ATC 27 AAE 25 ANU 24 AGD 21 TP 20 AEH 16 IF 15 TR 14 ATS 14 TJ 12 RE 8 AMC 7 DQ 4 AL-JB-ABW-WL-HX 2 AWZ 1.

ROCKY MOUNTAIN DIVISION

UTAH-WYOMING - SCM, C. R. Miller, W6DPJ-W6ZZZ - Wyoming: W7ARK left for California where he will sign W6CST. W7COV increased power. W7COH is disgusted with 3.5 mc. A. J. Peedin, Sheridan, forgot to sign his call to report. W7CJR heads Wyoming traffic list. W7AMU is active A.A.R.S. W7ADF puts 1000 volts on '45s. W7BXS can't keep his tubes cool. W7NY is working on a 1934 receiver. The Casper Club elected following officers: Pres., W7ADF; vice-pres., W7EXS; secy.-treas., W7CHR. W7CMN burned up four power packs. W7AWG has a new set of batts. Utah: W6EXL rebuilt receiver five times. W6APM is trying c.c. W6FRN was on one week. W6AFN reports nothing new. W6DAM is building MOPA for 1.7 mc. W6GQR wants schedules. W6GQM uses his '82 and '45 for foot warmers. W6FEF rewired his station. W6AVW has new portable, W6GWI. W6DTB's a.c. receiver pulls 'm in.

W6DTB's a.c. receiver pulls 'em in. Traffic: W6DPJ 790 EXL 205 APM 91 AFN 35 FRN 22 FEF 15 AVW 13 DAM 8 DTB 6 GQR 4. W7CJR 153 AMU 30 ARK 21 COH 11 ACG 10 COV-?? 6 ADF-BXS 5.

COLORADO - SCM, T. R. Becker, W9BTO - The P.P.A.R.A. is going to publish a magazine, "The Colorado Am-Meter." The A.R.O.D. and C.R.E.A. have consolidated. The Four Fellows Club of Denver is going strong. The A.A.R.S. gang has a little social club which is going over R9. W9ESA makes the BPL with a total we can all shoot at!! W9GVN is running W9CJJ a close second for FB reports on 14-mc. 'phone. W9CBU graduated to c.c. W9AUJ has finished the partnership transmitter. W9EMU is installing a condenser mike. W9GUW is now at Fort Warren, Wyoming. W9AQN has c.c. perking OK. W9JGF has MOPA. W9CND reports plenty of DX. W9FA makes the BPL and reports all schedules going FB. W9IPH is trying to get the bugs out of s.s. super. W9BYY has trouble with his super. W9CVE is going strong. W9AAB was reëlected as our Director. Congratulations, OM. W9EAM keeps A.A.R.S. on the map. W9BQO is servicing BCL sets. W9FYY is RM for this part of the Section, W9HGL is busy at North High. W9IJU handles little traffic. W9BJN reports a good crystal business. W9KGR is rebuilding his crate. W9HRI is employing the services of FYY to rebuild his c.c. set. W9DDF works in the wee hours of the a.m. W9APR is ORL KGPX. W9FRP has his 'phone going FB. W9RJ is pounding regularly. W9BYK applied for ORS. W9HFW has '10s MOPA. W9ITE has a new super. W9EAV is QRL Rifle Range. W9BCW is holding up the U.S.N.R. W9BNK and W9CSR are QRL school. W9BOJ is trying to get on. W9BVO and W9EPC get on now and then. W9BXQ is WEAT WORDS and WORDS schedules his son, WOCAA. W9ECY, W9WO and W9FFH are QRL W9ESX will be on soon. W9FN is still in town. W9CNL reports his '52s perking. W9EJW gets out FB. W9HFZ uses '10s. W9GBQ threatens to come back. W9EKQ keeps A.A.R.S. on the map. W9HJS is on sick list. W9HGK is on part time. W9FCK and W9ACV get FB reports. W9DGJ and W9IJM are building new receivers. W9ASD and W9HFZ are QRL work. W9IAV sticks to '45s. W9JB is still in service business. W9KIN has '04A final. W9HOO is manned by the operators at North Side High. W9JGO is and W9IAV are on 1.7-mc. 'phone. W9HOU is using '10. W9ATM is on often. W9HPY will be on soon. W9CVE reports a nice total. W9BTO has 1000 watts input. W9FUQ is in need of new rectifier tubes. The Radio Club at Boulder is very active. W9HIR built receiver per Jan. OST. W9FYK has QRM from YLs. W9BYK only needs a QSO with Asia to gain WAC. W9YL is teaching at University. W9FYL is on with low power. W9JFQ and W9KGS are QRL. W9FFU will be c.c. soon. W9JRV is active. W9KCQ reports as visitors W9KPA, W9JLP. W9GNK is QRL navy work. W9JRM and W9IDC are new hams. W9FPZ blew a rectifier tube. W9GLG is ap-plying for ORS. W9BRZ hopes to schedule W9EHZ, who moved to Calif. W9GCM is getting out FB. W9KKY is still trying to make receiver perk. W9CKO is enjoying e.c. W9JFD has new receiver. W9IFD has MOPA. W9DRQ and W9FRQ are on 14 mc. W9CDE schedules A.A.R.S. stations. W9CIW is going strong. W9FDP has '03A in final. W9DMD-W9EII is going to apply for ORS. W9JNV is now Route Manager for the Spring and surrounding territory. W9FQJ has been trying 'phone. The

"HAMLET" will soon be ready to go. Following new appointments: W9JCQ, OO, OBS, ORS; W9BYK ORS; W9EHC ORS; W9INV RM; W9FYY RM, Following cancellations: W9GBQ RM; W9AUJ ORS, New hams; W9LFE, Ex-9DUI; W9KZS, Ex-W9FGK; W9LIU, W9LJF. New portables: W9LIJ, W9KWJ. W9FXQ is now a resident of Colorado Springs, W9LCQ is on low power. W9EPN rebuilt to MOPA. W9EXV sold his equipment. W9JAV is putting in 1.7-mc, 'phone. W9HDI finally wore out all his crystal blanks. W9EYN gets out on 3.9-mc. 'phone. W9IQS gets some traffic, W9AMS worked all districts and half the states. W9EHC is working around town with .2-watt input. W9ILS is now W5ZZK. W9DYP is ORL YF. W9DNP and W9DYP keep KVOR going.

Traffic: W9ESA 1550 FA 508 FYY 90 CDE 21 JGF 24 CND 49 KCQ 19 GNK 174 FPZ 5 IFD 3 CWA 15 FDP 41 HFW 20 GVN 28 JNV 173 EII 21 AQN 27 EHC 45 FXQ 17 AMS 11 IQS 17 KZS 1 EPN 1 JCQ 14 LFE 38 EYN 66.

SOUTHEASTERN DIVISION

EASTERN FLORIDA - SCM, Ray Atkinson, W4NN - The "100 total" stations are: W4VP, W4BRO, W4NN, and W4AVD. W4ALP tells us W4PQ was QSO 5 continents in one month. W4OT worked VS2GY, a ship near Hawaii. W4AII is increasing power. W4AJX won a gold medal in the EAR DX Contest. W4AMQ is preparing to split the ether. W4TZ has new 50-watt rig. W4IZ is coming on with pair of '04As. W4AKJ has the traffic bug, W4ACC is now W5CDM in Beaumont, Texas. W4VP suggests using technotracy to bring in QSOs. W4BDM is increasing his traffic. W4ASA-ZZQ works between Lakeworth and Palm Beach. W4BIN sends in his best total, W4ATA is building c.c. rig. W4AUL is handling traffic. The bug has again bitten W4BDG. W4BL is working lots of DX. W4ACZ and W4QN have FB traffic totals, W4WS is Florida's most consistent traffic-reporting 'phone station. W4MF is the proud daddy of a baby girl. W4DU reports traffic. W4NN and W4AGB have been handling 'phone traffic. W4ASQ is DXing. W4ANY is using 1.7-mc. 'phone. W4AWE is handling 'phone traffic. The following 'phones were heard at W4NN: W4CJ, W4LS, W4BAM, W4ADB, W4AOK, W4PK, W4UH, W4ATG, W4PT, W4AKA and W4AGR. W4BRO schedules W4EC, W2EJP, CM8YD and K5AD. W4GS made high score in ZAG Contest. W4BGG sends dandy total. W4BGL applies for ORS. W4UX has c.c. 500-watt outfit. W4AZB is building an e.c. frequency meter, W4HY is too busy for much traffic. W4ZU is trafficking.

Traffic: W4BRO 158 NN 109 AVD-VP 101 BDM-GS-UX 75 OT 66 ZU 53 BGG 52 QN 32 BL-ALP 26 BIN 27 BGL 25 BMN 51 AGB 24 WS 17 AKJ 24 PQ 16 AII 10 AUL 20 ACZ 15 ASA 11 AJX 7 AZB 6 HY-ATG-MF-DU-ADB-PT-BAM-LS-CJ-UH 4 BNR 1.

WESTERN FLORIDA - SCM, Edward J. Collins, W4MS-W4ZZP - Route Manager, S. M. Douglas, W4ACB-W4PCN. W4QR-W4PEL passed the exam. W4BKV is going FB, W4AUA is rapidly shaping his U.S.N.R. unit, W4ACB-W4PCN joined the F.N.G. W4BOW is getting out FB. W4BKD is on every noon for West Florida QSOs. W4ASG is on with c.c. W4AUV works ZLs. W4AUW is using e.c. osc. W4AXP is on 1.7 mc. W4BJF sold out to W4AQY. W4AQA is helping W4ABK, W4AGS-W4PCK was W. Fla. winner in the Sweepstakes. W4KB has a new oven for his crystal. Mrs. W4KB has c.c. W4BPI has all a.c. receiver. W4BCB has trouble with '52. W4ARV uses spark coil plate supply. W4ZZR will soon renew West Fla, schedules, W4BFD steps out FB. W4UW-W5NO is QRL WCOA. W5ZZR-W4BSV is building a dynatron freq. meter. W4ATF visited Pensacola hams. Any hams interested in attending Pensacola Hamfest can get full information from W4MS, W4QK built a new shack, W4QU is QRL U.S.N.R. W2ABC is thinking of getting a portable call, W6FTB has applied for a portable, W3ADO stands watch at W5ZZR, W4ZZAO rebuilt receiver, W4BGA was heard in Spain by Ex-4QV. Work keeps W4VR off

the air. W4ASV-W4ZZW is rebuilding. W4BMJ is getting set for a big 1933. Ex-W4BKQ is selling out. W4ALJ is keeping W4BEW's call. W4ASV is using '10s in his receiver. Everyone is trying to figure why can't W4AQY ever get any further than Milton when he starts for Pensacola? A new 64-ft, mast is going up at W4MS-W4ZZP.

Traffic: W4AQY 6 ACB 16 AXP 22 KB 70 AGS 252 MS 21 BGA 14 BFD 11 AUW 8 W5ZZR 24.

ALABAMA - SCM, L. D. Elwell, W4KP -- W4440 is high traffic station. Second high is W4PDX. W4BAI has new shack. W4AYK has gone to 1.7 mc, W4AJY spends his time between college station and home station. W4ALA has new '52 c.c. rig. W4BOU is new reporter from Tuscaloosa. W4FL handled W. U. traffic during recent sleet and snow, W4AG is now ORS, W4DD is on 14-mc, 'phone. W4APU got the e.e. oscillator going. W4BPT is using m.g. W4BGO is planning on a 50watter. W4PFR is portable of W4BAU. W4BIW is on 7 mc. W4ADJ has a time with high voltage filters. W4BBO has low-power MOPA, W4BEI has '10s in PP. W4BFM is using old reliable Hartley. W4BSD has low WADE a using our relation for the set of the rebuilding. W4GP was burned out of home and station. W4BLL and W4GL are new hams in Mobile, W4AQO is on 1.7-mc. 'phone. W4OA is building dynamic mike. W4DS worked British Honduras on 3.5 mc. The club in Birmingham elected W4BOE pres., W4DD vice-pres., W4BCV treas., and W4ARF secy. W4AGI is back home. W4BSH is new ham in Tarrant. W4KP is on 'phone and c.w. W4AP handles traffic on 14-mc. 'phone. W4AEZ, W4AXU, and W4BFA helped the SCM get an urgent W4APJ is still perking fine. W4AJP handled some traffic. W4ALV is back.

Traffic: W4AAQ 59 PDX 55 BAI 48 AYK 27 DD 20 FL 17 ALA 15 BCL 14 BOU 9 AJY-AG 8 AP 7 ZS 6.

GEORGIA-SOUTH CAROLINA-CUBA-ISLE OF PINES-PORTO RICO-VIRGIN ISLANDS - SCM, Chas. W. Davis, W4PM - CM8YB is a regular traffic-RICO-VIRGIN ISLANDS - SCM, reporting station, regardless of the Jan. issue of QST (hi). Apologies, OM. CM2WW sends a voluminous report. CM8YB schedules W4BRO, TI2WD, W2AFV, W6BDD, CM2DO is 61 years old, CM8EU is new ham. W4WZ is knocking 'em for a loop. W4SM is no longer the 4th CA NCS. W4IR takes it on, W4BQX is old Morse op in Augusta. W4BZ is a real old-timer, W4KU received and delivered his 6 messages in 5 minutes on phone. W4BAG's antenna came down. The Atlanta Radio Club pitched a swell Old-Timers Party Jan. 19th, and had Mr. Turner, the new R.I., as guest. W4MA is looking for schedules. W4AJI worked F3SMI. W4AUO is AJI's brother. W4VX reports his OW sick. W4KU wants to get in touch with stations willing to coöperate in a state-wide Department of Agriculture net for state of Georgia.

Traffic: W4WZ 1111 SM 140 BJX 185 AJI 40 BQX 35 VX 20 ATZ 34 BW 10 MA 7 BOJ 18 AAY 16 BZ 12 MO 28 KU 6 AAR 11 PM 70 88 26 BAG 28 CM2WW 24 CM8YB 154 AZ-JP 43 EU 35.

WEST GULF DIVISION

NEW MEXICO -- SCM, Jerry Quina, W5AUW -IN W5AOP has consolidated with W5AOE. W5CPO shot his filter. W5CFY is on 7 mc. W5CSR will be on soon. W5AAX is pounding along. W5CGJ is on 3.5 mc. W5AIC changed QRA. W5BVC has been QRL, W5ZM is getting R9 on 1.7-mc. 'phone. W5ZU is QRL work. W5AUW's c.c. rig is working. Note SCM's new QTH: 518 West Marquette, Albuquerque.

Traffie: W5AUW 322, ZZQ 127 BVC 16 ZM 4 ZU 3. OKLAHOMA — SCM, Emil Gisel, W5VQ — W5CEZ is high man. W5GA reports for first time. W5AUA has first-class ticket. W5CJZ blew three rectifier tubes. W5ALD moved his station to the Armory. W5CBY is on 56 mc, W5BDX is rebuilding. W5BPM finds traffic light. W5BOE has a nice schedule list. The Tulsa Amateur Radio Club is active with W5AYF as president.

W5NF sold his station, W5AVN is on with '45s, W5AXA is active on 7 mc. W5GW is on 3.5 mc. W5BTF is QRL school. W5WR hooked an Aussie. W5AA is getting out FB. W5ALH is new ham in Oklahoma City, W5AND has been QRL school, W5GF is coming on with c.c. W5AUG uses the ancient soup rectifier. W5ALJ is active OBS. W5AJO is QRL grinding crystals. W5PP works all bands. W5BQA has trouble with BCLs. W5ATO has hopes of unlimited 'phone ticket. W5CNC has FB c.c. rig. W5BEX has a '51 on 1.7 mc. W5AJP is back on 3.9-mc. 'phone, W5AAQ is new O.O.

Traffic: W5CEZ 156 GA 119 BOE 84 BPM 72 BDX 64 CBY 41 VQ 39 ALD 30 BQA 19 AVN 20 BTF 11 CJZ 10 AUA-AXA 7 AA 16.

SOUTHERN TEXAS - SCM, D. H. Calk, W5BHO - Fort Sam Houston, San Antonio: W5OW sends the largest report so far. W5APX is organizing Texas A.A.R.S. 'phone net, W5MN has been working DX. W5PF reports power leaks cut his traffic, W5NU is working VKs. W5CAS is using a pair of fifthes. W5PF worked seven "J"s. W5AWY works A.A.R.S. W5BVG is QRL painting autos, W5JC is coming on. W5BUV wants traffic. W5AJW is the son of W9EFE. W5OR has dismantled. Married life is keeping W5ABQ and W5JC off the air. X W5LX keeps the tubes hot at W5YL. W5AQB is building QST receiver. W5BNK works daily on 14 mc. W5AUC revamped his Scott-super-12. W5AAI is QRL school. Ernest Vaughn of Randolph Field Hospital is seen collecting apparatus. Port Arthur: W5YH was heard on 'phone by K6BAZ. El Paso: W5AOT's 14-mc. 'phone is working FB. W5ES has new QRA. W5BNJ keeps four schedules. W5COE is new ham. W5BQU-W5ZZL send nice report. Kerrville: W5BKE hopes to be on soon. W5BKZ is on 14-mc. 'phone. W5BSF is working "J"s. San Benito; W5AEV is keeping the trunk line hot at his end. Corpus Christi; W5MS is getting WAC. W5BZW worked J2CE. Brownsville: W5BQI will be on soon, W5BIG worked the SCM. W5CKS is getting ready to go. Kingsville: W5ABA reports an Ex-Morse operator getting started. W5CLP says Brownsville hams attended a hamfest in Corpus Christi Jan. 8th. Bay City: W5BZO is building a portable, W5CHM acquired most of W5BOZ's rig. W5CNX has his licenses back, W5BSP has one of the new threeyear licenses. W5CGE is awaiting change of QRA on his license. W5ABH has a '60 operating on 14,388 kc. Rock Island: W5BKL had FB Christmas. Freer: W5AQN will be remembered as Ex-5ALA. W5BFL is off due to license expiration. Austin: W5BB was QSO W5VV while W5VV expiration, Austin: Wohn was good not react white was at VK2BG, W5AXY is building 1.7-me, 'phone, W5BXH is QRL BCL work, W5CT visited W5BB, W5BDA is experimenting, W5KA is QRL Public Address Systems, Missouri City: W5BKY-W5UW worked T1BD. Houston: W5ADZ reports school QRM. W5TD says 7 me, is getting "buggy." W5ON is handling lots of traffic on 'phone, W5ANW and Miss Fannie Simpsom were married on December 31st. W5OX is QRL Houston Police transmitter. W5BTD is QRL KTRH. Your SCM has portable, W5CTZ.

Traffic: W5OW 1647 YH 224 BKE 151 MN 90 BNJ 76 BQU 40 BKL 59 VV 26 AEV 23 ON 34 MS 16 AOT 14 APX 13 BZW 12 PF 12 YL 27 BVG 10 TD-BUV 9 CLP 11 ADZ-RV 7 CAS-BKY 4 ES 3.

NORTHERN TEXAS - SCM, Roy Lee Taylor, W5RJ - Hoorah for W5BNF. W5BII can route traffic most any place in the country. W5CIJ is building new shack. W5AUL is now Alternate CA NCS AARS on 3497.5 kc. and 6990 kc. using the call WLJA. W5ANU has been QRL working. W5AJG is just getting over the effects of Christmas. W5BKH says "always QSP." W5ARS reports W.F.A.R.C. will have its annual banquet in spite of the depression. W5AID will have to go back to straight key as W5ATG is going to learn to use the bug. W5AID has borrowed so long, W5CAV's rig is in bad condition, W5AHC reports, W5CPX looking for new QRA and W5BJC on 3.9-mc, 'phone, W5BBQ is still clicking with A.A.R.S. W5BCW is moving into new shack. W5IT had to call off traffic schedules. W5AFQ is looking forward to an ORS, W5LU is the star "trafficker" of Ft.

Worth, W5COJ and W5IA are also active, W5SN-W5BXW has new '52 job. Every little bit helps, W5ASA. OM. Not much doing at Neches since W5NW got married. W5BJX expects traffic will pick up. W5CEE worked bunch of DX. W5CHJ reports a radio telephone ticket. W5ARV is going strong as WIOXV. W5BUA is on 3.5 mc. W5BEY reports from way out in the ranch country: W5CJG is QRL bank, Dr. E. W. McKenzie has applied for a ticket. W5CAM is trying to change to MOPA. W5SU reports about Dallas gang: W5BSV is putting up a Zepp. W5AGR is recovering from pneumonia. W5ZD is practicing on a mill. Mac McCreight gets license, W5UJ is installing car radios. W5NP sends regards. Abilene has six A.A.R.S. W5BXY, W5BJU, W5CPH, W5AW, W5AZB, and W5AUL. W5CPH is building a TNT. W5AZB is still working on the new e.e. rig. W5BXY is trying to grind a crystal. W5BJU is on at times. W5AW has a p.d.c. note. W5AVX pounds out a few. W5BAY is rebuilding the big 'phone. W5QA is QRL service work, W5BST is on c.w. part time. W5BNS and W5NV were home for holidays. W5BTB is rearing to go. W5BCE can't make his MOPA work. W5SP is busy buying cotton. W5AUJ blows 50-watters. W5AUN is now a big "5 and 10 man." W5KL is back in Ft. Worth. W5AGJ is playing with 'phone. W5BNO is oping at WFAA. W5WP is oping and announcing at XEPN. W5QY is rebuilding. Dad Cowan is on some (W5CF). W5RJ lost that 73-ft. pole two weeks after it was put up. W5BGW is on a lot. W5BA and a school mam may form a life partnership. W5BXV reports for Central Texas Amateur Radio Club: W5AMK is completing his 250-watt c.c. rig. W5AKA is moving into new home. W5AMW gets out on 1.7 mc. W5BAS is new ham in Temple, W5AHZ is still waiting for Santy to bring him power pack. W5BEQ has e.c. fever. W5CKP is going to rebuild. W5LM wants to sell out. W5KA was visitor at club meeting, W5BEO worked his first DX. Central Texas Amateur Radio Club meets first and third Wednesday each month. Get in touch with W5BXV for details.

Traffic: W5BNF 308 BH 285 CIJ 157 AUL 144 ANU 142 AJG 138 BKH 128 ARS 110 AID 105 CAV 102 AHC 91 BBQ 89 BCW 68 1T 51 AFQ 41 LU 68 COJ 50 IA 36 ASA 17 NW 12 BJX 10 CEE-ARV 9 CAM 50.

CANADA

MARITIME DIVISION

NOVA SCOTIA - SCM, A. M. Crowell, VEIDQ -VEIER piles up the highest total. VEIEP worked FM8IH. VE1DI-DH are taking a swat at 14 mc. VE1AX has started work on new high-power Class "B" 'phone. VE1BL-CC have been renewing old acquaintances on 3.5 nic. VE1BV works schedules with NXIXL, Expedition, North Greenland, VE1AG has returned to the air. VE1EK QSOed "CT." VE1DQ is on regularly. VE1BM reported for the C.B. gang. VE1AH has increased power. VEIBN is gathering FB reports on his new 3.9-mc. 'phone, VE1AL and VE1BO step out well on 3.5 mc. VE1CY is QRL business. VE1DC reports the YL passed the code test. VE1CO gets in some heavy work on 14 mc.

Traffic: VE1ER 170 BV 37 EP 35 DI 14 CY 17 DC 12 DP 9 BM 2.

ONTARIO DIVISION

ONTARIO - SCM, H. W. Bishop, VE3HB-W8DYH, Acting SCM Michigan, has issued a challenge to the Ontario Section, in the form of a traffic-handling competition, from January 16 to May 15, 1933; a silver cup is offered as the prize by VE3WX. On your toes, Ontario, and at 'em. Please note: Those eligible are all stations in the Ontario Section, and only the Michigan stations within a 20-mile radius of Detroit. The hamfest put on by the FARA at Windsor was a huge success, VE3HA is now RM and OBS, VE3PY is new ham in Ft. William, VE3GG visited VE3GB, VE3HA and VE3FW, VE3ET is operating VF9BD, VE3HU is getting the bug again. VE3DX is troubled with a.c.

set going dead. VE3CX is nearly ready to go. VE3GB gets out. VE3FW has MOPA 14-mc. 'phone. VE3OZ breaks out of town, VE3LY thinks his '10s don't push any better than '45s pull. VE3NI is at Dryden. VE3IH is rebuilding, VE3HY is changing osc, to '47, VE3JI schedules VE2AP, VE3DU had the flu, VE3LI is going to rebuild. VE3OF is ORS applicant. The Hamilton Club met at the home of VE3KM. VE3DB gave a talk on microphones. VE3HP, new RM, gave a talk on coöperation. VE3MG schedules VE3OJ. VE9AL's SS receiver is working FB. VE3LI and VE3RK are having trouble with key clicks. VE2FQ may become a VE3. VE3MX and VE3VO gave interesting talks at their club meeting. VE3SA is c.c. on 3529 kc. VE3JW rebuilt SA's receiver. M. and Mrs. VE3DW entertained the local gang at their home. VE3PT is trying 1.7 mc. VE3GT handled important traffic from Capes Hopes Advance. VE3AD sends good total. VE3LZ works local 7-mc. stations via 1.7 mc. rebroadcast from VE3MJ's 'phone. VE3OO is QRL MOPA. VE3RL and VE3NU are QRL new receivers. VE3LN is rebuilding. VE3PM is heard at 5:00 a.m. VE3RH is new station in Weston. VE3IB has now monitor. VE3JE has c.c. rig. VE3EJ worked Chicago with one tube in a PP job. VE3CA has MOPA. VE3AM and VE3CA schedule W2KU. VE3PN still makes excuses. VE3TM is looking for schedules on 3.5 mc. VE3LM is QRL CKOK. VE3BV worked his first VK. VE3WX is new RM. VE3OC is on 3.9-mc. 'phone. VE3OM is on 1.7-mc. 'phone. VE3WA, VE3FJ and VE3ON are DX bound. VE3WF is a lone wolf. VE3RO and VE3WT handle some traffic. VE9BY is building a high power phone. VE3IY is awaiting filter condensers. VE3IC has an experimental 'phone. VE3XA is on 14 mc. VE3XL is QRL service. VE3EC has 10-watt c.w. rig. VE3PK is on 3.5 mc. VE3MX and VE3JW got poor results on 56 mc. The Ottawa Club is on 3.5 mc. every Sunday a.m. VE3NE is a prof. at Queens. VE3GL has been sick. VE3AU has been tinkering with three-band c.c. rig. VE3WK is making some changes. VE3MI has been blowing filter condensers. VE3QB replaced his 5-year-old antenna. VE3HB and VE3CM are on 'phone and c.w. VE3WM is giving MOPA a rest. VE3KC put in new filter condenser. VE3GC will soon be on with new MOPA. VE3FD is gaining headway. VE3HZ is heard occasionally. VE3DD is tuning up a Pontiac, and totes the OM, VE3CB, to club meetings. VE3LW hopes there is room for Ex-VE3IA in it too. VE3CP schedules VE3AD, VE3WX, W8CST. Traffic: VE3AD 626 GT 363 WX 214 HA 208 DW

Traffic: VE3AD 626 GT 363 WX 214 HA 208 DW 148 JI 86 CP 76 IH 60 TM 54 RO 44 WJ 44 HB 30 IB 29 HY 16 AM 15 DJ 13 HP-GL 12 WK 10 LI 10 QB 9 BV-SA 8 OF 5 CA-AU 4 LZ 2 RK 1. VE9AL 8.

QUEBEC DIVISION

QUEBEC — Acting SCM, J. C. Stadler, VE2AP — VE2DR recommends key-click filter of Jan. '33 QST. VE2DW's mast fell down in recent storm. VE2DB is rebuilding. VE2BC operates on 7 mc. VE2AA reports conditions bad. VE2BE schedules VK4JU. VE2CX reports traffic moving nicely. VE2AX reports handling a message! VE2DD has increased power. VE2AW is on c.c. Welcome to VE2FF and VE2FZ. VE2FW has returned to ham radio, having been with VE2BJ in the "NC" days. VE2CA worked South Africa on 14-mc. 'phone. VE2DY is trying 1.7-mc. 'phone. VE2HT is coming on again.

Traffic: VE2BB 165 DR 8 AC 111 FE 71 CX 66 CO 14 AP 104 EM 13 DD 9 CA 1 BG 35 DY 15.

VANALTA DIVISION

ALBERTA -- SCM, C. H. Harris, VE4HM -- VE4DT is back on the job. VE4BD is looking for traffic stations. VE4BZ is new RM. VE4CU is changing receiver to a.c. VE4DQ has the fifty perking. VE4EA is ready for 14-mc. 'phone. VE4EC is in hospital. VE4EO is hoping for a card from the "J" he worked. VE4GM is fighting key clicks. VE4IZ works Mexico. VE4FI and VE4HW have a fifty going. WE4HQ is on regularly. VE4JI is announcing at CFAC. VE4GD is building 'phone for VE4DX. VE4KI has no filter. VE4CY and VE4IQ rigs for sale. VE4HM received a message via VE5EM from NX1XL in Greenland and put it to destination, Detroit, by 14-mc. 'phone. The Northern Alberta Club is flourishing. VE4BV is on week ends.

Traffic: VE4DQ 48 BZ 47 HM 42 JK 23 EA 10 IZ 9 BV 8 EO 6.

BRITISH COLUMBIA — SCM, J. K. Cavalsky, VE5AL — During a recent windstorm many of the gang lost their antennae poles; among the victims were: VE9AJ, VE5AL, VE5BR, VE5HP and VE5HR. Recent visitors to Vancouver: AC8GO, VE5HE, VE5EC and VE5DX. VE5BI worked Cuba. VE5FE increased power. VE5EH left town. VE5FH is experimenting. VE5FG is main outlet for traffic east. VE5BR does nice relaying for Provincial Police, VE5AC is trying new rig. VE5HJ gets out well. VE5GS made nice total. VE5AL tries to get out with only a lead-in VE5DV a 50-watter. VE5DF is back in Victoria. VE5EZ is now located in VE5EC's shack. VE5CB is working on e.e. VE5AW has new reciver.

VE5CB is working on c.c. VE5AW has new receiver. Traffic: VE5HP 288 HQ 14 HZ 8 HJ 10 HO 5 FC 50 BR 21 GT 59 FG 222 GS 50 AC 76 ID 21 FE 34 AL 20 DF 12 JC 9.

PRAIRIE DIVISION

MANITOBA — Acting SCM, Reg Strong, VE4GC — VE4AC announces the arrival of a junior operator. VE4AC was QSO Toronto on 14 mc. VE4AG will soon be c.c. VE4CI's mike couldn't stand VE4AG's experiments. VE4DJ worked ZL2CL in the afternoon on 7 mc. VE4BQ's activities are sure missed by the gang. VE4DK is QRL. VE4FP wants schedules on 1.7 mc. VE4FT experiments with receivers. VE4FU eliminated key clicks. VE4GG was transferred east. VE4IU and VE4AE are heard occasionally. 56 mc. interest VE4FN and VE4GC. Both VE4NA's are on the air. VF4BS doesn't like the cold weather. VE4TD is going strong. VE4LB is getting out on 3.5 mc. VE4LN has schedules on 3.5 mc. VE4IP is the pioneer of 56 mc. VE4WK succeeds with pushpull. VE4KX starts c.c. MOPA. VE4PX, VE4EF and VE4FU are heard on 7 mc. VE4KU and VE4CI are on 'phone. VE4JF is having a rest. VE4BQ Jr. has no '73' for '8S' tubes. The M.W.E.A. held a swell banquet. VE4FU was a recent visitor.

Traffic: VE4AC 88 LN 75 GC 55 CI 19 FP 14 DJ 12 DK 7 CS 5 BQ 2.

SASKATCHEWAN — SCM, Wilfred Skaife, VE4EL — New hams: VE4MH, Biggar; VE4LZ, Landis; VE4MA and VE4MB, Saskatoon, VE4GF reports 3.5 mc. good for local QSOs after 23.00, VE4BB turns in nice total, VE4CV reports VE4DI with new rig, VE4LI still in trouble, and VE4JG working up ambition to put his junk together. VE4AZ reports VE4BG moved to Viscount, VE4LP sends first report, FB, VE4IE is going on 1.7-mc. 'phone. VE4HX reports VE4EM with transmitter trouble. VE4JV gets out fine. VE4EJ is holding post mortem on receiver. VE4FD and VE4LI are heard now and then. VE4BF is pounding daily. VE4KB sent message to Alta. and got reply telegraph collect Hi. VE4GF debased a '10 three time before getting it OK. VE4GBN is making new receiver. VE4AV expects to be on 3.5-mc. soon. VE4AU schedules W9DGS, W9DPT, W9IGA and VE4AC, VE4LN, VE4AT.

Traffic: VE4AT 171 BB 168 CM 70 BN 24 BF 23 HX-EL 20 GR 15 HE 12 AZ 9 CV 8 LI 6 AV 5 MH 4 LP 3 JV 2 AU 229.

Traffic Brief

Two amateur stations, KA1ZC and KA3TC, have been installed in the Philippines for the Bureau of Education. KA1ZC is located in the Radio Department, Philippines School of Arts and Trades at Manila. KA3TC is at the Teachers' Camp, Baguio. These stations have a regular schedule on approximately 7070 kc. Two operators are on duty at each station. An average of 500 messages per month are handled.



CORRESPONDENCE

The Publishers of QST assume no responsibility for statements made herein by correspondents

Temperature Control

1513 South 4th St., Wilmington, N. C. Editor, QST:

During the past year I have constructed several crystal control boxes, all of which work on the principle of keeping the crystal at a temperature above that of the room to keep it constant. I find that all this effort has been useless.

A salesman was out trying to sell me an electric refrigerator the other day, and one of his talking points was the fact that it was possible to maintain a constant temperature with it. I saw the light at once, and now have a crystal temperature box what is a box. I keep the crystal frozen instead of trying to keep it hot. The beauty of it is that I can keep ginger ale on ice right in the temperature box for my crystals so when the visiting hams drop in I can be sociable.

Laying jokes aside, I think a word should be said about the boys that insist on attempting to operate a crystal control transmitter right on the edge of one of the bands. I have worked many stations with beautiful crystal notes right on the edge or perhaps one or two kilocycles out of the band. Inquiry would bring the information that they were using the harmonic of, say, a 3500-kc. crystal. They get indignant when informed that they are out of the band. They just don't realize the amount of drift possible with a crystal, especially when it is operated on a harmonic.

As an experiment W3BZA and myself carefully checked the frequency of three of his crystals at room temperature. He does not have a temperature control box. They checked up as follows: No. 1 (X-cut) 6999 kc.; No. 2 (X-cut) 7016 kc.; No. 3 (Y-cut) 7031 kc. Having no way to raise the temperature of these crystals it was decided to place them in the refrigerator and lower the temperature. When the crystals were lowered from room temperature of about 85 degrees to about 40 degrees F, they checked up as follows: the 6999-kc. X-cut crystal had moved to 7021 kc., and the 7031-kc. Y-cut crystal had moved to 7026 kc.

In each instance the crystals moved 5 kc. with a decrease in temperature, the only difference being that the X-cut plates drifted up in kilocycles and the Y-cut drifted down in kilocycles. I failed to mention above that all these crystals were in the 3500-kc. band and operating on the second harmonic, which would mean that for fundamental operation a crystal can be expected to drift $2\frac{1}{2}$ kc. when the temperature change is as much as 40 degrees.

I have an excellent temperature-control box with bimetallic thermostat and thermometer and lined with celotex that cost me less than \$2.00. I am sure this is a cheap price to pay for holding to a desired frequency despite changes in room temperature.

-Guy E. Pigford, W4EC

Antennas

Route 8, Box 827-A, Seattle, Wash. Editor, *QST*:

I have read so many suggestions concerning competition between high- and low-power stations that I wish to make a comment. I have found that changes made in the antenna system can greatly affect one's signal as received by foreigners.

Two Zeppelin antennas identical except for direction may be so diverse that by changing from one to the other a good R6 or 7 signal may be reduced to nil and vice versa. As an example of this, my friend W7BAC has two Zeppelin antennas. The one that is fed on the west end and runs east is very good for South America but no good for Australia, while the other, which points south-east, is very good for Australia and poor for South America.

At my own station I am using an 80-meter Zeppelin with 60-foot feeders. By using it as a Zepp I get good reports from all except South America. One evening I answered two CQ's from K5AA with my Zeppelin antenna. On his 3rd CQ I disconnected the cold feeder and tuned up the single wire 196 feet long and raised him, getting a good report. Since then, though conditions have been poor for South America, I have raised a number on my own CQ's.

Any experimenting done with the antenna that produces results will be profitable to both highand low-power stations, but since a high-power man is more likely to take his ability for getting out for granted, thoughtful changes made by the low-power man may even their chances for raising DX.

> - Harry R. Cedergren, W7VN (Continued on page 78)

A NEW NATIONAL


THE FB-7



Designed specifically for the amateur, but embodying professional design details, this exceptional receiver offers a number of unusual refinements. Strictly singlecontrol tuning and front-of-panel coil changing for swift and convenient operation — full vision dial and panel-mounted calibration curves for fast logging — efficient — compact — and inexpensive.

From such a receiver, National-built, one expects remarkable performance — and gets it. A seventube super-heterodyne circuit provides ample selectivity and high gain. And quality in every detail from Litz-wound transformers to double shielding provides reliability and stability.

We invite you to inspect the FB-7 and to compare it with any other H. F. Receiver on the market. We are confident of your approval, for by every nicety of design and mark of fine craftsmanship, the FB-7 reveals its heritage from the "AGS."




THE "AGS"

is shown in the background of the FB-7 in a complete rack-panel installation. Panels from top are speaker panel, spare coil panel, "AGS" Commercial Type Receiver, T. R. F. Standby Receiver, and Power Supply.



NATIONAL PRECISION RADIO PRODUCTS

H. F. RECEIVER



Your distributor will be glad to show you the new National FB-7. The list price, equipped for 80 meters, less tubes is **\$55**

(subject to the usual trade discounts)

FB-7 SPECIFICATIONS

THE CIRCUIT

- 7 tubes; one 57, two 24's, two 58's, one 56, and one 59.
- Electron Coupled Oscillators.
- Separate Oscillator for CW beat frequency giving "semi-single signal" or "offset" tuning.
- High efficiency Litz-wound IF Transformers.
- Class A Power Pentode Output.
- R-39 Coil Forms with grounded metal shield handles.
- Band Spread Coils available for 20, 40, 80, and 160 meter amateur bands, each covering 100 full dial divisions.
- Standard coils for continuous coverage from 20 MC to 1500 KC.
 No frequency drift.
- Double Shielding.
- May be used with either conventional antenna or "doublet" with transposed transmission-line lead-in.

THE CHASSIS

- Single Control Tuning. (No trimmers.)
- Full Vision Dial with SFL 270° condenser.
- Front-of-panel coil changing, without disturbing shielding.
- CW Beat Oscillator Switch on panel.
- Front of Panel Switch for "cutting" B voltages during transmission.
- Phone Jack, connecting ahead of final audio stage.
- Calibrated Volume control located under tuning knob, for one hand operation.
- All fixed adjustments, such as I. F. peaking, accessible from top without removal of chassis from cabinet.

SINGLE SIGNAL OPERATION

• Both the circuit and the chassis layout have been designed for ready addition of mechanical filter (quartz crystal) when desired for full "single signal" operation.

THE POWER SUPPLY

 May be operated from a filament transformer and B batteries; the new National 5887 low price Power Supply, or the standard National 5880 Power Supply (as used with the SW-3), R. C. A. Licensed.

NATIONAL CO. INC., 61 Sherman Street; Malden, Mass.

Please send me full particulars on the new NATIONAL FB-7 Ham-Band H.F. Receiver.

Name.

Address

Q-3-33



Correspondence Dept.

(Continued from page 75)

Reply Cards for QSL's

1118 Mifflin St., Huntingdon, Pa.

Editor, QST:

Editor. OST:

Concerning these QSL hounds: Many hams are feeling the depression more than the others think, and when you ask a man with no job to QSL it really seems unfair to me. These wallpaper collectors who really want a collection should buy some of those double cards with a stamp on each one, and request the op to whom the card was sent to detach the other card and return it with the proper reports and other data filled in. The form could be made to fit any amateur station. A rubber stamp can be bought to print the call letters of stations answering these cards for a small sum, and I find that most hams usually own a stamp of this kind already.

I think this system would be satisfactory to everyone as the proportion of cards sent out and cards received would be much better for the "hound." This should compensate for his added expense of paying for the other fellow's stamp and card.

-John O. Sponeybarger, W8DVZ-W8ZZBC

Hash

708 Harrison St., Monroe, Mich.

One of my pet grievances happens to be the matter of rotten signals. I've never been able to figure out just what goes on in the minds of hams (?) responsible. I'd very much appreciate it if you will suggest possible answers to some of the problems encountered in trying to put a "bug" in the ears of the owners of such atrocities.

I have recently worked two stations using spark-coil plate supply. The first of these had been using battery plate supply until the batteries went dead and OM depression prevented any further purchases of that type of supply. I happened to be the first QSO with the Ford coil on duty and asked him frankly what he thought of the signal he was putting out. He readily admitted the lousiness of the signal and that it certainly wouldn't stand up under R.I. inspection.

The second station has been on for about a year now and with the same type of supply during that time. I had heard the signal quite frequently and cursed it as much. One day I received a message from this station to the effect that, having slept through the same physics lectures together at college, we should renew our acquaintance and QSO. We were QSO the same day and I followed it up with a letter in which I tried to convince my friend of the advisability of doing something about the note. The reply I received showed me he was fully aware of the quality of note. He suggested that I "do not tell the R.I."

Tie this one !! S.W. Receiver "Eagle" \$10.95

We do not know how long we can sell the "EAGLE" at this astonish-ingly low price. A lucky buy of standard parts enables us to give you this outstanding value. If every-one could see the "EAGLE" we believe our stock of these sets would be sold out very quickly. Orders will be filled in the order in which they are rescribed. received.

No kits sold ---

We have no catalogue on the "EAGLE" and we cannot afford to enter into correspondence about it, Below is all the dope you want and the "EAGLE" is guaranteed by JERRY GROSS to be exactly as represented.

Those with very limited means NOW do not have to buy inferior

CHECK THESE FEATURES!!

SCREEN GRID 232 R.F. and screen grid detector offering highest possible gain and most efficient regeneration.

PENTODE POWER AUDIO - 233 gives more audio gain than obtained from two ordinary transformer coupled stages. Will operate speaker on most stations.

- TANK CONDENSER is operated from the front of panel and eliminates the objectionable necessity of lifting of panel and eliminates the objectionable necessity of lifting the cover. Speedy range changes at your finger tips. The ADDITIONAL condenser employed here gives much finer tuning than is possible with the ordinary large condenser.
- BAND SPREADING CONDENSER -- Very small capacity permits widest possible calibration spread over a multitude of ranges. This feature gives you really two receivers for the price of one,
- DIAL Latest design, real vernier control over any position of the frequencies covered. Absolutely will not jump or slip very rugged.
- REGENERATION CONTROL Employs condenser for stability, ruggedness and velvet-like smoothness, not noisy like resistances.

POWER CABLE --- Eliminates possibility of wrong connec-

ABINET — Similares possibility of wrong connec-tions and insures absolute electrical contact. **ABINET** — Size 6" x 7" x $9\frac{1}{2}$ ", metal, compact, hinged cover, crystallized finish. Completely shields the receiver. Also ideal for portable use. CABINET - Size 6"

 NEW type Eby isolantite, 4, 5 & 6 prong sockets.
 \$.28

 Pieron 3" ribbed antenna insulator.
 \$.35

 Pyrex 1 %" antenna insulator.
 \$.35

 Pyrex 2 %" antenna insulator.
 \$.35

 Pyrex 1 %" antenna insulator.
 \$.35

 Pyrex iead-in bowls complete with rod. Per pr.
 \$1.45

 Fileron midget stand-off insulators.
 2 for \$1.5

 Fileron midget stand-off insulators.
 \$05

 Filament transformers C. 7. 216 2 % & Volts.
 \$1.35

 Filament transformers C. 7. 216 2 % & Volts.
 \$1.35

 Filament transformers C. 7. 216 7 % & 74 volts.
 \$1.35

 Filament transformers C. 7. 216 7 % & 74 volts.
 \$1.35

 Filament transformers C. 7. 216 7 % & 74 volts.
 \$1.35

 Filament transformers C. 7. 216 7 % & 74 volts.
 \$1.35

 Filament transformers C. 7. 300 MA. 5V. 7 % V.
 Spec. \$5.90

 Guaranteed 210 tubes.
 \$1.40

 Guaranteed 210 tubes.
 \$1.40

 Guaranteed 210 tubes.
 \$1.40

 Guaranteed 210 tubes.
 \$1.40

 Guaranteed 210 tubes.
 \$1.95

 Na Ald S.W. coils 20-200 meters set of four.
 \$1.95

 NEW Hammariund "tro" with SINGLE SIDE BAND feature in stock at no increase i



sets against their better judgment. They can take advantage of this special offer.

To duplicate the parts contained in the "EAGLE" would cost you three to four dollars more than the completely wired and tested set.

The "Hams" who know value and quality were startled at the value received in the "EAGLE" at \$16.95. NOW, at the unbelievable price of \$10.95, you with those big sets can afford to buy an "EAGLE" for that extra receiver you always wished you had.

"Eagle" Completely Wired and Tested	\$10.95
Three Tubes Tested in Your Receiver	\$3.50

RANGE 15 to 200 meters - 4 plug-in coils are supplied with each receiver.

Unusually flexible, designed for continuous short wave broadcast coverage or ham band spreading. Constructed of finest material available, such as Hammarlund Isolantite Insulated Condensers, etc.

This Receiver was designed for the discriminate buyer desirous of purchasing the finest short wave receiver of its kind, and should not be compared with any of the "junk piles" selling at anywhere near the price of the "EAGLE,"

The "EAGLE" is guaranteed to give you the satisfactory performance you would naturally expect from apparatus sold by JERRY GROSS.

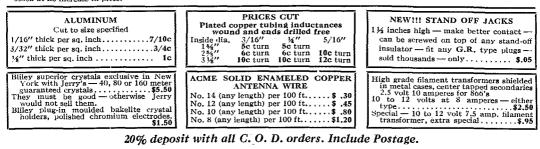
Economical to operate. Employs the new 2 volt tubes which can be operated from two dry cells on the filaments for extended periods of time.

Altho the "EAGLE" is the ideal amateur receiver incor-porating such features as full-band spread, etc., it is not limited to this purpose alone, but is also an unusually efficient short wave broadcast or police alarm receiver. While full dial coverage on each ham band can be had, the "EAGLE" may be adjusted to cover continuous range from approximately 15 to 200 meters. This is very easily done by controlling the tank condenser which is operated from the front of the panel.

HOYT ANTENNA METERS!!!



HOY T ANTENNA METERS!!! Hot wire antenna meters 1½, 3 and 5 ampere ranges. Why do without antenna meters when you can buy them at Jerry's who knows what the "Ham" wants. Special low price.....\$2.95 each Hoyt perfectly damped meters at a price. These are not to be confused with the usual meter "bargains." 2" mounting hole, flange 3½" diameter, supplied in the following sizes: 10 m.a., 30 m.a., 100 m.a., 150 m.a., 250 m.a., 300 m.a., 4 volt A.C., 10 volt A.C., 15 volt A.C., 10 volt D.C. Price each......\$1.60 three for......\$4.50





Say You Saw It in QST - It Identifies You and Helps QST

QST BINDERS KEEP THEM SAFE

For seventeen years, QST has published the current history of Amateur Radio. A file of QSTs is the world's most complete record of the development of short-wave radio communication. QSTs of several years ago are fascinating reading today. QSTs of today will be fascinating reading in years to come. Don't let your files get scattered. As time goes on they will acquire more and more sentimental and intrinsic value. It is easy to keep your current files of QST complete — to replace lost copies in the future may be impossible. Many old issues of QST bring high prices today. This will be just as true of today's issues in future years. In order that devotees to the art may keep their QSTs — protect them against loss or damage - the League buys special binders. They are offered to readers of QST at a modest cost. Each binder accommodates twelve issues of QST and the index. The binders are sturdy, cloth covered, deep maroon in color, excellent in appearance and cleverly designed to take each issue as it is received and hold it firmly without mutilation. Don't delay. Order today a binder for your 1933 copies — and enough binders to accommodate the file of QSTs which you have already accumulated.

\$1.50 Each --- Postpaid Anywhere

THE AMERICAN RADIO RELAY LEAGUE, INC. West Hartford Connecticut

In another instance, an "8" some 200 miles distant was almost wrecking the whole 3.5-mc. band with his chirp and key clicks. I resolved to QSO if possible and see if the clicks couldn't be confined to just half the band instead of all of it. He did come back — no one else wanted to worry along with that kind of signal I guess -- and after I had suggested my standing by for a test in an effort to clear up the signal, he came back with the information that he was using a 50-watter with 1500 volts, said cul 73 and was gone. About four weeks later I went after him again (yes, he had been on regularly during those four weeks). determined to find out what it was all about. He said he knew very well that his signal was bad but that he had blown some filter and couldn't afford any more. He suggested that if I wanted to hear an improvement in his signal, I send him some filter. HI. He went on to say he was building a crystal transmitter. Running a 50 ragged for a couple months -- no money for filter but evidently some for a crystal transmitter! Fewer long CQ's and a little coaxing and decent treatment for the 50 would have helped plenty. With the signal he was grinding out, 1500 volts on the plate was nothing to be shouting about. A second offer to stand by for assistance in tests was turned down. He did NOT want to improve his signal. Shades of Hertz!

The question I'd like an answer to is, what can be done about that type of amateur? Must those of us who try to abide by the Radio Act of 1927 and all Regulations of FRC, sit by, with all that trash on the air, and like it? Apparently there is no limit to how rotten a signal can be or how long it can continue in use. No one seems to offer any resistance and the signals continue in use and get out! It is easy to hear them and the fellow with the none-too-stable receiver goes after the r.a.c. signal rather than the p.d.c. signals which the r.a.c. hash is QRM'ing.

Lousy signals aren't entirely a matter of poor monitoring methods, or none at all. They are too often a willful violation of regulations, a lack of the true amateur spirit of consideration and coöperation, and pure selfishness. Too many amateurs go on the air fully aware of the illegality of the signals of their transmitters. Because they can get by they feel no restraint. A QSO for their own particular pleasure is their goal — the signals of dozens of law-abiding amateurs be QRM'ed and be hanged!

It's been my experience that only a small percentage of operators of stations responsible for poor signals really appreciate an honest report. A QSO, regardless of signal quality or stability, is too often the rule. More power, rather than detuning for quality and stability!

With the ever-increasing number of licensed operators, it seems time we devised some means of ridding ourselves of such types as clutter up our amateur bands with illegal signals, without beating about the bush to avoid hurting some one's feelings.

-Harold E. Falk, W8PP-W8UU



Two new service helps that have made a ten-strike with repair men! Both now for the price of the Kit alone! The Indicator tells instantly the replacement value of any damaged

unit. Pocket size. Can be purchased alone— **list price \$4**, net \$2.40. The Combination Resistor Kit is a permanent steel cabinet — with the most popular sizes and types of resistors. Compartments for screws, nuts and tools. Net \$16.50.

With them we send the famous I. R. C. Resistor Guide and Color Code Chart. A \$23.55 value for only \$16.50 (higher in Canada) — or less than regular cost of resistors alonel Send check or money order to

INTERNATIONAL RESISTANCE COMPANY

2006 Chestnut Street, Philadelphia, Pa. 74 Wellington Street, West, Toronto, Ontario



QST **OSCILLATING CRYSTALS**

"Superior by Comparison"

WHY YOU SHOULD USE SCIENTIFIC RADIO SERVICE CRYSTALS

- Since 1925, we have been specializing in producing Piezo Electric Crystals exclusively.
- Since 1925, Scientific Radio Service Crystals have stood the test and are recognized the world over for their Dependability, Output and Accuracy of Frequency.
- Since 1925, owners of Broadcast and Commercial Short Wave stations have found that no chances can be taken in getting the cheaper grade of crystals and that invariably they call on Scientific Radio Service for the Best.
- Since 1925, we could be depended upon to make Prompt Shipments. This coupled with a crystal Second to None considering Output and Accuracy of Frequency has earned during these years a reputation which we jealously guard. Therefore, Get the Best.

Price list sent upon request

SCIENTIFIC RADIO SERVICE

"The Crystal Specialists"

124 JACKSON AVENUE, UNIVERSITY PARK HYATTSVILLE, MARYLAND

=Short Wave Fans==== and Amateurs

Send for the NEW 1933 M. & H. catalogue. It contains valuable information. We have been serving the mail order buyer for 35 YEARS. We guarantice everything we sell. It must be satisfactory to you! No one complains that deals with M. & H. Complete satisfaction assured.

atistaction assured. DUNCO VACUUM TUBE RELAY Ultra-sensitive unit for D. C. in coil circuit and either D. C. or A. C. in the contact circuit. This unit is practically adapted to operation in the plate circuit of small vacuum tubes. Contacts rated at 2 amps, at 110 volts A. C. Size 234'' long x 244'' wide x 234'' long, special \$5.00. We carry a complete line of Keying Time Delay and Remote Control Relays. All standard makes.

- M. & H. DE LUXE MONITOR For anyone desiring a permanent means of monitoring their ransmitter carrier. Constructed of the highest quality materials obtainable! Coils for 20, 40 and 80 meter amateur bands. Uses two number Burgess dry cells and one No. 4156 B Battery. Wired or Kit form, with tubes, coils and batteries, wired complete, perial \$14.00.
- 4

Fach crystal is individually calibrated. Guaranteed accurate under conditions specified in calibration sheet. Supplied complete with new Chase holder with its frequency and temperature marked on a name plate. 1715 to 2000 K. C. — Holders included
M. & H. ELECTRON COUPLED FREQUENCY METER
This new meter is an outstanding development of the year. Housed in one-piece cast aluminum box, with heavy aluminum front namel, suitably engraved.

tront panel, suitably engraved. Uses one type 24 tube, two 45 volts, portable type. Completely calibrated with all batteries and tube — special \$29.50. Complete line of Delta chokes. Transformers and Power Transformers at very low prices





To Insure Maximum Results from your Class B Amplifier Send for Bulletin AD-1 and Use ACME-DELTA Parts



Type F Types A and E

shown Jan. QST CONTENTS

BULLETIN AD-1

CLASS B AMPLIFIERS OUTPUTS 20 WATTS & 200 WATTS

a. Preface b. Power Supply

c. Tubes d. Circuit Diagrams

e. Assembly Instructions f. Operating Instructions g. Performance Curves and Data h. List of Parts with Description

AD 70 - Type A, Class B Input '45, '50 or '46 to '03A, '11 or W.E. 242.... Price \$4.90

AD 71 — Type E, Class B Output '03A, '11 or '42 to Class C 1000 volts 0.4 amp. or 2000

AD 72 — Type F, Class B Input '46 Class A to two '46 Class B..... Price \$3.75

AD 73 - Type A, Class B Output two '46 to modulate 40 watts Plate Power...Price \$4.90

AD 90 — Type F, Class A Input S.B. Mic.–D.B. Mic. or Phono. to Grid. Price \$4.00

AD 45M - Type A, Modulation Choke, 15 Henrys 100 MA.....Price \$4.75

AD 46M - Type A, Modulation Choke, 30 Henrys 50 MA.....Price \$3.50

Your Power Supply Must Have Good Regulation. See Advertisements QST January and February or Send for Bulletin AD



Demountable Wallpaper

4530 17th St., N. E., Seattle, Wash. Editor. QST:

An imposing array of QSL cards brightens up any ham station, but it often happens - unless the "shack" is located in the attic or behind the garage - that the OW objects strenuously to having the walls marred by thumbtack holes, or to contending with a wallpaper of QSL cards at cleaning time. Or perhaps the OM hesitates to put up his cards because he's not sure just how soon he'll be driven to some other part of the house. Or, again, perhaps he finds that thumbtacks don't work so well in plaster, or concrete, if he's located in the basement.

Now here's how every self-respecting ham can display his treasured QSL's to his heart's content - and it will work on the roughest of concrete as well as on the finest oak panelling.

Just fasten strips of eight or ten cards together with small bits of adhesive tape and then fasten the top card of the string to the wall, again using the tape. You can put up row after row like this without endangering the standing of the A.R.R.L. in the family circle and without a twinge of conscience, because nothing is marred, not even the cards. It is simple to take them down quickly and fold them up like the old-fashioned scenery folders. If it is done carefully, the tape may be removed from the cards themselves without tearing them in the least. This plan works excellently on plastered walls and is much neater and handier all the way around than using tacks.

I hope this suggestion will be of use to that persecuted section of humanity, the hams of the world.

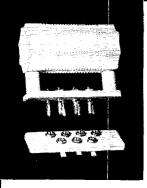
- Harvel Baker, W7ALH-W7BKE

The Atlantic Division Convention

'HE affair was a "humdinger." The incidental Τ sports accompanying the convention were at the New York State Fair, then in session. Visits to WFBL transmitter, aeroplane rides, casino and parchesi games (Hi!), whizzlewetting and yelticus. There was everything from crooning (by Pat Hook, W8CYG) to lecturing, by Turner, W8AYU. The variety was endless and each and every individual found what he or she desired. Not only did the fellows bring in their YL's and YF's, but we also had the Zandonini Sisters from Washington, D. C. Doc. Woodruff, our Director, with his unusual bag of "tricks"; Mr. Bliley and his Xtals; L. C. Waller, W2BRO, from R.C.A.; W8BAH, Tummonds, SCM of Ohio from Cleveland; M. K. Kunnins, the R. I., are just a few of the prominent folks who attended.

Putting this convention across was a hard job and that it was successful is due to Don Farrell. W8DSP, SCM for this section. As assistants, Joe Smith, W8AXC, the aviator; Chuch Noxon, W8QP, who handled the money and Jack Kendall, W8AED, as well as several others are to be commended for their coöperation.

- A. M. W., W8AOW



IN ALL LOW POWER CIRCUITS -

Crystal Oscillator — Electron-Coupled Oscillator — Any Self-Excited or Master Oscillator — Buffer — Doubler — Power Amplifier —

THE NEW GENERAL RADIO TYPE 677 COIL FORM IS ESPECIALLY SUITED

Low loss — specially treated moulded porcelain — six heavy ribs. Correct shape — $2!/_2$ inches in diameter — 3-inch winding space. Convenient — Ribs threaded for 20 turns of any wire to number 8 — by skipping notches any spacing desired may be obtained.

For Any Amateur Band — plate and grid or plate and antenna coils may be wound on one form.

Plug-In — With supporting spacers and plug-jack plates any combination of circuit may be secured — seven plugs and jacks supplied.

ow priced — 677-PU Coil Form	ch
Coil form complete with plug base	35


Postpaid if cash accompanies order. Order direct from General Radio Company, 30 State Street, Cambridge, Massachusetts, or from our Pacific Coast branch, 274 Brannan Street, San Francisco, Colliconia.



Lo



Say You Saw It in QST - It Identifies You and Helps QST



2 Accurate Indicators of Radio Fundamentals

CAPACITY and resistance are two of radio's fundamentals. In the Model 663 Volt-Ohmmeter and the Model 664 Capacity Meter, Weston now offers two modern Standardized Service Units which quickly and accurately measure these quantities.

Circuits may, and will change but these instruments will always be up-to-date because they measure fundamental quantities. Both instruments are built on rugged, enduring Bakelite panels. Each can be mounted in an individual case or with others of the Weston Standardized Service Units in a combination case.

The Model 663 provides for the measurement of all values of resistance as well as all values of DC current and voltage encountered in radio servicing. Similarly the Model 664 provides for the measurement of all capacity values, AC voltages and output readings ordinarily encountered. The coupon is for your convenience. Fill in and mail for complete information. Weston Electrical Instrument Corp., 602 Frelinghuysen Ave., Newark, N. J.

WESTON·JEWELL Radio Instruments

WESTON ELECTRICAL INSTRUMENT CORPORATION 602 Frelinghuysen Ave., Newark, N. J.

Please send me further information on Weston-Jewell Service Equipment.

Name......

Address

The Missouri-Midwest Division Convention

THE convention held in Jefferson City, Mo., on August 27th and 28th is a thing of the past, but there will remain memories for some time to come. The South Missouri Amateur Radio Association is to be congratulated for assuming the responsibility of again directing this affair. The Committee in charge through the Chairman, C. R. Cannady, saw to it that the delegates were properly received on arrival. Promptly in the afternoon a general forum of communication department affairs was started with discussions by Director Kerr, Frank Davis, President of the Association; Cannady Missouri SCM and Atkins the Route Manager.

Sunday morning was devoted to visiting points of interest, and Mr. Loeber, one of the R. 1. from the Chicago office gave examinations and several of the gang were made happy. The afternoon was devoted to technical talks: F. M. Davis, W5CR, Arkansas University spoke on Class "B" Modulation; G. L. Tevis, Engineer KMOX, High quality modulation for 'Phone Transmitters; Receivers, by W9FIS and "Filters," Prof. G. O. Ranes, Missouri School of Mines. Hannibal Radio Club demonstrated the operation and characteristics of 5-meters. The convention coming to a close with a good banquet at which Dr. C. L. Klenk, W9AAU-W9ZH of St. Louis opened the discussion for the 1933 Midwest Division Convention. With the presentation of prizes 1932 delegates are already planning for St. Louis, 1933.

Midwest Division Convention

WITH the Kaw Valley Radio Club as hosts, the annual Midwest Division Convention at Topeka, Kan., last September 10th, and 11th, established a new record for attendance with registration 65 percent higher than for the Division's previous big show. Approximately a third of the gang on hand took the operator's examinations given by W. F. McDonnell, Assistant Inspector, to the tune of one Amateur Extra First, 57 Amateur First, 6 Amateur Unlimited Radiotelephone and 4 Commercial.

Director Kerr presided over the opening session, introducing Jim Lamb, A.R.R.L. headquarters representative, who sketched the amateur aspects of the Madrid Convention. At the technical sessions talks were given by Prof. J. D. Stranathan of Kansas University, K. W. Pyle of KFBI and J. J. Lamb. A paper by R. S. Kruse was delivered by proxy. Lieut. Col. W. F. McFarland and Lieut. W. A. Beasley described the National Guard radio activities during the summer encampment. Seventy-two initiates into the Royal Order of the Wouffhong enlivened the midnight conclave, cutting down the sleeping time of many who had accommodations at the Armory, provided through the courtesy of the Adjutant General of Kansas.

The grande finale was the mid-day banquet on Sunday, with the presentation of the Kansas Wouffhong to O. J. Spetter as the high spot.

QST 紙上ニテ御覧ニナリシ事ヲ仰セラレタシー然時ハ讀者ヲ證明シQSTヲ補助致シ優

Written FOR BEGINNERS ONLY

... "How to Become a Radio Amateur"

C It must be good! **C** It is the textbook of new amateurs everywhere. **C** It has interested thousands in amateur radio. **C** Its 32 pages outline the entire field of amateur radio, clearly, concisely, thoroughly. **C** It, unaided, will enable the rawest beginner to pass the license examination. **C** It makes learning the code easy. **C** It tells how to build a simple station, with clear illustrations and easily followed building instructions. **C** It's an inexpensive introduction to amateur radio and preliminary to the Handbook. **C** Give it to that friend who wants to be an amateur.

25c postpaid—no stamps, please

AMERICAN RADIO RELAY LEAGUE

WEST HARTFORD

CONNECTICUT, U. S. A.






The outstanding 8-tube A.C. superheterodyne that satisfies professional operators. Bandspread tuning at all frequencies. Intermediate oscillator for C.W. reception — helps locate phone and broadcast signals. Vernier tuning; smooth sensitivity control; tone control. Phone jack on panel; speaker connection at rear. Fully shielded; metal chassis; Isolantite coil forms, sockets and condenser insulation. A wealth of other features make this the most desirable receiver for YOU. Get CHI-RAD PRICES.

HAMS – SHORT WAVE ENTHUSIASTS Get this CATALOG!

Lowest confidential prices on high-grade short wave supplies, replacement parts, electric clocks, and radio equipment of every nature. The "old-timers" all know and depend on CHI-RAD for values — Send for this big, complete book and know why CHICAGO RADIO APPARATUS CO. 415 S. Dearborn St., Dept. Q. Chicago, III.



Straightening Out the Socket Connections

(Continued from page 30)

A distinction is made here between a "filament" and a "heater," the former being used for tubes having directly-heated cathodes and the latter for tubes with indirectly-heated cathodes. The "G1-G2-G3" refers to multi-grid tubes in which the grids are connected in various ways for different services. G1 is the inner grid (next the cathode), G2 is the outer grid in a two-grid tube or the middle grid in a three-grid tube, and G3 is the outer grid of a three-grid tube (the grid next to the plate). Some types contain two separate tubes in one envelope, and in those cases the elements forming a single tube are labelled with the same subscript number; for example, in the 79 G_1 and P_1 are the control grid and plate of one triode, while G2 and P2 are the corresponding elements of the other triode.

One point of interest — and incidentally one which simplifies the thing slightly — is that pins 3 and 4 are invariably filament or heater pins on all tubes, whatever the number of pins. The same is true of pin No. 2, which always carries a plate, and the cap on the tube, which is always a control grid. This last is true only of receiving tubes, however, since the caps on the 865 and 866 are plate terminals.

-G. G.

A Power Type E. C. Unit

(Continued from page 13)

type finally used the primary and secondary windings were on opposite legs, thus reducing the electrostatic coupling between windings to a small value. It was not necessary to use radiofrequency chokes or by-pass condensers in order to prevent the r.f. from feeding back into the line when using the core-type filament transformer, although such chokes might be necessary with some transformers.



W3CRL took an involuntary vacation from ham radio not long ago. His OM hid the transmitting tubes after CRL brought home some bum reports from school!

And then there's that 8-milhenry r.f. choke, with a distributed capacity of 3 μ fd. and a current-carrying capacity of 125 amps. At least that's what the catalog said about it!

I.A.R.U. News

(Continued from page 54)

The revival of this needed amateur organ should enhance amateur activity in the Far East.

Here is one for the book! F. Werner, OK1WF, reports working a station signing XXSJSUKQ,

QST אמר שכעתו, QST ראית הדבר - בזה יכירוך ותעור

86



CentralabQuality costs so little ?

USE

Centralab resistors in your replacement jobs...they cost so little more that they put to shame the usual "bargain type" products.

Centralab products are baptized in fire at 2700 degrees to insure permanent, perfect performance. Play safe use only CENTRALAB Resistors.

10 Fixed Resistors—in carton (choice of \$1.25 values)—list at \$2.50 your price—SPECIAL

Centralab

CENTRAL RADIO LABORATORIES MILWAUKEE, WIS.






By using this wonderful Dubilier No. 9 Moulded Mica Transmitting Condenser. Used extensively by G. E., Westinghouse and Government.

by G. E., Westinghouse and Government. I The only moulded mica condenser with radio-frequency ratings, especially suitable for ham bands. I Blocks high voltage with efficiency much superior to paper condensers. Ideal for plate blocking, by-pass filaments, by-pass meters and grid condensers. In the new low-loss Bakelite it is especially desirable for ultra high frequencies. 2500 to 5000 volt ratings; .00005 to .03 mfd.

Write for new 1933 Catalog covering entire line of mica, paper, electrolytic and other condensers for every radio purpose.



A NEW IDEA in Volume Controls

Plain and switch covers instantly interchangeable. Just snap one out and the other in.



INTERCHANGEABLE end covers enable you to install a compact power-switch unit, if desired, without disturbing the volume control connections — nothing to do but hook up the power line. A great convenience and time-saver. Economical, too.

Another trouble-saving feature is the long ALUMINUM shafts, which may easily be cut to any required length.

ELECTRAD makes the most complete line of replacement resistors and volume controls now available. The great 1933 Resistor Hand Book, ready March 1st. Write for details.

Write Dept. Q-3 for Complete, New Catalog

ELECTRAD

Do you have to travel to take the License Examination?

Don't take any chances on flunking out! Prepare yourself — get a copy of the new reprint of QST's popular articles, "Passing the Government Examination for Amateur Operator's License." Typical questions, and their answers — covering every point in the amateur first class examination — are given in full.


Originally these articles appeared in the January and February, 1930 issues; so popular were they that the entire back copy supply of these issues was exhausted within a year. Rewritten, they were again published in October and November, 1931, and reprints prepared for distribution. This supply has again been exhausted, and now —

Revised in terms of latest amateur practice, with complete information on the new amateur regulations, a new reprint of the "Passing" articles is ready for distribution. In convenient, economical pamphlet form, you can find the answer to every exam question in it. 20c per copy postpaid. No stamps, please.

The American Radio Relay League West Hartford, Conn.



QRA unknown. There's been some puzzlement in the past as to how users of "bootleg" calls happened upon the combinations they do, but we'd say that this one was more probably the product of American bathtub gin than any boot-



PAUL DE NECK, ON4UU, PRESIDENT OF THE RESEAU BELGE ABOARD ON4FT'S YACHT "TENACE"

legged stuff. Sort of a "pink elephants on the ceiling" version of amateur radio.

Unlicensed amateur transmitting stations have been a source of trouble to the legitimately licensed amateurs in South Australia for some time, but the crisis came recently when Radio Inspectors Harrington and Beare located three unlicensed stations in as many suburbs of Adelaide, with the result that the three "bootlegging" hams came before the court and were fined. According to Eric W. Trebilcock, one of the stations, illegally signing VK5XI, was heard in the United States. The other stations used the calls VK5ZL and VK5MC.

Just as a bit of forewarning: The A.R.R.L. Communications Department has under consideration at the present time the idea of holding a sort of general national field day at the same time the R.S.G.B. is holding its national field day — June 10th and 11th (see this department of January QST). Amateurs in all other countries are invited to arrange similar tests, combining to form an international field day with portable stations in all countries working portable stations in others.

The following amateurs were issued WAC certificates during the year 1932:

A. T. Boshier, ZT6J; Basil R. Adair, ZL2GD; George De La Matyr, W5BRR; A. W. Martin, Jr., W6UC; J. D. Watson, VK3NQ; W. H. D. Nightingale, G5NI; Dr. E. B. Gerlach, W8CMG; James A. Philpot, G5PL; Ed. Hayes, W6SA; Fumio Horiguchi, J5CC; Eduard Jagër, U0WN; Kurt Caspar, YL2RA; Esteban Munoz, EAR136; Erwin Heitler, UO1ER; John W. Conn, W3FQ; K. Svensson, SM4ZF.

Allan Avery, W8BCK; E. F. George, CE3DE; S. U. Grimmett, VK2ZW; A. L. Munzig, W6BY;

Diga que o viu no QST — Assim se identifica e ajuda o QST

88

save yourself 50c a year (newsstand copies cost \$3)
get your copy of QST first
be sure of getting your copy (newsstands often sold out)
be eligible for cippointment or election to A.R.R.L. offices
be eligible to sign petitions for your Director, your representative on the A.R.R.L. Board
be eligible to vote for Director and Section Comm. Manager (only A.R.R.L. members receive ballots)
lend the strength of your support to the organization which represents YOU at Madrid, at Washington — at all important radio conferences

have YOUR part in the A.R.R.L., which has at heart the welfare of all amateurs

Use the application blank on page 94 of this issue.

A T T E N T I O N SUPREME, JEWELL, WESTON OWNERS!

Here's what you've been waiting for! a chance to have the meters of your old tester remanufactured into an up-to-date \$90.00 analyzer at less than half the price! — in fact, only \$39.50, for that's the sensational price of the new Supreme Model 401 Radio Analyzer — unexcelled for complete point-to-point resistance, voltage, and current analyses of all radio circuits, including those designed for the new large and small 7-pin tube bases.

GET THE "SUPREME" PLAN

Write for Folder Number 401

SUPREME INSTRUMENTS CORP.

Greenwood

Dept. Q-1

Miss.

NEW SUPER-HET NATIONAL

Get the dope, fellows. A wow! And a bargain! Designed for amateur needs. IF IT'S NATIONAL WE HAVE IT

HATRY & YOUNG 203 ANN ST., HARTFORD



In 3 to 7 months we train you to secure government license. Course consists of Wireless Code, Radiophone, Microphone-Studio Technique, Television, Service, Police, and Aeronautical Radio. We are authorized to teach RCA Institutes, Inc., texts. Return coupon for details.

Name Street or Box..... City and State.....

PORT ARTHUR COLLEGE PORT ARTHUR, TEXAS

Say You Saw It in QST - It Identifies You and Helps QST



For accurate, steady, and reliable transmitter frequency, use BLILEY crystals. BLILEY x-cut crystals are scientifically manufactured, rigidly tested, and precisely calibrated against U. S. Bureau of Standards transmissions. Crystals quickly supplied by your dealer within 0.1% of any frequency ordered in 40, 80, or 160 meter bands — \$3.50



New plug-in moisture-proof holders. Compact. Efficient. Illustrated at left. Price **\$1.50**.

175, 465, or 525 Kc. quartz filter (mounted)— **\$6.50.** 100 Kc. Std. Freq. quartz oscillator **\$12**

If your dealer cannot supply you, order direct and include his name

BLILEY PIEZO-ELECTRIC COMPANY Masonic Temple Building, Erie, Pa.



UNIVERSAL Protected Diaphragm Type

1933 MODEL "BB"

Damage proof diaphragm protection is now added to the superdependability of Model BB performance. Brand new ahead-of-the-times design. Double-weight, in-built ruggedness. The new 1933 Model BB offers a new conception of what microphone values can be. No advance in prices. Model BB still sells at \$25.00 list.

UNIVERSAL MICROPHONE CO., Ltd. 424 Warren Lane Inglewood, Calif., U. S. A

BACK COPIES OST WITH INDEXES THE LIST given below shows many exceptions, and as time goes on each yearly list becomes more incomplete. Need we stress their value as reference material? HERE THEY ARE 1923 — Only May and November issues.....\$.50 1924 — Only November and Decem-1928 copies (except January, Febru-1929 copies (except February, March, April and May).....**2.00** Complete Set of Copies as Listed \$12.00 SINGLE COPIES 25c EACH

ALL PRICES INCLUDE POSTAGE

New binders to keep these files in order are \$1.50 each, postpaid. Each binder holds 12 issues of QST and index, and does not mutilate the copies.

AMERICAN RADIO RELAY LEAGUE West Hartford Connecticut

 PARNELS
 BAKELITE RUBBER ALUMINUM

 All Sizes Cut to Order BAKELITE TUBING & RODS

 All Sizes Cut to Order BAKELITE TUBING & RODS

 All Sizes Cut to Order BAKELITE TUBING & RODS

 All Sizes Cut to Order BAKELITE TUBING & RODS

 Difference

 All Sizes Cut to Order BAKELITE TUBING & RODS

 Difference

 All Sizes Cut to Order BAKELITE TUBING & RODS

 Difference

 Sizes States Coorder

 Special sizes to order

 Special sizes to order

 Special sizes to order

 Compliance Interaction by the of -- price to 30c

 Mail orders filed same day.

 Complians in Cooplians i

S. Kleinhaus, ON4WC; Charles Vigouroux, F8PM; Vincent L. Rosso, W5KC; Oliver Lewis, W6ACL; Manuel S. del Rosario, KA1ZC; Istvan Zombori, HAF2D; Lloyd V. Broderson, W6CLV; Antonio Victorero, EAR169; Pierre Vermont, F8TQ; Maurice Thomassin, F8DT; O. G. Chapman, VK2OC; J. G. Koerts, PA0JL; Texas A. & M. Radio Club, W5AQY; Karl A. Duerk, W8ZY; Yasue Suzuki, J1EP; George Dryden, W6DQV; Valentin Herrero, EAR74; Denis A. Richardson, ZS1B; H. M. Akkerman, PA0WR; Samuel A. Rubenstein, W2BOK; E. W. Osborn, ZT1H; J. B. Elliott, ZL3CC; J. C. Callander, ZL4BT; J. G. Tinney, ZL2BG; H. Tilse, VK4WO; H. L. Graham, AC9GH; P. D. Walters, G5CV; Edmundo Mairlot, EAR185; Eric Ireland, ZS1C; H. Haffmans, D4UAO; W. R. Rowland, W7ED; Frank Lyman, W1DMO-ex1KC.

G. A. Wright, G2YD; D. Wilkinson, ZL2AB; R. T. Stanton, ZL3AZ; G. W. Luxon, VK5RX; A. E. Livesey, G6LI; Louis Falconi, W5ZA; Wlodzimierz Lewicki, SP3GR; Zenon Lenko, SP3LZ; R. Dumonceau, ON4SD; Werner Hess, D4RHR; Sowichirow Miyai, J3DE; M. Leclercq, ON4RX; Jaime Ramon Ovin, EAR121; H. H. Bridgeman, ZT1Z; Rene Benz, HB9U; A. Capitaine, ON4KB; Chesley B. Pickle, Jr., K6DVZ; W. A. Clark, G5FZ; George E. Bidwell, W9FIS; Julius Feher, HAF1G; Baron Alexander Neu, HAF7A; Jules Gabriel, ON4OR; R. L. Varney, G5RV; J. Hunter, G2ZQ; Lt. Jorge Ramos Pareira, CR9CN; W. M. Hall, ZL2BH; Charles Morgan, W9GCG; Jean Lemaire, F8GX; Pierre Bonichon, F8BS; Julian Yebenes Munoz, EAR228; George Bolm, LU3DH.

J. Smit, PA0SY; Horace G. Gray, OB2SK; Capt. G. C. Wilmot, ZD2A; Austine Marshall, VK3YL; Grote Reber, W9GFZ; L. W. Parry, G6PY; L. E. Benjamin, W4AJX; Raymond Oliver Umbraco, W6EYC; Louis F. Leuck, W9ANZ; Antonio Carvailhais, CT1GU; J. W. Collett, W6ERM; Walter Boyer, W8CTE; J. C. Runge, G2RJ; R. P. Jordaan, ZT2D; S. A. R. Malmberg, SM7RV; T. V. Magnusson, SM7YG; Harold Chorley, G5YH; G. O. Marsh, G2GM; A. N. Dekker, PA0DA; Russell Sakkers, W8DED; L. P. Abarta, W6BIF; Manuel Rodriguez, Cano, EAR224; J. A. den Duytsen, PK4JD; Malcolm Bruce, W1BO; Anatol Poruznik, OK1AP; A. J. Sivigny, W1UH; Henry J. Bannon, W8EX-W8BUK.

Herbert A. Bartlett, G5QA; R. Mons, F8WK; F. L. Johnson, W6CNX; R. E. Morley, W8DYK; Byron Goodman, W6CAL; Dartmouth Radio Association, W1ET; Werner Slawyk, D4VXW; A. J. Perkins, G6KP; George M. Linzer, W2ALK; Dalton Atherton, W6CTP; H. Y. Sasaki, W6CXW; W. H. Tittley, ZT5V; Earle B. Janes, W1FM; Col. J. Skala, OK2VA ('Phone); R. W. Carr, Jr., W5UX; E. J. Hoetzel, W6DZZ; R. L. Lartigue, CX1AF; Ivan H. Basson, W9DZX; N. L. Norkovic, UN7PP; Fernard Joyaux, F8SH; E. Don Hudson, W6FAL; A. S. Williamson, G2XH; A. E. Wood, G5AW; Adolf Ehni, D4BBQ; Santos Yebenes, EAR233; C. J. Nolf, ON4NC; Howard M. Voss, W6DE.

Erkentenis van het in QST gezien te hebben identifieert U en ondersteunt QST

HAM-ADS

(1) Advertising shall pertain to radio and shall be of nature of interest to radio amateurs or experimenters in the pursuit of the art.
 (2) No display of any character will be accepted, nor can any special typographical arrangement, such as all or part capital letters be used which would tend to make one advertisement stand out from the others.
 (3) The Ham-Ad rate is 15c per word, except as noted in any character your of the advertisement stand out from the others.
 (4) Remittance in full must accompany copy. No cash or contract discount or agency commission will be allowed.
 (5) Closing date for Ham-Ads is the 25th of the second month preceding publication date.
 (6) A special rate of 7c per word will apply to advertising which, in our judgment, is obviously non-commercial in any angular data signed by a member of the Advertise of a per word will apply to advertising or sporarius offered for exchange or advertising for sporarius offered for exchange or advertising or sporarius offered for exchange or advertising nultivity for profit, even if by an individual, is commercial and takes the 7c are. Provisions of paragraph (1), (2), (4) and (5) apply to all advertising in this column regardless of which rate may apply.

PLATE power for your set, the very heart of its performance, for quietness, DX ability, lifelong permanence, absolute de-pendability, lowest ultimate cost, no other plate source even approaches the achievement of an Edison steel alkaline storage B battery. Built painstakingly, every joint pure nickel, upset electrically welded. Genuine Edison Electrolyte. Our list de-scribes complete batteries, construction parts, enameled aerial wire, silicon steel. Available immediately, filament and plate power units. Rectifier Engineering Service, 4837 Rockwood Road, Cleveland, Ohio. Road, Cleveland, Ohio.

OVER six pounds radio data, circuits, bulletins, 50¢ post-paid. Beyond Rockies, 75¢. Kladag, Kent, Ohio.

CRYSTALS: 80 or 160 meter band. Inch square, \$2.50. Blanks: Oscillating 75¢. Reference side finished, \$1.50. Rough cut, \$1.75. Satisfaction guaranteed. White Radio Lab., Peru, Ill.

MICROPHONE and meter repairs. Low prices. Quick Service. Sound Engineering Corp., 416 N. Leavitt St., Chicago.

QUARTZ — Direct Importers from Brazil of best quality pure Quartz suitable for making piezoelectric Crystals. Diamond Drill Carbon Co., 719 World Building, New York. CRYSTALS. Now Hipower oscillators. For that New super -CRYSTALS. Now Hipower oscillators. For that New super-IF filter 525 or 460 Kc. broadcast size. Complete with plug-in air-gap holder with mountings \$4.75, 1700 and 3500 Kc. bands I'' square \$1.35. Found less strain more power \$1.60, 7000 Kc. Band \$4.50. All crystals ground to 1% or better of your speci-fied frequency. I'' blanks 65ć. Plug-in dust-proof holder with mountings \$1.00. Hipower Crystal Co., 3607 N. Luna Ave., (biccore UI Chicago, Ill.

SENSATIONAL microphone value - Universal Model "Y" - Experimenters' single-button, watch model type, 200 ohms. Pure gold spot center diaphragm. Only \$2.00, including valuable 1933 general catalog with diagrams. Universal Mic-rophone Co., Ltd., Inglewood, California.

TRANSFORMERS, reactors made to order. Accurate, de-pendable. Prompt shipments. Write for quotations. Baker Engineering Laboratories, Fort Wayne, Indiana.

VOLOVOX Dynamic Microphone. A new standard of mic-rophone value. \$7.75 postpaid in U. S. Baker Engineering Laboratories, Fort Wayne, Indiana.

TUBES repaired, 852s, \$9; 204As, \$20. Up to 2 kw. Write for prices, Trades accepted. Thorium Tungsten and high vacuums. Perfect jobs. W2AWZ, Irvington, N. Y.

PHONE MEN — High class, two stage, homb type con-denser microphone, assembled \$27.75, in kit form \$18.75 complete. Send 3¢ stamp for descriptive bulletin. Sound Recording Studios, 147 Cooper Avenue, Peoria, Illinois.

14. MMEDIATE shipment on trial: Comet Pros. \$79.38; SW3s, \$20.87; Thermionic 866s, \$1.95. Distributor for National, Hammarlund, REL, Thordarson, Cardwell, Weston-Jewell, others. Teleplexes, Omnigraphs, rented \$1. week. All types transmitting tubes. Buy, sell, trade used apparatus too. List free. Inquiries welcomed. Henry's Radio Shop, Buttler, Mo.

COMET pro, metal cabinet and coils, \$65. Like new. C. Arnold, 636 Lotus Ave., Oradell, N. J.

CALLBOOKS - new March issue Radio Amateur Call Book with latest ham calls, Px, Tx and Wx skeds, high fre-quency commercials, fones, is yours for \$1.00. Issued Quar-terly. Annual Subscription \$3.25. W9FO - 610 S. Dearborn, Chicago.

FINISHED crystal blanks, X or Y cut, one inch square or larger, Suitable for finishing in any amateur band. Guaranteed free from twinning, \$1,50 postpaid. Prices on finished crystals upon request. Bellefonte Radio Eng. Lab., Bellefonte, Pa.

QSLs, W1DNF, Taunton, Mass.

TRADE or sell—Teleplex, tapes, oscillator \$15. 50 watt transmitter, tubes, meters, complete, \$35. Silver Marshall a.c. screen grid s.w. receiver, \$14.50. New RCA 210s, \$22. Sylvanias, \$1.25. Want service analyser, test equipment, 2 button mike, cathode ray tube. Smith, 2319 M Street, Umaba Nab Omaha, Neb.

SELL - trade, 211Es, 203As, 261As, 276s and others. W9ER, Timken, Kan.

.001 Duraluminum 32 square inches, 25¢. W9ER, Timken, Kans. FOR sale - W. E. dynamic microphone. W9ER, Timken, Kansas.

BUY, sell, trade. Anything. W9ER, Timken, Kans.

SELLING three excellent all a.c. four tube receivers. Lab-oratory built on cadmium plated chassis. Complete \$27.50 each. Also two xtai 3 stage transmitters \$20. each. Jordan, W8DL, Milford, Ohio.

Three Dubilier type 661B 10,000 volt .00025 mice con-densers \$4 each. One Dubilier type 664, 10,000 volt .02, \$6. Surplus tubes, transformers and meters for sale. W8DGV, Chas. Drescher, 1145 Erieview Rd., Cleveland Heights, Ohio. BEAUTIFUL cast aluminum transmitter chassis for sectional construction. Also cast aluminum boxes. New reduced prices. See page 83 October QST. T. F. Cushing, 345 Worthington St., Springfield, Mass.

SUPERHET, Lincoln d.c. SW32 10 tube, 15 to 550 meters. Excellent condition, \$50. W6BWQ.

OSLs, SWLs, log forms, message blanks, delivery cards, stationery. Write WIDBM, North Falmouth, Mass.

QSL cards, message blanks, stationery, snappy service. Samples free. Write today. W1BEF, 16 Stockbridge Ave., Lowell, Mass.

QSL cards with personality. No cheap trash. Reasonable prices. Free samples. W8DED, Holland, Mich. OSL Service.

COMPLETE a.c. S tube shortwave receiver with band spread on 20, 40, 80 and 160. Humless power supply. Only \$20. W4UT.

FREQMETER-monitor custom built, \$20. George Pickels, Urbana, Ill.

WANTED: leading amateurs to distribute popular brand of crystals. Monitor Crystals 2802 W. Ave., 33, Los Angeles. ONE Pilot superwasp d.c. New two volt tubes, \$14. Pilot superwasp a.c. complete power pack and tubes, \$15. Want 203A tubes. W4PW, Guilford College, N. C.

RELAY racks — make your station look like \$1,000,000.00. Panels, shield cans, hi-pwr xtals, monel-metal holders. Rectifier Engineering Service. See other hamad.

QSLs. Get our samples and prices before ordering. Maleco, 1512 Eastern Parkway, Brooklyn, N. Y.

SELL complete station ready to operate. Rack and panel class B phone and cw transmitter. National ACSW3 and power supply. Details from W. A. Brecht, Pine Crest Manor, Southern Pines, N. C.

CRYSTALS --- guaranteed oscillators, \$1.25. Large cut. Near desired frequency, 80, 160 meters. Write W9GKH, Milledgeville, Ill.

US Navy ball bearing dynamotors. Ideal high voltage supply operating from storage batteries. General Electric 24/1500 volt 360 watt \$37.50; 24/750 volt 150 watt \$25. On 12 volts output 375. Westinghouse 27½/350 80 mills \$10. Mounted twins \$15; 500 cycle 500 watts (generator) \$7.50. List. Henry Kienzle, 501 East 84th Street, New York.

204A tube in perfect condition. First \$25. takes it. W1DZU, S. Portland, Maine.

WANTED — small lathe. Will trade transmitting or re-ceiving apparatus. Ernest Ruland, Natick, Mass.

WANTED - National a.c. SW3 or 5 complete with power pack, band spread coils. Must be in good condition. Homer J. Owen, Blythe, Calif.

1000W transformers, 1100-2200-4400 volts each side center tap. Mounted on marble. \$13.50. Guaranteed. F. G. Dawson, 5740 Woodrow Ave., Detroit, Mich.

VE3JC selling a.c. receiver, parts, Chambers, 189 Earl St., Kingston, Ont.

QSLs, 100 one color 50¢, two colors, 80¢. Samples, 2143 Indiana Ave., Columbus, Ohio.

FINEST QSLs! 75¢ up. Postpaid. W6FZQ, Box 1804, Phoenix, Arizona.

WANT superhet all-wave Silver, Scott DeLuxe, preferred. What have you? Give description, price. Glenn Watt, Chanute, Kans.

QSL Service.

SELL — two new 503As, in original cartons; two REL sockets; one M & H 500 watt 1000-1500 volt plate trans-former; one M & H 10 volt filament transformer; both center-tapped, mounted and perfect. First \$35. takes 'em all. W3CKT.

APRIL 1st up go "R/9" rates, Subscribe now, Real tech-nical articles, policies, politics, \$1.00, Sample, 15¢ (Canada, \$1.75, 20¢). Box 666, Hollywood.

DISTINCTIVE QSL's in modern trend; cost more — worth more. Samples for stamp or see February "R/9". Box 666, Hollywood.

"SWELL" said subscribers of February "R/9".

QSLs. Designed by QST's cartoonist. Samples "Gil" Car-toon Service, West Hartford, Conn.

 GUARANTEED crystals, near specified frequency, \$1.35;
 holders, \$1.10. Ed Hlavaty, Box 407, W. Lafayette, Ind.
 TRANSFORMERS. 750-0-750, 100ma, 2-7½ V, \$2.50; 1200-1000-750, 200ma each side, \$5.00; 7½ V, 2½ A, 50¢; 7½ V, 5A, 75ć; 2½ V, 10A, \$1.50; RCA licensed UX210's, UX250's, UX281's, \$1.20. Satisfaction guaranteed. Postage extra. Spear Waterrills, Okio Company, Waterville, Ohio.

QSLs, two color, 150 - \$1; 100 - 75¢. Samples. W9GOF, Mishawaka, Ind.

CRYSTALS: X cut, 1" or 1 1/16" sq. Accurately and neatly finished, \$2. Holders \$1.25. Oscillating blanks with compound, \$1. Money-back guarantee, W8DLM, Rochester, Mich. QSLs, 70¢, W8DLA.

TRADE — 250 watt crystal transmitter or power supply, 1 kw, for movie camera — Bell Howell, Victor. W9AXH, 4130 N. Meridian, Indianapolis, Ind.

PHOTO-stamps for QSLs, \$1.25 hundred. Samples. Rawlins, 4628 Chester Ave., Philadelphia, Penna.

TRANSMITTING and receiving equipment manufactured to order, Holmes C. Miller, Radio Engineer, Box 105, Palo Alto, California.

BUY or sell radio equipment. Wanted model 52 rifle and scope. Lowell Ecker, Sedan, Kans.

SELL – complete equipment of W8MS, 250-W PP crystal control CW or phone transmitter, receivers, filtered-power supply, all in self-contained cabinet, also many extras. 378 S. Chalmers Ave., Detroit, Mich.

Channets Vice, Detter, Mich.
 TRANSFORMERS - 450 watt 1500-2000-3000 c.t. \$10.
 225 watt 1100-1500-2000 c.t. \$6.50, 700 watt 2000-3000-4000-5000 c.t. \$14.
 Filament, polyphase, 25 cycle transformers, Frank Greben, W9CES, Accurate Radio Service, 2920
 W. 22nd St., (Phone Crawford 2050), Chicago, III.

237-238 shielded receiver, nickeled base, Vibroplex, con-densers, meters. Write for information. W9BUA, Carthage, ΪΠ.

HAM band receivers. AC models use 56, 58, 59. DC models HAM band receivers. AC models use 30, 55, 55, 10 models use 30, 33, 34. Full vision bandspread tuning, beautiful crackle finish cabinets. Three tube AC\$15,10. Four tube\$17,95. Three tube DC \$14,00. Four tube \$16,95. 211-E's, \$2,99 ex-cellent oscillators, modulators, amplifiers. Edbern Radio, 1340 Merriam Ave. NYC.

AMATEUR receivers, AC — using 56-58-59 tubes — Two tubes — \$11.50. Three tubes \$14.75. Four tubes — \$17.55. Power supply for above \$8.46. Battery models use 30, 33, 34 tubes. 2 tube, \$10.85, 3 tube \$13.50, 4 tube \$16.75. Self-powered AC frequency meters calibrated, guaranteed, com-plete \$21.35. Free bargain sheet on request. Beam Supply Co. 547 E 180 St. NVC 547 E 180 St. NYC.

547 E 180 St. NYC. ELECTRON Coupled-AC Monitor Frequency Meter, com-plete, tubes, calibrated, \$16.95. Receivers newest three tube sets. \$12.75. QST TRF Autodyne Receiver 56 or 59 pentode output, \$19.95. Latest "Dow" Electron detector circuits, (20, 40, 80) meter band spread coils in above (AC-DC) re-ceivers. Regular monitor complete, \$7.75. Beginners crystal transmitter completely built, \$20.00. With parallel 46 ampli-fier, \$27.75. Five meter receiver, \$12.25. Transmitter, \$7.00. Write for catalogue. We build to order. Precision Radio Laboratories, Dept. 7C: 307 West 79 Street. NYC, Su7-9759. TRANSFORMER, chokes, built or rewound. New low prices. New 4000 volt c.t. 800 watts, \$11. Boston Transformer Co., 886 Main St., Cambridge, Mass.

NAVY standard receivers, SE1420, SE1220, SE143, over-hauled and guaranteed. Mariners Radio Service, 58 W. 25th, New York.

MICROMETER condenser \$12.75. Calibrated a.c. micrometer freqmeter, \$36. W8ALK.

TUNED RF chokes, 500 milliampere, completely shielded. Cover 20, 40 and 80 meter bands, \$2. Fifty watt sockets, \$1. 212-D sockets, \$2. Zepp feeder spreaders, \$1. dozen. All above postpaid and guaranteed. Quality transmitters for sale and built to order. Reasonable prices. Cino Radio Shop, 1115 Murray Rd., Cincinnati, Ohio.

RELAY racks. All sizes. Low prices. Write Harvey Robey, East Lansing, Mich.

Latsing, Mich.
203As, brand new, late model, Westinghouse or GE \$12, Class
B transformers, pair 210, \$7; for 203As, \$10, Counterbalanced Cardwell 166Bs, \$22,50, 10,000V heavy duty 8068,
30. New RCA UX250s, \$1.75, WE387 mikes, \$15, Weston 301 milliammeters (some new, all new condition, most all ranges) \$3.75, 204As, \$20, 212Ds, \$20, New RCA 860s, \$20, List. E. Ewing, Jr., 1057 Pratt Blvd., Chicago.

NEW receiving tubes, meters and other parts accepted for quality crystals and holders. Get your SW-3 or radio parts from W9DOQ, Route 1, Duluth, Minn.

BRAND new converters, 32V. to 110V. filtered, \$22.50. Two ampere 2500V. double commutator generator and filament generator coupled to 3-phase motor \$500. Esco 150 Ampere filament motogenerator, 3-phase drive, \$75. Other bargains in motors and generators. Queen City Electric, 1734 Grand Avenue. Chicago.

TRANSFORMERS — 46s class B, \$4.50 pair. 203As class B, \$9.95 pair. Plate, filament and audio transformers and chokes. Write for circular. Earl Anderson, WSUD, Douglas, Mich.

TRANSFORMERS — push-pull 210s with 600 volt power supply. Completely self-contained rack and panel job \$22. Ernest Ruland, Natick, Mass.

Ernest Ruland, Natick, Mass. CRYSTALS: Smith-precision power, new \$2. postpaid. Over 1400 sold. Frequency 0.05%. Unconditionally guaran-teed. W6BCX, Santa Maria. CRYSTALS: Free plugin, dustproof holder with every amateur band crystal purchased this month. \$2.25 value. Power crystals: X cut, 1" square carefully ground to within 0.1% of your specified frequency. Guaranteed excellent os-cillators. The best buy on the market. 1750 and 3500 kc. bands — \$4.50. Special 7000 kc. band (within 15 kc. of your frequency) — \$5.50. Calibration 0.05%. Plugin holders — \$2.25. Ovens and commercial crystals. Quotations on request. Precision Plezo Service, 427 Asia St., Baton Rouge, La.

GUARANTEED: Rectobulbs at \$5: 211E-D at \$5. Crystals 3505-3545-3640 and others at \$4. 7010-7190 at \$6. Few power transformers. Practically new RCA 852s, \$14. W9ANY, 3327 College Ave., Kansas City, Mo.

OSL Service.

CRYSTALS: commercial — amateur — experimental. Quota-tions on specifications. K & H Labs., 3327 College Ave., Kansas City, Mo.

SELL RCA course, 71 lessons. Best offer. W9AHX.

CRYSTALS: Your approximate frequency, 80 or 160 meters, STALD: JOIR approximate requency, 80 or 160 meters, \$1.35 prepaid. Guaranteed excellent oscillators. 1" blanks selected highest-grade Brazilian quark, 65ć. Irregular shapes 25¢. Standard dust-proof plug-in holders, 75¢. Fisher Lab., 1200 E. Nevada, El Paso, Tex.

FREQUENCY meters, special introductory offer, satisfaction guaranteed, for 3500-7000-1400 kc. bands complete with calibration chart postpaid \$5. Additional frequencies \$1. each with chart. All types frequency and wave meters cali-brated 75¢ per band. Andrews Radio Lab., 3520 Wisconsin St., Oakland, Calif.

QSLs? QSLs? Write W2AEY for the best!

CLASS B for 46s, 3 stages. Parts complete with tubes, power \$15. SW receiver, shielded, 232, 233, \$7. No c.o.d. S. Magid, 275 Corbin Place, Brooklyn, N. Y.

CRYSTALS: 80 or 160 meter band, inch square, powerful oscillators. Your specified frequency \$2. 40 meter \$4. Im-mediate delivery, satisfaction guaranteed. W2BVF, 188-03 Jamaica Ave., L. I.

WANTED - 1 or 2 kw spark transformer, condenser and rotary gap. Sell Grebe CR9 150-3000 meter receiver. WIATJ, Claremont, N. H.

CRVSTALS ground from finest Brazilian quartz. Absolute satisfaction guaranteed or your money refunded. 160 and 80 meter bands X or Y cut \$3.00, 40 meters \$5.50. 1" square. Ground to your approximate frequency. Calibration ac-curacy 0.1%. Sent C.O.D. R.C.A. Radio Lab., 113 Riegel St., Dayton, Ohio.

QSLs -- samples -- QSL Service, 2220 Linden Ave., Baltimore, Maryland.

CODE machines, tapes and complete instruction for beginners or advanced students — both codes — for sale or rent, very reasonable. Rental may apply on purchase of new equipment. Special offer to Amateurs, Extra tapes for all machines. Instructograph, Dept. Q. 912 Lakeside Place, Chicago.

CRYSTALS — Brazilian quartz. See last month's two hamads, for prices, etc. William Threm, W8FN now located at 4021 Davis Ave., Cheviot, Ohio.

\$750 commercial transmitter 6 stage CC, a 1933 advance design — trade for used 1931 auto-motor boat. Cash. Adapted CW fone, any band. Will send complete every angle fotos. Write W. Ryder, Jr., Hibbing, Minn.

FINEST QSLs. T. Vachovetz, Elmsford, N. Y.

NEW Vibroplexes, \$12. Rebuilts, \$6. to \$10. Guaranteed. Lydeard, 28 Circuit, Roxbury, Mass.

QSLs, W6DOU, 1562 "B" St., Hayward, Calif.

QSLs, stationery. Samples free. Radio Press. Monroe, N. C. TRADE radio engineering correspondence course. Cost \$125. W7BRY, Boise, Idaho.

SELL — transmitting tubes and accessories; new and used. List 300 items. Howard, 5508 Fulton St., Chicago.

phis, Tenn.

W1MK, A.R.R.L. Headquarters

R. B. Parmenter, Chief Op " rp " The following calls and personal sines belong to members of the A.R.R.L. Headquarters gang: of the A.R.R.L. Headquarters gang; WIAKW-WIKP Clyde J. Houldson "ch." WIBDW R. T. Beaudin "rb." WIBDI F. E. Handy "fh." WICBD-W92ZF Clinton B. DeSoto "dc." WIAL J. J. Lamb "jhn." WIDF Geo. Grammer "hg." WIEH K. B. Warner "ken." WIEB A. A. Hebert "ah." WIGS F. Cheyney Beekley "beek." WIRP R. B. Parmenter "rp." WISZ-WIBIZ C. C. Rodinson "rod." WIUEE E. L. Battey "ev."

We can make immediate shipment on the new National FB-7. Write for our complete bargain bulletin.

MID-WEST RADIO MART 520 S. State St. Chicago, III.



ALUMINUM **BOX SHIELDS** Genuine "ALCOA" stock, silverdip finish, 5 x 9 x 6, **\$1.75.** 10 x 6 x 7, **\$2.95**

ANY SIZE TO ORDER SOMETHING NEW! Your call letters, or any marking for your panel, on BLACK aluminum ribbon. Looks like engraving on bakelite.

5 Cents Each WE SPECIALIZE IN RADIO PARTS **EXCLUSIVELY**

EXACT SIZE

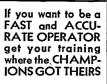
BLAN, the Radio Man, Inc. N 177 Greenwich Street New York City

CRYSTALS \$ 5 00 00 guaranteed accurate to within, 001%; ---We Can Guarantee this Accuracy Because OUR CALIBRATIONS are made with a General Radio frequency standard -- checked with Bureau of Stand-ards Transmissions and U. S. Naval Observatory Time Signals. 40 METER BAND, Random Frequencies in the PREMIER CRYSTAL LABORATORIES, INC. 53 Park Row New York City

Q R A SECTION 50c. straight with copy in following address form only: W4EM - Wm. Wright Mitchell, 1455 Peabody Ave., Mem-phis, Term. FREE Candler System Code Guild Sked DAILY C. S. PRACTICE PROGRAMS ON AMATEUR BANDS

Send for your FREE copy of the Candler Short Wave Press Schedules now. Learn to copy px from Candler trained ops, sending out of many of the principal px stations. Amazing results in short time. FREE AD-VICE IF "STUCK." Write Candler. No obligation. Junior Course for beginners. Advanced Course for ops with speed of 10 wpm or over who want to get in 30 to 45 wpm class and copy behind. Also Radio Typing Course. Save time and money by sending for FREE BOOK today.

Get the benefit of Candler's twenty years' experience in developing experts. Let him show you how he can do for you what he has done for so many others. Your questions will be answered personally and promptly. No obligation. Write now!



"Candler training enabled me to copy 561/2 wpm for the all-time record."-- T. R. MC-ELROY, Official Champion Radio Operator of the World, 46 Everdean St., Boston, Mass.

WALTER H. CANDLER World's Only Code Special-ist, Instructs You Personally



Candler System Co., Dept. 53 6343 South Kedzie Ave. Chicago, Illinois



Say You Saw It in QST - It Identifies You and Helps QST

To Our Readers who are not A.R.R.L. members

YOU should become a member of the League! That you are interested in amateur radio is shown by your reading of QST. From it you have gained a knowledge of the nature of the League and what it does, and you have fead its purposes as set forth on the page opposite the editorial page of this issue. We should like to have you become a full-fledged member and add your strength to ours in the things we are undertaking for Amateur Radio. You will have QST delivered at your door each month. A convenient application form is printed below — clip it out and mail it today.

A bona fide interest in amateur radio is the only essential qualification for membership

AMERICAN RADIO RELAY LEAGUE West-Hartford, Conn., U. S. A.

I hereby apply for membership in the American Radio Relay League, and enclose \$2.50 (\$3.00 outside of the United States and its Possessions, and Canada) in payment of one year's dues, \$1.25 of which is for a subscription to QST for the same period. Please begin my subscription with theissue. Mail my Certificate of Membership and send QST to the following name and address.

Do you know a friend who is also interested in Amateur Radio, whose name you might give us so we may send him a sample copy of *QST*?

Thanks

For Your Convenience QST'S INDEX OF ADVERTISERS IN THIS ISSUE

A.R.R.L. Application Blank	94 97
A.R.R.L. Booklet — "How to Become ——" A.R.R.L. Bookshelf	85 2
A.R.R.L. Emblem	
A.R.R.L. Exam Reprint	87
	IV
A.R.R.L. SuppliesCov. I	
Blan, The Radio Man, Inc	93
Bliley Piezo Electric Co	89
Constitution Constant	
Cardwell Mfg. Corp., Allen D.	93 96
Central Radio Labs	87
Chicago Radio Apparatus Co	86
Collins Radio Company	95 87
Cornell Electric Mfg. Co	ði,
Delta Mfg. Company	82
Dubilier Condenser Corp	87
Flootrod Inc.	87
Electrad, Inc	01
General Radio Company	83
Gross Radio Company	79
Gulf Radio School	83
Hammarlund Mfg. Company	4
Hatry & Young	93
Hendricks & Harvey	88
International Resistance Co	81
	5,7
Littelfuse Laboratories	85
Lynch Mfg. Company	78
M & H Sporting Goods Co	81
National Carbon Company	88
National Company	77
w	<i></i>
Port Arthur College Premier Crystal Lab	89 93
	,,,
QST Binder	80
Radio Amateur Publishers	85
Radio Engineering Labs	83
Radio Supply Company	88
Scientific Radio Service	81
Shallcross Mfg. Company	83
Silver, Inc., McMurdo	1
Supreme Instrument Co	89
Teleplex Company	85
United Radio Mfg. Co.	90
Universal Microphone Co	89
Weston Electrical Instrument Corp	84
West Side V.M.C.A.	86

Collins Announces **Important New Transformers**



CLASS B 59's

The announcement of the type 59 tube extends the possibility for the use of Class B modulation in low and medium powered transmitters. Two 59's in Class B driven by push pull 45's in Class A will deliver 30 to 35 watts of audio power. The 59's displace the 210 as a Class B modulator. COLLINS transformers are now available for use with these tubes.

Type 770. 59's Class B to 5,000 ohm load\$6.75 designed to carry 150 Ma. d.c. in the secondary (similar transformers for other load resistances are available) Type 715. Class B input 45's to 59's......\$4.00



5 METER CLASS B MODULATORS

The advantages of Class B modulation for 5 meter transmitters have recently been pointed out in QST and in the new Handbook. It is possible to use UX 230's or 49's as Class B modulators for a portable 5 meter transmitter and obtain the advantages of extremely light weight, low battery consumption and compactness. It is safe to pre-dict that within a short time Class B modulation will be considered a requisite in all portable 5 meter transmitters. COLLINS has developed new transformers specifically for this use, which measure $14 \times 194 \times 194 \times 194$ 134 inches and weigh 64 ounces. They are available in two types, as follow: as follows:

FOR UX 230's

FOR TYPE 49 TUBES

 Type 753. Input
 2.00

 Type 754. Class B output to 5,000 ohms
 2.00

5 METER MICROPHONE TRANSFORMER Type 757. Single or double button 2.00

These transformers are furnished either in an open frame with insulated leads, as illustrated, or totally incased with screw lug terminals for 75c additional. The Class B output transformers are designed to carry the plate current to the modulated stage through the secondary.



BROADCAST CLASS B TRANSFORMERS

Several broadcast stations in the 100 to 750 watt range have recently modified their transmitters to employ Class B modulation in order to effect operating economies and to improve transmitter performance. Special COLLINS transformers have been built for these stations embodying improved features, including low flux density cores and accurately balanced windings. The new series of broadcast Class B transformers include transformers for use with '03A's, '11's, '04A's and '49's. The larger transformers are oil insulated. "Quality conscious" amateurs will be interested in these transformers for use in their own transmitters. Full information sent free upon request.

NEW Velocity Microphone Transformers

Following careful development work. Collins announces a real commercial type transformer for the new velocity microphones (see article in February OST). Designed to couple the ribbon to a 200 ohm line, it permits the microphone to be located remotely from the input amplifier. Your present microphone transformer or Collins Type 605 Input Transformer can be used to couple the 200 ohm line to the grid of the first tube. This is the system used in commercial models and permits greatest fidelity. The Transformer is compact and can be mounted directly on the microphone. A primary of heavy copper ribbon and special interspaced windings give a flat response from 30 to 12,000 cycles. The transformer is really the most important part of a good velocity "mike."

Type 515 --- Velocity Microphone Transformer Ribbon to 200 ohms

COLLINS RADIO COMPANY CEDAR RAPIDS, IOWA



THE POTTER'S WHEEL, a device so ancient that its genesis is lost in the mists of antiquity, still is *fundamentally* the same in the most modern potteries as it was when driven by the feet or hands of primitive craftsmen.


The combined efforts of a hundred generations of men have failed to produce a single improvement in the elements forming its basic design. Though electric power now drives it and it's crudity has been eliminated, engineers, ancient and modern, have merely succeeded in *borrowing* its essential elements. They have not improved upon it.

CARDWELL condensers, since their introduction more than a decade ago have been proven to be fundamentally right, not by Cardwell, but by a host of imitators who have borrowed, and who, turn where they would, have inevitably gravitated to some or all of the essentially sound principles of the basic design originated years ago by CARDWELL and still considered by legions of Engineers and Amateurs alike, the "Standard of Comparison."

For electrical efficiency, mechanical strength, and soundness of design, buy CARDWELLS.

rn, have elements. Transmitting condensers for all powers and voltages. Receiving condensers in many sizes and capacities. Fixed oil dielectric condensers for induction furnaces. Mycalex Insulation can be furnished at a small extra charge on any CARDWELL condenser. Send for Literature

The ALLEN D. CARDWELL Mfg. Corp. ● 83 Prospect Street, Brooklyn, N.Y.



Sanokaa että näitte sen QST-ssä, Se on teidän tuntomerkkinne ja se auttaa QST.

ESSENTIAL PARTS OF YOUR STATION EQUIPMENT 0 106-800K5-AMATEUR RADIO STATION LOG ANISS AGI CARDS G BTATION HEARD CALLES HESSAGES OF H Book with heavy paper covers, 8½ x 1034. Contains 39 log pages, like above, and 39 blank pages for miscellaneous notes. Also list of O sigs, message number sheet and sheet of cross-section paper. 40c each or 3 for \$1.00. Postpaid. RADIOCRAM MARTICAN RADIO RELAY LEAGUE Date June received 11 10 tio Statio THIS MEASAGE WAS TRANSMITTED FREE OF CHARGE BY AMATEUR RADIO STATIONS OF THE AMERICAN RADIO RELAY LEADER ANSWEIL WILL BE SENT FREE BY FILING AT THIS STATION. Neatest, simplest way to deliver a message to a near-by town. On U. S. stamped postals 2c each. On plain cards (for Canada, etc.) 1c each, postpaid.

A HEADQL	RICAN RA	HARTFORD C	ONN US		\$
CITY OF SAIGH	1	BINK	394	MINCE 30	51
14 NINTH STREE			•	P-0+8	
FROM THE EAST	PRESENT STATUS (COAST TO THE OP: NY LATEST ROUTE	OF THE ORIGHT INT STOP IS MANAGERS BUL	W3CXL STILL	A MEMORIE OI	
KINDLY ADVISE FROM THE EAST THIS CHAIN QUE	COAST TO THE OP:	OF THE ORI OF	MAL TRAFFIC WGCXL STILL LETIN MALLE	A MEMORIE OI	

One color (black) heading now being used at greatly reduced cost to members. Write your radio letters on League stationery — it identifies you. Lithographed on 8½ x 11 heavy bond paper. Postpaid. 100 sheets, 50c; 250 sheets, \$1.00; 500 sheets, \$1.75.

THE AMERICAN RADIO RELAY/LEAGUE MEMBERS CORRESPONDENCE

American Radio Relay League West Hartford Connecticut

