
atigust 1988 25 cent



(pew tenth edition)

WED. NLY THUR

CONTRACTOR

# VALUE • AND • ECONOMY

# The Lowest Priced COMPLETE Short-Wave Superheterodyne

REMEMBER when spare tires, bumpers, horns, etc. were automobile accessories — purchased separately?

Today, you expect them as standard equipment. You would resent being compelled to pay extra for them.


Just so with radios. To own a short-wave receiver comparable in any way with the COMET "PRO"— in quality, range and performance, you must buy or build a perfect tuner, an adequate power supply, a complete set of coils, special transformers, etc. These will make your receiver cost more, in the end, than if you bought the COMET "PRO" complete, with all "accessories" built-in and scientifically matched to the receiver.

The list price of the COMET "PRO" is \$150 (less tubes). But it won't cost you that much! As a recognized amateur, you are entitled to a discount of 40 and 2 percent, which reduces the price to \$88.20 plus a small Federal Excise Tax. That price includes not only a tuner, world-famous for its sensitivity and selectivity, but also a built-in power-pack, air-tuned transformers, and all coils needed to cover a range of 15 to 250 meters, with band-spread tuning at all frequencies.

Besides, your dealer can probably arrange easy payments, if you request it.


Think it over, and you'll buy the COMET "PRO" — not only on the basis of its unexcelled performance, but also for its unequalled value and economy.





# COMET "PRO"

PROFESSIONAL RECEIVER



### MAIL COUPON FOR DETAILS --

HAMMARLUND	MANUFACTURING_CO.
424 W. 33rd St., No	ew York

— Check here for General Catalog. — Check here for folder on new Air-Tuned I.F. Transformers. — Check here for new booklet describing the "PRO" in detail.

Name .	٠.	•		•	•	•	•	•		•	•	•	 		•	•	•	•	•	•	•		•	•	•	•	•		 		
Addres	5									٠_		•	 			•								•				,		• •	



# Make your Single-Signal Super GIVE FULL RECEPTION REPORTS

# with the New Westinghouse Instruments

NO reward can make a "ham" happier than the possession of a "siggle sniggle snooper." But why stop there? At small additional cost you can equip any super with one of the new Westinghouse MX or NX milliammeters that will tell you just what is happening to the incoming signal.

It indicates the extent of fading . . . the amount of signal increase when the other fellow boosts power, or when he changes antennas . . . whether his transmitter adjustments helped, and how much . . . and if he is overmodulated or "lopsided." In other words, you can read from your Westinghouse instrument a complete reception report on every QSO. In addition you can tell whether changes in your own receiving antenna help or not-and how much.

The fun of operating a "siggle sniggle" is greatly amplified by the addition of one of these

# Vestinghouse



indicators. And the pleasure resulting from giving full and accurate reception reports on your QSO's, well repays the slight cost.

If you wish detailed information on the use of an MX or NX instrument as an indicator in your superhet, send the coupon below for our new folder. It has been prepared especial-

ly for amateurs and gives complete information, including a wiring diagram, on the theory, installation, and calibration of a signal analyzer.

Watch our advertisements in OST for announcements of new folders on instruments. Type NX Milliammeter



### SEND FOR INFORMATION

Westinghouse Electric & Manufacturing Company Dept. 100-Room 2-N-East Pittsburgh, Pa. Gentlemen: Please send me the booklets checked below: □ F. 8308 A Signal Analyzer for Superheterodynes.
 □ Cat. 43-340 Types MX and NX Instruments. Address ..... City...... T 79614 Call Letters..... QST 8-33



Published monthly, as its official organ, by the American Radio Relay League, Inc., at West Hartford, Conn., U. S. A.; Official Organ of the International Amateur Radio Union

## devoted entirely to

# AMATEUR RADIO



Editorials
Message Reception Solution
A Simple 1750-Kc. Auxiliary Transmitter George Grammer 9
Northwestern Division Convention (Announcement) 11
New Pentagrid Tubes and Coil-Switching in the Amateur-Band
Superhet
"Five-and-Ten" Oscillator-Amplifier Transmitters
D. A. Griffin, W2AOE 18
Ten-Meter Band Hot!
Rocky Mountain Division Convention (Announcement) 22
The Tool-Box 56-Mc. Transceiver
Thomas P. Leonard, W1AUJ and Calvin F. Hadlock, W1CTW 23
Pacific Division Convention (Announcement)
An Electronic Divertisement Alfred H. Miller, Jr., W3BJL 26
Amateur Radio at A Century of Progress
Modernizing the Long-Wave Receiver Hugo A. Bondy, W2CMY 29
Midwest Division Convention (Announcement) 30
Automatic Overload Protection and Push-Button Control
E. and C. Seiler, W8PK-W2EB 31
New Regulations
Silent Keys
Strays
Strays
Experimenters' Section
CONCENTRIC CABLE FEEDERS — A. COPERATED PRE-AM-
PLIFIER — SCREEN-GRID DETECTOR COUPLING — AN ANTI-
BLINKER — REMOTE SWITCH — THE GOYDER LOCK 35
Amateur Radio Stations W6AQA, W3BLZ, W6IBK, W2ENR 39
I. A. R. U. News
Calls Heard
Communications Department
Correspondence Department
New England Division Convention (Report)
Temperature Resistant Filter Condensers
World-Wide A.R.R.L. Convention (Announcement) 70
Ham-Ads
QST's Index of Advertisers

# **AUGUST 1933**

VOLUME XVII NUMBER 8 Kenneth B. Warner (Secretary, A.R.R.L.), Editor-in-Chief and Business Manager; Ross A. Hull, Associate Editor; James J. Lamb, Technical Editor; George Grammer, Assistant Technical Editor; Clark C. Rodimon, Managing Editor; David H. Houghton, Circulation Manager; F. Cheyney Beckley, Advertising Manager; Ursula M. Chamberlain, Assistant Advertising Manager.

### Editorial and Advertising Offices 38 La Salle Road, West Hartford, Conn.

Subscription rate in United States and Possessions and Canada, \$2.50 per year, postpaid; all other countries, \$3.00 per year, postpaid, Single copies, 25 cents. Foreign remittances should be by international postal or express money order or bank draft negotiable in the U. S. and for an equivalent amount in U. S. funds,

Entered as second-class matter May 29, 1919, at the post office at Hartford, Connecticut, under the Act of March 3, 1879. Acceptance for mailing at special rate of postage provided for in section 1103, Act of October 3, 1917, authorized September 9, 1922. Additional entry at Concord, N. H., authorized February 21, 1929, under the Act of February 28, 1925.

Copyright 1933 by the American Radio Relay League, Inc. Title registered at United States Patent Office.

# CARDWELLS

# Now-IF NEVER BEFORE!

# \* NEW SIZES \* NEW Lower PRICES

The same superlative CARDWELL construction, the same highest grade materials but in nearly all instances *Lower Prices* and in addition—New Sizes that will just fit your requirements. Many who have always recognized CARDWELL quality but have been swayed by Price Comparison now have had their last argument removed. Acclaimed by those who *know*, Cardwells are now available to all! Send for literature.

Any reliable supplier should cooperate with you to enable you to get what you want. He can get CARDWELLS for you if he does not keep them in stock. Get what you want—insist on CARDWELLS. Order direct from us if your dealer will not supply you, or let us tell you where you may buy.

### "THE STANDARD



### OF COMPARISON"



# Is it News to you that CARDWELL

maintains a Manufacturing Service which designed, developed and manufactured an automatic stock quotation system successfully operated for several years past by the N. Y. Quotation Company on the Stock Exchange?

Have you a designing or manufacturing problem? Put it up to CARDWELL. CARDWELL MIDWAY "FEATHERWEIGHT" CONDENSERS, RECEIVING and TRANSMITTING

CARDWELL "STANDARD" MODELS FOR RECEIVERS
and MEDIUM POWER TRANSMITTERS

CARDWELL 16-B TRANSMITTING CONDENSERS
FOR LARGER TRANSMITTERS

CARDWELL HIGH VOLTAGE CONDENSERS
FOR COMMERCIAL RADIO-TELEGRAPH and
BROADCASTING STATIONS

CARDWELL S-2244 OIL DIELECTRIC FIXED CONDENSERS
FOR HIGH FREQUENCY FURNACES
and TUBE BOMBARDERS

THERE'S A CARDWELL FOR EVERY TUBE,
PURPOSE and POCKETBOOK

The ALLEN D. CARDWELL MFG. CORP'N.
83 Prospect Street, Brooklyn, N. Y.



# Section Communications Managers of THE COMMUNICATIONS DEPARTMENT, A. R. R. L.

		LOUI LAMERO DEVICTORI		
Eastern Pennsylvania	W3GS	ATLANTIC DIVISION Jack Wagenseller	210 Main St.	Pennsburg
Maryland-Delaware-District of Columbia Southern New Jersey Western New York Western Pennsylvania	W3N Y W3OL W8DSP W8CUG	Harry Ginsberg Gedney Rigor Don Farrell C. H. Grossarth	2305 N. Pulaski St. 412 2nd Ave. 213 Hickok Ave. R. F. D. 3, Eicher Rd.	Baltimore, Md. Haddon Heights Syracuse Emsworth, Believue, Pa.
Illinois Indiana Kentucky Michigan Ohio Wisconsin	W9WR W9TE W9OX W8DYH W8BAH W9FSS	GENTRAL DIVISION Fred J. Hinds Arthur L. Braun Carl L. Pflumm Kenneth F. Conroy Harry A. Tummonds Harold H. Kurth	6618 West 34th St. 1321 Spruce St. P. O. Box 359 7553 E. Robinwood Ave. 2073 West 85th St. 2550 N. 8th St.	Berwyn Indianapolis Louisville Detroit Cleveland Milwaukee
North Dakota South Dakota Northern Minnesota Southern Minnesota	W9DGSIFW W9DKL W9JIE W9EPJ	DAKOTA DIVISION Wm. Langer C. B. Miller Robert C. Harshberger Norman Beck	313 First Ave., S. 449 N. 5th St. 1200 Fauquier St. 415 Grand St.	Jamestown Redfield St. Paul Winona
Arkansas Louisiana Mississippi Tennessee	W5ABI W5WF W5AZV W4AFM	DELTA DIVISION H. E. Velte W. J. Wilkinson, Jr. William G. Bodker F. F. Purdy	2918 West 15th St. 1624 Allen Ave. 1013 Bratton St. P. O. Box 173	Little Rock Shreveport Jackson Kingsport
Eastern New York N. Y. C. & Long Island Northern New Jersey	W2LU W2AZV W2CO	HUDSON DIVISION Robert E. Haight E. L. Baunach Walter A. Cobb	1080 Helderberg Ave. 7823 10th Ave. 28 Ampere Parkway	Schenectady Brooklyn East Orange
Iowa Kansas Missouri Nebraska	W9FFD W9FLG W9EYG-HCP W9FAM	MIDWEST DIVISION George D. Hansen O. J. Spetter C. R. Cannady Samuel C. Wallace	Box 27 305 Western Ave. 300 Sixth St. Green St.	Salix Topeka Monett Clarks
Connecticut Maine Eastern Massachusetts Western Massachusetts New Hampshire Rhode Island Vermont	WICTI WICDX WIASI WIASY-WIRB WIATO WIBD	NEW ENGLAND DIVISION Frederick Ells, Jr. John W. Singleton Joseph A. Mullen Farl G. Hewinson V. W. Hodge Stanley Atkinson Roy Gale	19 Merrill Rd. 10 High Street 16 Mercier St. 33 Cortland St. 8 Sullivan St. 186 Magnolia St. 41 Beacon St.	Norwalk Wilton Ashmont Springfield Claremont Auburn Barre
Alaska Idaho Montana Oregon Washington*	K7PQ W7AYH W7AAT-7QT W7ABZ W7AYO	ORTHWESTERN DIVISIO Richard J. Fox Charles R. Thrapp O. W. Viers Raymond W. Cummins Stanley J. Belliveau	N Box 301 1011 East Jefferson St. 4835 N. Amherst St. Route 7, Box 387	Ketchikan Boise Red Lodge Portland Yakima
Hawaii Nevada Los Angeles Santa Clara Valley East Bay San Francisco Sacramento Valley Arizona Philippines* San Diego San Joaquin Valley	K6COG W6EAD W6AAN W6AMM W6CAL W6DVE W6BJF-W6QC KA1XA W6EOP W6DZN	PACIFIC DIVISION C. D. Slaten Keston L. Ramsay Francis C. Martin Bruce Stone S. C. Houston Byron Goodman Geo. L. Woodington Ernest Mendoza Newton E. Thompson Harry A. Ambler G. H. Lavender	Pearl City 1151 Buena Vista Ave. 7.38 W. Huntington Drive R. 1, Box 311 2523 237d Ave. 141 Alton Ave. 161 Redwood Ave. 1434 East Madison St. 714 Tennessee 4101 Hamilton St. R. 6, Box 425	Oahu Reno Arcadia San Jose Oakland San Francisco North Sacramento Phoenix Manila, P. I. San Diego Stockton
North Carolina Virginia West Virginia	W4AVT W3AAJ W8HD	ROANOKE DIVISION G. H. Wright, Jr. R. N. Eubank C. S. Hoffmann, Jr.	2817 Montrose Ave. 100 20th St.	Wendell Richmond Warwood, Wheeling
Colorado Utah-Wyoming	W9BTO W6DPJ	OGKY MOUNTAIN DIVISI T. R. Becker C. R. Miller	ON 1176 Gaylord St. 134 E. 2nd North St.	Denver Provo, Utah
		OUTHEASTERN DIVISION		
Alabama Eastern Florida Western Florida Georgia-So, Carolina-Cuba-	W4KP W4NN W4MS	L. D. Elwell Ray Atkinson Edward J. Collins	1066 Waverly St. 329 East First St. 1517 East Brainard St.	Tarrant Jacksonville Pensacola
Isle-of-Pines-Porto Rico- Virgin Islands	W4PM	Chas, W. Davis	91 North Ave., N.W.	Atlanta
Northern Texas Oklahoma Southern Texas New Mexico	W5AUL W5VQ W5BHO W5AUW	WEST GULF DIVISION Glen E. Talbutt Emil Gisel David H. Calk Jerry Quinn	1902 South 11th St. 1st Balloon Co. 6726 Ave. Q 524 West Coal Ave.	Abilene Fort Sill Houston Albuquerque
Maritime	VE1DQ	MARITIME DIVISION	69 Dublin St.	Halifax, N. S.
Ontario	VE3HB	ONTARIO DIVISION H. W. Bishop	258 Egerton St.	London
Quebec	VE2AP	QUEBEC DIVISION J. C. Stadler	4334 Westmount Ave.	Westmount, P. Q.
Alberta British Columbia	VE4HM VE5AL	VANALTA DIVISION C. H. Harris J. K. Cavalsky	10806 125th St. 4868 Blenheim St.	Edmonton Vancouver
Manitoba Saskatchewan	VE4GC VE4EL	PRAIRIE DIVISION Reg. Strong Wilfred Skaife	284 Marion St. 2040 McTavish St.	Winnipeg Regina

\* Officials appointed to act until the membership of the Section choose permanent SCM's by nomination and election.

5

# The American Radío Relay League

### DIRECTORS

President HIRAM PERCY MAXIMWIAW Box 216, Hartford, Conn.
CHARLES H. STEWARTW3ZS St. David's, Pa.
ALEX. REID
Atlantic Division  EUGENE C. WOODRUFFW8CMP 234 W. Fairmount Ave., State College, Pa.
Central Division LOREN G. WINDOMW8GZ-W8ZG 1375 Franklin Ave., Columbus. Ohio
LAWRENCE E. LINDESMITHW9GKO 1055-85th Ave. W., Duluth, Minn.
M. M. HILL Delta Division W5EB F.O. Box 274, Natchitoches, L2.
Hudson Division BERNARD J. FULD
H. W. KERR Midwest Division W9DZW-W9GP Little Sloux, Iowa
G. W. BAILEY
Northwestern Division RALPH J. GIBBONSW7KV-W7BIX 35 Park St., Walla Walla, Wash.
S. G. CULVER
H. L. CAVENESS
ROCKY Mountain Division RUSSELL J. ANDREWS
J. C. HAGLER, JRW4SS 2424 McDowell St., Augusta, Ga.
West Gulf Division FRANK M. CORLETTW5ZC 2515 Catherine St., Dallas, Tex.



RELAY LEAGUE, INC., is a non-commercial association of radio amateurs, bonded for the promotion of interest in amateur radio communication and experimentation, for the relaying of messages by radio, for the advancement of the radio art and of the public welfare, for the representation of the radio amateur in legislative matters, and for the maintenance of fraternalism and a high standard of conduct.

It is an incorporated association without capital stock, chartered under the laws of Connecticut. Its affairs are governed by a Board of Directors, elected every two years by the general membership. The officers are elected or appointed by the Directors. The League is non-commercial and no one commercially engaged in the manufacture, sale or rental of radio apparatus is eligible to membership on its board.

"Of, by and for the amateur," it numbers within its ranks practically every worth-while amateur in the world and has a history of glorious achievement as the standard-bearer in amateur affairs.

Inquiries regarding membership are solicited. A bona fide interest in amateur radio is the only essential qualification; ownership of a transmitting station and knowledge of the code are not prerequisite. Correspondence should be addressed to the Secretary.

### **OFFICERS**

Secretary ............KENNETH B. WARNER, W1EH
West Hartford, Connecticut

Treasurer.......ARTHUR A. HEBERT, W1ES
West Hartford, Connecticut

Communications Mgr., F. EDWARD HANDY, W1BDI West Hartford, Connecticut

General Counsel.......PAUL M. SEGAL, W3EEA 1010 Shoreham Building, Washington, D. C.

Address all general correspondence to the executive headquarters at West Hartford, Connecticut



An important contribution to amateur radio is occurring in Chicago this year. A large group of

local amateurs representing World's Fair all the affiliated clubs in the vicinity, under the chair-

manship of Section Communications Manager Fred J. Hinds, is making a monumental effort to display amateur radio to the visitors at A Century of Progress. Crack stations on c.w. and 'phone are in operation for the public to see, and local 5-meter communication as well. There is a comprehensive exhibit of manufactured amateur apparatus, an historical display of famous amateur gear, attendants constantly on hand to tell the visiting public about amateur radio. For visiting amateurs there is a club room in which to meet the gang and chew the sock, an opportunity to see what will doubtless be this year's most famous amateur stations, and during August a bang-up ham convention.

All of this has required a tremendous amount of real hard work. Those of you who have served on committees to stage an ordinary convention know what a job it is. This affair lasts for five months and, what with the months of preparation and the clean-up effort at the end, several dozen of the best Chicago amateurs will have devoted themselves for over a year to this opportunity to display amateur radio to the public and to hold open-house for the visiting ham! It is truly a notable achievement, one for which we must all feel grateful to the Chicago fellows. The combination of this exhibit, the convention, and the fair itself should be irresistible to every amateur who can visit Chicago this summer.

WE EXPECT that in the near future there will be some interesting changes in amateur regulations.

The Commission is contemplating inaugurating the long-Regulations obvious economy of combining amateur station and operator

licensing, as we have long urged.

This was impossible when these functions were in the hands of separate establishments, with the licenses issued each with no particular respect to the other. Now it is only logical that they be combined, with a single application form, a single examination, and a single resulting document that not only attests the authority of the holder to maintain an amateur station but also authorizes him to operate it or any other amateur station. From our standpoint the plan will have much to recommend it. For the average amateur it is absurd to have these interdependent licenses expiring at different times with the constant annoyance of new applications to file, "affirma-tive showings" to make, and so on. The single three-year document, which A.R.R.L. proposed to the Commission some time ago, should make an immense saving of time and administrative effort for the government, of time and annoyance for the amateur.

League officials have been in close touch with the administration during the development of these plans. It is too early to outline them in detail but we may expect in them no lowering of the standards of amateur radio; rather, improvement should result. Although every branch of the government is trying these days to simplify procedure and save money, the League knows that any dropping of the bars would work serious injury upon amateur radio. We stand for the personal examination of applicants, the passing of an honest test of qualifications, demonstrated code knowledge by every amateur, enforcement of reasonable regulations.

With so many of us on the air, there is nothing else to it: we must have a reasonably high standard. Things are looking up a bit in that respect. We believe that prospects are now excellent for a somewhat more rigid examination of qualifications than we have had in the past and for some visible coöperation from the government in the policing of our bands against flagrant abuses.

It may also be said that the Commission views with favor the A.R.R.L. Board's proposal for opening some more territory to 'phone and for modifying the regulations governing plate supplies, and we may expect some such amendments to be announced in the near future, possibly at the same time as the changes in the licensing procedure.

IT is altogether likely that, when we get new licensing regulations, they will provide that every

licensed amateur is automatically Portables authorized to operate a portable station under the same call as his normal station, complying only with some simple rules when in the field. We have made an interesting discovery. There are something like 37,000 amateur station licenses in existence in the United States now. Of these, approximately 10,000 are for portable stations! The answer, of course, is 60-megacycle work. We knew there was immense interest in 5-meter experimentation but we had no idea it reached these tremendous proportions. Our perplexity that membership in our League was not growing as rapidly as the list of licensed stations is now answered and offset by the great pride we can take in this demonstration of the way amateurs tackle a new field. It's a healthy sign and shows that we are continuing to live up to our traditions. Certainly we ought to get somewhere this summer in 5-meter work with 10,000 portable licenses in existence!

From the government's standpoint these separate licenses for portables are sheer duplication of administrative work. Since an amateur ticket does not license specific equipment but only authorizes the holder to do certain things in return for his assumption of responsibility and demonstration of ability, there is no good reason for not combining the right to have a portable with the license for a permanent amateur station. A simple rule for identifying the transmissions of the portable station in fact makes possible the simultaneous operation of a portable and a permanent station under the same call, perhaps indeed communicating with each other. We are all in favor of this simplification. A.R.R.L. for years has preached at Washington the principle that an amateur applicant ought to be ade-quately tested as to his capabilities, made to assume full responsibility under law and regulations, and then given blanket authorization to do everything permitted an amateur without any stipulations of apparatus and with a minimum of procedural red tape. The right to operate a portable station, provided only certain special rules are complied with, ought to be included.

Because the Commission has not had the funds and personnel to examine the holders of temporary amateur operator life of such ticket, they have again had to resume the practice of renewing temporaries pending examination. Although our League believes that the "temporary" is much abused and that many a punk is hiding behind a temporary who ought to be ferreted out and either made to qualify or get off the air (and we have campaigned to that effect for several years).

side of the fence and say to the Commission that if they are unable to provide examinations within a hundred miles of the holder during the life of his license, they must renew it. Otherwise many a deserving amateur would be driven from the air through no fault of his own.

We also discovered that some of the inspectors were telling applicants for temporaries that they were not entitled to them because a little later in the summer, say in the next three or four months, there was going to be an examination within a hundred miles and the applicant could then appear—in the meantime doing without. As a result of our pointing this out at Washington, a 30-day limit has been placed on this practice. That is to say, if there is to be an examination within 100 miles of the applicant within the ensuing month, he is told to wait and appear for examination; otherwise, he is eligible for his temporary.

In addition to QST and the Handbook the League has produced this year a couple of booklets which

A.R.R.L. Booklets

we believe will be found most instructive and valuable. We intend before the year is out to produce a few more in a series which is now

getting sufficiently extensive to be called a "Radio Amateur's Library." One of the important functions of A.R.R.L. is to make absolutely-reliable information available to its members at nominal cost. In preparing these booklets it will be our policy to select subjects upon which further light is badly needed, to give them complete treatment to an extent impossible in the pages of QST or the Handbook, and to sell them at nominal prices. We hope that you, the gang, will find them well worth while and by your support make possible the continuation of the series.

K. B. W.

### Message Reception Solution

we have recently been obliged to defend the other

ONE of the six stations (W7DEF, W8GHI, W6ABC, W9JKL, W5MNO, W7PQR) received the message. They will be listed and all but one eliminated.

The message was received at 10.01 AM, since the problem states that it was received while W5MNO had the curtain down to keep the sun out of his eyes. Therefore, since W7DEF worked every day in a shoe store, he could not have received the message. That eliminates W7DEF.

W8GHI was only on the air from 9 to 11 *PM* every *night*, therefore he could not have received the message from W7DEF because the message was sent in the daytime. That eliminates W8GHI.

The message was sent at 10 o'clock and received at 10.01, a total elapsed time of one minute, or a speed of 30 words per minute. Since W6ABC couldn't copy over 15 words per minute, the speed of the message eliminates him.

W9JKL was near sighted, therefore he couldn't have noted the time across a room. That eliminates him.

W5MNO was in bed eating crackers; so he couldn't have received the message.

The remaining station, W7PQR, received the message because he was out of a job and could be on the air at the proper time with no restrictions to prevent him from doing the receiving.

### For Our Foreign Readers

To those of you who use the British Pound Sterling as a basis of remittance, we are glad to report that, as not for many months past, the rate of exchange covering remittance to the United States is again favorable. As we go to press with this issue of QST, the pound is practically at par at \$4.86. We believe that this will be good news to our many prospective new members, and particularly to those who have let their A.R.R.L. membership-QST subscription lapse because of the then-existing exchange ratio.

# A Simple 1750-Kc. Auxiliary Transmitter

### A Set for Old-Timer and Novice Alike

By George Grammer, Assistant Technical Editor

LTHOUGH the impression seems to be prevalent that simple little 1750-kc. transmitters are intended solely for beginners. they have their place in the Old Timer's scheme of things, too. There are times when the chase for bigger and better DX begins to pall, when the vagaries of transmission conditions in our longdistance bands become tiresome; times, in fact, when it would be a distinct relief to sit down to the set knowing that the hurry and bustle and QRM would be absent and a CQ would bring an answer from some one — perhaps but a few miles away, perhaps a hundred - who would have the time and the inclination to do a little rag-chewing. In other words, there occasionally comes over most hams a desire for peaceful companionship, far removed from the strain of battling in the noisy traffic of our more populous bands. To confirmed c.w. men who own no microphones and have no wish to sit in the high places customary for satisfactory five-meter work, there is only one possible answer — the 1750-kc. band. The c.w. territory in that band offers just the right atmosphere.

No doubt the reason why there is less c.w. utilization of the 1750-kc. band is that most amateurs build their transmitters for maximum

effectiveness on the higher frequencies. Crystal sets usually start out with 3500-ke. crystals, and it is a nuisance to provide additional coils and change them for occasional 1750-kc. operation -- besides, another crystal would be needed. Self-excited transmitters for the higher frequencies usually have tank coils made of copper tubing, which material, if used for 1750-kc. coils, becomes cumbersome. be avoided by building

a separate low-power set for 1750 kc. only. Since tubes and parts are inexpensive—and comparatively few parts are needed—the cost will impose little strain on any pocketbook. The set can be fed from the regular transmitter's power supply.


A suggestion for a simple "auxiliary" 1750-kc.

transmitter is shown in the photographs. The circuit, a chokeless push-pull Hartley with series plate feed, is given in Fig. 1. Although not at all difficult to build and operate, the set has an output of about 20 watts and, with a well-filtered power supply, gives a note which should satisfy the most exacting. One of the features of the design is that no adjustments need be made to the oscillator; the circuit values have been chosen so that the tubes are properly excited and operate efficiently. There are only two tuning adjustments to be made - oscillator frequency and antenna coupling. Furthermore, the transmitter will operate nicely if one tube is removed; in that case it becomes merely a series-fed Hartley oscillator. The output power will be reduced under those conditions, of course.

### HOW TO BUILD IT

The baseboard on which this particular oscillator has been laid out measures nine inches wide by ten inches deep. The tuning condenser, a Cardwell Type 123-B, is set at the front center, mounted on a pair of small metal angles. Immediately behind the condenser is the tank coil, which is bolted to a pair of small porcelain stand-off insulators (the No. 22 size made by E. F.

Johnson) suitably spaced on the baseboard. The coil is wound on bakelite tubing and has 22 turns of No. 12 enamelled wire, the turns being spaced out with heavy string to make the total length of the winding  $2\frac{1}{2}$  inches. The ends of the coil are held in place by short machine screws passing through holes in the tubing. After the coil is finished it should be given a coat of clear lacquer or collodion to hold the turns in place and to keep out moisture.



AN INEXPENSIVE PUSH-PULL 1750-KC. TRANS-MITTER FOR LOW POWER

Most of the bother can must for successful operation.


This chokeless circuit uses the minimum number of purts for successful operation.

The stand-off insulators on which the tank coil mounts are also pressed into service as terminals for the tank connections (short pieces of copper strip inside the tank coil connect the ends of  $L_1$  to the insulator studs) and as part of the supports for the grid condensers,  $C_2$  and  $C_4$ . The ends of these condensers facing the rear edge of the board

also are supported on small stand-off insulators so that the condensers are held firmly in place and cannot vibrate. The plate by-pass condenser,  $C_2$ , is fastened to the baseboard by wood screws and is midway between the two grid condensers. The two grid leaks, R2 and R3, have their pigtails clipped short and are soldered in place between the rear terminals of C<sub>3</sub> and C<sub>4</sub> and the rear terminal of  $C_2$ . From this point a wire goes directly to the center-tap resistor,  $R_1$ , and thence to a clip connector on the rear edge of the baseboard. A plan view photograph shows these connections perhaps more clearly than they can be described.

The connections from the plate terminals of the tube socket to the ends of the tank coil are crossed over as shown in the photograph. To keep the wiring from getting too "bunched up" it is well to put the tube sockets in the positions indicated. In other respects it is hardly likely that differences in lengths of leads which theoretically should be balanced will have any appreciable effect on the operation of the oscillator, particularly at this comparatively low frequency. The filament connections have been kept at the rear in this layout so the wiring will be separated from the r.f. circuits. The positive plate voltage terminal is connected to the center of the tank coil and the front terminal of  $C_2$  by a wire which runs under the baseboard. The "minus-B-key" terminal is not connected to anything in the set: it is there simply for convenience in making the external connections.

The remaining point of interest in the transmitter is the method of coupling to the antenna. Variable coupling is secured by sliding a coil of small diameter in and out of the tank coil-



THIS VIEW SHOWS SOME OF THE LAYOUT DETAILS

The construction of the antenna coupling coil and its dowel mounting also is shown.

a method reminiscent of the loose-couplers of long ago. The coupling coil is wound at one end of a piece of bakelite tubing which is bolted to a half-inch wooden dowel arranged to slide back and forth in clamps made from half-inch-wide brass strip. Towel rod clamps would do nicely for

this job. The clamps are mounted on somewhat larger porcelain stand-off insulators which also serve as the antenna and ground terminals, being connected to the ends of the coupling coil by short pieces of flexible wire. Note that to secure maximum variation in antenna coupling  $L_2$  should

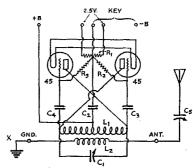


FIG. 1 — THE PUSH-PULL SERIES FEED HARTLEY CIRCUIT USED IN THE 1750-KC. TRANSMITTER

500-µµfd. variable condenser (Cardwell 123-B). .002-µfd. mica condenser (Aerovox Type 1450). C1-\_.0001-µfd. mica condensers (Aerovox Type

- 10001-µfd. mica community (1450).

1450).

- 250-500-µµfd. variable condenser, any type.

- 20-ohm center-tapped resistor.

R<sub>3</sub> — 100,000-ohm, 2 watt resistors, non-inductive (1 P.C.). (I.R.C.).

22 turns No. 12 enamelled wire on 2½ inch bakelite

tube; turns spaced with string to make length of winding 2½ inches.

– 20 turns No. 16 enamelled wire on 1½-inch bakelite tube; no spacing between turns.

not be in the center of the sliding system but must be set off at one end as in the photograph.

### TUNING

If the coil specifications have been followed exactly and the same type of tuning condenser is used, the 1750-kc. band will be found in the vicinity of 75 percent of the full capacity of the condenser. In any case, however, it will be necessary to check the frequency by means of a calibrated monitor or frequency meter. The first step in the tuning process is to set the frequency inside the band with the antenna coupling very loose; that is, with the coupling coil pulled out as far as it will go. The rest of the procedure is simply a matter of tuning the antenna system to resonance and determining the degree of coupling which gives the greatest power output with good frequency stability. The tuning method will of course depend upon the antenna system in use.

It is an easy matter to get in the 1750-kc. band if one has a regular 3500-kc. Zepp antenna, the length of which ordinarily will be between 125 and 132 feet. Provided the feeders are not more than a half-wave long (approximately 65 feet) the two feeders may be tied together at the station end and connected to a tuning condenser,  $C_{\rm b}$ , having a maximum capacity of 250 to 350 μμfd. One of the regular feeder condensers will do. The rest of the circuit will look like the antenna circuit in Fig. 1, with one end of  $L_2$  connected to ground — a cold water pipe, preferably. A radio-frequency ammeter or small auto headlight bulb can be inserted in the ground lead at "X" to indicate maximum current.

Alternatively, a second wire approximately 120 feet long may be substituted for the ground connection, with perhaps better results, especially if it is difficult to secure a low-resistance ground. If the regular antenna is not a full 3500-kc. Zepp, it may be necessary to use a different method of tuning. In that case the essential thing is to be sure that the total length of wire used (feeders tied together count as one wire) should be about 125 feet, including the length of the ground lead. If this condition can be fulfilled series tuning can he used just as shown in Fig. 1. If the total length of wire is less than 125 feet, however, it may be necessary to cut out the tuning condenser and tune the system by means of a tapped coil which replaces  $C_5$ , thus raising the fundamental wavelength of the system. As a general rule it will not be difficult to arrive at a combination which can be tuned to resonance with the oscillator.

While adjusting the coupling and antenna tuning for maximum antenna current a constant check should be kept on the frequency and the note. Tightening up the coupling is likely to affect the constants of the oscillator circuit to an extent sufficient to shift the frequency considerably, and  $C_1$  should be readjusted should this occur. The coupling should not be too tight because a swinging antenna will cause the frequency to waver and make the signal difficult to read. The monitor will tell very accurately just how far one can go in taking power from the transmitter.

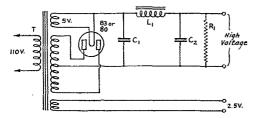


FIG. 2 - SUGGESTED POWER SUPPLY CIRCUIT

T — Receiver power pack transformer delivering 2.5 volts at 3 or more amps., 5 volts for rectifier tube, and having a high-voltage winding for 350 volts each side center tap.

L<sub>1</sub> — 30-henry, 100-ma. filter choke.

C<sub>1</sub>, C<sub>2</sub> — 8-4fd. 500-volt electrolytic condensers.

R<sub>1</sub> — 25,000-ohm, 25-watt resistor.

It is helpful to have a milliammeter in the plate lead so the plate current can be read. If the oscillator has been built according to instructions, the plate current with the antenna disconnected will be about 20 milliamperes with 400 volts or so on the plate; with the antenna coupled the plate current should rise to 80 or 100 mils.

### FOLLOW THE SPECIFICATIONS

It should be borne in mind that the circuit specifications given in Fig. 1 have been worked out for Type 45 tubes and they should be followed exactly if the set is to work well. The gridcoupling-condenser and grid-leak sizes have been determined experimentally to give the right amount of excitation and the right operating grid bias. Tubes with different characteristics than those of 45's will not necessarily work with the same values. Type 10 tubes, for instance, would require lower-resistance grid leaks, and this in turn might mean that grid r.f. chokes would be needed to prevent undue loss of excitation in heating of the leak resistors. Use the 45's.

It might also be mentioned that the design of this transmitter is not especially well adapted to quick band-changing, nor is it certain that the same grid condenser values would work well on higher-frequency bands. As pointed out in the beginning, the set is an easy-to-build and inexpensive outfit to be used as an auxiliary transmitter or perhaps as a "first" set for a beginner who wants to get started on 1750 kc. Other designs, already described in QST and in the Handbook, are better adapted to high-frequency work.

### POWER SUPPLY

A final word about power supply should be in order. Any well-filtered supply capable of delivering 100 milliamperes at 350 to 400 volts will be satisfactory. It should not be much greater than 400 volts because the operation of the tubes is likely to become unstable. Good regulation is an advantage. If the regular transmitter power supply voltage is too high — generally the supply for the oscillator and buffer stages in a transmitter will do a good job — a power supply may be made quite cheaply from broadcast receiver parts. Fig. 2 shows the wiring of a typical power supply which will be entirely adequate.

Since it's easy to do, why not give 1750 kc. a buzz occasionally? Get acquainted with a new bunch of fellows — it's worth while, And, looking at the thing from another angle, it may actually be necessary to have a 1750-kc. set this coming fall and winter for traffic handling over moderate distances when the peak of the sun-spot cycle washes out "local" work at night on the 3500-kc. band.

### Northwestern Division Convention

### Hotel Imperial, Portland, Ore., August 18th-19th

S PONSORED by the Rose City Amateur Radio Club the convention this year has been prepared with the idea of giving full value to those attending with a good program from beginning to end. The fee is \$4.00; ladies, \$2.00. Write to R. C. Ripke, Secretary, Room 615, Imperial Hotel, Portland, Oregon, for further information.

# New Pentagrid Tubes and Coil-Switching in the Amateur-Band Superhet

Constructional Details of an Economically Designed Receiver

By H. B. Allen, Jr., W3BJM\*

HE practically universal acceptance within the last year of the superheterodyne type receiver as the standard for amateur work represents a new phase in amateur communication. The regenerative autodynes even when they are tuned radio-frequency receivers have, more or less, outgrown their usefulness. Present

conditions demand the receiver which combines ease of operation, high sensitivity, a high order of stability and, above all, selectivity. The superheterodyne fills these requirements admirably, indeed so much better than our "pets" of yesterday that comparison is out of the question.

When the receiver about to be described was in the process of design, it was decided to see just how inexpensive a hamband superhet could be made without sacri-


ficing, in any way, the desirable features mentioned above. Several receivers were assembled using the more promising variations in circuit design. A final model was then built combining the most desirable features and at the same time those parts were omitted which were found to contribute nothing to the ultimate performance. The result is a receiver whose cost is surprisingly low and whose performance is of a really high order.

Essentially it is a compact, single-dial control superheterodyne for both 'phone and c.w. that makes six tubes do the work of eight and incorporates a pre-selector to minimize r.f. image interference. Built around the 2A7 tube, it employs this new pentagrid as combined oscillator-first detector, 58's in its two-stage i.f. stages, another pentagrid as combined second detector-beat oscillator, a pentode power output tube and

\* 5389 Germantown Ave., Philadelphia, Pa.

a power supply rectifier. Another departure from the conventional is the elimination of the familiar plug-in coils. A switching arrangement allows the user to listen back and forth on two bands at will by the mere flip of a knob on the panel. The inclusion of more than two bands in such a receiver was felt to be unwarranted in view of the almost universal habit

almost universal habit of one- or two-band operation in the average station and the additional cost and complication which would be inevitable with switching to cover everything with band-spread tuning. Provision could be made, however, for a switching arrangement to cover a greater number of bands or even for complete coverage from 15 to 200 meters.



AMATEUR TWO-BAND OPERATION ON C.W. AND PHONE, WITH SIX TUBES DOING THE WORK OF EIGHT

Interesting features are two-range coil switching with bandspread tuning, pentagrid first and second detectors, simplified economical construction. The vernier dial is the tuning control, with the combined volume control and power switch lower left, the coil switch lower right, and the cav. beat oscillator and "B"-supply switches lower center.

THE HIGH-FREQUENCY CIRCUITS


The carrier circuit,

that portion of a superheterodyne receiver which is tuned to the frequency of the desired incoming signal, is unique in design in that the antenna, pre-selector and first-detector coils for the two bands are all wound on the same form. The antenna coil is located at the center with a pre-selector winding (one for each band) on either side of it, and the corresponding first-detector coils placed near the extremities of the coil form. In other words, the pre-selector coil for each band is between the antenna coil and the first-detector coil.

The pre-selector circuit may be understood by reference to Fig. 1. At "A" is shown the conventional r.f. amplifier ahead of the first detector circuit. That portion of its circuit shown by

<sup>1</sup> A logical suggestion is that the two-band switching be combined with plug-in coils as a compromise between the nuisance of straight plug-in coils and the complication and inflexibility of completely built-in coil switching. Each set of plug-in coils could cover two neighboring bands, for instance. — EDITOR.

the light lines has been dispensed with in this receiver and the remaining coil and condenser combination or "pre-selector" circuit electromagnetically coupled to the antenna coil on one



THE PRE-SELECTOR AND FIRST-DETECTOR COIL.
ASSEMBLY WITH THE SHIELD REMOVED

side and to the first detector coil on the other side, as shown at "B." It performs similarly in both arrangements, the difference being that instead of a gain in the r.f. amplifier tube being realized, some loss is introduced by the preselector circuit. This is not actually detrimental to the overall sensitivity because of the tremendous amplification available in the high-gain i.f. amplifier. The same improvement in the selectivity of the receiver is thus secured with a saving of a tube and its associated equipment.

The coils are wound on a three-inch length of one-inch outside diameter Bakelite tubing that is

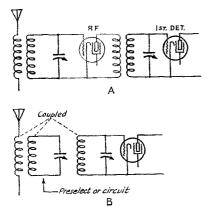



FIG. 1 — DEVELOPMENT OF THE PRE-SELECTOR CIRCUIT USED FROM THE USUAL TUNED R.F. STAGE

long enough to leave room for a mounting bracket. The tubing should be heavy walled (about 1/16 inch) to provide a rugged form which is reasonably free from distortion and shrinkage. As seen from the photographs, the antennapre-selector-first detector or input coil is mounted just to the right of the three-gang variable condenser and directly over the band selecting switch. This location is important in that it provides for the shortest leads and more or less isolates these circuits.

The oscillator coil is somewhat similar in design to the input coil, the tickler being wound in the center with a grid coil on each side, on a two-inch length of one-inch diameter Bakelite tubing. It is mounted under the chassis directly beneath the variable condenser and opposite the 2A7 detector-oscillator tube socket. It is important, also, that leads from this coil be kept short as undue coupling to other circuits would be likely to spoil the effect of the desired electron coupling provided in the 2A7 tube.

Care should be taken in arranging the circuit particularly with the output plate and oscillator anode leads of the 2A7. Excessive coupling be-



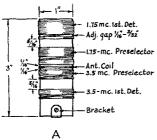
PLAN VIEW OF THE RECEIVER WITH THE TUBES REMOVED

The shield immediately to the right of the tuning condensers houses the pre-selector and first-detector coil assembly, the pentagrid oscillator-first detector socket being directly behind it. From right from to rear are, in order, the first i.f. transformer, the first i.f. tube socket and second i.f. transformer. To the left of the last are the second detector socket, second i.f. transformer, pentagrid second detector socket and pentode audio socket. Immediately in from of the second detector socket is the i.f. transformer that furnishes the c.w. beat oscillator tuned circuit. The rectifier socket is to the left of this, with the power transformer from left.

tween these leads is quite detrimental to the operation and performance of the tube.

Reference should be made to the sketches of the coils, Fig. 2, and to the complete circuit diagram, Fig. 3, for information as to the number of turns and spacing between coils. In these sketches, the coils shown are for the 1750-kc. and 3500-kc. bands. Other bands would be spaced on the coil form at the same distances as shown, only the number of turns being changed. The starts and finishes of these windings are brought

through small holes in the tubing and terminate in lugs at the bottom of the form. All coils are close wound except for a 3/32-inch gap left in each of the pre-selector and first detector windings and the oscillator secondaries, to permit adjusting the inductance as will be explained later. The gap is made in the coil by winding on a few turns, then leaving a space of 3/32-inch, and continuing the winding. No. 32 enameled wire is used for all coils.



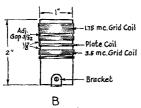


FIG. 2—CONSTRUCTIONAL DETAILS FOR THE CARRIER-FREQUENCY AND OSCILLATOR COILS FOR TWO BANDS

Those for other band combinations would be similar.

The variable condenser is a remodeled threegang broadcast type condenser of the midget variety and is very rugged in construction, All but one stator plate in each section were removed, making a three-gang, three-plate condenser, the individual maximum capacities of which are approximately 30 µµfd. None of the rotor plates was removed since this would tend to make the rotor assembly less rigid and therefore likely to lose its alignment. A condenser with built-in trimmers should preferably be used, that type of trimmer being generally well constructed. Each section of the variable condenser is shunted with a 25- $\mu\mu$ fd. moulded mica type condenser soldered directly to convenient lugs. These condensers are used for band-spreading and therefore should be made from first grade selected ruby mica: the cheap variety is likely to change in value with varying atmospheric conditions.

### **THE 2A7**


This completes the frequency conversion portion of the receiver except for the 2A7 tube. This tube has only recently come into general use. Its principle is not entirely new, but a word about its construction and operation might not be amiss. Briefly, it is an electron-coupled oscillator and first detector combined in one envelope. The oscillator portion of the tube is quite similar to the conventional triode, comprising a cathode, control grid and a grid-like structure which is the plate or anode. The associated circuits are quite the same as those used with an ordinary triode oscillator. When in an oscillating condition, a cloud of negative electrons forms near the oscillator plate and constitutes a "virtual cathode" for the detector portion which is like the ordinary screen-grid tube and is composed of a control grid, screen grid and plate, all surrounding the oscillator portion. The electrons in the negative cloud are attracted to the highly positive detector output plate but are controlled by its

2A7 OPERAT	ING VOLTAG	E COME	BINATIONS
"B" Supply	Output Plate	Screen	Osc. Anode
250 v	250 v. 250 v. 250 v. 250 v. 175 v. 100 v.	100 v. 80 v. 75 v. 65 v. 50 v.	150 to 200 v. 125 v. 100 v. 100 v. 100 v.

grid on which is impressed the incoming signal, thus effecting the desired modulation.

In connection with the use of the tube several values of recommended operating voltages are listed herewith and the group corresponding to the voltage of the power supply used should be adhered to as nearly as possible. Improper voltage proportion is likely to reduce the conversion gain and in some cases cause instability.

Particular note should be taken of the oscilla-



THE UNDER SIDE OF THE CHASSIS, SHOWING THE SHIELDED OSCILLATOR COILS NEAR THE CENTER, THE COIL SWITCH TO THE RIGHT AND THE VOLUME CONTROL TO THE LEFT

The other parts are arranged as convenient.

14

tor anode voltage, which is generally lower than the plate voltage and should be supplied through a dropping resistor as shown in the diagram. This is important for stable operation, especially at high frequencies. A one-watt carbon type resistor may be used for this purpose and is not particularly critical, any value between 20,000 ohms and 40,000 ohms being quite suitable.

The method of connecting the grid leak around the tracking condenser in the first detector circuit may seem unconventional but was found to produce the best results. If, in this circuit, the grid leak were connected around a grid condenser in the ordinary fashion, the grid would swing "free" with the low end of the grid leak insulated from ground by the tracking condenser. This would cause "blocking" and intermittent oscillation on signals of even moderate volume.

### THROUGH THE I. F.

The i.f. amplifier following this frequency conversion stage is a conventional two-stage amplifier using 58 tubes and is tuned to a frequency of 465 kc. The transformer coils are of the universal "criss-cross" type and are wound with Litz wire. They should be loosely coupled to provide a high degree of selectivity. In wiring care should be used in by-passing the various "hot" leads; otherwise instability will result. By-pass condensers should be soldered to the sockets and chokes, or as near to them as possible, to make the by-passing most effective.

Following the i.f. amplifier is the combination second detector and electron-coupled beat oscillator, which is another unique feature of the receiver. Here again the versatile 2A7 tube performs the work previously requiring the use

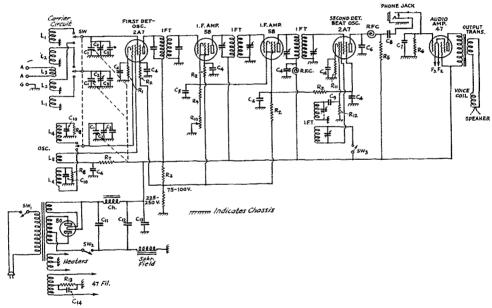


FIG. 3 -- COMPLETE CIRCUIT OF THE RECEIVER

C1 - Three-section variable tuning condenser, 30 μμfd.
max. per section.
C <sub>2</sub> — Tuning condenser trimmers.
C <sub>3</sub> — Moulded mica band-spread condensers, 25 μμfd.
fixed.
C <sub>4</sub> — Tubular by pass condensers, .02 ufd. 400-volt.
C <sub>6</sub> — Tubular by-pass condenser, 0.1-µfd., 200 volt.
C <sub>6</sub> — Detector plate filter condenser, 250-μμfd. fixed.
Ci - "Tone" condenser, .002-ufd.
C <sub>8</sub> — Audio coupling condenser, .05-µfd.
C <sub>0</sub> — Beat osc. grid condenser, 150 μμfd.
C10 - Moulded mica osc. tracking condenser. See coil
table.
Cn - Dry Electrolytic filter condenser, 4-µfd.
C <sub>12</sub> — " " " 8-µfd.
0-μμα.
C <sub>14</sub> — Audio by-pass condensers, 10 µfd. 50-volt elec-
trolytic.
R <sub>1</sub> — First detector and oscillator cathode bias resistor,
400-ohm, 1-watt.
R2 — Screen-grid filter resistors, 25,000-ohm, 1/2-watt.
R3 - Bleeder resistor, 40,000-ohm, 1-watt.
7

60,000-ohm, 1-watt.

Rn Second det. and beat osc. bias resistor, 5000-ohm,

1-watt. Beat osc. grid leak, 100,000-ohm 1/2-watt.

- Pentode bias resistor, 400-ohm 2-watt. - 3-gang, two-position band-selector switch.

SW - 100-volt switch (mounted on volume control see R10).

"Transmit" and High-voltage cut-off switch "Receive."


- Beat osc. switch 'Phone - "C.W." - 12-millihenry universal type r.f. chokes.

-Tuned primary and secondary 465-kc. i.f. transformers (any standard type). CH — 30-henry 50-ma. filter choke.

August, 1933

<sup>-</sup> Second detector plate resistor, 200,000-ohm ½-watt.
- Pentode grid resistor, 500,000-ohm ½-watt for 47
tube; 250,000-ohm ½-watt for 2A5 tube.
- Osc. plate resistor, 40,000-ohm 1-watt.
- Osc. grid leaks, 100,000-ohm ½-watt.
- Lf. cathode bias resistor, 750-ohm 1-watt.
- Volume control with built-in a.c. switch, 75,000-

of two tubes. The tuned circuit of the beat oscillator makes use of an additional i.f. transformer of the same type as is used in the i.f. amplifier itself and is plate tuned. It is adjusted by backing off the grid trimmer to minimum capacity (or disconnecting it entirely) and tuning the plate trimmer only to provide the desired beat with the i.f. signal. By using the "offset" method of adjustment previously introduced in QST,2 it will be found that the beat note is much louder on one side of zero beat than on the other, giving the effect of "semi-single-signal" reception. Examination of the diagram will show that the oscillator is merely a version of the familiar type of circuit, so no trouble should be experienced in making it work well. Care should be taken with the shielding and wiring, however, to prevent radiation that would tend to overload the i.f. amplifier and therefore reduce the gain. The circuit should be



A PEEK AT THE OSCILLATOR COIL ASSEMBLY UNDERNEATH THE CHASSIS

arranged to reduce to a minimum possible coupling into the i.f. plate or grid leads.

Grid-bias power detection is employed using the screen-grid portion of the 2A7 tube. Connections are made in the same way as in any ordinary power detector circuit, the operation of the tube in this manner comparing favorably with a 57 tube. One point to be noted here is the cathode bias resistance. If its value be too high, it will not permit oscillation when beat-note reception is desired; too-low resistance will cause insensitivity and low signal volume. Values as high as 10,000 ohms may be used but 5000 ohms seems to be optimum.

The second detector is resistance coupled to a pentode output tube which may be either a 47 or a 2A5. This is connected in the usual manner except that a 'phone jack is provided to open the circuit between the coupling condenser and the

pentode grid when headphones are plugged in, thus permitting headphone reception from the second detector output with comfortable signal volume. Loud speaker reception from the pentode output is also provided for. The speaker used is a six-inch dynamic that gives an excellent account of itself, both from the standpoint of quality and "quantity" of signal reproduced. This speaker, as does the general run, has an output transformer mounted directly on the frame, obviating the necessity of providing space for one on the chassis and assuring a correct impedance match. Another reason for selecting a dynamic speaker is that the field may be used as a filter choke, making unnecessary any external excitation and at the same time providing additional plate supply filtering.

As a tone control (which more correctly might be called a "high" eliminator), a .002-µfd. condenser is connected from the grid of the pentode to ground. This tone control could be made adjustable by the use of a larger condenser in series with high resistance, but by attenuating the frequencies above about 2500 cycles it was found that very little was lost in the fidelity of voice reproduction while the noise, which falls for the greater part in the upper band of audio frequencies, is reduced very materially. Thus intelligibility, which is the important thing, is considerably improved. With this condenser as shown, a receiver operated under extremely adverse conditions (racket from trolley cars, power lines, etc.), could be used with a fair degree of success whereas it was next to impossible to hear signals without it.

The power supply is built into the chassis, making the receiver complete and at the same time eliminating wiring from an external power pack. The transformer lies flat on the chassis with the winding and lugs protruding through for convenient connection. A transformer which supplies 350 volts at 50 ma. to the first filter condenser, together with the necessary filament windings, is quite suitable. A 30-henry 50-ma. choke, used in conjunction with the speaker field, and 20-µfd. of electrolytic condenser form the filter. Hum level is extremely low and is unnoticeable even on head-phone reception.

### CONCERNING CONSTRUCTION AND ADJUSTMENT

Some notes on the mechanical construction will assist in laying out a receiver of this type. The chassis, which measures 13 by 9 by  $2\frac{1}{2}$  inches, is made of sheet steel, although aluminum or brass could be used as well. If steel is used, however, it should preferably be cadmium or nickel plated to prevent rusting. The top and sides are cut in one piece and the sides folded down and riveted at the corners with small flaps. This makes a sturdy foundation on which parts can be mounted neatly and rigidly. The photographs show layout of the various sockets,

<sup>&</sup>lt;sup>2</sup> "What's Wrong With Our C. W. Receivers?" June, 1932; and "Receiver Selectivity to Match Present Conditions," Aug., 1932, QST.

holes, etc. This need not be followed to the letter but should be closely approximated because any arrangement which places the final i.f. stage or the detector in too close proximity to the receiver input is likely to cause feed-back with its resultant oscillation and distress to the builder. The sockets used are of the familiar wafer type which make a neat job and do not require much space. The coil mountings may be small brass brackets but in any case the coil should be

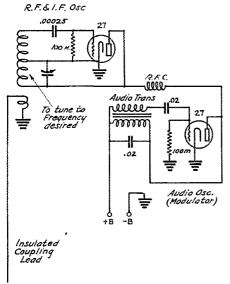


FIG. 4 — A SUGGESTED ARRANGEMENT FOR A MODULATED TEST OSCILLATOR FOR ALIGNING THE RECEIVER CIRCUITS

mounted rigidly to assure permanency of alignment and calibration. The coils are shielded with aluminum cans (diameter at least 2 inches) which should make a good electrical and mechanical contact to the chassis.

The wiring, especially those circuits carrying r.f., should be rigid (No. 20 solid push-back wire is used) to prevent frequency instability. Little more need be said on the construction as one generally likes to incorporate his own ideas. Then, too, there are often parts around the shack which are adaptable but necessitate small changes in general design.

In aligning the r.f. circuits it is well worth the time and few extra parts to build a small modulated oscillator with coils to cover the intermediate frequency and also the high-frequency band or bands for which the receiver is intended. The circuit for such a modulated oscillator is shown in Fig. 4. An output meter of some sort is also a material aid to precise adjustment. This may be a rectifier type a.c. voltmeter, which can be used to measure the audio output voltage. A 0-3 a.c. voltmeter connected across the speaker

voice coil is quite satisfactory. A vacuum tube voltmeter might be used for this same purpose or, alternatively, a good high-resistance d.c. voltmeter can be connected across the second detector plate resistor, thus measuring the rectified carrier. With the last, an unmodulated signal can be used. The method of aligning the receiver is fairly simple and if instructions are followed there should be no particular difficulty. Assuming an oscillator on hand which tunes to 465 kc. the i.f. transformers are first aligned, the procedure being the same as that given in previous QSTarticles. The strength of the oscillator signal should be down to prevent overloading or double peaks. An extremely simple "attenuator" adjustment is the variation in coupling of a length of wire between the oscillator and i.f. amplifier, this coupling being reduced by moving the wire away from the i.f. circuit as the transformer tuning is brought to peak. When this part of the receiver is aligned and working OK, we can start on the high-frequency input circuits.

Here again the test oscillator would be of valuable assistance, although in its absence a heterodyne frequency meter on the signal from a strong unfading station may be used for the purpose. The tuning condenser dial should be set to the place you wish the high-frequency end of the band to start, probably ten or fifteen dial divisions from the minimum capacitance end. The oscillator trimmer is then varied until the desired signal is heard, the dial readjusted for maximum response and, finally, the first detector and pre-selector trimmers varied until the loudest signal is heard or a peak reading is obtained on the output meter, as the case may be. The bandchanging switch is then thrown over to the other band and, without touching the trimmers the

	COH	DATA		
Coil	1.75-mc.	3.5-mc.	7.0-mc.	14.0-mc.
$L_1$ — 1st detector		26½ t	12 t	5¾ t
tor		26½ t	12 t	5¾ t
$L_3$ — Antenna . $L_4$ — Osc. Grid		8 t 2134 t	8 t 10 t	8 t 4.9 t
$L_b - Osc.$ Plate		10 t	8 t	8 t
Osc. Tracking Condenser C <sub>10</sub>		**		.005 µfd

dial reading for the high-frequency end of this band is noted. If it falls within a few degrees of the other band, all well and good; if not, it will be necessary to adjust the gap left in winding the oscillator coil until this condition is obtained. The gap may be moved a turn at a time with the thumb-nail—or an orangewood stick makes a handy instrument. Moving the gap toward the


(Continued on page 72)

August, 1933

# "Five-and-Ten" Oscillator-Amplifier Transmitters

By D. A. Griffin, W2AOE\*

PERHAPS the uninitiated might infer from the title that we intend to enter into a dissertation on the art of mass sales at low prices. Although most amateurs undoubtedly are familiar with the emporiums flaunting these



THE BASIC "STRAIGHT" OSCILLATOR-AMPLIFIER TRANSMITTER FOR 56 AND 28 MC.

The oscillator (right) is high-C with a push-pull TNT circuit and is inductively coupled to the push-pull neurralized amplifier (left). The coils shown are for 28-mc. operation.

famous words as meccas affording inexpensive means of adding to their collection of wire and haywire, "five and ten" conveys a more important meaning to the progressive experimenter. During the past two years a great deal of progress has been made developing equipment for use on five meters. This will continue as time goes on, with the pathway to improved results clearly indicated. Transmitters free from frequency

modulation or drift and receivers of the super-heterodyne type unquestionably deliver results unobtainable otherwise. Without doubt, then, an increasing number of amateurs will put such equipment into use.

On the other hand, the ten-meter band has suffered from a serious case of sleeping sickness. Five years ago, exceptional DX records were hung up 1 with equipment which to-day would be termed mediocre, what with the recent rapid strides in tube and apparatus development. However, we now find signs of a healthy awakening of interest in our 28-mc. territory. A few patient experimenters are making contacts and a considerable number of twenty-meter DX harmonics has been heard on this band.

And now that a goodly portion of the 28-me. band has been opened up for 'phone use, together with the fact that the last year has brought about the wide-spread use of stable

superheterodynes with extremely sharp i.f. amplifiers (the S.S. super works very well at 28 mc.), transmitter improvement is certainly in order. If we are to take advantage of the high selectivity and gain of such receivers, the transmitted signal necessarily must be pured.c. and free from drift. Frequency modulation must be eliminated if modulation is to be applied.

Particularly the A.R.R.L.

Cape Cod-New Zealand 28mc, tests reported in QST of

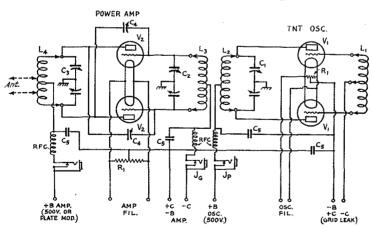


FIG. 1—CIRCUIT OF THE BASIC OSCILLATOR-AMPLIFIER UNIT

 $L_1$ — 1-inch inside diameter, 8 turns for 28 mc., 4 turns for 56 mc.  $L_2$  and  $L_3$ — 1-inch diameter, 4 turns for 28 mc. and 2

L<sub>2</sub> and L<sub>3</sub> — 1-inch alameter, 4 turns for 28 mc. and 2 turns for 56 mc. L<sub>4</sub> — 2-inch inside diameter, 6 turns for 28 mc. and 2 turns

for 56 mc. All above coils made of 3/16 inch copper tubing. C1 — Double-section midget condenser, 140-µµfd. per

1 — Double-section midget condenser, 140-μμfd. section.

R-AMPLIFIER UNIT January, 1929. — Εσιτοκ. C<sub>2</sub> — Same, 100-μμfd. per section.

C<sub>3</sub> — Same, 35-µµfd. per section, double-spaced. C<sub>4</sub> — Single 35-µµfd. midgets, double-spaced.

C<sub>5</sub> — R.f. bypass condensers, 0.001-µfd. or so. R<sub>1</sub> — 75-ohm filament center-tap resistors.

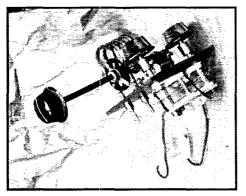
RFC — Hammarlund CH-8 r.f. chokes.

JG and JP — Single-circuit closing jacks.

V<sub>1</sub> and V<sub>2</sub>— Type 10 tubes for voltages indicated. Other UX type tubes may be used with reduced plate voltage.

<sup>\*3</sup> Oak Ridge Ave., Summit, N. J.

The purpose of this article is to describe the design of medium-powered stable transmitting equipment that is readily adaptable for use on both 28 and 56 mc. Because of the relatively high



A PLUG-IN GRID TUNING AND NEUTRALIZING UNIT CONVERTS THE TNT OSCILLATOR TO A NEUTRALIZED BUFFER AMPLIFIER

circuit efficiency required at 56 mc., we find equipment suitable for 56 mc. to aid materially in securing really good efficiency at 28 mc. As has been pointed out previously, our 56-mc. requirements for some time to come may be relatively simple. That is, the simple oscillator-amplifier type of transmitter will be sufficient. The special type of superheterodyne useful at this frequency employs an i.f. amplifier with fairly broad selectivity, so that the slight frequency modulation set up with the simpler type of oscillator-amplifier transmitter will not cause any serious difficulty.

Experimental work was started with a simple oscillator-amplifier shown in Fig. 1. The results checked with the theory very nicely, the stations worked on 56 mc. reporting "normal" signals. The transmitter was then shifted to 28-mc. c.w. and interesting improvement became apparent. W2JN, twelve miles distant, was worked with an R5 signal both ways, both stations employing superheterodynes. Only once have signals as

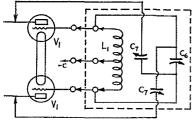


FIG. 2 - CIRCUIT OF THE ADAPTER UNIT

L<sub>i</sub> is the grid coil used in the oscillator, C<sub>i</sub> is a 50-µµfd. midget variable and the neutralizing condensers C<sub>i</sub> are each 20-µµfd. midgets. Flexible leads with clips connect to the plates of the respective tubes. Further details are given in the text.

strong as R2 to R3 been reported between these two points on 56 mc., probably because of the range of hills intervening. W2TP, twenty miles away and without such screening, reported an R6 28-mc. signal using a Single-Signal Super. Considerable frequency modulation was noted when tone was applied, but a very good signal was reported when the super-regenerative receiver was used. This indicates that to get started easily on 28 mc. for local work, super regenerators for reception and simple m.o.p.a. transmitters are the immediate answer. And there is the promising possibility of DX work with this equipment too. However, the better type receiver will be handicapped if the signals are of the wobbulated type.

The basic oscillator-amplifier unit is interesting in that it was designed to be completely universal. Both grid returns are brought out separately to binding posts, for instance, and both filament circuits are also brought out independently. With this arrangement, any UX-based tubes may be employed in the oscillator or amplifier. Either the final amplifier or both oscillator and amplifier may be keyed in the center tap, or it is possible to grid-modulate the amplifier by connecting a microphone transformer into the jack provided to measure the grid current. Class B plate modu-



THE EXCITER UNIT CONTAINS AN ELECTRON-COUPLED OSCILLATOR (LEFT) AND A DOUBLER STAGE (RIGHT)

This unit mounts below the other and is coupled to the buffer input by a low-impedance transmission line.

lation also may be employed without trouble, since the amplifier tank condenser and the neutralizing condensers are double-spaced to withstand voltage peaks. The outfit may be readily shifted from five to ten meters, or vice versa, merely by changing the coils, reneutralizing the amplifier, and tuning to a suitable antenna system.

To secure greater stability on 28 mc. and, at the same time, to provide sufficient excitation for the final amplifier on 56 mc., it was evident that a buffer amplifier would be necessary ahead of the final stage. To convert the TNT oscillator into a neutralized buffer amplifier, the rather novel gadget pictured in Fig. 2 was developed. G.R. 274-D plugs were mounted in a piece of bakelite 4 inches square so as to fit into the jacks used to plug in the TNT grid coil  $L_1$ . Since these plugs

are designed to take another similar set of plugs on the top, the grid coil may be connected right back into the circuit on top of the bakelite panel. The 50- $\mu\mu$ fd. condenser,  $C_6$ , then tunes the grid coil. The 20- $\mu\mu$ fd. neutralizing condensers,  $C_7$ , are cross-connected underneath the panel so that short flexible leads from these condensers connect directly to the opposite plates by means of clips fastened to the stubs on the plate-tank condenser stators. By removing the grid leak and substituting fixed "C" bias, and plugging in this grid tuning-neutralizing unit, the TNT oscillator is

changed into a neutralized amplifier in a few moments, its circuit being similar to that of the final stage.

the TNT With oscillator converted 11. neutralized buffer amplifier, the next step was the construction of a suitable driver unit. The ideal method. crystal control, was considered, but the complexity of the circuit was discouraging, unless 20- or 40-meter crystals were employed. Simplicity of design indicated the use of a self-controlled oscillator-doubler arrangement. The Type 59 in the familiar electron-coupled circuit, doubling in its plate circuit and driving a 46 doubler, was finally selected after considerable experimentation with a number of tubes.

Cathode oscillator bias is employed instead of the conventional grid-leak-condenser method. This resistor prevents the plate current from

creeping if the tube is loaded to the limit, the bias increasing automatically when the plate current tends to go up. As the plate circuit works into a relatively constant load, no trouble is encountered with frequency shift after the initial adjustment is made. The 46 doubler is of conventional design, with the exception of the use of a cathode bias resistor. At 56 mc., without the cathode

resistor the plate current would creep badly. In a minute or so it would draw over 100 ma, and cease to function as a doubler. The 300-ohm cathode resistor holds the plate current to a 60 ma. limit and sufficient output to drive the buffer amplifier at 56 mc. is obtained.

The problem of coupling the driver unit to the buffer-amplifier unit, with the two mounted in a rack and with approximately ten inches in height separating them, was taken care of by use of the low-impedance line coupling method recently described in QST.2 With a pick-up cou-

POWER AMP BUFFER 忙 OSC .- DOUBLER DOUBLER EL. ERFC. RFC. +300V. +400V.

FIG. 3 -- COMPLETE CIRCUIT OF THE FINAL R.F. ASSEMBLY

Circuit values additional to those given in Figs. 1 and 2 are as

-7 turns, 2½-inch inside diameter, tap at third turn from ground end. -2½-inch inside diameter, 5 turns for 28-mc. output and 3

L<sub>5</sub> — 2½-inch inside diameter, 5 turns for 28-mc. output and 3 turns for 56-mc. output.

L<sub>7</sub> — 3 turns, 2½-inch inside diameter, for 28-mc. output; 2 turns, 2-inch inside diameter, for 56-mc. output.

L<sub>8</sub> — 2 turns, 1-inch inside diameter. Mounted inside L<sub>7</sub>.

All above coils made of 3/16-inch copper tubing.

C<sub>8</sub> — 325-µµd. midget variable.

C<sub>9</sub> and C<sub>10</sub> — 140-µµd. midget variables.

C<sub>11</sub> — G<sup>10</sup> coulding.

nd C10 — 140-µµfd. midget variables. – Grid coupling condenser, 100-µµfd. mica fixed.

slightly smaller size than that used for the TNT oscillatorgrid coil on 56 mc., coupling to the 46 driver plate tank is not particularly critical. The clips on the buffer grid coil are connected two turns in from each end of the eight-turn coil for 28 mc., or threequarters of a turn in from each end of the four-turn coil for 56 mc. Both buffer and final amplifier neutralize easily, although to do a good job of neutralizing a thermo-galvanometer or similarly sensitive indicating device is necessary. On both 28 and 56 mc. the final amplifier is operated as a true Class C amplifier, with 70 watts input at 28 mc. and 40 watts at 56 mc., the buffer amplifier bias being adjusted to secure maximum output at 56 mc. When we consider that there is as great a difference in frequency between five and ten meters as

pling coil  $(L_8)$  of

there is between ten meters and the audio spectrum, the drop in tube and circuit efficiency is readily appreciated.

For operation on 28 mc., the oscillator generating circuit works at 7 mc., the plate circuit doubling to 14 mc. The 46 then doubles to 28 mc.,

(Continued on page 28) <sup>e</sup> QST, May, 1933, page 31; and June, 1933, page 34.

## Ten-Meter Band Hot!

Many Stations Report Successful Contacts—28,000-28,500 Kc.

'Phone Band Officially Opened to All

By Clark C. Rodimon, Managing Editor

ROBABLY more hours have been spent in hunting for signals on our ten-meter band with less success than on any other part of the ham spectrum. Yes, we have done our share. At the moment we seem doomed for an era of tenmeter QSO's (hence our desire to hasten scraps together for August QST) or our hunch is "seven sheets to the wind." We have been listening on ten meters for signals for the past five years, have heard a signal drop in and out before an identification was possible, but all in all it has been a mighty discouraging bit of listening. Just four days ago a W3 told us he heard our signal on ten last summer but didn't get around to telling us about it! That one meagre report would have kept us at it for another few months at least. Just two days ago — June 25th, we were aroused from some lethargic listening on 14 mc. for the elusive J signal (another pastime of ours) when the telephone rang and it was W1DF telling us that W9DZX was coming through R7 on "ten." In less time than it takes to tell it we were hearing this signal — honestly, this one signal coming through in all that expanse of stillness was about the keenest thing we ever heard — even though the signal was a rough r.a.c. After considerable calling W9DZX was raised with our 14-mc. set though the queer part is that W9DZX on a hunch went up to 14 mc. to see if anyone would answer him there! While working DZX we ran across W9HBD coming through R7 with a p.d.c. crystal signal - and that did cap the climax! W1DF heard W9EF R9.

Right here and now we want to know just how long this has been going on. We actually believe that if we had not heard this activity with our own ears it never would have been reported. Why is it that this dope doesn't come in? It is red hot news — something that is the most intriguing bit of work we have had anything to do with since preliminary five-meter work two years ago when its local aspects turned up. What's more — ten meters will more than duplicate 5 meters for local work — and without going to a mountain top to accomplish the feat.

A brief résumé is in order of what has been done on ten meters. Its DX possibilities are immense. In years gone by all continents have been worked from U. S. A. with much inter-continent work between F8CT and W2JN, as well as between South Africa and U. S. A. The tests made

at W1CCZ will be recalled where for a whole week W6UF was contacted during daylight with maximum signal strength at both ends—and with ZL2AC listening in to both ends of the conversations!

### SUCCESSFUL TEN-METER STATIONS

The rig at W9HBD starts out with a crystal and 247 on 80 meters and winds up with a WE-211-E on ten meters. This tube, it will be recalled, is the one with plate and grid chokes in the base and the same variety that used to cause so much trouble when we went down to the "short waves" (in the vicinity of 110 meters)! This shows that with care any ordinary equipment can be used just care in design and tuning up with low voltages. The antenna is a vertical fundamental which also acts as a guy wire to a pole mounted on the roof of the garage. W9HBD says, regarding recent work, "- tuned her down to 10 meters Saturday, June 10th for test with W2TP. He heard me QSA 5 R7 but I couldn't locate the band with my receiver so he reported back on 20meter 'phone. No more efforts were spent on this band until June 25th, when signals sounded very strong on 14 mc. While QSO W2TP we decided to try 10 meters once more. The result was a perfect 40-minute QSO which you fellows heard in Hartford. Also heard W4CJ testing 'phone previously."

W9HBD is old 9AZX of DX days in '24 and '25, and has been reported by W9BGO and W5RTW

"Bill" Short, W9EF needs no introduction to any 28-mc. story. He has been plugging at this band for five years that we definitely know of. He has done considerable DX with Europe on this band and is still at it. W9EF says, "— tell the gang that if 20 meters is alive with signals it is almost a sure barometer that 10-meter conditions will be okay."

W9EF writes that on June 25th at 10:45 a.m. C.S.T. he raised W2TP with signals R9 at both ends. W2TP then used 'phone for the first 'phone contact W9EF has had. W8EXX and W4UC were also heard as well as a W3. The power input at W9EF is 160 watts, which feeds into a 65-foot antenna. About 15 feet of the present 65-foot antenna is vertical and the remainder is horizontal. A full-wave indoor antenna is used for reception, the receiver being a two-circuit regen re-

August, 1933

ceiver with 2 stages of peaked audio. In closing W9EF says, "I honestly believe there is a big field in 28-mc. work. Patience will be required and if only a reasonable number of stations will give this band their attention their work will be rewarded. The old guard has been hammering away for a long time, have found out many interesting facts, but some new blood injected into the cause will add more stimulus to the work and help pep up the boys who grind away Sunday after Sunday with practically no encouragement from the rest of the amateur fraternity. Let's give ten meters an honest trial."

Another old-time 28-mc. man showed up on Sunday, June 25th, with a husky signal, and speaking of results, W9DZX says, "Heard W2TP R7 working W9HBD. Nearly all morning harmonics from WAZ were R5. 11:05 a.m. C.S.T. heard W9IFG R3 calling W9EGG but believe it was a harmonic. At 12:10 p.m. I worked W2TP and was reported R9. Later I called CQ and was answered by a NDC signal about 28,180 kc. who faded out before he signed. Nothing more was heard. A card was received from W1CKF reporting my signals on this band.

"The antenna at W9DZX for transmitting is 16½ feet long, voltage fed and horizontal in the attic. Another horizontal wire is strung up ¼-wave away and transmit in either direction, using

the back wire as a reflector."

The receiver at W9DZX is a simple 2-tube affair using 235 detector and 224 audio with plug-in tube-base coils. There are power leaks around which about ruin reception on 7 and 14 mc. but hardly affect 28-mc. work, but automobile ignition is a bad actor.

W1DF, operated by George Grammer, Asst. Tech. Ed., QST, has done considerable listening on this band — using an FB7 receiver with homemade coils. On June 25th the following stations were heard: W8DW, W9DZX, W9HBD, W9EF and W8AUP (?). On the evening of June 26th stations heard were: W4ZH, W4ZF, W4BHA, W4EG and NY1AB. It is known for a fact that NY1AB was on 14 mc. at the time, and from the signal strength of the others they are also suspected of being harmonics of 14 mc., with the exception of W4BHA who was R8.

### MISCELLANEOUS

From W8DYY we learn of his activity on this band, having been reported in Europe last year by G5QA. W8CTE reports having carried on a schedule with W7BAC on 28 mc.

On June 26th W1SZ heard NY1AB on 28 mc., having heard NY1AB on 14 mc. just a few minutes previously. A short call on 14 mc. and NY1AB verified our suspicions — he was transmitting on 14 and it was his second harmonic that was coming through R7! NY1AB is rigging up a final amplifier for 28-mc. work, using a diamond antenna pointed at New York.

On July 4th W1SZ rigged up a crystal control set and QSO'd W9EF, the final stage being a pair of 10's in push pull, exciting a fundamental vertical antenna.

From the R.E.F. we learn that the F stations are on ten meters every day at 0800, 1230 and 1830 GMT.

Apparently many stations have shown varying amounts of activity on this band at different times, harmonics are getting through as well as fundamental signals, but we have heard very little of it here at QST. We wish that all who are active or who are interested in this band would send in reports or communications to the Experimenters' Section, QST, 38 LaSalle Road, West Hartford, Conn.

# Flash—OKIAW Reports Successful 28-Mc. Work

JUST as we go to press we receive some real news from Europe — and are managing to squeeze it in. Seems as though the ten-meter band was opening up simultaneously all over the world.

OKIAW reports about 50 QSO's in six countries (see Calls Heard) since May 16th. The main transmitter used has an input of 35 watts and is crystal controlled. Both 'phone and c.w. are used, with the 'phone being reported R8 in France and England. OK1AW is on every day and reports that F8CT is R8 at 1930 GMT and starts fading until 2110 when F8CT is R2-3. OK1AB, OK2VA and OK2SI are also active on this band. The receiver at OK1AW is a simple detector and one stage audio.

There's no telling what will happen between now and next QST but one can expect anything—and the point is, we want to hear about it to report the good news. All that seems to be lacking now are stations at the correct distance for consistent QSO's—should this band be populated by stations from varying distances we feel confident that QSO's could be effected at about any time!

### Rocky Mountain Division Convention Acacia Hotel, Colorado Springs, Colo., August 26th-27th

PIKE'S PEAK Amateur Radio Association is sponsoring this convention and has prepared a program to enable all delegates complete enjoyment during the two days with business sessions the first day and social activities on the second day. Bring your ladies! Further information may be obtained from Carl C. Drumeller, Secretary, 411 N. Cedar St., Colorado Springs, Colo.

# Strays

W4AUW says he uses his buffer stage to polish up his tuning inductances. Ow!

## The Tool-Box 56-Mc. Transceiver


A Hand-Portable Five-Meter Station with a New Type Antenna System

By Thomas P. Leonard, WIAUJ-WICTM;\* and Calvin F. Hadlock, WICTW-WIFFR\*\*

HEN new apparatus is developed for use on any of the lower frequency amateur bands, knowledge of it spreads rapidly from one section of the world to another by means of DX rag-chews" on the air. This does not, however, hold true of five-meter apparatus. Because of the limited range, when improvements are made on this band the information is spread locally but, unless it is printed in QST, the rest of the country is not likely to hear about it.

There are two new developments that have justly become very popular around this section and which the authors feel are too good to be kept secret from the rest of the five-meter enthusiasts throughout the country. Hence we are going to pass along the dope. The first of these is a transceiver that works surprisingly well and is really portable. When this is used in connection with a new antenna system, the second item of equipment, astonishingly good results are obtained.


\*1170 Mass. Ave., Cambridge, Mass. \*\* 19 Garfield Terrace, Malden, Mass.



THE COMPLETE TRANSCEIVER FITS IN A "DOLLAR-STORE"

Type Tool-Box Having Inside Dimensions of 13½ by 5½ inches. Centered on the 6¾ by 5½ inch aluminum panel is the midge vernier dial for tuning, with the send-receive switch immediately below it. The knob to the left is for volume control and that to the right for the filament switch. Microphone and telephone receiver are combined in the W.E. handset, which fits into clips on the back of the case when not in use. The special Pickard antenna system used with the set may be rolled and packed in a small canvas bag. As the finishing touch, the proper licenses could be fastened to the inside of the cover.

One of the new transceivers is shown in the photographs. R. S. Briggs, W1BVL and W1ZZAW, of Dorchester, is the one who introduced this unit to the gang. The present arrangement is very nearly identical to his and he should be given full credit for the development. The circuit and specifications are given in Fig. 1 and the construction is shown by the photographs. It is entirely self-contained, with the exception of the mike and antenna. The "mike," a Western-Electric hand-set telephone unit, is pushed into two phospher bronze clips on the back of the case



ILLUSTRATING THE ASSEMBLY OF EQUIPMENT ON THE BACK OF THE PANEL Details of the arrangement are given in the text.

when not in use, while the antenna system may be rolled up and tucked away wherever convenient. Inside the case, left to right, are two Type 5308 45-volt Burgess "B" batteries, the transceiver unit proper, and the two dry cells for lighting the filaments and supplying the mike current. Five small slender flashlight cells, which provide bias for the Type 233 tube, are hidden in the corners around the two dry cells. The minimum inside dimensions for the case should be 13½ inches length by  $5\frac{1}{2}$  inches width by  $6\frac{1}{2}$  inches inside height with the lid closed. Of the three binding posts near the top of the panel, the lefthand one is for a simple four- or eight-foot antenna, while the other two connect to a two-turn pick-up coil between the two tuning coils and are used for the two-wire feeder of the special Pickard antenna system.

The midget dial is, of course, for tuning. The

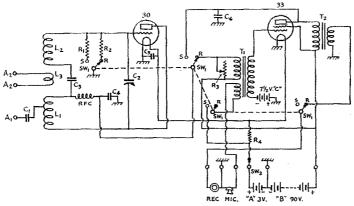


FIG. 1 — CIRCUIT AND SPECIFICATIONS OF THE TRANSCEIVER

.001-µfd. mica condenser.

3-plate midget condenser, two stator and one rotor, double-spaced (National STN-6).

– 100-µµfd. midget mica condenser. – .004-µfd. mica. C<sub>6</sub> – .002-µfd. mica.

Cb, C6 -

— 10,000-ohm 1-watt (transmitting grid leak). — 100,000-ohm 1-watt (receiving grid leak; may require variation).

10,000-ohm variable resistor (volume control).

2-ohm filament supply resistor.
 L<sub>2</sub> — each 5 turns about 5%-inch diameter, No. 14 enameled wire (adjust to cover the band).

2 or 3 turns, same diameter (coupling should be slightly adjustable).

- Radio-frequency tional R-100). choke, 21/2-millihenry

SW1-2-3-4 - Sections of four-pole double-throw jack switch. - Audio transformer with extra winding for micro-

phone (see text).

12 — Output transformer (to match telephone receiver).

knob at the lower left is a volume control, while the other knob at the lower right operates the filament switch. The three binding posts at the lower left go to the hand-set telephone unit, the middle one being common while the other two go to the microphone and the receiver. In the lower center is the knob which operates the four-pole double-throw jack switch, which changes the unit from a transmitter to a receiver.

Underneath the panel are the two transformers, one on each side of the four-pole double-throw switch. Two Isolantite sockets are used for the Type 230 and 233 tubes, this type of socket having more grip on the tube prongs than fiber, which seems to "give." There is consequently less danger of the tubes falling out during transit, since the tubes are mounted upside down.

Between the tubes is a tuning condenser which is just large enough to cover the band. Mounted on the condenser are two double-terminal lugs on which are soldered the two tuning coils. In the middle of the set can be seen the two grid leaks and the r.f. choke, connected between the coils and the switch. Five fixed condensers complete the circuit,  $C_1$  being a midget mica condenser mounted directly on the terminal lugs between the two coils. The dial is connected to the tuning condenser with a flexible coupling and a bakelite

shaft to eliminate body capacity. The aluminum panel in this model is only  $5\frac{1}{2}$  by  $6\frac{3}{4}$  inches.

Reasonable care should be used in selecting and laying out the parts, but there should be little trouble in getting the outfit to work properly. Good tubes are essential; poor results will be obtained with inferior tubes. When the outfit is working properly as a transmitter, it should be possible to light a 6-volt dial-light bulb with its loop placed in the field between the two

coils. When the mike is spoken into, this bulb should flicker considerably.

The transformers can be purchased, or adapted in the following manner:  $T_1$  is any ordinary interstage audio transformer with the addition of a 300-turn microphone winding;  $T_2$  is a 7000-ohm-to-15-ohm speaker output transformer (for use with the low-resistance telephone receiver).

When putting the receiver into operation, a strong hissing sound should be heard in the earphone. It will be noticed that no super-regeneration oscillator tube is used; super-regeneration is produced in the detector tube by the use of a lower value of grid leak than usual. To insure that the detector super-regenerates properly, condenser  $C_2$  should be a good mica condenser, condenser  $C_4$  should be mounted and grounded directly at the r.f. choke, the filament by-pass  $C_{\delta}$ should be mounted directly at the filament terminals and tuning condenser  $C_2$  should be mounted well away from the chassis. In one instance where the tuning condenser was mounted with screws to the panel, insulated only by washers, the receiver would not work. As noted under Fig. 1, the value of resistor  $R_2$  may require some variation from that given, although it has not been found especially critical. If these precautions are

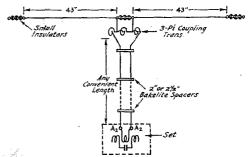


FIG. 2—ARRANGEMENT AND DIMENSIONS OF THE PICKARD ANTENNA SYSTEM USED ON THE 56-MC. BAND

taken there should be no trouble experienced in getting the receiver to operate properly.

There is another point that might be mentioned. This type of receiver radiates strongly when operating and it is recommended that it be used only for portable work. The type of receiver using a separate i.f. tube would be preferable for a fixed station — to reduce interference to other stations. Otherwise this receiver seems to be



W1AUJ-W1CTM OPERATING THE TRANSCEIVER WITH THE PICKARD ANTENNA SYSTEM

nearly the equal of the type with a separate super-regeneration tube, although slightly more fussy to get going.

Fairly good results can be obtained by connecting a four-foot wire at  $A_1$ . Much better results can be obtained, however, by connecting the feeders of the special antenna at  $A_2$ .

### THE PICKARD ANTENNA SYSTEM

The second piece of apparatus is the antenna system with its special coupling transformer. The system was designed by Dr. G. W. Pickard, who is well known to hams the world over. This antenna certainly is a definite improvement over any other system that has been commonly used on the five-meter band. The system consists essentially of a half-wave antenna with untuned feeders, an impedance match being effected by using a coupling transformer between the feeders and the antenna. This transformer consists of three "pi" coils with three turns in each. The three coils are placed side by side and make an auto transformer of nine turns wound continuously in the same direction, with feeder coupling taps taken off across the middle three turns.

To wind this coil, take some heavy insulated wire, such as the No. 14 rubber-covered used for open house wiring. Start from the inside and wind a three-turn spiral, taking a tap off at the outside. The inside diameter should be about a half-inch and the outside diameter of the coil about 2½ inches. Continuing on in the same direction from this tap, winding inwards, make another three-

turn coil beside the first one and from the end of this coil (the inside) take off the second tap. Continue on from this point, winding outwards in the same direction, another three-turn "pi," producing three coils of three turns each, lying side by side.

Then tie the whole thing securely with string. The antenna is connected to the two taps while the feeders are connected to the two ends of the coil, as shown in the schematic diagram. For the 56-mc. band, the length of each of the two halves of the antenna should be somewhat less than four feet because of the loading effect of the center coil, about 43 inches being usually correct. The feeders should be spaced about 2 to 2½ inches for No. 14 wire. If smaller wire is used, the spacing should be decreased in proportion. The set end of the feeders connects to the two- or three-turn pick-up coil previously described. The feeders can be of any length necessary.

A considerable number of these sets are already in use around Boston and many more are under construction. Following is a list of some stations which have these transceivers in operation: W1CTM, W1FFR, W1GGG, W1DRK, W1EMD, W1ZZAW, W1BNT, W1HAW, W1DZI, W1VA, W1HC, W1CG and W1EUZ. There are probably many others. Some of the "DX" worked with these outfits is as follows: W1CTM to W1CTW (about 11 miles); W1EMD to W1KH (about 16 miles); W1DZI to W1CSP (approximately 20 miles); and W1ZZAW to W1DPP (about 31 miles).

### Pacific Division Convention

Hotel Saint Claire, San Jose, Calif., September 2nd-4th

SANTA CLARA County Amateur Radio Association knows how and the prepared program confirms the assertion. The price: \$3.00. Arrangement with the hotel management makes it possible to obtain accommodation as low as \$1.00 per person when several occupy one room; single room, one person, \$2.50. The speakers: Earl R. Meissner, Dr. Terman, Frank Jones and Ralph M. Heintz. Write E. R. Booker, Chairman, P. O. Box 734, San Jose, Calif.

### Club Directory Available

A directory of the local amateur radio societies affiliated with the League, showing their times and places of meetings, is available to members upon request, enclosing three cent stamp, please. Address the Communications Manager. Traveling amateurs will find this list helpful in visiting other clubs.

## An Electronic Divertisement

### Exposing a New Principle and Its Practical Application

By Alfred H. Miller, Jr., W3BJL\*

O TRACE properly the development of wireless telegraphy it would be necessary to go back some hundred years, to Michael Faraday's discovery of electro-magnetic induction. However, that would require more time than is available so we will have to skip over all that for the present. For the same reason we shall quietly pass over all the early struggles of such men as Maxwell, Hertz, Marconi, Alexanderson, De Forest and a host of others.

Instead, let us take up the subject of this article, namely, The Romantic Life of the Electron, and its practical application to amateur radio. Strange as it may seem, this subject is not entirely new, dating back as it does to the time of William Shakespeare. Besides being somewhat of a writer, Shakespeare was an ardent experimenter, and records recently brought to light would seem to indicate that William was one of the first. When he was not busy writing, the records show that he could always be found in his laboratory. Early one bright September morning, Tuesday the 18th, 1621, to be exact, Shakespeare discovered what we now know to be electrons. His first observations were somewhat of a surprise, and as this is not a discourse on eugenics or pyschology we cannot go into all the details. However, let me assure you that some aspects of his discovery are quite interesting.

The fact that impressed him the most was the startling romantic tendencies of these busy little people. Further experiments and observations of the electrons enabled him to reach the conclusion that the electrons mated very early in life, settling down to domestic harmony in a perfect state of monogamy. They remained this way always, until their sad but final decomposition. No divorce, love-nests or scandals ever disturbed their peaceful existence.

Curious to exploit his discovery still further, Shakespeare one day succeeded in separating an electron from its mate, to observe the reaction. The separated male was placed in the company of several very attractive, and as yet un-mated "lady electrons." True to William's expectations, the separated male ignored the seductive sirens and remained in a corner, pining in vain for his lost mate. This gave Shakespeare the idea for a new story, and he dashed out of his lab to write the now famous "Romeo and Juliet"

Here the record ends abruptly. Shakespeare \*6429 Cherokee St., Mt. Airy, Philadelphia, Pa.

finished the story of "Romeo and Juliet," but before he could return to his laboratory to finish the experiments, he was stricken with fever, and quietly passed out of this life. His last thoughts were turned towards the problems of the electrons.

The records reached this country in some unknown manner, and remained hidden until my esteemed friend, Dr. Twadington X. Quagmite, found them covered with dust, in an attic in New Rochelle early in 1879. Dr. Quagmite, well known in scientific circles, both here and abroad, is Professor of Xerophthalmia at Bolognae University.

He has spent (or should I say mis-spent) the last 52 years in furthering the early experiment of William. As Shakespeare was made immortal by his writings (so I think), Dr. Quagmite will go down in history for his contributions to amateur radio.

Knowing that the main characteristic of the electrons was their constancy, Dr. Quagmite gathered some few hundred males and females



(Photo Courtesy Dr. Quagmite)
MILLY THE AMPERE—HENRY THE CHOKE
Magnified 50,000 106-6 diameters

together when they were quite young. These he introduced to each other, an action, by the way, entailing much patience and diplomacy. When the couples were all happily married and settled down into what is known as an electronic marriage, Dr. Quagmite quietly and on tip-toe, late at night, would sneak up on a young couple and deftly, with his tweezers, imprison them. The young husband went into one bottle and the blushing bride into another. In this manner over a period of years he has caught and bottled some five or six thousand electrons.

If this method seems cruel to you, this ruthless breaking up of homes, please try to overlook the Professor's actions, and forgive him in the interest of science. The Professor has confided to me, with tears in his eyes, that the reproachful look of these tender little people has often tempted him to give up his experiments, but then he sighs and says, "Science must advance, and as an ardent pupil I feel it my duty to carry on, regardless of my conflicting personal emotions." A real trouper, the Professor, with him the show must go on.

If you have not already guessed it, Dr. Quagmite had at last found a use for this romantic tendency of the electron. Let us turn for a minute from the Professor to radio.

How many of us have just settled down for a swell QSO, adjusted the old cans, opened up the log and raised a station, only to be called to the 'phone? Very annoying, isn't it? Well from now on, thanks to Dr. Quagmite, your worries are ended. With the aid of this simple (?) hookup and a few odds and ends of junk lying around the shack, you can free yourself forever of this trouble.

To begin with we have a small block of wood, which may be the bottom of a cigar-box, a small section of the dining room table, or the piano; in short, any small wooden object that is handy. It is mounted on the operating table within reach of the operator. The block had five contacts,

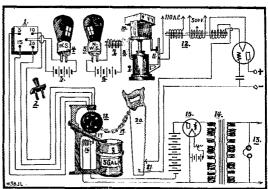
5, 10, 15, 20, and a center one. When called to the 'phone, make a hasty calculation of the approximate speed at which the other station is working you and take plug (2) inserting it into center of block. We will assume the incoming signal speed to be about 15 words per minute. Of course the other speeds could be used but we will use 15 for the explanation. The other contact of plug (2) is then inserted into the hole (15).

For the present disregard the numbered circuit and follow the center circuit, comprising battery (3) and the tube W.S. (4) This tube and its companion N.W.S. is the result of Dr. Quagmite's research. In the tube (4) marked W.S. (meaning Window Shade) is imprisoned a ravishing female electron, pining for her mate.

When the center contact is closed, battery (3) energizes small motor in top of tube which raises window shade exposing fair damsel to view of her mate in opposite tube (5) N.W.S. (meaning no window shade). Mate, of course having nothing to do all day but look out the window spies her immediately. Knowing that he cannot reach her, and feeling very depressed, mate rests elbows on window sill and gazes longingly at the fair vision across the way. This action on his part closes contacts on window sill energizing circuit composed of battery (6) and electromagnet (7) releasing catch (8) allowing platform of hydraulic jack (9) to descend slowly. At this

point it might be wise to mention the fact that the platform of the jack is weighted down by the old "B" batteries (10), incidentally, about the only use that I have ever found for them. As platform descends, sliding contact (11) closes circuit in primary of power transformer (12) turning on the power for the transmitter.

We are, of course, still talking on the telephone, but the transmitter is now all turned on, filaments lit and ready for operation. Now we turn to the output of the receiver (13) it not being necessary to show the whole receiver. Shunted across the fones or speaker, is a new transformer called the "dit-dar-dit-dar-dit... dar-dit-dar"



transformer (14). The secret of this transformer is very simple when once explained. If you will be kind enough to notice, the windings are wound in the form of that well known signal, dit-dar-dit-dar-dit . . . dar-dit-dar. The received signals are of course passing through this transformer all the time, in a very weak condition. However, when the station working you gives the final signal dit-dar-dit-dar-dit . . . dar-dit-dar, the primary and secondary circuits being wound, and consequently tuned to resonance a much larger amount of current is induced into the secondary. This strengthened signal then passes through amplifier (15).

At this point I would like to mention that in early experiments a push-pull amplifier was used, but further trials showed that a single 245 would answer the purpose just as well.

Return for just a minute to the four circuits on the left. Remember we have plugged in the square block, at the approximate speed of the station being received, which in this case was about fifteen. The amplified signal has now passed through the 245 tube (15) and energized electromagnet (16) which releases trigger (17) allowing hollow iron ball (18) to roll down incline into tank of water. A five-gallon tank will be of sufficient capacity for our purpose. By closing the circuit at the left we have opened a small valve

(Continued on page 70)

# Amateur Radio at A Century of Progress

NOR one solid year the World's Fair Radio Amateur Council has been working night and day to put over the amateur exhibit at the World's Fair. The result is well worth their effort. Two thousand square feet of exhibit space were secured in the Travel and Transport Building. On long counters all along the four sides of the exhibit hall are arranged the exhibits of the various radio manufacturers. In the center of the hall are located the transmitters of W9USA-W9USB, most-discussed of amateur stations at the present time.

Among the exhibitors whose products are displayed on the long counters are the A.R.R.L., Bliley, Burgess, Chicago Transformer, Eveready, Instructograph, Johnson, Kenrad, Lincoln, Littelfuse, McMurdo Silver, Midwest, National, Raytheon, RCA, Sangamo, Shakeproof and others whose exhibits were in the process of being mounted at the time this information was com-

piled.

The two transmitters and the two operating positions of W9USA and W9USB are located in the center of the Exhibit hall. The largest rig has an input of 1000 watts, while the smaller one is rated at 200 watts output. This installation operates on either c.w. or 'phone. National and Silver receivers are used at the two operating positions. A safety power switch is included in the center of the table for emergency use; likewise, a duplicate switch is installed at the information

desk as an extra precaution.

W9USA and W9USB are on the air 24 hours daily, keeping reliable schedules in nearly every state. As a result of the fine cooperation received from amateurs contacted daily, traffic from World's Fair visitors is being delivered in a business-like manner and as soon after filing as possible. No rubber stamp messages are accepted. At this time an average of 100 messages per day is being transmitted over W9USA, with the messages received running about the same amount. Traffic for Chicago and suburbs, including people visiting the Fair, is delivered immediately, while other traffic to the state of Illinois is transmitted over a state network. Operators on duty at W9USA are W9HYI, K7VH, W9CYD, W9BYL, W9AIO, W9VS, W9DOU and W9CGV. Ed. Wilcox, W9DDE, is communications manager on the Council, while Forrest Wallace, W9CRT, acts as traffic manager of the stations, in addition to his other duties on the Council's publicity staff. Laddie Smach, W9CYD, is chief operator.

The radio amateur exhibit is located on the second floor of the Travel and Transport Building, near the 31st Street entrance to the Fair. At this writing, the first of July, this exhibit has been viewed by 40,000 persons. Amateurs from every state in the Union and from Canada, Jamaica, Panama, Hawaii and Alaska have placed their calls and signatures in the registration book. The remaining months of the Fair, and in particular the World's Fair A.R.R.L. Convention during August 3d, 4th and 5th, should see many other thousands of amateurs viewing this extensive and

elaborate amateur radio project.

Last minute news from the World's Fair Radio Amateur Council states that the following world famous radio men have been definitely scheduled to speak on the program of the World's Fair A.R.R.L. convention August 3rd, 4th and 5th: Fred Schnell, W9UZ, Don Wallace, W6AM, F. Dawson Bliley, Bliley Crystal Co., Kendall Clough, Clough-Brengle Laboratories, Art Collins, Collins Radio Co., L. A. Hammarlund, Hammarlund Mfg. Co., James Millen, National Co., Prof. J. W. Fox, Iowa State College, Mc-Murdo Silver, H. F. Waring, Chief Engineer Milwaukee Police Radio, A. J. McMasters, G-M Laboratories, H. D. Hayes, U. S. Inspector in Charge 18th District, A. A. Hebert, A.R.R.L., and others whose names are equally well known will be added up to the time the convention begins. -C. B. D.

### "Five-and-Ten" Oscillator-Amplifier Transmitters

(Continued from page 20)

driving the neutralized buffer amplifier on the same frequency, which in turn excites the final stage. To shift to 56 mc. the oscillator generating circuit is shifted to 14 mc., doubling in the plate circuit to 28 mc. The 46 now doubles to 56 mc., followed by the two neutralized stages on 56 mc. Various combinations of doubling and tripling were tried, but the set-up outlined gives the best results. The coupling coils between the buffer and amplifier stage are set at righ tangles, closer coupling resulting in decreased output.

With this arrangement, immediate improvement in results was noted. W2TP reported the signal "QSA5 R8 crystal" on 28-mc. c.w. with the S.S. receiver. "Broadcast quality" was the report on 56-me. 'phone using a Class B 210 modulator with a good speech amplifier system. Although lack of time has prevented any hunt for 28-mc. DX to date, this can be expected to follow as the number of active amateurs working on this band increases and time is taken to do

some intensive listening in.

## Strays "

W8BOR says he's been hearing a good many Ed Wynne notes lately - the kind that break and jump from one tone to another!

# Modernizing the Long-Wave Receiver

By Hugo A. Bondy, W2CMY\*

T MAY seem somewhat trite, in these days of ultra-high-frequency development, so much as to suggest thinking of the low frequencies. However, to the amateur who is interested in what goes on at sea (and most of us are) and to the ex-commercial who likes to keep an ear peeled to the doings of the old gang on "600," a good long-wave receiver is a source of great en-

joyment. Despite this interest, however, one seldom encounters a receiver of this description in a ham shack.

Those receivers that have been built have generally fallen far below expectations, usually because of the low-gain low-output vacuum tubes that have been with us in years past. But with the new types now available it is possible to construct an excellent long-wave receiver with a minimum amount of gear.

In designing this receiver the following standards were set as those to which the receiver would have to conform:

- 1. A.c. powered and selfcontained.
- 2. Tuning range from the high-frequency end of the broadcast band (200 meters) to the longest commercially-used wave length (19,000 meters). This wide range was desired to cover the long-wave stations transmitting press, stocks, weather reports, time ticks and transoceanic traffic.
- 3. Loud speaker output comparable to that of a broadcast receiver.

With these three points in mind, the problem was tackled from several angles. Honeycomb coils were decided upon in the early stages of development, as the most effective means of doing the job. Tapped inductances would have proven too bulky, and they would not have given the degree of control over sharpness of tuning that is essential in 600-meter work and which is gained through the use of the honeycombs. A standard back-of-panel mounting is used for the coils. A stage of t.r.f. was tried in the early models but was dispensed with finally as being unnecessary.

The receiver is self-contained in a can made of 1/16-inch aluminum, whose dimensions are 13 inches wide, 10 inches high and 8 inches deep. The receiver is assembled on a steel chassis of the

\*123 Phelps Road, Ridgewood, N. J.


midget broadcast receiver type, a three-inch deep sub-base cavity housing the power transformer, filter chokes and the filter condensers in addition to the usual sockets, resistors, etc. The entire cabinet has been finished with French grey Duco.

The diagram is shown in Fig. 1. It is, in itself, nothing startling. Use is made of the now ancient and venerable three-circuit tuner with regenera-

tive detector using a 58 and a power audio stage with a 47 in the socket. The constructional details should not require much explanation and any amateur should experience no difficulty in duplicating the job.


Provision is made for either series or parallel tuning in the primary circuit, the switch  $SW_1$  being provided for this purpose. This is a multiple affair consisting of a s.p.s.t. switch and a s.p.d.t. switch assembled together. For wavelengths between 200 and approximately 4000 meters series tuning is used while for longer wavelengths parallel tuning is employed. In the case of the medium waves the purpose is

to tune below the fundamental wavelength of the antenna and the added inductance of the primary or antenna coil. In the case of the long waves



THE LONG-WAVE RECEIVER IN MOD-ERN DRESS AND WITH NEW FEA-TURES

The venerable three-circuit tuner using honeycomb coils is combined with new type a.c. tubes and a built-in power pack. The vernier dials operate primary and secondary uning while the upper small knobs control the primary-secondary and tickler coupling. The other controls are regeneration, volume, tone and the power switch.



SHOWING THE LOCATION OF THE HONEYCOMB COIL ASSEMBLY AND ABOVE BASE COMPONENTS

The screen-grid detector in its shield is at the right.

with parallel tuning, the function of the condenser  $C_1$  is to tune above the natural wavelength of the antenna and coil combination.

For stand-by purposes, as when the receiver is left tuned to the 600-meter band (585 to 615 meters, to be exact), the coupling between  $L_1$  and

 $L_2$  is made tight by means of turning the "coupling" control to the right. For traffic copying on 600 in QRM (which is always with us, as on 40) and in ORN, the coupling is made loose by swinging  $L_1$  to the left. A definite ratio exists between the degree of coupling between the primary and secondary circuits and the amount of capacity used to tune the primary circuit. When shifting from tight to loose coupling the capacity of  $C_1$ must be increased to hold the signal, and vice

As a rule the position of the tickler  $L_3$  is set for

Dyn Spkr.

the particular set of coils in use, and the degree of Fances or Mag. Spkr. regeneration or oscillation is controlled by means of the screen-grid series resistor  $R_3$ . The resistor method of oscillation control provides smooth operation with a minimum of detuning effect.

The means of controlling the volume in this receiver, though not exactly orthodox practice, was found to do the job very nicely. In fact it was tried on a short wave receiver as well. There too,  $R_2$  functioned with success as a cathode series resistor.

A goodly sized sky wire is required with any long-wave receiver, an 80meter Zepp answering this purpose

very nicely.

This receiver has been in operation, at W2CMY during the past winter, with exceptionally good results. WAX, WOE, WPR, VPN, VQI, VRT, CLA, NBA, and NAX have put in R9 signals with a high degree of consistency, at night all winter long. Not infrequently we have been honored with signals from KSE and KPH, on the West Coast. All of which, for 600 meters with all of its QRM — isn't so bad.

7777777 Chassis

FIG. 1 ., L2, L2 — Honeycomb coils. (See table.) .4 — R.f. choke, 250-mh. (Hammarlund RFC 250).

Audio coupling impedance 800-h. (or audio trans-- Audio coupling impedance 800-h. (or audio tra former with primary and secondary in series).

2.— ... 001-ufd. (43-plate) variable condensers.

- 250-upfd. mica grid condenser.

- .1-ufd. 300-v. (tubular type) by-pass.

- .001-ufd. mica by-pass.

- I-ufd. 150-v. by-pass.

2.— .1-ufd. 350-v. tubular.

- 5-ufd. 50-v. (tubular) electrolytic by-pass.

- 2-ufd. 300-v. coupling condenser.

 $C_10 = 2 \mu_1 d_1$  300 ·· coupling condenser.  $C_{11} = 3 \mu_1 d_2$  300 ·· (tubular) by-pass.  $C_{12}$ ,  $C_{13}$ ,  $C_14 = 8 \mu_1 d_2$  500 ·· electrolytic filter condensers.  $R_1 = 5 \cdot \text{megohm } 1 \cdot \text{must}$  grid leak.

- 5000-ohm potentiometer (gain control).

50,000-ohm potentiometer (regeneration control). 60,000-ohm 1-watt (divider resistor).

- 250,000-ohm 1-watt (plate coupling resistor). - 1 megohm 1-watt (grid coupling resistor). - 15-ohm filament center-tap resistor.

– 500-ohm 1-watt bias resistor

- 250,000-ohm potentiometer (tone control). - Output transformer (pentode to speaker voice coil). - Power transformer (250 v./5 v./2½ v.).

D.p.d.t. primary tuning condenser switch.
S.p.s.t. power switch.

### HONEYCOMB COIL COMBINATIONS

Wavelength Range	(Turns)	$L_2$ $(Turns)$	Ls (Turns)	SW1
250 to 700 meters	75	50	35	series
450 " 1500 "	150	100	75	44
700 " 2200 "	200	150	100	41
1100 " 4000 "	300	250	150	**
2200 " 4700 "	200	300	150	paralle
2500 " 8500 "	500	500	200	**
3000 "15000 "	750	750	300	**
6000 "21000 "	750	1250	500	• •

Note: Choice of Lis dependent on the length of an tenna used.

### Midwest Division Convention

September 2nd and 3rd, Melbourne Hotel, St. Louis, Mo.

7HO remembers the first big convention held in St. Louis in 1920? Some of the men who helped put over that convention are in charge this year; moreover, it is the concerted effort of the Hannibal Radio Club of Missouri; Mound City Radio Club, the O.B.P., St. Louis Amateur Radio Club all of St. Louis and the South Missouri Amateur Radio Asso. The official convention will be held on Saturday and Sunday but as Monday is a Holiday the Committee will make special efforts to entertain those desiring to stay over. A special invitation is extended to the ladies. Hebert of A.R.R.L. and Schnell of Chicago will speak. Harold Gray of the Byrd Expedition will relate the Antarctic experiences. Remember, trips galore, entertainments a plenty, and all for \$3.00. Register in advance and participate in a special prize. The Royal Order of the Wouff Hong ceremonial will be given Saturday night and the big banquet on Sunday night. Write to Dr. Chas. L. Klenk, Chairman Convention Committee, 3148 Haliday Ave., St. Louis, Mo.

# Automatic Overload Protection and Push Button Control

By E. and C. Seiler, W8PK-W2EB\*

HE system of automatic overload protection and push-button control to be described was developed as the result of blowing up too many dollars worth of radio equipment during the past few years at W8PK and W2EB. On one occasion back in 1925 we were working a pair of 204-A's in a self-rectified circuit on 20 meters. The tubes were beginning to show signs of weakness under the strain of 2500 volts

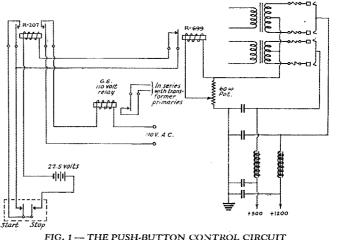
and the grid wires shorted to the filament. The tubes blew up and so did a perfectly good 2-kva. transformer. At another time a fiftywatter which had had its base removed in 1924 for some 5-meter work (removing bases of tubes was an old Spanish custom in those days) and which had to have a copper tack driven into the glass envelope at the point where the plate lead protruded - yes, the plate lead broke at the point of exit during the process of removing the base — took a deep breath of autumn air through the hole made by the copper tack. The filament wilted - and so did a 750-va. transformer. On still another occasion we blew up four 210's, three milliammeters, a plate transformer and a pair of rectifier tubes. After this loss we

started using crude fuses in the high-voltage leads. They were not very satisfactory, however, because it took time for the fuse to burn out and even though the time was but a few seconds, we kept on losing equipment.

Three years ago we decided to put to work a system of control for starting and stopping the transmitter and have it automatically shut off the power supply in the event of an overload. The system is fool-proof throughout and has never missed fire except when the battery went dead. Three relays are required to do the job, as shown schematically in Fig. 1. The 110-volt a.c. relay is a General Electric Type G-2; the other two are Western Electric R-207 and R-699 relays. Two small Yaxley push-buttons are needed, one (start) making contact when pressed, the other (stop) breaking contact when pressed. A 221/2volt "B" battery is used to operate the R-207 relay; since this relay will operate with only one \*60 Rolling St., Lynbrook, L. I.

milliampere through the winding the "B" battery lasts at least a year even though the control is used every day. The 60-ohm potentiometer was made by putting a 20-ohm rheostat in series with a fixed 40-ohm resistor.

When the "start" button is pressed the R-207 relay operates, closing the two sets of contacts which are normally open. This causes the relay to lock through one set of its own contacts and



The potentiometer setting determines the current at which the overload relay, R-699, will operate and shut off the primary power.

through the normally-closed contacts of the R-699 relay. The 110-volt relay operates under control of the second set of contacts on the R-207 relay. The R-207 relay can be released by pressing the "stop" button or by the opening of the contacts on the R-699 relay when an overload occurs.

The 60-ohm potentiometer is the means of adjustment for different overload currents. Practically the total plate current of the complete transmitter flows through the potentiometer. For example, the potentiometer may be adjusted so that the relay will operate when, let us say, a 300-ma. current flows through the resistance. Now if for any reason a current of 300 ma. or more flows through the potentiometer the R-699 relay operates, opening its contacts and in turn releasing the R-207 relay. The 110-volt relay, being under control of a pair of contacts on the R-207 relay, also releases and shuts off the power supply.

Additional protection is provided when operating on 'phone. This protection consists of two more relays which are connected into the circuit as shown in Fig. 2. Class B modulation is used for the 'phone job, and to make certain the load is always on the Class B output transformer before plate voltage is applied to the audio system, the

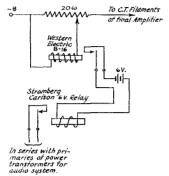


FIG. 2—A CONTROL CIRCUIT FOR CLASS B MODULATORS

To prevent possible voltage breakdown in the output transformer should the modulator receive excitation with the Class C amplifier load removed.

control relay B-16 is connected in the last amplifier stage. Since a few seconds are required for the crystal to start and for power to appear in the final amplifier the output transformer would be unloaded during this interval. However, no damage can be done to the output transformer when using the automatic control since the voltage cannot be applied to the audio system until after the final stage is drawing plate current. When 'phone is used the potentiometer is set to take care of the additional current required by the audio system.

This system has been in constant use at W2EB for three years and has not given a moment's trouble. It has prevented plenty of grief and saved lots of equipment. We are now using it at W8PK, where it is proving to be equally reliable.

### Silent Kevs

It is with deep regret that we record the passing of these amateurs:

Milton E. Adams, W9AQG, Minneapolis, Minn.

Scott Biggs, W5AXG, Jackson, Miss. Edward P. Getter, ex-8AIM, Dayton, Ohio

Wm. E. Maguire, W6CFA, Olinda, Calif. Sylvester Miller, ex-9UR, Aurora, Ill. Headley Peake, W3DDE, Big Stone Gap, Va

Chester Tworkowski, WSECD, Detroit, Mich.

### **NEW REGULATIONS!**

THE Federal Radio Commission on June 23d enacted complete new amateur regulations.

At request of the A.R.R.L. Board, effective immediately the 160-meter 'phone band is widened to read 1800-2000 kc., and the bands 28,000-28,500 kc. (a fourth of the 10-meter band) and 400-401 mc. are opened to 'phone for all amateurs. You may GA with voice on these frequencies anytime you wish.

The remaining regs are effective October 1st. Highlights:

Station licenses only to those who qualify as operators and who own or control apparatus. Separate operator licenses for those who have no station, but no separate station license for non-operators.

As per Board's recommendation, adequately-filtered d.c. power supply required on all stages on frequencies below 14,400 kc. (all wave lengths down to and including the 20-meter band). Tone-modulation permitted above 28 mc. (10-meter and 5-meter bands — and 34 m.).

Every licensee entitled to operate a portable without special license, under same call, per simple new rules. No more separate portables.

Amateur mobile authorized on aircraft only, on 56-mc. and 400-mc. bands only.

No change in communication ("traffic") regulations.

No change in existing licenses until they expire, but new license system for new-comers and for renewals as either op or station license expires. Station and operator business combined in one application, one examination; all papers to be graded in Washington; ultimate result, one combined station-and-operator license issued from Washington, term 3 years.

Extra First Class license abandoned when expired. New op licenses endorsed Class A, Class B or Class C. Class A is unlimited, i.e., includes unlimited 'phone, like present First Class. Classes A and B only by personal examination as now, compulsory within 125 miles airline of the 20 district offices (see list, p. 33, QST, December 1932, or License Manual) or of Washington, St. Louis, Pittsburgh, Nashville, Oklahoma City, San Antonio, Columbus, Des Moines, Cincinnati, Cleveland, Schenectady, Winston-Salem. Outside that range, eligible for Class C by mail, same

(Continued on page 42)



# STRAYS



Everett L. Battey, W1UE, and Miss Louise Hyneck of Hartford, were married on July 1st. The A.R.R.L. Ass't C.M. will continue to be on the air from W1MK and W1UE. All hands please note that a 100% ham picked RM NITE for the big doings. The whole field organization gang extends best wishes to "Ev," the latest member of the Hq. staff to join the ranks of the benedicts.

Miss Lillian M. Salter, well known to all hams who get C.D. bulletins as LMS, is talented in musical interpretation as well as extremely competent in handling details of A.R.R.L. communications organization. Miss Salter played the wedding march.

If your receiver gets an overdose of r.f. whenever the transmitter goes on the air, try connecting a neon lamp between the antenna and ground terminals on the receiver. When the gas in the bulb ionizes it tends to minimize the r.f. voltage getting in at the receiver input terminals. Possibly the operation of the bulb can be improved by removing the resistor in its base. This suggestion comes from Lieut. Hansen of Byrd Expedition fame.

Needless to say, the neon bulb won't be of much help unless the receiver itself is completely shielded.

Two new songs from W1EOP:

- The A.C. Song: "Ho, HUM, Spring is here now."
- 2. The Class B Song: "It ain't worth a thing if it ain't got that SWING."

One of our favorite errors (or is it the printer's favorite?) cropped out again in June QST—"serious" filament operation in "Transformerless Plate Supplies." Yep, we heard about it from the gang!

One of W8DJE's SWL friends claims that DJE is always coming on "all of a thudden."

W9EDI, taking the examination for his Extra First ticket, forgot the penalties for various violations of laws and regulations. So he wrote, "Too darned much to take a chance."

He got his license!

VEIAV had the tough luck to lose his home by fire not long ago, and along with it went a collection of QSL cards that had been accumulated over a period of six years. The OM would appreciate it if any of the fellows with whom he has QSO'd in the past would send along duplicates.

Copper cans from defunct Mershon 5–5–5 and 8–8–8 condensers make excellent coil cans when cleaned, especially for sets using plug-in coils, since the cans are plenty large. (Same goes for the aluminum cans used on other makes of condensers.)

W1ALE recommends the following formula for putting photos on QSL cards by the method described by W9ANZ in QST for March, 1932:

- A. 1 part potassium ferricyanide
  - 5 parts water
- B. 1 part citrate of iron and ammonium
  - 5 parts water

Dissolve the two chemicals separately and then mix in a dark room. The rest of the process is the same as that used by W9ANZ.



And now we have "the heaviest ham" in the Roanoke Division. W.N. Bray, W4BYA (left) and Charles H. Stout, W4CS (right) are reputed to be first and second largest hams in North Carolina, and they challenge amateurs throughout the entire U.S.A. Mr. Bray's weight is 320 pounds, and Mr. Stout's is 280 pounds.

It pays to advertise, perhaps. One would-be ham, who had connected his code-practice audio oscillator to a loud speaker, called a few practice CQ's one evening, was overheard by a couple of hams riding by, and had an entirely unexpected "personal" QSO.

W4NI had an argument about electricity with his physics instructor at school, and finally won his point by taking the *Handbook* to school and proving it!

### Correction

The honeycomb coil in the 100-kc. electron-coupled oscillator described in the Experimenters' Section, June *QST*, should have 250 turns, not 750 as specified.

# More on QSL

A.R.R.L. QSL Forwarding System Extended to Canada-Notes on the System in the U.S.

VER since we announced the inauguration of a new and improved method for the distribution of foreign QSL cards to League members in the United States, our Canadian members have been asking when such service was to be extended to Canada. More than that, many of them immediately volunteered their services for the work, in that same spirit of cooperation that typifies so many other aspects of amateur radio. So now we are pleased to inform our Canadian fellow-amateurs that, effective immediately, the district-distribution of OSL cards sent to League Headquarters by foreign amateurs will apply to Canadian hams as well as those in the United States.

The new A.R.R.L. District QSL Managers for the five Canadian districts are as follows:

VE1 — J. E. Roué, VE1FB, 84 Spring Garden Rd., Halifax, N. S.
VE2 — R. E. L. Johnson, VE2BO, 536 Grosvenor Ave., Westmount, P. Q.
VE3 — Bert Knowles, VE3QB, Lanark, Ont.
VE4 — Dr. J. J. Dobry, VE4DR, Killam, Alberta.
VE5 — E. H. Cooper, VE5EC, 2024 Carnarvon St., Victoria, B. C.

In announcing these appointments we want to express our thanks not only to the men named, but to the many other Canadian amateurs who similarly volunteered for the work; it is a matter of regret that we haven't got enough jobs to hand around! Selections, in each district, were made in the order of receipt of the application.

Now, just to go over the details of the system, for those who may not have seen the March article.

Every Canadian amateur who wishes to receive foreign QSL cards should immediately despatch to the QSL Manager for his particular district one stamped, self-addressed envelope. Make sure the envelope has the necessary firstclass Canadian postage. On the outside, in the regular place, should be your name and address. Your call (this is important) should be printed prominently in ink in the upper left-hand corner of the face of the envelope. In order to make it easier for the QSL Manager to maintain the system, it is earnestly requested that a standardsize envelope  $9\frac{1}{2}$ "  $\times 4\frac{1}{2}$ " be used. Anything smaller than this is too small for most of the cards that will be received.

After you've sent your envelope to your QSL Manager, the rest of the system "works while you sleep." When we receive a batch of foreign QSL cards here at League Hq. (we get around 80,000 a year now) we sort them and send all VE1's to Mr. Roué, all VE2's to Mr. Johnson, etc. They, in turn, insert the cards into the envelope you have provided, and when the envelope has enough cards in it to bring it up to the weight limit, or sooner if the cards aren't coming in for you very fast, they'll seal it and drop it in the mailbox. When you get an envelope of cards, you should promptly send your QSL Manager another envelope to fill the empty gap in the file. OK?

### FOR U. S. AMATEURS

Since the publication of the original article on the system, it is quite likely that there are many new amateurs on the air and who, needless to say, are anxious to know if they have been heard in foreign climes. As we have already intimated, the system just outlined for Canada is already in effect in the United States. District QSL Managers for the United States are as follows:

W1 — Jack Keim, W1VP, 287 Warren St., Needham, Mass. W2 — H. W. Yahnel, W2SN, Lake Ave., Helmetta, N. J. W3 — E. L. Thompson, W3CQS, 312 College Ave., Salis-burg, Md.

bury, Md.
W4—T. G. Smith, W4ATZ, 815 Telfair St., Augusta, Ga.
W5—Shelton Stanton, W5ACA, 2627 Milan St., New

W5 — Shelton Stanton, W5ACA, 2027 Milan St., New Orleans, La. W6 — C. E. Spitz, W6FZQ, Box 1804, Phoenix, Ariz. W7 — L. Q. Kelly, W7BPC, 4919 So. Prospect St., Tacoma, Wash. W8 — F. W. Allen, W8GER, 324 Richmond Ave., Dayton, Ohio.

(Eighth district hams please note this is a change of address for Mr. Allen since the original article was written in March

W9 - H. C. DeMuth, W9FJB, 1411 Dempster St., Evan-

Amateurs desirous of receiving foreign QSLs should send a 3c self-addressed envelope of the size mentioned (known as No. 8 at postoffices) to their respective QSL Managers and the system will run as indicated.

### NOTES

Before we finish this squib we want to mention a few things that are turning up in this QSL system business.

First, there are many dozens of cards on hand at each of the QSL Managers for the U.S. for amateurs who haven't sent in envelopes. Better do it, OM's, whether you expect cards or not. Lots of times you'll find that you are getting across even if you didn't know it. Many of these foreign QSLers, you know, are listeners, so the fact that you haven't worked anybody doesn't mean that cards aren't trying to find you!

Second, in a number of instances where a (Continued on page 74)

# EXPERIMENTER



#### Concentric Cable Feeders


A recent meeting of the Transmitting Amateur Association of El Paso the Program Committee gave a demonstration of concentric cable feeders using a full-size 7000-kc. antenna fed through a twelve-foot feeder, the rig being supplied with power from portable transmitter W5GI.

In arranging this demonstration it was thought

desirable to construct the apparatus from standard material and in such a manner that it could be used as a working model for anyone interested in installing a concentric cable feeder system. The feeder was designed in accordance with the data given in an article by True McLean in the October, 1932 issue of QST, so the theory need not be gone into here. There are, however, several unique features involved in the mechanical construction of the feeder that are worth describing in detail.

For the outer conductor a ten-foot length of standard 34inch steel tube or thinwalled conduit was used. The inner conductor was a piece of No. 2 hard-drawn copper wire whose outside diameter is very nearly the required 1/4-inch. The spacers were made of hard wood of just the right outside dimensions to slip easily into the steel tube. A hole

was drilled in the center of these spacers just large enough to permit the No. 2 wire to pass



THREE VIEWS SHOWING HOW THE JOINT IS MADE IN THE BEND

The upper photograph also shows one of the homemade wooden separators which space the inner conductor from the outer pipe. through with a snug fit. The wire was then "tinned" on each side of the spacers to prevent them from slipping. These wooden spacers were placed about twelve inches apart on the straight runs and three inches apart in the 90 degree bends.

The bends were made from sections of the steel tube and were formed on a bender that electrical contractors use for that purpose.

No attempt was made to fish the center conductor around the bends as it was found much more convenient to make each bend a separate unit and couple a straight length of tube to each end of the bend in the following manner: A small hole was drilled in the center of each inner conductor to be joined and a small copper dowel inserted to hold the conductors in line when they were ready to be soldered. The threadless connectors (see photo) were slipped over the end of the straight section of tube and the center conductor was slipped out far enough to give working space. The two ends were fitted together with the dowel referred to above holding them in line. They were then soldered fast. The coupling was slipped into place on the bend and the straight section shoved home in the opposite end of the coupling, which was then screwed down hard, completing the job.

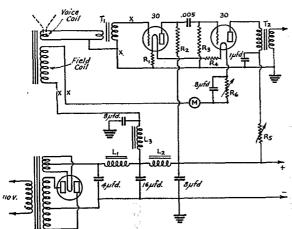
The upper photograph, A, shows the center conductor protruding from the outer tube, exposing one of the wooden spacers. The coupling is at the left. Photo B shows the two ends of the center conductor in place and ready for soldering. The coupling has been left off to give a better view of the spacers. At C is the completed joint coupling the 90-degree bend to the straight tube. While the tubing used in the demonstration was of steel and gave excellent results, it is possible to obtain hard-drawn copper tubing and standard aluminum conduit in sizes from ½-inch up. Fittings and bends for these are also available and any machine shop will turn out spacers from hard rubber, bakelite, maple or other suitable insulating material for a very small

The writer believes that hams will find that the concentric cable feeder constructed along the lines as outlined above will find many applications, and will take its place along with the Zepp as a popular system of feeding a remotely-located radiator.

— L. G. Wainman, 512 Myrtle Ave, El Paso, Texas

#### A.C.-Operated Pre-Amplifier

The circuit shown in Fig. 1 is not original at all, but inasmuch as it has served to operate both dynamic and condenser-type microphones "all



-A.C.-OPERATED PRE-AMPLIFIER WITH DYNAMIC MICROPHONE

75 ohms. 100,000 ohms.

250,000 ohms.

R. 40 ohms 250,000-ohm variable resistor.

5000-ohm variable resistor, wire-wound.

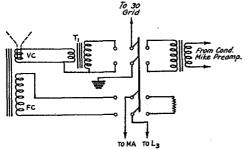
45-henry, 125-ma. choke. 45-henry, 40-ma. choke. 30-henry, 85-ma. choke.

0-100 d.c. milliammeter.

Microphone transformer. -Output transformer to 500-ohm line.

a.c." - with ridiculously low hum - I offer it for what value it may have to "ye hamme." Use can be made of the power supply already operating the main speech amplifier.

The idea is simply this: Rectified and filtered



 A SWITCHING ARRANGEMENT TO USE THE AMPLIFIER OF FIG. 1 WITH A CONDENSER MICROPHONE HAVING AN ADDITIONAL STAGE OF PRE-AMPLIFICATION

d.c. from the plate supply is reduced in voltage by suitable resistors to furnish power for the filaments of Type 30 or other low-voltage preamplifier tubes. Filament current is adjusted by varying R<sub>6</sub> until the milliammeter, M, reads the correct value for the tube filaments - in the case of 30's, 60 mils. Since the filaments are in series, R6 always should be adjusted for rated current

flow of one tube; furthermore, the tubes in the amplifier should all be rated to take the same filament current. Resistors  $R_1$  and  $R_4$  provide the grid bias for the two tubes; L<sub>3</sub> is a decoupling choke. The other circuit values are those usually to be expected in similar amplifiers.

If a twin d.p.d.t. switch is inserted at the points marked "X", arranged so that a resistor of 1800 ohms replaces the field coil of the dynamic speaker (or a resistor having the same value as the field coil resistance), a condenser microphone can be used in place of the dynamic. Fig. 2 shows this more clearly. A single stage of condenser mike pre-amplifier is all that is required in addition to the two stages shown. If the condenser mike is sensitive enough it might be used directly, with suitable switching of the head connections.

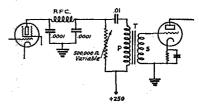
If the filament of the condenser mike pre-amplifier is also in series with the other filaments, the milliammeter should still read 60 mils.

An arrangement of this sort reduces materially the cost of operating and maintaining a condenser or dynamic microphone. It has been used by W9BHM and W9AAI for a number of years. Its recent inauguration at W9JHY has sold me 100% on the idea.

- M. C. Bartlett, W9JHY

#### Screen-Grid Detector Coupling

Homemade detector couplers using old audio transformers as audio chokes do not always



3-SCREEN-GRID DETECTOR COUPLING USING A VARIABLE RESISTOR AND AN AUDIO TRANSFORMER

perform as they should; the following letter from Pensyl Mawby, of Trenton, N. J., offers a suggestion which may help in cases where trouble has been encountered:

"I never bought one of those nice, expensive 500-henry chokes used to couple a 35 or 24 detector to a 27 audio; my dollars had to be stretched over too many miles. As per suggestions in QST I tried all sorts of old audio transformers, including single stage, p.p. transformers, output audio chokes, etc. with only fair results. I also tried the 250,000-ohm plate resistor without much success.

"In desperation I tried the circuit shown in Fig. 3. The volume was very much better; the sensitivity was marvelously better. English and German b.c. 'phones are easy to listen to and identify as never before (without antenna, only water pipe to one post and radiator to ground).

"Maximum sensitivity seems to be reached by using 6 to 8 megs. as detector grid leak and high resistance at R in the detector plate circuit. Quality is then not at its best. By reducing the value of R, sensitivity is less, quality is improved and tube noises are less. It is a simple matter to pick up a very weak carrier with high R and then adjust for best results."

A really good audio transformer — one having large primary inductance — should be used. Mr. Mawby's transformer is a Samson Symphonic.

#### An Anti-Blinker

Here is a scheme which may help out hams who find themselves the object of their neighbors' complaints that the lights are blinking.

The transmitter at W4GQ draws quite a bit of

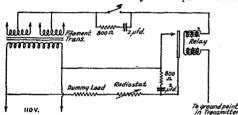


FIG. 4—ANTI-LIGHT-BLINKING CIRCUIT FOR HIGH-POWER TRANSMITTERS

The dummy load consists of electric heater coils taking approximately the same power as the plates of the keyed tubes. The Radiostat (or heavy-duty rheostat) gives a fine adjustment of load. The 800-ohm resistors and 2-µfd. condensers prevent clicks by eliminating sparking at the key and relay contacts.

power from the 110-volt line, as it uses a 204-A in the final stage, with a 203-A for exciting buffer, both of which stages are keyed simultaneously in the center tap. Consequently, when the key was pressed lights all along the line took a sudden dip, and the filament voltage on the transmitting tubes dropped about ten percent. It was quite impossible for anyone to read while the transmitter was being keyed because of the blinking lights, so the following scheme was adopted:

A dummy load consisting of two 660-watt electric heater coils in parallel was put in series with a Bradley Radiostat (heavy duty) and run through the contacts of a reverse-action relay. This was a 150-ohm telegraph relay with double-action armature. In telegraph use the rear contact screw has a piece of fiber in place of the contact point, and is used only for a back-stop. The contact screws were reversed, so that with the coils energized the contact was broken. Also a

heavier pair of silver contacts was soldered on instead of the lighter contacts.

By reference to the diagram Fig. 4, it can be seen that when the key is pressed the d.c. in the center-tap lead actuates the relay coils, releasing the dummy load from the line. When the key is released the transmitter load goes off and the dummy load immediately takes its place. The Radiostat should be adjusted so that the filament voltmeters have the same reading when the key is down as when it is up. When so adjusted, and when the relay contact spacing and tension spring are adjusted to give quick action, there will not be time for the electric light filaments to cool perceptibly during the action of the relay. Result: No blinks, and steady transmitter filaments. When once set the unit may be forgotten. The same switch which cuts the power to the filament transformer during listening periods also disconnects the dummy load, so there is no avoidable waste of current in the dummy.

One word of warning! Don't use a relay with too high d.c. resistance, as it will introduce bias to the transmitter. The 150-ohm relay works very nicely here.

This arrangement has been in use at W4GQ for some time, and works perfectly with any power used. A broadcast receiver in the next room, approximately 15 feet from the transmitter, operates with no interference at all. The only indication that the transmitter is being operated is a dip in the lights when beginning a period of transmission and a brightening back to normal when the transmission is concluded.

-A. H. Davis, W4GQ

#### Remote Switch

The drawing of Fig. 5 shows a home-made switch built by Frank Robison, W6HDX, for the purpose of changing the length of his antenna—in this particular case to change the length so the fundamental wavelength would be shifted

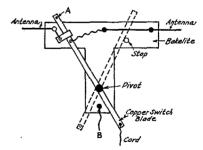


FIG. 5 — A SWITCH FOR CHANGING ANTENNA LENGTH

Similar switches can also be used in other applications where the most satisfactory electrical location is mechanically inconvenient.

from 40 to 80 meters and vice versa. A copper switch blade is pivoted as shown on a bakelite

"T," the ends of the antennas being fastened at the ends of the arms of the "T." One wire is connected to the blade by a short piece of flexible wire; the other antenna connects to the switch jaw, also a piece of copper. A coil spring is fastened between the points marked A and B. A cord is fastened to the end of the switch blade so the switch can be operated from the ground. A jerk on the cord carries the blade slightly past the vertical position and the spring pulls the blade over to the opposite side, much in the manner of the small snap switches used on lighting circuits.

The uses of a switch of this type are not necessarily confined to changing the length of an antenna; for instance, for antenna changeover when the feeders are located close to a transmitter which is remotely controlled; or for operating lightning switches without opening the window, etc.

#### The Goyder Lock

A variant of the oscillating amplifier known as the Goyder "lock-system" has attained considerable popularity in Europe, according to a letter from J. Fleurbaey, ON4ZA, who used a transmitter of this type in the March International Contest. Described briefly, the amplifier is simply a TNT oscillator with its grid coil loosely coupled to a crystal oscillator or doubler tank; to get crystal control the oscillating

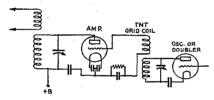


FIG. 6—TNT OSCILLATING AMPLIFIER Values may be those ordinarily used for TNT circuits. The crystal oscillator and doublers do not differ in any way from those which have been described previously in QST.

amplifier is tuned to the same frequency as the crystal oscillator or doubler and because of the well-known tendency of two coupled oscillators to "lock" at the same frequency the crystal tube takes control. The result is a signal with all the characteristics of crystal control but obtained without neutralization and without worry of getting adequate excitation for the amplifier, since it supplies its own excitation. A simplified diagram is shown in Fig. 6.

ON4ZA gives the following as the tuning routine:

1. With the power amplifier switched off, adjust the crystal oscillator (and doubler, if one is used) for maximum stability. Pick up the crystal signal in the monitor and adjust to zero beat.

2. With the crystal oscillator switched off, tune

the TNT oscillator so that zero beat is obtained at exactly the same spot on the monitor dial.

3. Couple the grid coil of the TNT oscillator to the tank of the crystal-controlled driver and turn on the latter.

4. Retune, if necessary, until only a crystal-controlled signal is heard in the monitor, all tubes being "on." When this condition is reached the two oscillators are "locked" and the crystal has control.

At ON4ZA the oscillating amplifier is a European-type 203-A with about 100 watts input. The oscillator tube is a 47, used with a crystal having a fundamental frequency in the 7-mc. band. The input to the oscillator is 7 or 8 watts, and the oscillator tank is coupled to the TNT grid coil for 7-mc. work. On 14 mc. a 46 doubler, running with about the same input as the crystal oscillator, is used, its output being coupled to the amplifier grid.

It should not be necessary to point out that a transmitter of this sort should be monitored constantly, and that it should be carefully checked every time it goes on the air after having been idle for a time. Frequency creep caused by tube heating often is enough to allow the tubes to get out of synchronism, which not only destroys the crystal-like character of the signal but may result in off-frequency operation.

# Strays \*\*

Forced to do some soldering on the roof when his antenna lead broke off, W2BNJ saved the day (there was no way to heat a soldering iron on the roof) by using a can of Sterno bought at the local five and dime store. The joint to be soldered was held in the flame until hot enough to melt solder, which was then allowed to run in the joint. This worked on a cold winter day, and may help some hams who run into the same kind of emergency.

'Phone men who cause interference with neighbors' telephones might try placing a .002-µfd. fixed condenser across the mike button in the telephone, suggests W9TE. Such a condenser is already incorporated in the handsets. (Some telephone companies are rather prejudiced against unauthorized alterations in their circuits. — Ep.)

VK2JZ has a good stunt for getting 28-mc. reports. His 28-mc. transmitter, a push-pull 45 outfit with its own power supply and antenna, is keyed by a relay in parallel with the keying relay on his 7- and 14-mc. transmitter. Therefore every transmission on the last two bands is duplicated on 28 mc. — without additional effort — putting a signal on that band much more frequently than would be possible otherwise. If more hams would do something similar there would be plenty of sigs for listeners to pick up.



# Amateur Radío STATIONS




#### W6AQA, Los Angeles, Cal.

IX/ITH long-wave receiving equipment on the desk and the screened-in rack-mounted transmitter and speech equipment with tricky dials and tube guards, W6AQA looks like a young broadcasting station. Nevertheless, all the transmitting equipment is home-built -- patterned after the W. E. style of construction - at the expense of several months of patient work. The r.f. end of the set, in the right-hand rack, consists of a 10 oscillator, 10 neutralized buffer and 203-A final amplifier. Appropriate power supplies are mounted on the same rack. The lefthand rack contains a three-stage speech amplifier, meters and controls. The modulator, a pair of 845's in parallel, is in the upper deck of the r.f. rack.

The cabinet at the left on the desk contains the short-wave receiver; next to it is an IP-501 Navy receiver with its amplifier. The mike is a double-button broadcast type.

Says W6AQA, "I have always thought it a darned shame that so many amateurs are satisfied with a station layout that looks like the



W6AQA


remains of a spaghetti factory after a cyclone. . . . With radio parts selling at the lowest wholesale prices ever, a commercial-appearing job can be produced for practically the same cost as a layout that encourages the rats to move in."

#### W3BLZ, Morrisville, Pa.

THIS formidable array of racks and panels which constitutes the transmitting end of W3BLZ is, quoting Franklyn J. Wolff, the owner, "commercial in looks but 100% amateur in construction, being built up from panels, parts

and odds and ends purchased at attractive prices from the defunct Universal Wireless outfit."

Built for 75-meter 'phone, the r.f. part of the transmitter (in the center) has the usual crystal-controlled oscillator, buffer and modulated amplifier, and in addition has a linear r.f. stage with



W3BLZ

an 851. The modulated amplifier is a Western Electric 242; the modulator, a W. E. 212-D. The panel at the far left contains a thermostatic control unit for the crystal. Since the photograph was taken a 14-mc. transmitter has been built in the upper part of this panel, using the same modulating equipment as on 75 meters.


The speech equipment is not visible in the photo, but consists of a W. E. condenser microphone and pre-amplifier followed by a W. E. speech amplifier ending up in a 211 which excites the 212-D modulator.

W3BLZ's 75-meter 'phone has been heard in New Zealand, Australia, England and in various parts of Europe. Stations worked include everything that can be heard.

#### W6IBK, La Jolla, California

ALTHOUGH W6IBK has not been very long on the air, the station has a neatness and business-like appearance about it that some builders achieve only after years of haywire. 'Phone operation on 160 meters is the chief activity. The r.f. part of the set uses 46's in all

three stages — oscillator, buffer, and modulated amplifier — and is housed in the left-hand part of the large cabinet. The right-hand compartment contains a remote-control unit for the BCL re-



W6IBK


ceiver, a microphone control panel, and a loudspeaker for the short-wave receiver, the latter being a National FB-7. The mike is mounted on a floor stand which carries an auxiliary switch operating a send-receive relay in the microphone control panel so that the transmitter can be turned on and off without reaching for the control panel. The modulating equipment is mounted in the cabinet on which the land 'phone is sitting and is therefore not visible in the photo. Two 46's in Class B are driven by another 46, which in turn gets its signal from two stages of speech amplification with a 57 and 56.

During the brief existence of W6IBK its signals have been heard in Hawaii, and many stations in the 6th, 7th and 9th districts have been worked, all on 160-meter 'phone.

## W8AJK, Morgantown, W. Va.

X/8AJK is located in the Physics Department of West Virginia University, at Morgantown, West Virginia.

The transmitter is a three-tube affair, consisting of a 10 crystal oscillator, a doubler using a 10,



W8AJK

and an 852 final amplifier. By means of switches it is possible to operate on either 40 or 80 meters without changing inductances. Both the doubler and final amplifier are neutralized. A rectifierfilter power supply is used for the Type 10 tubes and is housed under the crystal oscillator. A motor-generator located in the room below and remotely controlled from the transmitting table furnishes volts for the 852 and filament voltage as well. For 20 meters a small push-pull 10 outfit is used, the circuit being the reliable TNT. Not much work is done on 20 because of too bad QRM from automobiles. The transmitting antenna is a half-wave 80-meter Zepp located between two buildings and about 70 feet high.

The regular receiver, at the left of the table, is an electron-coupled oscillator with an r.f. stage and a pentode output. It is entirely a.c. operated. On the right is a self-contained set (QST, May, 1932) used for portable work and for monitoring the transmitter. It is calibrated and serves as a frequency check. Frequency settings are made with the aid of General Radio frequency meters.

While the station is used largely for demonstration and experimental work, quite a bit of ragchewing and general ham work is done. Reports on the station's signals are always satisfactory.

#### W2ENR, Schenectady, N. Y.

HERE is a glimpse of some of the Schenectady gang operating W2ENR, the station of the Schenectady Amateur Radio Association. Besides



W2ENR

functioning in normal club activities, the station works in the Naval Reserve Net each Friday night, being operated by members of the local communication reserve unit.

The transmitter, loaned by W2BWF, has a crystal-controlled oscillator using a Type 10 tube, two buffer stages with 865's, and an 860 final amplifier, this last operating with about 1500 volts on the plate. Provision is made for doubling into 40 and 20 meters. The receiver is a three-tuber having a detector and two audio stages using 201-A's.

Grouped around the set are W2EFM, W2LU, W2CJP-ZZK, W2DTS, W2AZH and W2CAZ.

# • I. A. R. U. NEWS •

Devoted to the interests and activities of the

#### INTERNATIONAL AMATEUR RADIO UNION

President: H. P. Maxim

\*\*President: C. H. Stewart Secretary: K. B. Warner

\*\*Headquarters Society: The American Radio Relat League, West Hartford, Conn.

#### MEMBER SOCIETIES

American Radio Relay League Associazione Radiotecnica Italiana Canadian Section, A.R.R.L. Ceskoslovensti Amatéri Vysilaci Deutscher Amateur Sende-und-Empiangs Dienst

Experimenterende Danske Radioamatorer Liga Mexicana de Radio Experimentadores Nederlandsche Vereeniging voor Internationsal Radioamateurisme Nederlandsch-indische Vereeniging Voor Internationsal Radioamateurisme New Zealand Association of Radio Transmitters Norsk Radio Reiz Liga

mitters Norsk Radio Relæ Liga Polski Zwiasek Krotkofalowcow Radio Society of Great Britain Rede dos Emissores Portugueses Reseau Belge Reseau Emetteurs Français South African Radio Relay League Suomen Radioamatöörilii to r.y. Sveriges Sandareamatorer Unión de Radioemisores Españoles Union Schweiz Kurswellen Amateur Wireless Institute of Australia Wireless Society of Ireland

#### Conducted by Clinton B. DeSoto

#### Official:

Elected by a unanimous vote on the part of a majority of the membership, the Ceskoslovenšti Amatéri Vysilaci (C.A.V.) becomes the 23rd member of the Union. This organization represents an amalgamation of the formerly competive Czechoslovakian societies, the K.V.A.C. and the S.K.E.C., and is truly national in character. Its inclusion on our membership roster will be of value to the Union not only because of the amateur spirit displayed in overcoming differences of opinion and tradition for the common good of our art, but because of the added strength lent by the society itself.

At the annual general meeting held in Prague on March 25th officers for the current year were elected as follows: president, Col. J. Skála, OK2VA; vice-presidents, Ing. J. Bísek, OK1BK, and P. Motyčka, OK1AB; honorary secretary, Prof. V. Vopička, OK1VP; assistant secretary, Zd. Václavík, OK2SI; honorary treasurer, M. Paulik. There are eight other officers on the board. The total membership is 242; the number of licensed stations 79. The address for QSL's and general correspondence is: C.A.V., Praha II, hl. postal box 69.

Proposal No. 13 of Calendar No. 9 by the R.S.G.B. has also been adopted by the membership. This proposal provides that in the future full details regarding the status of all societies applying for membership shall be published in the Calendar at the time of their proposal for election. Thus the findings of the Headquarters' preliminary investigations concerning all applicants will be made available to members, and a more considered vote can be rendered.

DX:

A remarkable set of DX conditions has prevailed on the 14-mc. band for the past several weeks, the time of writing being June 20th. At all hours of the day and night signals can be heard here in New England, and reports indicate that this situation is prevalent throughout the United States and presumably the world. The greatest DX is heard in the morning hours, of course, with J's and other Asiatics coming through from 8 a.m. to noon, eastern time, according to W8CRA. In case you've forgotten, the Japanese are restricted as to operating times, the allowed periods near these times being 1300–1500 and 1700–1900 G.C.T.

From then on the skip gradually lessens, until after midnight on some nights we here in New England are able to hear W8's and W4's quite satisfactorily. The antipodes come in best during the noon and early afternoon hours, as is to be expected, Europeans falling into the late afternoon and early evening. South American's and W6's occupy the balance of the evening, until the W9's and W5's begin to slip through. And so it's been going, day in and day out.


The most noticeable general observation to be derived from all this is that 14 mc. is beginning to closely resemble 7 mc., with certain added advantageous characteristics. Signals are no longer comparatively weak, as they have been for the past couple of years; they are strong, banging through in resounding fashion. This means most to the 'phone gang, for they are more dependent upon strong signals than c. w. stations. Twentymeter 'phones are now being heard literally around the world. Such stations as K6BAZ, YV2AM, X1G and two or three Britishers are

being heard everywhere and are working everything. There are numerous others in their class. We're expecting a lot of new 'phone WAC's to be coming up in the very near future!

It's not only on 14 mc, that this change in conditions is noticeable. W2AOE reports that many of the second district gang are hearing middle western W's on ten meters as well as twenty, both harmonic and fundamental signals. And they're doing it consistently, too, so it's not merely a freak of an hour's duration. Again we repeat. there are a tremendous amount of new things to be learned in the ever-changing aspects of our present radio conditions, and as the largest organized body in the field, amateur radio has a splendid opportunity to once more contribute in highly significant fashion to the development of the radio art by careful, methodical investigations and orderly collation of these changing conditions.

#### Corrections:

In the March issue of *QST* we published a photograph of VK4JB. That was all right, except for the fact that we captioned it as belonging to



OK2MA, ANT. MACHAN, SLEZSKA OSTRAVA 1312, CZECHOSLOVAKIA

Recently WAC on c.w., this QRP station has already worked five continents on 'phone

VK3JB instead of VK4JB. We regret the error, and apologize to the actual owner of the station, Mr. O. E. Alder, 16 Old Sandgate Road, Albion, Brisbane, Queensland.

We'll excuse ourselves by calling it unconscious chivalry, but it seems we exaggerated somewhat in describing the activities of Miss Austine Marshall, VK3YL, in the April issue. It develops that it was not the transmitter that took first place at the Melbourne Radio Show, but a homemade push-pull transmitting condenser tested at 6000 volts. Then, too, she is the only YL in Melbourne to have passed the A.O.C.P. exam; there are a number of other successful Aussie YL's and XYL's in other sections of the country. We call to mind Mrs. C. R. McKenzie, VK2GA, Mrs. E. L. Hutchings, VK3HM, Miss Marjorie L. Hutchings, VK3HQ, and Mrs. D. Fanning, VK4DH.

#### General:

The R.S.G.B. 56-mc, tests from the Crystal Palace conducted by G6QB and G6NF were the most successful yet staged, over 100 stations assisting and remarkable results rewarding their efforts ..... Signals from the Palace were heard R9 by G5CV in an airplane 130 miles distant, while a reception report of 150 miles was received from a ground station ..... Old NJ2PZ will be back on the air in August, writes John F. Grinan from Jamaica ..... The new call to be heard on all bands will be VP5PZ ..... In connection with the unusually good reception of Japanese stations in eastern United States recently, the stations normally heard, numbering about 15, seem bunched about the following frequencies: 14,020, 14,100, 14,200, 14,300, 14,380 . . . . The Senior B.E.R.U. Trophy was won by ZL4AI, reports J. Clarricoats secretary of the R.S.G.B. . . . . . The Junior Trophy was awarded to VS7GT, and the receiving award to 2BLG, now G2DV D4UAN is now using the call D4UAY, while DE1365 has inherited 'UAN, we are told by W2ABS ..... Across-the-Pacific 3500-kc. signals are being heard by the score in VK and ZL ..... Eric W. Trebilcock, Moonta, South Australia, reports that K6, K7, W and VE stations to the total of 54 were heard during April and May on this band ..... W9USA-W9USB operating frequencies: 3505, 3560, 3630, 7010, 7120, 7260, 14020, 14240 kc. 'Phone: 3907, 3960, 3995 kc. . . . Operating 24 hours daily, these stations are always open for a contact ..... New Zealand's Radio family, the Kirby-Camerons, now boasting ZL4CL, ZL4DT, ZL4FN (sisters), ZL4BJ (OM of ZL4CL), is soon to be augmented by the licensing of the mother of the three sisters, and the brother of ZL4BJ ...

## New Regulations

(Continued from page 32)

privileges as Class B. Class C much like present Temporary; good for three years but subject to personal examination if op gets into trouble. In general, easier on the qualified and active amateur, tougher on the unqualified and inactive.

Complete text of new regs and detailed interpretation will appear in our next issue. Don't miss it.



# **CALLS HEARD**



OK1AW, A1. Weirauch, Mestec Kralové, No. 9, Czechoslovakia

28,000-kc. band

d4ten f8ct (fone) f8hs f8gq f8pk f8rq f8yg fm4aa fm8cr fm8ih g2bm g2fn g2oa g5fv g5ml g5sg g5pj g5qy g5vb g5xt g6be g6fo g6nk g6oy g6wl g6wn haf1g la3r ou4bz paspx sm6wl su6hl lej lep fyq

W1DF, George Grammer, A.R.R.L. Hq., 38 La-Salle Road, West Hartford, Conn. 28,000-ke. band

(Heard between June 25 and July 3. Asterisks denote fundamental signals, rest harmonics from 14-mc, band)

w2tp\* w3cij w4zh w4zf w4bhi w4eg w4mi w8bti w8bvp w8dw w8dtn w8edc w8efw w8enf w8fgc w8gaf w8hus w8mi w8wa w9dzx\* w9ef\* w9eqg\* w9ffq\* w9gvr w9hbd\* nylab ye3zb

10035, E. Albonico, Palmi (Calabria) Italy 28,000-kc. band

(Harmonics of 14- and 7-mc. signals heard between May 2nd and 30th)

w8rl ear227 ear16 ear185 d4abw d4uac on4bz on4my f8ny f8nz f8fk hb9x g2bm haf6a

14,000-kc. band

w6byb

Mark H. Churton, Box 16, Helensville, New Zealand

3500-ke. band

(Heard between March 9 and May 4)

w1dbm w2bxu w2ewu. w4pl w4bns w5cld w6abc w6afz w6ak w6apb w6axe w6bdd w6blp w6btx w6bxi w6byf w6byf w6byf w6byf w6byf w6byf w6byf w6dyl w6ec w6edz w6exb w6fbh w6fbq w6fyf w6fyn w6gvo w6gxe w6hdx w6bpn w6wq w6yai w7abd w7ape w7awh w7awi w7ayx (fone) w7bo w7bsn w7bss w7czz w7lu w7ts w9bym w9eyn w9gnk w9lqw w9lmp w9lxj w9my

GGYL, Miss B. Bunn, Felton, Northumberland, England

14,000-kc. band

w6cd w7hp celai cellk cm2do cm2fa cm2rz cm2sv cm2wa cm2wd cm9ri hc2cv hc2jm jlee k4aop k4sa k5aa lu2fe lu3de lu3da lu4bi lu6dg ny2ab py2ak py2da py3aj py3ap py3ap py3ap py4ac py4ad ti2rc aulde ve2bb ve2bg ve3no ve3si ve3wa vp2mo vp2mr vp2yb vp5dd vp5gm vp6nh vs7gt vu2al vu2cs vzla yi6ht yv2am yv3lo ze6en zd2a zslh zs4f kn2 xxlaa

VK3WL, Jack deCure, 35 Higginbotham St., Coburg, N. 13, Melbourne, Australia

14,000-ke. 'phone band

w2alk w3is

W2BYD, C. A. Froebel, 1006 East Grand St., Elizabeth, N. J.

7000-ke. band

zs2a xfa2 ka1hr j1dm j2ce

3500-ke, band

fm8ih k6baz k7ff k5aa

W6EXQ, Ralph R. Heiges, 1572 West 48th St., Los Angeles, Calif.

14,000-kc. band

ear38 ear96 ear136 ear185 ear225 ear226 f8eo f8ex f8gg f8hy f8pz g5by g5hb g5la g5ms g5sy g5vl on4au on4fe pa0og

Thomas A. Cirmo, 1012 Morris Street, Utica, N. Y.

14,000-kc. 'phone band

em2jm cm2ma vo8aw oa1b x1u x1g x3b yv2am

Edward C. Lips, 2237 Fairland St., Pittsburgh, Pa. 14,000-kc. 'phone band

em2jm em2rz g5bj g5by g5ml k6baz ve4hm x1g x1u yv2am

Eric W. Trebilcock, 784 Hare Tee, Moonta, South Australia

3,5-mc. 'phone band

zl1hu zl2ax zl2li zl3bo

3.5-mc. c.w. band

k6acw k6baz k6dsf k6vg k7acz k7pq ok2rp ve4bb ve3dr w2diu w4ne w5afw w5mn w5px w5si w6axq w6blp w6brv w6bsv w6bvz w6cqm w6dbg w6dep w6dks w6dna w6dpj w6dpo w6dqa w6dyj w6etm w6evd w6exh w6fii w6ftx w6gwo w6hew w6hhm w7abd w7aiu w7auq w7aws w7bsn w7bt w7cfm w7lj w7ml w7mm w7qi w8bow w9auh w9bwj w9esl w9idw w9yb zl1at zl1be zl1bo zl1ca zl1cd zl1ce zl1ci zilda zildb zilde zildh zildi zildi zildi zildm zildn zilfg zlifk zlige zligk zligp zlihh zlihq zlihu zlqhy zliab zliai zl2ap zl2aq zl2bd zl2bh zl2bi zl2bm zl2br zl2bv zl2bz zl2ep zl2ev zl2ev zl2dz zl2fh zl2fi zl2fp zl2gb zl2ge zl2gk zl2gp zl2gs zl2gw zl2gz zl2hq zl2hr zl2ja zl2jj zl2ji zl2jq zl2jy zl2kl zl2kk zl2kn zl2kp zl2kt zl2kv zl2lh zl2li zl2lp zl2lw zl2lx zl2mb zl2mg zl2mm zl2mo zl2mp zl2mq zl2mr zl2ms zl2mw zl2mx zl2nd zl2nh zl2nj zl2nm zl2nn zl2nt zl2nx zi2nz zi2ob zl2oe zl2oo zi3ac zl3ad zl3ag zl3ah zl3aj zi3av zl3ax zl3be zl3bo zl3bq zl3bz zl3ep zl3eu zl3da zl3dc zl3dh zl3dp zl3fi zl3fp zl3fs zl3fz zl3ga zl3gb zl3gc zl3ge zl3gm zl3gn zl3gp zl3gq zl3gr zl3gt zl3gu zl3ha zl3hc zl3hd zl3hf zl3hk zl3hq zl3jb zl4ab zl4ad zl4ap zl4bp zl4bq zl4bx zl4bt zl4bo zl4ca zl4cj zl4ci zl4ck zl4cl zl4db zl4dd zl4dy zl4fe zl4fg zl4fi zl4fk zl4fj zl4fm zl4fo zl4fq zl4fs zl4fw zl4fx zl4fy zl4fz

Strays 🐒

If your dynamic microphone sounds too "boomy," try putting a condenser in series with the voice coil and mike transformer primary. W9EQZ finds that a 1-\(\mu f\)d. condenser does a good job in his installation. The amount of capacity needed will depend upon the impedance of the microphone, of course, so it would be advisable to experiment a bit.

W7CIC suggests visiting your local postoffice and giving them your complete QRA with call letters. This should take care of those QSL's which arrive with only "W——, Blankville, Mo." for an address. (A senseless way of addressing a card, incidentally.)

# THE COMMUNICATIONS DEPARTMENT



F. E. Handy, Communications Manager
E. L. Battey, Assistant Communications Manager



## Advance Warning

N GOOD authority we have it that the Federal Radio Commission has just received 10 new AGSX (single-signal type) receivers for monitoring station use. These receivers have bandspread coils for the amateur bands only. The implication is obvious. The new receivers have good frequency calibration and are more mobile than the "heavy" equipment which Uncle Sam uses for checking frequencies with great precision. With the new receivers it is a simple matter to roam about the vicinity of the amateur bands and "nail" all types of violations with facility. This type receiver, rightly handled, instantly shows up defective signals, a.c. notes, undue broadness, frequency instability, and lop-sided modulation (fones) etc. It will make fast, direct checking of broadness, frequency-modulation (wabbulation) and the like, in accordance with the state of the art, (and Par. 381-382 of our regulations) possible. The F.R.C. is therefore completely in readiness to enforce its new amateur power supply regulation which becomes effective October first . . . and we are also told on equally good authority that the instructions for regular attention to what goes on within the amateur bands, by the monitoring stations, have already been issued from Washington. Very shortly, individuals who either purposely or carelessly violate regulations, and thus imperil the utility and enjoyment of the amateur bands for all amateurs, are going to get in trouble with the Federal government.

--F. E. H.

## 28 Mc. Request

"All active U. S. and Canadian 28 mc. stations requested to be on between 1100 and 2000 Greenwich (i.e. ending at 3 p.m. EST) each Sunday, and 1700 to 2000; week-days. There is much activity on 28 mc. at present, and many inter-country contacts." — Davies G2OA Wallasey, Eng., via W2ADQ.

On July 2 W8DHU heard the following 28 mc. stations between 10.10 a.m. and 11.37 a.m.: W9FFZ, W9EFK, W9DZX, W9EQG, and W9EF. Every Sunday, all day, is the time to sked the 28 mc. gang. See you there?

The following contribution by Mr. N. I. Hall, W8T1, wins the C.D. article contest prize for this month. Your articles on any phase of amateur communication activity are likewise solicited and may win you a bound Handbook, or three lost, or message pads (see announcement page 56, March 1933 QST). Send yours today. — F. E. H.

## Gaining Code Speed

By N. I. Hall, W8TI \*

WHO wants to increase his code speed? The answer is unanimous. All of us! The only reason we don't is that we hate to practice. But suppose we can increase it without practice. Sounds fine but how do we do it? Suppose that your operating speed is ten w.p.m. and that ALL of the other hams send fifteen w.p.m. or above. If you were even half a ham, it wouldn't be long until you were doing fifteen w.p.m. with the rest of them. If you'll grant me that, I'll prove to you that gaining code speed is fun and not a drudgery.

We are all looking for something to take the monotony out of the ordinary QSO. What could be better than improving both our sending and receiving speeds. Get your fist warmed up by calling and chewing the rag with operators faster than yourself. The next time you tune over the dial for a CQ to answer, wait until you hear one which is right up to the limit of your receiving ability or even a little above. Go back at him just as near his speed as you can send and still send code that sounds like English. Too many hams use the slogan that "Good 'slow' code is better than poor 'fast' code' when their slogan should be "Good 'fast' code is better than good 'slow' code."

If you are one of the fellows who can't send as fast as you can receive, buy yourself a three or four dollar second hand bug. That is a small price when compared with the satisfaction you will get out of it. Or for those who are mechanically minded, make your own bug from one of the models described in QST. It's really easy. I made one myself, which proves it. Hi.

Receiving is every bit as easy as sending. Just make it a rule to talk to the operators who send fast enough to give you some real practice. When you get a good operator, instead of giving him a report on his sigs and saying 73, get him to chewing the rag about gaining code speed, his sending, how he holds the key, etc.

Let the other fellow tell you to slow down if you are sending too fast for him or for the receiving conditions. Remember the "Q" signal for send slower is QRS, not QRM or QRN. No one was ever called a "lid" because he sent too fast, if he sent good code.

\* (ORS-OO-AARS) 129 S. Walnut St., Morgantown, W. Va.

## Systematic Operating

#### By Adolph Moon, W6CIR\*

RE CQ: To follow the A.R.R.L. procedure of calling CQ three times and repeating three times is quite right. I find times when one does not even have to call that long. For instance, following that procedure, I sometimes find three or four stations answering. Surely this means that I have called too long. There is, of course, a limit to the number who will QRX to reply, and if one calls too long most listeners will start tuning for someone else. Repeating the call but twice is suggested for minimizing QRM and resulting in communication more quickly. While this depends on the time one is working, I have found it works out when most QRM is present, and surely that is the time to minimize QRM.

POOR SIGS: Remind stations you work that it is a violation of the regulations if they have broad, frequencywabbulated signals. Well-filtered p.d.c. power supply is required to make self-controlled transmitters comply with the regulations, and really produce a sharp p.d.c. note. If r.a.c. is necessary for economy, comply with the regulations by rebuilding the set into an M.O.P.A. by adding a small oscillator (with independent d.c. power supply) to excite the present oscillator as an amplifier. This will greatly sharpen the signal, and the note can be nearly as stable as with crystal control, while frequency can be adjusted to any part of the band. Help the Official Observers in eliminating all signals heard in violation of the regulations, by informing operators of such stations, and offering to help them.

WATCH FREQUENCY: Anyone with a self-controlled transmitter is "playing with fire" in trying to set this close to the edge of an amateur band. The slightest misadjustment, or frequency creep due to tube heating, antenna changes, voltage variations, etc., may throw such a transmitter off frequency. It is not safe to go closer than 20 or 25 kc. of a band edge with even the best self-excited transmitter. Even then, a constant check on the frequency should be maintained by an accurately calibrated monitor or frequency meter, checked often

against the s.f.t.

THE ABUSED SK. QRZ? How many SK's I have answered to find the one who SK'd continuing the same QSO — just because of the haphazard practice of using SK before absolutely certain that the QSO is at an end or because influenced by a conversational "after-thought" to ignore good procedure and prolong a QSO. Here are two remedies: (1) QRZ has come much into use because of this abuse of SK. QAV? (Are you calling me?) is even more appropriate. It is used in this manner when terminating a QSO . . "R CU 73 W6EDT de W6CIR SK QRZ? W6CIR AR." This method, now widely used, is very effective. I have QSO'd six times in succession without a CQ necessary, just by following this method. (2) The second remedy, making for snappier QSOs, less QRM (and avoiding necessity for such expedients as QRZ? or QAV?), involves the immediate correction of the abuse of SK. USE SK, AND USE IT PROPERLY. Be sure a QSO is at an end before sending SK. If you have sent SK, show yourself a really good operator by sticking to it, and avoiding further communication. Transmit no "after thoughts." A very small amount of selftraining will accustom you to the proper use of SK. It is just as easy to formulate good operating habits as to drift into sloppy operating methods. An example of the proper use of SK follows:

W6EDT de W6CIR R QRU SHALL I QRT OR

QTC? K.

W6CIR de W6EDT QRU ALSO 73 CUAGN K. (Notice no SK is sent yet. EDT still has to listen to W6CIR's reply. Now W6CIR answers indicating, by using SK, that he does not intend to have any further conversation with W6EDT but will immediately tune his receiver to see if anyone is calling.) W6EDT de W6CIR R 73 SK W6CIR AR.

Let's all get together OMs, and make our work snappy and systematic. It makes for less QRM, more QSOs, and more enjoyable amateur radio.

#### M.O.P.A. Work

#### By Wm. F. Stewart, W5MU-W5CSQ\*

N THIS day of temperature-controlled crystal transmitters, the following operating procedure may seem a bit radical, but after consideration it might take on an entirely different aspect. As in the case of most stations, two kinds of work are done, namely: traffic and rag chewing. For the former a particular frequency is chosen and used for all schedules and calls to clear traffic. For rag chewing the entire band or bands are used, choosing any particular frequency that may be desired, within those assigned amateurs by the F.R.C., of course. Experience indicates that special care and proper use of reliable frequency measuring equipment are necessary to avoid causing QRM in changing frequency, and in avoiding any possibility of off-frequency operation.

By use of the frequency meter-monitor it is possible to tune the oscillator to any desired frequency. The amplifier stage is tuned and then the antenna circuit. Checking again with the frequency meter, final adjustments to the oscillator may be made without seriously affecting the tuning of the amplifier and antenna circuits. Thus, in the course of a few seconds we have tuned to any predetermined frequency and now ready to operate.

The reasons for these sudden migrations over the band are many. (1) For instance, on the present frequency of the transmitter you have heavy QRM, therefore, move to another frequency on which not quite so many are operating. (Just try and find one. Hi.) (2) Again, you hear WIMK QSO with W6USA and you desire to QSO W1MK. Find W6USA, and as the conversation is drawing to a close, quickly turn the transmitter to W6USA's frequency and call W1MK after you hear his SK. Results - about 95% answer. Another instance. You hear W9ABC calling CQ. Set your transmitter on his frequency and when he signs give him a buzz. If you raise him, only one channel is necessary for both stations.

All this "fluttering" about requires the most stable of transmitters and the most accurate of frequency measuring equipment. Do not the present designs of Hi-C oscillators, Lo-C amplifiers, electron-coupled frequency meter-monitors, and super-het receivers fill the bill? Why then, be limited to one or two spots in the band when so much is available? With the advent of the electroncoupled exciting stage for the M.O.P.A. this rapid and accurate changing of frequency presents interesting possibilities.

#### Traffic Briefs

John Payne, W1CCP-BSF, is radio operator on the Yacht Onwego, WEEY. Although there is no high frequency transmitting equipment aboard, John expects to do some listening on the ham bands.

ON4ZA, HQs station of the Vlaamsche Radio Bond, will continue experimental 'phone transmissions on the 3500-kc. band Sunday mornings during August and September. During September tests will be conducted from 0200 to 0230 G.C.T. each Sunday on 3890-kc. ON4ZA will listen for W and VE amateurs in the 3900-4000-kc. 'phone band. Address reports to V.R.B., P.O. Box 65, Ghent, Belgium.

<sup>\*</sup> Box 583, Rocklin, Calif.

<sup>\*</sup>Box 346, Muskogee, Okla.

#### Expeditions

AT THIS writing, we are able to list five ship stations, of some three hundred licensed to operate on frequencies above 1500 ke. by the Federal Radio Commission, authorized to communicate with amateurs, under certain restrictions. These ships are:

Name	Call Letters	Licensee	Location
Mizpah	KFZT	E. F. McDonald, Jr.	Chicago
Atlantic	WQBG	Gerald Lambert	New York
Four Winds	KGDU	Stanley Harris	New York
Ramah (5530 kc.)	WCEN	Dr. Forbes	Cambridge, Mass.
Aldon	KDLP	Donald Primrose	Baltimore

The yachts thus licensed operate on the group of frequencies above 3000 kc. with A-1 or A-2 emission, as follows:

*3105 3115	*4140 4145 4150 4160 4165	5515 *5520 5525 5530	6170 6180 6190 6200 *6210 6220 6230	8240 8250 8260 *8280 8290 8300 8320 8330	11025 *11040 11055 11070 11085	12360 12375 12390 *12420 12435 12450	16460 16480 16500 16520 *16560 16580 *16660 16680	22025 22050 *22080 22100 22125 22150
				0000			10000	

<sup>\*</sup> Primarily for calling.

The Ellsworth Trans-Antarctic Flight was granted an aircraft license for the plane NR-12269, the following frequencies being authorized, and the call assigned, KHNIR: For calling, (kc.) 500, 3105, 4140, 5520, 6210, 8280, 11040, 12420, 16560, 22080. For working, (kc.) 457, 3115, 4150, 5515, 6230, 8300, 11025, 12450, 16580.

#### VOQH

On June 20th the Bartlett Northeastern Greenland Expedition sailed from Staten Island, with W2UN (Robert Moe, of Brooklyn) aboard as radio operator. On the evening of June 22nd radioed reports (via W2NV 14203 kc. fone — 14288 kc. c.w.) gave the ship's position as off Sambre Island, near Halifax. From there they proceeded to Brigus, Newfoundland, on the 24th, where they were to lay over for a week or ten days, thence to the Labrador coast, and on to Hudson Strait, Fox Basin, Gulf of Bethia, Lancaster Sound in Baffin Bay, and finally through to Cape North. The purpose of the expedition is to explore and study various localities in northeastern Greenland. The party, all seasoned explorers, includes Bill Pritchard, Peary's old stand-by, Cap'n Bob's brother Bill, Junius Bird from Rye, and Norcross, who travelled from New York to Brigus, Newfoundland, by train, to join the party there.

Schedules already arranged by the operator of VOQH, the Morrissey's station call signal, are with W2NV (F. S. Miller, 35–21st St., West New York), VOSZ, Ernest V. Jerrett, Brigus, and VOSAW, James Moore, Jr., Carbonear, Newfoundiand; also WHD Mon. & Thurs. 6 p.m. E.S.T. after leaving Brigus. VOQH uses 1500 watts on a pair of '04As on 7500 kilocycles, or just above the 7000–7300-kc. band. The operator listens for amateur station on the 14,000 and 7000 kilocycle amateur bands.

This is the seventh time Cap'n Bob Bartlett has gone North with an amateur aboard to operate the radio equipment. He has never relied on other than amateur communication. Ed Manley back in 1926, having been assured the coöperation of the American Radio Relay League, undertook the first trip as radio operator on the Morrissey. They were never out of contact with the rest of the world. He stuck with the ship for five years; then Paul Oscanyan, 2ZA, made the voyage, and now Bob Moe of WZUN occupies "Spark's" berth. Bob Moe will be glad to work two way with any amateurs he can hook, in addition to those he skeds. He listens mostly in the 7 mc. band of course. Valentine of W2GX has worked VOQH using 14-mc. 'phone. The best time for working VOQH (7500 kc.) on 14 mc. is right after the daily 6 p.m. E.S.T. sked with W2NV is concluded.

#### NXIXL

Communication with amateurs is still requested by the University of Michigan Expedition in Greenland, NXIXL. Fred W. Albertson, chief operator at W8AXZ, at the University, explains the procedure used on schedule with NXIXL each Saturday night at 8:00 E.S.T. W8AXZ calls NXIXL on 7020-kc. from 8:00 to 8:10 and then listens on 7500-kc. from 8:10 to 8:20, then if no signals are received W8AXZ calls again from 8:20 to 8:30 and proceeds to send messages "blind." Due to the location of NXIXL contact with the States is difficult, and for that reason any amateur contacts will be doubly valuable. Be on the lockout for this expedition, and notify W8AXZ when heard or worked.

#### Traffic Briefs

The Allegheny Valley Radio Association and the Amateur Transmitters Association of Western Penna. are holding a Western Pennsylvania Hamfest at Memorial Park, New Kensington, Pa., on Sunday, August 6th, starting at 2:00 p.m. E.D.S.T. An interesting program including lunch is planned, and all amateurs are invited. W8CPE, W. G. Darrall, Springdale, Pa., is chairman of the 'fest. Drophim a line advising if you will be present.

The Electric City Radio Club (Great Falls, Mont.) will hold its annual hamfest on Tuesday, August 22nd. It will be an all-Montana get-together and amateurs everywhere are invited. There will be no registration fee, only charge being the cost of the banquet (which will not exceed seventy-five cents). A representative from A.R.R.L. HQs is expected, and a bang-up good program is planned. Those who intend to take in this pow-wow should notify W7BUJ, Walter Lundy, 1511-8th Ave., No., Great Falls, Montana.

Any amateur locating a 204A, serial 30317 (stolen), is requested to inform J. W. Stafford, Instructor of Electrical Communication, Purdue University, Lafayette, Indiana.



MISS FLORA CARD, W6EK. FLORA HAS THE HONOR OF BEING THE FIRST YL EVER TO BE APPOINTED ORS IN THE LOS ANGELES SECTION has a flock of FB schedules.

YLs and YFs holding ORS appointments are: Frances Rice, W3AKB; Elizabeth Zandonini, W3CDQ; Gertrude Mary Stokely, W5AYZ; Ethel Henderson, W5BKG; Ruby LaRue, W6BRI; Margaret Steneri, W8DEJ; Thelma Zimmerman, W9JYO and Mrs. L. W. Mida, W9LW.

About WIMK QSL Cards. WIMK QSLs to all stations that send a card. However, upon sending WIMK a QSL an immediate reply should not be expected since all cards are accumulated over a period of about one month, and are then acknowledged "in a bunch." Routine detail work makes it impossible to fill out and mail

QSLs on hand each day. The policy of accumulating a bunch and QSLLing all at the same time has proven most effective.

#### LDTE

An American scientific expedition known as "Expedition of Explorers Associated" is off for the Arctic on the Norwegian boat Norkap II. Radio equipment aboard, under call letters LDTE, will be operated by H. E. Mallinckrodt, ex-W1DHA. The expedition will depend on amateur radio for communication; the 14 mc. band will be used. All amateurs are requested to watch for LDTE and assist the party wherever possible. Please report reception and all contacts to A.R.R.L.

"CQ Rush Urgent N C de W6ERM"... this is what W4AAQ, Birmingham, Ala., heard on the 7-mc. band at 9:45 p.m. P.S.T. January 12th. One hour and forty-five minutes later the message was aboard a train out of York, Pa., traveling "Special Delivery mail" to its destination. W4AAQ raised W3AQN of York, who, after being unsuccessful in raising North Carolina, hopped onto his "bike" and rode two miles to mail the letter on the first train south . . . and this at 2:30 in the morning! Service, plus!

'The following is quoted from April, 1927, QST and still holds true: "Let's get at this 'es' business. For the one bundredth time — ES IS TAKEN FROM THE AMERI-CAN MORSE CODE AND IS ALWAYS COPIED '&' nothing else! Cut this line out and paste it on your tuner panel until you remember it. It's enough to say, 'Best 73's es CUL' in letter writing, but when a man hears 'es' on the air and then transcribes it in those letters ON HIS MESSAGE BLANK, he is going too far, 'Es' should not be written for '&' any more than 'KK' should appear on the blank to denote parenthesis, 'OS' for a colon, or 'AF' for quotation marks." That was printed in 1927 — this is 1933, and we find that the misuse of "ES" has grown in direct proportion to the increase in number of amateurs! Let's make our operating correct in every detail; the next time you hear "ES" used on the air copy it as "&," not as the word "AND." And when you send "ES" you are sending "&," not the word "AND."

The first meeting of the San Francisco 'Phone Club was held over the air on the 1.7 mc. band at 8:30 p.m., May 5th. W6BWZ, acting as master of ceremonies, called the following stations to order: W6ARH, GQK, HRL, GYO,

EQA, GDQ and DZQ. W6DZQ acted as secretary. The second meeting was held at W6EQA's shack with the following present: W6BWZ, DZQ, EQA, HRL, GDQ, FLQ, ENM, BU, EUK, GYO and DJI. More members are joining every meeting. It is estimated that there are about 15 regular 1.7 mc. 'phones in San Francisco. No dues are charged, which gives everyone a chance to join. W6AKU was chosen to represent the club at the Associated Radio Amateurs, another S.F. club. W6ARH was elected "official bartender." Hi.

-W6DZQ.

#### BRASS POUNDERS' LEAGUE

(May 15th-June 16th)

Call	Oria.	Del.	Rel.	Total
W3CXL	423	307	1197	1927
WEETL	146	214	1218	1578
W6PQ	609	186	420	1215
WSJE	76	31	932	1039
W6CDA	iř	96	774	887
W2EKM	73	60	$75\tilde{4}$	887
WSDDS	97	134	582	813
WRAWX	75	19	683	813 777 755
WZADO	345	405	5	755
W9KEH	81	27	616	724
W9AET	78	64	576	718
OMITB	280	131	300	711
W6CKO		101		111
	4	31	604	639
W3ZZBA	630	400		630
W6EDW	69	186	366	621
W6BMC	6	11	600	617
W6BPU	40	121	448	609
W6ALU	129	155	296	580
W3BWT	75	83	363	521
W9ZZAF	98	113	292	503

#### MORE-THAN-ONE-OPERATOR STATIONS

W3BKQ	54	129	1482	1665
W5OW	192	76	986	1254
K6EWQ	275	154	768	1197
KAIHR	245	229	590	1064
W6HHM	12	105	51 L	628
W2DIU	22	7	510	539

These stations "make" the BPL with totals of 500 or over. Many "rate" extra credit for one hundred or more deliveries. The following one-operator stations make the BPL for delivering 100 or more messages; the number of deliveries are as follows: Deliveries count!

W6HM, 258	W1FEX, 126	W3ALX, 102
W6QC, 240	W3CL, 118	K7PQ, 102
W9JZY, 183	W6EH, 114	W9GPQ, 101
W7BSX, 154	W6DKM, 109	More-than-one-opr.:
W4APJ, 147	W2ATM, 109	W1MK, 157
W1UN, 128	W9GBP, 103	

A total of 500 or more, or just 100 or more deliveries will put you in line for a place in the B.P.L. Make more schedules with reliable stations. Take steps to handle the traffic that will qualify you for B.P.L. membership also.

## Relative Standings of the Ten Highest Sections - May-June

Messages Per Station (25%)	Stations Reporting Traffic (25%)	Gain or Loss (Traffic Reports) (25%)	Traffic Total (25%)	Standing Based on Average of All Four Ratings %	Section Communications Manager
P. I. 240.1 Ariz. 202.8 E. Pa. 195.0 Hawaii 191.2 S. Tex. 172.6 M. D-D. C. 169.0 Alaska 137.7 W. Pa. 97.3 W. N. Y. 90.5	Los Ang. (680) * 108 Mich. (624) * 79 Va. (150) * 6. N. C. (140) * 56 Wash. (374) * 55 Ohio (868) * 53 Mo. (324) * 50 E. Pa. (528) * 48 III. (890) * 44 W. Pa. (604) * 37	N. C. +14 Ont. +14 Nev. + 7 Mo. + 5 Tenn. + 5 E. Mass. + 4 Alta. + 4 NYC & LI + 3 Mich. + 2 MDD.C. + 2	Los Ang. 7135 E. Pa. 5201 Wash. 3447 E. Bay 3031 W. N. Y. 2807 MDD. C. 2873 Ohio 2401 San Fran. 2374 Mich. 2374	E. Penna. 50. Los Angeles 50. N. Carolina 42.5 Washington 35.0 Philippines 32.5 Michigan 30. MDD. C. 27.5 Missouri 27.5 East Bay 25.5 Ohio 22.5	Wagenseller, W3GS Martin, W6AAN Wright, W4AVT Belliveau, W7A YO Thompson, KAIXA Conroy, W8DYH Ginsberg, W3NY Cannady, W9EYG Houston, W6ZM Tummonds, W8BAH

EASTERN PENNSYLVANIA has a slight lead on L. A. this month, making the top-ot-column position nationally on the basis of placing three times in the highest group, while L. A. topped the country in two columns. L. A. also maintained her over-100 traffo-reports in a summer month when the country dropped 229 reports from the previous month. North Carolina again showed a fine gain-in-reports and Ontario led in similar fashion. Without respect to national standings shown in the above table, the following Sections lead their Divisions: E. Penna and W. N. Y. (tled), Michigan, No. Da-Alabaina: Southern and Northern Texas (tied), Ontario leads Canada. During the May 16-June 15 month, 1340 stations originated 15,562; delivered 13,57; relayed 44,011; total 73,100 (87) delivery) (54,6 m.p.s.)

\* The Section A.R.R.L. membership (approx.) is shown parenthetically, so that the degree of reporting activity may be indicated commarison.

by comparison.

#### **ELECTION NOTICES**

To all A.R.B.L. Members residing in the Sections itsted below:

(The list gives the Sections, closing date for receipt of nominating petitions for Section Manager, the name of the present incumbent and the date of expiration of his term of office.) This notice supersedes previous notices.

In cases where no valid nominating petitions have been received from A.R.R.L. members residing in the different Sections in response to our previous notices, the closing dates for receipt of nominating petitions are set ahead to the dates given herewith. In the absence of nominating petitions from Members of a Section, the present incumbent continues to hold his official position and carry on the work of the Section subject, of course, to the filing of proper nominating petitions and the holding of an election by ballot or as may be necessary. Petitions must be in Hartford on or before noon of the dates specified.

Due to resignations in the Washington and New Hampshire Sections nominating petitions are hereby solicited for the office of Section Communications Manager in these sections and the closing date for receipt of nominations at A.R.R.L. Headquarters is herewith specified as noon, August 15, 1933.

Present Term of the Section of the Section of Section o

Continu	Marker Bare	7	Present Term
Section	Closing Date	Present SCM	of Office Ends
Washington	Aug. 15, 1933	John P. Gruble	
New Hampshire		(resigned)	•••••••
Mississippi	Aug. 15, 1933	Wm. G. Bodker	Jan. 15, 1933
Arizona	July 10, 1933	Ernest Mendoza	July 15, 1933
Eastern N. Y.	Sept. 15, 1933	R. E. Haight	Sept. 16, 1933
Eastern Mass.	Sept. 15, 1933	J. A. Mullen	Sept. 16, 1933
San Diego	Oct. 16, 1933	Harry A. Ambler	Oct. 20, 1933
British Columbia *	Oct. 16, 1933	J. K. Cavalsky	Oct. 20, 1933
_ Columbia *			

Columbia \* Oct. 16, 1933 J. K. Cavalsky Oct. 20, 1933 Vermont Oct. 16, 1933 Roy Gale Oct. 20, 1933 Western N. Y. Oct. 16, 1933 Don Farrell Nov. 4, 1933 I. You are hereby notified that an election for an A.R.R.L. Section Communications Manager, for the next two-year term of office is about to be held in each of these Sections in accordance with the provisions of By-laws 5, 6, 7, and 8.

2. The elections will take place in the different Sections immediately after the closing date for receipt of nominating petitions as given opposite the different Sections. The Ballots malled from Headquarters will list the names of all eligible candidates nominated for the position by A.R.R.L. members residing in the Sections concerned. Ballots will be mailed to members as of the closing date specified above, for receipt of nominating petitions. The part of the communication of the control of the

Communications Manager, A.R.R.L.
38 La Salle Road, West Hartford, Conn.
We, the undersigned members of the A.R.R.L. residing in
the Section of the Division
hereby nominate. as candidate for
Section Communications Manager for this Section for the next
two-year term of office.

\*In Canadian Sections nominating petitions for Section Managers must be addressed to Canadian General Manager, Alex Reid, 169 Logan Ave, St. Lambert, Quebec. To be valid such petitions must be filed with him on or before the closing dates named.

#### **ELECTION RESULTS**

Valid petitions nominating a single candidate as Section Manager were filed in a number of Sections on or before the closing dates that had been announced for receipt of such petitions. As provided by our Constitution and By-laws, when but one candidate is named in one or more valid nominating petitions this candidate shall be declared elected. Accordingly election certificates have been malled to the following officials, the term of office starting on the date given.

Maine Northern Minnesota Quebec

John W. Singleton, W1CDX Robert C. Harshberger, W9JIE

May 25, 1933 June 15, 1933

John C. Stadler, VE2AP

June 15, 1933

#### DIVISIONAL REPORTS

#### ATLANTIC DIVISION

MARYLAND-DELAWARE-DISTRICT OF COLUM-BIA — SCM, Harry Ginsberg, W3NY — W3BAK, W3SN, W3CJS, RMs. W3BWT, Chief RM. W3DG and HI are testing on 56 mc. The Westminister Amateur Radio Club reports four Girl Scouts in code class. Fellows, this is my final report. If my successor receives the cooperation you gave me, this Section can't help being in front! District of Columbia: W3CXL schedules W9USA. W3BWT continues to make BPL. W3CDQ attended Roanoke Div. Convention. W3AJL has antenna trouble. W3NR is finally working. Maryland: W3BND is back in ORS line-up. W3CQS makes the Worlds Fair at "Chi." W3CJS is RM for Baltimore. W3SM used 'phone and c.w. for traffic. W3HT is putting 150 watts on c.c. MOPA. W3CIZ shows increase in traffic. W3FK reports for first time since 1929. W3BGI was QRL installing WNEB on a private yacht. W3LA is looking for work. W3CDG changed receiver to a.c. W3WU is building 250 watt c.c. rig. W3BXX is moving rig to quarters apart from the house. W3ZD is QRL Convention. W3BHE had trouble with grid coil in P.P. T.N.T. W3ADV regrets missing the SCM when he visited Cumberland. W3AFF does a little work at WTBO, W3DG is chasing 56 mc. signals in his "Chev." Delaware: W3BAK's daughter Jeanne is going to Buffalo and has invitation to Chicago Convention. W3DQG reports for first time.

Traffic: W3CXL 1927 BWT 521 BND 78 CQS 53 CJS 47 BAK 42 SM 35 DQG 34 HT 31 CIZ 28 FK 22 BGI 15 LA 14 CDG 11 WU 6 BXX 5 ZD 4.

SOUTHERN NEW JERSEY — SCM, Gedney M. Rigor, W3QL — W3KW has moved back. W3ZX moved to new quarters. New ORS: W3AOV and AWL. W3AZZ and DGF are interested in ORS. W3AVJ is on 7 mc. and DGF are interested in ORS, W3AVJ is on 7 mc. Storms dropped W3BYM's pole. W3AWV wants to play checkers over the air. W3APV has fine total. New hams: W3DHX and DCQ. W3AEJ is always on deck. W3CQO sends first report. W3ZI is working hard on A.R.S. W3UT is DXing on 14 mc. W3BEI is QRL auto receivers. Please answer this query: "Are you in favor of having some kind of hamfest in Southern New Jersey this fall or winter?" Write W3AKI for nice QSL cards.

Traffie: W3CXV 1 CQO 3 GU 5 ZI 15 DGF 2 DBD 8 BYM 5 AWV 10 CWL 20 APV 59 AEJ 39 AOV 16 AZZ

14 BYR 7 BWR 3 IS 1 QL 3 AKI 8.

WESTERN NEW YORK — SCM, Don Farrell, W8DSP-GYV — W8BWY closed for summer. W8JV changed QTH. W8BLO has new c.c. rig. W8EWC is QRL school, W8FYG received QSL card from Hong Kong, and he hasn't been on the air. Hi. WSJE is high traffic man. WSAWX handles a large amount. WSFDY says W9USA coming through FB. WSDSS has overtime work in his shop. W8BFF cancelled schedules for summer. W8GWT reports new ham in Penn Yan, WSJQE. WSDSP has relay rack completed, W8DHU finds conditions poor, W8DME bought new camp on Owasco Lake, W8DHQ keeps a few schedules. W8CJJ had the honor of being host to Ross Hull. W8DBX is working! W8GWS has new a.c. monitor. W8DMJ has a new steel windmill tower 62 ft. high. W8AED says WX too hot. W8AGS has portable JSB. W8AFM is building new Secondary Frequency Standard. W8FMX will be on with portable IDN August 15th from Boy Scout Camp at White Lake. W8BFG reports DX terrible. W8BR was visited by gang from Oneonta. W8EBK has an 'O4A. W8GPT sends nice traffic reports. John Walrath reports but failed to send his call letters. W8GPV will take traffic for Binghamton. W8FYF is joining A.A.R.S. W8CQW reports that exW6CLJ received his 8th district call, W8JGX, W8FFU is QRL baseball, W8GWP says no one has traffic for Rome. W8GWZ worked HAF3BZ, W8JTN and JJJ report for first time. W8AKX is disgusted with 14 mc. W8ECF is on 'phone. W8CP uses '46 in final, W8AOW and DSP schedule W9USA. W8FEG is handling traffic on 1.75 mc. 'phone. W8CDB has new 56 mc. outfit. Anyone who cares to arrange tests on 56 mc. please write the SCM. The Mohawk Valley Brass Pounders of Utica are looking for new members; if interested, write the secretary, F. R. Barnum, 1118 Seymour Ave., Utica

Traffic: W8JE 1039 AWX 777 FDY 371 DSS 139 BFF 100 GWT 51 DSP 36 DHU 24 DME 22 DHQ 19 GJJ 18 DBX 8 GWS 7 DMJ-AED-AGS 6 AFM-BLH 4 FMX 1 BWY 56. EBK 48 GPT 29 W8 - 26 GPV 24 GWY 21 ECF 11 FYF 12 CWQ 8 FFU 4 GWP 1 JV 15 JJJ 4.

WESTERN PENNSYLVANIA — SCM, C. H. Grossarth, W8CUG — W8CPE has been assigned WLQF for A.R.R.S. on 3497 .5kc. W8HEE is pounding them out. W8CQA's schedules keep him busy. W8EIS reports by radio. W8DLG spent 100% time on 'phone! W8CMP lost his schedules. W8HGG is moving. W8GUB reports his highest total so far. W8AVY enjoyed a fishing trip. W8HMJ has a job. W8GTL uses '19s. W8IXO reports a new club, the Valley Amateur Radio League of Donora. W8CFR finally got that pole up. Everything in W8AJE's shack blew up in two weeks time! W8GBC lost his fifty watter. W8BWL has been in training at Phila. Navy Yard. W8CUG, KD and DLG attended convention at Buffalo. W8IOH, and 10I of St. Marys are Clayton and Fred Wise, respectively.

Traffic: W8CPE 340 HEE 320 CQA 135 YA 122 EIS 106 CUG 93 HGG 73 GUB 30 KD 19 HMJ 16 GTL 8 AYQ 3 GBC 1.

EASTERN PENNSYLVANIA - SCM, Jack Wagenseller, W3GS-BF -- W3ZZBA, ALX, CL and BKQ all make the BPL, W3ZZBA handled all the Chester Fair tfc. W3ALX is now OBS. W3AQN has a portable, W3DTZ. W8FLA delivered a lot from the forestry gang. W8CMF is after ORS, W3ADE QTA skeds for summer. W8ITS rebuilt xmitter and recvr. W3ABZ is motor-cycling. W3BIJ reports for Beacon Radio Club. Bad YL QRM at W8ASW. W3ASY reports for first time. W3CL was at Navy Yard for two weeks. W3ZZV has a 75 watter. W3AQI skeds W9USA daily. Thanks to W3CL, W3ADM is now reporting. W3BKQ is handling World's Fair tfc. W3AKB changed to other end of band. W3BF is on 56 mc. The Shamokin Club is now A.R.R.L. affiliated. WSIXC is installing MOPA. W3BEV has trouble on 20. W8DAV reports xtal trouble. WSIWT moved to basement to escape heat. W3BUI and BLS hitch-hiked to World's Fair. The York Road Radio Club has six members on 56 mc. W3AZT hunted the hidden x mitter from an autogyro.

Traffic: **W**3ZZBA 630 AAV 50 ALX 316 AZF 218 AQN 244 ADE 124 MC 310 TX 8 ABZ 215 BIJ 1 AZY 5 CI, 459 DIX 6 ZZV 51 AQI 52 BPX 8 ADM 259 BEY 209 BKQ 1665 AKB 162 BF 32. **W**8EOH 18 FLA 158 CMF 8 INA 26 ITS 26 ASW 1.

#### CENTRAL DIVISION

INDIANA — 8CM, Arthur L. Braun, W9TF. — W9MQQ is pinch hitting for W9TE as SCM this month, W9TE being on a vacation. W9NJB is call of Kokomo Radio Club. W9CYU is building new power supply. W9HPQ worked NY2AB. W9AXH likes 'phone. W9LQE is planning on '03As P.P. in amp. W9CKG plans on a vacation. W9AEA is building e.c. rig. W9HYU is listening on 28 mc. W9KYM and HML keep a few schedules. W9DET has portable MTB. W9LLV has new e.c. rig. W9NCT and MBZ are new hams. W9EPT worked VK2XU and VK3RQ. W9MYC is at Brazil. W9HKH handles W9USA traffic. W9MSZ hears DX on 7 ms. W9NIJ is portable call of FVI. W9NCI has a pair of '03As. W9JZP is coming on with vertical antenna.

Traffic: W9AET 718 JOQ 87 CTT 36 HPQ 7 AXH 6 TE 17 AIP 12 CKG 6 KYM 95 DET 4 LLV 7 IMT 132 JFA 28 EPT 21 BKJ 5 DJJ/LUC 19 JRK 86 HML 87 FQ 30 EEO-AUT 12 KDD 5 CKB 74 GFS 19 HKH 55 MQQ-MSZ 5.

KENTUCKY—SCM, Carl I. Pflumm, W9OX—Monthly Kentucky QSO party will be inaugurated August 13th. W9AUH takes first place. W9ETT is eligible for ORS. W9BWJ has things up his sleeve (?). W9CNE avoids noise on 14 mc. W9ARU paid visit to W9USA. W9OX resumes place on air after moving. W9JYO is slowing up. W9IFM has c.e. job going. W9CIM will have more time next month. W9ICE is on ice for summer. W9KCZ is going "phone." W9ELL is spending two weeks on Great Lakes. W9BAZ is back in the "home-port." W9KTO is adding a couple 50 watters. W9HUP is new station. W9FQQ is back from Capitol. W9KKG is in Louisville for summer, under call DKD. W9EOM moved to Pineville.

Traffic: W9AUH 122 ETT 115 BWJ 49 CNE 41 ARU

35 BAN 28 JYO 22 OX 20 IFM 17 CIM 12 ELL 11 BAZ-KTO 2 ERH 15.

MICHIGAN -- SCM, Kenneth F. Conroy, W8DYH --W8HKT wants USNR-ers. W8DVC and PP played 45 holes of golf and tied. W9CE says the U.P. gang are QRL Hamfest. W8CPH has lots of traffic - automobile! W8COW swims and gazes. W8BMG is getting the boilers heated for more steam in fall. W8WR hooked K6VG on 3.5! W8EDO awaits the return of DX WX. W8GSP will use JLT at Boy Scout camp. Read W8HSH's radio column in Ann Arbor Daily News. WSGDR is visiting his brother, (IJH) and rest Marquette gang. W9CSI is putting the Choke into R F Choke. W9FBC will look for the gang at Chicago. "Three point two IS okay" — sig W8CUX AR. W8JO scored 819 in Field Day contest. W8CUP collects a flock of reports for us. W8DCQ joins AARS, W8BBX had the rig set up at local YMCA for exhibit. W8HNB is now HBZ at the Lake. Owosso hams write W8AFH for 56 mc. schedules. W8BJG returns! W8IHN hates to have his YL go on a one-month vacation. W9ADY is newest ORS. W8CSL makes his debut. W8ELD experiments with e.c. W8CRP has new e.c. rig. W8EMC sports a card from EAR233 - 7 meggies. W9EGF is sending code practice. W9EEM boasts of portable, NGT. W9BBP's light bill decreased 1000% -- no charge for moonlight! W9FSK: And you call it house-cleaning? So is W8FX. W8BJ is new Editor of the DARA Bull and is to be congratulated on the FB bulletin. Copies free to all stations reporting to SCM, W8DYH on 16th each month. W8FTW leads the state! W8DZ got a job! W8BTK hooked XU1U in Hong Kong! W9LLD reports the Lake Superior Radio Club going full swing. W9CGP reports W9ANT, GPM, IRL. ISC, CGP, DAB and DPQ joined USNR. W8IPY, ING and IEZ are first reporters.

Traffic: W8FTW 457 DZ 300 AEQ 131 FX 126 DVC 88
BJG 74 BBX 69 BJ 57 HOT 49 CFM 47 GDR 27 EMC
23 EDO-JO 22 BMG 19 1FO 18 CUP 17 AW-ELD-IFQ
16 CEU 15 CFZ-ETP-HUD 13 GQB-GRB-IFE 12 HM
9 INQ 8 CPH-EHD-JX 7 COW-CUX-HNB-NR 6 AYOBJT-DSQ-EGI-GSZ-QT 5 DED-HA 4 CRP-GBB-HOO
3 CTD-DCQ-GSP-IEZ-IIP 2 ABH-AKN-CSL-DYHECG-FOV-GRN-HHW-HKT 1. GUC 226 IDB 40 EVC
15 CPY 14. W9IJH 31 ADY 20 BBP 11 CEX 10 CSI 9
FSK 8 CE 6 EEM-VL 4 EGF 3 IOV 2 CWR-EQQHXB 1.

OHIO - SCM, Harry A. Tummonds, W8BAH - Chief RM W8DDS — District 6 RM W8BBH: W8CXF peddles ice. W8HTI has portable JQO. New c.c. rig at W8GDC. WSIZQ wants AARS blanks. 56 mc. at WSGSO. District No. 3 RM W8APC: W8ESN, EVS, EYP, HRB, GJS, ELP, DPN and EVV were reported by APC. M.V.R.A. is planning hamfest for Sept. 23-24, W8GOD has a job. District 7 RM W8VP: W8GME reports JNL new ham. Too hot for radio at W8EQB, W8VR has FB-7. District 2 RM W8BKM: W8EEZ is new ORS. W8UX has commercial job. District 8 RM W8CGS: W8FSK has a pair of '60s. W8BKE spoke on amateur radio before Circleville Rotary Club. WSIDY reports for Queen City Radio Amateurs, Cincinnati, W8BTI worked 7 consecutive VKs and 2 LUs at one sitting. District 5 RM W8FGV: W8HCS had over 300 QSOs last month. 110' degrees hot in shack at W8BMK. District 4 RM W8EEQ: W8WE joins ARRL. W8DEM is rebuilding. W8HMH wants sched-ules. W8ICC schedules JET. "QRL work," reports W8ANZ, Something popped at W8PO. District 1 RM W8DVL: New 56 mc, club started at Cleveland, Present at WSDAY seey., WSHFZ, FBK, BKB, BAH and Wm.
Langkals. The West Tech High School Radio Club put on a real hamfest at Cleveland. Hams Limited have announced a Hamfest for Euclid Beach this summer. W8RN and GVL have been visiting the gang. W8ACZ is checking prehistoric sigs. WSGNP will migrate to higher frequency. WSENF is back. WSEFW reports following graduates from Heights High School: WSCPS, GPB, GIJ, IVF, EFW. WSAUM graduates from Lorain High School, W8BAC is remodeling, W8FJE reports club station off air. W8BYD is looking for commercial job. First report from WSIRM, WSBMX reports by telephone.

W8ISK is going to put in new receiver. W8ZZB is on 1.7 mc, 'phone, W8FFK says C.H.A.R.C. meets at his home every Wednesday night. W8CQU keeps real schedules. W8BAH schedules W9USA 6:30 p.m. daily E.S.T. W8HRI is QRL summer. W8FGP is rebuilding. W8EEW is at Muscle Shoal. WSHYZ has c.c. rig. WSEBY reports from

Nashville, Tenn. W8FJX is on KUTM, William P. Reiss. Traffic: W8DDS 815 BBH 294 GOD 223 FGV 167 EEZ-EEQ 118 BAH 136 PO 96 GQU 92 FFK 47 DVL-EQB 44 QSO 43 BKM 41 APC 59 ICC 41 ZZB 35 ISK 34 UX 28 HEY-DEM 25 BMX-IZQ 23 GDC 19 IRM 17 BAC 16 HCS-AUM 15 HTI 13 ELC-ACZ-GVL-VR 12 BMK 11 ANZ 10 HMH 8 BYD 7 FJE 6 ESN 16 EVS 3 EYP-HRB 1 GJS 18 ELP-DPN 3 EVV 1 AOJ-FSK-WE 4 EFW-ENJ 2 CXF-GNP 1.

ILLINOIS — SCM, F. J. Hinds, W9APY-W9WR — RMs W9CRT-W9DDE-W9ERU, W9EZN has an SS built by GKU. W9BPU was heard in Australia. Alton Radio Club has call W9NLU. W9JZY keeps schedules perking. W9HQH has QRM from W6s on 7 mc. W9KSB's antenna came down. W9ISR has c.c. W9IWY is installing a '52. W9FOD has '04-A in final, W9LW is looking for quite spot on 7 mc. W9ETP gets out on 14 mc. W9KEH's trunk lines work fine. W9NDB has '45 Hartley. W9NDO wants ORS. W9LVQ is working on power pack. W9BIN blew another '45. W9AND schedules HVA for sick friend having relatives in town. W9AAK bought crystal number 3. W9KIM applies for ORS, W9ICP, a busky lifeguard, rescued the first damsel of the season. W9ILG is one of W9USA ops. W9IWZ visited W9USA. W9IEP likes portable contests. W9IYP is moving to Champaign. W9PA handled American Air Race traffic, W9NIU and CHM are new traffic men. W9HMB's portable is NLL. W9HUX has new bug, W9HNK is on III, State Net Number 1. DX good at W9EMN. W9ERU says Jan. QST Autodynes popular in Rockford, W9UU visited FCW, W9MSG says 7 mc. is awful, W9MLH is building c.c. rig. W9DBO and LNI attended Sterling Hamfest, W9DCI would like to hear from hams who are Kappa Sigma. W9DGK is working on 56 mc. receiver. Dog days at W9DOU. W9ILH, DZU, and EZV are keeping World's Fair schedules, W9CUH says what could be finer than his new single signal and pair of '04-As. W9KA is moving for hundredth time! W9LMH, WR and MNV are rebuilding. W9LSP is looking for reliable schedules. W9LOJ says no traffic on tooking for related eschedules, WHLOJ says no traine on 14 mc. W8GLY visited W9BRX. W7CGK is visiting hams in Aurora, including W9AAR. W9ACU is on 'phone. W9AVB is on 14 mc. 'phone. W9DDE plans a 1000 watterystal rig. W9AAW, CRT, CN and FQU are hard at work on World Wide Radio Amateur Convention to be held at Medinah Athletic Club, Chicago, August 3, 4 and 5. W9KEH 724 JZY 239 HKC 115 DOU 192 ERU-KIM

79 HMB 77 HNK-IWZ 57 ENH 54 FCW 49 PA 41 ILH 40 MLH 35 HQH 30 CZL 29 MNB 23 LSD 24 ACE 22 ICN 20 AFN 17 BPU-CUH-IEP 15 DZU 14 AVB-EMN-LMH-NDO 10 BIN-NIU 8 BRX-FTX 7 APY-DBO 6 DCI-ILG-MNV 5 CHM-DGK 3 HUU-HUX-LOJ-MOE-SG 2 WR 1.

WISCONSIN - SCM, Harold H. Kurth, W9FSS -The SCM enjoyed a 37 day cruise on Lakes. W9HGG is going on canocing trip. W9GPQ handled nice total. W9GFC is planning West Coast trip. W9FGX invites SCM to visit Wausau hams, W9IFV-DIT is Activities Mgr. of NWRC. W9DNU handled W9USA traffic. W9HMS is going well with traffic. W9EHD is looking for summer work. W9JCW marks "hi" after best DX worked. W9ATO is teaching Boy Scouts how to become ops. W9KJR is QRL YL. W9HVA received extra first. Ex-9EMD is now W9NQF. W9IQW was at Wausau Convention. W9DRO is spending summer in Arlington, Minn. W9FHX is putting up new mast. W9GVF works a ZL or VK before breakfast daily. W9IHG is buying parts for e.c. rig. W9FTH is looking for cheap '03A, W9DJA has new aerial. W9BQM is visiting his brother. W9BJF is in Montana, An OT, F. K. Foster, is back with call W9NFB, W9HTN is back in Fond Du Lac. W9KTK is learning to CQ on violin. W9JVD has new bug, W9GEX is an ex Navy op. W9KXA is fishing for DX, W9ERZ has new MOPA. W9CCI is building portable. W9FAV says QRL work. The Fondy and Sheboygan clubs plan a joint club outing. W9DXV sends one of his breath-taking letters. W9NAV is working. W9DTK cruised for four days on U.S.S.C. No. 412.

Traffic: W9HGG 395 GPQ 226 GFC 121 FGX 54 FO 121 FOL 31 IF 122 GHZ 124 GHZ 125 GHZ 127 G

#### DAKOTA DIVISION

NORTH DAKOTA — SCM, Wm. A. Langer, W9DGS-IFW — W9EVQ visited Jamestown gang. W9MGR was a visitor at EVQ. W9IGR has new c.c. rig. W9KBE and HJC continue to pound brass. W9JZJ reports visits from KRS, GNS and DUB. W9DYA and JAR are awaiting licenses. W9DPT finds a few minutes for ham radio. W9DM has charge of Walhalla Boy Scout camp, W9KZL is building new 'phone rig. W9DGS is QRL summer school.

Traffic: W9DGS 270 HJC 207 EVQ 93 IGR 26 MGR

18 KBE 16 JZJ 14 DYA 8 DPT 2. SOUTHERN MINNESOTA — SCM, Norman Beck, W9EPJ-CGR - RMs, W9BKK and W9LN. W9BN wants Chicago schedule. W9AIR is recuperating from strenuous year. W9BNN reports FB SMRA hamfest in Heron Lake. W9BKK has temperature control on crystal. W9EPJ is building receiver. W9HGN schedules west coast. W9JFH has new c.c. job. W9KDI-KUY took exam. W9HCC is back with 500 watter. W9GLE says QRN had, W9FCC is up north in back woods. W9CPP is trying to get good sky wire up. W9DEI graduated with B.E.E. W9HCW is wire up. Wader graduater with a sample of the wasting license. W9LDQ reports for Lamberton gang. W9YC and ERT closed for the summer. W9KGA visited hams at Milwaukee. W9CSJ is QRL YL. W9LOG is on 1.7 mc. 'phone. A YL has W9GMD's power supply. W9GBZ worked K6 on 3.5 mc, W9EYS was held up and robbed. During tornado a garage was carried away and cut down W9CKU masts! W9IXQ won first prize at 'fest.

Traffie: W9BN 221 ERT 157 AIR 135 BNN 72 BKK 40 EPJ-HGN 32 DRG 28 JFH 23 KDI 14 HCC 11 GLE 6 FCC 5 JBA 4 CPP 3 DEI-YC 2 LDQ 1. (Apr.-May W9LOG 19 ERT 14).

SOUTH DAKOTA - SCM, Carrol B. Miller, W9DKL-GIO - W9CFU received limited comm'l pilot's license. W9GYG is at Ft. Crook, Nebr. W9IQD took exams. W9IQZ found ex-9DRB and ex-8ANO in Jack Mills' dance orchestra. W9ALO is trying high frequencies. W9HAT reports HSY worked K6. W9FOQ went to World's Fair. W9CDW is at Redfield, W9ANO visited FOQ and DKL. Redfield Amateur Radio Cub is planning a hamfest for fall. Pierre Amateur Radio Club is planning a convention. Let's make it a Dakota Division Convention next spring. How?

Traffic: W9DKL 23 IQZ 19 ALO 14 FOQ 7.

MINNESOTA - SCM. NORTHERN Robert Harshberger, W9JIE - The Section takes this opportunity to thank Palmer Anderson, W9DOQ, for his work as SCM. Beginning September 16 all ORS in this Section will be required to handle at least 20 messages per month. W9FNQ is off for summer. W9DJW is playing with ants. W9FTJ hopes for an '03A. W9BRA's portable JPS located at an nopes for an USA. WHIKA'S portable JPS located at an island scout camp. W9HNS' hospital provides up to date QRN apparatus. W9HPN has new SW3. W9HDN takes Chgo. traffic for LU5FV. W9JIE, SCMing for first time, sends 73 to the gang. St. Paul hams can 'phone reports, TOWER 4957.

Traffic: W9JIE 103 HDN 97 IPN 50 HNS 35 BRA 23 ISA 6 FTJ-DJW 2.

#### DELTA DIVISION

 $M^{\rm HSSISSIPPI}-{
m SCM},~{
m Wm.}~{
m G.}~{
m Bodker},~{
m W5AZV}-{
m W5VJ}$  is rebuilding completely. W5AXQ is on 14 and 7 mc. for the summer. W5CQJ is struggling with MOPA. W5BZG has c.c. W5UM sends nice report, W5DGV and DBI are new hams. W5APP is recuperating from a broken leg. YLs have W5BIO well in hand, W5AUF will move to Louisville, Ky.

Traffie: W5UM 2 DGV 3 AHA 8.
ARKANSAS — SCM, Henry E. Velte, W5ABI — W5BDW has '52 TPTG, W5ABL has FBX, W5CLQ sends

first report. W5CR is now at W9FVM. W5CVO is at Siloam Springs. W5BED and BUX visited the SCM. W5BDB has c.c. rig. W5CEO, NJ and ANZ are rebuilding. W5JK is going to use portable DMM. W5AHP traded his station to ATK for a motorcycle. W5BZK has 4 stage c.c. rig. W5DFY is new station in Little Rock. W5DI is active.

Traffic: **W**5BDW-ABL 19 BED 7 BDB 44 JK 12 BZK 22 CLQ 2 ABI 36.

LOUISIANA — SCM, W. J. Wilkinson, Jr., W5WF — A club has been started in Shreveport. W5BZR, CMQ, DGE and AQC were in Shreveport. W5CFF is traveling. W5CTR likes rag chewing, W5DKR is new ham. W5BID has nice schedules. W5KC is handling traffic. W5AVO and CTO are QRL. W5BI has been laid up. W5CXQ spends his time on c.w. W5CEN 97% bull. W5BYX applies for ORS. W5DLD-CZJ is La Place Radio Club. W5CFG is a Real Silk salesman. W5CW has an '04-A. W5AKW is home for summer. W5CFG is SOS (Shreveport's Official Snooper). W5AYZ had as visitors W5AHK, BKV, CDG and WF, W5CAX is back from Chicago. W5PY is recuperating from operation. W5DJX will soon be on at Barksdale Field. K6FYF is at Barksdale Field. W5QH is president of SARC. W5AYA and CIG will be on 'phone. W5FR and his OW are on. W5EB is on 3.5 mc. W5AFW is doing fine work as RM. W5AKT lost his temporary ticket. W5CUR is in Shreveport. W5BDJ is on 7 mc. Builders this month: W5BYQ, KE, ACV, AOZ, CRE.

Traffic: W5BYX 154 AFW 131 BID 24 AYZ 9 KC 6 BI 5 CTR 5 DLD 2 AEH 1.

TENNESSEE—SCM, F. F. Purdy, W4AFM— New appointments: RM, W4AEP, ORS, W4AEP, AQD, AYU. New hams: W4BYQ, BXD, BUO, CDB, CBS, ADQ, CCN, AQV, UU. On air with new rigs: W4FG, ATU, AFI, EM, FK, 14 and 3.9 mc. 'phone: W4OI, ADT, BXD, BWH, SW, ARL. Wanting state traffic schedules: W4AFI, AXO, AFM, BVP, ZP, BGQ, CBS, W4HA sold rig to BXP. W4CU and AYQ have new receivers. W4ABY is QRL police radio. W4AGW, the OW, and AYE are busy selling BCL sets. W4BNT will be on soon. W4NA is a railroader. W4VT is president of Memphis Amateur Radio Club. W4BCA wants a good receiver. W4ALM has YLitis. W4TD has an e.c. oscillator. W4AMI is home from college. W4BRP was hit by repression. W4AOD is soliciting parts for new rig. Delta Division Convention will be held in Memphis October 20-22. The SCM is going and would like to hear from any East Tennessee hams interested in making trip. W4AFM, AYU and AAD attended Roanoke Convention at Bluefield. The personnel of Tennessee's bulletin, "Backwaves" is W4BOZ Editor in Chief, W4BBT Assistant Editor, W4PL Cartoonist and W4AFM Office Boy and Janitor. If you want your copy, send a traffic report to the SCM each month. Little Eva deserted W4MU and has taken a great fancy to W4OV. W4AQD, AXN, AAD and AFM are planning a visit to W9USA in August. W4LU has been traveling around the country. W4AAO is encamped at Tremont, Tenn., with the CCC. W4EX is our chief tube blower. W4RO as chief RM does fine work for Tenn.

Traffic: W4RO 114 AFM 73 HA 60 BOZ 55 AAD 46 ALM 40 OV 33 AXO 32 BQK 28 AFI-CCN 20 EX-ZP 19 AYV-PL 16 BUC 14 BGQ 12 BXD 10 CBS 9 VT-CU-AEP 5 AYU-BBT 4 CBU 3 AQD-ADQ-CDB 1 LU 4.

#### **HUDSON DIVISION**

E ASTERN NEW YORK — SCM, Robert E. Haight, W2LU — W2ATM leads with FB traffic schedules. W2BLU is second high, W2BJA is out after 17 months of illness. W2BLU uses portable FDW. W2UL, CC and CL bid W6CXW Bon Voyage on 7 mc. as he sails for Japan. W2KW is going strong. W2CFU sports an FB7. W2CBN joined VCR. W2QY hopes to be with the boys at Natl. Glider Meet at Elmira. W2FPH is welcomed to our section. W2FUR makes nice report. W2BTQ hangs his shingle for traffic. "Sky hooks down again," says W2CJS. W2ANV reports A.A.R.A. meetings adjourned for summer. W2SZ and ENY haul in sky wires. W2EQD was assigned portable FVI. W2FUM is new ham. "Things

kinda quiet on Hudson," reports W2BZZ. W2DDW reports via two page letter for Mid Hudson Amateur Radio Club. New officers: pres. W2BJX, W2BCO vice-president, Archie Smith treasurer, W2DWO secretary. W2CGT is rebuilding. W2AXX moves to new QTH. W2AEQ is taking a YI, for better or worse, SARA held annual picnic and married hams trimmed single hams in ball game. W2CJP is active on 7 mc. W2BIA schedules Chicago for Worlds' Fair traffic.

Traffic: **W2**ATM 294 BLU 120 BJA 106 I,U 76 BLL 57 UL 30 FUR 20 KW-CFU 17 CBN 12 QY 7 FPH 3 BTQ 2 CJS-ANV 1.

NORTHERN NEW JERSEY—SCM, Walter A. Cobb, W2CO—W2FL visited the World's Fair and operated W9USA. W2BPJ also threatens to check up on the Century of Progress. W2DPB reports the Rutherford Club coming along FB. W2ABT schedules K5AB. W2EKM has been appointed RM and ORS, W2TP prefers to handle traffic via 'phone. W2CIZ is busy with amplifier jobs. W2BXM is making preparation for fall. W2DIU got personal with a rattler and landed in hospital. W2CQT is active on traffic. W2DGU sends 'photo of extremely neat station. W2EAM moved to new location. W2EOH QSOed VP2MR, Fiji Islands. W2ELJ wants South Jersey schedules. Westfield is represented by W2FNK. W2DV requests ORS appointment be placed on ice. W2FR and DYR are experimenting with 28 and 56-mc. 'phone. Recent visitors at Orean County Club: W3BJM, UD, TA and W2BO. W2BQV and APQ intend to use summer for rebuilding. W2FR received portable FVG. W2FLO is newcomer. Bottom fell out of W2SN shack stove. W2FLP is striving to make TNT perk properly. W2CST has three stages of speech amplification. W2BYR got new transmitter working. W2ECO is back from his honeymoon with sister of W2CFW. W2FUY is new in Jersey City. W2DMU and FGJ had hard luck when lightning struck both outfits. W2ABX is celebrating his return to the air, W2EUB contacted Illinois on 1.7-mc. 'phone. W2ENU is missing from his usual haunts. W2BLQ made transmitter at Dickinson High School work, using W2FNX. W2EQS blows rectifier tubes. W2CHH has ideal receiving conditions. All ORS who want to keep this Section active please help W2BPY when he requests help for the Section bulletin. W2CO is exercising his tonsils over the facilities of the American Airways Radio network. ExW2VQ paid a flying visit to the old home town. W2ZC has gone on a shooting trip out west, then to Calif.; he has installed 1-kw. 'phone which will be operated by W2AWL to contact ZC from W6CNE

Traffic: W2DIU 539 BPY 78 ABT 42 TP 33 DPB 32 CGG 27 JC 25 CJX 22 ELJ 22 EIC 16 CIM 9 CIZ 8 BXM 7 EJK-ESX 4 EKM 887 FR 108 DYR 144 BYD 36 COT 33 SN 21 EDV 12 EOS 10 FNK-CTT 4.

36 CQT 33 SN 21 EDV 12 EQS 10 FNK-CTT 4.

NEW YORK CITY AND LONG ISLAND — SCM.
E. L. Baunach, W2AZV — W2BNJ took part in June field day using portable ZZDI, W2DBQ is Brooklyn RM. W2BRB uses grid modulation, W2BNL is on 3.5 mc. W2PF went to World's Fair. W2CCD is operating W2KW. W2DUP has new Q8Ls. W2CBB went in for P.A. work. W2CHK is c.c. on 3938 kc. W2CAU has troubles with S.S. receiver. W2BNY is on 56 and 28 mc. W2EZO reports new stations, FLR and FRL. W2DOG turned his shack into a hotel. W2EPJ can't get spark coil effect out of his modulator. W2BJ has daily schedule with W6CUU, W2EAF is operating portable W2FYF, W2BPJ is operating W3BGA, W2FWZ is on 1.7-mc and 56-mc. phone. W2EXO worked Spain. W2EYQ, DBE and EGA took final exams. W2CEH bought an FB7. W2FFN is putting up new sky hook. W2FHB and FDQ are always on. W2FOG and FBP visited EYQ. W2OV is rebuilding e.w.-'phone job. W2CLM summer QRA will be Shoreham, L. I. W2FIS worked K5AA. W2RZ is recovering from sunburn. W2ELB went in for higher power. W2AGC and BVT get out FB on 56 mc. After seeing the A-1 operators club W2BEG has started the Z-1 operators club. W2EYS worked W6. W2KJ and OJ merged stations. W2FF handles traffic from W9USA, W2AAK and CUD moved up N. Y. State. W2TI, AOB and AAZ are recoperating from convention, W2AWT went to a wedding in his first tux, W2FRK is new man, W2BJW is heard again. W2ELK says WX too hot for radio. W2DQW is on radio vacation. W2BMH is trying to beat depression, W2LG is both a father and an uncle! W2ETZ joined C.C.C. W2WD has 56 mc. osc. in attic and mod. in cellar. W2AZV wrote this report in a canoe in New York Bay. W2DTT built crystal oven described by W9GEX in June QST. W2CIH reports the following: xW2BVZ is ORL college, W2DWY got A.C. converter, W2BKU got Ford out of storage. W2EFZ is in Montana with C.C.C. W2DRM got message for Hong Kong. W2ELE is on 14 mc. W2EUS has new c.c. rig. W2DMT works in a radio store. Among the new hams are: W2FLK, FCT and FOI. W2DUH is on 7 mc. W2CLE is Stuyvesant H.S. call. W2CIH is president and HOP vice-pres. of Textile

H.S. Radio Club, W2EXP.

Traffic: W2ADQ 755 BJ 106 ELB 97 BNJ 59 DBQ 46 BPJ 42 EYQ 41 CHK 39 EYS 33 AAK 31 AZV 25 FIS 23 FF 22 DUP 22 CCD 15 EGA-BAS 16 AWT 12 ELK 6 BMH 5 DOG 4 DQW 3 LB-FRK 2 LG-LR-CUD-AGC-

EAF-BVT-CLM 1.

#### MIDWEST DIVISION

NEBRASKA — SCM, Samuel C. Wallace, W9FAM — W9DMY sove D. B. W9DMY says R.R. business picking up. W9DFF is going run swimmin' pool this summer. W9ISJ is playing with antennas. W9EWO is making plate transformers. W9FWW is going on vacation to Wyo. W9BCX expects to have '51 going by full. W9DI is swinging back into brass pounding. W9NPJ is new station at Mitchell. W9DHA reports from Ft. Crook, W9EW and IFZ-AFD report new Omaha radio club, Amateur Radio Operators Club. W9FAM enjoyed Convention at Lincoln.

Traffic: W9DMY 30 DFF 19 ISJ 15 EWO 14 FWW 9

BCX 6 DI-AFD 5.

KANSAS — SCM, O. J. Spetter, W9FLG — RMs, W9KG and W9CFN, W9FLG schedules W9USA, W9GBP leads the state. W9FRC blew 888's. W9ESL is binding his QST's. W9IEL goes to Tulsa for the hamfest. W9FFO is getting five amps into zepp. W9GGK is OP at W9FFO. W9MUY reports 7 mc, freakish. Oklahoma City loses W5AEI-BXD and Parsons, Kansas gains; his new call is W9NSD. W9LGV reports bot WX. W9AWP calls off schedules. W9BSK is building c.c. ríg. W9DMF has MOPA, W9BDB has gone c.c. W9HWW and NI, PB are rebuilding. W9CVN has new antenna. W9AWP, ABG, DMF and MPL are sending code practise. WARC is giving crystal to lucky ham at next meeting. W9IQI has a W.E. 276A. Amateurs from Iola, Chanute, Buffalo, Colony Moran, and Mildred met at Iola Sunday June 4 and organized a radio club. W9AHR worked five consecutives VKs and ZLs. W9LFN wants to know how to rejuvenate a '52. Don't forget the Kansas State Convention September 9th and 10th.

Traffic: W9GBP 435 FFO 48 AWP 46 FRC 41 IEL 36 BYM 18 AHR 17 PB-LGV 9 ABG 8 KDO 4 MUY 3

ESL-IQI 2.

IOWA — SCM, George D. Hansen, W9FFD. RMs, W9ABE, W9BPG. W9ZZAF leads with exceptionally good total. W9ABE says things slow. W9HPA graduates this month. W9ACL winds up A.A.R.S. season. W9FFD is moving to Sioux City. W9CWG is going to Chgo. W9DUN has new YL at his house, W9IO closed down for summer. W9EIV is working on SS receiver. W9FYC says no schedules this summer. W9BWF taught radio to ten boys in his class. W9GWT is getting World's Fair traffic. W9GXU gets a few. W9DUE is installing transmitter he won at Cedar Rapids. W9CYL has new masts. The following report with no traffic: W9FYX, ERY, FXX, AFQ, DFZ, GMM, NDN, GTH, BPG.

Traffic: W9ZZAF 503 ABE 84 HPA 58 ACL 54 FFD 51 CWG 41 DUN 28 1O 26 EIV 24 FYC 22 BWF 19 GWT

11 GXU-DUE 10 CYL 7 FXX 2.

MISSOURI — SCM, C. R. Cannady, W9EYG — RMs, W9FTA and W9BMA. Activity CUP contest for 1933-34 BEGINS this month with W9CJR leading! Traffic counts 25%; other activity 75%; GET IN ON THE FUN! St. Louis Amateur Radio Club: W9FTA is QRL Convention work, W9DGI-W9EOW (new xtal job) is on 7084, W9GCT returned to St. Louis (from Michigan). W9GDU signs until fall. W9FIX has a new c.c. rig and fine results. W9HWE, W9HWD, and W9HVN entered portable W9MAW in the Field Day but ND on DX. W9BGE, of the OBP, says class "B" is sure FB. W9EFC's total holds up well. W9FZJ puts more time on radio now school is out. W9LWG has PP 45's on 14 mc. W9ENI is back from Purdue and active. W9KEI promises reports each month. W9KHV increased power. W9HEL and W9HIP are still doing FB. W9KEI worked a K6. W9HWP gets out better with H.V. W9IJW comes back with tfc. W9GTK-ENK continues through summer QRM, W9LLN back on 3.5 after 160 meter fone trial. W9LLN's brother got call of W9NNF, W9FAB wants an 852, W9IJZ has a new c.c. 160 meter rig. W9ILI sticks to 160. W9NCG is new ham. W9CCZ is still having YL trouble. W9GUY has a new c.c. 40 meter rig. W9LTH is on 3.5. W9BMA and W9GCG make the grand total for Kansas City Scoring with NO TRAFFIC! What's wrong, we should have a higher percentage? State News: W9GQY reports for past several months! W9BAU renews ORS. W9CRM has railroad QRM. W9BGS will be inactive until Sept. W9DLC had visits from W9INI, HVW, LBO and IYU. W9DHN is back from school. W9HNM can't find any tfc. W9LCG reports 5 meter fone work in St. Joseph. W9AAN was in Colorado two weeks. W9LBM-NOY turns in first tfc. report - FB! Visitors at W9AIJ - W9FJV, NGS, NIH, LBA, etc. W9LBA sends the first traffic report from Brookfield! W9ECE is another QRT for summer. The Hannibal Amateur Radio Club has several members taking ops exam soon. W9CXB continues active, W9HUG-LTN has c.c. rig going now, W9FVM is back from school. W9IXO is slowing up a lot, W9FYU, EHS and EYG have moved and are resuming activity.

Traffic: W9CJR 94 FJV 86 GBC 47 ECE 28 EFC 27 CRM 25 KHJ 24 AIJ 23 KEI 18 CXB 16 GTK 14 FIZ-DLC-EYG 11 LBA-ASV 10 FYU-BGE 9 AAN-FVM-ENF-EHS 8 DHN-HUG-FYM 6 JXG-HCP-GPJ-ENK-HWE 5 FEH-LLJ-MVO-JXJ-EME-IGX 4 CON-KSU 3 DCB-AHH-BYN-JPT-LTN-IJW-GLY 2 IXK-IUR-

LBM-NOY-HNM 1.

#### NEW ENGLAND DIVISION

WESTERN MASSACHUSETTS — SCM, Earl Hewinson, W1ASY-W1RB — W1EFM leads traffic. W1BNL is passing the summer at WTAG. W1EFQ is interested in 'phone. W1DJQ moved to Chicago. Five G's using portables were reported by WICOI during June Field Day, W1ADF says the BBP picnic held at Prospect Lake was a great success. W1BPT is going to use 0.7 watts input in his portable, WIDVW is radio instructor for a local ham, WIASY worked K6VG on 3.5 mc, WIAPL has his QSOs at the swimming hole. W1EOB says traffic picking up. W1BVR is a hard working RM. W1FK is laid up. WIFNW will get class B going soon. WICJK has gone in for crystal "busting." The Wachusett Air Relay held its first annual ball May 25; the club also cooperated in Warhusett Air Show.

Traffic: W1EFM 108 BVR 75 EOB 59 APL 42 ASY 41 DVW 30 BPT 27 FFJ 19 ADF-AJD 18 ARH-COI 15 DJQ 12 CIZ 9 EFQ 7 BCB-BNL 6 CWP-FNW 2 CJK-

FCL 1 CJR 82.

EASTERN MASSACHUSETTS - SCM, Joseph A. Mullen, W1ASI — W1AGA leads the section for traffic activity. Close behind him comes W1EVJ. W1ABG says schedules going haywire. W1KH is running around with his portable BKH on 56 mc. WIWV is sporting portable GSD, W1BBY is tossing traffic with Canada, W1BFR has a new 211E. WIJL has trouble with his transmitter. W1DFS handled QRR traffic with W1CEL. W1BZO is looking for job. W1EVJ is c.e. on 3579 kc. W1EVE is going to Maine for summer. W1BO heard 6 continents and worked 4 in one night. W1ALP is suffering from summer fever, W1WU and BMW are QRL business. W1BJA keeps schedules. W1CCP is on 1.7 mc. 'phone. W1AJ and CTG report for first time. W1GHB is going to 7 mc. for the summer. W1BNU and DZQ are experimenting on 56 mc. WIUG is using a WIBO receiver. WICGM and AKN

are building portable rigs. DID YOU SEND IN YOUR REPORT ON THE TRAFFIC CONTEST? WIASI is handling Boston end of Cape schedules.

Traffic: W1AGA 191 EVJ 174 KH-BZO 98 ASI-DFS 94 BBY 42 ABG-BMW 31 WV 28 DZQ-CCP 24 CTG 23 BFR 21 GHB 9 BJA-JI, 7 AJ-WU-BO 3 EVE 9 ATX 2 BNU 3 UG 25 CEL 41 ACH 40.

CONNECTICUT - SCM, Fred A. Ells, Jr., W1CTI -WIMK tops the list. WIDOW got a job. The Bristol Radio Club is all set for 56 mc. WIFGV blew an '03A. WIAMG has receiver trouble. WIERU says conditions rotten. WIGC is thinking of 14 mc. DX. All WIBHM's traffic was foreign. W1DGG bought a sail boat. W1AKI says things quiet. W1AFB and FIO report by radio. W1APW is QRL work. W1CIG hopes to operate at W3DH this fall. W1CJD and YF were on the Conn. River with WICKF for Portable Field Day and worked AUT and AJB. W1BFS is pounding nails instead of brass. Any communications for W1FDM should be sent via FBV. W1GGX reports via his brother, AMG. W1DMK was sick in bed. WIHD had BBU's 56 mc. portable out on Field Day. W1FTM sends dope on Waterbury gang, W1CNU put up new antenna, W1EEY delivered a rush message from W3AAJ to W1UE. WIEAO won a Grass "Eagle" at the hamfest at Cape Cod. W1ES is worrying about QRM when BDI moves within sight of his shack. W1CUX worked VK, ZI and EAR. W1BIH-ECE is on 56 mc. W1BQS got an Extra First Ticket. Bulkeley High School, Hartford, boasts W1FVR, GKM, GUC and HAG. The Boys Club of Weaver High has W1GML.

Traffic: W1MK 416 DOW 100 FGV 90 AMG 70 ERU 65 GC 41 BIQ 36 BHM 18 DGG-AKI 17 AFB-APW 16 FIO 15 CIG 14 CJD-BFS 12 FDM 9 CTI 6 GGX 5 FTM 4 CNU-EEY 3 EAO-ES 1.

MAINE—SCM, John W. Singleton, W1CDX—W1BOF handled traffic for the HMS Danae, W1CRP is new RM for Portland. W1CFG is moving to Manchester, N. H. W1BEU handled emergency traffic, W1BPY has a nice total. W1CDX has taken unto himself a wife. W1GKC wants schedule with Rangeley. W1AGL handled a few. W1BNC is slowing up for the summer. W1BLI is going strong on 14 mc, W1APX is rearranging schedules, W1GLR reports for first time, W1FJP is new ORS. W1BTA reports things quiet. James Moore (W8AHN) has moved to Portland. W1BGZ has a commercial ticket. W1QH will use his portable FYX from Cadillac Mountain this summer. W1FNP has a novel QSL card.

Traffic: W1BOF 115 CRP 89 REU 64 BPY 53 CDX 32 GKC 28 AGL 27 DHH 25 DKO-DIJ 20 BNC 17 EFA 15 BLI 7 FJP 5 APX 4 GLR 8 FKH 5 BTA 3 EOP 8 EZR 2

FNP 6 EF 38.

RHODE ISLAND - SCM, Stanley W. Atkinson, W1AFO - Let's give our new Route Manager, W1EOF, plenty of support. W1CAB is lining up the Naval Reserve for fall. W1GSJ believes e.c. oscillator superior to c.c. W1DAH has moved. W1DSZ reports many beginners on 7 mc. W1EI bangs away on 3.9 mc. 'phone. W1AGB keeps two schedules. W1FUB swears by e.c. circuit. W1FAH has a new receiver. WIDBA moved three times in three months. WIFNE is an old timer with a new call, WIARK has an FB 56 mc. outfit. WIAXS works plenty of 14 mc. DX.

Traffic: W1EOF 13 AXS 11 AFO 10 CAB 8 GSJ 7 FUB-FAH 5 FNE-ARK 4 DSZ-EI 3 DBA-AGB-DAH 2

AWE 7.

VERMONT - SCM, Roy L. Gale, W1BD - W1BNS resigns as RM. W1BJP had a visit from VE2FE, W1EJF and CUN. WIFPS has rebuilt. The SCM was visited by WIATF and BMS, WIEFC graduated from high school.

Traffic: W1BJP 23 BD 7 ERJ 3 FPS 1.

NEW HAMPSHIRE - SCM, V. W. Hodge, W1ATJ WIUN holds the lead, WIAXL has YLitis, WIEIQ is trying MOPA. WIDLW is working on portable. WIESB uses a WE242A, W1APK is building new shack, W1AVL is QRL golf. W1BMM erected new Hertz, W1DMI says, W1FHE reports activities at Dartmouth Col-"fishing." lege. W1CCM is feeling better. W1ERQ has pair of '10s. W1AVJ has c.c. '04A. W1AVG moved to Henniker.

Traffic: W1UN 336 FEX 293 ERQ 33 DMI 16 EZT 12 BGL 8 EES-AXL 2 ESB 1.

#### NORTHWESTERN DIVISION

REGON — SCM, Ray Cummins, W7ABZ-CBB-Biggest convention ever held in Division's history will take place in Portland, Oregon Aug. 18 and 19th under sponsorship of R.C.A.R.C. Coos Bay club reëlected officers: pres. W7DCI, secy.-treas., W7CRK. W7BLJ visited Coos Bay. W7BLN goes to N.G. camp. W7WL had a visit from CUV. W7DEA and AVB are brothers, W7CRK and BWD are deep sea fishermen. W7DMK and portable W6GSF are new hams, W7COQ has an FB '10 rig, W7AOL is pulling in DX. W7AQX has QSO-ed W9EDW more than 200 times. W7AIP is rebuilding. W7BZS is on 1.7-mc. 'phone. W7PL is working 'phone and c.w. W7DP schedules WY and AVP, W7BO and KR attended N.W. track meet. Northwestern Director, W7KV, moved to Portland, to take job with United Airlines, W7AIG returns from trip to Idaho. W7BEE is new secy. of Pendelton club. W7APE took MY's job as chief radio op of steamer Lumberman. W7ZZZ moved to Baker with C.C.C. W7QY-K7CFQ was unable to contact his SCM in Alaska so shipped report to ABZ thru HD, W7BUB applies for ORS. The Astoria gang had portable BTT going on Saddle Mt. on International Field Day. W7AYV is new OO. W7AQY, and APF have c.c. rigs. W7LT cancelled schedules. W7DIU is bell hop at R.C.A.R.C. club rooms. W7AXJ says Oregon A.A.R.S. going FB. W7AOI is going 14-mc. 'phone. W7BHT has portable DNA. W7AKY is eyeing hi-power situation, W7AKU breaks loose with report, W7BTF uses portable CTA, W7CHB received heard card from Moscow, W7AMF is cussing QRM. W7ASG takes in Century of Progress in Chi. Who has seen W78Y's ORS certificate? W7ABZ has been VERY QRL.

Traffic: W7AXJ 255 CEJ 243 WR 205 LT 116 AYV 113 DP 74 HD 58 DDZ 56 CXK 44 AMF 36 QY/K7CFQ 35 AQY 28 BUB 17 AOI 15 COU 12 CBA 10 BWD 11 AHJ-BOO 8 COQ-ALM-WL 7 ABZ-AXO-AKU-CTA 6

APF-ANX 4 DAE-AJX 2.

MONTANA - SCM, O. W. VIERS, W7AAT-W7QT W7AQN is star trafficker. W7FL is in Butte. W7AMA moved to Spokane. W7ASQ, BWH and BSU changed QRA. W7CCR, GBM, BJZ and BEZ took in Spokane Hamfest, W7AOD says BJZ has FB-X. W7BDJ has MOPA, W7BZZ is visiting BMX, W7AHF has portable DNT. W7CEG-DBD is QRL ranch. W7BVE applies for ORS. W7CTP is new ORS. W7COX is going strong. W7AAT, touring with dance band, saw BDC, JC, EC, BLY, AXG, CAL, BYE, BDS, and CBP. W7MZ and BKM are in Glacier National Park with portable CQU. W7CFE likes 7 mc. DX. W7CRC is new station in Whitefish.

Traffic: W7AQN 290 FL 25 CCR 39 AOD 16 BMX 38

IDAHO - SCM, C. R. Thrapp, W7AYH/CKO -W7AVP leads in traffic. W7DKD is all district portable of AVP. W7APK/BCO moved to McCall. W7BCU is vacationing. W7CHT worked VK. F8PZ, K6. W7CAP, AT and CHN visited AYH. W7CHN moved to Mont. W7BAW has new '52. Nampa Radio Club suspended until fall. W7CMD is opr. at KFXD. W7AYP and DLS are on CCC WUBJ district station with ACP as chief opr. W7BRY is selling out.

Traffic: W7AVP 156 BAA 42 BCU 32 CAP 9 CHT 6 BRU 2 AYH 1.

WASHINGTON - Acting SCM, Stanley Belliveau, W7AYO — W7BB continues FB schedules. W7BKE is new ORS. W7BGH works DX. W7BCS likes his doublet. W7CNC and APS send nice reports. W7CLR leads Spokane gang. W7CDC has 50-watter final. W7BEV says Class "A" prime modulation is FB. W7CFY changed to MOPA. W7CHU, CJN, AKL, AHT, OC and CDD shove traffic, W7HS made trip to the coast, W7AWX has FB phone. W7ADS has '52 final. New portable for W7CQI is DOW, OO W7KO is on the job. W7BHH will operate CLN part of summer. W7AUP has portable DPH. New ham in Yakima is W7DNE. W7AZI finished new rig. W7RL applies for ORS. A wind storm gave W7CZB's mast a ride. W7CHH helps out in Vancouver. W7CPD's transformer burned up. W7AHQ handled death messages to Alaska. W7CZY is building c.c. job. W7WY kicks thru with a fine total as usual. W7ABU graduated from hischool, congrats OM. W7DKP is a new Tacoma ham. W7BRC has fishing fever. W7BSX BPLs. W7BCC says deliveries are sometimes embarrassing — hi. YLs sure keep W7BCV busy. W7AFC leads the section. W7AWF is c.c. on 3811.5 kc. Daylite saving time ruined W7IG schedules. W7DGH and BIW work out fine. W7BG says that not enough fellows are making use of QSL bureau for this district, which is handled by W7BPC. W7LD rebuilt. W7CND has been vacationing. New MOPA at W7BFL. W7ACY clicked a J3. W7AYO has almost enough money saved for new '03As, W7BUW is home from WSC.

Traffic: W7AFC 380 BSX 343 IG 254 CQI 264 WY 231 CLR 225 BB 206 BCC 161 BFL 121 CDC 116 C7B 111 BEV 83 BHH 75 HS 71 ACY 59 AHQ 56 APS 53 BKE-CFY 52 BWS 50 CNC 48 RL 38 CJN 37 CHH-APR 35 AAF 29 CHU 28 CJV 23 AWX 20 CPD-AWF 15 BCV-LD-OC 13 DGH 12 AHT 10 CZY 9 CXL-BR8-BIW-ADS 8 BRC-BCS-AKL-BG 6 CTS-BGH 5 KO-AUP-CED 4 CND-CDD-AZI 3 ABU-BUW 2.

ALASKA—SCM, Richard J. Fox, K7PQ—K7CNF is north bound, K7CKT is on at Colbowa, K7ATD will leave for years vacation. K7CLL wants a Federal tube. K7VS will help K7BAQ get on the air, Old W7FF will be on from K7DJA. K7BNW and K7DJA took unlimited 'phone exam. K7ANQ moved to 3500 kc. K7TF burned up MG. L. R. Huber, former A.R.R.L. Director, is now K7AHK at Seward.

Traffic: K7PQ 210 TF 2 ARL 27 TD 29 ATF 91 ANQ 142 PQ 209 AHK 289 DNW 302 FF 353.

#### PACIFIC DIVISION

SAN FRANCISCO—SCM, Byron Goodman, W6CAL W6PQ BPLs as usual. W6CFV has a honey of a total for first report. W6EKC may join club. W6GKO was in Pope Valley with portable. W6DO claims "radio 24 hours a day." TL W6CIS schedules K7 on 3.5 mc. W6AZK schedules K6GUA. New ORS: W6GIS and EKQ. RM W6BTZ and ABB are rearranging schedules. W6BEG, with BNA at key, reports. RM W6BVL has commercial ticket. W6HIR is going to Washington. 1.7-mc. 'phone catches W6ATO's fancy. "Super" trouble at W6IU. W6MV is letting his hair grow. W6ZS was caught in the clutches of vacation. W6BIP claims a better QTH than WB. W6AVX uses '10 in final. W6DTR summers in Hawaii. W6DQH is moving to Berkeley. EC oscillator works fine for W6FCX. W6AAR is in Fresno. W6BCA is getting '66s. New power supply at W6CAL. W6BIM takes a crack at 56 mc. W6CBN uses the crystal oscillator in June QST. At W6GQA, the spirit is willing but the fiesh is weak.

Traffic: W6PQ 1215 CFV 343 EKC 207 GKO 105 DO 101 CIS 84 AZK 40 GIS 38 BTZ 36 ABB 26 BEG 24 BVL 23 HIR 17 ATO 15 MV-IU-EKQ 14 ZS 13 BIP 10 AVX 8 DTR 7 DQH-FCX 5 AAR 4 AYV-BCA-CAL 2.

HAWAII — SCM, C. D. Slaten, K6COG — K6DYC is back on the air, K6AJA is organizing BC station in Hilo. K6BFI worked Finland. K6BAZ is now WAC. K6IOO is a new call. K6HOO is active in traffic. K6ETF is rebuilding. K6ACW is YLing. K6BIH has new call, IQL. K6GQF is coming on with e.c. K6GRV has new location. K6CCO puts out an R9 signal, K6BWV is active.

Traffic: K6EWQ 1197 GUA 454 GRV 124 HOO 91 CRT 80 DV 48 DSF 34 GQF 23 ACW 22 EDH 16 CIB 15.

SANTA CLARA VALLEY—SCM, Bruce Stone. W64MM—W6HM is in Canada for the summer. W6YG and W6YL are closed down until fall, W6FBW is active after illness. W6DBB is new editor of the bulletin. W6CNN is moving traffic. W6AZC is wearing out maps routing traffic. W6QR is recovering after disastrous fire. W6GUJ and CSI are new reporters. W6GOZ will sign INR while in the hills. W6DSE is using an e.c. oscillator. W6HZW has good L.A. schedule. W6AOD, CNI and others spent a week-end on Loma Prieta experimenting where there were power leaks. W6CDX says 9 to 11 p.m. is FB for ZLs and VKs on 14 mc.

Traffic : W6HM 332 FQY 172 YG 110 FBW 74 DBB 52 CNN 38 YL 33 AZC 24 QR 18 GUJ 14 GOZ 10 DSE 9 CSI-HZW 8 AOD-BSO 5 CNI 7 CDX 1.

ARIZONA — SCM, Ernest Mendoza, W6BJF-W6QC — New hams: W6HB, IGC, IFH, IGJ, IJR, LLM, IOG, IQY, IH, IHG, HUZ and HUU, Ex-6DTU is now W6HDG. W6HBQ has portable HE. W6FGG returned from vacation, W6CLL has portable W6HT. W6HCX was a visitor in Tucson. W6CVW's ambition is to hook Europe. W6GFK has moved to Coachella, Calif. W6BJF is relief op at the scout camp. Clayton Williams is at W6QC. W6HJQ and QC keep daily schedules. W6HAX had his set down for couple weeks. W6BRI has been QRL. W6CQF is having trouble, W6HUY (Mrs. W6DSQ) is a new Phoenix ham. W6HJR found that transmitter works much better when turned on. Hi! The Arizona Shortwave Radio Club is going to elect officers.

Traffic: W6ALU 580 QC 409 CVW 14 CQF 8 HBQ 3. SAN JOAQUIN VALLEY—SCM, G. H. Lavender, W6DZN—W6BHQ is going to make BPL. W6CIE is in Modesto, Calif. with portable CP. W6FFU and GIV have c.c. W6FZA is taking portable GCB to the mountains. W6FRH thinks he may hibernate until winter. W6DQV is active U.S.N.R. and A.A.R.S. W6CVT keeps four schedules. W6GFR's '45s are the berries. W6AME is busting thru. W6ENA is a C.C.C. op at Sacramento at WUBA. W6GYX is going c.c. We welcome W6AAR to our Section. W6FYM has portable HEK. W6DQR is a C.C.C. op at WUBD in Fresno. Modesto Radio Club elected officers: W6COJ pres., W6AME vice-pres., W6FYM secy.-treas. Turlock Radio Club had a red hot hamfest—W6AN, our Director, was there with all the news from HQ. The SCM is in the mountains at a logging camp with portable W6WJ.

Traffic: W6BHQ 90 CP 49 FFU 36 FZA 22 FRH 20 DQV 18 CVT-AME 16 GIV 7 FYM-GFR 4.

EAST BAY — SCM, S. C. Houston, W62M — CRM, J. H. MacLafferty, Jr., W6RJ. W6CDA leads the Section. W6HHM is handling one end of Ninth Corps Area C.C.C. net. W6GMX is out at one of the camps. W6ZX came to life again. W6RJ has single wire Hertz for each of his frequencies. W6RF is active U.S.N.R. W6AKB schedules K6HCO, K6CCO and JICE. W6AF is QRL railroad. W6FII is alternate 2nd district NCS for U.S.N.R. W6FAC blew out transformer. W6HRN is going to Santa Cruz for surmer. W6CIZ is rebuilding transmitter. W6YM has closed for summer. W6HRN has replaced '47s with '46s. W6EJA says 1.7 mc. 'phone is going strong. W6IT is prepared to give frequency measurements to any of the gang. W6DHS has been working 3.5 mc. DX. W6AQ has been pounding out a few, and has added EXE to the staff. W6EKB is on 1.7 mc. 'phone. W6AAT tried to break into the Circus with a delivery. W6CYE, EDO and AIJ send good reports. W6CAZ is on 3.9 mc. 'phone.

Traffic: W6CDA 887 HHM 628 ZX 294 RJ 269 RF 243 AKB 196 EDO 129 AF 120 FH 42 FAC 38 HRN 32 CIZ 25 YM 21 CYE 11 HH 19 EJA 13 IT 13 DHS 12 AQ-EKB 11 AAT 2 AIJ 21.

PHILIPPINES — Acting SCM, Newton E. Thompson, KAIXA — KAIHR now has c.c. KAIUP and 1CO are installing c.c. Next meeting Philippine Amateur Radio Assn. will be held at KAIJR.

Traffic: KA1HR 1064 LG 264 CO 71 JR 66 XA 43 TS 37 NA 116 MR 20 KA4GR 9 OMITB 711.

SACRAMENTO VALLEY — SCM, Geo. L. Woodington, W6DVE — W6FEJ has gone to the C.C.C. at Challenge. W6GSP and GCM are associate editors of Section dope sheet. W6ETM and HHM are new operators at WUBC, C.C.C. station at Marysville, W6GUK has moved into new shack. W6FPH has trouble with MOPA. W6GBB is setting up a pair of 211Es PP. W6CIR is building SS super. W6CDC has returned from a 'round the world cruise, W6GHP is new traffic man. W6BHM has been QRL cherries and apples. W6CUM is building c.c. rig. W6CRN is QRL 56 mc. W6GDD joined U.S.N.R. W6FKM is pounding away. W6DGS is home from college. W6KD paid BHM a visit. W6IQH, IOZ, INT, and IVM are new hams. W6GVM's portable is ITF. W6GDJ sends good report. W6ELC moved to L.A. W6FLR is going to New York. W6CKH has c.c. job. W6ENC is going to college. W6BYB worked G15QX. W6SK reports the

U.S.F.S. operate on about 3100-kc. 'phone and c.w., listen on 3.5 mc., and often call hams for tests. W6GZY worked a K7. W6CKO has new FB7. W6AK has closed for summer. W6GKK is looking for schedules.

Traffic: W6CKO 639 AK 80 GAC 21 DVE 9 BYB-SK

8 CGJ 9 GHP 5 GKK-HLQ-GZY 3 GCM 2.

NEVADA — SCM, Keston L. Ramsey, W6EAD — W6HCE is coming on with fifties. W6HHY, GGO, DSD and UO are rebuilding. W6BTJ is winding power transformer. W6AJP broke his collar bone. W6AAX is pounding traffic at Forestry Conservation Camp in Idaho. W6BYR's 'phone is heard. W6FUO is going to try for unlimited 'phone. W6HGX has '45s P.P. W6HZC has three stage c.c. job. W6EAD has new transmitter.

Traffic: W6UO 47 AJP 40 GFT 16 GGO-BTJ 14 HDD-

GUR 8 HHY 5 HCE 3.

LOS ANGELES - SCM, Francis C. Martin, W6AAN - Fourth of July featured hamfest at Crystal Lake by San Gabriel Valley Short Wave Club and picnic at Montebello by South East Radio Experimenters Association of Bell, Tom Nykirk succeeds himself as president of Pasadena Short Wave Club. Following report news: W6ACL, BVN, CYS, DUT, DVV, DZI, ERL, ESA, EWC, ING, ON, SN. Thomas (W6CEC) and Ethel (W6BVN) Harwell late of Phoenix, Arizona, are now in our Section. W6CVV is at Boy Scout Camp in San Bernardino Mountains. W6DVV puts 400 watts on new rig. W6BHP and RZ are 28 mc. pioneers. W6EYJ works Sacramento on 28 mc. W6AEU buys new high voltage supply. Broken legs at W6ING and FRB! W6CGP has new '52 rig. W6ADH is settling down in L.A. New 50 watters at W6DLN and EK. Visit with Utah Amateur Radio Club at Salt Lake City reported by W6GXM. W6ETJ and BVZ handled amateur station at Radio show in L.A. W6BMC and FGT consolidated for summer. E.C. oscillator in receiver at W6FZL. W6ESA is laid up in bed. W6FT is looking for bootlegger who is using his call. Two visitors at W9USA in near future will be W6BIF and FEW. W6DVT has already left for the Windy City Exposition. W6CTZ worked her first VK. Vacation trip takes W6EDW to S.F. It has been suggested by W6CYP and ESK that extra credit be given for X station contacts in Spanish. New ORS: W6FKF and DOP. Drunk driver smacks W6AZU clear off the air! Radio camp at Balboa Beach this summer with W6DOP, AYQ, FWN, CLX and DOZ. W6DWP takes over Sixth District A.A.R.S. for summer with FEO as Alternate. Nominations for BPL include W6ETL, EDW, BPU, DKM

Traffic: W6ETL 1578 EDW 621 BPU 609 DKM 319 ADH 297 BZF 295 EMY 261 FGT 236 EH 223 AFO 200 GEX 192 NF/CFN 183 AZU 181 CUU 146 BZI 128 FKF 108 CVF 103 BVZ 82 HXU 80 GXM 61 MK 74 AKW 65 DBC 63 EDZ 55 GNM 52 ETJ-EQW 50 FFN 46 HT 37 AFU 35 AAN-EUV 26 EGS-FWN-RZ 23 GFG-VR 22 DWP 21 CUY-ESK-FEO 20 DYQ 19 BCC-EAR-LC 18 GJA 17 HCN 16 BLS 15 FEW 9 GMA 14 DCJ-DYJ-FVD-GSL 13 DZC 12 CYP-CGP-HAE-TE 11 EYJ-FNG-FVU-HEW 10 BGN-DH-DLN-EGC-ILV 8 DOP-1DZ 7 CVV-DJS-DTX-GLZ 6 EGJ-FZL-HXP 5 BER-BFL-BHP-DRQ-WT 4 CTZ-DOK-HEX-KA 3 AM-BGF-DEH-FGQ-FDM-HOS-IOM-MA 2 AGF-CPM-DSP-EK-EMJ-ETX-FTV-GNZ-HOE-IRD-ZZA 1 BCE 7 IIK 2 HBG 6.

SAN DIEGO—SCM, Harry Ambler, W6EOP—W6BMC leads and makes the BPL. FWJ is leaving for the east const. Luck, OM. W6DQN will be back in Sept. W6BGL is QRL base ball. W6EFK is down to one "sked." W6FQU worked VK with a pair of 45s. W6ITL is Mrs. W6BHV. W6ITP and W6ISG are new hams in S.D. and W6IPA and W6EVL at Lugana Beach, W6GVU is resuming sked with KA1HR. W6BLZ skeds Phoenix. W6AXN worked VK. W6DLR has a new station. ExW8BHD is now W6HWH. Welcome, OM. W6BCF is east on vacation. W6BAM worked Japan. W6EOP has a new portable. The San Diego club meets every other Monday night. Picuics are planned.

Traffic: **W**6BMC 617 FWJ 144 DQN 103 BGL 60 EFK 53 FQU 31 BHV 13 GVU 12 BLZ 8 AXN 3 DLR 4 HWH

2 BCF 1.

#### ROANOKE DIVISION

WEST VIRGINIA — SCM, C. S. Hoffmann, Jr., W8HD — The highest traffic station this month and winner of the crystal prize given by W8GB was W8BOW. The third and last crystal will be given by W8GB next month. W8ELJ passed Extra First exam. W8HD passed unlimited 'phone. W8BOW was heard in Australia on 3.5 mc. W8HD, EIK and ELO relay W9USA traffic on daily schedules. W8CDV is trying 14 mc. W8DMF has 560 watts input. Ex-K6DJU is living in Charleston. Ex-W8CAY is radio opr. on ship bound for Germany. W8JM is doing fine work with 1.7-mc. 'phone. W8BDP is operating at WMMN. W8BOK has a 90-ft. mast. Following 1.7-mc. 'phones are heard on Sunday afternoons in W. Va.: W8BOK, JM, AYK, ESQ, HBL, GDF, HRO, EP, CXU, AHZ, CDE and HOJ. W8TI is experimenting with 3-phase. W8CMJ works usual amount of fine schedules. W8DSJ is temporarily at Steubenville, Ohio. W8DFC worked W6BC. W8BKI and EAG are trying 56-mc. 'phone.

Traffic: **W8**BOW 166 EIK 140 HXE 84 CMJ 63 JM 34 HD 24 EWM 19 BKG 15 BWK 14 EL 19 DFC-ELO 4 FQB 3 TI-CDV 1,

NORTH CAROLINA - SCM, G. H. Wright, Jr., W4AVT - Another record breaking month for number of reports. Keep it up, gang. Remember, each ham who reports gets a free copy of "The Tar Heel Ham." FLASH! New ham in Raleigh, Lacy Dawkins, W4BZK, scored 100% on License Exam! W4AGO, AKC, GA, GZ, and BKG are on again. W4CFH is portable of AIS. W4QI and CS are on 3.9-mc. 'phone. W4BHR finds it hard to move traffic. W4RX is QRL custom radio building. W4MR is QRL depression. W4BVD is building MOPA. W4BWE is QRL vacation. W4DQ is QRL Red Cross Work. W4BV has 1.7-mc. 'phone. R.I. visited W4AAE's shack. W4AYH has '46s P.P. W4GW is on N.R. trip. W4AXZ gets kick out of 14-mc. 'phone, W4MI is using a '10, W4ACW is now in the "fifth stage." W4PEY is at Montreat. W4ABN's 14-mc. phone works FB. W44MC is QRL YL. W4BLU likes to chew the rag. W4EI is on duty with C.C.C. W4CEB is ready to QSP. W4AHH is QRL fishing. W4AAK sends report of Fort Bragg activity, W4ADZ and BX get RM appointments. W4EG is new OBS. W4ANZ is arranging schedules. W4BWV, TP, and ATS are rebuilding. W4BXB is adding '03A. W4CQ is active in U.S.N.R. W4MB is on week-ends, W4BHP worked a W6. W4BHA hooked a ZL. W4LD worked on ON. Greensboro club station is adding a 50 watter. Ex-9DXR visited W4CP. RM Hege reports for W4NC, W4BTR, AZD and BXK are on 7 mc. W4ANU burnt out power transformer. W4JB got commercial license, W4AOA and BOH are attending summer school, W4DW and HV have new c.c. rigs, W4UB is building c.c. job. W4VI sold out. W4AVT has new 67 ft. mast, W4BV, BX, and DW get ORS. New cells: W4CDQ, CEN, BTX, CHF, CGO, BTV, CEI, CFL, BDW, BXF, BXB, BZK, CFR, SB, BJZ, CGK, CGL, and CDD.

Traffic: W4AIS 55 NC 48 AOA 22 TP 17 BRK 13 CS 11 CP 14 BHR-JB 10 BXK 9 BX-TO-MI-BPU 8 BV-ACA-EG 7 ATS-ACW-AMC-IF-DW 6 BHP-BLU 5 QI-BWE-AZD-HX 4 BVD-BPO-ZH-BHA-LD-BRJ-OG-BIU-CDD 3 RX-BYA-CAY-ABT-PFA-PGL 2 JR-MR - AYH - AIV - AGD - AIT - AOE - ADZ - BKT - AVT-BWD-OC-PA 1.

VIRGINIA — SCM, R. N. Eubank, W3AAJ-WS—New reporters: W3AWY-BFQ-MT-ADJ-AMB-BUY-CZJ-CGR-DDY-CPN-FE-OM-BTM-BXN-GZ-HV-API-BLE-BDZ-BEB-BTR-AKZ-ACN-BRQ-BGX.QRL: W3AKN-ATY-CVU-ACN-BLE-BEP-BRD-CKM-BZ. New transmitter: W3BPA-MT-CZX-BIW-CLF-API-DOG-BUR. New receivers: W3BSM-BYA.Unlimited 'phone tickets: W3CZJ-BAD-CFV. Rebuilding: W3GY-BSM-APU-CZJ-BAD-BJX-CSI-CGR-FE-BZE-BTR-CNY. Working DX: W3BPI-AEI-CHE-DAM-BSB-APF-AG-BEB-BDZ-NE-CVQ-CYB. On daily. schedules: W3BGS-NT-BFW-BTM-CFV-GE-ASK-CXM-FJ-BRY-BYA-CMJ-BRQ-BRA-CBA-CVN. Want schedules: W3BAD-AUG-GZ. Handled important traffic: W3CDW-BUY-CXM-FJ-BNH-BXN.

New calls: W3DDY, DSH, DKU, DFS, DQT, DON, DRK, AGH, CBA, CYX, CZD, DOG, CYK, CWS, CXY, CXN, CXQ, CZG, DBV, Back home: W3ALS, AEV, DAO, AII, CIE, BEN, AJK, Palmer, BUR. W3AYR is at sea. Want Danville-NC-Va Hamfest soon: W3BZ-BIW-DFU. How? W3QN is secy-treas. R. S. W. Club. W3CHE schedules K5AA and VP5CC. W3AAJ announces Traffic Contest Aug. 16 to Nov. 15 inc. BIG PRIZES. See Va. Bull. Reorganizing or forming new clubs: W3FE-BZE-CLH-AGY. W3BAI won transmitter hunt. (30 mins.) W3AKZ has new shack. Big 56 mc. field day July 3-4 by W3BRA-BEK-AGH-BWA-BDW. Official Broadcast Daily 11:10 p.m. E.S.T. by W3BTM, 3850 kc. Traffic leaders: W3NT, CXM, BNH. W3BFW has 1st class ticket. W3BHC is in reforestration. W3FJ will be at N.G., Va. Beach July 15-30. W3AUG-COO-CVF-DKJ coöperate on real traffic station, W3CWJ. W3TJ's wife has been very sick. Sorry. W3HV blew power transformer. W3AG worked three new countries. W3CMT and BWA are on 56 mc. W3DCU worked 26 states. W3CSI is new ORS. Virginia Bulletin is sent monthly by W3AAJ to stations reporting traffic — or 30¢ a year. W3AAF rebuilt for '03A. W3BOW and AJA report. W3CSD is also W9HXJ. W3CYU's receiver is haywire. W3DCU is new ORS, W3DEH is c.c. on

Traffic: W3NT 358 BNH 126 CMJ 84 OM 39 FJ 37 AEI 20 CHE 18 ADJ-BPI 11 CDW 10 BYA 9 BGS-CZJ 8 AMB-DDY 7 BUY 5 FE 4 BRA-CPN 3 BIG-CSI 2 APU 1 BXN 11 COO 1 WM 7 CVN 45 COJ 18 AG 7 APF 5 CXM 301 AAJ 113 BTM 49 CFV 38 BIW 28 BJX 17 BAI 14 BFW-QN 11 BPA-CZX 9 CFL-GE 8 BRY 7 ASK 6 CLH 4 BFQ-CGR 3 BAN-BSM-MT-BSB 2 AUG 12 GZ 4 HV 6 DCU 35 BEB 12 NE 6 API 3 BDZ 2 BLE 1 DEH 4 CLV 17 BRE 2 CLD 6.

#### ROCKY MOUNTAIN DIVISION

COLORADO — SCM, T. R. Becker, W9BTO — QRN hit W9ESA this month. W9BYY has 66 ft. tower. W9IJU got c.c. rig perking. W9GVN is taking cruise on U.S.S. Arkansas, W9LYE uses '10 in final, W9CJJ moved twice in a mouth. W9HRI moved his junk to basement, W9FRP threatens to get married. W9RJ spends his time planning outfit. W9AAB, our Director, is visiting in the East. W9FA is trying to get power out to his ranch. W9BYK says '83s are NG for him. W9CBU is trying to make a dollar. W9KGR has new rig almost finished. W91PH mastered the X cut crystal, W9AQN is selling out. W9BQO has quit the game. W9FYY's father has been ill. W9APR is yelling at the Radio Patrol Cars. W91M has new phone. W9GPQ received replacement on power transformer. W9JGA is on 14-mc, 'phone, W9HDI and EHC operated portable from hilltop at Austin Bluffs during field day. W9FXQ got himself a wife. W9JAV is rumored to have gotten married, too. W9NKI, NHI, MXA, MOU, MVVI, NIT, NKQ and NJW are new hams. W9LIU and KNZ moved. W9JCQ is awaiting new antenna. W9HDI lost his stick in wind. W9EXV has been out on the coast. W9EYN is doing earnest traffic work. W9IQS tried 1.7-mc. 'phone. W9EPN and KZS have been QRL. W9DNP got a 400 watt bottle. W9DYP has trouble getting crystal to perk on 14 mc. W9LFE has a '52. W9AMS has been wondering where one can get a job. The P.P.A.R.A. is now meeting at the Three Eagles Ranch on the Cheyenne Road on the 1st and 3d Thursdays of each month. The P.P.A.R.A. will have charge of the Convention this year. It will be held at the Acacia Hotel corner of Tejon St. and Platte Ave., Colo. Springs on August 26 and 27th. W9CDE keeps A.A.R.S. going. W9GKK asks help in organizing a Colo. net to handle traffic from American Legion Convention at Durango Aug. 16, 17, 18. W9KKY took a message in German. W9JFD, KKY and IFD are going to put in c.c. W9CKD was a Loveland visitor. W7ASX was in Denver visiting. W9NQV was at the hamfest. W9GLG is working DX. W9MHN is trying to get a portable. W9CXG was a visitor in Leadville. W9HIR has new receiver. W9BYC is using '10 for DX, W9FYK is QRL school.

Traffic: W9ESA 485 GLG 11 GNK 92 CDE 9 NQV-

KKY 3 JFD 5 IFD 16 EHC 7 IPH 36 LYE 34 BTO 11 GVN 26.

UTAH-WYOMING - SCM, C. R. Miller, W6DPJ-W6ZZZ — W6EXI, and W6BSE went to Utah National Guard camp as radio operators. W6DPJ and W6APM are running Army station WUBL at Fort Missoula, Montana. W6DPO is doing the same at WUBK, Pocatello, Idaho. W6GQR is interested in A.A.R.S. Most of skeds at W7COH are off for the summer. W7COV fools the gang with his W7 portable back east. W6HWI is on regularly. W6GQM has new MOPA. U.S.N.R. work keeps W6BTX busy.

Traffic: W6DPJ 26 APM 14 DPO-GQR 9 HWI 8 FRN 6 ZZZ 7. W7COH 46.

#### SOUTHEASTERN DIVISION

WESTERN FLORIDA — SCM, Eddie Collins, W4MS-VV ZZP — R.M. W4ACB-PCN. The hamfest at W4KB's went over great. W4ZZAO and ASV have new ops tickets. Ex4TY was home on vacation. W4BGA works VKs. W5ZZR, W3ADO and W6HET left for the fleet. W4QK is on again. W4QU is QRL USNR. W4CDE is stepping out FB. W4CFF is newest ham in Pensacola. W4AGS and BPI are rebuilding. W4BMJ is awaiting R.I. W4AXP is going FB. W4AQY was married last month! W4UW-W5NO is married too. W4AUA keeps USNR going in Tally, W4BSJ has worked 16 countries. W4ACB is getting PCN ready for FNG camp. W4BKV bats them out. W4VR is looking at an FBX. W4BFD has started c.c. rig. W4BOW has wonder receiver. W4AUW and AUV are going to move to 3.5 mc. W4BGB seems to be Pensacola's only 3.5 mc. station. W4ZZP had FB time in portable contest. W4ABK wins all the prizes at hamfests. W4AQA is ORL BCL sets. W4MS hooked 14 VKs and 3 ZLs on 7 mc. lately. W4BFD QSO'ed first VK, W4BKD made 90% on op. exam. Traffic: W4BSJ 8 AQY 4 AXP 3 MS 6.

EASTERN FLORIDA — SCM, Ray Atkinson, W4NN New Sarasota hams: W4CCR, CFO, CGA and CFP. W4BMV and PBL are also at Sarasota, W4AYO is going to Chicago. W4ALP reports that BOT is on 14 mc. W4BNR schedules ANL W4PQ works nights, W4TZ has trouble with his eyes. W4AFV is active AARS. W4AII operated portable at Indian Rocks, W4AWS is back from school. W4AKJ will operate from BKI. W4AJX has contacted 62 countries. W4DZ was in portable contest. W4BN has moved to Tampa. New Tampa hams: W4CDX, CEO and ATB. W4HY burned up his power transformer. W4AZB reports several Florida stations out of band. W4UX has new 1 KW c.c. job. W4PK has two 250 watters in final. W4TK and HZ have 250 watt jobs. W4BFR has new receiver. Mrs. W4AGB will soon be on, W4NN is building c.w. rig. W4DU is increasing power, W4ANY and AWE are active 'phones. W4WS is on 3.5 mc. W4ACZ has single signal receiver, W4BAM is on c.w. W4VP reports traffic conditions rotten. W4BDM reports traffic, W4BIN blew his power supply. W4BNI has unlimited 'phone ticket. We hear that W4AGR needs a barber. W4AGP ground 7 mc. crystals. W4DT is grinding crystal for new rig. W4BRB has gone to New Jersey.

Traffic: **W**4BGL 74 NN 38 VP 21 AKJ 18 BNR 17 ALP-AGB-AJX 14 BIN 9 BNI 8 BAM 6 BOT 1.

ALABAMA — SCM, L. D. Elwell, W4KP — W4APU leads in traffic, W4GL is Activity Manager for Mobile gang. W4FB, AYD and GP are awaiting R.J. W4BLL has new 40 ft. masts. W4BSA is looking for spare transformer. Mobile Club has new clubhouse. W4BXV will be on with 50 watts. W4BOU and BVH crashed their motor cycle. W4DS is back after operation. W4AAQ now has '10s. W4BJA is QRL work. W4BPY is starting in traffic. W4AJY is working DX. W4BTU worked a VE5. W4BCV is back from Miss. W4AWM moved to Atlanta. W4BSQ is training YF as an op. W4AUP has an extra op. W4BZG handled important traffic. W4BTN-BRX is helping out in the B'ham Club. W4AJP and BSL complain of WX.

W4JY is an old timer.

Traffic: W4AJY 9 BPY 26 AAQ 13 APJ 165 BZG 21 BTU 2 OS 13 BAI 21 BOU 7.

GEORGIA-SOUTH CAROLINA-CUBA-ISLE OF RICO-VIRGIN ISLANDS - SCM. Chas. W. Davis, W4PM - W4IR is our best trafficker. W4BWN operates on 3633 and 7266 kc. W4VX reports Chattahooches Radio Club of Columbus going strong. W4BH is on 14 mc. W4BRG is handling traffic from Boy Scout Camp, Parris Island, S. C., with portable W4CFG.

W4CE of Columbia, S. C., is operating W3CVN now. Traffic: W4IR 89 BWN 51 BQX 19 ATZ 6 BRG 12

VX 8 BHJ 5.

#### WEST GULF DIVISION

SOUTHERN TEXAS—SCM, David H. Calk, W5BHO—W5BKE resigns as O.B.S. and R.M. W5AFQ reports QRN bad. W5MN changed QTH. W5BNJ is going to 14 mc. "phone. W5ADZ is vacationing in Monroe, La., and working W5FR, W5YL rebuilt transmitter. W5DLN is fifth dist. call of W9GUR. W6ZZAM reports from San Antonio. W5DJV, DHK, and DGC are new hams. W5CHM, CNX, BZO, CAZ and CQE went to Palacious for field-day contest. W5CAV has schedule with XFA2. W5ON and BRC scheduled the SCM on 'phone while he was out in west Texas on vacation. W5ABH and BUV visited the SCM.

Traffic: W5MN 58 CVW 20 AFQ 14 BKE 9 YL 2

BNJ3 OW 1254. W6ZZAM 16. NORTHERN TEXAS—SCM, Glen E. Talbutt, W5AUL - W5BII noses CMJ out of first place. BII schedules W9USA. W5CIJ is new ORS. W5ANU works on tomato farm. W5ARS is new RM. W5CCD is going c.c. W5CAV's pet hobby is eating! W5AJG is QLZ. c.c. W5CAV's pet hobby is eating! W5AJG is QLZ. W5BCW is FB OO. W5BFI is rebuilding. W5BTS is new reporter. W5AVF is home from commercial job. W5BKH is QRL. W5IT, IA and BXY want ORS. W5BBQ and BJX have Extra-Firsts. W5AMK reports for Cen-Tex A.R.C. W5BZT is in C.C.C. Army, W5PJ received WAC! W5CPB-CPT passed Exam. W5CHJ is using portable CHK. W5APW is on 4 mc. 'phone, W5NW and the YF are going to World's Fair. W5DO reports the Jacksboro gang located a runaway boy by radio! W5AUL is working early a.m. 3.5 mc. schedules. The Section has been divided into Districts, each with a Route Manager to promote activity. Only stations sending reports will be mentioned in this report or receive the Section bulletin.

Traffic: **W5**BII 163 CMJ 162 CIJ 65 ANU 63 ARS 57 IT 46 CCD-AUL 32 CAV 25 AJG 20 BCW 15 BFI 13 BXY 10 BTS-AVF 6 BKH 2.

#### CANADA

#### MARITIME DIVISION

NOVA SCOTIA — SCM, A. M. Crowell, VEIDQ — VEIER holds five schedules, VEICY reports enjoyable field day. VEIEX says schedules gone west. VE1EY is good for P.E.I. traffic. VE1BV is on 14 mc. VE1BM reports via radio. VE1AL now QRL highlanders. VE1CK is QRL exams, VE1BN is observing quiet hours. VE1BM schedules VE1EY. VE1AG has new MOPA.

Traffic: VE1ER 86 EP 25 AL 13 CY 8 BM 7 EX 2.

#### ONTARIO DIVISION

ONTARIO — SCM, H. W. Bishop, VE3HB — The SCM on vacation visited VE3JI, AD, DW, and HP. VE3BI is ORS applicant. VE3AD, JI, and DU kept the SCM in touch with his family while he was in Ottawa. VE3GT and JI made good score in portable contest. VE3WB, RI, RX, SO, ER are new hams. VE3LI handled a life or death message. VE3LY is handling tourist traffic. VE3SG is an old timer. VE3WK complains of conditions. VE3DU, KC, LW, FD and other London hams went out with a portable on field day. VE3IR, PM, GA and 9AL are rebuilding. VE3HE worked South Africa on 14 mc. phone. VE3SH has low power e.c. MOPA. VE3SM is an ex marine op. VE3JT schedules 1D. VE3NX has new 7 mc. rig, VE3GI and GL are QRL exams. VE3LN blew transformer, VE3OO and HP are on vacation. VE3NU has "XTLITIS." VE3IB's crystal works! The wide open spaces have called VE3RL. VE3CF QSY'd to chicken coop. Have you seen the picture of Mrs. VE3DW, the farmerette? VE3NO wants schedules in a.m. Monday, Wednesday and Friday, VE3QB wants schedule with Toronto, VE3DJ, NB, QV, LZ, RT, MJ, YY, XJ and NO are experimenting on 56 mc. VE3WN is an old op, VE3GC is QRL YL.

Traffic: VE3NO 53 DW 36 HP 33 AD 20 LI-JI 15 WV-IH 14 HB 13 IB 12 LY-DU 11 QB 10 WK 8 GI-GI.-

WB 6 GT 5 JT-OF 3 QU 2 ER 1. VE9AL 11.

#### QUEBEC DIVISION

QUEBEC — SCM, J. C. Stadler, VE2AP — VE2BE worked ZL and VK on 14 me. 'phone. VE2CU is running frequency stability tests. VE2GK is operating on the Lady Rodney. VE2AC is rebuilding. VE2CH has increased power. VE2EE needs Asia for WAC. VE2CX returned second in local contest. VE2FE has moved to shack of his own. VP4CF visited local hams. Twenty-two local hams attended the Malone hamfest. VE2CA and BG won prizes in the DX contest at Malone. VE2AP is now the SCM.

Traffic: VE2FE 9 CX 4 AP 15.

#### VANALTA DIVISION

ALBERTA — SCM, C. H. Harris, VE4HM — VE4AII, EA and HM are on 56 mc. VE4BJ got "J" QSL. VE4BZ has fine traffic total. VE4EC is going north. VE4FO is OBS. VE4GM is visiting England. VE4FR and GT are on weekends. VE4GY is QRL farm. VE4EX is new YL ham. VE4IZ has gone east. VE4LX is ORS. VE4AW, JK, GD, JC and IW are on 14 mc. VE4AX and JW are on 7 mc. VE4FI, BW, and HW are c.c. VE4HQ is on 3.9 mc, 'phone, VE4CY has YLitis, VE4KQ is QRL exams, VE4JX worked a "J." VE4CG is QRL Army Signals. VE4JD is QRL Naval Reserve. VE4JI is building SS nais. VE43D is QRD Navai neserve. VE43D is quinting so receiver. VE4KI has gone to Vancouver. VE4IO is resurrected. VE4FG is Calgary YL. VE4NC is QRL flying. VE4CJ has new receiver. VE4DX is on vacation. VE4AF and EO were visited by VE4KC, II, CT, LD, IN, NN, FK, and BZ; AF and EO invite others to drop in.

Traffic: VE4BZ 109 LX 39 EO 32 MG 20 AX 11 HM

10 FI 5 AW 3.

BRITISH COLUMBIA -- SCM, J. K. Cavalsky, VE5AL - VE5FG is visiting Pacific coast hams, VE5HI and EW are in new quarters, VE5GQ is trying 1.7 mc. 'phone. VE5DR did construction job on VE5AL's new shack. Two camp stations will be on the air this summer, operated by VE5BC, GS, DB and DH. VE5GD is getting real DX. VE5EV is building new receiver.

Traifie: VE5AC 28 EP 37 EE 27 AL 23 HQ 314 AM 5

GI 15 CG 4.

#### PRAIRIE DIVISION

MANITOBA — SCM, Reg Strong, VE4GC — VE4BT left for M'pls. VE4AG obtained commercial license. VE4LB visited VE4GC. VE4FU likes 1.7 mc. at the lake. VE4LL has PP '45s. VE4DK is adding filter. VE4BG is rebuilding. VE4MW has been on vacation. VE4NF and MV are on 'phone. VE4DZ, LS and GQ are on 7 mc. VE4CD has c.c. VE4FT worked seven out of eight DX calls. VE4DJ worked eight VKs. VE4DU gave the M.W.E.A. a talk on modulation. VE4JF is active. VE4MY is building a portable. VE4LH has an FB c.c. signal. Heard in QRM M.W.E.A. contest: VE4KU, IP, and KX. VE4HP discovers '46 filaments are vertical not horizontal.

Traffic: VE4FT 21 MW 10 GC 12 DJ 12 FP 5 MV 4

SASKATCHEWAN - SCM. Wilfred Skaife, VE4EL -The SCM attended the Saskatoon Hamfest and reports: Under the rainy conditions I expected the 'fest would turn out a failure. However, am glad to say it was a howling success; the howling took place during the festivities! All told 52 turned up which was 11 more than we have ever before had at a Hamfest. The R.M. and myself brought home four of the prizes. I donated two prizes for the best reporting during last year. One new idea which evolved was the formation of a separate traffic net on 1.7 mc. 'phone. VE4BB, our RM, made a nice speech which was well received.

Traffie: VE4BB 100 MH 63 GR 50 AU 24 AT-EL 23.



# CORRESPONDENCE

The Publishers of QST assume no responsibility for statements made herein by correspondents

#### Till Death Do Us Part

R3, Box 34A, Albuquerque, New Mexico Editor, QST:

I received my first QST the same day my station license was issued, and I aim to have QST just as long as I am a ham — probably till I make Silent Keys. Hi!

Many radio magazines ballyhoo "wonder sets" for the ham to build - modulated oscillator 'phones and such column-filling stuff. I'm glad there is a magazine like OST which constantly stands for the betterment of amateur radio and its usefulness to the general pub-

I could rattle on all day but will say adios. mis amigos.

— D. Elmo Darrah, W5BNT

## Twisting the Lion's Tail

106 Maxwell Ave., Rochester, N. Y.

Dear Ed:

Who is this guy Lamb who has been twisting the lion's tail for the past two years or so?

First he comes out and knocks all the old receivers into the old garbage can, now he comes out and puts a crimp in the old crystal hook-up with a new fangled screen-grid warbler. Is there no stop to him?

I got my transmitter finished the other day and now I find that it's obsolete. Bought a new factory-made receiver and that's out of date. Has that man no respect for the depression?

If he keeps it up Warner won't have to wait much longer for that transmitter with the polished brass knob to bend those 56-mc. waves around the old ball.

More power to him and QST.

- Edward Stanko, W8HWQ

#### "Nor Custom Stale —"

1113 8th Ave., N. W., Puyallup, Wash. Editor, QST:

Listen, all you old timers, a beginner speaks: Nothing to get off my chest. Why write? Just this: I want to see a letter in the columns of QST that contains a boost instead of a knock.

I have read the past history of amateur radio, as set forth in the Handbook, a dozen times. What stirring times it recounts! The first transcontinental relays and the Great Migration down the wavelength spectrum! How I've wished I had been born about ten years sooner!

But the best thing about this hobby of ours is that it is a live one. You don't have to look backward. What a thrill to be one of those who contacted Lyman in his plane during the first 56-mc. airplane tests! Or just sit down in your own

shack and work your first VK!

When I was still trying to figure out just how fast ten words a minute really was, I used to have horrible visions of my first QSO. " - and for goodness sake get off the air. Scram! QRT!! I have no time to waste on fellows who can't even remember how many dots there are in the letter 'H'!"

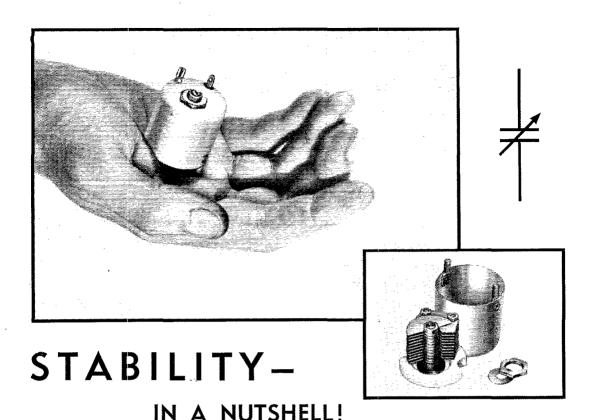
But to my surprise i wasn't like that at all! The other fellows had plenty of time to work me and even the fast men with their "thirty-five-aminute-bugs" would gladly change over to their hand keys and come down to earth, usually even before being asked. This "spirit of cooperation" that is so often spoken of on the editorial page is more than mere words. It really exists.

And speaking of the editorials, do we realize what a true mirror of amateur progress they are? Just look through some of your back issues and find out. In QST for October, 1931, W9BIR writes: "QST has been harping on 5-, 10- and  $\frac{3}{4}$ meter stuff for the last six years or so, and of what use are they? No one seems to care or use these bands, . . "Yes sir, I read the editorials first. Time has proved that the 5-meter band was worth "harping on" just as time will prove the wisdom of promoting interest in ten and threefourths meters.

And one more thing. It's about the League. Don't you "O.T.'s" get the idea that the "Young Squirts" don't realize what they owe to those who made Amateur Radio possible. I believe they do. And I'm in a position to know because I've helped a good many to get through their license examinations.

But I buy my QST at the newsstands. Terrible? I admit it. But it can't be helped — just yet. My transmitter is only a TNT with 180 volts on the plate. How I long to send away for a pair of 866's, etc. But N.D. The next \$2.50 that goes east is going to make me a member of the good old A.R.R.L!

- Llewellyn Joy, W7BZC



NO MICA — for mica changes its dielectric constant with changes in temperature and humidity. NO BAKELITE — for bakelite creeps with age and introduces losses. NO DIRT — for dirt between plates will ruin the performance of even the most watch-like accuracy.

Look it over. 75 mmf's, air-dielectric, Isolantite insulated, protected from dirt and electrically shielded. And almost as small as a walnut — 11/4" diameter, 11/4" high.


Lastly, it is built to the same high standard of quality that characterizes the fifty-two other models that make up the NATIONAL line of High Frequency air-dielectric transmitting, receiving, and padding condensers.



NATIONAL COMPANY, INC., MALDEN, MASS.

# WESTON PERFORMANCE

# in a matched line



THERE is economy and satisfaction in equipping with accurate, reliable electrical measuring instruments. That's why amateurs the world over standardize on Weston Instruments in transmitting, experimental work and radio servicing.

The matched lines of Weston 2 and 3¼ inch panel meters provide Weston accuracy and dependability in a wide range of DC, AC, thermo-couple and rectifier type instruments. They are built to the high standards of design and workmanship for which Weston Instruments are known the world over, and are furnished in flush or surface type, as well as with rugged Bakelite cases if desired.

Keep your instrument costs down and improve results by equipping from the preferred Weston line. Full details on these and other Weston Instruments are yours for the asking . . . Weston Electrical Instrument Corporation, 602 Frelinghuysen Avenue, Newark, New Jersey.

# WESTON-JEWELL

	Weston Electrical
- 3	Instrument Corp. Name
ļ	Newark, N. J.
i	Please send me further information on Weston- Jewell Service Equipment
Ī	Jewell Service Equipment.

## Special Licenses for C.W.

Napa, Calif.

Editor, QST:

Regarding the suggestion that a special license be given qualified amateurs to operate on the 40-meter band, I believe that it should be defeated for the following reasons:

Those who prefer to use the 40-meter band would consider it unjust to be forced to move, since it belongs to all amateurs. . . .

Such regulation is too difficult to enforce.

Considerable expense and years of effort was necessary to obtain what we now have, so why give it away to please a few. . . . Why confuse and hamper our activities by more restrictions? Laws, rules and regulations are the bane of the age and a sure way to ruin the wonderful hobby is to impose useless and joy-killing regulations upon it. . . .

- H. A. Harrold, W6CZN

307 W. Sherman Ave., Peoria, Ill.

Editor, QST:

The letter from W6DXM in June QST makes my blood boil. Some of these hams get a fool idea and think they are benefiting the amateurs. I will oppose any such crazy idea as an unlimited c.w. license for any band till doomsday. . . The first thing you know one has to have a college education to even operate an amateur station.

Amateur radio is supposed to be a hobby and let's keep it so. . . . Fellows, are you going to let a few steal our c.w. bands for their own pecuniary interest? I say no, and let's fight to a finish against any such unscrupulous idea as an unlimited c.w. license.

- Fred C. Roeger, W9BIR

Oceanside, Calif.

Editor, QST:

I have just read the letter in June QST from Mr. D. Galbraith, W6DXM, and am heartily in accord with the sentiments voiced therein.

The forty-meter band, due to its narrowness and peculiar suitability for DX work, should be subject to limitations that will keep it from being overcrowded or covered by broad, wobbly signals.

— Fred J. Elser, WGGVU

Robinson, Kan.

Editor, QST:

Unlimited c.w. licenses — never! That is my answer to a query as to whether we amateurs should request the F.R.C. to issue such things. Would it be right to tell all new hams that they must operate on certain bands merely because they are new at the game and that the F.R.C. does not believe them capable of handling their equipment in the proper manner? . . .

Rather than asking for the issuance of any new privilege or special licenses every ham should read the F.R.C. rules and regs for amateurs and then comply with them. Then this amateur hobby

# The regs now require pure D C sigs!

Why write "love letters" to the commission about that R A C note when Choke and Condenser buys like these are available

#### FLECHTHEIM CONDENSERS

Still the same high quality transmitting condensers giving the user excellent service.

	1,0	00 v.d	.c. 750	v.r.a.c.	r.m.s.	
TC-	100	1 mfd	. List	\$3.00	Spec.	\$1.50
	200	2 mfd	. List	5.00	Spec.	2.50
		4 mfd		9.00	Spec.	
				0 v.r.a.c	. r.m.s	
T-	100	1 mfd	. List	\$3.75	Spec.	\$1.87
		2 mfd		6.50	Spec.	
		4 mfd		11.00	Spec.	
	2,00	0 v.d.	c. 1,60	0 v.r.a.c		
TH-				\$7.00	Spec.	
				12.50	Spec.	6.25
		4 mfd		22.00	Spec.	
	3,00	0 v.d.	c. 2,20	0 v.r.a.c		
HP-				\$15.00	Spec.	
	200	2 mfd	. List	25.00	Spec.	12.50

#### **KENYON**

transformers and chokes for every amateur and broadcast requirement. Look at these low prices.

BC-100 10 H 250 MA \$2.30
BC-110 swinging 2.30
BC-210 15 H 150 MA 2.30

See July for other items

#### **JEWELL 2" METERS**

Amplifier kit...... 7.50

#### CARDWELL CONDENSERS

#### **THORDARSON**

#### LEEDS' Special Buys

Inverted Electrolytics 4 mfd	\$.39
Inverted Electrolytics 8 mfd	
Cond. block 2-4 mfd. units at 600 v	
Super special 2 mfd. 1000 v. cased	
Super special 4 mfd. 1000 v. cased	1.65

G.F. 50 Watt Socket — bakelite base; double phosphor bronze 69c contacts......

LEEDS 50 Watt Socket — porcelain base; double phosphor 95c bronze contacts......

#### **DEFOREST**

503-A 511 and 545 tubes, now manufactured under R.C.A. su-\$15

#### MORRILL CONDENSERS

Those who have used these high voltage condensers are more than pleased with the results obtained.

	1,000 v	olts D.C		
1014	1 mfd. List	\$3.50	Spec.	\$1.75
1015	2 mfd. List	5.50	Spec.	2.75
1016	4 mtd. List	12.25	Spec.	6.12
	1,500 v	rolts D.C		
1514	1 mfd. List	\$5.00	Spec.	\$2.50
1515	2 mfd. List	10.50	Spec.	5.25
1516	4 mfd, List	15.75	Spec.	7.87
	2,000 v	rolts D.C		
2014	1 mfd, List	\$12.00	Spec.	6.00
2015	2 mfd. List	14.50	Spec.	7.25
2016	4 mfd. List	22.00	Spec.	11.00
	3,000 v	rolts D.C		
3014	1 mfd. List	\$12.75	Spec.	\$6.37
3015	2 mfd. List	20.00	Spec.	10.00

Save your filter condensers by using a bleeder resistor. Aerovox Resistors are equipped with slider and the 200 w. size with mounting feet.

	20000 ohm	50 w.	400 v.	\$.85
	25000 ohm	50 w.	500 v.	.85
	30000 ohm	75 w.	750 v.	1.03
1-	50000 ohm	200 w.	1000 v.	1.59
1	100000 ohm	200 w.	1500 v.	1.77
2	50000 ohm	200 w.	2000 v.	3.10
3	50000 ohm	200 w.	3000 v.	4.50

Gentralab Elf Midget Potentiometers any size from 1000 ohms to 1 megohm. 49° Each.......

#### THE NATIONAL SW No. 3

is the world's finest T R F ham receiver. Why buy substitutes when the best is so reasonable?

Collins Transmitters
Another popular line added to our stock. Write us for information and

Amateur band spread coils, \$2.79

#### NATIONAL FB7-A New Type

 With air tuned I.F.
 \$31.16

 NATIONAL FBXA

 With crystal filter
 \$42.92

 All coil ranges
 5.88

NATIONAL SRR

 5 meter receiver, list \$25, spec.
 \$14.70

 National I.F. transformers, each
 2.94

#### Announcing our NEW Ultra HF superregenerator. Designed by W2AOE

Employs stable shunt tuning, with 237 detector, 237 low frequency oscillator and 89 pentode audio amplifier. Tone controland regeneration controls provided. Works on batteries or A.C. supply without changes. Fur-

nished with 5 and 10 meter coils at the new low \$9.85 price of

# EEDS FED Amm \$34.

We do not publish a catalog.
Lowest current prices quoted by return mail on all short wave apparatus. Hundreds of other items at Special Prices.

45 Vesey Street, New York City
New York Headquarters for Transmitting Apparatus


FEDERAL 108-A, 175 watt R.F Amplifier, \$34.50, 102-A Modulator \$34.50

353 — 10,000 v. 2.5 amp. shielded mercury vapor rectifiers, \$16.50

Mail Orders Filled Same Day C. O. D. Orders Must Be Accompanied by 10% Deposit



# FOR SINGLE-CONTROL H. F. RECEIVERS



#### NATIONAL 2 SE MIDGET CONDENSER

With Ganged Isolated Rotor

Designed specifically for single-control high-frequency T.R.F. and super-heterodyne receivers. The rotors are completely and effectively ISOLATED and insulated from each other. Construction is heavy, rigid, precise and permanent, electrical performance is constant. . . . Equipped with NATIONAL 270° s.f.l. (equicycle) plates. Made in all capacities from 50 to 335 mmf. per section. Standard model — equal capacity per section, clockwise rotation. Different capacity sections at slight advance in price.

#### OTHER NATIONAL MIDGETS

For H. F. and Ultra H. F. Work

SEU Ultra H.F. Condenser. 270° s.f.l. plates. 15 to 25 mmf.

SE H.F. Condenser 270° s.f.l. plates. 50 to 150 mmf.

SEH H.F. Condenser. 270° s.f.l. plates. 200 to 335

STD Double Ultra-H.F. Condenser, 180° s.l.w., plates, 50 mmf, per section.

SSS H.F. Condenser, 180° s.l.c. plates, 20 to 50 mmf.

SS H.F. Condenser 180° s.l.c. plates. 50 to 150 mmf.

TWELVE OTHER MODELS FOR EVERY H.F. AND ULTRA H.F. PURPOSE ARE LISTED IN THE NATIONAL GENERAL CATALOGUE NO. 210

A Full Line of

# NATIONAL

VARIABLE

## MIDGET H. F. CONDENSERS

of ours would need no commercialization. Think it over, gang.

- Rollie M. Terrill, W9IQI-ZZCH

Lancaster, N. H.

Editor, QST:

I would like to answer the letter in June QST by W6DXM on "unlimited c.w. licenses." Our c.w. bands were assigned by the F.R.C. to all licensed amateurs regardless of class of license. In all sense of fairness to our brother hams we can't change our basic c.w. license law.

Some of you may ask "why not" when you read this, but if you will go back over 6DXM's letter you will note it reads "qualifications for U.C.W. license, same as U.P.O. license, to get on 40 meters. This license should require all holders of same to put out high quality signals, and it seems to me that if a person is willing to go to all this extra work, he is entitled to the extra privileges."

Now, I guess it's time to remind ourselves again, that we are compelled to do this extra work before we go on the air or send a single dot. The law definitely states filtered d.c. plate supply or equivalent effects. Why bother making additional laws if we can't live up to one already in existence? . . .

- Dr. John A. Stewart, W1SK-W1AJT

2732 Humboldt Ave., Oakland, Calif Editor, QST:

It is with disgust and regret that I read the letter on "Unlimited C.W. Licenses" as written by W6DXM. No doubt Mr. Galbraith's intentions are the most sincere, but for what? As I see the letter, it is from a most selfish standpoint. . . .

Am I going to suggest that all the hams working on the frequency of the party I am about to call get off the air until I get my little bit done? I should hope never to be so selfish, and that is what the whole thing amounts to when you go to depriving the hams as a whole from using the bands allotted to them for the sake of a few. . . . All new hams cannot afford an elaborate outfit so let us not try to deprive them of the new small territory allotted to the hams as a whole unless we want to disrupt our organization.

-- Norman Isherwood, W6AMC-ZZCN

Editor, *QST*:

I would like to say a word in support of Mr. Galbraith, W6DXM, concerning his letter in the correspondence section of June QST. I feel as he does that something must be done to stop some of the QRM on the 7-mc. band. . . . The only method apparent is to increase the technical qualifications of operators and the quality of the radiations from transmitters. For the latter, the proposal of the board for pure d.c. on all stages is a step forward. . . .

It wouldn't be a bad idea at all to require all operators on the 3.5 and 7-mc. bands to be required to have amateur extra firsts.

— Bruce E. Montgomery, W9AHH-BYN



A.R.R.L. Letterheads. Write your radio letters on League stationery—it identifies you. Lithographed on 8½ x 11 heavy bond paper. Postpaid. 100 sheets, 50c, 250 sheets, \$1.00, 500 sheets, \$1.75.



Message Delivery Cards. Neatest, simplest way to deliver a message to a near-by town. On U. S. stamped postals 2c each. On plain cards (for Canada, etc.) 1c each, postpaid.

# STATION SUPPLIES

Message Blanks. Most convenient form. Designed by the Communications Department of the A.R.R.L. Well printed on good bond paper. Size 8½ x 7¼. Put up in pads of 100 sheets. One pad postpaid for 35c or three pads for \$1.00.



# THE AMERICAN RADIO RELAY LEAGUE, INC.

WEST HARTFORD, CONN., U. S. A.

Log Books. Book with heavy paper covers. 8½ x 10¾. Contains 39 log pages, like below, and 39 blank pages for miscellaneous notes. Also list of Q sigs, message number sheet and sheet of cross-section paper. 40c each or 3 for \$1.00. Postpaid.



# To Our Readers who are not A.R.R.L. members

YOU should become a member of the League! That you are interested in amateur radio is shown by your reading of QST. From it you have gained a knowledge of the nature of the League and what it does, and you have read its purposes as set forth on the page opposite the editorial page of this issue. We should like to have you become a full-fledged member and add your strength to ours in the things we are undertaking for Amateur Radio. You will have QST delivered at your door each month. A convenient application form is printed below — clip it out and mail it today.

A bona fide interest in amateur radio is the only essential qualification for membership

AMERICAN RADIO RELAY LEAGUE West Hartford, Conn., U. S. A.

I hereby apply for membership in the American Radio Relay League, and enclose \$2.50 (\$3.00 outside of the United States and its Possessions, and Canada) in payment of one year's dues, \$1.25 of which is for a subscription to QST for the same period. Please begin my subscription with the .....issue. Mail my Certificate of Membership and send QST to the following name and address.

Do you know a friend who is also interested in Amateur Radio, whose name you might give us so we may send him a sample copy of QST?

Thanks

 $\_$  319 Hermosa Ave., Long Beach, Calif. Editor, OST

. . . I was greatly impressed with the suggestion in June QST made by W6DXM. His suggestion of having unlimited c.w. licenses would be a great advance in amateur radio. We have cast aside the spark in favor of the tube, we have brought our 'phone situation closer to modern ideas, why can't we do the same with c.w. and throw self-excited rigs and ancient ideas from our midst?

If we are to make room for future hams as well as ourselves, we must settle our 40-meter problem and make better use of 160 meters. Hundreds of stations on 7 mc. use that band for local QSO's. They battle the QRM and have unsuccessful chats with other hams. Using our 160-meter band for work within a radius of 1000 miles would add to our enjoyment from ham work and would clear up the situation on the other bands. . . . Let's give this band a chance to deliver us from our plight and to increase our fun in our great hobby. — Ed. Woolcock, W6EZL

#### Mounties

Editor, QST: Norman, N. W. T., Canada

I would like to state that of the many radio publications that I subscribe to, there is none that compares with QST, and I for one certainly like the technical articles. I may add that the S. S. Super which I built early in the winter from Mr. Lamb's articles has more than proved itself an ideal receiver. Here in the north a few miles from the Arctic Circle a sensitive receiver certainly is necessary. It is impossible to own a transmitter down here, but I spend a lot of pleasant evenings listening to those who are lucky, even if the CQ's are long. To those at headquarters I offer 73.

- J. A. English, Cst., R.C.M. Police

# Strays \*\*

Paul Holbrook, ex-KA1AF, now at W3ATY, Fort Monroe, Va., has installed equipment for recording 3500-kc. ham signals on phonograph record discs, and is willing to make records of the signals of anyone contacting W3ATY provided the ham getting the service will pay for the record and shipping charges—totalling about fifty cents per record. Cash in advance to P. O. Box 171, Fort Monroe, Va.

W2ETS claims to have the smallest shack in the world — 2 feet deep, 3½ feet wide and 8 feet high. It contains the transmitter, receiver and the OM himself when operating.

A punch for knocking out socket holes in sheetmetal radio chassis which should be a useful tool for hams who do much of this sort of constructional work is now being made by the Langelier Manufacturing Company, Providence, R. I. It operates on the same principle as the home-made punch described by W9HMQ on page 50, February, 1933, QST. The list price is two dollars.

# VACATION SALE CONTINUED THROUGH AUGUST

due to the requests of many of our out of town friends



#### Multiple phone plugs

will take up to four sets of phones or speakers in series or parallel; very con-venient. Why buy an or-dinary plug when these sell for only 29c (list \$1,00)?

#### KENYON TRANSFORMERS

Complete line of Kenyon in stock

#### Copper tubing inductances wound and

	CHES MILLI	1400	
Inside dia.	3/16"	14"	5/16"
1.5%"	5c turn	5c turn	
23/8" 31/8"	6c turn	6c turn	10c turn
31/8"	10c turn	10c turn	12c turn

# ACME SOLID ENAMELED GOPPER ANTENNA WIRE

No. 14	(any lengt	h) per 10	0 ft		\$	. 35
No. 12	(any lengt (any lengt	h) per 10	0 ft	٠.	. Ş	-55
No. 8	(any length	n) per 100	ft	::	Š	1,30

#### Push back wire (solid tinned)

No. 20	per 100	ft		 		, .		. \$ .50
No. 16	per 100	ft.,	٠.					. \$1,00
No. 14 -	per 100	) ft		 	1			. \$1.25
No. 12	per 100	ft		 	٠			. \$1.75

#### BAKELITE TUBING (any length)

MINICELLE L'OURIS (MY ICHE
1" diameter 3c per inch
1 1/4" diameter 4c per inch
2" diameter 5c per inch
316" diameter 6c per inch
3" diameter 6c per inch
" solid bakelite rod 30c per tt.

#### MORRILL FILTER CONDENSERS

2mfd 1000 2mfd 2000	y,p.c.	Working.			٠			٠	. \$2.30
2mtd 3000	v.b.c.	Working.	:	:	•	•	•	•	\$7.25
			•	•	•	•	•		

#### REDUCED PRICES

2.5 V. 6 amp, C.T. (midget) \$	.80
5 V. 3 amp, C.T. for '83 (midget)	.80
214-214 and 5 Volt C.T	1.15
21/2-71/4 and 71/4 Volt C.T	1.35
232-5 and 714 Volt C.T	1.35
5-5 and 5 Volt C.T.,	1,35
5-714 and 714 Volt C.T	1.35
Thord. 30 H 75 MA	,55
Thord, 15 H 250 MA	
Thord. 30 H 500 MA	
500 H. plate chokes for Screen Grid	
tectors (cased)	.95
Gross cased 30 H 200 MA choke \$	1,95

#### Gross Special Power Transformer

A transformer having the same filament windings as above — at 300 MA having 750 volts each side of C.T. Special. \$5.75 \cdot 750-100 V. each side of C.T. 300 watts. Extra special . \$6.50

1000-1500 V. each side C.T. 300 MA. . \$8.00

High grade filament transformers shielded in metal cases, center tapped secondaries 2.5 volt 10 amperes for 866's.

10 to 12 volts at 8 amperes-type..... Special — 10 to 12 volt 7.5 amp. filament transformer, extra special . . . . . . \$.85

#### GUARANTEED TUBES

Heavy Duty Is													
888 or 871							,				,		1.15
83 and 47's													
281 Plain													
210's													
DeForest 46's.													
DeForest 250's		٠	٠					,	,				1.35

#### BLACK SHRIVEL FINISH SHIELD BOXES

1.ength	Height	Width	Price
6"	5"	5"	\$.65
9"	6"	5"	1.25
10"	7"	977	1.60
14"	8"	10"	1,90

#### PRICES GREATLY REDUCED

Ward Leonard Vitreous Resistors 200-Watt Type 8 ½" Long with Variable Sliders.

1000	ohms.		-												\$,99
2500	ohms.														1,05
5000	ohms.													,	1.05
10000	ohms.													,	1.11
15000	ohms.		,				,			,		,	,	,	1.20
	ohms.														
	ohms.														
50000	ohms.			,											1.44
60000	ohms														1.44
	ohms.														
	ohms.														

#### HOYT ANTENNA METERS

Hoyt perfectly damped meters at a price.
These are not to be contused with the usual meter "bargains." 2" mounting hole, flange 24" diameter, supplied in the following sizes: 10 ma., 50 ma., 100 ma., 150 ma., 250 ma., 300 ma., 4 volt A.C., 10 volt A.C., 15 volt A.C., 10 v. D.C. Price each, \$1.40, 3 for \$3.75.

Hoyt 0-1 M.A. moving coil meters 3" type \$3.95 2" type \$3.50

(limited quantity)

Sprague 8 mfd, paper case 450 v. electr	·0-
Sprague 8 mfd. paper case 450 v. electric lytic cond\$	40
Majestic R.F. chokes	15
Bakelite dials 5" diam\$.	15
Bakelite knobs 2" or 23%" diam\$.	
14, 1/2 and 1 watt neon bulbs \$	40

Tiny-mite 1/4" stand-off Ins	\$.05
Egg Strain insulators	.25
Bee hive stand-off ins. Per doz,	,50
3" Isolantite spreaders 10 for	.35
Jewel Pilot lights, red, green	.20
Double-button mike transformer	.95
5-meter oscillator coils	.65
Frost 500,000 ohm Potent	.35
5-slot wood choke forms	.06
1 1/4 volt keying relays, Special	.55

# The "EAGLE" Three-Tube Short Wave Receiver

Only finest material used thruout -- employs one '32 R.F., one '32 Detector and one '33 Pentode Audio - 15 to 200 meters - four coils supplied. The "Eagle" is economical - two dry cells will operate the filaments. See March or April QST for full description on this most excellent value in short wave receivers.

"Eagle" Completely \$10.95

Three Tubes Tested \$3.00 in Your Receiver....



## THE NEW "20-W JR." Crystal Controlled Transmitter Kit, \$10.95



This efficient little transmitter is very low priced, making it possible for anyone to use crystal control at less than it would cost you to get the parts together for a self excited rig of this type. The "20-W Ir." is simple to wire and get on the air and the most inexperienced operator will have success with it. The size of the transmitter is only  $6'' \times 17''$  and is therefore suitable for portable use. Only one millianmeter is required for tuning the transmitter and lacks are provided for this purpose, for each stage. The plug-in crystal holder is supplied with the kit at no additional cost. The "20-W Ir." uses one '47 as crystal cosillator, one '46 as buffer or doubler and two '46's in the amplifier. One set of three coils is supplied with the kit for either 20, 40, or 80 meters, 50 cents extra for the set of 160 meter coils. When ordering mention your choice of coils. (Kit now supplied with metal chassis.)

80 or 160 meter X cut crystals supplied for only \$2.75 if purchased with the "20-W Jr." kit. Hoyt milliammeter if purchased with the kit only \$1.25

20% deposit with all C.O.D. orders.

Remit by M. O.

Include Postage.

51 VESEY ST., N. Y. C. TEL. BARCLAY 7-0161

# **NEW JERSEY** AMATEUR'S

#### **HEADQUARTERS**

A COMPLETE STOCK OF EVERYTHING YOU NEED TO MAKE THAT RIG WORK

AUDIO & POWER TRANSFORMERS MADE IN OUR OWN SHOP

LET US SOLVE YOUR RADIO PROBLEMS SPECIAL ASSISTANCE TO BEGINNERS


#### THIS MONTH'S SPECIALS

10 meter Coils for HAMMARLUND
PRO. Pr
BLILEY X-CUT CRYSTALS 4.50
BLILEY CRYSTAL HOLDERS 1.50
FEDERAL TUBES 108-A34.50

WE STOCK WIDE RANGES IN SIZE OF BAKELITE TUBING, COPPER WIRE, RESISTORS, CONDENSERS, ETC.

#### KALTMAN & ROMANDER **62 COURT STREET** NEWARK, N. J.





#### 10 METERS

For the FB-7 and FB-X, NATIONAL offers a new pair of coils covering the range from 19 to 33 megacycles. Used in conjunction with the five sets of general coverage coils previously available, this additional unit permits the use of FB receivers throughout the range from 1500 k.c. to 33,000 k.c. Catalog Symbol FB-AA. List Price (per pair), \$10.00. (Usual Trade Discounts Apply.)

NATIONAL COMPANY, INC., MALDEN, MASS.



## Standard Frequency Transmissions

		,	-	•		
Date		Schedule	Station	Date	Schedule	Station
Aug.	2	BB	W1XP	Sept. 1	В	W9XAN
		. C	W9XAN		A	W6XK
Aug.	4	В	W9XAN	Sept. 6	В	W1XP
		A	W6XK	1	$_{\mathrm{BB}}$	W9XAN
Aug.	9	В	WIXP	Sept. 8	BB	W6XK
4,00		BB	W9XAN	1	A	W9XAN
Aug.	11	BB	W6XK	Sept. 9	BX	WBXK
		. A.	W9XAN	Sept. 10	c	W6XK
Aug.	12	BX	W6XK	Sept. 15	.4	W6XK
Aug.	13	$^{\rm C}$	W6XK	Sept. 17	C	W1XP
Aug.	18	Α.	W6XK	Sept. 20	A	W1XP
Aug.	20	C	W1XP	Sept. 22	В	W9XAN
Aug.	23	A	W1XP	ì	В	W6XK
Aug.	25	В	W9XAN	Sept. 27	$^{\mathrm{BB}}$	W1XP
		В	W1XP	1	C	W9XAN
Aug.	30	BB	W1XP	Sept. 29	В	W1XP
		$\mathbf{C}$	W9XAN	1	BB	W9XAN

#### STANDARD FREQUENCY SCHEDULES

	Evening Sched. and		Time	Afternoon Sched. and Freq. (kc.)	
Time	Freq. (kc.)				
(p.m.)	4	B	(p.m.)	BB	C
8:00	3500	7000	4:00	7000	14,000
8:08	3600	7100	4:08	7100	14,100
8:16	3700	7200	4:16	7200	14,200
8:24	3800	7300	4:24	7300	14,300
8:32	3900		4:32		14,400
8:40	4000				-
			de:		
	Time		Freq. (kc.)		
	6:00 6:08		7000 7100		
	6:16		7200		
	6:24		7300		

The time specified in the schedules is local standard time at the transmitting station. WIXP uses Eastern Standard Time, W9XAN, Central Standard Time, and W6XK, Pacific Standard Time.

#### TRANSMITTING PROCEDURE

The time allotted to each transmission is 8 minutes, divided as follows:

2 minutes-QST QST QST de (station call letters).

3 minutes - Characteristic letter of station followed by call letters and statement of frequency. The characteristic letter of W1XP is "G"; that of W9XAN is "O"; and that of W6XKis"M."

1 minute - Statement of frequency in kilocycles and

announcement of next frequency.

2 minutes — Time allowed to change to next frequency.
W1XP: Massachusetts Institute of Technology, Round Hill Research, South Dartmouth, Mass., Henry G. Houghton in charge.

W9XAN: Elgin Observatory, Elgin National Watch

Company, Elgin, Ill., Frank D. Urie in charge. W6XK: Don Lee Broadcasting System, Los Angeles, Calif., Harold Peery in charge.

#### WWV 5000-KC. TRANSMISSION

The 5000-kc, transmissions of the Bureau of Standards station, WWV, are given every Tuesday continuously from 12:00 noon to 2:00 p.m., and from 10:00 p.m. to midnight, E.S.T. The accuracy of these transmissions is to better than 1 cycle (one in five million).

-J. J. L.

#### The New England Division Convention

ONVENTIONS may come and conventions may go, but New England Division Conventions always make a "go" of it, which is to say that this year's convention held at the Hotel

# AN INTRODUCTION TO AMATEUR RADIO

- for the would-be amateur
- for the ham who has a friend who wants to become an amateur

THE second edition of "How to Become a Radio Amateur," in 32 pages, outlines the entire field of amateur radio. It makes learning the code easy, tells how to build a simple station, with clear illustrations and easily followed building instructions. And there's concise dope on getting licenses and operating properly, too. In short, it's an introduction to the art — thorough, yet simple.

> Get introduced right now—or arrange an introduction for that would-be amateur friend of yours. Price 25c, postpaid. No stamps, please

# THE AMERICAN RADIO RELAY LEAGUE

WEST HARTFORD, CONNECTICUT, U. S. A.

## OW RANGE

- LITTELFUSES WILL PROTECT YOUR GALVANOMETERS, METERS, ETC., 1/32, 1/16, 1/6, 1/4, 3/8, 1/2, 3/4, 1, 1-1/2, 2 AMPS CAPACITY.
- MADE IN 1,000, 5,000, AND 10,000 VOLT RANGES FOR BROADCAST EQUIPMENT.
- \$100 PROTECTION GUARANTY, Get New Cat. \*5.
- ITTELFUSE LABS. 1784 Wilson Ave., Chicago

# JUST ATALOG and SERVICE MANUAL

#### INDISPENSABLE FOR EVERY RADIO DEALER and SERVICEMAN

Every Radio Dealer and Radio Service-man should have a copy of our latest combined MAJESTIC RADIO PARTS CATALOG and SERVICE MANUAL. WIII save you time and money. Every Majestic chassis fully described.

#### NEW LOW PRICES ON ALL GENUINE MAJESTIC RADIO REPLACEMENT PARTS

You will obtain best results on all repair work by using genuine Majestic parts, offered at lowest prices.

WRITE FOR YOUR COPY TODAY! Address your Local Majestic Distributor or

GRIGSBY-GRUNOW COMPANY Mirs. of Majestic Radios, Tubes and Refrigerators 5801 Dickens Avenue • CHICAGO, ILL.

#### RADIO ENGINEERING

RCA Institutes offers a combined course of high standard embracing all phases of Radio. Practical training with modern equipment at New York and Chicago schools. Also specialized courses and Home Study Courses under new "No obligation" plan. Illustrated catalog on request

RCA INSTITUTES, INC. Dept. ST-8 75 Varick St., N.Y. 1154 Merchandise Mart, Chicago Recognized Standard in Radio Instruction Since 1909

Learn at Home bе

# Good Radio Operator



It's Easy

The NEW MASTER

Code Teaching Machine

Pleasant, interesting work. An officer aboard ship, Opportunity to see the world and get paid for it. No experience necessary. We furnish a Complete Gode Course and lend you The New MASTER TELEPLEX. Course prepared by leading authorities on the subject, makes learning easy as A B C. TELEPLEX has instructed more students in code in the past ten years, than all other systems combined. . . It is the only instrument ever produced that will record your own sending in visible dots and dashes, and then repeat it to you audibly on headphones. . . Enables you to make your own records, as many as you want without extra cost. . . . Provides unlimited practice material, Used by U.S. Army and Navy, R. C. A., A. T. & T. Co. and principal schools. Get started on the code NOW! If you can already read the code we pick you up at your present speed. Easy terms. Write for folder Q-20 givingfull details.

#### TELEPLEX COMPANY

76 Cortlandt Street

New York, N. Y.

## If you want to be a High Speed, Expert Operator write CANDLER for Free Advice

#### GET YOUR SPEE! where the

If you want to copy press—send perfectly at 35 wpm or more with bug or key—copy 3 to 5 words behind—O. K. instantly — write Candler for free advice. The Candler System of High Speed Telegraphing trains your Brain, Muscles and Nerves to Co-ordinate in doing fast, accurate work. It gives you Confidence, natural Conand banishes CENTRATION Nerve Strain. Original CAND-LER METHODS have developed over 45,000 of world's fastest Morse and Radio operators including the champion.

TELEGRAPH-TOUCH-TYPEwriting — only method for operators. Shows how to use "mill" in receiving.

FREE advice. If you are a beginner and want to learn code gnner and want to learn code the scientific way, or if you want to become a real Ex-PERT, write Candler and re-ceive the benefit of his 20 years' experience in develop-ing EXPERTS. Your questions will be answered promptly will be answered promptly and personally. No obligation.

Champions got theirs

CANDLER Scientific Method, High Speed Telegraphing

3 Times World Champion Operator Candler Trained

"By applying Candler System methods I won the Radio Telegraphic Championship of the World 3 consecutive years at 50, 55 1/10 and 56½ wpm." THEODORE R. McElroy, Official Radio Champion of the World, Retired, Boston.

Join C. S. Code Guild, Regular Daily Practice Schedules on Short Waves. « Get Details

WALTER H. CANDLER World's Only Code Specialist. Instructs You Person-



Candler System Co., Dept. 5-c

6343 South Kedzie Ave.

Chicago, Illinois

Bond, Hartford, Conn., on April 28th and 29th, under the auspices of the Hartford Country Amateur Radio Association, was a huge success. L. A. Richmond, the chairman, started things going with an address of welcome making every one feel at home and then the open forum, which is becoming more and more a feature at many of the conventions, was well handled by Communications Manager Handy. During the discussions Lowery, WIAFB, RM for Connecticut; White, W1BOF, RM for Maine; Mullen, W1ASI, SCM for Eastern Mass., all gave interesting reports on conditions in their respective sections. John Stadler, VE2AP, a visitor from Canada and acting SCM for Quebec, gave a good outline of conditions in Canada which made us feel that radio is about one of the best binding links for international friendship. Bob Eubank, the very active SCM from Virginia was also a visitor and what a fellow he is for statistics.

George Grammer, Assistant Tech. Ed. and Jim Lamb, Technical Editor of QST, gave talks. Mr. F. S. Dellenbaugh, President and Chief Engineer of the Delta Mfg. Co. gave one of the best lectures of the session on "Rectifiers and Filters," and incidently, his "amplifiers" helped many of the speakers. Roy Corderman, W3ZD, President of Washington (D. C.) Radio Club who had made a careful study on "Radio Clubs" presented a symposium clearly outlining how to make a club successful. Mr. L. S. Fox, of National Carbon Co., knows his "Battery Facts and Fallacies."

The army was well represented by Lt.-Colonel Boyden and Lieut. Glodell, Jr. of the First Corps

Area. Lieut. Glodell's wife and her staff of entertainers should have received a standing vote of thanks for the surprise entertainment they furnished during the banquet and it is hoped they felt repaid by the spontaneity of the applause.

Lieut. John L. Reinartz and Lieut. Hebert repre-

sented the U.S. N. R.

Trips to Headquarters, W1MK, Pratt & Whitney Aircraft and Chance Vought plants were made and proved of interest to all. The banquet was one of the best with Director Bailey as the Toastmaster. Our worthy president, Hiram P. Maxim, gave us one of his inspirational speeches. Radio Inspector Chas. C. Kolster reported over 75 amateurs taking examination. Treasurer Hebert of the A.R.R.L. spoke on the wanderings of the fieldman. Thanks also go to "Woody" Darrow, Bob Chapman, Springfield

parts in entertaining the guests. Great credit is due to the convention committee for one of the best conventions ever held in this division. Springfield next year.

Radio Asso., W1CM and several others for their

-A.A.II.

## Temperature Resistant Filter Condensers

MATEURS in tropical or semi-tropical locations will be interested to know of a new line of filter condensers built especially for service

# TAKES NO MORE



**W**e blush to admit it . . but some suppressors cut down the m.p. gallons somethin' awful.

If your auto radio "eats gas" change to CENTRALAB change to MOTOR RADIO SUP-PRESSORS and note the difference in gas consumption. All good jobbers stock 40c at each,

> CENTRAL RADIO LABORATORIES . MILWAUKEE, WIS.

\* Centralab MOTOR RADIO SUPPRESSORS

# Are You Troubled with L. W.\*?

THEN GET YOUR COPY OF

# THE RADIO AMATEUR'S LICENSE MANUAL

(No. 9 in the A.R.R.L. series entitled The Radio Amateur's Library)

It covers every aspect of the nowadays-complex system of amateur licensing. The entire procedure, from applying for the first temporary to securing the extra-first ticket, is laid out in simple understandable guide-book form. Not only does it contain completely revised questions-and-answers from our old "Passing the Government Examinations . . ." pamphlet, but it goes further and describes the procedure of station license application, modification and renewal - a digest of the various amateur operator classes - complete text of the amateur regulations — pertinent extracts from the radio law — everything, in fact, about ham licenses. AND — there's an entire section devoted to the specialized knowledge you'll need if you're boning for the unlimited 'phone authorization.

Twenty pages, dolled up with a snappy cover, and printed in the familiar QST style, it supplies a long-felt want for your bookshelf and is now presented as a reference publication every

amateur should have, whether he be a new ham or one with whiskers.

By the A.R.R.L. Hq. Gang

Price 25c (no stamps, please) postpaid

#### THE AMERICAN RADIO RELAY LEAGUE, INC.

\*License Worries

West Hartford, Connecticut, U. S. A.

# ALUMINUM BOX SHIELDS Genuine "ALCOA" stock, silverdip finish, 5 x 9 x 6, \$1.65. 10 x 6 x 7, \$2.65. Any Size to Order, SOMETHING NEW! Your call letters, or any marking for your panel, on BLACK aluminum ribbon. Looks like engraving on bakelite. 5c. each, sample, 8c.

Foil for condenser or velocity mike ½mil., 25c, ft. 2½ MH 4 section r.f. choke, 55c. W 2GT 4 watt Neon lamp, 35c. New Master Teleplex on demonstration.

177 Greenwich St. New York City

**BLAN,** the Radio Man, Inc.

# TURN BACK

THE INSIDE FRONT COVER

# **AMATEURS**

West of Rocky Mountains

We can supply all parts for the new circuits

Send for your Catalog of Nationally Advertised Transmitting and Receiving Parts at LOWEST PRICES

Amateurs' Headquarters of the West

#### RADIO SUPPLY CO.

H. A. Demarest, President 912-914 So. Broadway Los Angeles, California (W6FBI located in Building)

PANELS—BAKELITE—RUBBER—ALUMINUM
All Sizes Cut to Order
BAKELITE TUBBING & RODS
Drilling, Engraving & Shecial Work
ALUMINUM CANS—6 x 5 x 9, \$1,70—6 x 10 x 7, \$2.75—7 x 9
x 14, \$1.45, and many other sizes. Special sizes to order.
ALUMINUM CHASSIS—Threaded brass studs for 6/32 screws.
Length from 1/2 to 6"—price 5c to 30c.
Insulating bushings
for all size shafts
from 75c to \$1.90 per
dozen

Drive Tubbing brass or bakelite
dozen

Mail orders Alled same day.

White RADIO MFG. CO., Est. 1923, 191 Greenwich St., New York



In 3 to 7 months we train you to secure government license. Course consists of Wireless Code, Radiophone, Microphone-Studio Technique, Television, Service, Police, and Aeronautical Radio. We are authorized to teach RCA Institutes, Inc., texts. Return courses for details coupon for details.

Street or Box.... City and State ..........

#### PORT ARTHUR COLLEGE PORT ARTHUR, TEXAS

#### HIGH FREQUENCY

# MYCALEX Insulation

WELL known to the professional radio engineer, Mycalex is now

WELL known to the professional radio engineer, Mycalex is now offered the amateur and experimenter by Isolantite, Inc., as the result of an arrangement made with the General Electric Company, manufacturers of G. E. Mycalex.

Mycalex incorporates the desirable electrical insulating properties of glass and mica, together with a high value of mechanical strength and toughness which neither of these two materials alone possess.

G. E. Mycalex is admirably adapted to service in the construction of insulating details for the high frequency receiver and transmitter. It is characteristically rigid, like glass or porcelain, but unlike the latter is neither as hygroscopic nor as fragile. The power factor of G. E. Mycalex is 2%, and its loss factor 1.6, whereas, the corresponding values for these same properties in organic sheet insulators are several times higher. Moreover, G. E. Mycalex will not carbonize like plastics in common use and it is, therefore, particularly recommended for transmitters where high voltage circuits are to be insulated. insulated

insulated. Available in convenient sheet form, Mycalex, in small sections, may be fabricated by the amateur in much the same manner as any sheet insulation with the simple tools ordinarily at his disposal.

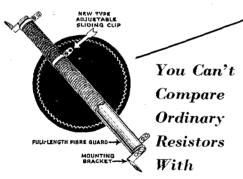
G. E. Mycalex may be obtained promptly from Isolantite, Inc., in the sizes and at the net prices given below:

A copy of this announcement has been mailed to dealers in amateur radio products in the United States, in the hope that they will keep a stock of **E. Mycalex** on hand for your convenience. If your dealer cannot supply you, order direct from this advertisement. All orders for any quantity accompanied by check or money orders will be shipped prepaid anywhere in the United States at the prices quoted above.

## ISOLANTITE, INC.

NEW YORK SALES OFFICE: 75 VARICK STREET, NEW YORK, N. Y.

Factory: Belleville, New Jersey



# RIIVA

No other resistor has these advantages:

- 1 Patented construction permits air-cooling, larger wire, greater radiation and longer
- 2 Spiral winding provides better electrical contact.
- 3 Sliding clips assure accurate adjustment.
- 4 1000 volt insulation.
- 5 Full-length fibre guard prevents injury from contact with tools or hands.

Write Dept. Q-8 for Complete New Catalog



under the severe temperature and humidity conditions experienced in equatorial regions. The new "tropical" condensers are made in various voltage ratings and capacities, and are of the oil impregnated type, hermetically sealed in metal containers. The terminals, arranged either for soldered or bolted connections externally, are brought out through ceramic insulators which not only have high insulation resistance but can be cleaned easily.

The "tropical" filter condensers are sold by Morrill and Morrill, New York City.

#### An Electronic Divertisement

(Continued from page 27)

in the iron ball, and closed the others. The valve remaining open as the ball drops, allows it to sink in the water at the rate of fifteen words a minute. As the ball sinks it pulls down on chain (19) drawing saw (20) along with it. (In case there should be any trouble in procuring the chain, let me suggest the use of the chain on the

stopper in the family bath-tub.)

As the saw descends it makes contact at (21), which is in the transmitting circuit, said circuit already in an operating condition due to the action of the hydraulic jack (9). The teeth have been removed from the saw in somewhat the same manner as an Omnigraph, thus permitting a signal to be sent on the air. I would suggest that this pre-arranged signal be that old familiar one with which we are all acquainted: R OK TNX VY FER CALL-UR SIGS QSA 4 R 6-73 CUL SK CQ CQ CQ CQ CQ (Your call inserted here). This will dispose of the station you were working in a polite, painless manner, and have you already on the air with a CQ to the good by the time you get back from the 'phone.

Dr. Quagmite is sitting here at my elbow as I write and I have asked him if he has anything more to say about his invention. He just blushed. and in his modest manner, disclaims any credit.

. . . However, he is really very anxious to know how his invention is going to go over with the radio world, and I am sure if any one cares to write to him at the university he will gladly give any assistance or advice of which he is capable.

#### World-Wide A.R.R.L. Convention

Chicago World's Fair, August 3rd, 4th, 5th

PLANS for the greatest convention in the history of amateur radio are being rushed forward to completion in Chicago these days. Already an imposing list of nationally and internationally famous speakers have been invited. including such notables as Dr. Lee De Forrest. Commander Byrd, John C. Warner, Fred Schnell, Dr. Jordan Kenrad, Lieut. J. B. Dow, Herbert Hoover, Jr., Don Wallace, Boyd Phelps, Mc-Murdo Silver, F. D. Bliley, W. E. Heising, and others. Fieldman Hebert will be the official A.R.R.L. Hq representative.

A partial list of the topics to be discussed by these speakers, who will be limited as to time and

#### It's another of those League publications you simply can't do without—

Information — ideas — suggestions. Practical tips, brainstorms that worked, money-saving dodges, time-saving thoughts. . . . A whole book full of them!

#### FOR THE RADIO AMATEUR

(No. 10 in the A.R.R.L. series entitled The Radio Amateur's Library)

FOR years hams have told us that one of the most practical and valuable features of OST is the Experimenter's Section, But - try to recall when it was you saw that swell (but, alas, only dimly remembered) suggestion for band-spreading. or a click filter, or break-in. What was needed, we were told, was a compilation of all the best ideas, brought under one cover, segregated by subjects, and indexed. And here it is - an intensely practical book, filled out with selected additional ma-

terial, with dozens of valuable and workable ideas gleaned from the practical station experience of successful amateurs. Chapters on workshop ideas, receivers, transmitters, amateur, phone QRM elimination, keying, power supply, and

An ever-present help in time of trouble, and worth its weight in crystals when you are desperate for an idea.

80 pages in attractive paper covers. Price: 50 cents (no stamps, please), postpaid anywhere

THE AMERICAN RADIO RELAY LEAGUE, INC., West Hartford, Conn., U.S.A.

#### PRECISION-CRYSTALS



FREE Plug-in, dust-proof holder with each amateur band crystal purchased. PRECISION Crystals are of the highest quality obtainable. These crystals are X quality obtainable. These crystals are X cut, one inch square, accurately ground for maximum output, thoroughly tested and fully guaranteed. Calibration accurate to within 0.1% of your specified frequency. It will pay you to buy these quality crystals. 1750 and 3500 ke. Sanda — \$4.50 ea. 7000 ke. band — \$5.50. Crystal holder (illustrated) — \$1.50. (Given free with each crystal purchased.)

1/2 degree C., accommodates two crystals, Frice — \$30.00, Temperature controlled ovens, oscillators and Precision crystals for commercial use gladly quoted on. Write for description and prices.

PRECISION PIEZO SERVICE

BATON ROUGE, LA. 427 ASIA STREE

#### Radio Operating Radio Servicing-

Prepare for the new Government Radio Operating license examinations; Radio Operator, Marine and Broadcasting. Also Radio Amateur Telegraph and Telephone. Resident courses. Write for booklet "Opportunities in Radio."



West Side YMCA Trade & Technical Schools 4 West 63rd Street, New York City

#### **NEED STABILIZING?**



WHEN the plate potential of a radio transmitter is supplied by filtered, rectified A. C., it is common practice to connect a stabilizing resistor across the output of the plate supply. This protects the filter condensers from high peak voltages, discharges the condensers when the key is open, steadies the note and tends to eliminate chirps. Vitrohm Resistors are described in the FREE booklet 507.

VITROHM STABILIZING or BLEEDER RESISTORS **SEND FOR 507 LITERATURE** 

W	ARD	LEO	NAR	D EL	ECTRIC.	CO.

41 South Street, Mount Vernon, N. Y. Please send me a free copy of booklet 507.

City and State.....

Say You Saw It in QST - It Identifies You and Helps QST

#### = Amateur Headquarters ==

"Everything for the Ham" 5-Meters is Hot—So is the

### NEW NATIONAL SRR 5-METER RECEIVER \$14.70

Compact. High sensitivity. Electron coupled detector. Low hiss level.

#### NEW NATIONAL AIR-TUNED I.F. Transformers

Small. Both Trimmers on top. Adjustable coupling. \$2.94

#### Thordarson Special

Ham Transformer

5**3.**95

800 volts each side center. 160 mils. No filament windings Weight, 11 lbs. Special.

Dunco Midget A. C. Keying Relay
110 volts A. C. Keys up to
40 words a minute.
\$3.50

Famous National SW-3, 3-Tube, Short Wave Receiver
Colls available from 9 to 2000 meters. \$14

All the Latest Amateur Equipment in Stock Write to our Amateur Dept. for prices

M. & H. SPORTING GOODS CO.

#### QST OSCILLATING CRYSTALS

"Superior by Comparison"

WHY YOU SHOULD USE SCIENTIFIC RADIO SERVICE CRYSTALS

- Since 1925, we have been specializing in producing Piezo Electric Crystals exclusively.
- Since 1925, Scientific Radio Service Crystals have stood the test and are recognized the world over for their Dependability, Output and Accuracy of Frequency.
- 3 Since 1925, owners of Broadcast and Commercial Short Wave stations have found that no chances can be taken in getting the cheaper grade of crystals and that invariably they call on Scientific Radio Service for the Best.
- 4 Since 1925, we could be depended upon to make Prompt Shipments. This coupled with a crystal Second to None considering Output and Accuracy of Frequency has earned during these years a reputation which we jealously guard. Therefore, Get the Best.

Price list sent upon request

#### SCIENTIFIC RADIO SERVICE

"The Crystal Specialists"

124 JACKSON AVENUE, UNIVERSITY PARK HYATTSVILLE, MARYLAND will be brief and to the point, includes transmitting antennas, receiving antennas, transmitting tubes, airways radio, r.f. amplifier coupling and neutralization, A.R.R.L. traffic, quartz and tourmaline crystals, photoelectric cells, power supplies, 56-mc. equipment, frequency stability, electron-coupled oscillators, recent developments in broadcast transmitters, a new type of monitor, microphones, a.f. amplification, modulation, beginner's receivers and transmitters, audio filters, cathode ray oscillographs, receiving tubes, single-signal reception and s.w. supers, Army Amateur and Naval Reserve activities.

Perhaps foremost in interest among the individual features of the convention is the Code Speed Contest, at which the World's Champion Radio Operator will be selected. It is open to all operators, both amateur and professional. A giant silver loving cup will be awarded to the champion by Rufus C. Dawes, President of the Fair, at a special ceremony in the World's Fair grounds. Theodore R. McElroy, now holder of the world code speed record will be on hand to defend the title he won during the contest in 1922 with a speed of 56.3 words per minute. The championship will be unquestionably authentic, since the convention committee has the backing of R.C.A. Institutes, the Candler System, Aeronautical University of Aviation Radio, and others. The preliminary trial is scheduled to begin at 9:00 a.m., Friday, August 4th.

The Committee is offering a prize of \$25.00 to the radio club having the greatest percentage in attendance. Delegates may order their tickets by mail in advance; in fact, they are urged to do so, in order that the committee may have information on which to base their plans. The entire convention fee is \$4.50. Send your reservations at once to Wm. E. Schweitzer, Chairman, World's Fair Radio Amateur Council, 3600 North Western Ave., Chicago — and be on hand August 3rd, 4th and 5th for the biggest event of your amateur career!

#### New Pentagrid Tubes and Coil-Switching in the Amateur-Band Superhet

(Continued from page 17)

center of the coil decreases the inductance (increases the frequency) by virtue of decreasing the mutual inductance between an increasingly greater number of turns. Conversely, moving the gap toward either end increases the inductance (lowers the frequency) of the coil. When the oscillator circuits (which determine the dial reading) are correctly aligned, the same process is then repeated with the preselector and first detector coils. These are adjusted until each peaks at the same setting of the trimmer condensers for both bands. Of course this work should be done before the set is placed in a cabinet or a panel is attached so as to facilitate the adjustment of the coils. When all circuits are aligned, the coils should be given a light coat of collodion to prevent the turns from slipping or coming loose.

Anyone building a receiver of this type will most certainly be gratified with the results and

#### Don't Start on Your Vacation Drive Without a Road Map



AND LIKEWISE

Don't Pursue the Gentle Art of Amateur Radio Without the

#### RADIO AMATEUR'S HANDBOOK

Many people have gone before you over the various routes to the enjoyment of amateur radio. Let their experiences (all in the Radio Amateur's Handbook) keep you off the bad roads and out of the blind allevs.

The Radio Amateur's Handbook is a careful sifting of the world's accumulated knowledge of Amateur Radio. You'll get lost and waste much time and money if you try to get along without it,

240 pages, 230 illustrations

Price \$1, postpaid anywhere (\$2 in stiff buckram binding)

AMERICAN RADIO RELAY LEAGUE, WEST HARTFORD, CONNECTICUT

#### CONDENSERS FOR EVERY PURPOSE



A complete line of oil and electrolytic transmitting condensers described in our new 1933 Catalog. Sent free on request. Write for your copy now.

CORNELL-DUBILIER CORP. 4377 Bronx Blvd.

New York City

#### Register NOW

Classes Start Sept. 15th for Our

ONE YEAR RESIDENCE COURSE

#### Practical Radio Engineering

Be among the first to take advantage of this thorough Residence Course. Registrations must be in immediately—classes limited in size. (If nearby see special Summer class now in session.)

#### Combination Home-Study . . . Residence Course!

A special complete course! The regular Home-Study plan PLUS a Post Graduate Residence Course at small additional cost.

Send for New • FREE CATALOG •

CAPITOL RADIO ENGINEERING INSTITUTE 14th and Park Road Dept. QS-8 Washington, D. C.





A master oscillator power amplifier transmitter for the 56 mc. band. Can also be supplied with coils for 14 mc, and 28 mc. Mounted on stained baseboard. fully wired and tested \$16.00.

Speech amplifier and modulator unit for above, using the new 53 Class B tube developing 10 watts of audio power. May be used to modulate up to 20 watts

input to any transmitter. Mounted on baseboard to match above transmitter, fully wired and tested \$17.00.

Radiophone Trans-receiver as advertised in June QST \$16.50. The unit is very small, the over-all dimensions being approximately 41/2x51/2x6 inches. An ideal portable station for 56 mc.

Custom built equipment of all kinds to QST or your own specifications

#### HARVEY RADIO LABORATORIES

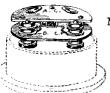
12 Boylston Street

Brookline, Massachusetts



Convert 0-1 MA to Universal Type Meter with

#### UNIVERSAL METER CONVERTER



FOR 0-1. MILLIAMMETERS

CONVERTER UNIT and DIAL

\$3.00 Postpaid

Dial Scale reads AC or DC. Volts 5, 10, 50, 100, 250, 1000. M.A. 0-1 AC; 0-1, 10, 25, 100 DC. Ohm range 0-100. Just mount Converter on terminals of your meter.

Complete Resistors and Shunts to read above ranges including 3 ohm ranges 0-1000, 0-100,000, 0-100,000, \$7.95. Specify make and model of meter when ordering.

Send for New Meter and Analyzer Bulletin

#### UNIVERSAL METER WORKS

2208 W. KINZIE ST.

CHICAGO, U.S.A.

#### FUSSY HANDBOOKS for FASTIDIOUS PEOPLE

The regular 10th Edition of the Radio Amateur's Handbook in cloth binding with gold lettering. \$2.00 postpaid anywhere.

AMERICAN RADIO RELAY LEAGUE
West Hartford, Connecticut

#### **GULF RADIO SCHOOL**

Radiotelegraphy

Radiotelephony

Radio Servicing

SECOND PORT 1007 Carondelet Street U. S. A. NEW ORLEANS, LA.

#### BLILEY CRYSTALS POWERFUL ACCURATE UNIFORM



A quality product throughout — 40, 80, 160M Xcut crystals supplied within 25Kc of specified frequency, \$4.50; 5Kc, \$5.50; 0.5Kc, \$6.50, 20M quartz crystals within 50Kc, \$12.75. Each crystal frequency within 0.05% of calibrated value. SS 465-525Kc mounted filter, \$6.50, 100Kc Std Freq. mounted bar, \$8.50, with instructions. BLILEY Molded Bakelite Holders for modern transmitters. 20-40M, \$1.50; 80-160M, \$1.50. With GR plugs spaced (¾"), \$2.25. Quartz crystals manufactured to specifications from 20Kc to 15Mc.

Blileys are used by W9USA and on display at WORLD'S FAIR RADIO AMATEUR EXHIBIT BLILEY PIEZO-ELECTRIC CO., ERIE, PA.

will find that the interference problem is alleviated by no small amount. Selectivity of the order of "3-kc." on amateur 'phone signals is not difficult to obtain, with c.w. selectivity in proportion, and sensitivities of the order of a few microvolts should be the rule rather than the exception—providing the receiver is well constructed and the specifications have been followed.

#### More on QSL

(Continued from page 34)

considerable quantity of cards accumulates for some particular ham (who hasn't sent in an envelope) the QSL Manager has sent notification of the fact by radiogram, letter or telephone, requesting an envelope. In spite of notification, a number of hams don't do anything about it. We have told all QSL Managers that in cases such as this, it is not expected that they should clutter up their files with uncalled-for cards for months at a time, and that after fair and reasonable notification such hams may expect that any cards being held for them will be disposed of, or returned to the original sender.

Third, a small but steady percentage of hams forget postage. Please cooperate on this point, OM's. This system has been set up to enable you to get cards as quickly as possible. In turn, it is expected that John Q. Amateur will cooperate by supplying his own postage. Failure to do so means more grief for the QSL Manager, who has

plenty already.

Fourth, many amateurs are neglecting to put their calls in the upper left-hand corner of the envelope as requested — or, for that matter, are not putting their calls on the envelope at all. The call must be there, gang — cards are sorted and filed by calls, and if no call is on the envelope the QSL Manager has to stop and dig through a callbook.

Fifth, quite a few hams are not supplying size No. 8 envelope. As a matter of fact, it is possible we will soon request a larger size, in order that a lot of these foreign cards with "oversize tread" can be mailed without bending. But at least nothing smaller than No. 8 should be sent.

In general, and except for occasional lapses on the part of some amateurs as enumerated above, the new system is working smoothly and speedily, and we honestly believe that we now have a QSL system which is about as close to perfection as it is possible to get it. No card is held here at League Hq. more than a week after it is received from abroad, and it is the custom of practically all the QSL Managers to send out envelopes to amateurs at regular intervals even if the weight limit has not been reached.

The U. S. QSL Managers unite in asking that we express their thanks to the many amateurs who have written them brief notes of appreciation for the service and who, in many cases, have volunteered their own services if they could be of assistance. FB gang! It helps!

-- A. L. B.

#### HAM-ADS

(1) Advertising shall pertain to radio and shall be of nature of interest to radio amateurs or experimenters in their pursuit of the art.

mature of interest to radio amateurs or experimenters in their pursuit of the art,

(2) No display of any character will be accepted, nor can any special typographical arrangement, such as all or part capital letters be used which would tend to make one advertisement stand out from the others.

(3) The Ham-Ad rate is 15c per word, except as noted in paragraph (6) below.

(4) Remittance in full must accompany copy. No cash or contract discount or agency commission will be allowed.

(5) Closing date for Ham-Ads is the 25th of the second month preceding publication date.

(6) A special rate of 7c per word will apply to advertising which, in our judgment, is obviously non-commercial in nature and is placed and signed by a member of the American Radio Relay League. Thus, advertising of bona fide surplus equipment owned, used and for sale by as individual or apparatus offered for exchange or advertising inquiring for special equipment, if by a member of the American Radio Relay League takes the 7c rate. An attempt to deal in apparatus in quantity for profit, even if by an individual, is commercial and takes the 15c rate. Provisions of paragraph (1), (2), (4) and (5) apply to all advertising in this column regardless of which rate may apply.

Having made no investigation of the advertisers in the classified columns, the publishers of QST are unable to youch for their integrity or for the grade or character of the products advertised.

OVER six pounds radio data, circuits, bulletins,  $50\phi$  postpaid. Beyond Rockies 75 $\phi$ . Kladag, Kent, Ohio.

QUARTZ - Direct importers from Brazil of best quality pure quartz suitable for making piezoelectric crystals, Diamond Drill Carbon Co., 719 World Building, New York.

MICROPHONE and meter repairs. Low prices. Quick service. Sound Engineering Corp., 416 N. Leavitt St., Chicago, Ill. QSL cards, two color, cartoons, message blanks, stationery, snappy service. Write for free samples to-day. W1BEF, 16 Stockbridge Ave., Lowell, Mass.

CODE machines, tapes and complete instructions for beginners or advanced students—both codes—for sale or rent reasonable. Rental may apply on purchase price. Extra tapes for all machines. Instructograph, 912 Lakeside Place, Chicago.

• REBUILT microphones — good as new — many makes and types, at bargain prices. Write to-day for list, Also catalog of new microphones. Expert microphone repairs. Shure Brothers Co., 337 W. Madison St., Chicago.

CRYSTALS: \$1.35 Hipower oscillators, close to your specified frequency 3500-1700 kc, bands. Round \$1.60 exact calibration. 7000 kc, band \$4.25. 1" blanks 65c, Finished blanks 95c, Dust-proof plug-in holder and mounting, \$1. Set tested mounted I. F. crystals, 525 kc., 465 kc, etc., \$5.25. Grinding compound coarse, medium, fine 65c, each 25c. Prompt delivery. Hipower Crystal Co., 3607 N. Luna Ave., Chicago, Ill. TRANSFORMERS, reactors made to order. Accurate, dependable, Special summer prices — buy now. Baker Engineering Laboratories, Ft. Wayne, Indiana.

VOLOVOX Dynamic Microphones. Broadcast quality. With coupling transformer, \$9.75 postpaid in U.S.—Baker Engineering Laboratories, Ft. Wayne, Indiana.

QSL! SWL! "Buy Amateur"! Free samples. W8DED, Holland, Mich.

CALLBOOKS — Summer number of Radio Amateur Call Book has many new DX calls, 7 pages more W calls than last book, new NAA time skeds. Yours for \$1.00, or the next four issues for \$3.25. W9FO-610 S. Dearborn, Chicago.

QUALITY apparatus cannot be constructed cheaply. We announce complete line high grade apparatus guaranteed two years built in our own shops with years communication experience. Crystal oscillator 10 watts output complete with crystal contents of the content of the crystal of the cryst tubes power supply matched autenna \$40.00. with crystal oven \$56.00. Write for details complete line. Radio Division, Newportland and Eustis Tel. Tel. Co., New Portland, Maine. QSL, complete bound set (Dec. 1915 through Dec. 1932) except volume 1, unbound, lacking first issue. Also unbound Radio (published San Francisco) 1920–1930, lacking four issues. QST \$58; Radio \$20, plus transportation. Harold Reavis, 1180 S. Fair Oaks, Pasadena, Calif.

M-G set. Dayfan, motor 110 v d.c., 60 cycles, 1/6 hp., 1725 rpm. Output 500 v d.c. lamp and 7.5 v d.c., 1.75 amps. Excellent condition, \$25. Edison 2 volt cells, \$2. each. M & H, 512 Market St., Phila.

QSLs, 75¢ a 100, two colors. W9DGH, 1816 5th Ave., N., Minneapolis, Minn.

WANTED REL combined transmitter and receiver, catalog No. 135. BM/CWT, London, W.C.1, England. QSLs, Samples for stamp. "Gil" Cartoon Service, West

Hartford.

QUALITY ham equipment cheap. W9JUY, Bismarck, N. Dak.

W4QO selling out. 852 xtal transmitter and power supply. Parts all standard parts. Bargain, \$75. Write for list. 1223 Ashboro St., Greensboro, N. C.

346 illustrations, 164 pages, Short Wave Manual by Don C. Wallace. Send W6AM \$1 for author's autographed copy postpaid.

SELL — 4 new 866's, \$1.95; 3 RCA fifty-watt sockets, 85¢; transformer for 203A, \$3.50; other parts; stamp for lists. Howard (9DWA), 5526 Lake St., Chicago. (Phone Austin

SELL, trade 30H, 300M Acme choke, 2200V, 1KW transformer, 10 mfd., 6000v condenser. W9ERU.

WANT QSL printing press. W9KGG, Cairo, Mo.

CRYSTALS, x or y cut, guaranteed, 1750 to 4000 kc, 1" square, within five kc., \$2.50. % to 1", within ten kc. \$2. Wm. Threm, W8FN, 4021 Davis Ave., Cheviot, Ohio.

QSLs — SWLs — wall cards, etc. Satisfaction guaranteed. W3BHG.

TYPE 269 Weston 10 amp. external thermocouple 2 mills movement \$4.75. Dubilier .004 mfd. 12500 volts condenser, new \$4.75. Navy key, net \$1.25. Trade, sell. Want high power equipment. S. Bartelson, 1005 Sanders, Indianapolis.

equipment. S. Bartelson, 1005 Sanders, Indianapolis. HEY hams! Radio Bill has a complete stock of everything you want. Lowest prices. 15 Watt 210s, large plate, heavy filament, crown bulb — \$1.40; Heavy Duty Isolantite top 866s, finest obtainable — \$1.85; Monitors, accurately calibrated, 20, 40, 80, and 160. Neat metal cabinet, hinged lid, all four coils, tube, batteries and chart, complete — \$9.50; Heavy Duty Power Chokes-20 Henry, 250 milliamps, 8 lbs — \$2.85; 20 Henry, 150 milliamps — \$1.20; Transmitting bleeders and grid leaks, 100 Watt (9"x1") ct. 50,000 Ohm — \$1.75, 100,000 — \$1.40, with 6 sliding taps, 50,000 — \$1.75, 100,000 — \$1.85; X cut crystals, perfect oscillators, guaranteed accuracy 1/10%, 80 or 160 — \$2.85; Keying Relays, works on single dry cell, (make two, break one) — 65¢; De Forest 410s — \$1.19, 481 — \$1.15, 450 — \$1.19; Acmesolid enamelled copper antenna wire, per 100 feet — No. 14—30¢, No. 12 — 43¢, No. 10 — 78¢; Extra Special!! DeForest 46s — 59¢, Shoot your orders in to — Bill Green, 698 West End Ave., NYC. End Ave., NYC.

VIBROPLEXES, \$12. Rebuilts, \$6. up. Guaranteed. Shipped anywhere. Lydeard, 28 Circuit, Roxbury, Mass.

CLASS B transformers—for 46's, \$4.95 pair. Universal transformers for 2 or 446's, 210's, etc., \$7.75 pair. Write for details. W8UD, Douglas, Mich.

TRANSMITTING and receiving equipment manufactured to order. Holmes C. Miller, Radio Engineer, Box 105, Palo

Alto, California.

203As brand new, Westinghouse or G. E. \$10. Counterbalanced Cardwell 166Bs, \$20. Heavy duty 866s, \$2.50. 872s, \$7.50. New RCA UX250s, \$1.75. Weston type 301 milliammeters (some new, all new condition, most all ranges) \$3.75. 204As, \$20. 212Ds, \$16. Instructographs, etc. E. Ewing, 1057 Pratt Blvd., Chicago.

TWO color QSLs, 50 cents up. W9GOF, Mishawaka, Ind.

HAM receivers of superior grade at popular prices: Alcoa aluminum cans, 5x6x9, \$1.45; monitors, \$9.45 complete. Bargain sheet free upon request. Edbern Radio Co., 2156 Cruger Ave., New York City.

TRADE new SW58 with tubes and National pack complete coils etc., for high grade camera. Send complete description of camera. Also have 2200V 1 kw d.c. pack with 8ML arc. W9ADS.

QSLs unbentable! 200 two colors, \$1. W6FZQ, 2242 W. Jackson, Phoenix, Arizona.

COMET Pro, late '32, \$75. Two 211s, \$5. each. All ok. W8BWW.

SWAP Audels new electric library, 11 volumes, for transmitting equipment. Need power transformer for 03-" operation. W8IZC, 47 W. Union St., Nanticoke, Penna.

TRADE Westinghouse thermometer hoods for ham xtals, parts for Vibroplex. K7ABQ.

LOOK like \$1,000,000. Relay racks, transmitters non-stretching hard drawn aerial wire. See April display, March hamad. Rectifier Eng. Service.

QSLs, 50¢ per 100. Samples. 2143 Indiana Ave., Columbus, Ohio.

IN stock: FB7s \$26.46, FBXs \$38.22, coils \$5.88 air dielectric condensers \$4.70 additional; SW3s \$14.40, coils \$2.79; Comet Pros \$79.38, Trade your National, Pro on the latest model. Guaranteed 866s \$1.95. Teleplexes, Omnigraphs rented, 75¢ week, \$10 deposit. Any apparatus. Write Henry's Radio Shop, Butler, Mo.

SELL, trade: SW3a, SW5a, Comet Pros. MGs, dynamotors, rotary converters, tubes, meters, transformers, anything. W9ARA, Butler, Mo.

SELL: QST's 1919-1933 complete; Radio News, Electrical Experimenter, Radio (Pacilic), 1919-1923; singly or collectively; make offer. DeForest 250 watter \$10. Vibroplex \$6. Schumacker, 1917-54th St., Brooklyn, N. Y.

GUARANTEED crystals, \$1.35. Regrinding, trading, W4VK, Ripley, Tenn.

A.C. receiver, complete, \$15. Condenser mike, \$5. xtal xmitter, \$15. W4AIS.

QSLs, two colors, 100, 75¢, 300, \$1.50. Samples. W8BPT, 1203 Stockbridge, Kalamazoo, Mich.

WANTED: Good 204A; National 3000 volt transmitting condenser; 500 mill modulation reactor; 500 mill filter choke; two 10,000 volt .002 transmitting by-pass condensers. Dr. D. B. Fordyce, Oswego, Kans.

QSLs. Samples free. W9IHM Press, Escanaba, Mich.

HAM apparatus bought, sold. Ennis, Route 1, Johnstown, N. Y. WSGPA.

SUPREME diognometer 400B, good condition. Best cash offer. Walter W. Burwell, Simonton, Texas, W5CZM.

QSLs 50¢ up. Samples, W6HD, 719 Shepard, San Pedro, Calif.

QSLs, 904. Also radiogram cards, calling cards, stationery. Samples. W9DGS, Jamestown, N. D.

WANTED: low or medium powered phone — ew transmitter, 20-40-80 meter bands. N. Janco, 2476 Grand Ave., New York City.

TRANSFORMERS—quotations given. Frank Greben, W9CES, Accurate Radio Service, 2920 W. Cermak Rd., Chicago, Ill. Phone Crawford 2050.

BARGAINS — a.c. s.w. receiver, tubes and power unit, \$14; monitor, \$3: Bunnell side-swiper, \$3. 50 watt t.g.t.p. xmitter, DeForest, Weston, National, Acme Delta parts, panel rack mount, tubes, meters, etc. included \$65, Complete station as listed \$75. cash. Perfect workmanship. Everything guaranteed. W3KA, 429 Cuyler, Trenton, N. J.

SELL complete M.O.P.A. xmtr, REL model 215 with 210 last stage, Esco 500V motorgenerator, filter, tubes. New condition. First \$50. takes it. William Harry, Bloomfield Hills, Mich.

GENERAL Electric Dynamotors 24/1500 volts .233 amperes, \$37.50, 24/750 200 mills \$25, (on 12 volts output 375) Westinghouse 27½/350 80 mills \$10. Mounted twins \$15. 500 watt 500 cycle 110-220 volts with exciters \$7.50. Henry Kienzle, 501 E, 84 St., New York.

QSLs. Get our prices and samples before ordering. Maleco, 1512 Eastern Parkway, Brooklyn, N. Y.

SWAP — Midwest Division Convention Tickets for \$3. per, September 2 and 3. Write Headquarters Melbourne Hotel, St. Louis, Mo.

GUNS wanted. Trade transmitting equipment for Winchester 52 or Springfield M1 or Telescope sight or what have you. Lowell Ecker, Sedan, Kans.

CLASS B all-band xtal fone and CW rig complete, \$75. Good spt. or portable rig. Very compact. W9DKF, Peoria, Ill.

QUALITY QSLs. T. Vachovetz, Elmsford, N. Y.

QSLs, SWLs, W6DOU, Hayward, Calif.

CRYSTALS: Smith-Precision power. Closest frequency, \$2.01, exact \$2.51. Single-signal \$2.51. Postpaid, airmail. Accuracy .05%. Money-back guarantee. Over 2000 sold. W6BCX, Santa Maria.

CRYSTALS, \$2.01. W6BCX.

CRYSTALS: Guaranteed excellent oscillators, your approximate frequency, 160 or 80 meters, \$1.35 postpaid. "Crystal Maker's" blanks 1" 65¢, dozen \$6. ¾" 50¢, dozen \$4.80. Irregular shapes 25¢. Standard dust-proof plug-in holders 75¢. Fisher Lab., 1200 E. Nevada, El Paso, Texas.

OMNIGRAPHS, Teleplexes, Vibroplexes, receivers, meters, bought, sold, traded. Ryan Radio Co., Hannibal, Mo.

#### EASTERN RADIO INSTITUTE, INC.

Founded 1913

Offers courses in Marine Operating, Broadcasting, Aviation Radio, Servicing, Advance Service, Television and Public Address.

899 BOYLSTON STREET

BOSTON, MASS,

#### A GREAT PERFORMER!

at a new Low Price

#### SHURE CONDENSER MICROPHONE

Another triumph by Shure Engineers

50

less usual discounts.. Stand and tubes extra

Very High Sensitivity! True Reproduction! . . for Broadcasting and P.A. Installations. Formerly found only in much higher priced makes! Excellent frequency response from 40 to 10,000 cycles. Satisfaction Guaranteed or your money back!

Complete with 2 stage Amplifier and Gable ORDER IT TODAY!

FREE! Write for latest Issue of Shure Technical Bulletin on Microphones.



of the foot has

#### SHURE BROTHERS COMPANY

Manufacturers "Engineers S.N SHURE, Pres

337 WEST MADISON ST. CHICAGO, ILLINOIS

#### **WHERE**

ARE YOUR FIRST SEVEN ISSUES OF THE 1933 SERIES OF

**QST** 

?

If they are in a QST binder you need read no farther. If not, dollars to doughnuts you won't be able to find them all at the end of the year.

If you want to have and to hold QST use

#### **QST BINDERS**

\$1.50 EACH

POSTPAID

The American Radio Relay League West Hartford, Conn.

#### Your Nearest Dealer Is Your Best Friend

Your nearest dealer is entitled to your patronage. You can trust him. He is equipped with a knowledge and understanding of amateur radio. He is your logical and safe source of advice and counsel on what equipment you should buy. His stock is complete. He can supply your needs without delay. His prices are fair and consistent with the high quality of the goods he carries. He is responsible to you and interested in you.

Patronize the dealer nearest you—You can have confidence in him

ranomize me dedier nedresi you-	- Tou can have confidence in him
CHICAGO, ILLINOIS  Chicago Radio Apparatus Company 415 South Dearborn Street Dependable Radio Equipment Established 1921	PHILADELPHIA, PENNSYLVANIA  Eugene G. Wile  10 S. Tenth Street  Complete Stock of Quality Merchandise
CHICAGO, ILLINOIS  Mid-West Radio Mart  520 S. State Street  All standard lines carried in stock	Cameradio Company
CLEVELAND, OHIO  Northern Ohio Laboratories  2073 West 85 Street  W8BAH serving Cleveland and greater Cleveland Hams	603 Grant Street Tri-State "Ham" Headquarters Standard Apparatus Standard Discounts
CLEVELAND, OHIO Radio Servicemen's Supply Co. 206 Prospect Street Wholesale Distributors catering to Amateurs, Dealers, Servicemen	PROVIDENCE, RHODE ISLAND W. H. Edwards & Company 32 Broadway, Room 23 A full line of reliable Amateur Equipment & Supplies
Vreeland Radio Corporation 1639 Tremont Street Amateur Radio Headquarters in the Rocky Mountain Region	ST. LOUIS, MISSOURI  Walter Ashe Radio Company  1100 Pine Street  W9FIS in charge of the oldest and largest parts store in St. Louis
DETROIT, MICHIGAN  Radio Specialties Company  171 E. Jefferson Avenue  Ham Supplies — National & Hammarlund Sets and Parts	ST. PAUL, MINNESOTA  Lew Bonn Company
HARTFORD, CONNECTICUT Radio Inspection Service Company 227 Asylum Street Complete line of guaranteed parts	2484 University Avenue Rex L. Munger, W9LIP, Sales Engineer Radio Wholesaler Complete Stock
KANSAS CITY, MISSOURI  Burstein-Applebee Company  1012–14 McGee Street  "Specialists" in supplies for the Amateur and Serviceman	SAN FRANCISCO, CALIFORNIA Offenbach Electric Company, Ltd. 1452 Market Street "The House of a Million Radio Parts"
KANSAS CITY, MISSOURI  Radio Laboratories  1515 Grand Avenue  Amateur Headquarters — Complete Stock — Quality Parts	SCRANTON, PENNSYLVANIA Radio Service & Supply Company 608 Linden Street The only "Ham" Supply Store in N. E. Pennsylvania
MILWAUKEE, WISCONSIN Radio Parts Company, Inc. 332 West State Street Complete stock Nationally Known products	SPRINGFIELD, MASSACHUSETTS  T. F. Cushing  345 Worthington Street  An amateur, endeavoring to sell good parts
NEWARK, NEW JERSEY Kaltman & Romander 62 Court Street Drop in for an over-counter QSO	Roy C. Stage, W8IGF Complete stock of standard Ham & BCL parts Standard Discounts. Free technical service by W8AOW
NEW ORLEANS, LOUISIANA Rose for Radio	Vaeth Electric Company

129 Camp Street

Complete stock quality radio parts

701 Varick Street

Wholesale Distributors of Radio Parts and Supplies

# You Are Protected When You Buy From QST Advertisers

¶ "Advertising for *QST* is accepted only from firms who, in the publisher's opinion, are of established integrity and whose products secure the approval of the technical staff of the American Radio Relay League."

Quoted from OST's advertising rate card.

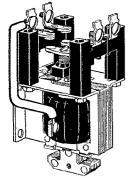
Every conceivable need of a radio amateur can be supplied by the advertisers in QST. And you will know the product has the approval of the League's technical staff.

See Editorial April issue of QST

### For Your Convenience QST'S INDEX OF ADVERTISERS IN THIS ISSUE

Allen-Bradley Company       79         A.R.R.L. Application Blank       64         A.R.R.L. Booklets       67, 69, 71         A.R.R.L. Handbook       63         A.R.R.L. Special Offer       Cov. II         A.R.R.L. Supplies       63
Blan, The Radio Man, Inc.       69         Bliley Piezo-Electric Co.       74         Burgess Battery Company.       Con. IV
Candler System Company         68           Capitol Radio Engineering Institute         73           Cardwell Mfg. Company, Allen D.         4           Central Radio Laboratories         68           Collins Radio Company         80           Cornell-Dubilier Corp.         73
Eastern Radio Institute         76           Electrad, Inc.         70
Grigsby-Grunow Company         67           Gross Radio Company         65           Gulf Radio School         74
Hammarlund Mfg. Company 1 Haryey Radio Labs. 73
Isolantite, Inc
Kaltman & Romander
Leeds         61           Lifetime Corp.         73           Littelfuse Laboratories         67
M & H Sporting Goods Co
National Company
Port Arthur College
<i>QST</i> Binder
Radio Supply Company 69 RCA Institutes, Inc. 67
Scientific Radio Service
Teleplex Company
United Radio Mfg. Company
Ward Leonard Elec. Co.       71         Westinghouse Electric Mfg. Co.       2         Weston Electrical Instrument Corp.       60         West Side Y.M.C.A.       71

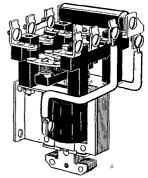
### A.C. RELAYS



### Allen-Bradley

These A. C. solenoid relays are ideal for remote control of transmitters, for control of crystal ovens, and for any general remote control application except for keving. THESE RELAYS WILL NOT OPERATE IN KEYING SERVICE. Silver-to-silver double break contacts are used throughout.

The maximum contact rating is 10 amperes at 220 volts. The relay coils are wound for 115 volts 60 cycle alternating current. Relays for other voltages can be supplied on special order. Use coupon below when ordering.




							_				
Type No.	Poles	Nor- mally	Circuit Diagram	Pri Open	ice In Cab.	Type No.	Poles	Nor- mally	Circuit Diagram	Pri Open	ice In Cab.
A107	1	Open	LOAD	\$3.00	\$4.00	A177	1	Closed	LOAD	\$5.00	\$6.00
A117	1	Closed	LOAD	3.00	4.00	A207	2,	Open	JINE JOAD	3.50	4.50
A127	1	Open and Closed	ADAM OFFEN	3.50	4.50	A217	2	Closed	LOAD	3.50	4.50
A137	1	Open	LOAD	3.50	4.50	A227	2	Open and Closed	NORM COSES	4.50	5.50
A147	1	Closed	LOAD	3.50	4.50	A237	2	Ореп	LINE CONTRACTOR OF THE PROPERTY OF THE PROPERT	4.00	5.00
A157	1	Open and Closed	HOME DAY CLOSED	4.00	5.00	A247	2	Closed	LOAD LOAD	4.00	5.00
A167	1	Open	LOAD	5.00	6.00	Radiostat—A stepless graphite compression rheostat for primary of 550 watt filament or plate supply transformer. Range 4 to 150 ohms.  Price \$6.50					

#### 

## There Are Many Good Reasons Why YOU Should Use a Collins Transmitter


#### **EXCLUSIVE COLLINS FEATURES**

- 1 Fixed Buffer Neutralization
- 2 New Treatment of Metal Parts For Tropical Service
- 3 Positive Parasitic Suppression
- 4 Ouick Frequency Change
- 5 Extremely Low Loss Isolantite Power Inductances
- 6-Full Unit Type Relay Rack Construction



Type 300B Transmitter
Two 203A's final, modulated by two 203A's Class B

- In the first place Collins outfits deliver far more actual power output than other transmitters using the same tubes.
- Secondly, the character of the signal, both telegraph and telephone, is instantly recognized by its superior quality.
- Further, the excellence of the design and appearance of *your* Collins transmitter will be a tribute to your taste and technical discrimination. Men who have had years of experience in the technical end of radio are installing Collins.
- And finally, the cost is surprisingly low. Collins transmitters are built under limited production methods, and outfits built singly from composite parts cannot hope to compete either in cost or in uniform quality.
- The soundness of these reasons is attested by the performance of hundreds of Collins Transmitters throughout the world.




Type 32B Transmitter
Two 46's final, modulated by two 46's Class B

The 32B is on display at A Century of Progress in Chicago Write for latest copy of "Collins Signal." Contains full details. No charge.

#### COLLINS RADIO COMPANY

Cedar Rapids, Iowa



SINGLE SIGNAL

C. W. Selectivity measured in cycles rather than kilocycles and phone selectivity instantly adjustable to operation conditions, built into a receiver remarkable for sensitivity, stability and compactness. The Single-Signal FBX. National Company, Inc., Malden, Mass.



