
june, 1935 25 cents

fn this Issue—

Yew Light on Ultra-High


Frequency

Chranganissiom



150C

ELUXE PERFORMANCI



For full details, write to: Collins Radio Company

CEDAR RAPIDS New York Office

Hum . 60 db down




IOWA, U.S.A. 11 West 42nd St.



FORWARD AGAIN!

THE name United simply relabels a perpetuated institution — an indomitable engineering group which insists on continuing its independent trail-blazing. United Transmitting Tubes represent, under a new banner, the continuity of a projected program of betterment in which our engineers have played a leading role for many years.

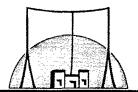
Up-to-the-minute laboratory equipment and manufacturing facilities are in use at the new *United Electronics* plant and *United Tubes* embody new elements of refinement.





The Graphite Anode used in every United tube was first put into successful practice by the men who are now in our organization. The Floating Anode is another feature which distinguishes United Tubes. These are only two structural refinements over many invisible but correspondingly valuable improvements which enhance the characteristics of these tubes. Our interest is engaged solely in high quality tube requirements.

United Tubes are already in the hands of leading distributors in various parts of the country. Consult them for further details or write to us direct.



UNITED ELECTRONICS
COMPANY
42 Spring Street --- Newark, N.J.


Marine 140-B

WITH BUILT-IN

CATHODE RAY OSCILLOSCOPE

"An Exclusive 'MARINE' Feature"

HERE is a transmitter designed for the Amateur, that is of such excellent design, workmanship, quality and appearance that it has been chosen by discriminating Short Wave Broadcast stations, governmental, airway and commercial communication agencies.



Jechnical Data

POWER OUTPUT -- Conservative rating, 100 watts.

FREQUENCY RANGE - Standard - 15,000 Kc. to 1500 Kc.

CATHODE RAY OSCILLOSCOPE — At a glance, over or under modulation or distortion can be detected. Used as a percentage of modulation indicator, it is possible to maintain 100% modulation. Either trapezoidial or envelope figures can be had.

PERMANENT NEUTRALIZATION — Neutralization which remains permanent regardless of the antenna or frequency used.

HIGH FIDELITY AUDIO CHANNEL — The speech amplifier has a frequency response of 30 to 10,000 cycles, + or - 1½ D.B., with a gain of 125 D.B. which makes it ideally suited for use with a Crystal microphone.

BIAS SUPPLIES - Absolutely no batteries of any kind required.

ANTENNA IMPEDANCE MATCHING NETWORK—Capable of efficiently matching and transferring energy from the final stage to the antenna.

AUTO TRANSFORMER — Tapped in 5 volt steps from 90 to 130 volts so that the transmitter can be used with full efficiency on any line voltage.

CABINET—The MARINE 140-B transmitter is housed in a steel broadcast station type cabinet rack with detachable hinged rear door and is finished in a baked wrinkled enamel. The Bakelite panel finish is optional. Gloss (Illustrated), satin or wrinkled may be had.

GUARANTEE

ONE YEAR UNCONDITIONAL GUARANTEE

DESCRIPTIVE LITERATURE—Send stamp for descriptive folder with detailed information and photographs. You will be astounded at what we are offering at such an extremely moderate price.

MARINE RADIO

(Formerly L. I. MARINE & ELECTRIC CO.)

124-11 101st Ave. Richmond Hill, New York Telephone: CLeveland 3-2400 Cable Address: "Elecmarine"

See our display at the A.R.R.L. HUDSON DIVISION CONVENTION—Hotel New Yorker, June 1

Published monthly, as its official organ, by the American Radio Relay League, Inc., at West Hartford, Conn., U. S. A.; Official Organ of the International Amateur Radio Union

devoted entirely to

A Complete 20-Watt Phone Operating on 110-Volt D.C. Mains

Stratosphere Balloon Radio Tests

A New Type Crystal Microphone

Schedules for WWV

QST's Index of Advertisers

Hamads

Standard Frequency Transmissions .

Hudson Division Convention

AMATEUR RADIO

P. L. Spencer, W1GBE and R. M. Purinton, W2ICU

8

8

9

96

98

98

99

102



										Ros	8 A	L. <i>H</i>	ull
Why Does Automatic Bias Bias?									. 1	W	В.	Girk	in
Coming Examinations for Amateur	Оре	ruto	r Lie	ense	э.								
Technical Topics									. '				
Third Annual A.R.R.L. Field Day C	ont	test							,				
A New Hot Cathode Gaseous Dische													
	_		-	j					d J	am	es	LeV.	an
Hamdom													
A New 100-Watt Type Zero Bias Tr	ans	mit	ing	Tub	e								
A Portable Receiver That Delivers t	he	Goo	ds.	_	Flo	nd.	\vec{L} . 1	Tan	der	poei	. 1	V 1 V	V R
Trunk Line "C"													
Michigan State Convention													
A.R.R.L. Copying Bee													
What the League is Doing													
Experimenters' Section				•	•	-		•			·	-	

PHONE MONITOR — TIME D	ELA	Y F	A JUE	Y U		G A	45	Τī	TBE		T	PE	59
PHONE MONITOR — TIME D TUBE AS AN INVERTED AMPLE													
Tube as an Inverted Ampli	IFIE	R	· Us:	NG .	L V	LTI	v Ét	ER.	AS.	AN (Ов	MET	ER
Tube as an Inverted Ampli Raising a Sectionalize	IFIE ZED	R M	· Us:	ng . I:	NEX	OLT! PEN	vēt SIV:	er. E	AS .	an (Ов —	MET Fie	EB
Tube as an Inverted Ampli — Raising a Sectionaliz Strength Meter	IFIE ZED	M	Us:	ng . I:	NEX	PEN	MĒT SIV	er. E	AS Fu	an (Bes	Он —	MET FIE	ER LD
Tube as an Inverted Ampl. — Raising a Sectionaliz Strength Meter Amateur Radio Stations	IFIE ZED	M	AST	ng .	NEX	PEN	MĒT SIV	er g	AS Fu	an (Bes	Он — •	MET Fie	EB LD
Tube as an Inverted Ampli- — Raising a Sectionaliz Strength Meter . Amateur Radio Stations Operating Notes	IFIE ZED •	M	· Us:	NG .	NEX	PEN	SIV:	er g	AS .	AN BES	Ов — • •	FIE	LD
Tube as an Inverted Ampli — Raising a Sectionaliz Strength Meter . Amateur Radio Stations . Operating Notes I.A.R.U. News	IFIE ZED	M	AST	ING A	NEX	PEN	SIV:	er.	Fu	an (OH 	MET Fie	LD
Tube as an Inverted Ampli- — Raising a Sectionaliz Strength Meter . Amateur Radio Stations . Operating Notes I.A.R.U. News . VK Contest Results	IFIE	M	AST	NG A	NEX	PEN	SIV:	er.	AS .	an (OB 	Fig.	LD
Tube as an Inverted Ampl. — Raising a Sectionaliz Strength Meter. Amateur Radio Stations Operating Notes I.A.R.U. News VK Contest Results Correspondence Department.	IFIE	M	AST	NG A	NEX	PEN	SIV:	er.	Fu:	an (Ов	Fie	LD
Tube as an Inverted Ampli- — Raising a Sectionaliz Strength Meter . Amateur Radio Stations . Operating Notes . I.A.R.U. News . VK Contest Results . Correspondence Department . Silent Keys .	IFIE	M	Us:	ING A	NEX	PEN	SIV	er.	Fu:	AN SES	Он - - - - - - - - - - -	MET Fie	PER
Tube as an Inverted Ampli- — Raising a Sectionaliz Strength Meter . Amateur Radio Stations . Operating Notes . I.A.R.U. News . VK Contest Results Correspondence Department . Silent Keys . A.R.R.L. QSL Bureaus .	IFIE	M	AST	ing a	NEX	PEN	SIV	ER	Fu	AN SES	OH	Fie	ER
Tube as an Inverted Ampli- — Raising a Sectionaliz Strength Meter . Amateur Radio Stations . Operating Notes . I.A.R.U. News . VK Contest Results . Correspondence Department . Silent Keys .	IFIE	M	AST	ing i	NEX	PEN	SIV	er.	Fu:	AN BES	OH	Fig	LO



JUNE 1935

VOLUME XIX NUMBER 6 Kenneth B. Warner (Secretary, A.R.R.L.), Editor-in-Chief and Business Manager; Ross A. Hull, Associate Editor; James J. Lamb, Technical Editor; George Grammer, Assistant Technical Editor; Clark C. Rodimon, Managing Editor; David H. Houghton, Circulation Manager; F. Cheyney Beekley, Advertising Manager; Ursula M. Chamberlain, Assistant Advertising Manager.

Editorial and Advertising Offices 38 La Salle Road, West Hartford, Conn.

Subscription rate in United States and Possessions and Canada, \$2.50 per year, postpaid; all other countries, \$3.00 per year, postpaid, Single copies, 25 cents. Foreign remittances should be by international postal or express money order or bank draft negotiable in the U. S. and for an equivalent amount in U. S. funds.

Entered as second-class matter May 29, 1919, at the post office at Hartford, Connecticut, under the Act of March 3, 1879. Acceptance for mailing at special rate of postage provided for in section 1103, Act of October 3, 1917, authorized September 9, 1922. Additional entry at Concord, N. H., authorized February 21, 1929, under the Act of February 28, 1925.

Additional second-class entries to cover sectional editions authorized March 20, 1935

Copyright 1935 by the American Radio Relay League, Inc.
Title registered at United States Patent Office.

HAMMARLUND CONDENSERS

Are Made in 18 TYPES

for Every Radio Purpose

HATEVER your condenser need may be — for transmitting, receiving, trimming, balancing, padding, antenna tuning, etc., — Hammarlund makes it in the required capacity rating.

Eighteen different types for every radio purpose — priced at 30 cents to \$18.00 list.


And as to QUALITY — practically every amateur and professional operator, and every radio manufacturer throughout the world, since 1910, has respected Hammarlund prestige.

But talk is not proof. Put Hammarlund Condensers to the severest tests and let experience demonstrate how greatly they improve the performance of any circuit.



Canadian Office: 41 West Avenue North Hamilton, Ontario





Mail Coupon for Details

HAMMARLUND MANUFACTURING CC	
Check here for details of Condensers.	eck here and
Name	
Address	
	Q-6

Section Communications Managers of the A.R.R.L. Communications Department

All appointments in the League's field organization are made by the proper S.C.M., elected by members in each Section listed. Mail your S.C.M. (on the 16th of each month) a postal covering your radio activities for the previous 30 days. Tell him your DX, plans for experimenting, results in 'phone and traffic. He is interested, whether you are an A.R.R.L. member or get your OST at the newstands; he wants a report from every active ham. If interested and qualified for O.R.S., O.P.S. or other appointments he can tell you about them, too.

Wastern Dennavivania	w3GS	ATLANTIC DIVISION Jack Wagenseller	26 Meadowbrook Ave.	Lianarah IInnar
Eastern Pennsylvania Maryland-Delaware-District of Columbia Southern New Jersey*	W3BAK W3ZX W8DSP	Edgar L. Hudson Carroll D. Kentner	1107 Park Ave.	Llanerch, Upper Darby Laurel, Delaware Collingswood
Southern New Jersey* Western New York Western Pennsylvania	W8DSP W8CUG	Don Farrell C. H. Grossarth	213 Hickok Ave. R. F. D. 3, Eicher Rd.	Syracuse Emsworth, Bellevue, Pa.
Illinois Indiana	W9WR W9TE	GENTRAL DIVISION Fred J. Hinds Arthur L. Braun	6618 West 34th St. 5211 Brookville Rd.	Berwyn Indianapolis
Kentucky Michigan Ohio	W9AUH W8DYH W8CIO W9FSS	G. W. Mossbarger Kenneth F. Conroy Robert P. Irvine Harold H. Kurth	Box 177 7538 E. Robinwood Ave. 5508 Northcliffe Ave. 631 State St.	Camp Taylor Detroit Cleveland Madison
Wisconsin North Dakota*	W9OEL	DAKOTA DIVISION Hartwell B. Burner	our state st.	Hope
South Dakota Northern Minnesota Southern Minnesota	W9PFI W9OMI W9DEI	Mike G. Strahon R. L. Rode Francis C. Kramer	601 S. Grange Ave. W. Bluff St.	Sioux Falls White Bear Lake St. Charles
Arkansas	W5ABI	DELTA DIVISION	2918 West 15th St.	Little Rock
Louisiana Mississippi Tennessee	W5ABI W5DWW W5CWQ W4BBT	H. E. Velte W. J. Wilkinson, Jr. J. H. Weems, Jr. Merrill B. Parker, Jr.	1624 Allen Ave. P. O. Box 244 1912 Oak St.	Shreveport State College Chattanooga
Eastern New York	W2LU W2AZV	HUDSON DIVISION Robert E. Haight	1080 Helderberg Ave.	Schenectady
N. Y. C. & Long Island Northern New Jersey	W2AZV W2FOP	E. L. Baunach Charles J. Hammersen	7823 10th Ave. 92 Claremont Ave.	Brooklyn Verona
Iowa Kansas	W9LEZ W9FLG	MIDWEST DIVISION Phil D. Boardman O. J. Spetter	325 Kirkwood Blvd. 305 Western Ave.	Davenport Topeka
Missouri Nebraska	W9EYG-JPT W9FAM	O. J. Spetter C. R. Cannady Samuel C. Wallace	Broadway at Ninth Green St.	Monett Clarks
Connecticut Maine	WICTI	VEW ENGLAND DIVISION Frederick Ells, Jr. John W. Singleton	19 Merrill Rd. 73 Allen St.	Norwalk Wilton
Eastern Massachusetts Western Massachusetts New Hampshire	WIASI WIBVR WIAVJ	Joseph A. Mullen Percy C. Noble Robert Byron	218 Jamaicaway 37 Broad St. 12 Humphrey St.	Jamaica Plain Westfield Concord
Rhode Island Vermont	WIHRC WIATF	Clayton C. Gordon Harry Page	206 California Ave. R. 1	Providence Hinesburg
Alaska	K7PO N	ORTHWESTERN DIVISION	ON Box 301	Ketchikan
Idaho Montana	K7PQ W7NH W7AAT	Richard J. Fox Nellie H. Hart O. W. Viers	Box 6 Box 265	Twin Falls Red Lodge
Oregon Washington	W7AMF W7AYO	Frank L. Black Stanley J. Belliveau	1502 McPherson St. Route 7, Box 387	North Bend Yakima
Hawaii Nevada	K6EWO W6EAD	PACIFIC DIVISION Atlas O. Adams Keston I. Remsay	21st Infantry Brigade 1151 Buena Vista Ave.	Schofield Barracks Reno
Los Angeles Santa Clara Valley East Bay	W6BPU W6BMW	Keston L. Ramsay Howell C. Brown Charles J. Camp	318 Hawthorne Ave.	Pasadena Palo Alto Oakland
East Bay San Francisco Sacramento Valley	W6JTV W6SG W6DVE	Charles J. Camp Harold J. Burchfield Alan D. Whittaker, Jr. Geo. L. Woodington Ernest Mendoza	2940 106th Ave. 78 Elinor Ave. 716 Redwood Ave.	Oakland Mill Valley North Sacramento
Arizona Philippines	W6BJF-W6QC KA1XA	Newton E. Inomoson	1434 East Madison St. P. O. Box 849	Phoenix Manila, P. I.
San Diego San Joaquin Valley	W6EOP W6FFP	Harry A. Ambler Clyde C. Anderson	4101 Hamilton St. 931 Orange Ave.	San Diego Fresno
North Carolina	W4OG	ROANOKE DIVISION H. S. Carter	115 Crafton St.	Winston-Salem
Virginia West Virginia	W3BRY W8HD	Neil E. Henry C. S. Hoffmann, Jr.	1017 Knight St. 57 Lynwood Ave.	Lynchburg Wheeling
Colorado Utah-Wyoming	W9FA W6GQC	CKY MOUNTAIN DIVIS Glen Glasscock Arty W. Clark	ION 1171 Detroit St. 260 So. 9th West	Denver Salt Lake City, Utah
Alabama	W4KP S	OUTHEASTERN DIVISIO		
Habania Hastern Florida Western Florida Georgia-So. Carolina-Cuba- Isle-of-Pines-Porto Rico-	W4BCZ W4MS	I., D. Elwell Philip A. McMasters Edward J. Collins	731 Arlington Ave. 1517 East Brainard St.	Tarrant St. Petersburg Pensacola
Isle-of-Pines-Porto Rico- Virgin Islands	W4CE	Bannie L. Stewart	310 Orange St.	Georgetown, S. C.
Northern Texas	W5BII	WEST GULF DIVISION Richard M. Cobb	Box 185	Dodd City
Oklahoma Southern Texas New Mexico	W5CEZ W5ADZ W5CGJ	Carter L. Simpson Bradfield A. Beard Joseph M. Eldodt	2010 So. 4th St. 2030 Quenby Road	Ponca City Houston Chamita
Maritime	VEIDQ	MARITIME DIVISION A. M. Crowell	69 Dublin St.	Halifax, N. S.
Ontario	VE3GT	ONTARIO DIVISION S. B. Trainer, Jr.	4 Shorncliffe Ave.	Toronto
Quebec	VE2EE	QUEBEC DIVISION Stan Comach	780 Brault Ave.	Verdun, P. Q.
Alberta	VE4GD	VANALTA DIVISION J. Smalley, Jr.	611 1st Ave., N. W.	Calgary
British Columbia	VE5AC	R. K. Town PRAIRIE DIVISION	1754 Graveley St.	Vancouver
Manitoba Saskatchewan	VE4BG VE4EL	A. J. R. Simpson Wilfred Skaife	71 Thelmo Mansions 2040 McTavish St.	Winnipeg Regina

* Officials appointed to act until the membership of the Section choose permanent S.C.M.'s by nomination and election.

The American Radio Relay League

DIRECTORS

President HIRAM PERCY MAXIMW1AW Box 216, Hartford, Conn.
Vice-President CHARLES H. STEWARTW3ZS St. David's, Pa.
ALEX REIDVE2BE
Atlantic Division EUGENE C. WOODRUFFW8CMP 234 W. Fairmount Ave., State College, Pa.
EDWARD A. ROBERTSW8HC 2699 Endicott Rd., Shaker Heights, Cleveland
CARL L. JABS
M. M. HILL
Hudson Division KENNETH T. HILL

H. W. KERR Midwest Division
Little Sloux, Iowa

New England Division
G. W. BAILEY 14 Webster Road, Weston, Mass.

Roanoke Division

H. L. CAVENESS......W4DW
State College Station, Raleigh, N. C.

Wayland M. GROVES.....W5NW c/o Humble Pipe Line Co., Neches, Texas



HE AMERICAN RADIO RELAY LEAGUE, INC., is a non-commercial association of radio amateurs, bonded for the promotion of interest in amateur radio communication and experimentation, for the relaying of messages by radio, for the advancement of the radio art and of the public welfare, for the representation of the radio amateur in legislative matters, and for the maintenance of fraternalism and a high standard of conduct.

It is an incorporated association without capital stock, chartered under the laws of Connecticut. Its affairs are governed by a Board of Directors, elected every two years by the general membership. The officers are elected or appointed by the Directors. The League is non-commercial and no one commercially engaged in the manufacture, sale or rental of radio apparatus is eligible to membership on its board.

"Of, by and for the amateur," it numbers within its ranks practically every worth-while amateur in the world and has a history of glorious achievement as the standard-bearer in amateur affairs.

Inquiries regarding membership are solicited. A bona fide interest in amateur radio is the only essential qualification; ownership of a transmitting station and knowledge of the code are not prerequisite. Correspondence should be addressed to the Secretary.

OFFICERS


President......HIRAM PERCY MAXIM, W1AW Hartford, Connecticut

Vice-President.......CHARLES H. STEWART, W3ZS St. David's, Pennsylvania

Secretary.............KENNETH B. WARNER, W1EH
West Hartford, Connecticut

Communications Mgr...F. EDWARD HANDY, W1BDI West Hartford, Connecticut

Address all general correspondence to the executive headquarters at West Hartford, Connecticut



 \mathbf{W}^{E} WOULD not like to be misunderstood as saying that there is not bad interference in the amateur bands. It's fierce. But we cannot agree with those who suggest that it is just so tough that it is impossible to do any work. The fellows who say that are thinking back to the days when bands were wider and the number of amateurs less, yet, singularly enough, in almost every case these remarks come from fellows who did not themselves operate under the golden conditions aforesaid and who did not have speaking acquaintance with broad and unstable signals and ancient receivers. If they had, and if their memory had stuck with them, they would know that our operating conditions to-day with a single-signal receiver are just about as good as they ever were. despite our growth in numbers. It is true that an unstable signal has an impossible job of it but the proprietor of a c.w. signal of good quality can still do about as much work as he wants.

It seems to us that it almost boils down to this: With a receiver that does not possess the singlesignal feature one may get enjoyable operating by working the loudest stations or the ones that are relatively in the clear, but with the aid of a singlesignal receiver almost anybody can be worked. In recent months we have been using at our home station the original model of the 5-tube singlesignal receiver described in our issue for April of 1933. It doesn't use a crystal filter; it employs regeneration in its one i.f. stage to obtain the single-signal effect and actually was rebuilt from a 3-tube autodyne. We have had some interesting experiences with this receiver in the 7-megacycle band. A few nights ago we worked a W9 in Wisconsin for an hour and three-quarters through the busiest part of the evening, and copied him solid. His input was 110 watts. It was a coolish evening and in the house next door an invalid lady had gone to bed with a heating pad. The miserable thing (the pad) had a defective thermostat which was letting fly a raucous noise every alternate second. Not twenty feet from the end of our receiving antenna, it made an R9 rumpus over the whole tuner-without the sniggle-snooper. Simply by cranking up the boondoggle, the signals poked their heads above the noise and work was readily possible that would have been absolutely unbelievable with an autodyne receiver or an ordinary superhet. Just to prove that there was nothing freakish about this we turned around and

worked a W4 in Tennessee for a solid hour, solid copy, through the same racket. On another evening we were listening to the splendid signal which the well-known CT2BK generates with an input of only 20 watts on 7000 kc. About 2000 feet from our location another member of the QST staff has a juicy transmitter with an input of 800 watts to the final. When he opened up on a frequency differing from CT2BK's by but 3 kc. we were ourselves amazed to discover that we could still copy almost all of the latter. Twenty watts 2000 miles away in the Azores, 800 watts 2000 feet away, frequency difference 3 kc.! Without sniggling there wasn't a smell of him. Through this same local interference we have successfully kept schedules with a comparable station in Chicago having a frequency difference of only about 900 cycles. The regenerative S.S. receiver under these extreme circumstances does not by any means eliminate the interfering signal but it holds it down, prevents it from plugging up the receiver, and enables the trained ear of the c.w. man to complete a job that otherwise would be completely hopeless. It is of course well known that the crystal S.S. receiver at maximum selectivity is capable of beautiful discrimination between signals of comparable strength if they differ in frequency by even as little as a few hundred cycles.

For 'phone work the S.S. with variable selectivity is similarly a boon. Accepting only so much of the signal as is essential for intelligibility, it rejects the rest and provides communication under conditions where a "high-quality" receiver yields its owner only a sick headache. It is simply not understandable that in the highly-congested 'phone bands most of the 'phone men do not use selective receivers but still cling to types designed for broadcast reception.

We badly need more room. We shouldn't have to operate under such great congestion that only super tuners enable satisfactory work. But while conditions are what they are, we ought to take fullest advantage of technological aids. The Single-Signal receiver is QST's chief contribution to the modern attack on QRM. Apparently not every amateur is able to learn to operate a S.S. receiver properly. Not everyone can afford to buy one of the many manufactured versions. But the regenerative model in particular is inexpensive and can be built at home. We don't believe that this little receiver is properly appreciated. With a

June, 1935 7

little experience it will do really marvelous things by comparison with the straight superhets and autodynes.

With that selectivity and the trained ear and sense of adjustment upon which the radio amateur prides himself, almost anything is possible. Some of us have been radio amateurs for twenty-five years or more and have worked through every phase of the changing QRM problem. We must admit that in the days of kilowatt syncs and Paragon regenerators, each the last word in its

field, no such work was possible as to-day; interference made it wholly impracticable. The same thing was true in the c.w. days of 1928 for, despite the wider bands, QRM got the better of our unstable sigs, poor notes and unselective receivers. To-day with a S.S. receiver we can work more stations in an evening or work one station a longer period of time, keep more schedules or raise more desired stations—do more desired things rather than random things—than ever before in the history of amateur radio. K. B. W.

Stratosphere Balloon Radio Tests

INDER the auspices of the National Geographic Society and the Army Air Corps, preparations are being made for a stratosphere balloon flight shortly after June 1st. Capt. A. W. Stevens, who participated in last year's flight, will be in charge, and Lyman J. Briggs, Director, Bureau of Standards, Department of Commerce, Washington, is chairman of the Advisory Committee. Besides a separate radio transmitter for communication purposes, the balloon will carry two ultra-high frequency transmitters, which will send out signals continuously for the sole purpose of observation and measurement at various distances. The flight should give a unique opportunity to observe the transmission characteristics of these frequencies from unusually great altitudes.

The transmitters, with vertical doublet antennas, will be suspended below the gondola. The frequencies will be 55.0 and 108 mc. just below the low frequency edge of the band. A 1000 cycle continuous tone modulation will be used, to facilitate reception without use of an oscillator in the receiving set. From the ceiling, it is planned to drop the u.h.f. transmitters by parachute. It is important that each observer make his measurements during as much of the time as possible that the transmitters are in operation. The following information would be desirable from stations succeeding in receiving the balloon signals.

(a) Location of receiver.

(b) Description of receiver and antenna used.

(c) Intensity of signal received at five minute intervals or oftener.

(d) Noise level.

(e) Fading of signal noted.

(f) Any other phenomena or matters of interest.

A matter of some concern is the question of interference by super-regenerative receivers tuned to the balloon transmitter frequencies. Several official receiving stations will operate utilizing sensitive superheterodyne receivers and A.R.R.L. is going to call on its affiliated clubs and Section organization in North Dakota to establish guard zones of about a ten-mile radius about these

receiving stations as soon as their location is known within which distance observers will refrain from reception of 55 and 108 mc. Also amateurs are earnestly requested to refrain from transmitting on neighboring frequencies through the period of the flight to avoid possible difficulties or interference with the official records, which could not be duplicated.

The balloon will take off from the vicinity of Rapid City, South Dakota, probably in the early morning, and is expected to drift southeast, reaching its maximum altitude about noon in the neighborhood of North Platte or Grand Island, Nebraska, 400 miles from the starting point. It should be possible to receive satisfactory signals for some distance beyond these points; the horizon distance at maximum altitude will be about 350 miles. A major purpose of the tests is to determine how much farther signals may be received, and, insofar as possible, with what intensity. It seems worth while to listen for the signals at all points in the U.S. west of Chicago. The recording of the received intensity, or the mere fact of reception, at a number of places, and co-relation with the height of balloon, should present data of considerable interest. The Bureau expects to have equipment for measuring the intensity of the received signals at two places, Rapid City, S. D., and Grand Island, Neb. The widest possible participation of all amateurs with u.h.f. receiving equipment is desired. It is requested that amateurs and others avoid transmissions on nearby frequencies at the time of the flight. Reports should be sent to L. J. Briggs, Director, Bureau of Standards, Washington, D. C. -F, E, H,

Hudson Division Convention

Place: New York City Date: June 1st.

Hotel: Hotel New Yorker.

DON'T FORGET!

A Complete 20-Watt 'Phone Operating on 110-Volt D.C. Mains

Illustrating the Wide Adaptability of the New Gas Triodes in Audio- and Radio-Frequency Circuits

By P. L. Spencer,* WIGBE; and R. M. Purinton,** W2ICU


The experimental transmitter described in this article, employing the new RK-100 mercury-vapor type triode tubes in a variety of practical applications, illustrates the adaptability of the new tube to typical circuit arrangements and suggests the opening up of new fields for amateur experimentation. The transmitter is not intended especially as a model for complete reproduction but employs the simplest type of construction for the frank purpose of showing the extent to which usual practice can be used in handling the new tube. It will be of the highest immediate interest to the many amateurs handicapped by having only 110-volt d.c. supply available for transmitter operation.—EDITOR.

HE amateur building his first transmitter to-day has a choice of equipment and tubes which, placed end to end, would permit him to tap messages from coast to coast with a hammer—never minding the r.f. So we may think, at least those of us who live in areas supplied with a.c. But the picture hasn't been so bright for the man whose QRA is in a d.c. district of one of the large cities or in a locality equipped with a small 110-volt d.c. light plant.

Elsewhere in this issue of QST is described a new tube, just released from the laboratory, which is designed to help the amateur with a 110-volt d.c. power source. The RK-100 gas triode (or

The writers, with the new tubes available and prompted by that same curiosity which makes eight out of ten amateurs rebuild on a regular semimonthly basis, decided to give them a test on 14-megacycle 'phone in a transmitter that would do business on 110-volt d.c. plate supply—first with conventional a.c. supply equipment at West Newton, Mass., and then in New York City on the 110-volt d.c. mains prevailing in sections of that metropolis as it does in many other business districts.

THE TUBE AND THE CIRCUIT
Examination of the RK-100 characteristics in-



THE BREAD-BOARD R.F. SECTION ASSEMBLY OF THE EXPERIMENTAL TRANSMITTER USING RK-100 MERCURY-VAPOR TUBES IN ALL THREE STAGES

The 7-mc.crystal oscillator is at the left, buffer-doubler in the center, and 14-mc. output stage at the right. The resistor lamps and fuse blocks, not shown, are connected in the 110-volt d.c. supply leads.

perhaps it should be called a tetrode, because it really has four elements) can be operated directly from the 110-volt d.c. socket.

- *85 Adena Road, West Newton, Mass.
- ** 161 Moorland Drive, Scarsdale, N. Y.

dicated the same general parts line-up might be used as for a transmitter with conventional highvacuum triodes. Of course crystal control was voted essential. The next step called for a doublerbuffer stage and then a final with two RK-100 tubes in push-pull. It was estimated that the power input to the final would run around 30 watts. For plate modulation that meant 12 watts or so of audio power with just one way to get it at 110 volts d.c.—more RK-100's in the audio system. Most ham transmitters—like Topsy—just grow up. This one is no exception except for the fact that the audio inter-coupling transformer is connected "backwards." While that

effective cathode, combined with the small spacing of the elements, provides an exceptionally low plate impedance. In the load circuits of this transmitter, therefore, the only unusual factor to be taken into account is the low plate impedance characteristic. It will be noted from the circuit diagram that in the r.f. section the plate connection to the crystal oscillator is tapped down on the plate coil, and that in the final stage the plates

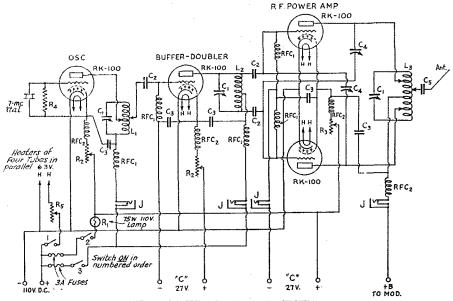


FIG. 1—CIRCUIT OF THE R. F. SECTION

C1—70-µµfd. max.
C2—100-µµfd. mica.
C3—0.002-µfd. mica.
C4—18-µµfd. neutralizing.
C5—0.01-µfd. mica.
R1—75-watt 110-v.lamp.
R2—250-ohm rheostat, 200-ma. max. (10 watt).
R3—100-ohm rheostat, 400-ma. max. (15 watt).
R4—3000-ohm 2-watt.
R5—47-4-ohms (approx.) 2-5 amp. (See text).

RFC1—Midget r.f. choke (Hammarlund or National).
RFC2—R.f. choke with current capacity of 300 ma. (May be omitted in cathandes. See text).
L1—18½ turns No. 20 enam., 1½-inch diameter, winding length 1½ inches.
L2—9½ turns No. 20 enam., 1½-inch diameter, winding length 1½ inches.
L3—9½ turns No. 20 enam., 1½-inch diameter, winding length 1½ inches.

L3-9 turns 1/14-inch copper tubing 2-inch diameter by 4 inches long.

happens accidentally now and then, this time it is deliberate and an advantage, as will be pointed out later.

The RK-100 tube contains mercury vapor. It might be expected, therefore, that there would be

The RR-100 tube contains mercury vapor. It might be expected, therefore, that there would be some radically peculiar circuit connections, or at least that the circuit would deviate considerably from conventional circuits used in amateur equipment. This is not the case for the simple reason that the plate, grid and cathanode or effective cathode are so close together that ionization of the mercury vapor cannot occur between them. The grid or input circuit to the RK-100 operates at a fairly high impedance just as it would with a high vacuum tube. Similarly, the plate circuit impedance is in no way affected by the presence of ionized mercury vapor at the center of the tube. However, the unusually large surface of the

are connected in from the end of the plate tank. Fig. 1 gives the circuit of the radio frequency section of the transmitter, the connections and resistance values being proper for operation at 110 volts d.c. In the first layout, which used a.c. and rectified a.c. for operation, there was but one difference. The heater circuits were operated from a 6.3-volt transformer with the center tap connected to B-minus. Tests were made with the cathanode ionizing voltage taken both from the d.c. plate supply and from a separate 24-volt rectifier similar to the type used for theater storage battery eliminators. With a Variac connected in the primary of the plate supply unit, it was possible to vary the plate voltage to the whole transmitter over a range of from 110 volts to 500 volts d.c., although in the tests on the air with the transmitter the plate voltage was kept at 110 volts and adjustments were made with the effective cathode resistors or rheostats for maximum power output.

Just to make it harder, the crystal stage of the transmitter operates in the 40-meter band. Refer-

ence to the characteristic curves for the tube indicate that it is very easily excited. With an amplification factor of approximately 50 and plate resistance which may vary from approximately 400 ohms down to 80 ohms, depending on the bias used, the mutual conductance is extremely high. As would be expected from these characteristics, it was the writers' experience in constructing the transmitter that the RK-100 is more easily driven by the crystal than any other oscillator tube employed in the regular transmitters at either station. To


satisfy the low plate impedance of the tube, it was found desirable to connect the plate of the crystal oscillator tube to the plate tank coil at a point about half-way between the high- and low-voltage ends of the coil. The connection for excitation to the following stage was placed at the midpoint also. Although this point was chosen arbitrarily, it was found to give very satisfactory results and no change was made. The oscillator plate current varies exactly as it does in a high-vacuum tube when the plate tank circuit is tuned.

The doubler-buffer stage is conventional in every respect. The grid-bias circuit is completed to the effective cathode through a small radio frequency choke and by-pass condenser. Battery bias of 27 volts negative is applied to this stage between the lower end of the radio-frequency choke and the supply terminal carrying positive voltage for the ionization of the space between the effective cathode and the cathode of the tube. The plate tuning coil is tapped at the center for the plate supply voltage and at the ends for excitation connection to the final stage.

The final push-pull stage has its grid-bias circuits completed through small radio-frequency chokes and is supplied with negative bias of 27 volts from C batteries. This stage operates as a "straight" amplifier on 14 mc. and therefore requires neutralization. The neutralizing condensers are midgets, double-spaced seven-plate units with a maximum capacity of approximately 35 $\mu\mu$ fd. In tuning the transmitter it was found the tubes were properly neutralized with the condensers set at half capacity. In another layout

this adjustment might be found to differ slightly because of length of leads and capacities between leads.

The plate tank circuit is similar to the circuit which would be used with any high vacuum tubes



THE SPEECH AMPLIFIER AND MODULATOR UNIT OF THE TRANSMITTER, THE INPUT STAGE BEING AT THE LEFT AND OUTPUT AT THE RIGHT Operated directly from 110-volt d.c. mains, it delivers 12 watts or more of audio power with double-button carbon mike input. The battery at the left is for the microphone, bias supplies and dropping resistors being separately mounted.

except for the fact that the plates are tapped in from the ends of the tank. In this particular case it was found that the power output was maximum when the plates were connected in on the second turn from each end. The antenna used in the tests on the air employed single-wire matched impedance feed. The antenna tap was connected to the final tank at a point which gave proper loading with no evidence of standing waves on the feeder.

In Fig. 1, resistance R_4 is a 75-watt 110-volt lamp. This drops the line voltage from 110 volts to approximately 15 volts d.c. for ionization of the space between the cathanode and the heated cathode. Resistor R_5 is a variable unit used to drop the 110-volt d.c. supply to 6.3 volts for the tube heaters. Reference will be made later to the value of this resistor.

It will be noted in Fig. 1 that the cathanode elements in the tubes are fed through radio frequency chokes. These radio frequency chokes should be capable of passing at least 300 ma. The necessity for them is questionable and if the transmitter were to be built again, they would be omitted experimentally in the new layout. Their use in this transmitter was based on the desirability of eliminating any possibility of radio frequency current in the effective cathode circuit.

AUDIO CIRCUITS

Fig. 2 shows connections used in the speech amplifier and modulator of the transmitter. Three transformers are employed, two of them connected in the conventional manner. The first

transformer, T_1 , is a standard microphone input transformer for a double-button microphone. The speech amplifier tube, also an RK-100, operates with a negative grid bias of 4.5 volts from a C batbecomes evident at once when the match between the secondary of the modulation transformer and the actual load is considered. Figuring the input to the final r.f. stage at 100 volts plate

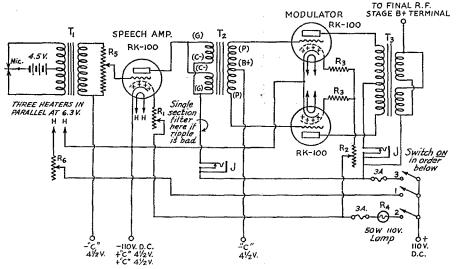


FIG. 2-THE SPEECH AMPLIFIER AND MODULATOR CIRCUIT

-Input transformer. Double button microphone to single grid.

Interstage transformer. Class-Binput, split secondary.
Usual "secondary" windings connected in parallel
for plate circuit. "Primary" used for following push-pull grid circuit. (See text). T₃—Modulation transformer. Class-B output suitable for

tery. The intermediate coupling transformer, T_2 , is a Class-B input transformer designed originally for coupling two Type 2A3's to the grids of two 203-A tubes. It is unnecessary to use a transformer as large as this one, but this particular type happened to be available and, since it had the proper connections, it was used. It will be noted that the normal secondary winding has been used for the plate circuit of the speech amplifier tube and that the primary is connected to the following grids in the modulator stage. The secondary on the transformer was split, permitting connection of the two secondary sections in parallel, with resulting reduction in impedance on the plate side of the transformer. On the grid side the "B-plus" connection is used for "Cminus," and the two "plate" ends are connected to the grids of the modulator tubes.

The modulator stage is also operated with the grids biased at negative 4½ volts by a "C" battery, and with the plates connected to the plate terminals on a standard Type 46 Class-B output transformer, T3. This transformer, which happened to be made up with two separate secondary windings, was connected so that the two secondaries were in parallel, providing a load resistance of approximately 4000 ohms for matching purposes. The experimental nature of this transmitter

46's (See text). 250-ohm rheostat, 200-ma. max. (10 watt). -100-ohm rheostat, 400-ma. max. (15 watt). -50-ohm 200-ma. max. (5 watt).

50-watt 110-v. lamp. –100,000-ohm potentiometer (Volume control). –66.6 ohms, 2-amp. capacity (See text).

and 250 ma. maximum, the load resistance is 440 ohms. The result of this mis-match is a presumable loss in power and it might be expected that the quality would be affected also. However, in the test of the transmitter on the air, the stations worked reported the quality as exactly like that of the main transmitter.

In Fig. 2 the resistor designated R_4 is a 50-watt 110-volt lamp, used to drop the 110-volt d.c. supply to approximately 15 volts for the cathanode circuit. Resistor R_5 is the series unit used to drop the voltage from 110 volts d.c. to 6.3 volts for the heaters of the three tubes in the speech amplifier and modulator section. The value of this resistor for different tube combinations is covered in the section to follow.

HEATER SUPPLY

Practically all 110-volt d.c. lines operate at fluctuating voltages running between 120 volts and 105 volts. Because of this variation, it is essential that the tubes operated from the line be run at approximately 6.3 volts for the average line-voltage value. It is almost essential that the filament voltage be measured with a reliable meter kept permanently in the circuit. Fortunately, d.c. meters of this type are cheap and are

(Continued on page 68)

Air-Mass Conditions and the Bending of Ultra-High Frequency Waves

New Light on How 5-Meter Signals Are Transmitted Over Long Indirect Paths

By Ross A. Hull*

Since the establishment of consistent communication between Boston and West Hartford amateur stations last August, first reported in October 1934 QST, the transmissions of 56-mc. DX stations have been regularly observed and the strength of special signals from WIXW at Blue Hill have been photographically recorded at West Hartford by Ross Hull. From the beginning of this program an effort was made to account for the apparent ability of supposedly quasi-optical waves to travel such unexpected distances with a consistency denying freak conditions; and to explain the fading and other effects that were previously strange to us on the ultra-high frequencies. The finding of some correlation between humidity conditions and signal behavior early in the program, as mentioned in December 1934 QST, led to more thorough investigation of the simultaneous weather and general meterological conditions. With the splendid cooperation of scientific groups at Harvard University and Massachusetts Institute of Technology, as well as other workers, Associate Editor Hull has been enabled to establish for the first time the direct relationship between air-mass phenomena in the lower amosphere and the transmission of u.h.f. radio waves beyond the horizon. The substance of this article, is from a paper delivered by Hull at the recent Washington meeting of the U.R.S.I. and I.R.E. It is not unreasonable to expect that this result of amateur radio activity will open up new avenues, not only in radio communication, but also in meterological studies related to weather forecasting.—EDITOR

NTIL recently the routine experimental work over short distances on the ultrahigh frequencies did not reveal consistent performance calling for a modification of our first ideas concerning the propagation of very short waves. According to the accepted theories, the lower atmosphere should give us some bending by refraction; but this bending, together with the effects of diffraction and reflection, should allow ultra-high frequency signals to travel over paths extending only slightly beyond the line of sight. The extent of the bending, as computed by many workers, would be such that the ray should follow a trajectory having a radius of curvature 4 to 5 times that of the earth's radius.

Our first indication that something was amiss with this concept resulted from the exchange of strong signals on 60 mc. between West Hartford and Boston over paths of approximately 100-mile length, requiring a much smaller equivalent radius of curvature (approximately 60 per cent. of the earth's radius). This extraordinary bending would not have been noteworthy had it occurred only on isolated "freak" occasions. When it served to give us daily communication with Boston over a period of months, and even enabled frequent contacts with more distant northerly stations and with stations in the New York area, it was apparent that some of the assumptions in the current theory were incomplete. Obviously, the whole problem was worth restudying.

The contours of Fig. 1 give us some idea of three of the paths and the amount of bending involved. Other longer paths, to be mentioned, are similar in that the same ridges of hills must be crossed.

SUMMER TESTS

The most surprising effects observed during the first few days of communication between West Hartford and the Boston area were the extremely high signal level obtained on occasions, the pronounced diurnal change, resulting in low signal level around noon, and the marked fading, which would sometimes vary signals from R1 to R8 in, say, five minutes. Unquestionably we were experiencing something quite different from the extremely rapid and very slight variations reported by other workers. As the test period progressed, however, it became more and more conclusive that we were dealing with phenomena by no means abnormal. The recurrence of good transmitting conditions almost every evening caused us to attempt a much closer examination of the whole question. On August 20, Dr. C. F. Brooks of the Blue Hill Observatory provided the facilities of W1XW for special schedules each morning and night. Then, on August 25, W1HRX, at Middleton, Mass., erected a directive array and maintained morning and evening schedules. The observation of signals from these two stations, in particular, showed that communication could be maintained quite reliably. It is interesting to note that W1HRX, located some 13 miles farther than Blue Hill from West Hartford, and at an elevation approximately one-third that of Blue Hill, maintained a higher and more consistent signal level than the nearer station. We believe that the superior performance of W1HRX was due almost entirely to the gain made possible by his directive array.

During this test period with W1XW and W1HRX, and, for that matter, during the entire nine months of observation, a search was made each morning and evening for signals from any of

^{*} Associate Editor, QST.

¹ First reported in QST for October, 1934.

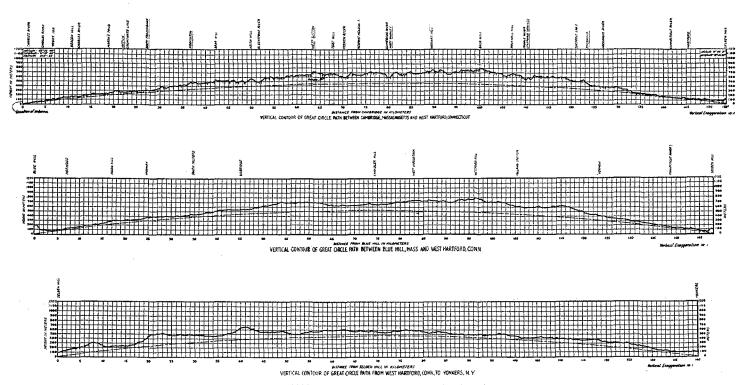


FIG. 1—VERTICAL CONTOURS OF THREE OF THE PATHS DISCUSSED IN THE TEXT

In plotting these contours, the scale used for elevations has been increased ten times and the scale used for the radius of the earth decreased ten times. In this way, irregularities of the contour are made more apparent. With this distortion, however, a straight line on the actual path remains a straight line on the contour drawing. Path I (upper) is that between Cambridge, Mass., and West Hartford (98 miles),

a path over which frequent schedules have been maintained with WIFQV located at Harvard University. The intervening ridge of hills is 1200 feet high. This, together with the low elevation of the Cambridge antenna, calls for an equivalent ray path having a radius of curvature approximately 62 per cent. of the earth's radius. This path resembles very closely those between Hartford and the majority of Boston amateur stations. It is also similar to the path between West Hartford and WIHRX at Middleton, Mass., except that in the latter case, the Boston area station is approximately 13 miles farther north and about 50 feet higher. This path represents an approximate curvature of 58 per cent. of the earth's radius.

Path 2 is that between West Hartford and the Blue Hill Observatory of Harvard University located near Milton, Mass. (93 miles). The most serious obstruction along this contour is a ridge of hills approximately 800 feet above sea level. The curved path joining the two stations and clearing the intervening terrain has a radius of curvature approximately 68 per cent. of the earth's radius. Notwithstanding this pronounced curvature, signals have been exchanged between the two points on 234 out of the 239 days on which transmissions were made.

Path 3 is that between West Hartford and Yonkers, New York (88 miles). Because the obstructing hills are near the West Hartford end, the ray clearing the major elevations requires an equivalent radius of curvature of less than 50 per cent. of the earth's radius. This very pronounced curvature undoubtedly explains the inferior performance obtained relative to the performance with Boston stations. It, nevertheless, represents an example of the extent to which ultra-high frequency waves can be bent under particular circumstances.

the low-lying amateur stations in the Boston area. As we will presently show in chart form, signals from these stations were heard at frequent intervals. We soon found that conditions permitting reception of the low-altitude stations did not necessarily coincide with the highest signal peaks from the more elevated station, W1XW. This point is considered to be of some importance. A further observation at this time was that the very highest peaks of signal level were, almost invariably, a prelude to precipitation and a reversal of weather conditions. It was during these prestorm periods that the best communication was had with such stations as W1XZ at Seabrook, New Hampshire, W1XR on Mt. Washington and W2CUZ, W2AG and W2EKC and W2JN in Yonkers, New York, and Montclair, New Jersey. It was on one such occasion that the West Hartford signals were heard strongly by Mr. H. S. Shaw, W1FGA, operating portable equipment on Cadillac Mountain, 1000 feet above sea level and 282 miles from West Hartford. It also became notable at this time that the worst signal fluctuations occurred on hot days when the atmosphere was most turbulent and at certain periods during the passage of storm fronts.

As winter approached, the intervals of very high signals became more widely separated and more clearly defined. Further, the relation between the stormy periods and the rise of signals became much more noticeable.

WINTER CONDITIONS

During November and December, occasional recordings2 were made of transmissions from W1XAV at Squantum, Mass., and of the tone signals from W1XW. These recordings showed a general trend towards high signals in the early hours of the morning and revealed many short periods of high level which would not have been noticed in the normal routine of morning and evening schedules. In January it was decided to explore the diurnal changes in transmission between Hartford and Boston and to attempt to define the particular weather conditions involved in the enormous changes in signal strength which occurred. Dr. Brooks of the Blue Hill Observatory responded immediately to the request for hourly tone signals day and night; and, because of his cooperation, it has been possible to make substantially unbroken recordings from early January to the present time.

When two months of recordings had been completed, the data were studied closely in conjunction with meteorological data supplied by the Blue Hill Observatory, the Meteorological Department of Massachusetts Institute of Technology and the U. S. Weather Bureau. As had already been observed, a relationship between storm conditions and strong signals was shown.

As had been anticipated, this general relationship resolved itself more specifically into an intimate connection between periods of pronounced temperature inversion³ in the lower atmosphere and periods of high signals. That is to say, a layer of warm air overrunning colder air, invariably accompanied good transmission periods. Since the conventional weather information contains no values for these temperature inversions, a study was undertaken of the meteorographic data made available by the Massachusetts Institute of Technology and the U.S. Weather Bureau as the outcome of their "Free Air" airplane flights. Extensive additional material was made available by Dr. Brooks covering the temperature differences (temperature lapse rates) between low-altitude meteorological stations in the vicinity of Boston and the summits of Blue Hill and Mount Washington. The study provided undeniable evidence of a close relationship between small lapse rates and high signals. The lapse rates shown by the airplane records provided particularly striking evidence of this correlation, notwithstanding the appreciable distance which sometimes separated the region in which the flight took place and the path over which the signal measurements were made.

While an attempt was made to isolate one particular layer in which the order of temperature inversion followed the signal level, the procedure proved futile. On one occasion, the steepest region of inversion would be, perhaps, between altitudes of 500 and 1000 meters. On other occasions, with a similar order of signal level prevailing, the steepest inversion would be found between 1000 and 2000 meters. In still other examples, the significant inversion would extend from the surface to 1000 meters. Generally speaking, it appears that an extensive sub-normal lapse rate anywhere in the region between 300 and 2500 meters is accompanied by a high 60-mc. signal level over the path between West Hartford and Blue Hill.

Having established a relationship between lapse rate in the lower atmosphere and signal level for the period during which hourly signal measurements were made, the next step was to view the entire period of observation in terms of the prevailing air masses. This study was made possible through the cooperation of Dr. H. C. Willett and Dr. Karl O. Lange of the Meteorological Department of the Massachusetts Institute of Technology.

The work was complicated by the fact that, during the warmer months, the identification of

 $^{^2\,\}mathrm{A}$ description of the photographic recorder appeared in the March, 1935, QST

³ In a "normal" atmosphere, the temperature of the air decreases steadily as the elevation above the earth is increased. This normal temperature gradient gives a drop in temperature (or lapse rate) of approximately 1 degree Fahrenheit for each 300 feet of elevation. When the temperature fails to drop as rapidly as this, a temperature inversion is said to exist. In some of the instances discussed, the temperature of the air actually increased 10 degrees centigrade in the first 1500 meters above ground.

discrete air masses is not always possible. Nevertheless, the periods of highest signal level were found to be associated with an atmospheric structure involving a layer of moist, warm tropical air overrunning a shallow layer of dry, cold polar air. In the warmer period, this associa-

normal. It became clear, also, that what are known as subsidence and nocturnal inversions forming in slowly moving air masses played a part in maintaining the higher and more consistent signals characteristic of the earlier summer period of this program.

WIRRY WISOV

AUG SEPT. OCT. NOV. DEC, JAN FEB MAR APR

FIG. 2—PROVIDING A GENERAL PICTURE OF COMMUNICATION EFFECTIVENESS ON 60 MC.BETWEEN WEST HARTFORD AND THE BOSTON AREA

From the section at the upper left, we see that contact with WIHRX (111 miles) did not fail during the period of schedules. Numerous gaps are seen in the record of signals from WIFQV but most of them correspond to days on which no schedules were attempted. Signals from the Boston area amateur stations are seen to thin out appreciably during the colder months. The reliability of the more elevated station WIXW is obvious. Only five of the gaps represent days on which communication failed.

tion was by no means infallible but it became apparent that signals dropped to their lowest levels during the existence of a homogeneous air mass having a temperature lapse rate approaching the

FIG. 3—ONE OF MANY EX-AMPLES SHOWING THE COR-RELATION BETWEEN SIGNAL STRENGTH AND TEMPERATURE LAPSE RATE

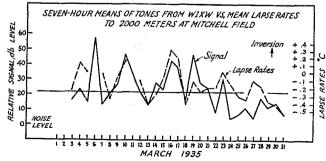
The gaps in the dotted curve result from a lack of meteorological data. Weather conditions often make it impossible for the meteorological airplane flights to be made.

FIG.4-SIGNAL LEVELS FOR THE SAME PERIOD AS FIG.3 PLOTTED AGAINST LAPSERATES MEAS-URED AT MITCHELL FIELD (NEAR NEW YORK)

With the approach of the colder weather and the accompanying simplification (for the weather man) of the process of segregating air masses, the general correlation became quite striking. From late October through the entire winter period. low signal levels invariably prevailed during the presence of fresh polar air. As this air mass became modified by subsidence and isolational heating. small increases in signal level could be seen. The well-defined high periods, however, occurred only upon the intermingling of air masses of different types, the signal in-

crease being particularly marked on all occasions when a prevailing cold, dry polar air mass was overrun by warm, moist air from the tropical regions. In such cases the signal level would increase

rapidly as the tropical air reached down to the lower elevations. As the level of marked inversion approached an estimated height of 1000 meters, the recorded signals appeared to reach their peak. As the inversion level proceeded still lower, signals from low-lying amateur stations were found to increase rapidly and often to surpass in strength the signals from the higher station W1XW. This atmospheric condition, of course, was almost invariably followed by precipitation. The signals dropped sharply



coincident with the complete inflow of the relatively homogeneous tropical air mass or, on the other hand, with its displacement by the outbreak of fresh continental polar air.

THE RECORDS

It would be well at this stage to examine some typical examples of these phenomena in graphical form. Fig. 2 shows the trends exhibited by various signals under observation during the period of the program. The order of reliability of the signals from W1XW is seen. The actual reliability is even better than that indicated, since some of the smaller gaps represent days on which no schedules were attempted. The block at the upper left of this diagram shows the performance obtained during the period of morning and evening schedules with W1HRX. This period of communication was perhaps the most reliable sequence of all. The remainder of the upper curve illustrates the strength of signals from W1FQV at Harvard University and the occasions on which they were heard. This section is considerably misleading since unbroken daily schedules were not maintained. The center chart shows the periods at which low-lying amateur stations in the Boston area were heard at West Hartford. The thinning out of these signals during the winter months is apparent. The regularity with which low-lying stations were heard during the warmer months is considered to be the result of the prevalence at those times of very strong and low-lying temperature inversions caused chiefly by radiational phenomena and the effects of sea breezes. It is noted that these low-lying stations were heard, during the winter, only on occasions when the significant inversion was known to be at a very low elevation. The progress of the present season has, on the other hand, already provided us with good signals from the amateur stations on occasions when the major "air mass" inversion was at a high level but when it was accompanied by a secondary very low inversion of limited geographic dimensions. The higher signal levels ob-

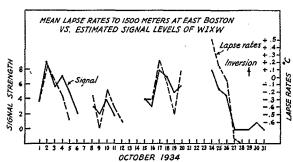
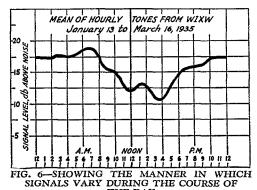


FIG. 5—ONE SAMPLE OF SIMILAR CORRELATION BE-TWEEN SIGNAL LEVEL AND LAPSE RATE DURING THE EARLIER PERIOD OF THE WORK

Both signal and meteorological data for the warmer months are, unfortunately, fragmentary.

tained during the summer are considered to be related to the higher specific humidity prevailing during that season.⁴

Fig. 3 and Fig. 4 following it are examples selected from many graphical studies made in the attempt to correlate temperature lapse rates and signal levels. In the first example, the lapse rates, as measured in the M.I.T. meteorological airplane



THE DAY
In this curve, the average level of the recorded signal is plotted for each hour.

at Boston, are plotted against the mean signal values obtained during a period including three hours before and after the time of the flight. The arrows adjoining the various values of lapse rates represent the direction in which a correction would be applied in taking into account the influence of the prevailing humidity. It is of interest to note that in each case a consideration of water vapor content would improve the apparent correlation. Numerical treatment of actual atmospheric density gradients and refractive indexes has not been attempted at this stage chiefly because of the known irregularity of humidity measurements made under the conditions met with in "free air" ascensions.

Fig. 4 shows the result of an attempt to establish, for the same period, a correlation with

the lapse rates measured at Mitchell Field (100 miles southward from West Hartford). This study, in conjunction with the example just discussed, provides an illustration of the wide geographic extent and similarity of many inversions during the winter period. Similar attempts to obtain the three-cornered relationship between signal levels and the lapse rates at Boston and Mitchell Field, for the warmer periods, were rarely as successful. The Boston lapse rate, however, continued to exhibit a very close relationship with the signal level, as is indicated in the few examples given in

⁴ The mean water vapor content of the air at ground level at Boston is approximately 5.17 times greater in July than in February.

Fig. 5. It is to be regretted that "free air" data, and, particularly, precise signal data for the early hours of the morning are unavailable for August and September.

Fig. 6 represents the mean signal level for the various hours of the day during January, February and March. This diurnal curve, it will be seen, happens to show a close resemblance to the known diurnal variations of lapse rate, surface temperature and surface humidity. Mr. Green-

CONCLUSIONS

This preliminary qualitative survey, over these particular indirect paths, shows that stratification of the lower atmosphere is very frequently responsible for an order of bending of ultra-high frequency waves considerably greater than that accounted for in analytical studies of atmospheric refraction. The assumption, in such studies, that the atmosphere is normally homogeneous, with a uniform water vapor gradient and a steady tem-

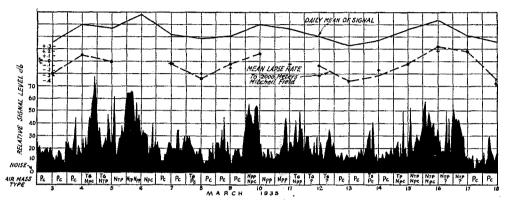


FIG. 7—THE INTIMATE RELATIONSHIP BETWEEN CONDITIONS IN THE LOWER ATMOSPHERE AND SIGNAL STRENGTH IS SHOWN IN THIS TRANSCRIPTION OF SIGNAL RECORDINGS

The abbreviations on the lower line are used in meteorological work to designate particular types of air masses. The "Pc" mass which accompanies low signals is of dry, cold air arriving from the polar regions across Canada.

leaf W. Pickard, in an unpublished paper, indicates that this diurnal characteristic, as measured by him on more nearly direct paths, shows considerable change from month to month, particularly in respect to the "humps" seen around noon.

Fig. 7 is a transcription of a section of the signal recordings during March. The various points of this curve represent the values of the hourly tone from W1XW. While these variations represent relatively tremendous changes in signal input, the logarithmic sensitivity characteristic of the superregenerative receiver reduces the apparent swing and causes the signal to be audible even at the lowest point indicated on this recording. The extent of change in the receiver output could be stated as being approximately R1 to R8. The solid curve above represents the daily mean of the recorded tone levels. Below it is a dashed line connecting points representing the mean lapse rate between the surface and 2000 meters, measured at Mitchell Field. Occasional crosses in the vicinity of this dashed line represent the only available lapse rates, to the same elevation, taken at East Boston. Indicated below the signal recordings are the types of air masses prevailing over the path. In this example, the effect of the Polar Canadian air mass in holding signals at a low level can be seen. The influence of stratification resulting from the intermingling of two air masses of different types is also shown.

perature lapse rate has possibly given a misleading result.

It is undoubtedly true that diffraction and reflection play a part in providing a sub-threshold but practically undetectable signal in the instances just discussed. It is extremely probable, though, that the dominant phenomena involved is that of refraction. Evidence tending to substantiate this probability is provided by the several instances during which a prevailing dry, cold and homogeneous polar air mass resulted in a complete absence of signals for periods of a day or more.

We cannot resist commenting on the several fallacious popular beliefs concerning the behavior of ultra-high frequency waves, particularly as to their freedom from fading and the limitation of their range to paths only slightly in excess of the optical range. On the contrary, it is evident that at distances far beyond the optical range, signals, even from low-powered transmitters, are prone to reach very high signal levels under certain atmospheric conditions and that fading of these "air wave" signals is not unlike that experienced with "sky wave" transmissions on the lower frequencies.

So striking is the relationship between signal level and the prevailing lapse rate that it is not illogical to visualize the future application of

(Continued on page 74)

Why Does Automatic Bias Bias?

By W. B. Girkin*

O MANY amateurs have puzzled over automatic biasing methods—and still do not understand why their 10's burn out when the crystal oscillator stops—that a discussion of the topic seems timely.

Bias for tubes in a receiver is secured by means of a resistor from the cathode-or from the filament center-tap if the cathode is directly heated -to ground. You may ask, "How does this give bias to a tube?" The bias is secured not by placing a negative voltage on the grid, but by placing a positive voltage on the cathode, i.e., the cathode is raised above ground potential. Biasing is nothing more than making the grid negative with respect to the cathode. Hence, with the grid at ground potential and the cathode say 10 volts positive with respect to ground potential, we have a bias of 10 volts on the tube. The cathode is raised above ground potential because the plate current is flowing through the resistor from cathode or filament center-tap to ground, as shown in Fig. 1. This makes the end of the resistor next to the filament positive with respect to ground and the grid. This method of biasing is common in receivers, but less frequently used in transmitters because the bias voltage so obtained reduces the effective plate voltage by the amount of bias voltage developed.

Another plan for obtaining automatic bias for the transmitter is by the use of a resistor-or leak—in the grid circuit. This system, however, gives bias to the tube only when the grid is being

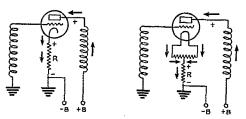


FIG. 1-AUTOMATIC BIAS BY THE CATHODE RESISTOR METHOD

Both directly heated and indirectly heated type tubes are indicated. The arrows indicate the direction of the plate current flow, using the conventional system (on the assumption that current flows from positive to negative).

driven sufficiently positive by the r.f. excitation voltage so that rectification takes place and d.c. grid current flows, as shown in Fig. 2. The flow of rectified grid current through the grid resistor causes a voltage drop, and because of this voltage drop, the grid actually becomes negative with

*Radio Instructor, Port Arthur College, Port Arthur,

respect to ground potential while the filament remains at ground potential, hence a bias voltage results. This type of bias cannot be used successfully in receivers because the grid is never driven into the positive region. In transmitters, however, there is an enormous voltage swing on the grid,

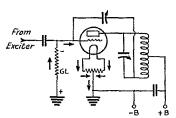


FIG. 2—AUTOMATIC BIAS WITH GRID LEAK Arrows indicate direction of rectified grid current flow.

and grid current flows. Should anything happen to the oscillator to cause it to stop exciting the grids of any tubes that may be so biased, the grid current flow ceases and the bias disappears. With tubes having low and medium values of amplification factor, the loss of bias will cause the plate current to rise excessively and the tube may be damaged as a result.

Coming Examinations for Amateur Operator License

FOLLOWING is a complete schedule of all examinations for amateur operator license to be held by the F.C.C. during May, June and July. All examinations begin promptly at 9:00 a.m. local time. Examinations are not held on national holidays. Where dates or exact addresses are not shown, write the Inspector in Charge at the district headquarters as noted.

Washington, D. C., 7333 I.C.C. Bldg., every

Thursday.

Boston, 7th floor, Customhouse, daily except Thursdays.

New York, 1024 Federal Bldg., 641 Washington St., every Tuesday, Thursday and Saturday. Troy, N. Y., sometime in June. Details from New York office.

Philadelphia, 1200 New U. S. Customhouse, every Wednesday.

Baltimore, Ft. McHenry, every Saturday.

Norfolk, 402 New Post Office Bldg., every Friday.

Winston-Salem, N. C., May 3rd and 4th. Details from Norfolk office.

Atlanta, 411 New Post Office Bldg., every Tuesday and Friday.

Nashville, May 17th. Details from Atlanta. Miami, 12 New Federal Bldg., daily by appointment.

Jacksonville, May 15th. Details from Miami, addressing P. O. Box 150.

New Orleans, 326 Customhouse, every Tuesday.

Galveston, 209 Prudential Bldg., daily by appointment.

Dallas, 464 Federal Bldg., every Tuesday and

Oklahoma City, May 11th. Details from Dallas. San Antonio, June 8th. Details from Dallas. Los Angeles, 1105 Rives-Strong Bldg., every Monday and Saturday.

San Francisco, 328 Customhouse, every Monday.

Portland, Orc., 207 New U. S. Courthouse, every Friday.

Seattle, 808 Federal Office Building, every Friday.

Butte, Montana, sometime in May. Details from Scattle office.

Spokane, Wash., sometime in May. Details from Seattle office.

Denver, 538 Customhouse, first and third Saturdays of each month.

St. Paul, 927 New Main P. O. Bldg., first Saturday of each month.

Kansas City, Mo., 410 Federal Bldg., first and third Saturdays of each month.

St. Louis, May 24th and 25th. Details from Kansas City office.

Des Moines, July 26th and 27th. Details from Kansas City office.

Chicago, 2022 Engineering Bldg., every Saturday.

Detroit, 1025 New Federal Bldg., every Saturday.

Cincinnati, sometime in May. Details from Detroit.

Columbus, Ohio, sometime in June. Details from Detroit.

Cleveland, sometime in July. Details from Detroit.

Buffalo, 514 Federal Bldg., last Friday of each month, and by appointment.

Pittsburgh, June 20th, 21st, and 22nd. Details from Buffalo.

Honolulu, Aloha Tower, every Monday and Saturday.

Strays %

A four-page booklet describing band-switching systems, with special reference to coupling arrangements in multi-stage transmitters, has been issued by the Ohmite Manufacturing Company as a supplement to their "Amateur Handbook."

It contains a variety of useful information including switching circuits for exciter units. The title is "Band Switching Circuits for Amateur Radio Transmitters." Requests for copies should be addressed to the company at 631 No. Albany Ave., Chicago. Ask for Bulletin 104.

Not all users of 866 rectifiers realize that the tube life is greatly decreased if the full 2.5 volts is not maintained on the filaments. It is not enough simply to measure the filament voltage at the transformer and let it go at that-contact resistance between tube prongs and socket may result in an appreciable voltage drop between transformer and filament, especially if the sockets are not designed to carry heavy current. To overcome this condition, W3AAJ suggests soldering a wire between one filament prong and the grid prong and a similar wire between the other filament prong and the plate prong right near the tube base, then doing the same on the corresponding socket connections. This puts two prongs in parallel for each filament terminal, thereby lowering the resistance. Measure the filament voltage right at the tube base if possible.

"Abstracts and References" Now Available Separately

Heretofore published only as a part of the monthly English radio journal, Wireless Engineer & Experimental Wireless, "Abstracts And References" is now available separately in loose-leaf form printed on one side of the paper. This service has come to be recognized as the most complete of its kind available in English, covering the radio literature of the world. Not only are titles listed, but useful abstracts of appropriate length are given. For illustration, the January issue comprises 28 double-column pages (approximately QST size) including 354 titles under 13 headings. The subscription price of "Abstracts And References" separately is 20 shillings for one year. The magazine, Experimental Wireless, including these "Abstracts," has a subscription price of 32 shillings. Subscriptions should be sent to Hiffe And Sons, Ltd., Dorset House, Stamford St., London, S. E. 1, England.

At West Virginia University some tests were made to stop X-ray interference from QRMing the radio lab. To coördinate the tests at the two points, about 1000 feet apart, two battery type portable 56-mc. transceivers were placed in service by W8TI and W8DSJ. The tests were carried out with no delay.

You never know what sort of information you may get. W3MG, QSO a newcomer, asked him where he was keying his transmitter. Back came the reply: "Am keying transmitter in my bedroom here!"

Technical Topics |

Overmodulation Modulation Metering

discussing 'phone Overmodulation problems with a number of fellows, both in

conversation and by correspondence, it has been brought home to us that there are different understandings of the meaning of the term "overmodulation." Perhaps we have not made ourselves completely clear in the interpretation we have given it in previous QST treatment. Any modulation in excess of 100 percent is, of course, overmodulation. But this is not the exclusive case. Overmodulation may occur without reaching 100 percent, either positive or negative. Any instance of modulation exceeding the maximum degree of which a particular transmitter is linearly capable is overmodulation—just as any excess of excitation or power demand beyond the limit of which an audio amplifier stage is linearly capable constitutes overloading. An amplifier may have tubes rated as capable of 100 watts output without distortion but, because of improper voltages or circuit conditions, may be able to deliver only 50 watts without distortion. A transmitter might have a Class-C r.f. and Class-B modulator combination ostensibly good for 100watt carrier output with 100 percent linear modulation; but actually, say because of insufficient Class-C r.f. excitation, that transmitter may be able to take only 50 percent modulation before running into non-linearity because of flattening of the positive peaks.

Modulation Metering

Of even greater importance than agreement on a formal definition of overmodulation, however, is the

problem of eliminating it in practice. Although there may be a few who deliberately and knowingly push their transmitters beyond the limit, with doubtful benefit to themselves and unquestionable damage to everyone else, most of us are innocently guilty. It now seems likely that the principal reason for this is that we have overlearned the classical "fundamental theory" that has come down through the years practically unchanged. This is the theory, of course, which shows nice sine-wave envelopes orthodoxly filled with radio-frequency zig-zags. We have perpetrated a number of them ourselves. It is on the basis of such an ideal wave that we have our figures of 50 percent increase in power at 100 percent modulation, 22.6 percent rise in antenna current, and so on. But we do not voice a sine wave. We use speech. Speech is not so simple. It

is very complex. In fact, the simplest practical equivalent of speech in laboratory-generated waves has been found to be two simultaneous equal-amplitude tones of different frequencies having a total amplitude equal to that of the single pure tone required for 100 percent modulation of the transmitter in hand. It is right here that we have to begin unlearning some of our cherished theory.

Audio level indicators, in general, measure the speech power, while percentage modulation is concerned only with peak amplitudes. While our two-tone speech equivalent has the total amplitude of a single tone that would give the same percentage of modulation, the speech power is only half that of the single-tone wave. (See 1933 Standardization Report of the I.R.E.) Hence (by the root-sum-square relationship) the r.m.s. current value of the two-tone speech equivalent is only 70 percent of what it would be with the single tone. From this, in conjunction with practical checks of various transmitter meter readings against the indications of a cathode ray oscilloscope working right on the r.f. output, we find the following practical modifications necessary:

1. Antenna r.m.s. current rise indicating 100 percent modulation on sustained speech is 15 to 16 percent, not 22.6 percent. With further allowance for the sluggishness of thermal meters, damping of the movement and the transient nature of speech, maximum antenna current rise is approximately 5 percent with normal talking.

2. Current-squared galvanometer scale reading increase is 25 percent, not 50 percent, for 100 percent modulation by sustained speech. With further allowances, as for the r.f. ammeter, the maximum increase accompanying 100 percent modulation by peaks of normal talking is approximately 10 percent.

3. Audio-frequency volume-level indicators having decibel calibration should read 3 db lower (half power) for sustained speech than for the single-tone level giving 100 percent modulation. Allowance for transients depends on damping of the movement, but the half-power level can be taken as the outside figure.

4. With Class-B modulators where the Class-B plate milliammeter is used as a modulation level indicator, the maximum reading with speech should be that corresponding to half rated power output for 100 percent modulation by a single tone. For instance, with a pair of 800's (100-watt rated output) modulating another pair in Class-C (200-watt plate input), the Class-B plate current

maximum with speech is 100 ma. (or slightly less) when it would be 200 ma. with a sustained single tone. It may run somewhat higher than half-value with zero-bias type tubes that take a fairly high no-signal plate current (such as the new 838's and RK-31's), but the half-current rule is safe and sane with all Class-B modulators biased nearly to cut-off.

5. Where a grid current meter in a Class-B modulator is used as the v.i., the half-current rule also applies generally. Remember that this grid meter, like the plate meter of the Class-B modulator, actually indicates the average value of full-wave rectified audio-frequency current, not the r.m.s. value of the speech current.

(Continued on page 64)

Third Annual A.R.R.L. Field Day Contest to Test Portables

June 8th-9th

'HIS is the annual event which combines an outing, with the opening of the season for out-door radio activities. Starting Saturday, June 8th (4 p.m. local time) and ending Sunday, June 9th (7 p.m. local time) all U.S. A. and Canadian station owners are invited to schedule field radio-operating activities. The operation of portable transmitters and receivers afield is enjoyable; in addition it facilitates operator preparation to render constructive service in time of emergency; it encourages the development of equipment suitable for operation independent of interruptions of commercial power sources suitable for emergencies. Only portable stations, actually operated in the field (away from the "home" address) are eligible to submit field-day scores.

The object is for each "portable" station to work as many other amateur stations as possible—each different station counting one point toward a score. These stations may be locals, fixed stations, other portables, or foreign amateur stations. Any or all amateur frequency bands may be used, voice or c.w. tele-

graph likewise.

All points must be made in the contest period given above. The log of operation, claimed score, and data on power and frequency band used for each contact should be sent in promptly at the conclusion of the test. Please note what was used as a source of plate and filament power, along with the "watts

input" to final stage, too.

Special credits: Scores may be multiplied by 2 if either receiver or transmitter is independent of commercial power supply, by 3 if both transmitter and receiver are supplied from an independent local source rather than from public mains. The following additional score multiplier will be used to give all stations an equal chance. If the power input to the final stage (plate current times plate voltage— $E \times I$) is:

(a) Up to and including 20 watts—multiply score by 3

(b) Over 20, and up to 60 watts—multi-

ply score by 2

(c) Over 60 watts—multiply score by 1 To comply with F.C.C. regulations for portable station operation, licensees in the U.S.A. have only to observe the instructions of pars. 387 and 384 as respects advance notification of the locations in which the portable will be operated to the Inspector-in-Charge of the district, and as regards proper station identification. In the U.S.A. not only 28- and 56-mc. band portable work is permissible, but operation in any amateur band. In Canada the new regulations (see page 67 May QST) permit portable sets to be operated only for 28-30 mc., 56-60 mc., or 400-401 mc. unless application to the Department of the Marine to secure the special permission necessary for portable work in other bands is made.

The League's affiliated radio clubs are all invited to encourage their members to build portables, and to arrange special Field Day activities for June 8th and 9th. Get together with your local ham club in plans for work with portables on these dates if you can. However, don't forget that every amateur is invited to take part, whether or not you are able to participate in club plans. Your portable transmitter can be a source of great pleasure for the whole summer season. Get it working now. Test it in the Field Day plans and let us have your report. Take it to the mountains or seashore later and make your summer complete. Keep an operative portable at hand all the year, so it will be where you can put it to work promptly in the event of disaster or public emergency. Don't forget to send your results for the report in QST-a postal card or letter will be most welcome, and please add any suggestions for the next Field Day.

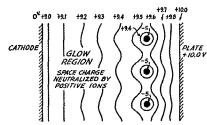
-F, E, H.

A New Hot-Cathode Gaseous Discharge Amplifier and Oscillator

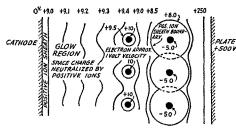
The Mercury-Vapor RK-100 Triode for Audio and Radio-Frequency
Service at Low Plate Voltage

By J. R. Nelson and James D. LeVan*

EVERY experienced amateur radio operator is acquainted with some of the bad effects of gas in a radio tube that is intended to operate as a high-vacuum tube. He is also familiar with the performance of grid-controlled mercury rectifier tubes as relay and control devices, which performance is made possible by the presence of

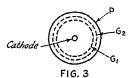


FIELD IN GRID-CONTROLLED MERCURY VAPOR RECTIFIER FIG. 1



FIELD IN RK-100 FIG. 2

gas or vapor. He has probably wondered why the advantages that the gas or mercury vapor gives in the latter case, such as ability to pass a large plate current with low voltage drop and to oper-

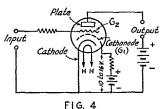


ate with only a small control grid voltage, cannot be—or at least have not been—incorporated in the ordinary type of radio amplifier or oscillator tube. This idea has occurred to a good many who
*Both of Raytheon Production Corp., Newton, Mass.

have been experimenting in this field. The Raytheon Laboratories, working on this problem for a number of years, have finally developed a type of tube in which this result is accomplished; that is, a gas- or vapor-filled tube which performs the normal functions of a high-vacuum tube as amplifier, detector or oscillator, and which (because of its gas filling) has characteristics and operating advantages not obtainable in high-vacuum tubes. It is the purpose of this article to describe a particular practical design (RK-100) of this new type of tube and to give a brief and approximate explanation of its operation.

HOW IT WORKS

The functioning of this new gas-filled amplifier tube can best be understood by comparing its operation with that of the common grid-controlled mercury rectifier. This rectifier structure is represented by Fig. 1. The anode current here cannot in general be completely controlled by the grid. Once the current starts it cannot again be stopped or decreased by making the grid more negative. The only function of the grid is to determine the instant at which the anode current will start.



The discharge can only be stopped by reducing the anode potential to zero. In Fig.1 are pictured the lines of force in such a rectifier after it has started. Under these conditions the grid is immersed in a highly ionized space where the electron space charge is essentially neutralized by the positive ions. With negative potentials applied to the grid, a positive ion sheath will form around the grid whose thickness (x) can be determined by Child's space charge equation:

$$X = 0.622 \times 10^{-4} \frac{V^{3/4}}{I^{1/2}} \text{ cm.}$$

where V=potential applied to grid I=grid current in amperes per sq. cm.

With -10 volts on the grid and a current of 10 ma.per.sq. cm. flowing, this gives a sheath thickness of .0035 cm., which is very small compared to the openings in the usual grid. This thin sheath will, however, contain nearly the whole voltage drop

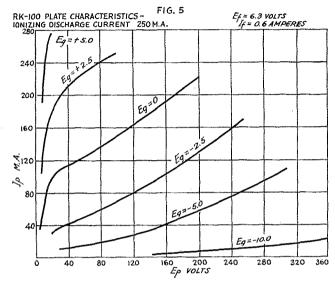
average. We can, therefore, think of G_1 as a kind of cathode with electrons being emitted with 1-volt initial velocity. In fact, the electrode G_1 might be called a "cathanode", since it acts simultaneously as the anode for the discharge from the

hot cathode and as the cathode for the amplifying section of the tube.

Since the spacing between G_1 , G_2 and the plate is small, and since the mean free path of an electron in mercury vapor at the pressures used is from 10 to 20 cm., electrons traveling from G_1 to the plate hit very few molecules and thus create very few positive ions in this region. Thus the positive ion-sheath thickness around the grid wires can be made large and the grid allowed to maintain control of all electrons passing through it. Just enough positive ions are generated in this space to neutralize partially the electron space charge and give us a tube with a very low plate impedance. The short spacing and fine-mesh grid, coupled with the low ionization, give us high mutual conductance and high amplification factor. Furthermore, since the spacing between the

cathode and G_1 can be made large as compared with that between G_1 and the plate, we are enabled to make the grid and plate large enough to get ample heat dissipation without the electrode becoming unduly hot. Fig. 3 shows an end view of the element arrangement in one form of gas-

filled amplifier and oscillator.



due to the grid and thus keep the grid from influencing electrons beyond the outer boundary of the sheath. Thus the region filled with highly ionized gas will project through the grid into the plate region in very much the same manner as would happen without the grid.

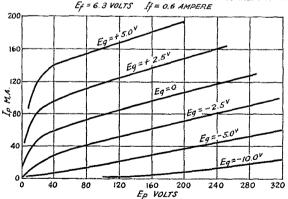
It is apparent, then, that if the grid is to remain in control of the electron stream, the positive ion sheath must be prevented from becoming so thin that the highly ionized region can project through the openings between the sheath boundaries: that is, we must make the sheath boundaries overlap. From Child's space charge equation we see that the sheath thickness can be increased greatly if we can find some way to decrease the current density of positive ion flow to the grid. This can be done by placing the grid in a region of low ionization, which is accomplished in the RK-100 tube by placing another screen electrode near the control grid and between it and the highly ionized space surrounding the cathode.

As shown schematically in Fig. 2, this electrode, G_1 , is kept at about 10 volts positive with respect to the cathode and

maintains the glow discharge. The control grid, G_2 , is always maintained more negative than G_1 and thus electrons are slowed up in the space between G_1 and G_2 . However, electrons shoot through G_1 with about 1 volt velocity on the

FIG. 6

RK-100 PLATE CHARACTERISTICS IONIZING DISCHARGE CURRENT 150 MA

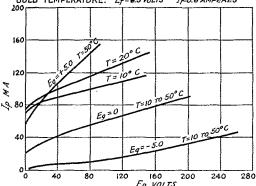


TYPICAL CHARACTERISTICS

The gas-filled amplifier tube is particularly useful at low voltages where conventional vacuum tubes are not very efficient on account of high internal drop. The introduction of gas to neutral-

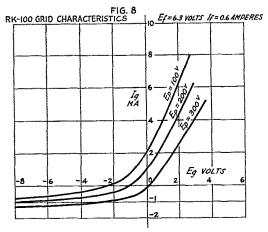
FIG. 7

RK-100 PLATE CHARACTERISTICS FOR SEVERAL VALUES OF
BULB TEMPERATURE. Ef=6.3 VOLTS //F0.6 AMPERES



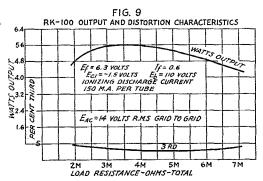
ize partially the space charge lowers the drop considerably, thus making possible values of efficiency only obtainable with conventional tubes of the same cathode power at considerably higher voltages.

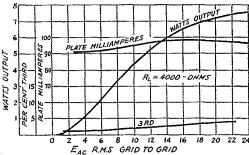
The characteristics of the tube with regard to the element voltages and the ionizing discharge circuit current are shown by Figs. 5, 6, and 7. Fig. 5 shows the plate family with the ionizing discharge current equal to 250 ma. Fig. 6 shows the results when the ionizing discharge current is equal to 150 ma. The plate current varies somewhat with the bulb temperature when mercury vapor is used as the gas. At the low values of current the effect of temperature is small but the effect increases as the plate current is increased, as shown by Fig. 7. For the RK-100 under the conditions of 100 volts on the plate, 2.5 volts negative bias on G_2 and 150 ma. ionizing current to G_1 , the amplification factor is approximately 50 and the mutual conductance 12,000 micromhos. With 250 ma. current to G_1 the mutual conductance is increased to over 20,000 micromhos.



While the control grid draws current at all times, the operation in practical circuits is similar to that of conventional vacuum tubes. The grid impedance is reasonably high with negative values; the grid current is constant and only changes as the grid goes positive, at which time the grid impedance decreases. The Ig-Eg curves for several values of plate voltage are shown by Fig. 8.

The gas-filled amplifier tubes may be used in the same classes of service as conventional tubes. In fact, there are several possible applications where they may give considerable advantage. They may be used as audio amplifiers, either in





an intermediate or the output stage, or as r.f. amplifiers (Class A, B, or C), and as oscillators. The radio frequencies over which the tubes will amplify and oscillate cover the range now in common use, including at least as high as 150 megacycles (2 meters). This is contrary to the commonly accepted idea that gas filled tubes are very limited in their frequency range.

The results obtained when tubes of the particular design described here are used in the audio output stage are shown by Figs. 9 and 10, showing that the use of ionized gas in tubes, with its resultant advantages, does not introduce distortion. The curves were taken under ideal conditions and show the capabilities of the tubes. It is evident that the results are very good for

(Continued on page 82)



HERE are few men who have done more for amateur radio than has Paul M. Segal, W3EEA, general counsel of the League. Starting



out as 9EEA in Denver in 1922, a young attorney newly fitted out with Denver University's LL.B., he quickly reached a position of eminence in the Rocky Mountain Division and was sent to the A.R.R.L. Board in 1924. That same year he became deputy district attorney, which post he held until he joined the

F.R.C. as assistant general counsel during 1929. The end of that year he entered private practice

in Washington, specializing in radio matters. Simultaneously, he resumed his post as general counsel of the League. For us, he has prosecuted a number of cases which have established precedents in radio jurisdiction, notably in connection with the Wilmore (Ky.) Ordinance. He went to Madrid as one of our representatives in 1932; to Mexico City to the North American Regional Conference in 1933. He has written a number of legal articles and pamphlets, and enjoys an enviable standing in

Washington legal circles. W3EEA is remotelycontrolled over a 4.99-mile leased wire, operating on 3.5-, 7- and 14-mc. c.w. exclusively, with 1-kw. input. A far cry from the early unlicensed spark of 1911-12! Segal is a member of the A.R.R.L., L.M.R.E., and U.R.E.—and if that does not guarantee his amateur status just read over once again, at the beginning of the Handbook, the "Amateur's Code" which he wrote in 1927.

BENNETT R. ADAMS, JR., W4APU, was elected to the A.R.R.L. Board of Directors by the members of the Southeastern Division in a special election this past winter to fulfil the unexpired term of J. C. Hagler, Jr., who resigned because of the pressure of business affairs. W4APU comes to the Board with a splendid amateur record. B.c. interest in 1922 progressed to a ham ticket and the call 4EV in 1926 and the operation of 4AV of the Georgia Tech Radio

Club, of which he became president. He went to work for A. T. & T. upon graduation in 1929, and since then has climbed poles, worked the toll testboard, monitored programs, and done engineering work on the inductive interference problem. In early 1931, W4EV having expired, W4APU was acquired and has been continuously active ever since on 3.5-, 7- and 14-mc. c.w. A small transmitter is operated on each band, to provide complete flexibility; one of them is now re-vamped to include a modulator for 'phone work. W4APU is O.R.S., R.M. and O.B.S. A member of the Birmingham Amateur Club since its inception, its president for three terms, he is now vice-president. He operates on Trunk Line "J," and runs a traffic total of 100-300 per month. He holds a commission as 1st Lieutenant in the Signal Reserve, U. S. A. His fundamental loyalty is to his section and his division, and he is ever a booster

for Alabama and the Southeastern.

FRED SCHNELL'S a busy man. We've wanted to display him in Hamdom for a long while, but it was only recently that we caught him unawares on a flying trip to Hartford, and got the real low-down. His life has been spent in radio. He copied the first message from Rome, Italy, to President Wilson during the war, while at Belmar, N. J., in 1918 the first two-way radio between Italy and the U.S. He copied the

peace acceptance message from Germany in 1918, and two days later transmitted the first message

to Germany after the close of the war. He was chief op on the U.S.S. George Washington when President Wilson attended the peace conference in France. Following this spectacular war career, he joined the League headquarters staff (of three!) as Traffic Manager in 1920. In 1923 he and Leon Deloy were the first



amateurs to work across the Atlantic Ocean. In 1925 he traveled to Australia with the Fleet and showed the Navy the value of the short waves. Coming back one of the most famous of America's

(Continued on page 82)

A New 100-Watt Type Zero-Bias Transmitting Tube

The 838 Class-B Modulator and R.F. Power Amplifier

LTHOUGH designed primarily for use in Class-B audio power amplifier or modulator circuits in which a pair has power output capability of a quarter kilowatt or more, the new 838 triode just announced by RCA also offers particular operating advantages in r.f. oscillator and power amplifier services as compared to older types, such as the 203-A, of the same 100-watt plate dissipation rating. In fact, since it has generally similar circuit requirements, it can be used to replace the 203-A in

most applications with no more than minor modifications in the set-up. The 838 takes the same socket as the 203-A, 211 and similar tubes, the same filament supply voltage and current, and has corresponding plate voltage ratings. The tentative general characteristics are as

follows:

Filament voltage (a.c. or d.c.)	10 volts
Filament current	3.25 amperes
Direct interelectrode capacitances	
(Approx.):	
Grid-plate	8 µµfd.
Grid-filament	$6.5 \mu\mu fd.$
Plate-filament	$5 \mu \mu fd$.
Bulb	T-18
BaseJumbo	4—Large Pin


CLASS-B AUDIO POWER AMPLIFIER AND MODULATOR

The 838 is especially interesting as a Class-B modulator in which service it operates at zero bias. The grid is designed so that the amplification factor of the tube varies with the amplitude of the input signal. The ratings, and experimental tests, show that the tube has the desirable feature of requiring even less driving power than the 203-A. Tests using a pair of these tubes have been made with the modulator unit shown in the photograph, the driver stage using a pair of 2A3's and the Class-C amplifier being an 849 operating with 500 watts input at a plate voltage of 2000 volts. The modulator plate voltage used was 1250 volts, at which the 838's have a rated audio output of 260 watts-which output they deliver without any difficulty.

The schematic circuit of the modulator is the same as that for the 203-A's (given previously in several QST articles) with the exception that the secondary center-tap on the input transformer is connected directly to the filament center-tap and minus B, rather than to a bias source.

Maximum ratings and typical operating conditions for Class-B audio service are as follows:

D.c. plate voltage	1250 max. volts
tube) *	175 max. milli-
	amperes
Max. signal plate input (per tube)*	220 max. watts
Plate dissipation*	100 max, watts
Typical operation (2 tubes):	
Filament voltage (a.c.) 10	10 volts
D.c. plate voltage 1000	1250 volts
D.c. grid bias voltage 0	0 volts



THE TEST MODULATOR USING TYPE 838 TUBES

Peak a.f. grid input volt.	90	90	volts
Zero-sig. d.c. plate cur. (per	53	77.4	milliamperes
tube)	ออ	19	mmamperes
tube)	160	160	milliamperes
Load resistance (per tube)	1900	2800	ohms
Effective load resistance (plate-			
to-plate)	7600	11,200	ohms
Peak driving power (approx.)	5	5	watts
Max. sig. power output, approx.			
(2 tubes)	200	260	watts
* Averaged over any audio-free	uency	cycle.	

As a result of the zero grid bias characteristic of the 838, grid current is drawn on any input signal. Hence, the input transformer can be designed for operation under approximately uniform loading conditions so as to give excellent frequency response. Of course it should also be designed to handle the required input power for the strongest signal. With a pair of 2A3's in a pushpull driver, the input transformer turns ratio

(Continued on page 74)

A Portable Receiver That Delivers the Goods

By Floyd L. Vanderpoel, WIWR*

TEARLY every amateur I know would like to own, at least at times, a really satisfactory portable receiver. Not necessarily one that he can carry around in his pocket, but one that can easily be carried in a car, is sufficiently rugged to stand considerable rough handling and which can be set up quickly when away from the home station without the necessity for taking time to rig up an antenna.

A number of years ago, before the days of high-frequency and ultra-high-frequency transmitters, I built just such a receiver. It worked very well on the 1.75-mc. and 3.5-mc. bands but on the higher frequencies, which came into general use later, it was practically useless. At that time, after finishing the receiver, I had a leather case built to carry it (this was before the depression).

Last summer I decided that the old receiver would have to be junked in favor of a new one of more modern design. The new receiver had to fill the following requirements: First, it must fit into the old case and at least leave room for the "B" batteries. Second, the initial cost must be low.

Third, the upkeep must be low. Fourth, it must be sensitive and still tune sharply. Fifth, it must have band spread. Sixth, it must cover all amateur frequencies from 1.75 mc. to 28 mc.

At first glance this seems like quite an order to fill. After going over all the available circuits and designs very carefully it narrowed down to just one type of receiver—the good old-fashioned regenerative detector and one stage of audio. I therefore decided to

build one along the lines of the receiver described in the article "What About the Simple Receiver" in the June 1934 issue of *QST*.

The leather case has the following inside dimensions: width 14 inches, depth 12¾ inches and height 6 inches. The cover is built with two sets of hinges, the set at the back being the conventional type and those at the front of the loose

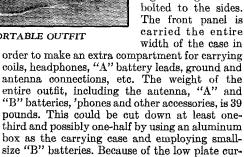
*North St., Litchfield, Conn.


pin type so that the cover over the dials may be entirely removed. There is a half-inch partition across the case 8 inches from the front. The compartment behind this is exactly the right size to hold four No. 5308 45-volt Burgess "B" batteries. In this compartment there is also a "B" battery switch mounted on a small aluminum panel, since in this particular circuit the "B" battery is shunted by a voltage divider in the receiver and the batteries would be discharged quickly if one were not used.

Type 76 and 6D6 tubes are used in this receiver. The heaters draw only 0.3 ampere each and they may be operated either from an Everready Hot Shot battery or from the car storage battery if the set is used outside. Incidentally, a single four-cell Hot Shot battery has given me many hours of very satisfactory service. If the receiver is used in the home station the heaters may also be operated from a six-volt transformer. I have never tried this, since it would necessitate some changes in the heater wiring, viz., disconnecting the heater leads from ground and install-


ing a center-tapped resistor, as shown in the original circuit in June QST.

The receiver itself is built in a 1/16-inch aluminum box 81/8 inches wide, 61/2 inches deep and 6 inches high, with a sub-panel or base 1½ inches from the bottom. The front and sides of the box are fastened together with brass machine screws and brass angles. The back panel is bent up at a right angle and The front panel is carried the entire





THE COMPLETE PORTABLE OUTFIT



AN INSIDE VIEW SHOWING THE LOCATION OF THE BATTERIES AND HEADPHONE COMPARTMENT

rent drain I am sure that the smaller batteries would give excellent service.

The circuit diagram of the receiver, shown in

Fig. 1, is the same as that given in the article referred to with the exception of the heater wiring, so need not be given detailed treatment here. Coils for all five bands have been wound, following exactly the specifications in the original article. It is of interest to note that all coils gave the band-spread and frequency-coverage specified, and that no cut-and-try was needed to make them come out right.

The portable antenna is rather interesting. It consists of a speciallyconstructed 9-foot telescoping fishing pole, copper-plated. This is mounted in a hard fiber block bolted to the side of the receiver near the back. A battery clip and a short piece of flexible wire connect it to the receiver. Usually no ground connection is used at all, the 3-foot "A" battery lead taking its place. There is a binding post on the side of the receiver so that a ground can be used in case the operator wishes to do so. There is also a 10-foot "A" battery lead carried so that the car battery may be used and at the same time the receiver moved a short distance away from the car.

Practically all reception has been done on the 7-mc. and 14-mc. bands, since the portable antenna seems to be best suited for these frequencies.

For lower frequencies a longer antenna would give more satisfactory results. The antenna system plays a most important part in the operation of this type of receiver, and I believe that with a little experimenting almost unbelievable reception could be accomplished with this little two-tuber. As an example of what can be done I mention the following. One day last summer I built an antenna having an approximate fundamental of 25 meters in order to listen to one of the short-wave broadcasting stations of the British Broadcasting Corporation. The antenna was parallel to the ground and less than 9 feet above it. At the middle of the antenna the wire was twisted into a single turn which was put inside the 14mc. coil, no ground being used. The voice and music from the

British Broadcasting Station was so loud, with (Continued on page 84)

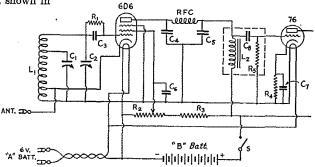


FIG. 1—CIRCUIT DIAGRAM OF THE PORTABLE TWO-TUBE RECEIVER

Polarity of "A" battery connections is not important. C₁, C₂—100-μμfd. midget variables. C₃, C₄, C₅—100-μμfd. fixed mica condensers.

–2000 ohm**s.**

-Universal wound short-wave choke.

R₅—Screen-grid coupler (National Type S-101). Suitable values are; L₂, 500 henrys; C₈, .01 µfd.; R₅, 0.5 megohm. L2, C8, R5-Coil Data

Frequency Range	Total turn s L ₁	Cathode Tap	Band-Spread Tap
1450 to 3400 kc. (1.75)		31/4	293/4
3050 to 7100 kc. (3.5)	. 131/2	34	41/4
10,600 to 24,000 kc. (14) 18,000 to 41,000 kc. (28)	. 31/2	1/2	11/4
All and a man annual swith No. 2	4 d a a silina a	- 11/ land	diamatan lamas

All coils are wound with No. 24 d.s.c. wire on 1½-inch diameter forms, the length of the coil being 1½ inches in all cases. The figures in parentesis after each frequency range indicate the amateur band for which that coil is used. The taps are counted off from the lower or ground terminal. Assuming that the tuning dials have 100 divisions and that the 0 end of the scale represents maximum condenser capacity, the setting o C₂ to give amateur band coverage on C₁ will be approximately as follows, using appropriate coils: 1.75 mc., 44; 3.5 mc., 38; 7 mc., 28; 14 mc., 54; 28 mc., 78. See "What About the Simple Receiver," June, 1934, QST for further details of construction.

Trunk Line "C"

A Unique Approach to an Old Problem—A Group of Outstanding Hams

By James M. Bruning, W3EZ*

HERE has been an A.R.R.L. Trunk Line "C" handling the traffic of amateur radio along the Atlantic Coast for twenty years. Many amateurs whose names are now historic in ham radio have served on that "cleared wire" route—under Eastern District Manager Hebert before the war, during the early post-war years, and then after the big reorganization in 1931. A record of vigorous achievement has been piled up by A.R.R.L. Trunk Lines. Line "C" is among the foremost.

With the advent of "one spot" frequencies,1 considerable improvement in operating technique was possible. The suggestion of W3EZ that the trunk line operate as a net was favorably received. Accordingly, operation "as a net" was adopted February 1, 1935. From three members, the net has grown until it now includes eight of the ten Atlantic Coast trunk stations. It goes on the air six days a week at 6:45 p.m. on 3665 kc. and is in operation from thirty minutes to an hour. W3EZ is the control station. For the benefit of any not yet acquainted with the method this is as follows: The control station calls the net stations in a predetermined order and makes a record as each member comes back to give his list of traffic. The control then releases those who are "QRU" and directs the remainder to "clear" each other, starting with those having least traffic. The particular order in which the members QSO each other may vary at times depending on weather or interference conditions, engagements for the evening, etc. Each station is released as soon as cleared. The main advantage of this system is that each member sends directly to any other member of the net instead of through the usual station-to-station relay. If unable to contact directly, either the control or someone delegated by the control steps into the picture and relays to the proper destination. This not only speeds up the travel time for messages, but also eliminates those errors which creep in from too many intermediate relays.

Previous to the net style of operation it took

nearly six days to relay messages through the ten stations from Maine to Florida. Working as a net, this time has been cut until we have reached the point where all Atlantic Coast traffic is cleared the same evening. The net handled 182 separate trunk messages in February and 249 in March. On March 12th we cleared 24 messages in one hour flat—and not a "rubber-stamp" in the lot. The high spot of our efforts to improve the service was reached on March 28, 1935, when Trunk Line "C" flashed a message from VE1FL, Chester, Nova Scotia, down the line to W4DIO, Key West, Florida, and returned an answer to VE1FL in a total of NINE minutes from start to finish! This is a mark for Western Union to shoot at.

The members of Trunk Line "C" wish to express their gratitude to fellows such as W1BFR, W2CTT and W8DSS who so willingly moved their frequencies away from 3665 kc. when notified that they were causing QRM. Such coöperation from any station on or near 3665 kc. from 6:45 to 7:45 p.m. "trunk hour" is greatly appreciated by the "gang."

THE GANG

They are:

John Apostolos, W1ERQ, is the capable "holder-downer" of the Manchester, New Hampshire post. "Tim" is twenty-two years old and started in the radio game in 1933. Despite his brief career, his progress has been rapid. W1ERQ can boast of a fine signal (worked D4BAR on 80) and a fist developed on a home-made bug. Tim has worked 160 meter 'phone but gets his biggest kick on 80 meter c.w. He does radio service work as a side line. He is an ORS, TLS and RM.

Alice Fitzgerald, W1FRO, puts Watertown, Mass., on the radio map. Alice is only eighteen, but has ability far beyond her years. Started to learn radio in 1932 as a result of a short-wave article in an aviation magazine. Was soon licensed, and the thrill of handling her first message converted her into a traffic pusher. Alice has a nice fist and copies better than 25 w.p.m. Anyone who doubts the operating abilities of a YL should contact her sometime. She holds appointment as ORS, OBS, and TLS. Favorite sports are swimming and rifle shooting.

Ed Gustafson, W1DOW, stepped into the shoes of W1AMG and has been doing notable work ever since in Bristol, Conn. "Gus" learned the code in 1931, entered ham radio and became an ORS the

^{*} Trunk Control station, 339 West Lancaster Ave., Haverford, Penna.

¹ Trunk C was furnished crystals for one-spot operation, courtesy of Murrill and Murrill. Other official A.R.R.L. Trunk Lines were furnished crystals courtesy of Blüey Electric Company, and American Piezo Supply Company. The A.R.R.L. Trunk Line system went "one-spot" at the start of the 1934–1935 season.

next year. One of his many thrills came when he was testing out a new receiver. No sooner had the juice been turned on than W1ASY came pounding in with his Vermont Flood QRR. Ed's stock went way up. Gus is secretary of the Bristol Radio Club and editor of the B.R.C. Scandal Sheet. He is an ORS and TLS. In his spare time Gus goes in for bear hunting and target shooting. His collection of twenty or more shooting medals indicated his expertness in fields other than radio.

Emal S. Hillery, W2GNK, did some notable brasspounding before moving to Jersey City, N. J. "Em" started to eat up Morse on the Erie R.R. in 1911. Worked for United Press, Associated Press, Western Union, Postal, and ended up punching tape for Consolidated Press in N. Y. C. Advent of teletype caused him to leave the Morse game and go back to his former sideline—printing. Now operates a linotype machine for the Bayonne (N. J.) Times. Was first bitten by the ham radio bug in 1919, but didn't get on the air until 1925. Used to pilot an aeroplane but had a bad crash and now does his air-flying over Trunk Line "C." Makes the wife keep supper waiting while he operates the Comet Pro and preselector with his left hand and 225 watts of XPDC with the right. Is an ORS and TLS. Hobby is traffic and more of it.

J. M. Bruning, W3EZ, is the Pennsylvania outlet for the line and trunk control station. Jim first became interested in wireless just before the war, and soon after came on the air with a buzzerexcited antenna, was promoted to the Ford spark coil stage; graduated from Philadelphia Wireless School in 1923 and acquired a commercial first class ticket. He built two of the original Pennsylvania State Police transmitters, WJL and WBR. Operated WJL during enlistment and learned to cuss as a sideline. Became head of their Criminal Identification Bureau at Troop "A." He now works for the Bell Telephone Co., and has been everything from clerk to wire chief. Has a Class "A" ham ticket and uses 75 meter 'phone but likes 80 meter c.w. better. Is a member of the A1 Operators Club, ORS, TLS, and RM, Is married, and his age is on the dark side of thirty. Hobbies are pounding the piano (self-taught) and pounding

Eppa W. Darne, W3BWT, keeps the Washington, D. C., senators posted on what's new in radio. Ed is a consistent member of the monthly brasspounder list. Started in amateur radio at the tender age of nine, back in 1911. Has a great first and a fine signal. Is alternate Net Control for WLM, using the call WLMB. Is getting ready to blast the ether with a 1 k.w. job some of these days. Not only is an A.A.R.S. man but also holds appointments of A1 Operator, ORS, TLS, and RM. Is married, but still finds time to keep the traffic moving along. Hardest job in the world is to get a schedule with him, but once you do it is yours for keeps.

Fred L. Hamilton, W3BYA, of Clifton Forge, is the N.C.S. for the A.A.R.S. in Virginia. Fred started building B.C.L. sets in 1922 but didn't get his ham ticket until 1931. Fred still does service work as a sideline. Has tried 'phone, but got R9 reports from the neighbors so went back to c.w. on the 20, 40 and 80 bands. Is a member of the A1 Operators Club and is an ORS, TLS and RM. Is single at present but hopeful.

H. L. Caveness, W4DW, is a professor of chemistry at the Raleigh, North Carolina, State College. Helped build a telegraph line in 1910. Built a broadcast receiver in 1922. Saw an amateur transmitter in 1928 and caught the fever. Started to climb in amateur circles and went through the grades of A.A.R.S., U.S.N.R., ORS, TLS, SCM, and became director of the Roanoke Division. Holds an A.B. from Trinity and an M.A. from Duke but talks the ham language fluently. Is anxiously waiting to see if his brandnew-est daughter will first say ma-ma or dah-dah.

William C. Shelton, W4ASR, is the Daytona Beach, Florida, member. Bill was exposed to spark radio in 1919 and never recovered. Learned to copy press and weather before his 'teens. Works 80 and 40 meter c.w. and 75 and 20 meter 'phone. Is a member of the Florida 'phone net known as the "Knights of the Kilocycles." The radio shack is a 10' by 15' house in the back yard. Needs larger quarters to hold all the junk. Bill is an OBS, ORS, OPS, OO, and assistant director for the Southeastern Division. Outside of radio, Bill works for the A. T. & T. Co. as Morse operator and transmission man. His other hobbies are surf bathing and the junior op, aged three.

Richard E. Fricks, W4DIO, is the Key West, Florida, terminal. Dick enlisted in the U. S. Navy in 1928. Went to Naval Radio School and after completing the course was transferred to sea. As a Navy radioman Dick has been all over the world. Is now doing shore duty at the Key West Naval radio station. Traffic is an old story to Dick, and he likes nothing better than to take the weights off the bug and "let 'er go." W4DIO was the Florida station coöperating to make the nine-minute two-way relay from Nova Scotia possible.

Michigan State Convention

Central Division

June 22nd, Hotel Northland, Marquette, Mich.

WITH the full approval of the Director and the A.R.R.L. Executive Committee, the Marquette County Radio Amateurs will hold their first convention, and the Hotel Northland at Marquette will be the center of activities on June 22nd.

The experience of previous "hamfests" will enable the committee to give every one attending (Continued on page 86)

A.R.R.L. Copying Bee Results

RIDAY, December 14th, might just as well have been "Friday, the 13th," judging from some of the results of the first A.R.R.L. Copying Bee! "Alphabet soup" has nothing on some of the copies submitted. Hi! But ask any ham who took part, if you don't believe it was a lot of fun—and a whale of a lot of good code practice. Just glance at the texts of the messages transmitted, which are printed at the end of this report. It was a real test to try to make perfect copy of these messages at about 22.5 words per minute.

No matter how difficult a competition may seem there always emerges a victor. In the Copying Bee three operators made perfect copy! Duplicate awards of the silver loving cup trophy for the best copy go to V. W. Post, W5ESK (100% perfect copy of W2AYN-9), John F. Hoover, W6GAH/W6ZG (100% copy of W6ZF), and Fay Gehres, W9AIN (100% copy of W1MK). These men can copy code, and deserve the congratulations of all who appreciate ability!

Three different texts were transmitted, one from W1MK, one from W2AYN-9 and W9UZ, and one from W6AM and W6ZF. It was only necessary to submit

one copy, the copy which the operator considered "best"; 102 operators made their best copy from W2AYN-9, 78 from W1MK, 43 from W6AM, 19 from W6ZF and 6 from W9UZ, a total of 248 participants. Two copies were received without the names of the contestants and were not counted.

Each text consisted of 50 words or groups totalling 384 characters (letters and figures). In grading copies each word or group was considered either "right" or "wrong," and each one right counted 2% toward a possible 100%.

The Copying Bee is something new in A.R.R.L. activities and has been greeted with much enthusiasm. Unlike previous "receiving competitions," the text to be copied was very "tricky," being composed of difficult and misspelled words, letter and number combinations, etc. It was a challenge to any operator!

The Scores

Participants are grouped by transmitting stations, showing from which station each operator made his "best copy." Operators are listed in each group according to accuracy of copy within that group. For final ratings to determine "winners" the scores of all operators in all groups were compared. Operators whose calls are in italics are the highest rating participants in their respective A.R.R.L. sections.

Those making their "best copy" from W\$AYN-9; W5ESK 100% W\$ALB 96% W5AWQ (at W8YA) 92% W\$BRG-W8HS 90% W6BMC-W7ELF-W9KJY 88% L. J. Mc-Knight (at Ft. Omaha, Neb.) W\$4AHH-W7AJ-W7EBT-W8CDK W1IGB-W\$4KB W1ALJ-W5BXA-W7BVE-W9DBM YE4KA-W7IG-W8BEN-W9ARE-W9DJA W81KZ-W9DOU W1MK (Hal)-W2DBQ-W2GKB-W8AQ-W9AHH YE\$DG-W6WQ-W7RT-W9DHH-W9DOP W2CBN-W\$GNK-W9ABB W1AJK-W1DJQ-W4APU-W8MJR-W9AQD W1FRO-W11CA-W2BCB-W8ABX-W9GGR\$W81UY-W8KJW-W9ES W1CTI-W1FNM-W1GBY-W91EL W8FXF-W9OSO W81WT-W9CWR-W9FFD W7DLN-W7DP-W8DKE-W9GGB VE2FG-W4COV-W5ZM-W5CDM-W8LFM-W9CGB

W8APN-W9RJP W8ISK-W9CEX-W9HNP-W9HTU W9PTE W1AAY-W2CKQ-W3EZ W8AFE-W8DBX-W9EVQ (Harmon Weeks) W8SS-W9EFK W4CIR-W8DM-W9EVQ (Irvin Weeks) W3EIM-W7AF-W8AYO-W9NXG W9DQD W3EQP-W4BDT W1DBU-W2DRC-

W7AAT W9GFN W8KGG W2HBO.

Those making their "best copy" from W1MK:
W9AIN 100% W5AL-W9GAD 98% W9LHY
96% W5NW-W9ERU-W9EZQ-W9FNQ 92%
W9CDM 90% W9ANV W9AEX-W9CDVW9INM W7AFS-W9OQV-W9SES W1JI (aboard
ship outside N.Y.C.)-W2CI. VORD-W1DUKW9CGY-W9DGS-W9KUI W4AUE (copied in
Venezuela)-W9GNU W5BCW-W8FYF-W9PJT
W1ASP-W1FAK-W9KCG-W9OMA W1BQSW9BWJ-W9CSJ W1GBD W2BJX W1EOBW1BVG W3ADE-W6HWH W8KWA W2DIJW5BKJ W5BRQ W2AYS-W7CZY-W8LSO
W5CEZ-W5EHZ-W9NZE W2ATM-W9MSY (at
W1YU) W6DQR W1FOU-W9IZD W9IGZ

W9GYB W8EU-W9MZD W9EMS-W3EBL Mrs. W5CDM W1FYO-W9KCJ W9GEN VE4LG-VE4MJ-W9IQW W1HKF-W3EIL (Chester R. Martin) W9CMJ W1EBT W1EPP-W3EIL (Edw. H. Martin) W1AXN W1ATF-

Those making their "best copy" from W6AM; W7MY 92% W6JVH 90% W6DBQ 88% W6FIP W6GVU-W6CII-W7CZX W6BNY (R. E. FARTEI)-W6CLV W6DVD-W9ENU W6QA VE5KU-W6CIR W5ENI-W7ESJ-A. W. Watkins (ex-ICHQ) VE5DF W6CXK-W6IOX W9RLZ W7AZY-W7BXQ W6EDW-K7DVF-W7ESL W5BMU-W6KTQ W6EGJ W7WY W6EYR-W7BZJ W7BDS-W8CUG W8MTZ W8LUG K6CRU-W6JZJ-W7CRS-W7CWN W9SWP W7RE W6DNY.

Those making their "best copy" from W6ZF: W6GAH 100% W6GXV 86% W6I.KM 84% W7LP 82% VE5LQ W6CBY W4CZC-W9HME (aboard ship at San Francisco) W8JNL W1ECY-6 W4LN W4GX W6BQO W6AQE W7DWQ-W8MUU W7AVL W1FXB W3BXE.

Those making their "best copy" from W9UZ: W9GUN 98% W2JE 82% W9DXZ W9PVH CM7CR W9SGY.

The text transmitted from W2AYN-9 and W9UZ:
SENTIENT ENTENTE UTTER TRANSCONDUCTANCE
EVASIVE JUJUTSU KHANATE QUOIT OINTMENT
MENTION ONION ONTOGENY REENTER FAFNIR
IRITIS TMESIS CENTENNIAL SENTIMENT SEDIMENT
MENDACIOUS OUSTER STERLING LINGERIE ABRIAL
ALUMINUM NUMB TOMFOOLERY ERRONEOUSNESS
ETESIAN JANISSARY JINRIKISHA SHAH NIFLHEIM
SELENE TETTER 7347MS MIMETIC ZEUGMA UNNUMBERED ZENANA NATANT TANTAMOUNT ANTECEDE EDELWEISS XANTHIPPE PEPWERMINT MINIMIZE ZETHUS NAUSICAA HEXAHEDRON

The text transmitted from W6AM and W6ZF:

MISTRESSHIP TETEATETE DEBILITATE PUNXSUTAWNEY MUTAUL ZIGZAG YTTERBIUM MAMMA
ENSIFORM XYST MNEMONIC ENFEOFF BREVET
XYLYLENE TSETSE BREE SHIRR ATAXIA HESSIAN
ATTESTATION OSSEOUS TATARIAN UITLANDER
WHEEEZE CHLOROPHYLL DEVISEE MISSISIPPI
(Continued on page 98)

What the League Is Doing

League Activities, Washington Notes, Board Actions - For Your Information

The Board of Directors of the Amer-1935 ican Radio Relay League held their Board regular annual meeting in Hartford Meeting on May 10th and 11th. All the

pending affairs of amateur radio were gone over carefully, many important decisions taken, policies outlined, recommendations made for changes in amateur regulations, committees established and orders issued. This is an account of the high-

lights of the sessions.

To us the distinguishing characteristic of this meeting was the thorough advance preparation which had preceded it. From an experience with some dozens of A.R.R.L. Board meetings we unhesitatingly proclaim this the best-prepared one we have ever witnessed. Not everyone seems to understand the huge amount of preparatory work which precedes the meeting of our Board. Early in April of each year the officials of the League file with the directors comprehensive reports both on the work of the preceding year and on the status of pending matters. At about the same time, each director commences a survey of his own area to obtain amateur reaction towards the questions of the moment, to equip himself to speak accurately for his territory. Early in the annual meeting each director makes a report, for the information of all the others, on conditions and sentiment in his division. Thus a very thorough groundwork is laid for the intelligent examination of affairs. This year over two hours were devoted to hearing the directors' reports and mutually exchanging information as a factual background for the meeting. Every director was present except the Vice-President, who unfortunately was ill; and the Board also had before it, as aides and to receive instructions, the secretary and assistant secretary, the treasurer, the communications manager, the general counsel and the technical editor of QST.

Perhaps the greatest interest in this year's meeting attaches to the Board's consideration of amateur 'phone. It is on this subject, too, that we were particularly impressed by the amount of advance surveying and analyzing that had been done by the directors. Each one knew beyond peradventure how his division stood on the perennial problem of dividing frequencies between 'phone and c.w. And it should here be mentioned that at the meeting practically every director stated that his decisions were being made on a statistical basis and that on each angle of this problem he was voting strictly in accordance with the instructions of his membership. The subject got a thorough combing over, band by band. Briefly reported, the only change in 'phone allocations recommended by the Board was to double the ten-meter authorization to read 28-mc. to 29-mc., or half of the band.

'Phone was the first important subject reached by the Board on its agenda and so was considered the first day of the meeting but, as has frequently been the case, it was reëxamined the second day. By almost a unanimous vote the Board decided to request no change in the 'phone allocations in the 1715-2000 band and later in its meeting declined to reopen that item for reconsideration. By a vote of 8 to 5 it rejected a proposal to widen the 75-meter allocation by 50 kilocycles. With only one dissenting voice it voted against any 'phone allocation in the 7-mc. band. 'Phone in the 14-mc. band came in for the most attention and in the course of the meeting five separate motions looking to the widening of this allocation were offered but all to meet defeat, three of them by being voted down and two for want of a second. The question of moving the 'phone allocation to one end or the other of the band was also the subject of three motions. The Canadian regulations are written for another year and have the 'phone allocation in the center of the band. For this reason the only action taken by the A.R.R.L. Board was to request the F.C.C. to move our allocation to the high-frequency end of the band if and when Canada does the same thing. On these 'phone matters neither the President nor the Canadian General Manager voted, that the questions might be settled strictly in accordance with the wishes of the United States divisions.

There is no specific F.C.C. rule against 'phone overmodulation, which everyone knows to be the curse of modern 'phone operating. The Board asked the F.C.C. to adopt a regulation prohibiting modulation in excess of 100% and requiring 'phone stations to possess some means of determining when the modulation exceeds that value. They also voted to ask the Commission to forbid the transmitting of music by amateur 'phones, a testing privilege which has been widely abused, particularly in the cultivation of SWL

audiences.

The Board feels that it is really time to recognize the 28-mc. band as a communicating band. Desiring also to have the mobile privilege extended to this band they first asked the Commission to extend to it the same requirement for d.c. plate supply and stable signals as apply to the lower frequencies, to open up the low-frequency

June, 1935 33 half of it to 'phone, and then to make it all available for portable-mobile operation under the same regulations as apply to the ultra-highs.

Probably the most important subject dealt with by the Board was plans for widening the amateur frequency allocations at the Cairo conference. Pursuant to a recommendation of the General Counsel and Secretary, the Board appointed a continuing Cairo Committee of three directors, under the chairmanship of Dr. Woodruff of the Atlantic Division, and clothed it with complete planning authority and gave it a substantial appropriation to finance its work. Its work embraces the planning of an educational campaign, plans for cooperation with amateurs in other countries, and a study of the need for specific legislation in this country and of all ways and means of securing extension of amateur privileges by international agreement. It will be clearly evident from a reading of this minute that the Board means business.

Starting the first of next year we have a new A.R.R.L. division—the Southwestern Division, consisting of the Los Angeles and San Diego A.R.R.L. sections of California and the state of Arizona. In the elections of this autumn it will elect its first director, to take office January 1st. The boys down there have long been plugging for their own division because their group is far separated from the other populous center of the division in the San Francisco region, and now they have it. Greetings, Southwestern Division!

The drills of the Army and Navy nets were regarded by the Board as causing an unwarrantable amount of interference with other amateur activity. It is hoped that arrangements may soon be made with these services whereby the bulk of the activity of the stations associated with their nets may be transferred to government frequencies.

A Board committee under the chairmanship of Director Bailey was charged with the duty of making a complete investigation of the executive organization of the League, its accounting system, and the League constitution and by-laws, and directed to report its recommendations to the Board as early as possible. To this committee was also referred a study of the question of eligibility to the A.R.R.L. directorate.

The Board decided that to be eligible to affiliation, or the continuing of affiliation, a majority of the licensed amateur members of a club must also be members of the League. A rule was adopted requiring the approval of the division director as the first step in plans for holding division conventions. QSL Bureaus were ordered established for the KA, K4, K6 and K7 members. The bylaws concerning Canada were amended to provide for an alternate C.G.M. and for voting by licensed amateurs, the same as in U. S. elections, a job that was overlooked last year. The first year's experimental program with small adminis-

trative appropriations for directors having proved satisfactory, the Board continued the practice with a small increase in the appropriation. The hearty thanks of the Board were expressed to the QSL Managers and to the owners and personnel of the Standard Frequency Stations.

Quite interesting was the Board's action in requesting the F.C.C. to specify that the three QSO's necessary for the renewal of amateur licenses must be by means of c.w. radiotelegraphy. not by 'phone. The Board feels that too many 'phone operators are forgetting the code and that phone must be regarded as an auxiliary to the basic form of amateur radio, which is telegraphy. With thought to the improvement of practical operating conditions the Board recommends to A.R.R.L. members that they employ dummy antennas for all transmitter testing not requiring communication at a distance; that they equip themselves with arrangements to reduce power to the minimum necessary when working over short distances; and that they make use of such devices as band-switching transmitters to make it easy to make use of the logical frequency band for each communicating need. QST will publish more information on these subjects soon.

These, of course, are only the high-lights of a two-day meeting. Some of the plans started at this meeting will take form only in the months to come, and QST will carry further information as developments occur. We give you now the minutes of the meeting. Chiefly they are a record only of motions, actions, orders and cannot hope either to portray the spirit and color of that meeting or to cover the multitude of smaller subjects that were discussed informally. For details of any item in which you are particularly interested, ask your director.

Minutes of 1935 Annual Meeting of Board of Directors, American Radio Relay League, May 10 & 11, 1935

In compliance with the constitution and responsive to due notice, the Board of Directors of the American Radio Relay League, Inc., convened in regular annual meeting at The Hartford Club, Hartford, Conn., on May 10, 1935. The meeting was called to order by President Maxim at 10:03 a.m., d.s.t. After a brief address by the President, the roll was called, with the following directors present:

Hiram Percy Maxim, President, Chairman Alex Reid, Canadian General Manager Bennett R. Adams, Jr., Southeastern Division Russell J. Andrews, Rocky Mountain Division G. W. Bailey, New England Division H. L. Caveness, Rocanoke Division S. G. Culver, Pacific Division Ralph J. Gibbons, Northwestern Division Wayland M. Groves, West Gulf Division Kenneth T. Hill, Hudson Division M. M. Hill, Delta Division Carl L. Jabs, Dakota Division H. W. Kerr, Midwest Division Edward A. Roberts, Central Division Edward A. Roberts, Central Division

Absent: Charles H. Stewart, Vice-President, ill. There were also present Secretary K. B. Warner, Treasurer A. A. Hebert, Communications Manager F. E. Handy, General Counsel Paul M. Segal and Assistant Secretary A. L. Budlong. The Chairman informed the Board that the Vice-President was ill and expressed regret at his inability to be present.

After discussion of the minutes of the previous meeting, on motion of Mr. Reid, seconded by Mr. M. M. Hill, VOTED that the same are approved in the form in which they were issued by the Secretary. Messrs. Groves and K. T. Hill requested to be recorded as not voting because they had not been present at the previous meeting.

On motion of Mr. Culver, seconded by Mr. Kerr, unanimously VOTED to accept the annual reports of the officers and the General Counsel to the Board of Directors and place

the same on file.

Mr. Gibbons pointed out an omission from the minutes of the Executive Committee meeting of July 12, 1934. After discussion, ORDERED by the Chairman that the minutes of the Executive Committee meeting of July 12, 1934, be corrected by incorporating in the fourth paragraph from the end thereof the sentence "In this connection the Committee examined the request of Director Gibbons concerning head-quarters representation at the Northwestern Division convention" and that corrected minutes be issued to all directors who were serving at that time. On motion of Mr. Bailey, seconded by Mr. Roberts, unanimously VOTED that all acts performed and all things done by the Executive Committee since the last meeting of the Board, and by it reported to the Board, are ratified and confirmed by the Board as the actions of the Board.

On motion of Mr. Reid, seconded by Mr. Jabs, unanimously VOTED that the Board, having considered its mail vote with reference to rescinding the instructions given the editor of QST concerning advocating band-pass filters or similar apparatus for amateur 'phone, and having examined the same, now ratifies the vote taken and decides to take this action as of the date of receipt of the ninth vote of

'aye" by mail, Oct. 20, 1934

On motion of Mr. Woodruff, seconded by Mr. Culver, unanimously VOTED that the Board, having considered its mail vote with reference to rescinding the resolutions concerning the affiliating of clubs and in scheduling the subject for reconsideration at the 1935 annual meeting, and having examined the same, now ratifies the vote taken and decides to take this action as of the date of receipt of the ninth vote of "sye" by mail, Jan. 24, 1935.

Mr. Reid presented his report as Canadian General Manager. In turn, every division director rendered a report on

conditions in his division.

On motion of Mr. Bailey, with numerous seconds, unanimously VOTED that the Secretary is instructed to send immediately to Vice-President Stewart a telegram of greetings and good wishes from all the members of the Board.

At the suggestion of Mr. Culver, the Chairman OR-DERED that Technical Editor James J. Lamb report at the meeting as adviser to the Board on technical questions.

On motion of Mr. Roberts, the Board recessed for luncheon at 1:09 p.m., reconvening at 2:21 p.m. with all directors

and officials in attendance except Director Jabs.

On motion of Mr. Andrews, seconded by Mr. Kerr, unanimously VOTED that the sum of twenty-eight hundred dollars (\$2800) is hereby appropriated from the surplus of the League, as of this date, for the purpose of defraying the expenses of holding this meeting of the Board of Directors, any unexpended remainder of this sum to be restored to surplus.

On motion of Mr. Culver, seconded by Mr. Gibbons, unanimously VOTED to grant affiliation to the following

societies:

Worcester, Mass.
Rockomeka Amateur Radio Club....Livermore Falls, Me.
The New England Division Radiofone Association

Faribault Amateur Radio Club......Faribault, Minn. Mountaineer Amateur Radio Association

Fairmount, W. Va.
Sedalia Amateur Radio Club......Sedalia, Mo.
Akron Progressive Short Wave Radio Association

Akron, Ohio
Lynchburg Short Wave Club. Lynchburg, Va.
Albany Amateur Radio Association Albany, N. Y.
North Texas Agricultural College Radio Club

Amateur Radio Experimenters Club Macomb, III.
The Henlopen Amateur Radio Club Lewes, Delaware
Fort Peck Radio Club Ft. Peck, Montana
Butte Radio Operators Association Butte, Montana
The South Plains Radio Club Lubbock, Texas
Tampa Amateur Radio Club, Inc. Tampa, Florida
Parkway Radio Association Roslindale, Mass.

Technical Editor Lamb here reported to the meeting at 2:30 p.m.

On the question of reëxamining League policy with respect to the affiliating of clubs, after extended discussion, on motion of Mr. Roberts, seconded by Mr. Jabs, the following resolution was unanimously ADOPTED:

Resolved: that it is the policy of the League not to grant affiliation to any amateur society unless 51% of the licensed amateurs belonging to the applicant society are also members of the League; that the Communications Manager is hereby directed to make a suitable survey of the affiliated clubs at the end of each year; and that it is hereby declared to be the policy of the League to terminate the affiliation of any society found by such survey not to comply with this condition.

Mr. Jabs entered the meeting at the beginning of the foregoing discussion, at 2:38 p.m., and participated in the same.

On the question of requests to the Federal Communications Commission to amend the amateur regulations concerning the bands of frequencies open to 'phone operation: 1716-2000 kc. On motion of Mr. M. M. Hill, VOTED to

request no change in the 'phone allocations in the 1715-2000 kc. band. Mr. Adams asked to be recorded as opposed.

3500-4000 kc. Moved, by Mr. Jabs, and seconded by Mr. Groves, that the Board instruct the Secretary to request the F.C.C. to expand the 3900-4000 kc. Class-A 'phone assignment to read 3850-4000 kc. Mr. Jabs requested a record vote. The yeas and nays being ordered, the said question was decided in the negative: yeas, 5; nays, 8. Those who voted in the affirmative are Messrs. Adams, Caveness, Gibbons, Groves and Jabs; those who voted opposed are Messrs. Andrews, Bailey, Culver, K. T. Hill, M. M. Hill, Kerr, Roberts and Woodruff; not voting, Messrs. Maxim and Reid. So the motion was rejected.

7000-7300 kc. On motion of Mr. Bailey, seconded by Mr. Jabs, VOTED, with one dissenting voice, to request no

change in the 7000-7300 kc. band.

14,000-14,400 kc. Moved, by Mr. M. M. Hill, seconded by Mr. K. T. Hill, that the F.C.C. be requested to move the 14-mc. 'phone authorization to the high-frequency end of that band. The yeas and nays being ordered, the said question was decided in the negative: yeas, 6; nays, 7. Those who voted in the affirmative are Messrs. Adams, Caveness, Groves, K. T. Hill, M. M. Hill and Woodruff; those who voted opposed are Messrs. Andrews, Bailey, Culver, Gibbons, Jabs, Kerr and Roberts; not voting, Messrs. Maxim and Reid, So the motion was rejected.

On motion of Mr. Culver, seconded by Mr. Jabs, VOTED that the Federal Communications Commission is requested to move the 14-me. 'phone allocation to the high-frequency end of that band when and if the Canadian government does the same thing with respect to the Canadian amateur authorization. Messrs. Gibbons and Kerr asked to be recorded as voting opposed.

Moved, by Mr. M. M. Hill, that the F.C.C. be requested to widen the 14-mc. 'phone authorization to read 14,200 to 14,400 kc. when and if Canada moves the Canadian amateur authorization to the high-frequency end of the band. But there was no second, so the motion was lost.

Moved, by Mr. Groves, and seconded by Mr. Gibbons, that the F.C.C. be requested to expand the 14-mc. 'phone allocation to read 14,100 to 14,300 kc. The year and nays being ordered, the said question was decided in the negative: yeas, 5; nays 8. Those who voted in the affirmative are Messrs. Adams, Gibbons, Groves, Jabs and Kerr; those who voted opposed are Messrs. Andrews, Bailey, Caveness, Culver, K. T. Hill, M. M. Hill, Roberts and Woodruff; not voting, Messr. Maxim and Reid. So the motion was rejected.

Moved, by Mr. Adams, and seconded by Mr. Jabs, that the F.C.C. be requested to expand the 14-mc. 'phone authorization to read 14,150 to 14,300 kc. The yeas and nays being ordered, the said question was decided in the negative: yeas, 6; nays, 7. Those who voted in the affirmative are Messrs. Adams, Gibbons, Groves, M. M. Hill, Jabs and Kerr; those who voted opposed are Messrs. Andrews, Bailey, Caveness, Culver, K. T. Hill, Roberts and Woodruff; not voting, Messrs. Maxim and Reid. So the motion was rejected.

(See further discussion of this question later in these

minutes.)

\$8,000-50,000 kc. On motion of Mr. Gibbons, seconded by Mr. Jabs, unanimously VOTED that the F.C.C. is requested to widen the 28-mc. 'phone authorization to read

28,000 kc. to 29,000 kc

After discussion of additional authorization for portablemobile operation, on motion of Mr. Jabs, seconded by Mr. Groves, unanimously VOTED that the Federal Communications Commission is requested to extend the requirement of d.c. plate supply on the lower amateur frequencies to apply to the ten-meter band by amending the stipulated figure in Rule 382 to read 30,000 kilocycles and at the same time is requested to extend the portable-mobile privilege to apply to the ten-meter band by amending the stipulated figure in Rules 368 and 387 to read 28,000 kilocycles.

1715-2000 kc. Moved, by Mr. Adams, that the Board reconsider its action with respect to the 1715-2000 kc. band. But the motion was ruled out of order by the Chairman because Mr. Adams had not voted in the affirmative on the question. As a courtesy to Mr. Adams, moved, by Mr. Culver, and seconded by Mr. Adams, that the Board reconsider its decision on this question. But the motion was rejected.

On the question of curbing overmodulation by 'phone stations, after discussion, on motion of Mr. Gibbons, seconded by Mr. Roberts, unanimously VOTED that the Federal Communications Commission is requested to adopt the following text in lieu of its present Rule 381:

> The emissions of amateur transmitters operating on frequencies below 30,000 kc. shall be free from spurious radiations of sufficient strength to cause interference, to receivers of modern design, outside the communication band normal for the type of transmission employed. Amateur radiotelephone stations in no case shall use amplitude modulation in excess of 100 percent of the amplitude of the emitted carrier and shall employ means to insure that the amplitude modulation is not in excess of 100 percent.

Moved, by Mr. Roberts, that the Communications Manager be directed to appoint additional official observers to be known as Official 'Phone Observers whose duty would be to monitor 'phone stations, check violations, serve notices on violators, report non-compliance to the Communications Manager; that the Communications Manager be directed, if offenders persist after due notice from headquarters, to penalize them by recommendations to the F.C.C. that they be suspended from the use of 'phone privileges for a period of six months to a year. But there was no second, so the motion was lost.

After discussion of the abuse of the "music testing" rule, on motion of Mr. Gibbons, seconded by Mr. Groves, VOTED that the Federal Communications Commission is

requested to repeal its Rule 372.

On the question of amending the by-laws to provide uniformity between the Canadian section and the United States divisions with respect to the election of director and alternate, after discussion, moved, by Mr. Reid, and seconded by Mr. Andrews, that a new by-law, to be known temporarily as By-Law 24a, be adopted and that By-Laws 25 and 28 be amended, so that they read as follows:

> 24a. An Alternate Canadian General Manager shall be elected at the same time as the Canadian General Manager is elected. Such election shall be subject to all the terms and requirements of these by-laws with regard to directors, both as to the qualifications of candidates and the methods of voting. No person may simultaneously be a candidate for the office of both Canadian General Manager and Alternate Canadian General Manager.

> 25. The Executive Committee shall delete the name of any nominee who may be ineligible to election and the name of any who may withdraw by written communication. The remaining names shall be listed on a ballot in the order of the number of nominations received. If there be but one eligible nominee, the Executive Committee shall declare him elected without balloting by the membership. If there be more than one eligible nominee, then during the first week of November the Secretary shall send by mail to every member of the League in Canada, a ballot and a return envelope, soliciting a vote for one name. The ballot shall contain a copy of By-Laws 24. 24a, 25, 26 and 27. The Executive Committee shall constitute itself a Committee of Tellers; but any Canadian member of the League who shall deliver to the Secretary on or before the first day of November of election year a written petition signed by at least ten Canadian members of the League stating their desire that he witness the counting by the Committee of Tellers of the Canadian ballots, shall be permitted to do so and shall be accorded every reasonable opportunity to satisfy himself of the correctness of the count reported by the Committee; provided that the aforesaid signstures shall not have appeared on another similar petition. Ballots, to be counted, shall reach the Secretary not later than noon of the twentieth day of December of election year. No ballot shall be counted unless it shall affirmatively appear either from such ballot or the envelope in which it is contained that the member submitting it either is at the time the holder of an amateur radio station or operator's license or has been continuously since May 15, 1934, a Canadian member of the League. The Committee of Tellers shall meet at the headquarters office of the League as soon thereafter as possible, and in the presence of each other shall count the vote, after first eliminating the ballot of anyone disqualified from voting. They shall forthwith prepare and sign a report of the results of the vote, declaring the eligible person receiving the greatest number of votes elected as the new Canadian General Manager; and they shall turn over all their records and ballots to the Secretary for presentation at the next annual meeting of the Board of Directors.

> 28. The Canadian General Manager shall have the authority to appoint committees and assistants to aid him in the discharge of his duties. All such appointees shall be Canadian members of the League. In case of inability of the Canadian General Manager to attend a meeting of the Board of Directors, he shall so notify the Secretary and, with the giving of such notice, the Alternate Canadian General Manager shall assume all the powers and duties of Canadian General Manager and shall attend such meeting with full powers of

that office.

The yeas and nays being ordered, the said question was decided in the affirmative: whole number of votes cast, 14; necessary for adoption, 11; yeas, 14; nays, 0. Every director voted in the affirmative except Mr. Culver, who was momentarily absent from the meeting. So the by-laws were amended as proposed.

Moved, by Mr. Jabsand seconded by Mr. Culver, that By-Law 16 (17) be amended to provide that certified public accountants be engaged to serve as the Committee of Tellers in director elections. After discussion, the yeas and nays being ordered, the said question was decided in the negative: whole number of votes cast, 13; necessary for adoption, 11; yeas, 4; nays, 9. Those who voted in the affirmative are Messrs. Adams, Culver, Groves and Jabs; those voting opposed are Messrs. Andrews, Bailey, Caveness, K. T. Hill, M. M. Hill, Kerr, Reid, Roberts and Woodruff; not voting, Messrs. Maxim and Gibbons. So the motion was rejected.

On the question of better organization within the divisions, after extended discussion, on motion of Mr. Caveness, seconded by Mr. Culver, unanimously VOTED that there is hereby allocated to each division director of the League and to the Canadian General Manager the sum of two hundred dollars (\$200) for legitimate A.R.R.L. expenses in his area; and that there is hereby appropriated from the surplus of the League, as of this date, the sum of twenty-eight hundred dollars (\$2800) for the purpose of defraying this expense, any unexpended remainder of this fund on the date of the next annual Board meeting to be restored to surplus.

On motion of Mr. Culver, seconded by Mr. Andrews, the Board RATIFIED the action of the Secretary in disbursing to Director Gibbons fifteen dollars eighty-four cents (\$15.84) and to Director Andrews ten dollars forty-five cents (\$10.45) for legitimate expenses in excess of their authorized appro-

priations for last year.

On motion of Mr. Roberts, VOTED that the Board will hold an evening session. Whereupon the Board recessed for dinner at 6:49 p.m., reconvening at 8:35 p.m. with all directors and officials in attendance,

On the question of the feasibility of circulating the annual reports of directors amongst the directors in advance of the annual meeting, moved, by Mr. Culver, and seconded by Mr. K. T. Hill, that the director reports be circulated thirty days in advance of the annual meeting. But the motion was

The Chairman outlined the need for further examination of plans for the Cairo conference and called upon Mr. Segal to report on this subject for the General Counsel and Secretary. Mr. Segal reported that the General Counsel and Secretary believed that the League probably could secure the adoption by the Congress of appropriate orders to the delegation to Cairo, instructing them to demand or to insist upon a widening of amateur bands, but that, because the problem was an international one, they had as yet been unable to formulate a program which they definitely believed would insure the widening of amateur frequency allocations at the Cairo conference; and that they proposed that the Board appoint a continuing committee to formulate the A.R.R.L. program for that purpose. After discussion, on motion of Mr. Gibbons, the Board adjourned at 9:56 p.m. under order to reconvene at 9:00 a.m., d.s.t., the following day. The Board reassembled at the same place the following morning and was called to order at 9:16 a.m., d.s.t., with all directors present except Vice-President Stewart and with Secretary Warner, Communications Manager Handy, General Counsel Segal, Assistant Secretary Budlong and Technical Editor Lamb also in attendance; Treasurer Hebert entered the meeting at 9:39 a.m. The Board having unanimously come to the opinion that an extension of amateur facilities by international agreement is immediately necessary:

Upon consideration of the item of the agenda relating to the question of preparation of the A.R.R.L. position with regard to the forthcoming administrative conference at

Cairo, and

Upon consideration of the report of the General Counsel and of the Secretary regarding this,

On motion of Mr. Culver, it was unanimously VOTED:

 That it is the view of the Board that an educational campaign with the Congress and with the executive arm of the Federal Government concerning amateur radio is now highly desirable. That a committee consisting of Messrs. Woodruff, Bailey and Roberts is authorized to study the entire Cairo question and shall be known as the Cairo Committee.

3) The Cairo Committee shall forthwith commence a study of the objectives outlined in paragraph (1) and of all related questions concerning plans of the A.R.R.L. for the Cairo conference, including specifically cooperation with amateurs in other countries, the need for specific legislation, and all ways and means of securing extension of amateur privileges by international agreement.

4) The Cairo Committee shall meet upon the call of its chairman or upon the joint call of its other two members at times and places

provided for in the call.

5) From time to time the Cairo Committee shall make such reports and recommendations

to the Board as are appropriate.

6) The President of the League is hereby instructed that pursuant to the provisions of Article IV, Section 9, of the constitution, he shall call special meetings of the Board of Directors at such times and at such places as the Cairo Committee shall in its discretion request.

7) The Cairo Committee shall have full power, through the General Manager, to call upon the headquarters office of the A.R.R.L. for such information, executive, technical and clerical assistance as it may require.

8) The Cairo Committee shall consider and at the earliest convenient time report to the Board concerning the advisability of employing such additional executive, legal, engineering and public-relations personnel as may be desirable to accomplish the purposes of the Board as now expressed.

9) There is hereby appropriated as of this date for the use of the Cairo Committee the sum of two thousand dollars (\$2000) for its necessary expenses; any balance unused to be returned to the surplus of the League.

On motion of Mr. Kerr, seconded by Mr. Andrews, unantmously VOTED that a committee consisting of Directors
Bailey. Roberts and K. T. Hill is appointed to make, at the
earliest practicable moment, a complete investigation of the
executive organization of the League, its system of accounting, the League constitution and by-laws; and report its
conclusions and recommendations by mail to the members of
the Board; and that the sum of five hundred dollars (\$500)
is hereby appropriated this date from the surplus of the
League for such investigation, any unused portion thereof to
be returned to surplus.

On the more effective employment of amateur frequencies, after discussion, on motion of Mr. Jabs, seconded by Mr. Culver, unanimously VOTED that the Board goes on record as recommending:

> That dummy antennas be used for testing not involving actual communication.

> That amateurs reduce power for local work in accordance with Sec. 324, Communications Act of 1934.

 That more diversified use of bands be encouraged by means of band-switching and similar devices.

and that the editor of QST is instructed to print therein information on reducing power for local work.

The Secretary's request for authorization to publish the position statement of the League annually, on motion of Mr. Bailey, seconded by Mr. Jabs, was laid on the table by unanimous vote.

On the question of the desirability of making the reports of the officers available to the membership, after discussion, on motion of Mr. Gibbons, seconded by Mr. Kerr, VOTED that the officers' reports shall be available to members immediately after the 1936 annual meeting and similarly each year thereafter, at the cost price to the League.

The Board recessed for luncheon at 1:10 p.m. reconvening at 2:35 p.m. with all directors present except the Vice-President and all officials in attendance except the General Council

On motion of Mr. Hill, seconded by Mr. Bailey, unanimously VOTED that the annual reports of the officers of the League shall be copyrighted.

On the question of interpreting Paragraph 2 of Article IV, constitution, regarding eligibility to the Board of Directors, on motion of Mr. Culver, seconded by Mr. Andrews, unanimously VOTED that this question is referred to the investigating committee which is to review the constitution.

On motion of Mr. Kerr, seconded by Mr. Caveness, unanimously VOTED that the hearty thanks and appreciation of the Board of Directors are extended to the owners and personnel of the A.R.R.L. Standard Frequency Stations.

Mr. Culver asked renewed consideration of the question of "family membership" and seconded by Mr. Reid, moved that the by-laws be amended by adding after By-Law 3 a new paragraph to be known temporarily as By-Law 3a, as follows:

3a. Provided that the member is the husband or wife, brother or sister, son or daughter, father or mother of another member living at the same address paying dues at the rate of \$2.50 per year, he may at his request pay dues of \$0.50 per year, in advance, but without the right to receive QST; said membership to be concurrent with that of the member receiving QST.

The yeas and nays being ordered, the said question was decided in the affirmative: whole number of votes cast, 14; necessary for adoption, 11; yeas 14; nays, 0. Chairman Maxim did not vote; every other director present voted in the affirmative. So the by-laws were amended as proposed.

On motion of Mr. Gibbons, seconded by Mr. Adams, unanimously VOTED that the Communications Manager is requested to change A.R.R.L. practice in message checking from the cable count to the land count.

On the question of the added interference and congestion in amateur bands caused by the drills of amateurs associated with Army and Navy networks, after discussion, on motion of Mr. Reid, seconded by Mr. Gibbons, unanimously VOTED that the Army and Navy are requested to remove their drill operations from the amateur bands.

The Secretary read communications received from San Diego (California) Radio Amateurs' Association, Eastern Branch Amateur Radio Telegraphers League, and Louis R.

Moved, by Mr. M. M. Hill, and seconded by Mr. Gibbons, that the Board reconsider its decision concerning the 14-me. 'phone allocation. The yeas and nays being ordered, the said question was decided in the affirmative: yeas, 8; nays, 7. Those who voted in the affirmative are Messrs. Adams, Caveness, Gibbons, Groves, M. M. Hill, Jabs, Maxim and Woodruff; those who voted opposed are Messrs. Andrews, Bailey, Culver, K. T. Hill, Kerr, Reid and Roberts. Chairman Maxim originally did not vote but, the result being a tie, then cast his vote in the affirmative. So the motion to reconsider was adopted. Upon reconsideration:

Moved, by Mr. Gibbons, and seconded by Mr. Groves, that the Federal Communications Commission be requested to open 14,100 to 14,300 kc. to Class-A 'phone operation. But after discussion the said motion was rejected. Moved, by Mr. M. M. Hill, that the Federal Communications Commission be requested to move 14-mc. 'phone to the low-frequency end of that band and increase the 'phone allocation to read 14,000 to 14,150 kc. But there was no second, so the motion was lost.

Moved, by Mr. Woodruff, that it be adopted as a working rule of the Board that any additions by directors to the agenda for annual meetings be added by the end of the first day of such meeting. But there was no second, so the motion was lost.

On motion of Mr. Woodruff, seconded by Mr. Roberts, after discussion, unanimously VOTED to adopt the follow-

ing as a regulation concerning the approval of division conventions:

In order to bring about uniformity in the method of handling A.R.R.L. division conventions in the future, it is suggested that when affiliated clubs or associations desire to sponsor such a convention, the question of approval be first submitted to the director of the division. This action should be taken as far in advance as possible, but not less than six months prior to the proposed date of the convention.

Such application for approval shall give the director as much information as possible to enable him to consider the application intelligently, and particularly shall give the following information:

- The date or dates upon which it is desired to hold the convention.
- (2) The place at which it is proposed to be held.
- (3) The clubs or associations who propose to sponsor it.
- (4) The names and addresses of the officers chosen to conduct the convention.

When the director is satisfied that the approval of such a convention will be for the best interests of all concerned he will forward the application to the A.R.R.L. headquarters at West Hartford for the formal approval of the Executive Committee. Upon such final approval the chairman or secretary of the convention committee will be notified by the headquarters office.

On motion of Mr. Woodruff, seconded by Mr. Groves, VOTED that the Federal Communications Commission is requested to amend its Rule 402 to provide that the stipulated three contacts with other amateurs constituting the proof of use necessary for the renewal of an amateur license must be by means of c. w. radiotelegraphy.

Moved, by Mr. Groves, and seconded by Mr. Adams, that alternate directors be permitted to sit at all Board meetings as non-participating observers at their own expense. But after discussion, the said motion was rejected.

At the request of Mr. Culver the Chairman directed the Secretary to respond to the letter of the San Diego Radio Amateurs' Association expressing regret at the inability of the Board to attend their radio amateur fiesta in July but transmitting the Board's good wishes. Moved, by Mr. Culver, and seconded by Mr. Caveness, that a headquarters representative be sent to the San Diego fiesta. After discussion the motion was rejected.

Moved by Mr. Culver, that a new A.R.R.L. division be created, to be known as the Southwestern Division, said division to consist of the Los Angeles. San Diego and Arizona sections of the Pacific Division as at present designated; that it be the order of the Board that a director be elected to serve for the term January 1, 1936, to December 31, 1936, and that subsequent to December 31, 1936 the term be for two years; that to this end By-Laws 4(a) and 18 are amended as follows:

In paragraph (a) of By-Law 4, change the stipulation of the Pacific Division to read "PACIFIC DIVISION, that portion of the state of California not included in the Southwestern Division, and the state of Nevada, the territory of Hawaii and the Philippine Islands." Add the following: "SOUTHWESTERN DIVISION, the counties of Imperial, Inyo, Los Angeles, Mono, Orange Riverside, San Bernardino, San Diego. San Luis Obispo, Santa Barbara and Ventura of the state of California, and the state of Arizona,"

In the first sentence of By-Law 18 add the word "Southwestern" to the list of divisions holding elections in each even-numbered year.

The yeas and nays being ordered, the said question was decided in the affirmative: whole number of votes cast, 15; necessary for adoption, 11; yeas, 14; nays, 1. Those who voted in the affirmative are Messrs. Adams, Andrews, Bailey, Caveness, Culver, Gibbons, Groves, K. T. Hill, M. M. Hill, Jabs, Kerr, Maxim, Reid and Roberts. Mr. Woodruff voted opposed. So the by-laws were amended as proposed and a special election ordered to choose a South-

western Division director for the year 1936.

Moved, by Mr. Culver, that WAC certificates be issued to all those who qualify for them, regardless of their affiliation or membership in any amateur organization, said certificate to be issued to members of the American Radio Relay League free of charge, and at a cost of fifty cents (\$0.50) to all non-members of the American Radio Relay League. But after discussion, with the permission of his second, Mr. Culver withdrew the motion. On further motion of Mr. Culver, seconded by Mr. Gibbons, VOTED that A.R.R.L. recommends to the International Amateur Radio Union that WAC certificates be issued to all those who qualify for them, regardless of their affiliation or membership in any amateur organization, said certificate to be issued to members of a member-society free of charge, and at cost to all non-members

Moved, by Mr. Culver, and seconded by Mr. Jabs. that this organization require that an application be filed by all applicants for membership in the organization, said application to show whether applicant is a holder of an amateur license, either station or operator, issued by the United States, the date of expiration of such license, and the call letters assigned to such station; and further that the membership files of this organization be kept in such a manner that the number of members holding such incenses can be readily determined. But after discussion, the motion was

rejected.

On motion of Mr. Culver, seconded by Mr. Gibbons, VOTED that additional QSL Bureaus shall be established to the end that there shall be one in every district in the U. S. and Canada and one for every A.R.R.L. section having its own international prefix regardless of whether included in one of the U. S. or Canadian divisions.

On motion of Mr. Culver, unanimously VOTED that the hearty thanks and appreciation of the Board of Directors

are extended to the QSL Managers of the League.

Moved, by Mr. Culver, that each QSL Manager be furnished a copy of each successive edition of the Radio Amsteur Call Book Magazine. But there was no second, so the motion was lost.

Moved, by Mr. Culver, that the sum of fifty dollars (\$50) be appropriated from surplus to cover the expenses involved in the mailing of traffic to China from the Philippine Islands, said fund to be administered by the S.C.M. of the Philippine Island section. But there was no second, so the motion was lost.

On motion of Mr. Gibbons, seconded by Mr. Culver, VOTED that the investigating committee previously appointed is requested to examine the desirability of making the technical editor of QST an officer of the League.

Moved, by Mr. Jabs, that the A.R.R.L. sponsor a campaign for new licensed-amateur members through QST and by enlisting the aid of the affiliated clubs and members. But there was no second, so the motion was lost.

On motion of Mr. Caveness, the Board adjourned, sine die, at 6:34 p.m. Total time of sessions, 16 hours, 48 minutes.

Secretary

Note
The F.C.C. has made the following addition to our Rule 402, providing for proof of use before renewals:
"This rule shall not prevent renewal of an ama-

teur station license to an applicant who has recently qualified for license as an amateur operator." Under the old rules many station licenses were issued without the holder being an amateur operator. As these station licenses now expire, some of the holders are qualifying as amateur operators and desire station renewal but are unable to satisfy Rule 402 because the applicant, lacking an operator license, has not operated his own station. Rule 402 was not intended to bar or delay such applications and for that reason the Commission has made the modification.

"Losses" We have met a few amateurs recently who were of the impression that, through a whole series of national and international radio conferences, the amateur has lost more and more of his frequencies, until to-day he possesses but a remnant of his former holdings. As a matter of fact there have been but two international conferences which dealt with amateur radio, one at Washington in 1927 which did change our bands, and one at Madrid in 1932 which made no changes. Commentators on this subject forget that both before and at the time that amateurs opened up the high frequencies, our only assignment in this country was the band 1500-2000 kc. The early amateur investigators of the higher frequencies operated under experimental licenses and the early transatlantic work was done either under such licenses or by virtue of special temporary permission, since amateur licenses granted no right to transmit below 150 meters. When we had uncovered the usefulness of the higher frequencies the League went to work to get assignments for amateurs and secured substantial allocations at 3500, 7000 and 14,000 kc. A.R.R.L. successfully defended these assignments through a whole series of national radio conferences which, during the period of several years when the radio law in this country had broken down, constituted the de facto radio administration. We were still enjoying their use at the time of the Washington conference and the United States government was willing that we continue in their possession; it made formal proposals to the conference to that end and valiantly supported that point of view. But unfortunately these allocations were purely a U.S. assignment and had no international standing, since this was the first international conference to consider amateur allocations and the first one to deal with the high-frequency part of the spectrum. Despite the efforts of the U.S., foreign governments would not agree to allocations of that magnitude for amateurs, and our 7-mc. and 14-mc. bands were reduced. They remain in precisely those figures to-day, the Madrid conference having made no changes in them. There has been no "series of losses", and the international amateur allocations have never had any other figures than those of to-day.

Any casual examination of the "wide Cairo open spaces" on either side of our Note crowded high-frequency bands gives any listening amateur the impression that adequate use is not being made of the fixed-service assignments and that there is room to spare, which we might well enjoy. There is room to spare if modern engineering considerations can govern the allocation question but the actual set-up constitutes a formidable obstacle to such an aspiration. It would be well for amateurs to have a better appreciation of the situation. The biggest difficulty is that inertia and national jealousies make impossible any truly scientific attack by international conferences upon the problem of a better arrangement of assignments in that service whose bands adjoin ours. An administration secures the right, on behalf of one of her nationals, to operate a station in the fixed service on one of these frequencies by means of a procedure known as notification to the international bureau at Berne. The bureau is notified of the frequency on which the station is going to work and the date when it is placed in service. There is involved a delicate international subject and it has never been thoroughly thrashed out but in general the system operates on a priority basis—first come, first served. The first station to notify its intention to use a certain frequency is regarded as entitled to protection against interference from all subsequent comers. There are, of course, many additional notifications upon the same frequency, and in fact some of the channels have a great number of stations "registered" upon them. In principle the second "registrant" is entitled to protection against interference from all subsequent ones, and they may be made to cease operation if they interfere with him, but he in turn may use the frequency only to the extent that does not interfere with those who notified before him. If there were twenty stations registered upon a frequency, the tenth in priority would be entitled to protection from the last ten but would have to respect the prior right of the nine who preceded him. Notifications have been filed on all the channels in the fixed service, many times in the case of some of them. We do not make a fair examination of the situation when we contemplate the large unoccupied regions on our tuners as we listen in at our individual stations, for an apparently unoccupied frequency may be in use in another part of the world and inaudible to us or it may be in use at a different time of day -yet all such use would be prevented by the assignment of such frequencies to amateur radio, which we must admit will effectively ruin a band for any other purpose! Those fixed-service frequencies upon which we hear nothing are "registered" upon and in all probability have active stations upon them somewhere in the worldstations which, by reason of their priority, may not be interfered with by subsequent comers.

Now if we propose to displace a certain group of fixed stations on the ground that there is adequate room for them elsewhere, we immediately encounter not only inertia and reluctance but opposition that has a certain measure of justification behind it for the reason that every such displaced station would come as a late registrant upon his new frequency and would have the right to operate only to such an extent as did not interfere with those who had previously established their services upon that frequency and so notified the Berne Bureau. International jealousies do not permit the rational contemplation of complex working agreement for time-sharing between thousands of station operators in every part of the globe. Yet any plan by us to expand our bands inevitably involves the displacement of scores of stations in the fixed service. Some of them are of no importance or could readily double up under the same administration, but some of them are of high power and very important and have to be given clear berths. But the priority of the little stations of the little nation is just as good internationally, and they can be depended upon to holler their heads off to that effect. So you see, OM's, it isn't going to be all cakes and ale.

Strays 🐒

We still hear of amateurs who, when they want to set up a demonstration amateur radio station at an exhibition or fair or something of that sort. make application for a new license or ask for the special temporary transfer of some existing license to the exhibition location. This is a heritage of the old days, before the provision of last October permitting every amateur to operate a portable. Such a request is now unnecessary and simply invites trouble. All that is necessary is for the amateur who is to assume responsibility for the new station to notify the Radio Inspector that his call will be used as a portable at suchand-such a location between such-and-such dates. One of the purposes of the portable provision is to save the Commission the necessity for issuing these special temporary permits. Amateurs therefore may simply move, notify, and GA-remembering to sign the dizzy portable indication.

A nickle and a trip to the nearest auto-supply store will bring you a rubber accelerator pad which can be slipped over the knob on the receiver tuning dial to give a better vernier tuning ratio and keep your fingers from being cramped on the small knobs usually attached to dials.

--W6KBY

EXPERIMENTER



'Phone Monitor-V.T. Voltmeter

A COMBINATION 'phone monitor and vacuum-tube voltmeter using a single tube of the duo-diode—hi- μ triode type is shown in Fig. 1, the circuit being suggested by Wolcott Smith of the F. W. Sickles Co., Springfield, Mass. The input circuit is arranged so that the diode rectifier portion may be cut in or out of the circuit by means of the switch S_1 ; with the diodes cut in for monitoring, the triode section of the tube is used as an audio amplifier. Switch S_2 , in the plate circuit, cuts in either the headphones, for monitoring, or the 0-1 milliammeter, for voltage measurement.

For voltage measurement the "B" supply should be 100 to 135 volts from a source having good regulation—3% or better—such as batteries or a "B" supply of ample current capacity. Since the maximum current change is small—not over 1 milliampere—it should not be difficult to maintain sufficiently good voltage regulation with a "B" power pack. To use the tube as a voltmeter the 500-ohm variable cathode resistor, R, should be adjusted so that the plate current is 0.1 ma.

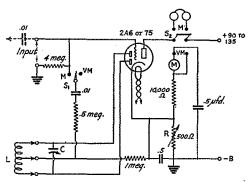


FIG. 1—COMBINED V.T. VOLTMETER AND PHONE MONITOR USING DUAL-PURPOSE TUBE *For best results the lead to the triode grid should have low capacity to ground and other parts of the circuit. The milliammeter M is a 0-1 mil instrument. The 0.01-µfd. condenser shown dotted at the input terminals is used as an insulating condenser when a.c. measurements are being taken from a source which also has a d.c. potential across it.

with the input terminals shorted. With 90 volts on the plate, the milliammeter will read full scale when a signal of approximately 2.5 volts is applied to the input terminals. With 135 volts on the plate the full-scale reading will be obtained with a signal of approximately 2.0 volts. The voltmeter

may be calibrated in comparison with a known source of voltage.

For monitoring, a pickup coil of suitable inductance is plugged across the tuning condenser C, the circuit being designed to resonate at the operating frequency. Constants are not critical, a 100- $\mu\mu$ fd. tuning condenser and coils having sufficient inductance to tune to the operating frequency being suggested. A coil consisting of 40 turns of No. 24 d.s.c. or s.c.c. wire on a 1-inch form, tapped at the center, will be suitable for the 3900 to 4000-kc. band with a 100- $\mu\mu$ fd. tuning condenser.

Time Delay Relay Using a 45 Tube

Usually the radio amateur is not in a position to indulge in apparatus which is not actually necessary, but would be desirable. It has been my good fortune, I believe, to discover a very

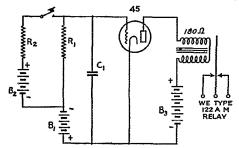


FIG. 2—TIME-DELAY CIRCUIT USING A TYPE 45 TUBE

The time constant in the grid circuit regulates the time of opening and closing of the relay. Circuit constants are discussed in the text.

simple circuit that can be constructed from miscellaneous parts to be found around any amateur's station.

Fig. 3 shows the arrangement of the circuit. Briefly, its operation is as follows. The battery B_1 is of sufficient value to bias the tube so that the plate current is zero, with the key open. The battery B_2 is of the same value as B_1 so that when R_2 is zero the bias on the tube is zero, thereby increasing the current in the plate circuit. The battery B_3 has a voltage of about 90 volts to give a current flow of 40 mils when the resistance of the relay is 180 ohms and the bias zero. The relay used in my experiments was a 122AM Western Electric, which would close with a current of 28 mils and open when the current dropped to 14 mils.

I found the best operation when R_1 was varied in steps of 1 megohm from 1 to 8, R_2 was 500,000 ohms and C_1 varied between .25 and 6 μ fd.

When R_1 was 5 megohms and R_2 100,000 ohms, it took longer for the relay to open than it did to close using any value of capacity within the limit stated. When R_2 was increased to 500,000 ohms, it took longer to close the relay than it did to open it, of course varying again depending upon the capacity used.

There are a great many variations of the application of this circuit and, of course, other tubes might be used in place of the 45. If one should experiment with this circuit he will find a great many uses to which it can be put in the operation of a transmitter or receiver.

The maximum time delay on closing was $16\frac{1}{2}$ seconds when R_1 was 5 megohms, R_2 50,000 ohms and C_1 6 μ fd. The opening time for this same arrangement was $7\frac{1}{2}$ seconds. The greatest difference obtained in the other direction was 9 seconds to open with $1\frac{1}{2}$ seconds to close, when R_1 was 5 megohms, R_2 100,000 ohms, and C_1 6 μ fd. The two times were practically the same, about 8 seconds, when R_1 was 8 megohms, R_2 500,000 ohms and C_1 4 μ fd.

— William P. West Franklin Institute, Phila., Penna.

Type 59 Tube as Inverted Amplifier

Readers will recall the description in QST some time ago of an "inverted" amplifier circuit in

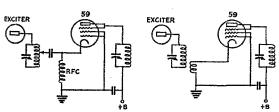


FIG. 3—INVERTED AMPLIFIER CIRCUITS FOR THE 59 TUBE

These circuits require no neutralization for straightthrough amplification. The tube connections are those used for Class-B work.

which certain types of triodes or other nonscreen-grid tubes can be used as straight amplifiers without neutralization. A letter from R. P. Austin, W3EVA, suggests that the Type 59 tube offers certain advantages for use in this type of circuit since its cathode is indirectly heated, thus avoiding the necessity for filament chokes capable of carrying the comparatively heavy filament current taken by most tubes. We quote below from his letter:

"In connection with inverted r.f. amplifiers I thought I might pass on a bit of data that I don't

¹ Romander, "The Inverted Ultraudion Amplifier," QST, September, 1933.

recall having seen incorporated in the original article. No doubt the necessity for somewhat cumbersome r.f. chokes in the filament circuits has prevented wider use of the circuit.

"For a portable transmitter where space and weight are at a premium the 59 tube can be used with very satisfactory results, the tube being connected for Class-B service. The simplicity of an amplifier of this type should prove quite attractive. There is also a great possibility for this type of amplifier for 28 and 56-mc. equipment. Although I haven't tried the idea on these frequencies it has been in use on frequencies as high as 23 mc. commercially.

"For a single-ended inverted 59 amplifier the only equipment required is a suitable tank circuit and blocking capacitor. Aside from this there is nothing else except the incidental hardware. Bias and neutralization are not to be considered, so for the portable job what could be sweeter?

"I haven't tried the idea for doubling but it should do the trick. The only problem is that of correct bias for this service, which should be an easy matter to determine. No bias is necessary where the tube is used on the driver frequency, since the 59 is designed for zero-bias operation when properly connected."

Suggested circuit diagrams are given in Fig. 3. That at the left is for ordinary capacity coupling; that at the right for inductive coupling, using a few turns in the cathode circuit as the coupling coil. Because of the high amplification factor of the tube connected for Class-B service and conse-

quent low grid impedance, it is desirable to have a step-down ratio in the coupling transformer.

Using a Voltmeter as an Ohmeter

Articles on the use of a low-scale milliammeter in conjunction with shunts and multiplying resistors as a multi-scale instrument have appeared in past QST's. Many

experimenters do not know that such an instrument, or any sensitive voltmeter for that matter, may be used as an ohmeter without altering it in any way. All that is required is a source of e.m.f., such as a 22½-volt battery, and a knowledge of the combined resistance of the meter and the multiplier being used. Choose a voltage scale that will give nearly full scale deflection when measuring the voltage of the source. Call this reading V_{ϵ} . Then insert the unknown resistance, R_{ϵ} , in series with the meter and source and note the reduced reading which we will call V_{ϵ} .

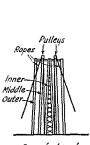
Then
$$R_{\pi} = \frac{(V_{i} - V)}{V} R_{m}$$

where R_m is the total resistance of the voltmeter at the particular scale being used.

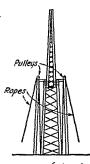
The formula can be explained as follows:

The difference between the readings V_i and V

represents the voltage drop across the unknown resistance. This drop is the product of the unknown resistance and the current flowing through it. $V_i - V = I \times R_x$. If we divide the voltage drop by the current, we have the resistance. Since the unknown resistance and the meter are in series, the same current flows through each. The current can be determined from the meter reading as follows:







Ropes fastened to bottom of section

FIG. 4—RAISING A SECTIONALIZED TOWER BY MEANS OF ROPES AND PULLEYS

$$I = \frac{V}{R_m}$$

Substituting, we have $V_{i} - V = \frac{V}{R_{m}}R_{x}$

and solving for R_x , we have

$$R_x = \frac{V_{\ell} - V}{V} R_m$$

Where greater accuracy is desired, the resistance can be approximated as above and then a scale chosen so that the resistance of the corresponding multiplier is as near as possible to that of the resistance being measured. If the resistance is high, the source of e.m.f. may then be increased to give large scale deflections and permit more accurate readings to be taken.

-KA1NA

Raising a Sectionalized Tower

As everyone who has tried it knows, raising a mast of the order of sixty or eighty feet long in one piece is an awkward proposition, even though the radio club turns out en masse to help. One way of simplifying the job was devised by Dr. H. K. McWilliams, of Waller, Texas. His mast is 60 feet high, but the ease with which it went up leads him to believe that an 80 or 100-foot tower could be handled equally well.

The mast—actually a tower of square section, tapering from a width of 30 inches at the bottom to 4 inches at the top—was built complete on the

ground, using " 2×2 's" as the corner members with lattice cross bracing. It was divided into three sections each approximately 20 feet long, the sections being bolted together with appropriate overlap. When finished, the three sections

were unbolted and the two upper ones telescoped into the largest, or bottom, section. Since the total height of the "collapsed" tower was only about 20 feet, this was raised easily. The bottom section was then guyed at the top. By means of a ladder, pulleys were then fastened to the upper end of the middle section, ropes being run through the pulleys from outside the tower down through the middle section to ground, where the ropes were tied to the bottom of the inner section. Pulling on the ropes then raised the inner section up through the middle; when pulled up to the right height the ropes were fastened securely and the upper and middle sections bolted together. The two left-hand drawings in Fig. 4 illustrate this procedure. The pulleys were then moved to the top of the bottom section, the ropes fastened to the bottom of the second

section, and the upper part of the tower pulled up into place and bolted.

Guys are provided at each joint. Higher towers could be raised by providing additional 20-foot sections and following the same procedure. Dr. McWilliams' tower, although constructed of light material, has successfully withstood several Texas gales.

Inexpensive Fuses

Every amateur knows the desirability of protecting his equipment from accidental shorts and overloads.

A very satisfactory low-priced fuse, which can be "tailored" to fit practically any amateur application, may be made by procuring some lug terminal strips. These are sold at a very reasonable price and can be had with from two to six

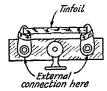


FIG. 5—HOMEMADE FUSE FOR TUBE CIRCUITS

The tinfoil should be pulled through the lugs and wrapped cround them for connections. The width of the foil strip determines the current at which the foil will melt.

lugs. The fuse material is "Christmas Tree" tinsel or even the tinfoil from the popular brands of cigarettes. The strips of this material are fastened to, and wound around the lugs as shown in

(Continued on page 84)




Amateur Radio STATIONS



W3SI, Harrisburg, Pa.

W3SI, the station of Charlie Myers, is located at 3747 Derry Street, Harrisburg, Pa. The shack is situated at the edge of the city allowing the antennas to be in the open. Myers also operates W3CCF, the first American station to be awarded the WAC on 'phone.

Three transmitters were used at W3SI during the International Contest. Plate voltage for all transmitters is obtained from three power supplies. The smallest furnishes 800 volts at 300 mils



ONE COMPLETE TRANSMITTER AND ANTENNA SYSTEM PER BAND

This station, with Myers operating made a world's record score of 41,000 points in the recent DX contest.

and operates the crystal and doubler stages. A 2000-volt supply furnishes power for the driver stages and, when using phone operation, the modulators. The supply for the final amplifiers uses a 4.7-KVA transformer giving 4000 volts, this is rectified by two 872A tubes.

The 14-mc. rig uses a 47 crystal oscillator on 3.5 mc., two doubler stages with 825's, an 841 buffer, a 203-A driver and push-pull-parallel 852's in the final.

The 7-mc. transmitter uses a 47 crystal oscillator, an 825 doubler, 825 buffer, an 852 driver

and push-pull 204-A's in the final. Both transmitters use link coupling throughout.

The 80-meter rig uses two 852's in a push-pull tuned grid -fixed plate self-excited circuit. This was assembled just for the tests to keep from changing coils in the 20-meter rig which normally operates on bands. Thus. change of transmitters and bands is accomplished by means of a three-pole switch



CHARLIE MYERS, W3SI

in the high voltage leads from the three power supplies. Seven crystals located in various parts of the band enable the operator to take full advantage of the QML, QLM, etc., signals used by the foreign stations.

The receiver is a superhet using a pre-r.f. stage and a crystal filter. The receiving antennas are connected to a multi-pole switch which allows the operator to select the one giving the best signal. The receiving antennas are as follows: a single wire 120 feet long and 75 feet high, a single wire 450 feet long sloping from 75 feet to 20 feet, a single wire 75 feet long and 15 feet high, a 40-meter doublet with twisted transmission line, a 20-meter Johnson "Q" antenna with a transposed transmission line. (This antenna is switched from transmit to receive by a relay actuated by the power switch on the final plate supply.)

Too much cannot be said about the "Q" antenna as its performance is remarkable both in boosting the signal and dropping the noise level. Auto noise has always been very bad, the shack being located along a main highway. Many antennas were tried but the "Q" was found superior to the others. It is erected 75 feet in the air

(Continued on page 64)



OPERATING NEWS



Conducted by the Communications Department

F. E. Handy, Communications Manager

E. L. Battey, Asst. Communications Manager

95.06% of the registered interest of amateur radio operators is in our four lowest-frequency bands. The remaining 4.94% interest is entirely in the ultrahigh frequencies, mostly in 56-mc. 'phone work. 15.2% of all amateur 'phone work is now conducted on 5 meters.

The 56-mc. operator, just like any other amateur operator, is required by the Federal Communications Commission to log every transmission. Neglect in keeping proper station records invites difficulties with the F.C.C. Suppose that you get involved in an F.C.C. check-up, either on your station, or in connection with running down bootleg 56-mc. operation of some station operating in your locality (quite a common activity if we are to judge by the number of unlicensed fellows apprehended mentioned in F.C.C. minutes!). What if your log fails to show stations called and worked confirming your actual operation, or what if you are unable when called upon to produce any log at all? Should your call be "borrowed" and you find yourself confronted with a "situation," a complete record of all actual operation of your station would be invaluable.

Paragraph 386 of the F.C.C. regulations specifically informs every amateur of the things that must be noted when log-keeping: The date and time, the name of the operator, each call made (whether station was worked or not), the input power, the frequency-band, and the location of portable or portable-mobile ham station. The Communications Act gives the F.C.C. the authority to suspend operators licenses for up to two years in addition to liability of punishment on conviction of violation of F.C.C. regulations "by a fine of not more than \$500 for each and every day during which such offense occurs"!

We mention all this not to stick up for the logic or justice of paragraph 386 and its manifold sections, but to tell you that there is a regulation, to point out that it is one of the easiest to enforce, and that more-than-adequate penalties are provided. It comes to mind right at this time when we notice hams operating portable-mobile rigs without keeping any proper log of the transmissions made!

Many amateurs are, for their own convenience, keeping a separate and additional log book for recording their portable and portable-mobile ham work. Of course any form of log from notes on a scrap of paper to the most elaborate document will cover the necessities as long as the data on every point the regulations cover is there! However, the book form is best since it has substance enough to support the pencil without backing, and no loose leaves to get lost or misplaced. Why risk suspension of license, or invite the other penalties by failure to keep a proper full record of portable work? Most of us have a good log at the fixed station at home. It saves time and keeps one from forgetting to have one log for the home (base) station and a separate log for the portable rig.

The June 8th-9th Third Annual Field Day is announced elsewhere in these columns. This will be a great Field Day. Don't miss out on it. The winners have previously used 3.5- and 7-mc. portables although increasingly good work has been done on 56 mc. each year. We hope everybody will complete a good portable (it may be 56 mc, or any amateur band) and profit fully from the experience and operating afield that goes with this activity, dedicated to the emergency-preparedness of all us amateurs. In concluding, let us remind you again of the necessity to "keep a log." The second log book is the best way to avoid forgetting, as well as to keep from soiling or mutilating the regular log by rough

handling. It's a good rule to keep this second log always with the portable rig . . . and wherever the set goes, the log book must go also!

SILENCE THE 5-METER BOOTLEGGER!

This summer should be a great year for 56-mc. fun for all concerned. We expect to see bona fide ham interest in 56 mc. top all previous records. Perhaps that 4.94 % u.h.f. interest figure which we mentioned as the proportionate amateur interest in these regions will already be obsolete by the time you read this.

Along with the legitimate amateur interest we note with some concern that sub rosa unlicensed 5-meter "broadcasting" seems to be greatly on the increase, too. In fact one of the F.C.C.'s field force engaged in running this bootleg operating down gave us some facts. In some big cities there are two 56-mc, illegal stations to every licensed amateur 56-mc, station!

Only 30% of the stations one good Pittsburgh amateur worked recently on five meters were licensed amateur stations! Seventy-six different stations were worked, and of those unlicensed it was ascertained that over half do not even try or care to try to obtain licenses. At present about two hundred stations are estimated to be operating in the Pittsburgh district, about eight of them using linear oscillators and five employing m.o.p.a. jobs. The unlicensed jobs are usually of the poorest quality. It is believed that this situation is entirely representative of that which obtains in other large cities.

Interference from these bootleggers is a nuisance. Federal Communications Commission efforts are largely effective in silencing these unauthorized stations as fast as located, the chief delay in many instances being that of running down the pirates by someone with a badge of authority. Page 45, February 1935 QST, and page 7 of May 1935 QST, covered our personal and club responsibilities in taking care of 56-mc, unlicensed operators in each locality. It is strictly up to us individually whether we will continue to tolerate trespassing in our all too-narrow bands on the part of large numbers of B.C.L. novelty-seekers who have neither the qualifications, or the ability, or the desire to acquire same, to make the grade and become real amateurs by learning the code and training themselves in operating technique, which as well as snapping switches on transceivers, is required to make one of potential value to Uncle Sam, and to warrant his recognition in the granting of all-important station and operator licenses.

To help ourselves we have only to cooperate with our U. S. Radio Supervisors and the field offices of the F.C.C. After information and advice has been freely tendered these 56-mc. bootleggers without result, the sensible course is to tell the story to one's Supervisor to get relief. After all we are the folks who are going to get hurt if this situation is allowed to get out of hand. Local monitoring of our bands, giving of uniform advice, and equitable handling of cases is interesting work best carried on by your local amateur radio club. Inquire there what is being done about this subject. Pool information on 'call bootlegging' there and turn it over to those the club has in charge of this work. If nothing is being done there to maintain our amateur bands for amateurs, it is time the matter was put forward for discussion.

---F. E. H.

The 1935 160 Meter DX Tests

HERE is a summary of my results in this year's 1.75 mc.

The following stations were heard at G2II: VE1EA. W1GBD, W1DBM, W1BB, W1BKL, W1DVC, W1HVF, W2BFA, W3CWG, W3AJS, W8ASI, and W8UV.

W1BB (500 watts input) was the most consistent W station heard. His sigs were a solid R8 for long periods on some mornings, and very pleasant to read, being quite free from severe fading. W1DBM was unfortunately unable to be on for more than one week end during the tests, but on that one occasion he was a good R8 (Feb. 10th). If he had been able to be on consistently, I feel sure he would have rivalled W1BB for being the best W station.

W2BFA was the second most consistent W here. This is most remarkable since his input was only "thirty to forty watts to two '47's in the PA of a CO-PA transmitter!" W1BKL was R7-8 on one occasion, and R4 on another, but

was not heard consistently.

On Feb. 10th at 06.25 G.M.T., I was successful in contacting W1DBM, who gave me R 2/3 QSA2. This was the first W-G contact of the season, as far as I know. On March 10th I QSO'ed VEIEA for three quarters of an hour. His average strength was R4, QSA 3/4, and mine R3, QSA3. I was successful in receiving his contest number, but was not taking part in the contest myself. VEIEA's input was 72 watts during our QSO. Some G hams have told me that my contact with VEIEA was the first G-VE contact on 1.75-mc. band. All G stations are prohibited to use over 10 watts on the 1.75-mc. band.

After all 25 watts is not exactly high power, is it? As far as I know I was heard by VEIEA, W1DBM, and W2BFA, who have written to me with reports. W2BFA and W8UV both tell me that quite a number of W stations were calling me on March 10th when I was working VEIEA, but as I didn't tune off him I missed all their calls. This was unlucky, as G6OK about one and a half miles from my location, could hear W2BFA and W8?? calling me, but didn't like to QRM my QSO with VEIEA to tell me. W2BFA said W3AJS was calling me on March 2nd and 3rd.

G60K was heard by W8UV, and G5WU by VEIEA, but unfortunately proper contact was not established in either case. G60K was using an input of 8 watts when heard by

W8UV!!

My sigs were heard in CT3 (Madeira) during the tests, by G5MP who is staying there. When I heard W8UV on March 3rd, he was working W6DIO, thus W8UV's 1.75 mc. sigs were being heard 3000 miles east and west of his QRA at the same time!

The tests were from 5 a.m. to 7 a.m. English time so we G's have to be very firm with ourselves to get out of a warm bed at that time on a winter morning! In addition to getting up at 4:30 a.m. each morning of the tests, I had to walk about a quarter of a mile to my shack, which is situated on a hill some distance from my home. It can be very cold at that time on a February morning in North Wales, but it was well worth it to get the thrill of hearing stations from across the Atlantic on "160"!

I think I can call myself quite a "hard boiled" DX man, having WAC and 60 countries on 7 and 14 mcs. and skedded Arctic Expeditions, etc., but I have never had a thrill to touch the one I got that morning when I worked W1DBM on 1.75!

You might be interested to know that when conditions were bad, and no W stations audible, they would suddenly appear for about 10 minutes just at sunrise here, and then fade out. Under normal conditions signals reached a maximum at about 05.30 G.M.T., and then gradually diminished until sunrise. On one occasion, however, W1BB was heard 35 minutes after sunrise. G6OK's remarkable feat was accomplished just at sunrise, but unfortunately severe QRM from VE fone prevented W8UV from getting G6OK's report, and when QRM had stopped, the sun was up here, and all was dead!!

In my opinion (and G6OK, G5WU, and G2DQ agree) it would be better to start the tests in the middle of January next year, and end in the middle of March. In late March the sun is rising at about 0600.

Next year I am going to try to persuade CT3, CT2, and VO hams to take part in the tests, using as much power as possible. The VO hams should stand a good chance of getting over to G, while the CT2's, out in the Atlantic, could possibly hear both sides, and QSP reports across.

In the 1800-2000-kc. fone band, I heard some W fone hams, but didn't identify them, as I was too busy logging the stations in the 1715-1800-kc, band who were calling specially for our benefit, 73.

ecially for our benefit. 73.
——David S. Mitchell, G&II

More on the Duluth Sleet Storm By C. R. Johnson, W9HZ

THE morning of March 5th found the Northwestern Bell Telephone Co., the Western Union, Postal Telegraph, and all brokerage houses without wire service out of Duluth. All of the hams awoke to find Zepps and Hertz antennas draped over clothes lines and lying peacefully on the ground. Besides, the greater majority of the hams were without 110 volts a.c. Those who did have power, could not rely upon the supply as power lines were crashing down all through the day.

The first Duluth hams on the air were W9GRH and W9KRH. These two stations handled important Associated Press traffic before falling power lines interrupted their power supply. W9HZ. Duluth, dismantled his transmitter and hauled it to the downtown telephone office where constant 110 volts a.c. was available. A novel type of remote receiving system was used. Because of heavy QRN in the downtown section of the city, a battery SW5 was set up at the transmitter location of the local police radio station on Minnesota Point. The output of this receiver was fed by direct phone line to the operator at the transmitter. Of course the receiver had to be tuned but this was taken care of by whoever was the operator on watch at the police transmitter. W9BHH, W9HZ, and W9KNR alternated as receiver tuners. W9HZ was in operation at about 11:30 a.m. March 5, 1935, it maintained schedules until 5 p.m. March 6, 1935, when commercial services reestablished circuits to the outside world. Much vital traffic was handled for the Associated Press, Western Union, Northwestern Bell Telephone Co., Minnesota Power & Light Co., the Soo Line Railroad, the Northern States Power Co., and the Northern Pacific Railroad. Operators at W9HZ were: W9CDV, W9GKM, W9BHH, W9HZ, and W9KNR. Schedules were kept with W9LIP at St. Paul, W9HCC at Minneapolis, W9BN at Minneapolis, W9IDJ at Two Harbors, Minn.; W9HDD at Paynesville, Minn.; W9HDP at Superior, Wisc.; W9KRH at Duluth, W9EQR at Minneapolis, and W9GYH at Leoneth, Minn.

W9HDP-Had constant power and no difficulty with antenna, but was unaware of the emergency until 2 p.m. March 5th. He handled traffic for Amer. Tel. & Tel. Co., Minnesota Power & Light Co., and also personal messages. Schedules were kept with W9HRB at St. Paul, W9GBN at Crosby, Minn., W9HZ at Duluth, W9LEX at St. Paul, and W9NNO at Minneapolis. W9DXI, Superior, Wisc.—Tried battery powered rig but was unable to contact outside. W9KRH, Duluth, Minn.—One of the first stations on the sir. He had to reërect his hertz, stand for several power in-terruptions but came through with colors flying. Thirty-five messages were handled by W9KRH, their classifications:
Associated Press, United Press, Postal Telegraph, and Personal. Schedules with W9HCC, W9CYX, W9FTJ, W9GQP, W9IDJ, W9HDN, W9CGO, and W9GBN, W9SLL, Duluth, Minn.-This station was on the air from noon March 5th until 6 o'clock that evening. He had difficulties with falling antennas, and frequent power interruptions. His traffic: Ten very long copyrighted Associated Press dispatches for the local papers. His schedule was with W9IBD at St. Paul. W9ASQ, Superior, Wisc.—This station was without an antenna but a temporary one was strung in the attic. Seventeen messages were handled, details as to schedules not known. W9ELE, Duluth, Minn.—This station was on the air from 1:30 p.m. March 5th until 9:30 p.m., of the same date. During this time an antenna was rebuilt, one xtal was

broken, and four messages were handled. W9RPK, Duluth, Minn.—This station had to erect a new antenna. Three messages were handled via a schedule with W9HGN. W9RZY, Superior, Wisc.—This station handled one message with W9ENE of Ashland, Wisc., for the Northern Pacific Railroad. W9HDN, Nopeming, Minn.—This station is located at the Nopeming Sanitarium about twenty miles from Duluth. W9HDN had no telephone connections with Duluth but gave valuable aid by gathering incoming traffic and relaying it to Duluth stations on schedule. W9HDJ, Two Harbors, Minn.—This station was the only contact for the city of Two Harbors with the outside world. Important traffic was handled for private concerns and the Northwestern Bell Telephone Company.

The Duluth and Superior Amateurs wish to express their appreciation for the wonderful cooperation received from the outside stations during this emergency. The most outstanding work was done by the St. Paul and Minneapolis hams. Outstanding among these were WellP and W9HCC. W9LIP stayed with W9HZ continuously from noon, March 5th, until midnight the same evening. During this time traffic was moving in one continuous stream between these stations. Many thanks W9LIP. W9HCC also handled a lion's share of the traffic. After maintaining an all day schedule with W9KRH, Duluth he took over W9LIP's schedule with W9HZ. Rumors also have it that when he heard of the QRR, W9HCC made the seventeen-mile trip from downtown Minneapolis to his home in twenty-one minutes. Hi

DX Notes

SUIRK is a new station at Port Said, Egypt. Watch for SUIRK 1600 to 1800 G.M.T. on 14,200 and 7100-kcs. W9FLH was QSO XU6F on 14 mc. at 7:30 a.m. C.S.T. April 29th. QTH: Fung Him Aviation School, Liuchow, Kwangsi, China. Frequency was about 14,300-kc., d.c. note. . . Believed to be the first QSO between the W9th district and Palestine occurred when W9FLH worked ZC6FF last summer. . . W7BB will be signing K7BB at Mist Harbor, Alaska (in the Shumagin Islands) after May 15th. Look for him on 7050 kc., 1000 cycle note. . . NX2Z, the only permanent station in Greenland, was worked by WITS at 10:00 a.m. E.S.T., March 17th. NX2Z is on about 14,010 kc. each Monday, Wednesday and Friday at 3:00 p.m., E.S.T. .. W9FDL recently worked HC1FG on 3.5-mc... W8BDV, Auburn. N. Y., has been heard in the Canary Islands on 1777 kc. by G5MP. . . During December '34 width, Rumford, R. I., was heard on the 1.75-mc. 'phone band by G5BI and BRS-1422... Worked by W2GWE during the DX contest was TF3LX, Reykjavik, Iceland. Frequency was close to the 7000-kc. edge of the band. TF3LX operator has been in that "north country" for twenty years and can copy 40 w.p.m. . . W2AEW was QSO IIIY on about 14020 kc. IIIY is on every night and is anxious to QSO K4 and K5 stations. He has a d.c. note. . Ohio, sends some interesting items: He worked FBSC on 14 mc, the long way around at 11:15 a.m. E.S.T. He has been working such stations as VS6AQ, VS6AG, both 14275 kc., PK3ST 14150 kc., OM2RX 14220 kc., KA1CS 14250 kc., XU6F 14250 kc. Among the J's heard best at W8ZY are J2HG 14380, J5CE 14350, J2HJ 14330, J2LU 14110, J3DE 14230, J2GX 14330. These stations are coming through regularly from 1200 to 1350 G.M.T. along with ZLs and VKs. The latter are also fine from 10:30 p.m. to midnight E.S.T. On May 5th WSZY worked VK2EO both ways around. FB8C makes 91 countries worked at W8ZY . . W3UVA has also worked VK2EO both ways around on 14-me. . W8CNC, Ohio, worked ZL4AI on 3.5 mc. at 3:00 a.m. E.S.T., March 14th. ZL4AI's frequency is approximately 3527 kc. W8CNC reports VK and ZL signals coming through very well on 3.5 mc. from about 2:00 a.m. to 6:00 a.m. E.S.T., VK3WR coming through QSA5 R7 plus almost every morning on 3575 ke. W8CNC has worked all continents on 3.5 mc. since December 9, '34, and has worked 52 different stations on that band. . A nice bit of 14-mc. 'phone work is reported by ex-VE3LJ. He was visiting HP1A in Panama City. Hooking VE3HE in Toronto he gave him a message for delivery; VE3HE phoned the message and gave HP1A the reply, all within 31/2 minutes. . .

W1LZ, Somerville, Mass., worked all continents on 14 mc. on May 5th. Stations worked and time worked: 12HG 0836, ES7C 0900, LU6AX 1825, VK4AP 0850, FMSCO 1800, VO1P 1840. . .

"CQ DX"

By Duane Magill, W9DQD*

The following contribution by Mr. Duane Magill, wins the C.D. article contest prize for this month. Your articles on any phase of amateur communication activity are likewise solicited and may win you a bound Handbook, six logs, or equivalent credit applied toward other A.R.R.L. supplies. Let us have your article, and mark it "for the C.D. Contest," please.

- F. E. H.

CQ DX is a mighty common call on the 7- and 14-mc. bands, and a most useful one, too. But perplexing sometimes, for all that, since probably no two hams would agree exactly as to just what constitutes DX. It is in the hope that some definite standards as to DX can be evolved that this article is being written.

Consider this case, for example: I am listening in the 7-mc, band, and hear a K6 call CQ DX. Puzzle: am I, a W9 but near the W6 line, DX in Hawaii? I hardly know whether to call him or not, for while some K6's would no doubt welcome W9 with open arms, others would feel disgusted, resentful that I had wasted their time by butting in. Again: is Colorado DX in, say, Central Mexico? I doubt if any W is exactly what an X1 has in mind when he calls CQ DX, yet such QSOs count in the International Contests, and many W's consider Mexico fair game when hunting DX. Obviously, some sort of more exact criterion as to what constitutes DX is demanded.

Now, to start off, I think we will all agree that stations inside the same country are never DX to each other, and of course this rule would apply throughout the whole W/VE area as well. It is granted, of course, that many interesting QSO's over considerable mileage can be had within some of the larger countries; still, such contacts are not what the areage amateur has in mind when he thinks DX, and he has a perfect right to feel resentful when he gets an answer to his CQ DX from within his own country.

Now we are beginning to get somewhere, but let us carry the investigation a bit further. France and Spain, say, are not the same country, yet contacts between them are certainly not DX. Obviously, some sort of mileage limit is needed in addition. After thinking the matter over quite carefully, I have come to the conclusion that 2,000 miles is the best all-around division to use in dividing DX from non-DX. It is obvious that no definite figure will be entirely fair in all possible cases and with all amateurs, yet a definite figure is necessary, and 2,000 miles and over constitutes DX to most of us. Another advantage in using this figure is that 2,000 English miles is roughly the equivalent of 3,000 kilometers, giving amateurs in countries using the metric system an equally satisfactory round number to use.

And thus we have quite simply arrived at a reasonable solution of the problem of just what is DX. Next time you hear a station calling CQ DX, ask yourself these two questions: is he outside my country? Is he more than 2000 miles (or 3,000 km.) away? If the answer to both questions is "yes," then well and good, and let no ham feel offended if he gets answers on that basis. If the answer is "no," then heave a sigh of regret and look for somebody else. And if any amateur does not care to work stations on such a basis, then let him be more specific, and give the prefixes of the countries he does want to work. In nearly all cases, however, I feel that this method of defining DX will work satisfactorily, and will result in more pleasurable DX work for everybody concerned.

^{*730} N, 6th St., Grand Junction, Colorado.

Briefs

W5AEB, Brian, Texas, and W8EFX, Wilkinsburg, Pa., some time ago played three games of chess on 14-mc. 'phone. The series started about 2:00 p.m. on a Saturday; one game and half of a second were played the first afternoon; the second game was finished and the third played the next day. Total time for the games was about seven hours. W5AEB won two games; W8EFX won one.

W9CVL tells of some interesting 'phone work he intercepted on 14 mc. one afternoon. It was a five-way, three-band hook-up consisting of W2TP, W6CNE and K6CMC on 14 mc., K6BAZ on 3.9 mc., and W6CKR on 1.75 mc. W2TP, on 14 mc., was received at W6CKR, who retransmitted on 1.75 mc. to W6CNE, who in turn retransmitted to Honolulu via 14 mc. K6BAZ, on 3.9 mc., was retransmitted on 14 mc. by K6CMC to W6CNE, who boosted the signal on to W2TP.

Ham Radio to the Rescue

W9SZW, a dentist, who has his station located in his office, was QSO W9JJF on 'phone. At home his wife was listening in to him. After a few of the customary remarks, W9SZW asked W9JJF to stand by, "There's some one at the door." Then his wife began to hear things coming from her loudspeaker, which made her sit up and take notice: "Put up your hands and give us your dough!"... "Don't shoot! Don't shoot!"... "Lock him in that closet"... "But what if he croaks?"... "Let him croak"... "Mrs. W9SZW had heard enough!! She called the police, grabbed her hat and hurried to the office. Forcing the door with the aid of the janitor, she freed her husband, who was bound and gagged in the closet. All this time W9JJF had been standing by! W9SZW to W9JJF: "Hello, 9JJF. I've just been robbed and nearly killed. If my wife hadn't been listening, I would have smothered to death." There's always a new thrill awaiting in ham radio!

W9KA answered K5AG's directional CQ and took a message for W9FO. Upon 'phoning it to W9FO it was found to be a reply to a message that FO had sent to the Canal Zone just fifty minutes earlier! K5AG sure did some fast work!

W2DYH Suggests-

If she wants a date, Meter; If she comes to call, Receiver; If she wants an escort, Conductor: If she's a poor cook, Discharger; If she is wrong, Rectifier; If her hands are cold, Heater; If she talks too long, Interrupter; If she eats too much, Reducer; If she wants chocolate, Feeder; If she wants to be an angel, Transformer; If she is up in the air, Condenser; If she is picking your pockets, Detector; If she is narrow in her views, Amplifier; If her views are not yours, Corrector; If she fumes and splutters, Insulator; If she is slow of comprehension, Accelerator.

At 5:10 a.m., February 8th, W2FBS took a message from VP4BA, British Honduras, telephoned it to the addressee and had an answer back at VP4BA by 5:18 a.m.

From the Alberta S.C.M., VE4GD, additional information is received on the part played by VE4's in the January snowstorm. In Edmonton, Alberta, on the main line of the C.N.R., VE4HM handled the bulk of the C.N.R. work. Army stations at Calgary and Edmonton handled the bulk of commercial messages although amateurs were called on to handle the overflow. VE4HV, operating at VE4FI, handled over 60 that the Army stations were unable to push through. Other stations handling traffic were VE4NH, VE4NC, VE4SC, VE4HQ, VE4DX, VE4NJ, VE4AF, VE4BZ, VE4OG, VE4OF

Both VE4HM and VE4LX made the front pages of their local newspapers and ham radio received well deserved advertising.

While in Memphis W4AXN, along with W4ABY and W4OI, went to the Tri-State Auto Show to hear Jonnie Hamp and his band. After the show he got separated from the others, and upon reaching the car he called CQ on the horn; he was answered by a Pittsburgh ham. W4ABY and W4OI finally came along and as the three were driving off, they tried another CQ... this time they raised none other than W8IJK, who turned out to be the cornet player in Hamp's band!

Code Practice

W8LQW, New Castle, Pa., is transmitting code instruction on 1900 kc. every Monday, Wednesday and Friday from 7:15 to 8:00 p.m., E.S.T. If you live in the vicinity of Richmond, Va., and are looking for code practice, the Richmond Short Wave Club has regular code classes with W3AMB as instructor. W9XBY, Kansas City, Mo., on 1530 kc. transmits a program of code lessons, known as the "Dot and Dash Club," every Monday, Wednesday and Friday from 5:30 to 5:45 p.m. C.S.T. A complete list of 1.75-kc. amateur stations sending code practice will be mailed by A.R.R.L. HQ's to anyone requesting same.

4th District, 1.75-mc. 'Phones

W4CXB, F. R. Greene, 18 East 8 St., Hialeah, Fla., invites all Fourth District 'phones to write for a sample copy of "Harmonics," 1.75-mc. 'phone gossip sheet. It is a weekly paper, well prepared and extremely interesting and hammy.

W8JMJ tells of his "chain letter gang." It was the brain child of W8GBG, who, having so much correspondence to take care of, found himself with little or no time left to pound brass. That condition was too serious to be allowed to exist so he figured out a way to make one letter do the work of seven. He now writes a letter to seven of his most persistent "corresponders" and mails it to number two. Number two reads the letter, adds his own letter to the gang, mails it to number three, and so on until it reaches number seven, who returns the whole bunch to W8GBG. He then adds a new letter and starts the whole bunch around again. The seven in this particular "gang" are W8GBG, W8LAU, W8JMJ, W2HHY, W2GWJ, VE3AAG and W8GHP.

Another father-and-son schedule: If W6AM is late home for dinner, one of his two boys (ages 10 and 12) gets on the air on the 56-mc. set and W6AM, using his 50-watt 56-mc. portable tells the family where he is. Mrs. W6AM, who is licensed, takes care of the equipment, while the boys operate.

During a recent illness of W4PL's mother, a fine example of true amateur coöperation was shown by W4DAX, W4DBR and W4BDF. W4PL, Shepherd, Tenn., arranged a schedule with W4DAX, Knoxville, Tenn., for the purpose of sending daily reports of his mother's condition to an uncle who lives in Knoxville. W4DAX faithfully kept the schedules for ten days. During this time his receiver went out and W4DBR loaned his receiver for the remainder of the schedules. All this time, W4BDF, who operates on the same frequency as W4DAX, remained off the air so there would be no difficulty in getting the traffic through.

Break-in

Several suggestions have been received relative to adopting some special "sign" so that one amateur would know another was using break-in before starting a QSO. It seems superfluous to add any more special "signs,"

if the following procedure is used: Let every station that uses break-in simply call in the usual manner, but upon signing his own call add the letters "BK," which, of course, means "break me," and indicates immediately to the other operator that you are using break-in; if he is using it also, everything is FB; if not, he can still break-in, tell you he isn't equipped for break-in and continue with the QSO. An example of the suggested procedure for stations using break-in: WIXXX WIXXX DE W2XXX W2XXX BK. . . . If the other station doesn't break-in right away, just go right ahead with another short call, and then another "BK." Of course, if the station you're calling gets another station, you'll hear him right away and a minimum of time will be lost. Every station should be equipped for break-in operation.

More on the SS

The excellent work of W2GWE (W2FIS opr.) in the 1934 Sweepstakes Contest was not properly credited in the May QST article. W2FIS operating at W2GWE made 86,121 points. This score was the highest of those operators in the medium and high power group (those using multipliers of 2 and 1)! It was also fifth high of all scores!! Contacts were made in 63 sections and with more than 550 stations! W2FIS was also the highest scoring operator in the Nassau Radio Club of Oceanside, L. I. W4CQD (E. Fla.) advises that his score was 14,726; his log apparently became lost in transit since it was not at hand when the scores were checked. Late reports were received from W9IO (opr. W9LFF), Iows, 9042, VE3RK, Ontario, 2071, and VE3MX, 40, VE3WY with 10,092 points is winner in the Ottawa Amateur Radio Transmitting Association. W1ACV tells of an interesting incident during the SS: He prepared his messages in advance, Number 4 read "There were three little pigs"; his fourth Q8O was W6HOG, who replied, "And don't you forget it." One amateur worked by W1MK during the SS asked, "QRA?"! Hi.

Lansdowne Radio Association Hamfest

A hamfest will he held by the Lansdowne (Pa.) Radio Association on June 1st in celebration of its 16th anniversary. All amateurs are invited and are guaranteed an FB time. The place: Hotel Normandie, Philadelphia.

Other hamfests scheduled for June include those to be held by the South Jersey Radio Association (write J. T. McLamore, 105 Warwick Rd., Haddonfield, N. J., for details), by the Framingham (Mass.) Radio Club, June 1st, by the Halifax (Nova Scotia) Amateur Radio Association, June 1st-3rd (write VEIFN), by the High Frequency Communications Association, Moline, Illinois, June 9th, by the Forest City Hamfest Committee, Moline, Ill., June 16th, by the Medina (Ohio) County Radio Club, June 16th, by the Sheboygan and Fond du Lac (Wis.) Radio Clubs, Round Lake, Wis., June 16th, by the Albany (N. Y.) Amateur Radio Assn., June 22nd, and by the Central Illinois Radio Club, Bloomington, Ill., June 23rd. Amateurs in the vicinity of any of these points should try to be present and "meet the gang".

On April 10th the following stations participated in an 8-way QSO on 3.5-me.: W2ENZ, W2DUP, W2CCZ, W4BJA, W6FOM, W7BVE, W9RYD, W9RMN.

W2HAN, new Route Manager for the Metropolitan New York 56-mc. Net, reports the following Key Stations: New York City—W2AJB, W2HPW, Alternate; New Jersey—W2HIT, W2CVF, Alternate; Long Island—W2UX, W2FQA, Alternate; Westchester—W2CHC, W2IEC, Alternate. W2GPB is Alternate R.M. Connections with trunk lines are furnished by W2HAN and W2GPB.

Of interest to ultra-high frequency enthusiasts will be the frequencies used by W2XBM, R.C.A., New Brunswick, N. J., and W2XHG, N.B.C., New York City. W2XBM operates on 86,000 to 400,000 kcs., and 401,000 kc. and above., W2XHG operates on 25.700, 26,000, 27,100, 21,100,

BRASS POUNDERS' LEAGUE

	(Mar. 16th-Apr	. 15th)		
Call	Orig.	Del.	Rel.	Total
W9ILH	10	70	1512	1592
W9RYD	120	182	1028	1330 1272 1226 1189
W9ESA	104 103	242	926	1272
W9JWI	103	71	1052	1226
W3OK	303	38 169	848	1189
W9FLG	53	169	858	1080
WSBND	198	193	687	1078
WEJTT	47	34	96 6	1047
W6BMC	.8	22 16	1004	1034
W9KPA	8 12 65 72	16	978	1006
W2GNK	65	216 91	656	937
W9KJY	72	9 <u>1</u>	764	937 927 893
W8ERX	_9	12	872 664	893
W5CEZ	76 368	132	554	872
OM1TB	368	126	329	823 809
W9JID W6AXN	94	203	512	809
WOAXN	20	11	764	795
W2BCX W8CIO	35	29	677	741
MACIO	2 31	84 34	610	696
WSDVC WSBWT	83	119	586	651 645
W9FWW	13	33	443 596	642
TATE NEXT	58	432	139	042
WORLN	120	20	488	629 628
W5MN W8RN W8GUF	20	36	560	616
WSFLA	43	36	534	613
W6KGO	12	36 558	39	609
W7WY	20	48	541	609
W8ADY	7	30	541 572	609
W91Q1	136	107	361	604
W9FAM	16 196	12	576	604
W7BB	198	198	208	602
VE3OK	98	76	476	590
W9MZD	42	26	522	590
W3AKB	16 559	36	534	586
W3ADM	559	36 16	1	586 576
W8DWB	18	28 109	515	561
W6FQU	853	109	82	544
WIGME	50	47	440	537
W8DSS	80	7Ì	384	535
W9LEZ W2EGF	66	66	400	532
W2EGF	22	22	474	518
W90QV	22 405 179	59	51	515
W9PWU	179	65	267	511 511
WSKWA	. 9	22	480	511
W6FOM	19	12	480	511
WIMK	39	106	364	509
	IAN-ONE-OPER.	ATOR S	OITATE	NS
W9BNT	265	799	1071	2135

W9BNT	265	799	1071	2135
W6ZG	688	859	243	1790
KAIHR	558	442	376	1376
W3SN	240	136	784	1160
W9JRK	49	51	700	800
W3CXL	47	73	441	561
W5OW	32	245	263	540
WSNLG			538	538
These stations	"make" the	B.P.L.	with totals	of 500

These stations "make" the B.P.L. with totals of 500 or over. Many "rate" extra credit for one hundred or more deliveries. The following one-operator stations make the B.P.L. for delivering 100 or more messages; the number of deliveries is as follows: Deliveries counti W8KMC, 202 W7DUE 120 W5CPB, 100 WIGZL, 177 W2CHK, 119 W9ERP, 100

W8KMC, 202 W1GZL, 177 W7KL, 140 W6EJA, 138 W3ANT, 137	W7DUE, 120 W2CHK, 119 W2DBQ, 117 KA1EE, 114 W6EBK, 101	W5CPB, 100 W9ERP, 100 More-than-one W6EK, 109
---	--	--

A.A.R.S. STATIONS Call (W2BZZ) Ortg. Del. Rel. Total WLMH (W4AFM) 20 15 1529 1364 WLVH (W6BMC) 5 26 562 573 WLNH (W6BMC) 10 146 14 170 MORE-THAN-ONE-OPERATOR STATIONS

WLM (W3CXL) 146 171 1533 1850 WLV (W6ZG) 449 471 228 1148 WLJ (W5ZG) 449 471 75 1109 WLMA (W3YA) 1 10 721 742 WLVK (W6EK)* 6 124 68 124 68 148 A total of 500 or more, or just 100 or more deliveries will put you in line for a place in the B.P.L.

* B.P.L. rating on deliveries.

31,600, 34,600, 35,600, 37,600, 38,600 40,600, 41,000, and 86,000 to 400,000 kcs.

W9TLM, Denver, Colorado, is transmitting code practice on 1867 kc. every Wednesday at 7:00 p.m. Mountain Time.

W2HCV was visiting W2CJP. A third district station was heard calling CQ. They called and raised him; QRA was Norfolk, Va., W2HCV asked if it would be possible to QSP a message to his son aboard the U.S.S. Ranger at Ports

mouth, Va. The reply came back, "Sure, I happen to be a radio operator aboard the Ranger and can deliver that message when I return aboard ship." Message was sent and delivered in two hours!

W3KW has had ten years commercial operating experience at sea and at coast stations, and has operated amateur stations since 1914. For a year and a half he kept a consistent Central American schedule, handling volumes of important messages; also a six month schedule with the west coast Let's hear of more such good amateur records.

Philippine Regulations

IN THE Philippine Islands amateur station licenses are issued to citizens of the U.S. A. or the P. I. by the Director of Posts. Since early 1933 the Philippine government has been studying the subject of communications regulations. In September the Philippine Amateur Radio Association received a copy of the tentative regulations for comment, these patterned quite closely after our own F.R.C. regulations for amateurs as to basic definitions of the amateur service, but differing in a number of respects due to the fact that the Philippine government controls the inter-island communications system, as well as receives a percentage of all revenues constituting international business.

Prior to February 12, 1932 amateur stations in the Philippines could be operated for "purely experimental purposes only." On that date the P. I. legislature enacted a new law, drafted in the Bureau of Posts, liberalizing the regulations of amateur stations by removing this restriction, controlling radio operations by flexible administrative regulations. These rules, indicated by experience, have now been worked out by the Philippine government, and the proposed amateur regulations commented on by the P.A.R.A., the representative traffic-handling on by the F.A.R.A., the representative trains-naming group of amateurs. The government has incorporated the suggestions made by the P.A.R.A.* (for incorporating licenses for portable stations, removing "guard" bands of 20 to 50 kcs. near each band edge and allocating all territory permitted by international agreements to P. I. amateurs, raising authorized power input from 500 to 1,000 watts, and reducing the period for preserving traffic files for government inspection from one year to six months), making the department order effective Jan. 1, 1934.

Sections 21, 22, and 23 of the order issued by the Department of Public Works and Communications, Manila, P. I. deal with "communication regulations" and will be chiefly of interest:

21. Communication with countries other than the United States.—Phillippine amateur stations communicating with countries other than the United States may handle the same type of messages as those allowed amateur stations of the countries concerned in communicating with the United States under special agreements entered into between the United States and such countries. In the absence of such agreements and in the absence of notice of opposition to the exchange of communications, Phillippine amateur stations may transmit or receive only plain-language messages "having to do with experiments and remarks of a private nature for which, by reason of their unlimportance, there could be no question of resorting to the public telegraph service." In this case, "communications emanating from third parties" (that is, from persons other than the owners of the stations) shall not be transmitted, received or delivered.

22. Communication between the Philippines and the United States may transmit or receive plain-language messages or remarks of a private, personal or social nature, including those emanating from third parties; Protated, That no hire or material compensation, direct or indirect, paid or promised, is involved or received. Under no operator transmit, receive or deliver a commercial or business message, as a general rule, a "commercial or "business" message shall be understood to be that which relates to the business of any person, firm, corporation, association or organization.

or organization.

*J. R. Schultz, KAIJR, Lt. Meyer of KAIHR, and N. E. Thompson, KAIXA, A.R.R.L. SCM were appointed as a P.A.R.A. committee to protest third party traffic and other restrictions as first proposed by the P. I. government radio

23. Communication between amateur stations within the Philippine Islands.—An amateur radio station may exchange with another amateur station within the Philippine Islands purely personal messages of the owners or operators thereof: Provided, however, That if one or both of the two stations is or are in a place or places not served by a public communication system (telegraph, telephone or radio) messages of any type or nature from third parties may be transmitted, received or delivered, the only condition being that no hire or material compensation, direct or indirect, paid or promised, is involved or received.

Mr. Thompson, A.R.R.L. SCM of the Philippines has been closely in touch with the situation throughout the formulation of the regulations now effective. He writes that the Superintendent of the Telegraph Division, Bureau of Posts has no objection to amateurs handling third-party traffic in the P. I. provided the messages are personal and not commercial or business. Mr. Thompson points out that P. I. amateurs never have accepted messages from firms or individuals who deal in buying and selling of goods or merchandise to be sold for profit, and not for individual use; that therefore there is no cause for concern here since the practical effect on amateur work as it has been going forward will be "nil."

In conclusion then, paragraph 22 restricts Philippine amateurs, stating that third-party messages of "a private, personal or social nature" may be handled, and prohibiting radio handling of "commercial" or "business" messages to the United States by amateur radio. A.R.R.L. Headquarters has been closely in touch with this development at Washington, and in fact the suggestion has been sent to the Philippine government that our U. S. radio administration regards such a prohibition "unwise and very difficult to administer, since not always possible to say whether a message would be sent by cable." It should be noted that no restriction or test except the basic test of compensation in message handling is placed on U. S. amateurs by the Federal Radio Commission; that the regulations quoted are not F.R.C. regulations, but P. I. regulations for P. I. amateurs.

Briefs

W9LBI worked W5BZT, Jacksonville, Texas. Upon signing with him, W5ANU, also of Jacksonville, called. A visiting ham was at W5ANU and he also had a word with W9LBI. Thus did W9LBI talk with three Jacksonville, Texas, hams inside of fifteen minutes.

A six-way QSO on 56 mc. on January 4th started at 1:36 p.m., ended at 5:22 p.m., and included the following, W2HCY, W2EYD, W2HQJ, W2HG, W2EKC and W2EYS We nominate these lads for the "rag chewers club"!

QPD

W2DSH, O.R.S., has suggested a Police Radio Net. The main purpose of the net is the spreading of information for the various police departments, especially to points not reached by the regular teletype systems. Several O.R.S. have already taken definite steps towards lining up with their local departments.

W2BGO, Bronx, N. Y., reports that he will use the signal "QPD" in advance of transmitting any information for the New York Police Department. This signal-"QPD"-will mean "Attention, Police Traffic." By March 1st W2BGO says there will be daily traffic originated at his station by the New York Police, going to police departments throughout the country. The signal "QPD" might well be adopted by all amateurs cooperating in police work.

"CQ TFC" is the general call used in the GEN-ERAL TRAFFIC PERIOD-6:30-8:00 p.m. (local time). Use this period to move your traffic through reliable stations. Operators who sign "ORS," "TLS," "RM" or "SCM" after their call are sure to be "reliables." The very use of 'CQ TFC" by any operator indicates an interest in reliable traffic work. Cooperate with the stations using the TRAFFIC HOUR!

On January 27th W1ADM, Hyannis, Mass., PAØASD from 12:20 to 1:10 a.m., E.S.T., using voice entirely on 3.9 mc. . . PAØASD was using c.w. and voice. . . W1ADM reports ASD's frequency as 3770 kc. . . and PAØASD is looking for W's every Saturday night from midnight until 3:00 a.m., E.S.T. . . W1ADM worked G5VL on February 13th, using voice entirely both ways

. W1EF has now worked G5VL several times, and also worked PAØSLB on February 28th; PAØSLB's frequency is 3740 kc. . . Others known to have worked "across" on 3.9-mc. 'phone are W1BCP and W2FLO . . VE5JB worked VE1EI on 3.9-mc. 'phone in early 1935 .. this is very unusual performance. W9BBU and W1BES.

The following stations were heard by W2DJY while aboard the S.S. President Garfield, from Shanghai to Singa-

(3.9-mc. 'phone)

velci ve4nc ve5er wlbes wlcwh wldr w2au w2coj w2edw w2goq w3blz w3dq w4ary w4pw

(14-mc. 'phone)

em2ri em6xs hi6f hi7g ti2re ti3at ve4hm vp5po w1bic w2awt w2cqv w2czo w2exn w2ffd w2goq w2hsf w2nb w2tp w2zc w3asz w3axt w3bpp w3brx w3crg w3dmr w3md w5un w5yw w6cif w9aeq w9bmf w9def w9kfa x1g x1p xiu

QRZ

W6HG, Los Angeles, calls attention to the misuse of QRZ. QRZ is not interchangeable with CQ! QRZ means, "You are being called by. . . ." QRZ? means, "By whom am I being called?" QRZ is intended to be used to inform an operator that he is being called by a particular station, and is usually used in answer to the query "QRZ?". QRZ? is used by many amateurs upon signing off with a station as an inquiry as to "who else is calling." Such use is okay but QRZ is not interchangeable with CQ! Use it correctly,

Rip Van Winkle has nothing on H. E. Leigh, W9MOF, Denver, Colo. When Jack Binns sent his first SOS back between 1907 and 1910, W9MOF started in radio and built three sparks sets. He had to give two of them away so that he would have some one to talk to! (How times have changed!!) Becoming discouraged with such a scarcity of stations he gave up radio and took up Morse, working for several railroads, W. U. and Postal. In 1913 he gave up telegraphy and (page Rip) never thought of it again until February, 1933, when he walked into W9BJN's station. The bug bit him, he brushed up on the code, took the exam, and went on the air in April of the same year.

You've heard of "being asleep at the switch," but have you heard this one?-VE3ZR of Seaforth, Ontario, was QSO a ham in Chicago. Everything was going smoothly when suddenly the OM at VE3ZR sounded rather muffled and for several minutes the Chicago operator could make nothing of the series of irrelevant sentences. Then came a sudden noise as something hit the mike . . . the operator once more became normal, and the truth was learned: VE3ZR had fallen asleep while talking and three or four minutes elapsed before he slumped down and hit the mike stand, waking up. During his "period of rest" he hadn't stopped talking! With a bit more practice he hopes to be able to get in more QSO's without losing any sleep!!

W8JO, R.M. Michigan, in charge of emergency equipment, keeps a regular schedule with W9PCU, Isle Royale, Mich., to provide communication for men isolated there for the winter. A five-hundred word report was recently handled. Amateur radio is Isle Royale's only means of communication.

ELECTION NOTICES

To all A.R.R.L. Members residing in the Sections listed below; (The list gives the Sections, closing date for receipt of nominating petitions for Section Manager, the name of the present incumbent and the date of expiration of his term of office.) This notice supersedes previous notices.

In cases where no valid nominating petitions have been received from A.R.R.L. members residing in the different Sections in response to our previous notices, the closing dates for receipt of nominating petitions are set ahead to the dates given herewith. In the absence of nominating petitions from Members of a Section, the incumbent continues to hold his official position and carry on the work of the Section subject, or course, to the filing of proper nominating petitions and the holding of an election by ballot or as may be necessary. Petitions must be in Hartford on or before noon of the dates specified.

Due to resignations in the North Dakota and San Joaquin Valley Sections nominating petitions are hereby solicited for the office of Section Communications Manager in these sections and the closing date for receipt of nominations at A.B.R.L. Head-quarters is herewith specified as noon, June 14, 1935.

Section	Closing Date	Present SCM	Present Term of Office Ends
Maritime*		A. M. Crowell	Jan. 18, 1935
Nevada Saskatch-		K. L. Ramsey Wilfred Skaife	Aug. 15, 1934 June 15, 1934
ewan*			June 10, 1904
Alaska	June 14, 1935	Richard J. Fox	Feb. 16, 1934
No. Dakota	June 14, 1935	Fred J. Wells (resigned)	• • • • • • • • • • • • • • • • • • • •
San Joaquin Valley	June 14, 1935	Clyde C. Anderson (resigned)	• • • • • • • • • • • • • • • • • • • •
MdDel D. C.	July 1, 1935	Edgar L. Hudson	July 15, 1935
Arizona	July 1, 1935	Ernest Mendoza	July 15, 1935
Eastern Penna.	Aug. 1, 1935	Jack Wagenseller	Aug. 7, 1935
Washington		Stanley Belliveau	Aug. 15, 1935
E. New York	Sept. 2, 1935	Robert E. Haight	Sept. 16, 1935
E. Mass. Ontario*		Joseph A. Mullen S. B. Trainer, Jr.	Sept. 16, 1935 Oct. 18, 1935
Vermont	Oct. 15, 1935		Oct. 20, 1935
San Diego		Harry A. Ambler	Oct. 20, 1935

*In Canadian Sections nominating petitions for Section Managers must be addressed to Canadian General Manager, Alex Reld, 169 Logan Avc., St. Lambert, Quebec, To be valid such petitions must be filed with him on or before the closing

Alex Reid, 193 Logan Ave., St. Lambert, Quebec. 10 be vain such petitions must be filed with him on or before the closing dates named.

1. You are hereby notified that an election for an A.R.R.L. Section Communications Manager for the next two year term of office is about to be held in each of these Sections in accordance with the provisions of By-Laws 5, 6, 7, and 8.

2. The elections will take place in the different Sections immediately after the closing date for receipt of nominating petitions as given opposite the different Sections. The Ballots malled from Headquarters will ilst the names of all eligible candidates nominated for the position by A.R.R.L. members residing in the Sections concerned. Ballots will be malled to members as of the closing dates specified above, for receipt of nominating petitions.

3. Nominating petitions from the Sections named are hereby solicited. Five or more A.R.R.L. members residing in any Section have the privilege of nominating any member of the League as candidate for Section Manager. The following form for nomination is suggested:

(Place and date)

(Place and date)

Communications Manager, A.R.R.L.

Sa La Salle Road, West Hartford, Conn.

We, the understaned members of the A.R.R.L. residing in the.

Section of the.

Section for as candidate for Section Communications Manager for this Section for the next two-year term of office.

(Five or more signatures of A.R.R.L. members are required.) The candidates and five or more signers must be League members in good standing or the petition will be thrown out as invalid. The complete name, address, and station call of the candidate should be included. All such petitions must be filed at the headquarters office of the League in West Hartford, Conn., by noon of the closing date given for receipt of nominating petitions. There is no limit to the number of petitions that may be filed, but no member shall sign more than one such petitions. may be petition.

ELECTION RESULTS

Valid petitions nominating a single candidate as Section Manager were filed in a number of Sections, as provided in our Constitution and By-Laws, electing the following officials, the term of office starting on the date given.

term of omce starte	uk ou oue gree siveu.	
Northern Texas	R. M. Cobb, W5BII	Apr. 15, 1935
New Hampshire	R. V. Byron, W1AVJ	Apr. 15, 1935
East Bay	H. J. Burchfield, W6JTV	Apr. 15, 1935
New Mexico	J. M. Eldodt, W5CGJ	Apr. 15, 1935
Rhode Island	C. C. Gordon, W1HRC	Apr. 15, 1935
Sacramento Valley	G. L. Woodington, W6DVE	Apr. 15, 1935

In the Western Florida Section of the Southeastern Division, Mr Edward J. Collins, W4MS, and Mr. S. M. Dougias, Jr., W4ACB, were nominated. Mr. Collins received 11 votes and Mr. Dougias received 10 votes. Mr. Collins' term of office began March 21, 1935.

O.B.S.

The following is a supplement to the list of A.R.R.L. Official Broadcasting Stations in October QST (page 49); W2HHY, W8HWT, W9AND, W9OOO, W9PWU.

Briefs

On December 25, 1934, VE5BR, VE4GA, VE3ZX and VE3NZ had a four-way QSO on 1.75-mc. 'phone. Power input at VE5BR was only 6 watts; using this power he has been reported QSA5 R5 on the east coast.

Slovak Amateurs Organize

The Slovak amateurs in the United States have organized a club under the name "Slovak Amateur Radio Club." The purpose of this organization is to get the Slovak people acquainted with amateur radio and to get the Slovak boys interested in the art. The club at present is composed of the following: W2ASM, W2AUI, W2CJI, W2GGZ, W7CSE, W3ANY, W3REY, W3RYJ, W3KBC, W3KXE, W3LJI, W9IZI, W9HPQ and W9RAA. All amateurs of Slovak nationality should get in touch with W9HPQ, who will furnish the necessary information on how to join the S.A.R.C.

Two Weyburn, Saskatchewan hams, VE4ES on 1.75 mc. and VE4OC on 28 mc., working 'phone duplex with VE4ES rebroadcasting VE4OC, took a local 14-mc. c.c. station. VE4UN, into the QSO by having his harmonic heteradyne the 28-mc. 'phone carrier. VE4KJ, 35 miles away listened to the three-way QSO, logged the 1.75-mc. c.c. 'phone on wave meter, set his P.P. T.N.T. to wave meter and broke the Weyburn gang with a c.w. heteradyne on VE4ES' 1752-kc. c.c. signal. He called twice, signed twice and heard the 28-mc. 'phone (VE4OC) QSP over VE4ES. If both 'phones use loudspeaker to mike, they have triplex operation, on three bands!

Station Activities CENTRAL DIVISION

LLINOIS—SCM, Fred J. Hinds, W9WR—RM's: ILH, KJY, AND. SQY copped first prize in Illinois QSO party, with HKC and OXA next in line. JSL delivered a message from VE4VD to his folks in Chicago. Two crystals in one holder at DBO. An S.W.L. from Galesburg reports ROQ worked 44 states on 1.75-mc. 'phone. Our sympathy to NIU in the loss of his father. JVJ attends local Synton meetings. NN is skeptical about "high-total" stations. HQH's QST 1:30 a.m. broadcasts have been reported R7 in 48 states. LIV wishes Springfield gang would take care of their own women! A visit to Centralia by the R.I. resulted in the construction of several new monitors! Coming hamfests: June 16th—Rockford; June 23rd—Bloomington; June 30th -Starved Rock. Egyptian Club plans to cop the Field Day contest. April O.R.S. party had EQX and RAQ on their toes. HKC, KJY, and RMN work a three-way schedule nightly. Interior decoration of shack at TAY. CKC's work in National Guard forces him to give up schedules temporarily. Rebuilding at DOU for first time in three years. NGG is looking for a "non-come-down" antenna! QRP at SRC. ATS finally got the rig on 14-mc, 'phone after a lot of fooling around. BPU now has 33-country-DX as result of "a wow of a DX contest." EA7AO was PCI's first QSO with the new rig. ILH is handling traffic in her usual efficient style. The O.M., ICN, is also right near the top. SQY is the "handsome hero" in his high school's senior play. DX contacts are falling off at COW. St. Louis gang is waiting for someone to prove merits of 56 mc.—no one is willing to start! SMD joined the Taylorville "Stagnation Club." Radio is the least discussed subject at the Taylorville Radio Club. KA adds four new countries for a total of 54. NHF is interested in duplex between 1.75 and 14 mc. SMB is new reporter. CHM is new president of the CIRC. Crackle paint will soon adorn WC's transmitter. Report to the S.C.M. each month and get a copy of the scandal sheet "ILLI-NOISE.

Traffic: **W9**ILH 1592 KJY 927 ICN 428 SQY 391 DOU 265 (WLT 85) RMN 183 OXA 160 CGV 153 DBO 151 HPG 105 IEP 92 PCI 54 JVJ 52 NKC 51 NGC 47 HQH 43 DPD 41 FYZ 40 CKC 38 RAQ 36 KXD-KEH 32 NXG 31 NN 29 SRC 26 GSB 23 MCI-DDO 22 ERU 26 FO-PGB 14 FXZ 12 PJJ 11 PTW 10 PSP-ATS 9 OKZ 8 PTQ 7 NIU-

CUH 6 SKF-KXD-SOW-TAY 5 FTX-PLL-ANQ 4 JU-BPU 3 RBR-LNI 2 AA-WR-CEO-JSL 1.

INDIANA-SCM, Arthur L. Braun, W9TE-TGC has new Jr. op. OPN moved to new QRA. RUA knows all about peaches. LLV is getting O.P.S. on 1.75 mc. lined up. TRN is preparing for O.P.S. DET has rig ready at new QRA for DX. JHQ is doing his part for A.A.R.S. NTP operates on phone regularly. NBZ has new RME9D. PSB 1.75-mc. likes high power. FIH moved and decided to increase power. MDT uses a '12A with fine results. SMA gave up radio for new V8. HUF is operating c.w. on 3.5 mc. ERP is getting hot on traffic. JRK leads state in traffic as per usual. HUV worked PY, HC, G for DX this month. IU worked FB8 and PK3 for DX. EDP built new shack. EGQ is ready for traffic, GFS is back on after a "breathing spell." MOV has separate rigs for 1.75 and 3.5 mc. LSZ reports via radio. HUO7 is QRL schedules. AXH is in Ozark Mountains for vacation. OEC is new O.P.S. MPR moved to new QRA and is building 56-mc. rig. OXM met the gang at Detroit World's Fair. PQL is winding coils for 14 and 7 mc. SVH keeps regular O.B.S. schedules. SNQ is ex-9AUC and is on at Portland. PIL is adding '03A to his rig. LKI has his hat in ring for O.P.S. AMM got new countries in DX contest. JOQ is planning new 'phone rig. BKJ is still going on 'phone after five years' planning. JTU spent 30 hours in DX contest. KPD is on 28 mc. regularly. PWZ is giving 1.75 mc. a try. JJA moved to Indpls. SWH is ex-SDLS. TMP is new at Kendallville, TUE is new at Ft. Wayne on 1.75-mc. 'phone. REW has new Jr. op. IBX worked K6 for DX this month. TE has his share of transmitter bugs. SDQ is giving 'phone a try on 1.75 mc. MQQ is DXing on 7 and 14 mc. SPB is on 3.5 mc. HTX is putting in Class B 'phone rig. JIY is building new rack and panel job. OKX likes Class B rig. LXQ is building new rig for 'phone and c.w. The R.I. visited Indpls and put the lid on bootleg stations. He worked a 56-mc. bootleg and went right to the house and "met" him. Ft. Wayne and Goshen clubs are both planning field days in near future.

Traffic: W9TGC 15 LLV-DET 1 JHQ 50 NTP 5 DHJ 18 ERP 135 JRK 800 (WLHM 70) HUV 2 IU 13 GFS 2 MQV 11 LSZ 27 HUO7 144 AXH 3 OXM 466 SVH 2.

KENTUCKY-SCM, G. W. Mossbarger, W9AUH-ARU is going commercial on his rig, now under construction; some of you chaps that write "rebuilding" on your reports, glance at his report total. FZV is taking a dive to 14 mc. for the summer. BWJ says too busy for April O.R.S. party, but look out in July! EDQ lost antenna in wind, but got on Ky. net with antenna six feet high and kept schedules. Atta O.R.S.! IFM likes Ky. net and proves it. SDC wants more Ky. parties. CDA, the pride of the S.C.M., sends in usual fine report. GUZ, back on air, QSO'ed Africa and Europe first day. OMW is percentage man. OX has been fishing. IXN, P.A.M. for state, says to tell youse men he can copy code as well as bark into a mike. SFD is state champ ragchewer, so his report cards indicate. SDG is Ky.'s youngest ham and reports regularly. RBV joined A.R.R.L. and is thinking about O.R.S. appointment. BAZ visited Hartford, Siam. New York, Peoria and way points; says he saw everything and everyone. ERH has new YL op. PAZ reports nil. HAX has 100% schedules and likes Ky. net. FGK is too busy with tractor and plow for O.R.S. work. AYH has heard card from London on his 14-mc. 'phone. MN, new O.R.S. king, is making big plans to have his call on cup second time. ELL should have the scow painted by now. HBQ is rapidly becoming candidate for Nobel Prize; he has more jobs than Andy Mellon. I had the pleasure of observing several of our wildest and most rabid 'phone hams in action in their home bailiwick and, FZL, EI, TKP, SXP, NGZ, I will be seein' you on "75."

Traffic: W9HAX 81 BAZ 47 RBV-SDG-SFD 2 IXN 27 OX 93 OMW 56 CDA 104 SDC 23 IFM 24 EDQ 49 BWJ 12 FZV 4 ARU 122 ELL 3 MN 6 HBQ 124.

MICHIGAN—SCM, Kenneth F. Conroy, W8DYH—Ahem! Mrs. DYH presented your S.C.M. with a nine-pound, two-ounce baby girl, Patsy Anne, Easter Sunday morning—send congrats—and earmufis—by radio! Barney Fitzgerald, the original police radio operator (now retired), is all set with 8FWU at Lenox, Mich. ERX and DWB hit B.P.L. for first time. DVC, East Mich. R.M., knocks off

B.P.L. again. FB! D.A.R.A. station, NLG, is in again. ICM, who wants to trade transmitter for engagement ring, just misses B.P.L. FTW. Detr. R.M., got new car and wants a YL-line forms to right! QT, A.A.R.S. Liaison R.M., says that KYS thinks he has s.s. super 'cause only sig he can hear is his own! LSF pounds out his totals via Trunk Line "A." BMZ must have gotten that summer-cottage-widow, because he has nix to say this time. DPE has the C.C.C. net coming along very FB and is working with BRS on C.W.C. trunk lines. LYS says that schedules help swell his total. Swell. IBH knocked off big total in A.A.R.S. ZAG contest. GHA is at C.C.C. camp. Harrison handles most his on 1.75 mc. EGI and HHQ are running down bootleg call WECPin north part of Jackson. IOR, papa of eleven (football team?), had to move to larger quarters! DED made 3736 points in VK/W contest last fall. DSQ has new crystal rig. Reports from Gratiot County Radio Club, via LLW, show that DCQ is disgusted with 'phone-been trying to hook a YL-but they just don't seem to come back to him! KLR is going to build that super this time or else-. Ludington Amateur Radio Club plans a big ham-party get-together this summer. Details later. MTE is back from Armythree bands. LWC, our latest O.R.S., would like to hear from O.R.C, men in Michigan. ARR, U.S.N.R. Liaison R.M., reports BPL his latest recruit. FCL has new job. KNP, Michigan's youngest O.R.S., will be on from KTF this summer, FTV plans c.c. Tri-tet. IFE reports many pro's and con's to his anti-expansion of 'phone band circular. WA is having monthly meeting of 'phone enthusiasts on Broadway, Detroit. MPT plans 14-mc, operation for summer. DZ reports nothing new-yet. FEE, O.P.S. and IKZ, P.A.M., are dodging the summer QRN, along with many other O.P.S. by using 56 mc. GQB is now in 2nd place in local DX race-DHC 1st. NQ is building his sailboat. ECX reports for first time. Keep it up, OM. CU is eating typhoid germs so's he'll get sick and the gang will take pity and raise 70-foot mast for him! Apologies to AYO-we had it wrong last time, the wind only took his wire down-but since then the wind has been around and made us right—his 53' mast reposes on ground! LTH is rearranging so as to be able to shift to 3.5 mc. for some brass-pounding. MICHIGAN NINES: W9PDE, former Chief R.M. of U.P., has been chosen as Assistant S.C.M. for the U.P. We are sure that this arrangement will be for better of our organization and Joe will be a great help to all the Michigan Nines. Reports should be mailed direct to W8DYH as before. Everyone is all set for the big U.P. Convention to be held at Marquette, June 22nd-23rd. SQB lost a bet to TPP and had to write a "spring poem!" (see D.A.R.A. Bull.). OXE was heard in South Africa-on 3.5 mc.! EVI moved to same QRA as PDE. RHM has been appointed R.M. to take over the vacancy left by PDE. DDK says the P.P. ten's can't take it on 14 mc. C.C.R.A. had spark equipment on display at Mich. Tech. Show, May 10th. PCU leads the U.P. gang. CGP works 56 mc. and wonders who will be first to QSO Isle Royale on 56 mc.??? OZM reports that TQT is still his YL -EQV quit grinding crystals—wonder if he has hopes? TQT hurries home from school to keep schedule with boyfriend OZM. HSQ is QRL work. First report from TTY Bros. CWR reports EMB back from hospital. CE has all equipment for 200-watt job and will be back when built. AAM reports via PDE.

Traffic: W9PCU 155 RHM 153 CGP 119 PDE 84 OZM 46 AAM 40 CWR 14 CE 10 TTY 8 EQV-SQB 6 CEXTQT 5 HSQ 1. W8ERX 893 DVC 651 NIG 538 ICM 431 FTW 371 QT 344 LSF 208 BMZ 135 DPE 115 JKO 81 LYS 78 IBH 76 GHA 72 GUC 69 ARR 64 EGI 45 IOR 43 DED 32 LMX 40 BRS 27 DSQ 25 MTE 24 CPY 23 NR 28 KLR-LWC 17 DUR-FCL 16 KNP-KYS 14 GQS 12 AIJ 11 ABH-IFE 9 FX-MPT 8 DZ 7 FEE-FRW 4 GQB 3 LZV 2 DWB 561 FTY 19 ECX 1 NQ 2.

OHIO—SCM, Robert P. Irvine, W8CIO—This is the largest report received since I took office. Thanks, gangi The Ohio Grab Bag Parties are coming along fairly well, but there seems to be a lack of activity. It has been recommended by the most of the O.R.S. and O.P.S. to make it an open party for all "licensed" amateurs. These parties are held on the first Sunday of each month between 6:00 a.m. and midnight. The call will be CQ OGB, and all that is to be

done is contact someone in Ohio, exchange a message, count 3 points for it and send in your score to the S.C.M. A prize of some kind will be donated by someone of the gang for each party and you won't know what it is until you get it. So let's go, fellows, and let the rest of the country know Ohio is still on ye map. RN is now operating KFNN. IET is new R.M. UW is busy with A.A.R.S. ISK says watch his traffic total. LGL handled "Hobby Show Traffic." MQO has new ACR136 receiver, HMH is operating on T.L. "B." LZK is building new transmitter. WE has new location. INT is working some on 14 mc. GUL is going into portable work soon. GSE is now A.A.R.S. AQ is going to work 56 mc. during the summer. BKM is having trouble getting RK-20 to work. ITR has only A.A.R.S. schedules. BMX will be O.R.S. soon. JFZ is having trouble matching his working hours and schedule time. LVV attended Midwest Hamfest and blew three tires getting there and back. LZE has rebuilt transmitter. BKE is going 'phone soon. CTP is new A.A.R.S. LVU says PO is now on 1.75-mc, 'phone. KIM is new O.R.S. CWR, old-timer, reports for first time in ten years; ex-City Mgr., Spark 8AIB, "RB." MQC wants 211 tube. BYF handled all traffic on 1.75-mc. 'phone. MMF is rebuilding. EEZ says INX thought he was arrested when FFK left his card on his new machine. NHK is new reporter. FGC now has Class "A" license. KLP says Hamfest at Liverpool, April 27th. MOH is new reporter. W6HBQ will be on 1.75-mc. 'phone soon. W8JOU says too much YL. trouble. HUR says new club at Bridgeport. IAW will try for O.R.S. soon. Phone Report: KVD is using portable while house is being redecorated. EDR is still on sick leave and interested in 28 mc. HMS has rig back on the air, but is too busy at work to use it. JFC reports new ham, NMF, in Cheviot. GDC is busy campaigning for 7-mc. 'phone frequencies. ESN reports officers of the "Lotus City Radiophone Ass'n'; pres., DN; sec'y, ANW; treas., GJS. Traffic: W8CIO 696 (WLHC 28) RN 628 IET 364 HCS

Traffic: W8CIO 696 (WLHC 28) RN 628 IET 364 HCS 285 FGA 212 UW 191 (WLHI 214) ISK 187 DVL 163 EME 145 BBH 115 (WLHA 276) LGL 114 GSO 79 LCY 78 MQO 72 HMH 60 LZK 46 WE 44 INT 34 GUL 32 GSE 31 HGE-KFQ 28 AQ 27 BKM 24 ITR 23 BMX 22 JFZ 20 LVV 14 LZE 13 BKE 12 CTP 11 LVU-DAT-KIM 9 CWR 8 KEV 7

MQC 6 BYF 4 MMF-EEZ-LAU 3.

WISCONSIN-SCM, Harold H. Kurth, W9FSS-IQW has done no more rebuilding since A.A.R.S. Net Control appointment. ATO received a very nice write-up in the Milwaukee Journal of April 5th. AKT was appointed R.M. for Southeastern Wisconsin and is trying to help all Wisconsin hams obtain schedules. OKS handled traffic for Weather Bureau. SES is an up-and-coming traffic ham. SDK is keeping three schedules. OTL is building a 5-watt crystal transmitter for summer camp, RQM is adding more schedules to his list. DNU recently installed R.C.A. receiver. JCH is using two RK2O's in final. RAK is rebuilding. HKJ has 125 watts input on one '10. CZY resides in Milwaukee and is active after many years' absence from the air, 9XAZ, 31.6 mc., is broadcasting a ham program each Saturday from 6 to 7 p.m. Milwaukee clubs are sponsoring the programs. Reports of reception are invited by 9XAZ (address the Milwaukee Journal Radio Department) and Charles Kaetel, 2851 N. 25th St., Milwaukee, Wis. LED bought a portable receiver for his automobile. PRM has a new crystal rig with a '10 final. FED plans a 'phone transmitter. CFT is back after a few years' absence from the air, LWX gave up 'phone because of the B.C.L.'s. Hi. JRC is another ham (from Superior) attending the U. of W. The Wausau Radio Operators' Club will hold its Field Day on June 8th and 9th at Rib Mountain. All neighboring hams are invited to attend. Club news is invited for this column. Send reports on the 16th of each month. Address H. H. Kurth, 631 State St., Madison, Wis.

Traffic: W9HSK 233 IQW 184 ATO 150 AKT 77 OKS 59 SES 49 SDK 46 OTL 26 RQM 19 HDP 13 DNU 5 JCH 3.

MIDWEST DIVISION

TOWA—SCM, Phil D. Boardman, W9LEZ/WLUD— 9ABE, 9CWG, 9HCH, 9HMM, 9LCX—R.M.'s. 9AED-P.A.M. The Campus Radio Club at Ames has about 15 members, and a new rig, which will burst the ether with an 860. The Tri-City Amateur Radio Club has decided not to hold its usual hamfest this year. The Clinton gang held their yearly get together at the shack of 9JZM, with about 150 hams from these parts assisting. A swell time was had by all. (That was the first hamfest your S.C.M. has missed in years, too.) LEZ, ACL and HAQ are experimenting on 56 mc, CWG likes 7 mc. DZW reports via radio. HCH is experimenting on crystal cutting. AWH dropped schedules due to work. NNM and BUZ are working on grid-bias modulation. RCR enlisted in C.C.C. CYL is rebuilding into steel rack. NDN is developing h.f. equipment. DEA is a busy man. PAH is starting on new rig. TAW is ex-8BFQ. NZW received Class "A" ticket. FYC and FLK are building 56-mc, transceivers. PHR is high school principal. AED is still rebuilding. TNX and SKM are ducking QRN on 56 mc, SQK applies for O.R.S. DTI is on the air with an 860 final. SQL has a radio shop. HMQ is working in Chicago.

Traffic: W9LEZ 532 (WLUD 6) ACL 155 CWG 72 DZW 67 HCH 64 AWH 37 NNM 36 RCR 16 CYL 12 NDN 10 DEA 6 PAH-TAW-NZW 4 FYC 1 PHR 3.

KANSAS-SCM, O. J. Spetter, W9FLG-9KG and 9IOL—R.M.'s. We are very anxious to have a P.A.M.
There are some excellent 'phone stations in the state; surely someone is eligible. Wichita Hamfest was a great success with a very large turn-out. Congrats, gang, on a real bang-up hamfest. Club secretaries are still letting me down on club activities. Come across, fellows, don't be so tight. MUY reports five hams in the Sigma Phi Epsilon House at K. U. BYV says dust storms busted up schedules. RIZ lost three '10's and got on with the Tri-tet osc. RQE is ready for schedules again. IQI bought out MKR, lock, stock and barrel. SIL is on 14 mc. now. IEL's rig is finished and he is keeping schedules again. We hear KG is on 14 mc, now, but getting ready for the big traffic again. FLG attended Wichita Hamfest, with KXB, in his new Ford. RQS is having receiver trouble. LFN is still at K.U.

Traffic: W9FLG 1080 IQI 604 IOL 263 AWP 242 IEL 229 RIZ 180 RQS 100 SIL 52 CMV 23 SJV 22 BYV 10

RQE 5 MUY 3.

MISSOURI—SCM, C. R. Cannady, W9EYG-JPT—RYD moved to Ferguson. JWI has YL QRM, MZD has nine schedules now in effect. SGP works five frequenciesfour bands. CJR is now holding eight schedules. DIC broke crystal and is now using e.c. NNZ is running high DX fever. EYG moved to new home. KCG uses battery power supply. RPC reports good DX on 3.5 mc. LHQ holds Sunday schedules so YL can talk to "ole folks at home." JAP says 14-mc. FB for DX now. MLR rebuilt to rack and panel job. BTD is QRL college. OWQ is on consistently. PVW is QRL job and YL's. LVA is proud possessor of new FB7A. HUN was on the air three minutes during the month. AZL reports Jr. op cutting teeth. AWC is on 14 mc. DHN has one more semester of school. AUB, brother of KIK, is putting in wind power rig. JQS has tooth trouble, so RGV works 'em over and SVC rubs his tummy! LLW worked three G's with 10 watts in ant.-gets W.A.C.

Traffic: W9RYD 1330 (WLMF 81) JWI 1226 MZD 590 SGP 393 AIJ 322 CJR 262 DIC 225 PYF 95 NNZ 63 EYG 28 FJV 33 (WLUT 24) KCG 51 RPC 30 JPT

24 LHQ 14 JAP-HUG 11 KEF-KIK-MLR 2.

NEBRASKA-SCM, Samuel C. Wallace, W9FAM-BNT heads the list as usual. KPA is to be complimented on the fine work he has done on Trunk Line "L" this season; he has worked very hard and under very adverse conditions, as the dirt storms out where he is have been terrible. FAM has been grinding away on Trunk Line "L" in conjunction with KPA and ICN. DI's cooperation can never be forgotten. Thanks, Bill. POB is a new O.R.S. and has the qualifications and spirit we need in this ham game. EHW is another good old standby who needs no introduction as to his qualifications. RUJ is still doing his bit on both c.w. and 'phone. DMY is still holding the fort and enjoying a lot of FB QSO's along with some traffic work. KJP is trying to keep things moving in Omaha. FWW never gets tired of hamming; looks to me like he never sleeps from the number of schedules he keeps and the traffic he handles. Hi. FB, OM! TBD is getting more and more interested in traffic work.

Traffic: W9BNT 2135 (WLU 327) KPA 1006 FAM 604 DI 475 POB 123 EHW 75 RUJ 51 DMY 38 BQR 10 KJP 6 FWW 642 TBD 7.

DAKOTA DIVISION

NORTH DAKOTA-Acting SCM, Hartwell B. Burner, W9OEL-KBE and BTJ are QRL school. PGO is rebuilding to 830 final. FKY is looking for key click remedies. PRU blew three rects, and learned the feel of 600-Hi. PJT has new 5-band exciter, STJ a new R.C.A. receiver and KZL is proudly boasting Class A. FB, Wilfred. New calls reporting: TNT, TUY Fargo, SKQ Page, TFC Rolla, TUF Grand Forks and SZA Munich. DYA and HJC report A.A.R.S. nets work FB. Pioneer Radio Club was organized at Hope. Thanks, gang, for swell cooperation. GNS has new YL Jr. opr. STT keeps several schedules.

Traffic: W9OEL 301 HJC 105 (WLUI 137) KZL 210 DYA 206 PHH 78 DGS 84 STT 75 PJT 39 KBE 37 PRU

30 JAR 24 FKY 9 (Feb.-Mar. DGS 191).

SOUTH DAKOTA-SCM, Mike G. Strahon, W9PFI-OQV has been handling so much traffic lately that he had to get a mill. FOQ is working plenty of DX lately. PGV reports two new stations at Rapid City, TOP and UAU. Central S.D. has round-table QSO party on Sunday mornings. ALO is planning on working on 28 mc. all summer. IQD says that the Miller Club entertained eight members of the Huron Club at OED's home. Prizes were won by DGR, PHD, and DYM. FDD has 15 watts input to a 53. TY is still getting DX out of that single ten. Worked an F8 this time. Are SCB and Mrs. GRJ the only women hams in the state? SNX reports that the Pierre Club elected: PLF pres., LBU v.-pres. and SNX sec.-treas. LBU sold his old rig and is building a new one. GRJ, his wife, and IQZ paid a week-end visit to OED, KPQ, PGV, TY and SCB, the latter's ex-YL, by way of GRJ's new Chevvy. That's one way to break in a new car. OXC will be on 14 mc. this summer. IQZ has built a new rack-and-panel job; he will also be on 14 mc. for the summer. SEB is preparing to go on with high power. Parasitic trouble overcame RWY, but he cured it. PFI is using break-in on his new rig, and it works FB. The following passed the examination at Sioux Falls on Sunday, April 28th, and will make up Unit 3 of Section 7, U.S.N.C.R., with James Fowley (9CRY) as Commander: CRY, CMJ, FDD, MBA, PFI, SOB and TJX.

Traffic: W90QV 515 FOQ 30 PGV 27 ALO 18 IQD 11

PFI 10 FDD 4.

NORTHERN MINNESOTA-SCM, R. W90MI-000 is appointed O.B.S. and O.P.S. BHQ, PLD and OML report via radio. KRH handled QRR traffic for Duluth and was at key for 17 hours. FB, Ed. DBF expects to be op. at C.C.C. Camp. JSN is getting out FB with three watts. RJF leaves for C.C.C. Camp. LSC visits FEP and IGZ, RGN uses batteries for power, HEO is using grid modulation on a pair of ten's. IGZ gets out FB with 15-foot antenna on a portable 1.75-mc. rig. OGZ is going strong in A.A.R.S. OPA is building 56-mc. rig. LAY is keeping schedule with 6GTM. JID is going on 3.9-mc. phone. AVZ is op. on banana boat in Gulf of Mexico and wants the gang to look for him on 14 and 7 mc. GPY has license renewed. RBA stands watch on 3.5 mc. every morning between 5 and 7 for Twin City traffic.

Traffic: W9JID 809 OGZ 81 RJF 276 OOO 17 OMI 7

JSN 5 OPA 3.

SOUTHERN MINNESOTA-SCM, Francis C. Kramer, W9DEI-9BKK, 9PDL, R.M.s. BN has a new ACR136 receiver. TQG uses a '10 TNT while crystal rig is out of order. PDL keeps schedules with Chicago and St. Paul. RHT has a new rig for 3.9- and 14-mc. 'phone. MOV has little time for radio. DVH has been treating plants with radio, and experimenting with photo cells. YC keeps several good schedules. CVA schedules his brother, AIQ of Austin, on 3.9-mc. 'phone. BXC blew a 3000-volt transformer. OGU is on 3.9-mc. 'phone. BTZ schedules his OW in Ariz. by 'phone from BXC. JBA has moved to a new QRA. BNN sends in the first report without traffic in 41/2 years. Who will break that record? GLE has his little troubles with 14-mc. 'phone! MOW's mast came down in a sleet storm. MOV can't work Mpls. since city tore down old water tank. RKG has a 7-mc. crystal so is now going after DX. AIR is back on the river under the call W1EY: he reports the use of short waves for the river service this year. BTW had 104 foreign QSOs this month, and has now worked 55 countries. FMA sends 73 to the gang from Seattle. RAB will be definitely on 14-mc. 'phone, if federal jury duty continues—what luck. ATD is anticipating the arrival of a Jr. op.; he is hoping for an OM! ADQ worked a VK, and ZL with 17 watts input. MMO has a new Class "A" ticket. RBW converted his breadboard rig to a rack and panel. RAU expects to grid modulate an '03A for 14-mc, work. DEI works plenty DX with 525 watts input to an '03A. Glad to have seen you at the "Mid American."

Traffic: W9BN/DH 416 TQG 24 DEI 20 PDL 17 RHT

12 YC 17 DVH-MOV 6.

NEW ENGLAND DIVISION

ONNECTICUT—SCM, Frederick Ells, Jr., W1CTI-GME regains his post as the high traffic station, with the C.B.A. traffic banner still hanging on the wall of his shack. MK-WLMK will have a band switching arrangement for QSW 14 mc, from 7 mc, doubling in 860 stage, Business is good on Trunk "C" for DOW. Welcome to KV—hope to hear from you regularly every month. AMZ will be away for the summer and had to cancel schedules. CVL-WLGI is QRL school but gets on for A.A.R.S. schedules. AMG is active in the Navy Net and busy on the farm and N. Y. N. H. & H. R. R. HYF paid a visit to GME; maybe he plans to steal that traffic banner! DBU joined the O.R.S. gang April 5th. GKM is tied up with extra school work. AFB is very active on 3.5-mc. c.w. TD pushed some traffic around on 3600 kc, IRH sends in his first report. FSH was one of the operators at 99X located in Coco Solo, C. Z., in 1925. Remember him, gang? HTS wonders if the Northern Lights reported by VE2HH raised Cain with reception in East Hartford. BCG put in crystal on 3575 kc. Look out, Hal! INF, O.P.S., the A.R.R.L. Headquarters Operators' Club, operates alternate weeks on 14-mc. and 3.9-mc. 'phone and transmits official broadcasts at noon E.S.T. TS is busy rebuilding driver for final amplifier. IOV sends in his first report and applies for O.R.S. ISZ is active on 3.9-mc. phone from South Kent School. Members of C.B.A. took a trip through the Stamford Gas & Electric Company's plant and found out where and how their "juice" is made. CJD is doing a good job with Conn. bulletin, "Contact." It is free to each O.R.S. in the Section and brings the boys all the latest dope every month. All Conn. stations are urged to take part in the general QSO parties every Tuesday evening on 3.5-mc. band. Call "CQ CONN" or "CTNITE." Tune over the whole dial and see how many friendly contacts you enjoy.

Traffic: WIGME 537 MK 509 UE 328 (WLGQ 51) DOW 300 KV 170 AMZ 119 CVL 117 (WLGI 43) AMG 80 HYF 78 BDI 54 DBU 37 GKM 24 AFB 20 CTI 11 TD-IRH 9 NE-IOV 8 IKE 6 DLX 4 GTW-FSH-HTS-CTB 3 BCG 2

INF 1. W13JD 37 ES 17.

EASTERN MASSACHUSETTS—SCM, Joseph A. Mullen, W1ASI—ABG reports three stations active on 112 me. locally. KH has 28-mc. c.c. rig going. WV's M.G. went west. AGA is QRL outside of radio. EVJ is busy building up O.R.S. list. BMW was heard in Eng. on 1.75 mc. RE is keeping schedules. FRO leads the Section traffic list again. GCL completed his first year as O.R.S. CRA is now in New York; sends 73 to gang. MD was laid up with German measles. IGN is handling lot of traffic and looking for O.R.S. Storm took off part of FNZ's shack roof. JI. reports Maynard has new club forming. SW reports somebody using their call. HKY bandled Byrd traffic. QW is looking for O.R.S. appointment. DBM is working portable in Sparks, Nev. DDE applied for O.R.S. DOF heard YN1OP on 1.75 mc. IPG uses P.P. '10's on 7 mc. HVR handled much of his traffic in A.A.R.S.

Traffe: W1ASI 27 ABG 57 KH 61 WV 30 AGA 6 EVJ 72 BMW 20 FRO 214 GCL 47 BEF 42 MD 1 IGN 189 FNZ 5 JL 32 SW 10 HKY 212 DBM 3 DDE 15 DOF 4

IPG 3. W1HVR 174.

WESTERN MASSACHUSETTS—SCM, Percy C. Noble, W1BVR—GZL handled 198 messages in 2 hours on 1.75 me. A.A.R.S. 'phone net, and makes B.P.L. on deliveries, DVW is still knocking traffic for a loop. FNY is applying for O.R.S., and, with the traffic he's handling, he sure deserves it. DWO almost worked his first DX station—K6KNJ operating portable in Conn. Heh, heh. BVR is dividing his time among four "single-frequency" nets,

using his spare time for "general" operation. EOB is busy with A.A.R.S. and PG course at high school. DIE is swinging a nice bunch of schedules. ARH is busy on the 3732.5-kc. West. Mass. O.R.S. channel. IJR sends in a good report as new O.R.S. HNP handles daily schedules. HRV, another new O.R.S., is adding another power supply and buffer. ZB received Commercial ticket. FB. AWW is on the lookout for some good schedules. BNL is running some nice schedules. AJD is on the O.R.S. channel. DLD reports IQQ, an M.D., as new ham in Uxbridge. DDK is editor of "Xtal Control," a new bulletin being published by the Worcester Radio Association. GJJ is spending most of his time on 14 mc. APL is building a 56-mc. M.O.P.A. GUO and IJV are going to give 56 mc. a whirl. The report in the April issue that ex-1HH is now 1FL is in error; ex-1HH is now W1IFL; W1FL is still held by Don Meserve in Hudson, Mass.

Traffic: W1GZL 360 DVW 271 FNY 137 DWO 98 BVR 84 (WLG 277) EOB 69 DIE 63 ARH 62 IJR 36 HNP 19 HRV-ZB 15 AWW 14 BNL 12 AJD 10 DLD-IJW 5

COI 3 DUS 2 DDK-GJJ 1.

NEW HAMPSHIRE—SCM, Robert V. Byron, W1AVJ -DMD, ET, and AVG are working DX on 14-mc. 'phone; DMD worked a G on 'phone. DMI is on Haywire Net with flea power of 8 watts. IDQ is going strong as ever. IJB is trying 1.75-mc. 'phone, also working on 56 mc. FCI reports new radio club in North Conway with 12 charter members called the Saco Valley Radio Club. FCI himself is QRL fishing. DUK is working DX on 14-me. c.w. BCP pounds thru with his fine 'phone. EVW is in the Navy now. CUZ is building 1.75-mc. 'phone. GMM gets out fine. APK has new SW45 receiver and says it is fine. EAL is busy between A.A.R.S. and 56 mc. GHT and HQE are working on 56-mc. portable. HTO has RK20 working very FB. TA is back on the air again. Welcome back, OM, and let's hear from you. IGI is getting set for summer 56-mc. work. GDE and GEY are busy in A.A.R.S. IIV is on with 212D grid modulated, also doing 56-mc. work. IP is looking for traffic. IDY is putting 860 in final. UN is very busy man with traffic. FFL is looking for active stations for Army Net; if interested, get in touch with him. FFZ is on regularly. ILK reports new operator, which makes five there now. DNR is on all spare time looking for traffic. GOB moved to North Conway. GOC is going strong. HOU is working all bands, GKE has new FB7X. HOV is all wrapped up in Navy Net, and you should hear him drill. AVL is QRL the YL now DX contest is over. IOC is the 56-mc. artist in this Section. AP, TP, FGM and EUH are all busy in Army Net. ERQ is pounding the traffic out FB. Any active and reliable stations interested in an O.R.S. or O.P.S. appointment, get in touch with the S.C.M. Look at your certificates and see if they need endorsement, also would like more reports. I want to thank the members of the N. H. Section for their support in my appointment as S.C.M. and I will try and do my best. Do not hesitate to write me for any information you may need.

Traffic: WIERQ 359 UN 150 DMD 99 FFL 67 (WLGB 48) FCI-GEY 40 IIV-GHT 38 GDE 33 IP 32 HTO 27 FFZ 25 EAL 16 DNR 8 GMM 12 GOC 6 IJB 3.

RHODE ISLAND-SCM, Clayton C. Gordon, W1HRC GOG is DXing on 14 mc. after trading a Bottle for a "Bottle." BJA has daily schedules with BEF, GTS has Class "A" and is on 3.9-mc. 'phone. DDY has new Hallicrafter and is on 3.9-mc. 'phone. BLJ has new receiver plus YL in Vermont. INB on 3750 kc. is best prospect for traffic for Narragansett. FUB blows 802's trying to drive an 800 on 56 mc. IQF, elected vice-president of P.R.A., is going crystal control to uphold dignity of the office. CAB entertained 8BAH recently. BES worked Alaska first time achieving very musty ambition. EOF has taken a YF congrats. AXS has sold out and gone job hunting in Boston. INM has new 3850-kc. crystal and wants O.B.S. appointment. HEN is back home from C.C.C. HRC is all a-twitter over sprig of heather sent him by G6RV. AFO is planning code classes on 56 mc. IEG has made remarkable progress with his fist since taking on S.C.S. in A.A.R.S. GTN reports A.A.R.S. growing FB and is ready to make several appointments. FZG is A.A.R.S.'s star op. ARK started something with mobile 56 mc. and all the boys are jumping in. HJB picked up bunch of them and directed them to his

shack for informal meeting. The K.I. 56-mc. bootleggers had a visit from the R.I. which caused a raid on EZW's stock of "How to Become an Amateur."

Traffie: W1GOG 83 BJA 33 HRC 13 BLJ 11 DDY 7 INB 4.

VERMONT—SCM, Harry Page, W1ATF—The Vermont QSO Party on March 31st was honored by eight participants, who completed the "rites" with gratifying reports. GNF and EFC tied for high score—which, of course, necessitates a duel at the hamfest, BD drew the low score—so he is completely out. Several Vt. stations were active during the party, but failed to report and are, therefore, commended to the mercy of the Vt. Wouf Hong committee viz., AVP, GAE, and EFC. To those who so enthusiastically requested a repetition of the party, we promise another event in September. New reporting stations are ELR (a well-known participant in A.R.R.L. contests), HLH (outstanding 'phone station in Burlington), and IQG who is a brand-new C.W. ham. AVP entertained the R.I. EFC is "DXing" on 'phone, GNF has mounted transmitter in Standard Relay Rack, GGT entertained the

measles, but company never interferes with Bob's schedules. DQK was visited by BJP. BJP is QRL preliminary preparations for hamfest. GAE shows marked progress in traffic work.

Traffic: W1DQK 61 GAE 43 BJP 25 ATF 21 EFC 13 GGT-AVP 11 GNF 8.

MAINE—SCM, John W. Singleton, WICDX—OR is now giving 'phone and 56 mc. a try. CDX is all set up again in his new home. HSE has joined A.A.R.S. and says it is FB; he has three good schedules. BWR has some good schedules and is in line for O.R.S. DHH has a new final stage using an '03A. GOJ is doing very fine job as O.R.S. BNC is active in his club and on the 3.5-mc. band. DHX has moved to 41 Summit St., Old Orchard. IDN is looking forward so plenty of portable mobile 56-mc. work this summer. EEY says we need a new "Q" sig which means, "I've just called ten CQ's. If you didn't hear them, send me a QSL to prove I'm getting out." ITA went on a trip to Washington, D. C. DRZ will have 56-mc. rig in motor boat this summer. CRP is still working and experimenting with ultra-high frequency.

National Highlights

THE Kilocycle Club of Milwaukee, Wis., sponsors a one and one-half hour program through W9XAZ each Saturday night, starting at 6:00 p.m. C.S.T. W9XAZ, owned and operated by the Milwaukee Journal, operates on 31.6 mc, with 500 watts in the final. Reports from distant listeners are particularly desired. Latest advices from W2CC indicate that he has had 804 QSO's with VK5HG and 635 with W9APY/W9WR. Record? W2GOW reports a new and popular Sunday night feature on 56 and 1.75 mcs... the Moosemilk Hour, during which new equipment is tested ... the M.M.H. goes on 56 mc. from 9:30 to 10:30 p.m., and on 1858 kc. from 10:30 p.m. to midnight. Stations in the group are W2EOA, W2FDA, W2FWZ, W2HSI, W2CKO, W2AJB, W2AD, W2IHW, W3CZL, W2GCE, W2HCE, W2AZQ, W2HGB.

K5AF/WZAL at Albrook Field, Canal Zone, continues to push out the traffic 226 reported for the current month. The Frankford Radio Club (Philadelphia) recently conducted an "over-the-air-get-together" on 7 mc, with 12 members participating, W3CQQ has worked 3400 stations in 13 countries in two and one-half years with 5 to 70 watts input. W3CXL/WLM resumed schedules with Byrd Expedition ships, Jacob Rupert, KJTY, April 8th, and Bear of Oakland, WHEW, April 12th. Daily schedules are maintained, considerable traffic being handled. W3ZX has maintained two-way 14-mc. 'phone schedule with LU6AP for the past two months. High-frequency work is progressing rapidly in the Western New York Section. Amateurs all over the country are making preparations for the A.R.R.L. Field Day in June; much advance interest indicates that this activity will be very enjoyable.

The Before Breakfast 'Phone Club in California recently held a hamfest at Palm Springs; about sixty were present; it was decided that all members should get crystals on the same frequency in order to avoid QRM and improve operation-3950 kc. is the new club "spot frequency." The East Bay Section has a new S.C.M. in the person of OM Burchfield, W6JTV. The San Francisco 56-mc. gang, headed by W6SG and W6IBQ, make regular Sunday trips to Mt. Tamalpias. Watch out, records! The second annual Arizona hamfest held in Phoenix attracted 160 hams, YL's and YF's. Out-ofstate guests included Pacific Division Director W6AN, W6BMC, W6FGH, W6ILC, W9HJS and W8FPW/KDKA. The S.C.M., in a hospital a mile away, was in contact with the hamfest from beginning to end via 56-mc. 'phone, thanks to W6GZU and W6CKF. The Philippine Section reports continue to reach the states via radio, thereby saving considerable time; the report in this issue came via W6TM. San Diego operators are lining up schedules for handling traffic from the Fair to be held in that city. Cooperation of amateurs everywhere in handling this traffic will be appreciated.

The National O.R.S./O.P.S. Party, April 27th-28th, was decidedly "bigger and better" than any previous week-end contact contest. W9IU scored 54,000 points, W5BMI

50,000, each working over 190 stations! 201 stations were worked at W9ELL for a score of 47,000. Practically all operators' scores ran correspondingly higher than in previous parties. You can't keep the O.R.S./O.P.S. gang down! The traffic-handling contest between Tennessee and Arkansas was topped by Arkansas. W5DAQ has organized a Mississippi Emergency Net for relief in time of floods, storms, etc. The Louisiana State Convention will be held in New Orleans, August 24th—25th—it is not too early to plan to attend. W4AEP is new Tennessee station on Trunk Line "B." W9PUJ, C. E. Machr, 808 Graceland Ave., Des Plaines, Ill., is convalescing from a serious illness and would be glad to hear from any of the gang who will write to him.

All S.C.M.'s urge you not to let spring fever, YL's, fishing, swimming, etc., make you forget to report each month on the 16th! VK3HM, VK3HL, VK3HQ are, respectively, Mother, Son, Daughter! W2CC has worked them forty-three times. Northern New Jersey's QSO Party went over in a big way, "CQ NNJ" being a very familiar call heard on the air. The Washline, published by R.M. W2DBQ in the interest of the A.A.R.S. and the N.Y.C.-L.I. Section, continues as an FB paper. W9OEL is Acting S.C.M. for North Dakota. Central South Dakota holds a round table QSO party each Sunday morning. W9KRH, Duluth, Minn., was at the key 17 hours handling QRR traffic.

Hams interested in picking up the Schenectady Amateur Radio Association's presentation of QST N.B.C. radio dramas should listen for W2XAF on 31.48 meters each Tuesday evening from 5:45 to 6:45 p.m. E.S.T. The sketches are preceded by five minutes of short-wave news. The Alabama 1.75-mc. Grapevine Net continues regular meetings every Wednesday and Sunday. A big hamfest was held at W4ASQ, Sanford, Fla., on May 5th. W4BGA has been appointed an assistant director for the Southeastern Division. R.M. W4ACB, Western Florida, is editor of the Suwanee Transmitting Association's bulletin. W4KB is giving his yearly hamfest about the last of June; Florida hams, get in touch with your S.C.M. for further details. W4BBV is Assistant S.C.M. for Georgia, CM8YB for Cuba. W4TL is new Georgia station on Trunk Line "D"-an appropriate call for a T.L. station! Traffic from many C.C.C. camps throughout the states is being handled by amateur radio, a real service.

What sounds like a record is reported by W1GZL, P.A.M. for Western Massachusetts—he handled 198 messages in two hours on 1.75-mc. A.A.R.S. 'Phone Net! W1FSH, Manchester, Conn., was one of the operators at 99X in Coco Solo, C. Z., in 1925—remember that call? The Connecticut Brasspounders Association's traffic banner for the Connecticut station handling the most traffic each month is very effectively being held by W1GME. The 73 Radio Club, Wilton, Maine, is holding a progressive contest over a period of several months. The Eastern Massachusetts report states that "W1MD was laid up with the measles"—what? with a call like that? W1DDK is editor

(Continued on page 76)

NEWS I. A. R. U.

Devoted to the interests and activities of the

INTERNATIONAL AMATEUR RADIO UNION

President: H. P. Maxim Vice-President: C. H. Stewart Secretary: K. B. Warner Headquarters Society: The American Radio Relay League, West Hartford, Conn.

MEMBER SOCIETIES

American Radio Relay League Associazione Radiotecnica Italiana Canadian Section, A.R.R.L. Ceskosiovensti Amatéri Vysilaci Deutscher Amateur Sende-und-Empfangs Dienst Experimenterende Danske Radioamatorer Irish Radio Transmitters Society

関盤辞事と下去とと本日 Liga Colombiana de Radio Aficionados

Liga Mexicana de Radio Experimentadores Nederlandsche Vereeniging voor Interna-tionaal Radioamateurisme Nederlandsch-indische Vereeniging Voor Internationaal Radioamateurisme

New Zealand Association of Radio Trans-mitters
Norsk Radio Relæ Liga
Polski Zwiasek Krotkofalowcow
Radio Society of Great Britain

Rede dos Emissores Portugueses Reseau des Emetteurs Français South African Radio Relay League Suomen Radioamatööriliitto r.y. Sveriges Sandareamatorer Unión de Radioemisores Españoles Union Schweiz Kurzwellen Amateure Wireless Institute of Australia

Conducted by Clinton B. DeSoto

Officers:

A complete reorganization of the U.R.E. was effected at a special meeting held in Madrid on March 31st. A new slate of officers was elected, as follows:

President: D. Francisco Roldan, EA4AB. Vice-President: D. Francisco Bellon, EA4AQ. Secretary-Treasurer: D. Edmundo Mairlot, EA1AS.

Cashier: D. Jose Mª Benito, EA4BN.

Traffic Manager: D. Jose Gutièrrez Corcuera,

Angel Uriarte, EA4AD, for the past two years president of the U.R.E., whose efforts have brought the organization to its present high standing, was forced to discontinue active participation in the society due to the pressure of private affairs.

The new Federal Executive of the Wireless Institute of Australia comprises the following:

Federal President: W. M. Moore, VK2HZ. Federal Vice-President: J. Pinnell, VK2ZR. Federal Secretary: H. W. S. Caldecott, VK2DA.

Federal Treasurer and Publicity Officer: C. Bischoff, VK2LZ.

Federal Traffic Manager: E. L. Colver, VK2EL. W.I.A. headquarters is now situated in Sydney. N.S.W., and the address is as follows: Box 2127 "L", G.P.O., Sydney.

Items:

The official QSL Bureau of the P.Z.K. is in charge of the L.K.K., Bielowskiego 6, Lwów, Poland.

The British Colonial government has changed the prefix for British Honduras from VP4 to VP1. Too bad, but it probably won't be Zanzibar or Ellice Island if you work a VP1 from now on. Thanks, VP1JR and W1BGJ.

Lieut. Col. W. G. Hawthorne of the U. S. Marine Corps calls our attention to the fact that there are no members of the U.S. Marine Corps now on duty in the Republic of Haiti, and none operating amateur stations in that republic. The last marine was withdrawn from Haiti in August, 1934. The Marine Corps is therefore no longer a suitable address for QSL cards. Cards can be sent in care of HH1H, J. D. Poindexter, Pan American Airways, Port-au-Prince, Haiti.

Cards for the VP4 stations in Trinidad and Tobago can be sent to Frank A. Herbert, 29 Reid Lane, Belmont, Trinidad.

It seems we overlooked reporting it before, but on January 1, 1935, Chinese amateurs discarded the prefix AC, relic of the old I.A.R.U. intermediates, and are now all using XU.

With the change in the W.I.A.'s Federal Executive comes a corresponding change in the W.I.A. QSL Bureau. R. E. Jones, VK3RJ, resumes the post, the address being 23 Landale St., Box Hill, Victoria, Australia.

General:

ZL3GD will transmit test signals on 5 meters, using 100 cycle i.c.w. with a directional antenna, at the following hours: June 8th, 0545-0600, June 9th, 0615-0645, June 10th, 0700-0730, and June 11th, 0730-0830 G.T. Can we expect some international DX on 56 mc.? Reported heard in Europe on 1.7 mc. by

G5BI, in this department for March, was W1BQK It has since been established that W1DQK was the station actually heard Heard by Horace D. Simonsen, ZL241 on 3.5 mc.: D4BDR, HB9Y, D4BAR, G6RB, HB9AQ, K7EGS, ON4VO, HB9AL, FM8BG, FM8FS, and several hundred W's and VE's . .

.. .. And we used to think of 7 me. as a DX band! Most of these stations were reported QSA5 R6 Heard in Palestine on 4 mc. 'phone by M. Goldstein, ex-W2CFZ-ENX, were: W2AGA, W9MM, W3BQ, W1BES, W1BR, W8KIR, W2MO, W3BQ, W1AJZ, W4LU, W9AGF, W9AAM, W3EEY, W1ADM, W2FFY, PA0WV calling W and VEIEI, VE 'phones, W2LO, W2AGL, W3BMS, W2LS, W4CRS, and W4AAD Plus many more too weak to identify The address given sometime ago for ON4UF was incomplete; the correction: L. Richard, Chateau de Bueken, Velthem, par Westpelaer, Belgium

...... We at I.A.R.U.-A.R.R.L. Hq. enjoyed a visit during April from H. Kinnear, VK3KN, president of the Victorian Division of the Wireless Institute of Australia



VP4TA, H. B. TRASLER, NO. 2 MESS, POINTE A PIERRE, TRINIDAD, AND VP5MK, CYRIL M. LYONS, 2-B NORTH ST., KINGSTON, JAMAICA, REPRESENTING THE EASTERN AND WESTERN SECTIONS OF THE BRITISH WEST INDIES

Special:

"CQ-NVIR," the official organ of the Nederlandsche Vereeniging voor Internationaal Radioamateurisme, in its present form is a relative newcomer among amateur periodicals, but that does not prevent it from being one of the most interesting and attractive. The March issue, the latest

one on hand, contains 12 well-printed pages 8½ x 10½" in size, with covers of coated stock and a cover design that is truly one of the best things we have seen on any amateur sheet. This issue contains an editorial, much local news, a page devoted to the traffic department, another on the International DX Tests, a department for experimenters, and technical articles on a 56 mc. transceiver and a superheterodyne frequency converter in addition to miscellaneous general material.

"CQ-NVIR" is issued free of charge to members of the N.V.I.R. The annual membership fee is F. 5.50, at current rates of exchange about \$3.70. The publication office

address is Postbox 150, The Hague, Netherlands.

D MUTCA

LU1CA, MARCELINO REY, SAN EDUARDO 674, BUENOS AIRES, ARGENTINA, WITH 100 WATTS ON 14 MC

D4BMS attended the New England Division A.R.R.L. convention in Worcester during late April; someone told us a VK was present, as well, but we're not so sure Through the excellent coöperation of the L.C.R.A., operation of short wave broadcasting station HJ4ABB, of Manizales, Colombia, on 7.14 mc. has been discontinued, and this station will henceforth be heard on the regular 6 mc. broadcast band

.. Other internationally interfering stations will have changed frequency or cleared up technical inadequacies shortly, it is anticipated

VK-Contest Results

THE scores of the VK Contest were detached from the writcup in May QST. We are presenting them herewith. The next contest will be held in October.

Australian Scores

VK3MR100,320	VK4US	3624
VK3GQ97,218	VK3HG	3572
VK3JQ56,666	VK2BP	3490
VK4BB	VK7KV	3240
VK2LZ48,488	VK3DM,	3144
VK7RC43,076	VK4UU	2933
VK3KX43,010	VK3ML	2244
VK3HL40.181	VK6FM	2160
VK4EI37,980	VK3BW	2040
VK2ZC32,004	VK2EL	1590
VK3HK26,163	VK5MZ	1480
VK3JJ23,809	VK5FM	1463
VK2ER17,157	VK2QN	1430
VK7JB16.860	VK2RK	1233
VK2HY15,050	VK3VW	1040
VK6SA14,475	VK3PG	1020
VK2AE	VK2FX	1002
VK2KB12,328	VK5HG	720
VK2OJ11,074	VK3YO	720
VK5WJ10,548	VK4RY	686
VK3BQ10,222	VK2RG	648
VK2XC9924	VK3UH	616
VK5WP 8720	VK3JO	525
VK2CS 8636	VK6CP	432
VK3RJ 8177	VK2BX	306
VK4GK 8095	VK2WH	276
VK5MY 7524	VK7CK	195
VK5RX 7248	VK2YT	172
VK6MN 5505	VK5RT	110
VK5XU5320	VK3RX	75
VK3OX 5250	VK5WR	66
VK2KJ5190	VK2FZ	51
VK2XV		51
VK2DR 3984	VK3LQ	•
(Clautimara)	m maan RR)	

(Continued on page 66)



CORRESPONDENCE

The Publishers of QST assume no responsibility for statements made herein by correspondents

False Rumors

204 East Ave., Olean, N. Y.

Editor, QST:

Just recently I have been hearing that the F.C.C. is going to take the 1715- to 2000-kc. band for commercial broadcasting. I have talked to several hams who have been informed of the same thing, also that the 160-meter 'phones are to be limited to 50 watts of power due to B.C.L. trouble.

Are these rumors true? It seems to me the commercial bands on which "the sun already never sets" should be satisfied! How true are these remarks to date? Are they groundless or otherwise?

—B. H. Ganoung, WSIYL

EDITOR'S NOTE: Such rumors are absolutely untrue, unfounded, and without basis in fact. It is true that other radio interests, particularly broadcasting, have east longing eyes at this territory, and have even gone so far as to threaten an attempt to secure it, but the F.C.C. has displayed no sympathy with the idea, and we are assured will not entertain it under present conditions. The A.R.R.L. would resist such an attempt to the utter limit of its ability and there is no present possibility of its being made, either successfully or unsuccessfully. Neither is any power limitation contemplated nor would it be tolerated.

The current position: There are 57 channels between 1500 and 1715 kc. Of these, three (1530, 1550 and 1570) are assigned to experimental broadcasting, three to broadcast pickup stations. Marine fire, aviation, and motion picture stations each have one; geophysical stations have five and police eight. Many of these are double channels. There are three government and one general experimental channels. Twenty-two general communications channels complete the roster. Of all these services, the police are the most crowded. There is no likelihood of police encroachment on our band. Broadcasting remains the sole threat. With the recent opening up of the 1500-1600 kc. region, and the general licensing of new low power regional stations, broadcasting will neither want nor need new territory for some time to comeand then they'll probably look to the long waves.

"Public Interest, Convenience or Necessity"

107 Ravenhurst Ave., Staten Island, N. Y. Editor, QST:

If we hams lose any more privileges we can lay

the blame for it on our own deplorably indiscreet use of 'phone transmitters.

The other evening I visited a B.C.L. friend, who, knowing of my interest in radio, tuned in the ham bands on his all-wave receiver by way of entertainment. A few examples of the amateur activity we heard follows:

One chap attempting to sing, interspersing the ridiculous racket with profound announcements to the effect that this was W2 so-and-so testing. Another whistling, blowing the carbon granules until they screamed for mercy, and then announcing that it was all a test. Further on we heard a fellow thickly describing a drunken party at his home and trying to induce a neighboring ham to attend. Giddy ladies gushed dizzily into the microphone and generally made nuisances of themselves. Here and there we heard somebody hog-calling CQ endlessly and pleading for a QSO. Two others were lambasting the ether, apparently on full power, describing how much of each one's shack the other could see from his window, making dumb wisecracks and following them up with prop laughs so that the other would know the remark was meant to be funny.

My friend asked, "What do these fellows accomplish? I should think the air could be put to better use than that."

My reply was an apology and an evasion.

Now the point of all this is that all 'phone operators must realize that whenever the carrier goes on the air one is preparing to talk over the biggest party line in the world with from a dozen to some thousands of people listening to what they have to say. The advent of the all-wave receiver has increased the audience on the higher frequencies tremendously and these B.C.L.'s do not have the amateur interest that most of us have. If they happen to run across a ham transmitter during the course of tuning in a B.C. station, or until the novelty of the thing wears off, and hear only a lot of pointless and undignified chatter their estimate of amateur activities is bound to be pretty low. And when the F.C.C. or other regulatory bodies start cutting in on us hams they are bound to be indifferent, or perhaps even in favor of such a move.

Commercials may hog a multitude of frequencies and use them only for V transmissions in order to justify their license but Mr. John Q. Public doesn't know it so he doesn't care. He does, however, understand the 'phone stations he hears and he consciously or unconsciously forms

opinions about them according to the stuff he hears. So let's campaign for more businesslike operation of 'phone transmitters.

In case anybody thinks I am over-critical or crabby, I would suggest that he try leaving off the power switch for just one hour some evening, make believe he is a B.C.L. and try listening in for ham QSO's with that viewpoint. At the end of the hour let him try to enumerate the communications that from a disinterested listener's point of view were justified and he'll find the percentage pretty darn small. The ether is no place for mumbling immature chitchat or for going on oral drunks. To continue it means certain loss of the remaining privileges and unless 'phone operation improves there is no chance for us to induce the "powers that be" that we ought to have more rights or fewer restrictions.

-Charles A. Younger

Sick Rigs

184 Broadway Ave., Toronto, Ontario, Can.

Editor, QST:

If you feel run down, sick or out of sorts, what do you do? I know what I would do. A complete examination by a doctor would be in order.

Most of us when rebuilding our transmitters secure our information from radio magazines, etc. We believe our information to be suitable to our purpose. How many of us really know the facts?

Like most amateurs I built a transmitter from circuits here and there, taking as I believed the best features to serve my purpose. The transmitter in question consisted of a 59 Tri-tet oscillator, xtal frequency on 80 meters, the oscillator doubling in the plate circuit to 40 meters, condenser coupled to a 46 buffer and condenser coupled to an 830.

Now the story is this. After building this rig I placed it on the air for about two months and thought the transmitter

was working perfectly.

A short time ago a friend dropped in to see me and, of course the conversation drifted to radio. During the conversation the subject of coupling condensers between stages was discussed; the outcome was the coupling condenser between the 46 and 830 stage was discarded and other values tried with the result that in each case the buffer was overloaded. It was practically impossible to get a proper match between stages in my case. Link coupling from the buffer to the amplifier was tried. Changes were made in the circuit to allow for this. The results were much better; the buffer was not overloaded; the bias on the 830 was measured under load and had to be adjusted to 180 volts. The result was gratifying. Grid current showed the maximum on the 830 with no load (18 ma. d.c. max. for 830).

When loaded the grid current dropped to 10 ma. The excitation to the amplifier was more than you could wish for. The buffer stage was now under control (50 ma. at 400 volts) and was properly loaded to the amplifier. Measuring plate voltage under load on the 830 showed 725 volts at 110 ma.

and grid current at 10 ma.

I believe the circuit is now working at the tube manufacturer's specifications. At any rate, signals into California have been received RST459 and 559 in nearly every case. Communication with the west coast was something new for this gear, and especially putting signals there nearly every evening for a week.

Now this experience may not be new to a lot of you fellows, but the point I learned was not to expect the most out of every transmitter you build, especially not until you are sure you are employing the best methods in your lineup.

-Art Vivian, VESYY

Good Stunt

204 Garber St., Hollidaysburg, Penna.

Editor, QST:

Flash! Flash! Amateur Radio on the screen at last!

I am the projectionist in the local theatre and just pro-

jected Universal Newsreel No. 335 which contains pictures of sleet storm in Duluth, Minn., and scene of an amateur station with the spoken words "Amateur Radio was the only means of communication." or words to that effect. But tell those hams who may be photographed in the future not to hide their station call behind the curtain at the window.

Good stunt, I think.

-G. G. Reed, W8MSZ

Good!

First National-Soo Line Bldg., Minneapolis, Minn. Editor, QST:

Your April issue is a fit companion for the March issue. Both are good. In fact, the impression here was that the March issue was the best in at least two years.

The "Correspondence" columns are perking up some. I think this is a good idea. Reading over a 1916 QST (Jan. or Feb.) the other day, I found that the publishers (Maxim and Tuska) said one of the principal objects of the sheet was "to enable radio amateurs to keep in touch with one another."

That has been lost sight of in the past; and it seems a damned shame. Go ahead and publish the letters you get—the "damfool" type as well as the others. Let the members see what you may yourself consider to be a "crasy" letter once in a while. If your readers agree with your estimate, they will be quick enough to tell you so. Publish some of the answers. This will cure the worst cases, and give everyone a laugh, besides. . . .

-Sumner B. Young, W9HCC

The Future

2804 Hillsboro St., Raleigh, N. C.

Editor, QST:

Please publish the following in QST. Thanks.

Imaginary Meeting of the Federal Communications Commission in the Year 1940

The Chairman: Gentlemen, we have before us to-day the request of the American Radio Relay League to assign all except 50 kilocycles in each of the 1.7-, 3.5-, 7- and 14-mc. bands for exclusive radio-telephone use, giving as their reason for this request that nine-tenths of the amateurs have abandoned the use of radiotelegraph and are using radiotelephone exclusively.

I believe you gentlemen are fully informed in this matter, as the Scoretary of the A.R.R. L. has been in Washington for the past week, working for this change in amateur regulations. So the meeting is now open for discussion.

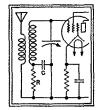
Commissioner A (After being recognized, speaks as follows): Mr. Chairman and Gentlemen. As you know, I was for many years an amateur and I have always championed the amateur cause.

Recently, however, I have had a change of heart. This change was brought about in a discussion of amateur radio with the honorable secretaries of the Army and the Navy.

These gentlemen admit the glorious history of the amateur in the development of radio and of their wonderful work in past emergencies but say that they no longer justify their existence, giving as their reason the rapid swing from radio-telegraphy to radiotelephone.

I argued that the construction and operating of radiotelephones had developed the amateur far beyond the point that radiotelegraphy ever could and for this reason they would be of much greater help in case of war or other emergency, citing the numerous occasions when the radiotelephone had been of aid during floods and storms.

Their answer was that radiotelegraph could in almost every case have done a better job, and that in war conditions were quite different, due to the deliberate interference by enemy radio. That under such conditions, except on the ultra-high frequencies for short distance work, the radiotelephone was quite useless and that radiotelegraphy was usable only by the highly trained code operator, capable of



LAST October we gave a warning on this page, to the effect that certain published schemes for improving FB-7 receivers were the bad news. At the same time, we promised to let you know if we ran across any good suggestions, and this month we are making good our promise.

The new scheme has to do with the method of connecting the preselector to the FB-7. The instructions supplied with the preselector describe how to make connections to the receiver so that the gain of both preselector and set is varied by the regular volume control. If, instead of doing this, the preselector is operated at full efficiency at

all times, certain advantages appear; of these, the principal results of the change

are improved signal-to-noise ratio and smoother control of volume.

The actual change is very simple to make. The instructions mention a red wire which is to be attached to the volume control, and a black wire which is to be grounded. To make the change, ground both of these wires. That's all that has to be done.

While on the subject of preselectors, an excellent article appeared in March QST describing how to convert an SW-3 into a two-stage preselector. Good dope.

When the HRO was first announced, it was described as having a neon light wired across the input terminals in such a way that an excessive voltage (as might be picked up during transmission) would trigger the tube and protect the receiver. However, we have since discovered a circuit arrangement that accomplishes the same purpose in a more effective manner, and consequently the neon light has never been used. We are going to describe this circuit briefly, because it

is applicable to almost any receiver.

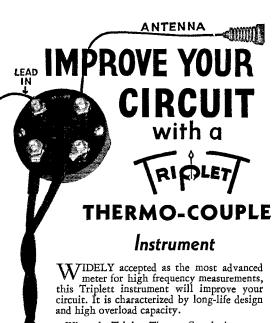
The whole trick is in the resistor, marked "R" in the diagram above. It increases the negative grid bias when strong signals are picked up and operates in much the same way as the grid resistor in an oscillator. What happens is this: Whenever an excessive signal is received, the grid of the first R.F. tube is driven positive and rectification occurs which causes a current to flow between grid and ground. The D.C. component of this current leaks to ground through "R". As "R" is a large resistance, this quickly builds up a large negative bias on the grid and limits the maximum possible grid current to a small value. It thus serves to protect the first tube and to limit the signal to the following tubes. When the transmission is over, the grid bias returns to normal almost instantly, and the set is ready for reception. The circuit of the HRO is more complicated than the simplified diagram above, as a network is provided which increases the negative bias on the 2nd R.F. and both IF tubes as well, thus reducing the noise in the speaker during transmission.

We cannot, of course, give a wiring diagram of changes that will fit all receivers, nor can we give circuit constants that are universally correct. Consequently, if you wish to use this circuit in your receiver, you will have to do your own engineering. Generally speaking, however, "R" should be ½ megohm or thereabouts, and "C" should be about .01 mfd.

Our story on this page last month about electric meters seems to have caused some surprise, inasmuch as we do not manufacture them. The fact is that we feel that anything that helps amateur radio will help us, and we are glad to use this space for any subject of interest to the amateur.

JAMES MILLEN





When the Triplett Thermo-Couple Ammeter is included in circuit, it may be placed on a panel at a distance from the antenna leadin. This precludes the possibility of upsetting the circuit, and permits placing meter on panel where it can be more conveniently read.

The thermo-couple is external to the meter, permitting the use of different ranges of couples with the same instrument and their replacement in the event of a burn-out. Triplett couples withstand a 50% overload and are connected to the instrument with 2' leads.

Triplett Electrical Instrument Co.

157 Main Street

Bluffton, Ohio

Model
This is one of the many Triplett instruments, furnished in 2", 3", 4", 5", 6", and 8" sizes . . . and all popular ranges and types
See the Triplett Thermo-Couple Ammeter
AT YOUR
JOBBER'S!

TRIPLETT ELECTRICAL INSTRUMENT CO. 157 Main Street, Blufton, Ohio
Please send me your literature on Triplett Instruments
Name
Street Address
CityState

distinguishing slight differences between the tone of the wanted signal and the interference.

They said that the technical training was of small importance, since a few experts could supervise the construction and maintenance of equipment, but stressed again and again the importance of good code operators and the years required to train them.

That the Army and Navy understood this need for good operators as far back as 1925 is proven by their establishing the N.C.R. and A.A.R.S. in an effort to train men for an emergency. The Army abandoned the A.A.R.S. two years ago and the Navy is about to do the same. This was because of the amateurs leaving code for 'phone and the impossibility of finding enough code men to justify the continuance of their efforts.

The amateurs have been warned time and again that their hobby was fast becoming just another hobby. That unless they looked into the future and provided means to justify their existence, they, like the faithful horse, would have to make way for more useful things.

The Army and Navy tried for fifteen years to make them see that the maintenance of rigid code requirements was necessary for the continued backing by the government of their demands for continuing the use of valuable space on the sir-

They have ignored these warnings, until to-day amateur radio is simply a hobby, and they might just as well amuse themselves in some other manner, So Mr. Chairman, I move that this request of the American Radio Relay League be granted and at the same time they be notified that the United States Government, at the next international conference, will no longer oppose the efforts of the other governments and of the commercial interests, to abolish amateur radio.

-N. M. Patterson, W4EG

Out of the Band

6197 McClellen Ave., Detroit, Mich.

Editor, QST:
... Why... must a fellow park himself outside the band unknowingly or otherwise and then proceed to QSO? A good instance of this occurred this evening, when the operator here was copying a ZLVA, being a member of the A.A.R.S. An out-of-band station, whose call I have on file, proceeded to park himself directly on WLM and QSO with someone or other.

As a consequence, part of the ZLVA was lost and had to be recopied on the next transmission. I'm asking you frankly, is there any vestige of an excuse for such a practice? QST and the A.R.R.L. have volumes filled with prevention and cure, which, summed up, mean exercising a little caution in checking frequency before blasting a CQ. . . .

-Art Hansen, W8MTE

Discovered: QST

5207 N. E. Fifth Ave., Seattle, Wash.

Editor, QST:

For four years I've been looking at QST but I've only read the last two issues! I used to grab QST, look through it, and if nothing interested me, never give it a second thought, and silently cussed the magazine as kind of punk. But, having more time lately I began to read QST. Happy days! it's a magazine I never knew, and I read it from front to back.

-R. W. Jefferson, W7DSY

Homemade Tubes?

South Range, Mich.

Editor, QST:

Say, gang, how about making our own transmitting tubes? We get along FB constructing most all our ham equipment, but vacuum tubes seem to be the only exception. Why can't we make our own tubes?

. . . No doubt there are many in the amateur status who are in a position and familiar with the practical construction of vacuum tubes. . . .

-W9HLW, W9EUC, W9EXT, W9GYA, W9IOV, W9RIT, W9RJG, W9RCJ, W9TQT and W9TKE

IF IT'S NEW WE HAVE IT!!



THE NEW BARR DB3 CLASS B MODULATED 5 METER TRANSCEIVER

- Utilizes a Class B audio amplifier and modulator giving an output of 2.1 watts which is many times greater than that of ordinary transceivers.
- Can be operated as receiver, transmitter or both, in a car, plane, boat or while being carried for portable work.
- Working range anywhere between 2 and 100 miles depending upon the location.
- Compact convenient carrying size.

30 tube Audio Amplifier — 49 tube Super Regenerative Detector or Oscillator — 19 tube Class B Audio Amplifier or Modulator.

We were surprised at the marvelous value offered in this transceiver, just as you will be when you own one of them.

PRICE \$16.20 less tubes, batteries & accessories. Bulletin on request.

MATCHED SET OF SYLVANIA TUBES FOR DB3 TRANSCEIVER

One 30, one 19, one 49.....\$1.56

DOUBLETT TYPE TRANSCEIVER
ANTENNA
Consists of two adjustable quarter
wave rods with 12" insulating brackets. Length variable from 52" to 9
feet. Binding posts for feeders. \$2.95

NEW UNIVERSAL TRANSCEIVER HANDSET

Single button mike, 2,000 ohm received An all bakelite job \$3.54

HALF WAVE TYPE TRANSCEIVER ANTENNA Composed of an adjustable half wave rod of aluminum, with insulated mountings. Adjustable from 38" to 9 feet. Binding post for feeder . . \$1.95

NEW KELLOGG TRANSCEIVER HANDSET

Single button mike, 2,000 ohm receiver. (See May QST P. 122)

AMERICAN S.B. HANDMIKE WITH \$3.95

TRIMM PROFESSIONAL HEAD-PHONES 4,000 ohm.....\$2.25

BRUSH TYPE A WIDE RANGE CRYS-TAL HEADPHONES \$7.20

HOYT ANTENNA METER

Hot wire antenna meters. 2½" mounting hole, flange 3" diameter, supplied in 1½, 3 and 5 ampere ranges. Why work without antenna meters when you can buy them at this special price? \$2.95

EIMAC UNSURPASSED TRANS-

Performance-Ruggedness-Power - Price

50-T Output 75 to 250 watts....\$13.50 150-T Output 150 to 450 watts... 24.50

CASED FILAMENT TRANSFORMERS FOR EIMAC TUBES Cased 5 volts CT 12 Amps.....\$2.95 Cased 5 volts CT 20 Amps..... 5.95

NEW!! JOHNSON "HI-Q" TRANSMITTING INDUCTORS

20 Meters, 18 turns, 2 1/2" diameter, tune with 15 mmf condenser \$2.90
40 Meters, 23 turns, 3 ½" diameter, tune with 25 mmf condenser \$3.60 with 25 mm condenser. \$3.60 80 Meters, 33 turns, 3½" dlameter, tune with 50 mm condenser. \$4.15 160 Meters, 46 turns, 4" diameter, tune with 100 mm condenser. \$5.55 (See May QST P. 97)

OHMITE COIL CHANGING SWITCH FOR TRANSMITTERS

Single Gang.....\$1.80

THORDARSON OUTPUT TRANS-FORMERS FOR TRANSCEIVERS

Pentode tube to low or high impedance phones. Open type, weight 9 ounces. Audio and Single Button Mike transformer same type and weight, each \$.99

RAYTHEON RK-31 CLASS B TUBE \$10.95

(See May QST P. 15)

WHILE THEY LAST ONLY FEW LEFT CASED FILTER CONDENSERS

OIL IMMERSED silver cased filter condensers with stand off insulators. Price \$.95 \$1.65 Cap. 2 mfd. DC Working Voltage 4 mfd. 1000 1500 2500 \$.95 \$1.95 1 mfd. 1 mfd.

GROSS CASED POWER TRANSFORMERS

650 v ea. side C.T. 350 ma. fila. 2-7 ½ v C.T. and 1-5 v will give 500 v with choke input using 83 or 5Z3 tubes. You can run your entire R.F. and class B 750 y ea. side C.T. 300 ma. fila. 2-7 1/4 y

850-1350-1500 v ea. side of C.T. 400 watts......\$8.75

(the ideal job to give 750-1000-1250 v D.C. with choke input) 850-1350-1500 v ea. side of C.T. 550 ...\$12.50 1500-2000 v. ea. side of C.T. 800 watts,

5/25 H, 200 MA, D.C. Res. 140 Ohms, \$2.50 5/25 H, 300 MA, D.C. Res. 105 Ohms, \$3.75 5/25 H, 500 MA, D.C. Res. 70 Ohms, \$6.50

GROSS CASED INPUT SWINGING

CHOKES

GROSS CASED SMOOTHING CHOKES

12 H, 200 MA, D.C. Res. 140 Ohms \$2.50 12 H, 300 MA, D.C. Res. 105 Ohms. \$3.75 12 H, 500 MA, D.C. Res. 70 Ohms..... \$6.50

RELAY RACKS

Constructed of very heavy gauge steel (about 1/8" thick). Finished thruout in black Shrivel Lacquer — Complete with all panels. Panels 1/8" thick. Made in two sizes.

ype R7: — with 7 panels. 8¾" x 19". Overall size 21¼" wide, 66" high, Price......\$14.75 Type R7: -

Type R4: — with 4 panels 83/" x 19". Overall size 21 //" wide, 39" high. Price.....\$10.45

THORDARSON CASED TRANSFORMER

THORD, CHOKE 12 H 250 MA., \$1.95

NEW!! 866-A TUBES

10,000 volts Inverse Peak. Special \$1.85

GENERAL ELECTRIC **PYRANOLS**

We have been appointed distributors of this famous commercial line of capacitors now for the first time available to the amateur.

1000 V. 1500 V. 2000 V. D.C.D.C. D.C.1 mfd..... \$1.78 \$2.23 \$3.12 2 mfd..... 2.67 3.71 4.75 4 mfd..... 4.16 5.35 6.53

20% DEPOSIT WITH ALL C. O. D. ORDERS REMIT BY M. O. INCLUDE POSTAGE Cable Address; GROSSINC

GROSS RADIO, INC., 51 VESEY STREET, NEW YORK CITY

\$11.70

New RAYTHEON TUBES Additions to the RK Family

RK-30.—A new low inter-electrode capacitance tube with plate and grid-leads out top of bulb-Molybdenum plate, thoriated rungsten filament. Plate supported free from stem.

FILAMENT, V.5, V. 3,25 A.

OUTPUT, 50 W. at 1000 V. Plate, 65 W. at 11250; V. Plate.

OVERAGE DIMENSIONS: 2 11/16 × 6 3/8"

RK-31—Zero Bias Class B, modulator tube. Molybdenum plate, thoriated tungsten filament. Plate terminal cap at top of bulb.

FILAMENT, 7.5, V. 3.0 A.

OUTPUT at 1000 V. Plate 110 W. per pair with 13,600 ohm plate load.

OUTPUT at 1250 V. Plate 140 W. per pair with 17,000 ohm plate load.

OVERALL DIMENSIONS, 2.1/16" x 8.1/2"

AMATEUR NET PRICE..., \$10.95

RK-34—Ultra high-frequency dual triode Isolantire base. Plate-leads out top of bulb. Uni potential cathode system.

HEATER, 6.3 V., 0.8 A.
OUTPUT At 400 V., 20 W.
AMATEUR NET PRICE . . . \$3.50

Ask your dealer or write to the nearest Raytheon office RAYTHEON PRODUCTION CORP.

30 East 42nd Street, New York, N. Y. St. # 445 Lake Share Dr. 553 Howard St.

55 Chapel St. 445 Lake Shore Dr. 553 Howard St. Newton, Mass Chicago, Ill. San Francisco, Cal.

RAYTHEON 4-PILLAR RADIO TUBES

W3S

(Continued from page 44)

about 200 feet from the highway, the line from the antenna to the shack being 175 feet long.

The "Q" drops the auto noise from the R8 to R9 level heard on the other antennas to a level so low that even with the gain wide open only an occasional car is heard very faintly. At the same time it gives a signal boost of about 6 db over the other antennas. When used on the transmitter the reports average one R better than when using a half- or full-wave Zepp.

On 40 meters a half-wave Zepp with threequarter-wave feeders is used. This antenna and the "Q" are stretched end to end between the 75-foot poles. The other antennas are suspended between the poles and near-by trees.

Several odd and amusing incidents occurred during the International. For instance, there was the evening that the ZL's started rolling in with R8 signals on 20 meters; and, of eighteen logged, all but two had been contacted previously on 40 with due loss of sleep. Another, when OA4J and ZE1JB, both of whom were needed badly for new country credit, called CQ at the same time!

One disappointment of the tests was the fact that the Asians who usually are quite reliable did not come through at any time. DX conditions were not nearly so good at this QRA as they were during the several weeks preceding the contest.

Several new transmitters are under construction at present. These will be of one-k.w. input but the number of stages will be reduced to a crystal oscillator, a buffer-driver and the final. This is being done to facilitate fast frequency changes.

A great deal of experimental work is being done on antennas and construction of several directive arrays is planned during the summer.

Technical Topics

(Continued from page 22)

Of course these rules are for transmitters that really are capable of 100 percent modulation without distortion. And they assume that the indicating meters have normal accuracy, unaffected by metal panels, adjacent chokes and transformers, etc.

-J. J. L.

W9AFT


Strays 🐒

There are meters iambic,
There are meters trochaic,
There are meters of musical tone,
But the meter
That's sweeter
And neater,
Completer
Is the one with four amps showin'.
Apologies to Sugar Beet.

Type TMV-135-A. Amateurs' net prices, f.o.b. factory, V-cut Crystal and Holder, \$12.00; Holder alone, \$2.50







NEW V-CUT CRYSTAL

to give a new degree of frequency stability to amateur stations

RCA is proud to introduce the new V-cut Crystal for amateur use. This entirely new cut, developed by RCA, has a temperature coefficient of only 2 cycles or less per million per degree centigrade at normal temperatures. V-cut Crystals therefore bring a new high degree of frequency stability to amateur stations. In addition to the remarkably low temperature coefficient, the new crystals possess the other outstanding advantages of high activity, ruggedness, freedom from spurious oscillations and frequency jumps, and a calibrated accuracy of 0.005%.

In order to make the fullest use of the V-cut Crystal's advantages, a special air-gap pressure-type ceramic crystal holder has been developed. This holder may be had separately, if desired, as it may be used to great advantage with other crystals.

RCA V-cut Crystals for the 3.5-to-4.0-megacycle band are now available, within plus or minus 5 kilocycles of the desired frequency, or choice from stock. See your authorized sales outlet for your requirements. A descriptive folder is available on request to:




AMATEUR RADIO SECTION

RCA VICTOR DIVISION

RCA Manufacturing Company, Inc.
Camden New Jersey

BARR • DB3 •

Class B Modulated Transceiver



AN OUTSTANDING VALUE

less tubes and batteries \$2700 List Price 40% discount to amateurs

The DB 3 utilizes a Class B Audio amplifier and modulator giving an output of 2.1 watts, which is many times greater than that of ordinary transceivers.

SPECIFICATIONS

CASE: Size 11" long x 91%" high x 61%" wide, black wrinkle finish metal, heavy leather handle. All batteries are self-contained in case. Removable side panel for easy access to the batteries and tubes.

PANEL: Beautifully finished in black enamel with silver scales and lettering.

CONTROLS, ETC.: Two ceramic insulators are supplied for antenna, special large easy tuning knob, volume control on and off switch which acts as such in the receive position, and as a gain control in the transmit position, transmit and receive switch, microphone and headphone jacks. Onc (amateur 5 meter band). BATTERY REQUIREMENTS: Three 45-Volt B Batteries like Burgess 5308; two No. 6 dry cells, and one 7% Volt C battery. TUBES USED: One type 30—one type 49.

SHIPPING WEIGHT: 12 pounds.

Order from your nearest distributor -

Air-Ola Co
Cameradio Pittsburgh, Pa.
Bond Radio Co Detroit, Mich.
Bushland Radio Service Chippewa Falls. Wis.
Burstein-Applebee Co Kansas City, Mo.
Chicago Radio Apparatus Co Chicago, Ill.
Congress Radio & Battery Co New Haven, Conn.
Dymac Radio Co Buffalo, N. Y.
Gross Radio, Inc New York, N. Y.
Hatry & Young
Hall's
R. Kimbali Schenectady, N. Y.
Lamb Electric Co Santa Barbara, Calif.
Lee T. Pence Radio & Electric Co. , Redding, Calif.
Peterson Lumber & Paint Co El Paso, Tex.
Power City Radio Co Sioux Falls, S. D.
Radio Distributing Co Detroit, Mich.
Radio Distributing Co Harrisburg, Penna.
Radio Service Laboratory Manchester, N. H.
Rissi Bros Detroit, Mich.
Russel Electric & Machine Tucson, Ariz.
Saand Radio Specialties Flint, Mich.
Sager Electrical Supply Boston, Mass.
San Francisco Radio Exchange San Francisco, Calif.
Sidles-Duda-Myers Co Omaha, Nebr.
Universal Radio Supply Co Louisville, Ky.
Watkins Radio Service

BULLETIN ON REQUEST

BARR LABORATORIES

1476 BROADWAY

NEW YORK

VK-Contest Results

(Continued from page 58) W/VE

	W/	VE	
W18Z W1HUG W1DUK W1GDY W1EPG W2AIW W2BSR W2DEW W2FLG W2GSN W2CC W2AFB W2EFJ W2EFJ W2EFJ W2EFJ W2EFJ W2EFJ W3BESZ W3ANH	1500 546 80	ZS5Z. ZU6P. D4BAR. D4BDR. D4CAF. D4BIU. D4BUF. D4BUF. D4BBK. D4BMJ.	44 34
WIHUG	546	ZU6P	34
WIDOK	80	D4BAR	$\frac{5400}{1715}$
WIEPC	80 10	DABOK	1715
W2AIW	1350	DABITI	1362 1265 1030 195
W2BSR	$\frac{1350}{1045}$	D4BUF	1030
W2DEW	900	D4BBK	195
W2FLG	330	D4BBMJ D4BER D4BEU	56
WZGSN	183 180	DABER	- 20
WZCC	180	D4BHR. D4BHK. D4BOG. D4CNF. D4BLU.	54 36
WZAFB	180	DARKK	20
W2EUZ	160	D4BOG	ĩš
W2FJG	60 40	D4CNF	ĩŏ
W2ESZ	40	D4BLU	10 9 9 9
W3BES	3720	D4BGA D4BDF	9
WOANT	1206	DADDE	Ä
Warvw	630	DARIII	č
W3EB	324	D4BHH	9
W3APC	3720 2226 1206 630 324 134 126 4884	D4CIF	ğ
W3COP	126	CTIED	495
WARDOO	4884	EALAE	280
WALIV	675 432	ETOP	705 120
W4CEN	195	ESRI	240
W4DAC	195 108	F8GG	
W5UX	2730 1380	F8FC	120
W5AFV	1380	F8VT	80
Washim	900 685	CROY	2400
W5BB	270	GARB	2300
W5BCW	279 180	Ğ6HP	1150
W5CA8	192	G2OA	150 120 80 3850 3400 2300 1150 760
W6CXW	7854	G2YL	
W2ESZ W3ANH W3CYG W3EVW W3EVW W3EVW W3EVW W3EVW W3COZ W4ACC W4ACC W4ACC W4ACC W4ACC W4ACC W4ACC W5UX W5DX W5DX W5EHM W5DX W5EHM W5CAS W6BB W6BB W6BB W6BB W6BB W6TI W6AC W6FI W6AC W6FI W6AC W6FI W6FI W6FI W7DYY W7CHT W8EYY	7854 2912 846	D4BLÜ D4BGA D4BDF D4BMK D4BJU D4BHH D4CIF CTIED EA1AE EI8B EI8F FSRJ FSGG FSFC FSVT G2ZQ G6CJ G6CJ G6CJ G6CJ G2YQ G2YL G3BD G6ZU G2BM G6ZU G3EZU G6ZU G6ZU G6ZU G6ZU G6ZU G6ZU G6ZU G6	600 400
WAIDE	336	G2WO	300
W6KBD	846 336 189 168 14 1998 72 5784	G5BD	210
W6IW8	168	G6WY	210
W6WQ	14	G2BM	180
W7DVV	1008	CAZII	60 30
W7CHT	72	G2TR	20
W8ZY	5784	G5DS	2ŏ
W8BTI	5040	G2XC	10
WSDGN	5784 5040 2250 1980 1752 1146	GSYG	2200 198 40 162
WADGP	1752	GIRYW	40
W8DED	1146	HB9AT	162
W8EUY	1050 544	HB9J	18
W8GQU	544 420	HER	$\frac{20}{3414}$
WEAD	400	J2GA	2898
Wakvx	400	J3DP.	1692
W8BDG	360	LA3C	10
W8AAT	300	LY1J	189
WSKU	162 100	MX2A	480
WOTE	7104	OESWE	40
W9FM	6000 3444 2790	OH3NP	5n4
W91J	3444	OK2OP	1445 36 680
W9ASV	2790	OKIAW	36
WOMPW	945 770 710	ONAMY	680 120
WSFLH	710	PAOAZ	4908
W9JFB	525	PAODC	1850
W9KA	525 504	PA0XF	4908 1850 452
W9JYZ	256	PA0YS	
WAVIM	256 252 138 36	PANOT.	80
WONEM	139 88	PAODA	36 10
W9LL	18	PAOXR	
WSUV WSTB. WSIFM. WSAFN. WSAFN. WSFLH. WSIFB. WSAF. WS	36 18 9 2256 364 243 192 140	PK3ST	2616 2130 1086 924 756 140
VE5BI	2256	PK3LC	2130
VE3WA	364	PKIHD	1086
VEARO	243 109	PRICI	924 788
VE4ROVE5HP	140	PK2KO	140
VE5HPVE2HG	10	PK5RM	44
	-	G21R. G21R. G3DS. G3DS. G3XG. G15NJ. G15NJ. G16NW. HB8AT.	
	E	alan.	
	Fore	neign	
XIAM. XLAIY. YM4ZO.	392	SUIEC. TI2KF. V8AF. V8AB. V9AM. VQ4CRL. V85AC. V86AH.	3360 36 655
VM4ZO	180 210	VAAF	36
zEijo	530	V8AB	460
ZE1JO ZL2FR	530 912	VP3AM	- 12
ztidy	414	VQ4CRL	1785
ZL3BY	360	VS5AC	1464 6566
Z81H	39 1446	VS6AH	5858
ZT6X	512	vš7GJ	315
ZL2FR. ZL1DV ZL3BY ZL2QM ZS1H Z76X Z75R Z75R Z85U Z86V	1446 512 188	VS04H VS7GJ VS7GJ VU2FY VU2DF VU2LZ	315 2070 116 18
Z85U	96 72	VU2DF	116
ZADUV	72	γ UZLZ	18

Receiving Contest: (VK) VKFTH, Mr. F. T. Hine, 70,633; BERS 195, Mr. Trebilcock, 48,416; C. M. Howie, 8190. (OE) OE.59, 950; (PA) PA.R 171, 2050; PA.R 242, 1950; (F) REF 2230, 120; (W) J. McCarley, 9; (G) BRS 250, 6150; BRS 1492, 4554; 2BWP, 3600; BRS 1213, 3500;



are available for Every Auto Radio and ... Get This?... at no greater cost than ordinary vibrators!

Mallory Vibrators are the standard. Over half the automotive radio sets in operation are equipped with vibrators made by Mallory. Mallory has led the way to better and more efficient auto radio performance—Mallory continues to pioneer each new development.

Now Mallory has Replacement Vibrators available for every set in every make and model.

As the vibrator is the unit in the auto radio set that naturally is subject to the most wear, vibrator service becomes increasingly important. Just as Mallory equipped auto radio sets give the finest performance, so Mallory Replacement Vibrators will give the greatest satisfaction.

Use Mallory Vibrators. Order from your jobber today.







P. R. MALLORY & CO., Inc. INDIANAPOLIS INDIANA

Concentric Grid Oscillator 56 megacycle

Completely built ready to operate. Uses any type of triode — 210,



245, 800, etc. Signals from a Concentric Grid transmitter can be received on a superhet. Completely built, less tube, \$12.45. Specify tube yo

Specify tube you intend to use.

New type 1000- \$1.65

Our new 21/2-5-10 meter superhet is a grand success. It will open your eyes to what really satisfactory high frequency reception can be. All AC operated — very selective, band spread, dynamic speaker, a really extraordinary value, with tubes. If you can't come, write for the dope.



K & R 550V. 200 MA. POWER SUPPLY

9½V. @ 10A. — 7½V. @ 5A TWO-SECTION FILTER Uses 83 rectifier

EXCELLENT REGULATION \$15.00

TRANSMITTER SERVICE OUR SPECIALTY

Repairs and reconstruction at very reasonable prices

R.F. REACTORS

are the MODERN and PERFECT r.f. chokes

Туре	RFR-1	RFR-2	RFR-3
Suggested Operating Band — mc	1.7— to	3.5 to 14.4	7.0 to 30
Inductance Value - 4h	170	70	30
DC Ohms	5.5	3.5	1.5
DC Current-amps	2	2	2
Price	\$1.05	\$.90	\$.75

KALTMAN & ROMANDER

69 Court Street

Newark, N. J.

BRS 1399, 360; BRS 822, 120. Germany. (d) DE 1836.R, 5202; DE 1857.J, 3768; DE 1818.I, 2950; DE 2220.I, 1830; DE 1729.U, 1800; DE 1555.D, 980; DE 2161.J, 944; DE 1943.H, 868; DE 1616.M, 820; DE 2194.V, 804; DE 2089.K, 540; DE 1872.U, 480; DE 2322.F, 456; DE 2192.P, 404; DE 2327.M, 296; DE 2454.V, 258; DE 2078.K, 351; DE 2409.F, 292; DE 1231.C, 232; DE 1971 C, 56.

CONTEST NOTES

Some interesting statistics from logs: 210 stations sitting on the key at once would draw 35,973 watts of final amp. plate power! Of those 210 168 use CC, 22 prefer SE, and 20 MOPA. 130 of them chose Zepps, 51 S.W.F. Hertz, 7 Doublets, 12 end fed Hertz, 1 Marconi, 1 indoor, 1 600 footer and 1 260 ditto. Then again, 84 use TRF, 64 superhets, 38 det and audio, 22 det and 2 audio, 1 det and 3 audios and 1, ie, G6HP, likes just the one toob. The average of the 210 chaps gave an input power of 171 watts per man, thanks to several kilowatt merchants from the U. S. A.1 VK3MR worked 38 countries, VK3GQ 36, VK3JQ 29 and VK3HL 23. W9FM, "VK7RC and a few others put the m.a. neddle (detector plate current) up to .6 millamp with each dot and dash." G2YL and W5VV hope the contest will be an annual one. XLA1Y worked with less than 3 watts input to his CC rig. VK3OC reported him R7/8 on occasions. MX2A was the only station heard from Manchoukuo.

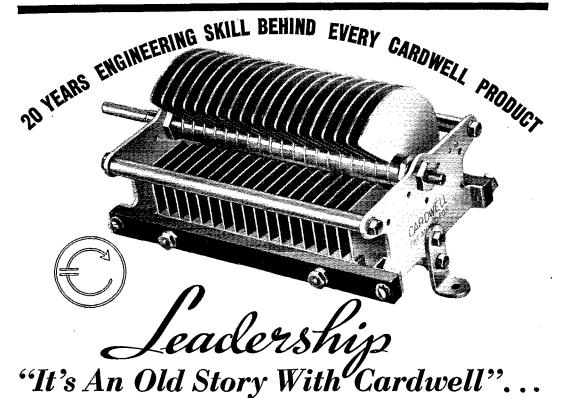
Complete 20-Watt 'Phone

(Continued from page 12)

reliable. If the line voltage is 120 volts, it will be necessary to secure a drop of 113.7 volts across the resistor in the heater circuit. For a single Type RK-100 tube drawing 0.6 ampere, the series resistor will have a value of 189.7 ohms. In Fig. 1, resistor R_5 passes the current for four tubes. It is only necessary, therefore, to divide the value for one tube (189.7 ohms) by four to secure the proper value for resistor R_5 , which is 47.4 ohms. Similarly, in Fig. 2, resistor R_6 passes the current for three Type RK-100 tubes, each drawing 0.6 ampere. It is necessary then, to divide 189.7 ohms by three, giving 66.6 ohms as the proper value of resistance. If the line voltage drops to 105 volts the value of the series resistor for a single tube is 164.7 ohms. Dividing this value by four for the number of tubes shown in Fig. 1 gives 41.2 ohms as the proper value of resistor R_6 in Fig. 1. In the speech amplifier and modulator section shown in Fig. 2, the value of R_6 for the three tubes shown will be 164.7 ohms divided by 3, or 54.9 ohms, for a 105-volt line.

At the present time it is necessary to operate the heaters of the RK-100 tubes in parallel. Series operation would be more economical of current but it is not to be used with the present tube construction.

It will be noted in each of the circuit diagrams that fuses are shown for the 110-volt d.c. supply and for the branch which supplies the effective cathode ionizing current. These fuses, which may be either 3- or 5-ampere types, can be the small automobile cartridge fuses or the standard screw-base type. It is essential that they be used for the protection of the transmitter. In this connection it is well to remember that where we operate a transmitter from a.c. with a conventional power supply containing rectifier tubes and filter components, the power supply itself has relatively



1915 Cardwell designed, built and patented the original low loss condenser.

1935 Twenty years of Cardwell acceptance is conclusive proof of continued condenser leadership for commercial and amateur high frequency transmission and reception.

Send for descriptive Cardwell 1935 catalog.

✓ CHECK THESE OUTSTANDING FEATURES

- ★ Original patented low loss condenser design
- * Rounded, buffed and polished plates
- ★ Adequate air gap to withstand high voltages
- * Sturdy mechanical structure
- * Radion or mycalex insulation
- * Grounded frame and rotor
- * Positive rotor contact
- * Ball thrust bearing
- * Panel or sub-panel mounting
- ★ Low dielectric losses
- * Single or split stator
- ★ Solid brass frame



THE ALLEN D. CARDWELL MFG. CORP'N. 83 Prospect Street Brooklyn, N. Y.

Please mail me the Cardwell Catalog.

Name

X J.J.....

~..

CARDWELL

CONDENSERS



No use doing a nose-dive under the service bench — or digging into a bunch of old cigarette tins for that umpthy-ump ohm resistor . . . get this new CENTRALAB HANDY RESISTOR RACK that's FREE with an assortment of 40 CENTRALAB RESISTORS.

You'll like the way you can instantly "spot" just the resistor you're looking for... or tell just what resistance values are missing. See your jobber "right away pronto" or if you're from Missouri... mail the coupon for more information and a picture of what this RACK looks like.



Free! CENTRALAB HANDY FIXED

HANDY FIXED RESISTOR RACK

15 x 9½ inches...sturdy steel and includes an R M A Color chart in FULL COLORS. Assortment includes 20 — 1½ watt type 316 and 20 — ½ watt type 310 resistors in all the important values.

NEW! Centralab Volume Control Guide

The new CENTRALAB VOLUME CONTROL GUIDE is now out... better than ever before... much new dope... and a special section on SOUND PROJECTION CONTROLS... suppressor information... circuits and graphs. Ask your jobber for a copy.

Centralab	Mail This Today
900 E. Keefe Ave.,	
special deal which	information about your th includes a FREE RESISTOR RACK.
HANDY FIXED I	RESISTOR RACK.
Name	
Address	
City	State
My Jobber Is	OT 625
-	

poor regulation. Consequently, in case of a short circuit the voltage output from the power supply drops to a very low level and usually nothing very serious happens. In this case, however, the transmitter and speech equipment is being operated directly from the light supply line with the whole power plant behind it—with an excellent possibility that the fuses in the main supply circuit are 30-ampere or larger size. And 30 amperes at 110 volts d.c. can do a very thorough job on any short-circuited transmitter.

OPERATING ADJUSTMENT

Jacks are inserted for measuring plate or grid current in the individual stages, only one meter being used for current measurements with meter connections to a plug of the standard type. The plate current to the crystal oscillator when loaded will be approximately 40 to 50 ma., the buffer double stage will run at 75 to 100 ma. and the final push-pull stage will draw between 200 and 300 ma. depending on the antenna load.

The procedure in placing the transmitter in operation is exactly like that used in the conventional transmitter. The cathode power in the tube must be started first in any case, which involves turning on not only the heater circuit but also the supply voltage to the effective cathodes or cathanodes. Initially the heaters should be lighted at least 15 minutes before any other voltage is applied-that is, when the RK-100 tubes are first put into operation—in order to give the mercury a good "cooking." The writers followed this procedure and on operating the transmitter after this first time, the heaters were allowed to operate for approximately two minutes before any other voltage was applied. The second step is to apply voltage to the effective cathodes. In the transmitter described, this was done by throwing on the switch which is shown, in Fig. 1 and Fig. 2, next to the lamp used for dropping voltage. As soon as the effective cathodes receive positive voltage, the space between the cathanode and cathode in each tube will show ionization of the mercury vap r by the characteristic blue glow. The plate voltage can now be applied, placing the transmitter in operation. When receiving, the heaters are left on but it is desirable to turn off both the plate and effective cathode voltages, unless operation is duplex. It should not be necessary to cut off the effective cathode voltage during reception unless the line ripple is extremely had.

The amateur's familiarity with mercury-vapor tubes might lead him to expect that these tubes would be extremely noisy to reception and productive of "hash." While this is true of mercury-vapor tubes when operated on alternating current for purposes of rectification, in the present instance direct current is used on the effective cathode circuit for ionization of the section between effective cathode and the cathode so that the ionization is constant. Under these conditions, there is absolutely no noise. It may be desirable at this point to bring out again the fact that the behavior of this tube is exactly like that of a conventional high-vacuum tube of very low

LEEDS

Successfully Specializing in Quality Short Wave Equipment and Laboratory Apparatus for Ten Years

LEEDS TYPE 1-B FREQMONITOR

a dual purpose instrument of interest to those desirous monitoring their CW signals and accurately measuring frequency. Fully described in the April 1934 issue of *QST*. Licensed under Dow patents.

Price complete with tubes and calibration \$19.75



OUR 4X EXCITER UNIT

provides excitation where you want it—when you want it. Just flip 3 switches and tune to resonance on 1.7; -3.5; -7.0 or 14 MC.

Type 4X exciter unit (less tubes and crystals). Now \$23.50

NEW — Low Loss Inductors

for high power amplifiers.

Type A "Air wound" with No. 10 wire on heavy celluloid strips, 7¼" mounting centres. Type B for medium power stages wound with No. 14 wire; 5" mounting centres. Both types require only 35 mmfd tuning capacity.


Type A		Type B
\$2.00	1.7 mc	\$1.20
1.50	3.5 mc	1.00
1.25	$7.0~\mathrm{mc}$.80
1.00	14.0 mc	.70

Would you like to measure the power consumed by your transmitter or other electrical apparatus over a period of time? Here is your chance to secure a truly exceptional bargain. Westinghouse watt hour meters for use on 110 volt (2 wire) or 220 volt (3 wire) service, 60 cycles. Available in 10 amp — 15 amp or 25 amp sizes. These are used meters, but they are in A-1 condition. Shipping weight 20 lbs. Specially \$2.50

COMPARE!!

LEEDS Graphite Anode 203-A. Specially priced at \$8.4

The Cream of the Crop



NATIONAL HRO Now in stock

All the selectivity and sensitivity you can use, with easy one-dial control. Priced at \$139.80 with coils covering 30 M.C. to 1.7 M.C.

The ALL-STAR-JUNIOR

The ALL-STAR-JUNIOR receiver with single-signal adaption by LEEDS, gives the most performance per dollar investment that we know of. Look over our advertisement for May OM. It tells you how to secure single-signal reception at the lowest price. 4-page bulletin mailed on request.

SMASH!!! Go LEEDS Crystal Prices



The raw quartz from which LEEDS crystals are cut are the finest Brazilian "candles" obtainable. Exclusive low cost methods of

cost methods of cutting with diamond dust, together with quantity production combine to make possible our low prices on the finished product. Remember our guarantee is that you must be unconditionally satisfied. Can you ask for more?

160 and 80 meter X cut crystals; plus or minus 1 KC of specified frequency \$2.25. AT cut \$5.00. 7 mc, plus or minus 2 KC of specified frequency; X cut \$3.25. AT cut \$6.50.

Monitor molded bakelite crystal holder for all type crystals; fits UY socket.....\$1.00

We Are Pleased to Introduce a Number of Outstanding Values in POWER SUPPLY EQUIPMENT

LEEDS	PLATE TRANSFORMERS, PRIMARY 115 VOLTS A.C. 50/60 CYCLES	
LB-10	450 each side of center at 150 MA; 5V - 3A; 2½V - 10A. LB mtg \$3.25	
LA- 2	500 each side of center at 200 MA; 214V.C.T. 14A; 5V.C.T. 3A; LA mtg 4.00	
LA- 3	600 each side of center at 200 MA; 2½V — 10A; 7½V — 3A; 5V — 3A. LA	
	mtg.,.,,,	
LA- 4	800 each side of center at 150 MA; LA mtg	
LA-5	800 each side of center at 250 MA; LA mtg 5.50	
	LEEDS SMOOTHING CHOKES	
LB- 1	12 Henry, 200 MA; D.C. resistance 140 ohms, LB mtg 2.50	
LA-30	12 Henry, 300 MA; D.C. resistance 105 ohms, LA mtg 3.75	
LA-50	12 Henry, 500 MA; D.C. resistance 70 ohms, LA mtg 6.50	
	LEEDS INPUT SWINGING CHOKES	
LB- 2	5/25 Henry, 200 MA; D.C. resistance 140 ohms LB mtg 2.50	
LA-40	5/25 Henry, 300 MA; D.C. resistance 105 ohms LA mtg 3.75	
LA-60	5/25 Henry, 500 MA; D.C. resistance 70 ohms LA mtg 6.50	
LEEDS	FILAMENT TRANSFORMERS, PRIMARY 115 VOLTS A.C. 50/60 CYCLES	
LA-15	21/2 V.C.T. 12A; 5000 V. insulation; 10 V.C.T. 61/4 A. LA mtg\$4.00	
LA-16	5 V.C.T. 20A; 7000 V. Insulation LA mtg	
LA-17	5 V.C.T. 20A; 10,000 V. insulation LA mtg 5.00	
LB-12	2½ V.C.T. 12A; 7000 V. insulation LB mtg	
LB-13	7½ V.C.T. 6½A; 5000 V. insulation LB mtg	
LB-14	10 V.C.T. 614A; 5000 V. insulation LB mtg 2.50	
LB-15	5 V.C.T. 3A; 5 V.C.T. 3A; 5 V.C.T. 6A; 5000 V. insulation LB mtg 2.50	,



LEADS THE FIELD

World Wide Service to Amateurs
45 Vesey Street
New York City
Cable Address, "RADLEEDS"

Navy Type TELEGRAPH KEY



List \$3.60. Navy knob — ½" Tungsten contacts. Only a few left at \$1.15 With regular knob.................95



MAX is the name given a number of new radio finishes, impregnants and bonding agents, intended specifically for use by manufacturers of communication apparatus. These new compositions were developed in an effort to promote the performance of radio frequency circuits by minimizing dielectric loss. They are characteristically low in loss, moisture repellent and highly penetrating.



Q-MAX No. 1 is a treated cellulose type lacquer containing new and electrically superior ingredients—far more desirable than non-radio industrial cellulose lacquers. Color—clear.

Price 65¢ per pt. \$1.10 per qt. \$2.50 per gal. In 50 gal. drums \$1.85 per gal.



Q-MAX No. 2 offers a small fraction of the loss of cellulose lacquers or commercially available air-dying vanish. It is an entirely meand original formulation. Color—dark brown.

Price 75¢ per pt. \$1.25 per qt. \$3.15 per gal. In 50 gal. drums \$2.25 per gal.



Far eclipsing any other composition, Q-MAX No. 3 employs Victron resin as a base and replaces Victron varnish No. 2, now well known to hundreds of radio engineers. It is practically loss free, having a power factor less than one-tenth that of Victron varnish No. 2. Color—clear.

Price \$1.00 per pt. \$1.75 per qt. \$5.50 per gal. In 50 gal. drums \$3.90 per gal.



Ordinary electrical insulating varnishes of the baking types are not satisfactory for radio service. O-MAX No. 4 has been developed exclusively for application to high frequency components—for permanently sealing against moisture where parts are exposed and subjected to a wide range of operating temperatures. Color—dark brown.

Price 75¢ per pt. \$1.25 per qt. \$3.15 per gdi. In 50 gal. drums \$2.25 per gdi.

Q-MAX Wax—A special, highly refined wax. Higher in droop temperature—low K and power factor. For general impregnation of R. F. circuit parts. Price \$.35 per lb.

Q-MAX Victron Cement—A special adhesive using Victron resin which may be applied freely without affecting circuit constants. Price \$7.50 per gal, \$2.50 per qt., \$1.50 per pt.

Every radio engineer should investigate these new engineering materials of communication. A complete description of all will be mailed upon request.

Communication Products. Inc.
245 CUSTER AVE., JERSEY CITY, N.J.

plate resistance and that it is not at all related to the conventional grid-controlled rectifiers which are available for certain control purposes. Like the latter, however, it is affected by bulb temperature and might refuse to start in an unheated shack on a cold morning, if the mercury should not vaporize.

RESULTS

The writers, like most other amateurs, were more interested in results than in the fine points of construction of the transmitter or in a discussion of the theory of operation of the tube. Accordingly, no time was wasted in getting it on the air at the QRA of WIGBE. Results were most gratifying with excellent QSO's being had with stations as far south as Miami, Fla., and throughout the middle-west. In each case, the station contacted was raised with the 110-volt transmitter and, following reports and some conversation with the small transmitter, the antenna was switched over to the permanent higher-power transmitter in the station. The comparisons showed the low-voltage job to be fully effective and the results were most gratifying, although there was really nothing new other than efficient low voltage operation.

OTHER POSSIBILITIES

Experiences with the RK-100 in this transmitter indicate a number of interesting possibilities. For one thing, the writers expect to experiment with it in the crystal oscillator stage of both our "standard" transmitters with voltages as high as 300 or possibly 400 volts. It is apparent that the tube will deliver a very satisfactory power output as a triode crystal oscillator without developing sufficient voltage across the crystal to damage it or even heat it noticeably. To the man who has only 110-volts d.c. available, and who is experimentally inclined, the new tube offers a number of distinct advantages in addition to the opportunity to overcome voltage limitations. For instance, it was found, in experimenting, that the tube would oscillate freely on wave-lengths as short as 2 meters. Good output was obtained at this short wavelength despite the close spacing of the elements. While such spacing raises interelectrode capacities, electron transit time is reduced to a low value. This short transit time can be attributed both to the narrow spacing of the elements and to the fact that the electrons emerging from the ionized space, between the effective cathode and the heated cathode, pass through the effective cathode at fairly high velocity. There is also opened up to the man with the 110-volt d.c. line the possibility of developing a fair amount of driver output with line-voltage plate supply and with it driving a larger vacuum-tube stage, on which is the full capacity of a dynamotor or converter supply.

All in all, this new development will be of interest to a great many amateurs. The writers will be glad to help in any way possible if questions arise regarding the operation of the experimental

transmitter described.

JEFFERSON

ANNOUNCES
a COMPLETE SELECTION of

AMATEUR RADIO

CHOKES-PLATE, FILAMENT AND MODULATION

TRANSFORMERS

formers and chokes built especially for the radio amateur and experimenter. You can now have the results of Jefferson experience dating back to the very beginning of radio. A quality of product that leading radio set engineers have depended on for years. Every design incorporates the correct, careful construction that gives universal satisfaction.

Benefit by this quality and experience by using Jefferson transformers and chokes. Write today for literature and engineering data.

Circuit diagrams on amplifiers will be sent on request.

JEFFERSON ELECTRIC COMPANY Bellwood (Suburb of Chicago), Illinois Canadian Factory: 535 College St., Toronto




PLATE SUPPLY TRANSFORMER Cat. No. 465-181

Primary: 115 Volts, 60 Cycle.

Secondary: A.C. rating — 1520 or 1265 volts each side of C.T., 220 MA.

D.C. rating — 1250 or 1000 volts at 280 MA through suitable filter. Voltage variation is obtained by means of primary tap.

Application: For use especially with RK18, 830B, as well as 203A, 211, and 845 tubes.

Construction: Air Cooled — shielded — with high tension bushings at top.

Dimensions, overall: 8'' high, 61/2'' deep, 61/4'' wide. Weight: Approximately 30 lbs.

Price: \$23.00

CLIP and MAIL TODAY

	RSON od, Illin		ic cc	MPAN	Ϋ́	
for An	ateur V			Jefferson	Produ	cts
Name .	• • • • •	• • • • • • • •		•••••		••
Addre	58	• • • • • • •	••••	• • • • • • •	• • • • • • •	••
City				State		

JEFFERSON Transformers

HAVE YOU A

for Your Portable Operation?

The present log meets all requirements. You will find it better to have a separate log for your portable work.

40¢ Each Three for \$1

THE AMERICAN RADIO
RELAY LEAGUE
WEST HARTFORD, CONNECTICUT



The New 838

(Continued from page 27)

recommended is 3.2, primary to one-half secondary. Since this is the same ratio ordinarily used with 203-A tubes, the present input transformer in a 203-A set up will be exactly suited. The grid current, incidentally, is nearly linear with grid excitation and practically proportional to power output over most of the operating range. Hence, the grid meter makes an excellent volume-level indicator, showing full power output for a total grid current of approximately 40 ma. with pure tone input and speech power output of corresponding amplitude at half this current value. (See remarks on modulation metering under "Technical Topics" elsewhere in this issue.)

On the output side, the rated load requirements are somewhat different from those given for the 203-A, it will be noticed, although there is sufficient tolerance in the characteristics of these tubes to permit the use of the usual 203-A output transformer without serious sacrifice of undistorted power output capability. At least this has been found so with the modulator previously mentioned and shown in the illustration.

R.F. APPLICATIONS

There is nothing unusual about the tube in either Class-B or Class-C r.f. circuits except that its grid characteristics permit the safe use of grid-leak bias in Class-C amplifiers, since the plate current drops to a safe value in case of loss of excitation. The recommended r.f. ratings and operating conditions are tabulated as follows:

R. F. Power Amplifier—Class B Telephony: Carrier Conditions per tube; for use with a modulation

factor up to 1.0 (100%).			
D.c. plate voltage		1250	max. volts
D.c. plate current		150	max. milli-
			amperes
R.f. grid current		6	max. amperes
Plate input		150	max. watts
Plate dissipation		100	max. watts
Typical operation:			
Filament voltage (a.c.)	10	10	volts
D.c. plate voltage	1000	1250	volts
D.c. grid voltage	0	0	volts
D.c. plate current	130	106	milliamperes
Peak r.f. input grid voltage			
(annuar)	60	58	wolte

(Continued on page 90) Air-Mass Conditions

(Continued from page 18)

suitably located ultra-high frequency radio transmitters and recorders as an added tool for the meteorologist. Appropriate ultra-high frequency radio links, particularly if operated on a group of frequencies, possibly could serve to advance our knowledge of the continually changing structure of the lower atmosphere.

ACKNOWLEDGMENT

Without the suggestions, advice and cooperation of Dr. C. F. Brooks of the Blue Hill Observatory of Harvard University, these observations would not have been possible, while without the additional data made available by Mr. G. W. Pickard we would have been greatly handicapped. Thanks are due to Professor H. W. Mimno at

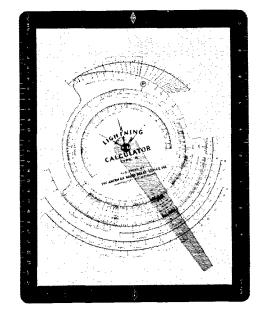
How many turns?
How big a condenser?
What size wire?
What diameter coil-form?
How many micromikes?
What frequency range?
What shape of coil?
How many microhenries?
What spacing between turns?
What wavelength?
How long a coil?
How many turns per inch?

with the greatest of ease!

Let the

Lightning Radio Calculator

solve your radio problems.



Jigo la las THE COSTRING SACCULATOR

Section of more against to be against the against t

Simple and complete instructions and examples of each kind of problem are on the back of the Calculator.

More accurate in practical use than calculation by the average formula, the Lightning Radio Calculator will save you errors and hours of time. Strongly made to last a lifetime. Printed in four colors — comes to you clean in a cellophane wrapping.

\$1.00 postpaid anywhere

American Radio Relay League, West Hartford, Connecticut



Binding Posts Tip Jacks Male Plugs Female Plugs **Low-Loss Sockets** A-C Switches Tap Switches **Terminal Strips Short Wave Switches**

Write for Latest Bulletin

HUGH 66 Hunting Park A 2066



QUARTZ CRYSTALS

A cut — 80 or 160 M. Band.....\$3.95 X cut — 40, 80 or 160 M. Band... 2.95 Supplied within 5 kcs.

Accurate dependable quartz crystals and associated apparatus for over 6 years. Request our complete price list and other data on crystals for commercial frequencies, ovens, thermostats, holders, etc.

AMERICAN PIEZO SUPPLY CO., Kansas City, Missouri Sunny Slope Station P. O. Box 6026

READ CODE LIKE AN! SEND CODE EXPERT.

Learn Quickly at Home, Get Real Speed

It's easy, fascinating, to become a good op with the New MASTER TELEPLEX Code Teacher to help you. Only instrument ever produced which records your sending in visible dots and dashes on copper tapes - then sends back to you. Also sends practice work, recorded by an expert, at any speed you want. Thousands agree this is the surest, quickest way to learn the code. Used by U. S. Army, Navy, A. T. & T., R. C. A., and others. We furnish Com-FREE plete Course, lend you Master Teleplex, BOOK give you personal instruction with a MONEY-BACK GUARANTEE. Low

cost. Send to-day for booklet Q. 30; no obligation; post card will do.

TELEPLEX COMPANY

76 Cortlandt Street NEW YORK, N.Y.



MASTER TELEPLEX — "The Choice of Those Who Know"

Cruft Laboratory, Harvard University, for his advice and his exploratory computations. Mr. Harner Selvidge at Harvard University has been particularly generous in very practical assistance and Dr. H. C. Willett and Dr. Karl O. Lange of M.I.T. have given invaluable aid in reviewing the air mass data. Appreciation is also expressed to Mr. Arthur Bent of WIXW, and to Mr. Philip Towle of Blue Hill Observatory who not only maintained some 500 separate communication schedules from that station but aided greatly in the analysis of the meteorological data. Needless to say, the amateurs of the Boston and New York areas have cooperated in characteristic fashion in the work—while the staff at A.R.R.L. Headquarters and Mr. L. W. Webb of W1HBD have done their part throughout the program.

Operating News

(Continued from page 56)


of "Xtal Control," a new bulletin being published by the Worcester (Mass.) Radio Association. New Hampshire welcomes a new S.C.M.—Robert Byron, W1AVJ. Rhode Island does the same—Clayton Gordon, W1HRC. The R. I. 56-mc. bootleggers had a visit from the R. I.—result, lots of studying for ham tickets. The Vermont QSO Party on March 31st brought gratifying reports to the S.C.M. W1GNF and W1EFC tied for high score.

Illinois might well be termed the "Hamfest State"; at least June promises to be a busy month: June 9th-Moline, High-Frequency Communications Assn.; June 16th-Rockford, Forest City Hamfest Committee; June 23rd-Bloomington, Central Illinois Radio Club; June 30th-Starved Rock Radio Club. The R.I.'s apparently were very busy during the past month—Illinois and Indiana report "visits." W9LLV, new P.A.M., is lining up Indiana 1.75-mc. O.P.S. Mrs. W8DYH presented the Michigan S.C.M. with a ninepound, two-ounce YL! W8WA is holding monthly meetings 'phone enthusiasts on Broadway, Detroit. WSIKZ, P.A.M., and W8FEE, O.P.S., are demonstrating the value of 56 mc, to dodge summer QRN and every-day QRM. W9PDE has been appointed Assistant S.C.M. for the Upper Peninsula of Michigan. A gala convention is scheduled for Marquette, Mich., on June 22nd-23rd. W8HMH is handling the Ohio position on Trunk Line "B." The Wausau (Wis.) Radio Operators' Club will hold its Field Day on June 8th and 9th at Rib Mountain; all neighboring hams

The Clinton (Iowa) gang held its yearly hamfest at the shack of W9JZM with about 150 hams attending. An FB hamfest at Wichita, Kans., is also reported. Dust storms upset the routine of numerous midwest hams. Nebraska is winding up an extremely active season, especially in traffic work. W7NH, Idaho, is the only YL S.C.M. in the A.R.R.L. field organization. W7BVE and W7AAT keep Trunk Line "A" running through Montana. The Oregon State Convention at Corvallis, April 13th-14th recorded State Convention at Corvains, April 13th-14th recorded the largest attendance ever for an Oregon get-together. Portland, Oregon, 'phones solve the QRM problem by confining local QSO's to 56 mc. W7DIW is editing an Oregon Section paper. W7AYO, Washington S.C.M., scored over 19,000 points in the April O.R.S. Party—the highest score on record for a west coast participant! W7IG won first prize in the Washington Saction's in months! Transport of the record of the section of the properties of the control of the section of the secti in the Washington Section's six months' progressive contest.

The western end of Trunk Line "E" is operating "net style" with W7AEA, W7AYO and W7ASA scheduling six nights per week. The Pike's Peak Amateur Radio Association is making regular week-end tests with its portable station, W90KY, in preparation for the Field Day. Lt.-Comdr. Linkins, N.C.R. Commander of the 12th Naval District, inspected the various N.C.R. units in Colorado; he was accompanied by W9GNK, Section Commander, W9JCQ.

W5BII, R. M. Cobb, is the new Northern Texas S.C.M.; heis already well known as Chief Route Manager. The Galveston (Texas) Club is building a four-stage transmitter; storm net activity is high in preparation for the storm season. All amateurs interested in the Southern Texas Phone Association should write Albert Rose, San Antonio Radio



HK-354 GAMMATRON

at South San Francisco.

40,000 square feet of floor shace.

> 150 Watt plate dissipation High Mutual conductance High output—one kilowatt per tube

Easy to excite Husky filament 10 amperes, 5 volts rigidly supported 3-point mounted Tantalum

plate 3-point mounted Tantalum grid

Nonex glass throughout Improved base—Fits 50 Watt standard socket

No internal insulators

Take no risk! You cannot afford to experiment when buying high-power transmitting tubes.

Find out before you buy

The HK-GAMMATRON is "pedigreed"...backed by 15 years of sound engineering ... made of finest materials, to precision standards, in the big, modern HEINTZ and KAUFMAN factory.

Every HK-354 GAMMATRON is perfect when it reaches your dealer. Even more important, this "super-quality" tube is a proven product...its superiority attested by great maritime and commercial users, as well as by hundreds of amateurs.

Ask any user his opinion of this rugged, dependable tube. Let him tell you how easy it is to excite, how efficient it is in operation. Its superiority and immediate success are the talk of better amateurs everywhere.

Write for Engineering Bulletin. Leading amateur supply houses stock the HK-354 GAMMATRON at \$24.50 net. See it today. Ask for it by name.



HEINTZ AND KAUFMAN DISTRIBUTORS FOR TYPE 354 GAMMATRONS

SAN FRANCISCO, CALIF. I. S. Cohen's Sons, 1025 Market Street Zack Radio Supply 1470 Market Street

LOS ANGELES, CALIF. Radio Television Supply Co., Inc. 1701 South Grand Avenue Pacific Radio Exchange 729 South Main Street Radio Supply Company 912 South Broadway

Audio Products Company 4185 West Second Street OAKLAND, CALIF. Electric Supply Co. 51 - 12th Street

E. C. Wenger 1020 Oak Street SAN JOSE, CALIF. Coast Radio Company 266 South First Street

PORTLAND, OREGON Stubbs Electric Co. Park & Couch Streets

SEATTLE, WASHINGTON Seattle Radio Supply Corp. 2319 Second Avenue

RENO. NEVADA J. D. Mariner Music House P. O. Box 862

NEW YORK CITY, N. Y. Wholesale Radio Service Co. 100 Sixth Avenue

> Gross Radio, Inc. 51 Vesey Street

NEWARK, NEW JERSEY Kaltman and Romander 62 Court Street

BOSTON, MASS. The Radio Shack 46 Brattle Street


CHICAGO, ILLINOIS Mid-West Radio Mart 520 South State Street ST. PAUL, MINN.

Lew Bonn Company 2484-2486 University Ave. Midway

YOUNGSTOWN, OHIO Ross Radio Company 46 East Federal Street

EIMAC

TRANSMITTING TUBES ARE UNSURPASSED



ON 10 METERS

This much neglected band is rapidly coming into its own for extreme DX. Either the EIMAC 50T or 150T can be depended on to give the necessary punch to hook that elusive continent.

Don't forget that the exclusive EIMAC construction ensures permanently superior performance at all frequencies and plate voltages.

150T-\$24.50

50T---\$13.50

AT YOUR DEALER
"COMPARE AND REFLECT"-

EITEL-MCCULLOUGH, INC.
SAN BRUNO, CALIF.

GULF RADIO SCHOOL

Radiotelegraphy

Radiotelephony
Radio Servicing

SECOND PORT 1007 Carondelet Street U. S. A. NEW ORLEANS, LA.

ASTATIC

CRYSTAL MICROPHONES AND PICKUPS

Guaranteed instruments, known for their quality, dependability and ruggedness. Extensively used in both Professional and Amateur fields. Send for your literature today!

ASTATIC MICROPHONE LABORATORY INC., YOUNGSTOWN, OHIO

HIPOWER CRYSTALS

You cannot buy a better crystal than HIPOWER at any price. Insist that your dealer get them for you

Y-cut in the 1700-3500 Kc. Bands	1.35
X-cut in the 1700-3500 Kc. Bands	2.35
A-cut in the 1700-3500 Kc. Bands	
AH-cut in the 7000-7300 Kc. band only	4.25
Type M plug-in bakelite molded holder	1.00

ORDER FROM YOUR DEALER OR DIRECT

HIPOWER CRYSTAL CO.

3607 N. Luna Ave., Chicago, Ill. Phone Ave. 5170

Altention Broadcast stations and commercial crystal users. There are over 60 stations using HIPOWER low temperature coefficient crystals. Write for prices and information. Club. W8KKG made "WAC," the second in West Virginia. H. S. Carter, W4OG, is new North Carolina S.C.M. Director Caveness, W4DW, Roanoke Division, claims to belong to N.R.A. (we do our part) since the recent addition to his family! W3EZL reports a Virginia Emergency Net in operation. Three real "old-timers," W1ES, W3BZ and W3CA, hold a three-way contact every Saturday night. The June meeting of the Virginia Floating Club will be held in Norfolk, W3BIG, P.A.M., is lining up a Virginia O.P.S. Net.

CANADA

MARITIME DIVISION

MARITIME—SCM, A. M. Crowell, VEIDQ—"VEI"
HAMFEST!!—HALIFAX, JUNE 1st to 3rd. Tickets
\$2.00. YL's XYL's \$1.00 extra. Write VEIFN, FB, or EK
for reservations NOW. Prizes, BANQUET, picnic, 56-mc.
tests, etc. THE MORE THE MERRIER. Nova Scotia:
EY schedules HJ for P.E.I. traffic and hits top place. ER
will soon be back home from N. Y. FL is pinch-hitting during ER's absence. GL wants more of the gang to report on
his O.B. FT is holding daily schedule at 6:15 p.m. with
WIBML. HH sends FB report via letter; he has schedule on
56 mc. with IA. EQ is on regularly evenings. BL will soon
be on with pair of '45's P.P. DB will be on soon. ET left for
Australia with Comm. ticket. EP is busy with studies. DQ
at last worked a genuine Asian. FN is on the hop as secretary
of H.A.R.C. inaddition to studies. DH dropped in on S.C.M.
for chat. AG has the D.B. mike going. AW is handling O.B.
twice weekly on 3.9-mc. 'phone. BC likes 'phone, but not
telephones. (Hi, Bill.) CP says new QRA will have less
QRM from locals. GR and AR have nightly schedules on
1.75-mc. 'phone.

Traffic: VE1EY 103 FL 87 GL 37 FT 3 HJ 33.

ONTARIO DIVISION

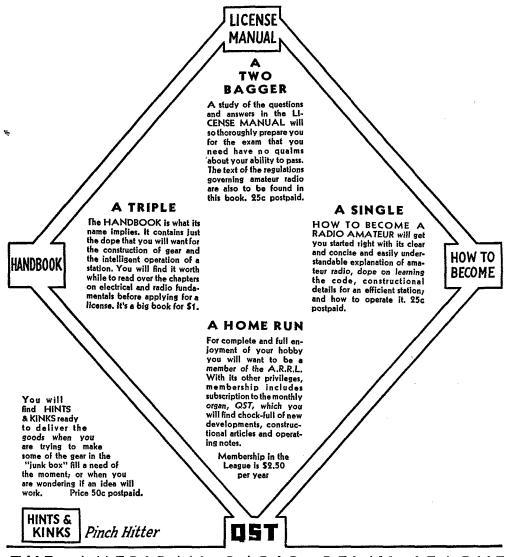
ONTARIO—SCM, S. B. Trainer, Jr., VE3GT—GG is having troubles with eastern schedule on Trunk Line "I." Glad to have JT back with us again, GT is very QRL with "XTAL." MX reports a lot of activity in Ottawa on 56 mc., and all are eager to arrange schedules or tests with other VE3's. VE9AL is putting in 861 Class B linear. VE3ACS is now using crystal rig. SZ is building for 3.8-mc. 'phone. OR worked his first VK and ZL after ten years on the air. EM hopes it won't take him that long. BZ had a good time operating WA's rig in DX contest. QK moved to Sandwich. DU is doing nice work. ACM is looking forward to some brass pounding following exams. VD worked at K4 at 11:40 a.m. on 7 mc. MB has been very busy with business. TN is rebuilding once more. SG is running nice schedules east. Drop a card to the S.C.M. if you are not receiving "XTAL"... the new ham publication. Any news, or dope, is also desired from the gang.

Traffic: VE\$GG 25 RK 50 LC 5 JT 9 GT 80 SZ 8 QK 590 DU 43 ABW 2 MB 20 TM 8 SG 48 WK 86, VE\$AL 24.

QUEBEC DIVISION

QUEBEC—SCM, Stan Comach, VE2EE—Traffic moves on apace, HK, our traffic king, is still off the air rebuilding and at the same time changing his QRA, but in his absence DR is doing a noble job and keeping the files clear along the main route. BU is also doing his share. I would like to see a few more worthwhile schedules in operation out of and into Montreal. CO is using an RK20 in his rig. Congratulations on the fine job you made of "Skywire." OM. HF is still having trouble with his single signal. Lot of moving amongst our ranks: IQ, EA, DG, CR, EW, HG and AY are all seeking new fields for QRM. EF, GA and FG purchased ACR 136 receivers. Our old S.C.M. is now on 'phone on 14 mc. CA was over fixing him up; on his first QSO Joe dropped the mike. HG is quite proud of another certificate which adorns his wall; he won the last VK contest. We have quite a few contest winners with us; DR and FG both won prizes in the VE contest. I am grateful to the response for out-oftown reports. IT is having lots of fun getting a Collins net work to function. AC, believe it or not, is using a 14-mc. crystal in his 28-mc. rig. 3CJ, late of Toronto, is now employed in our midst and hopes to be a VE2 in the near future. BB is still handling the odd message. Daddy had a visit from AP and GS. HH was also very pleased to have two visitors in the persons of 3XS and 1EV. The S.C.M. had JZ from Sherbrooke to see him. BE and BG have converted their National pre-selectors into the regenerative type, and do they work: ask the old-timers. HM is having a little trouble with the new transmitter. DX is going off the air temporarily due to

THE A.R.R.L. DIAMOND



THE AMERICAN RADIO RELAY LEAGUE

WEST HARTFORD, CONNECTICUT

28 Mc.

Ten Meter Amateur-Band-Spread coils, utilizing the design principles developed for the HRO, are now available for both the FB and AGS receivers. The serial number of the receiver should be given when ordering the AGS or AGSX coils. Purchases should be made through your regular National distributor.

NATIONAL COMPANY, INC. MALDEN, MASS.



RADIO ENGINEERING

RCA Institutes offers an intensive course of high standard embracing all phases of Radio. Practical training with modern equipment at New York and Chicago schools. Also specialized courses and Home Study Courses under "No obligation" plan.

Illustrated Catalog on request.

RCA INSTITUTES, INC. Dept. ST-35
75 Varick St., New York 1154 Merchandise Mart, Chicago Recognized Standard in Radio Instruction Since 1909



TRANSFORMERS

CLASS "B"

"A" PRIME AND REPLACEMENT

80 WATTS OF AUDIO

CASED **TINI-TRANS** FOR 59 or 19 Tubes, FB for 5 and 2½ Meters \$4,00 Per Pair

TRANSFORMERS AND CHOKES

Repaired or Constructed Your Specification

CLASS "B" TRANS, for 2A3-PP to 203-A Grids and 203-A Plates to 10,000 and 5000 Ohms \$13.00 Per Pair Unconditionally Guaranteed

Write Us Your Transformer Needs

MIGNON TRANSFORMER CO.

1562 MAIN STREET, BUFFALO, N.Y.

WORLD'S PIONEER RADIO MANUFACTURERS

breaking up house. EA has moved bag and baggage to Bishopton, By the time this appears our old friend CH will be over in England; we are sorry to lose you, Bert. Traffic: YE2DR 270 BB 8 BU 85 AB 10 DD 15 GO 4 HT

Traffic: VE2DR 270 BB 8 BU 85 AB 10 DD 15 GO 4 34 AC 4 EE 33 CO 6 EC 8 CA 6 IJ 4 IT 3 IQ 2.

VANALTA DIVISION

ALBERTA—SCM, J. Smalley, Jr., VE4GD—Route Manager BZ has Alberta well lined up with traffic routes in which the following stations take an active part: BZ, AF, OG, LX, GE, QK, HM, SZ. The only city not represented is Medicine Hat. BZ led the traffic men. LX is a farmer, but spends most of his time handling traffic. GE makes a specialty of winning contests. NH has some sure-fire schedules including one in the British Empire network. The last monthly ham dinner was attended by 45 licensed hams. The Alberta 'phone gang is rejoicing over the new bands. LE has been working ZL on 3.9-mc. 'phone. CY and HQ have been getting DX on 14-mc. 'phone but were bested by HW, who snagged a "G" and an "OK." If the station LK worked is what he thinks it was, he has worked W.A.C. Hi. The Alberta gang are asked to keep open the days of Friday and Saturday, July 12th and 13th, when the two Calgary ham clubs will hold a joint hamfest. Those desirous of attending should notify the S.C.M. JP had a visit from HM and is anxiously looking forward to meeting his second ham, Hi. A few more reports for QST will be appreciated. Traffic: VE4BZ 156 LX 102 GE 98 QK 70 NH 40 OG 34.

BRITISH COLUMBIA-SCM, R. K. Town, VE5AC-The Island 1.75-mc. net is carrying on despite difficulties, and has added CT and NS to its membership. FU and EW are experimenting with 56 mc. GU reports that '45's work swell on .369 mc. KU and BM are trying to get on 56 mc. JL has a nice new FBX receiver. EZ, the V.S.W.C. station, has put in frequency measuring equipment. HR is just alive. Hi. JL is now keeping schedule with EP. EZ is experimental station of V.S.W.C. EC worked Greenland for his 19th country. HP is busy on 1.75 mc. JA is reliable traffic man on 3.5 mc. GS has 25-watt final now. AL schedules VE4LX for eastern traffic. DZ worked a K6 his first DX. Hi. LQ is commercial operating on "Princess Charlotte." EP is lining up a bunch of schedules. BY is the most active 'phone station in the Section. HY is active on island net. FG worked LY1J and OE3FL for a couple of new countries. NG handled her first message. EO is the speed artist of 7 mc. AC is fighting QRM on T.L. "I." FM keeps up his end of the schedules. AM is using low power on high power tubes, but nobody believes him. Hi. VE5FH is artist de luxe of the 'A machewer.

Traffic: VE5HR 6 JL 16 EZ 2 EC 4 HP 36 JA 23 GS 9 AL 35 DZ 12 LQ 5 EP 13 BY 10 HY 1 FG 43 NG 1 EO 12 AC 85 FM 42 AM 1 FH 3.


PRAIRIE DIVISION

MANITOBA—SCM, A. J. R. Simpson, VE4BG—The main event of the last month was the ham exhibit put on by the St. James gang. It was very successful and considerable traffic was originated, most important being those forwarded to the Saskatchewan and British Columbia premiers through Trunk Line station at Winnipeg, VE4AG. Congratulations, St. James, for the FB show. KX worked an X and ON. GC, MV, MY, DY, and NI are busy on 14mc, 'phone these days, SF contacts DK regularly up North. DU has added a few more countries to his DX record. KU is still hooking DX on his '10's. UX will soon be on with his 276A. This was record month for winter for traffic, AG leading with score of 310. FB, Cliff, keep it up. MJ at Russel, reports DX worked and AP just married, Hi. The beginners class of the M.W.E.A. is drawing to a close and all are pretty well set for the R.I. and examination, The M.W.E.A. is holding a big stag for the gang and a large turnout is expected.

Traffic: VE4AG 310 GC 22 IP 6 KX 1.

SASKATCHEWAN—SCM, Wilfred Skaife, VE4EL—All set for the hamfest? QS has moved to Lloydminster. GA maintains schedule with KJ, OF and 9DUB. MH, our Acting R.M., does good work lining up local schedule lines. RZ reports he is tired of reading QST and seeing no mention of Sovereign, so sends in traffic report and news. RZ schedules TX and GE. MZ tries DX with '46's in final. UR works Victoria with '01A and 180v. Saskatoon is 100% behind hamfest. MA and MB have nice 'phone QSO with LI and LO at the Pas. RB, MA and MB are going to build portables for 56 and 28 mc. UG's crystal won't perk. UC gets 1 amp. in

nce upon time there were no guideposts in amateur radio. The sum total of all human knowledge of the subject was negligible. Then people began discovering things. Principles and practices were established. Knowledge of the progress of development became available in printed form. Eventually publication of QST was started. And at long last came The Radio Amateur's Handbook. It represents today a careful sifting of all the world's accumulated knowledge of amateur radio. It is the fundamentally important book to any radio amateur. Its two hundred pages contain all the guideposts to modern amateur radio. The price is one dollar, postpaid anywhere in the world. The American Radio Relay League, West Hartford, Connecticut, U. S. A.



COUPLING TRANSFORMERS R.K. R.K. SYLVANIA R.C.A.

20 18 800 830-B

Input Trans- former	Out of	Into	List Price	Output Trans- former	Into	List Price
AD 75 AD 77 AD 78	2-2A3	RK-18 800 830-B		AD-76 AD-76 AD-79	Class C, RF	\$15.50 15.50 30.50
AD 92	To co	7.50				

Good power supplies are required with Class B audio. Write for catalog Bulletin Q48–13.



RAYTHEON MANUFACTURING CO. ELECTRICAL EQUIPMENT DIVISION
190 Willow Street, Waltham, Massachusetts
Successor to Delta Manufacturing Co.

LEARN RADIO
fully, 190 licensed graduates placed in pat 3 years in broadcasting, shipping, police radio, aviation, etc. We teach all broadcasting states and best equipped school in New England. Equipped with Western Electric sound and broadcasting equipment and RCA marine transmitter. Course prepares for United States Government telegraph or telephone license.

MASS. RADIO SCHOOL, 18 Boylston Street, BOSTON

PRECISION CRYSTALS



'X' and 'AT' cut crystals one inch A' and Al' cut crystals one inch square carefully ground for fre-quency stability and maximum out-put. Be sure of your transmitter frequency—use PRECISION CRYSTALS. Guaranteed to be the highest quality obtainable.

'X' cut PRECISION Crystals carefully ground for maximum power supplied to your specified frequency accurate to 0.1% and calibrated to within 0.03% are priced as follows: 1750 and 3500 kc. bands—\$3.00 each. 7000 kc. band—\$3.50. Add \$1.00 to above prices if plugin, dustproof holder is desired. Jacks to plug holder into—\$1.15 pair.

The 'AT' cut crystal recently developed has a temperature The 'A1' cut crystal recently developed has a temperature coefficient of practically zero and will handle more power than ordinary crystals. 'AT' cut crystals ground to your specified frequency accurate to 0.1% and calibrated to within 0.3% are priced as follows: 1750 and 3500 kc. bands \$\sqrt{8}\$6.00 each. Crystal holder \$\sqrt{1}\$1.00. Jacks for holder \$\sqrt{1}\$1.5 pair.

Crystals and ovens for commercial use quoted on at your request. When ordering our product you are assured of the finest obtainable. Now in our sixth year of business.

PRECISION PIEZO SERVICE

427 Asia Street

Baton Rouge, La.

antenna. TW has M.O.P.A. UH builds new receiver. PE and UD are going c.c. PW builds new receiver. LI has gone to the Pas. EL tries Collins antenna matcher. FW keeps schedule with Calgary and Los Angeles. The Moose Jaw gang will have transmitter on 3.5, 7 and 28 mc. at Y.M.C.A. Fair to originate traffic and stimulate public interest in amateur radio. CM is replacing burnt-out junk.

Traffic: VE4CM 228 CC 58 RZ 48 PL 42 FW 38 GA 25 PM-EL 7 RE 2.

Hamdom (Continued from page 26)

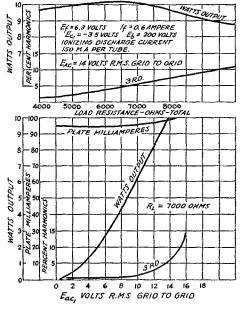
radio men, he joined the Burgess Battery Co. In 1929 he went with Radio and Television Institute. In October, 1932, while flying to Kansas City, he was overcome by carbon monoxide poisoning and invalided for eighteen months. Now he's back in harness again, for General Household Utilities. The tricks at W9UZ are still maintained, however; get that automatic transmitter singing at you some night and have the time of your life-or have your sending recorded on the automatic recorder.

A New Hot-Cathode Tube

(Continued from page 25)

the cathode wattage used, namely 4 watts. Considerably more efficiency may be obtained, of course, with the tubes used as either oscillators or high frequency amplifiers, where distortion is

FIG 10 RK-100 OUTPUT & DISTORTION CHARACTERISTICS



permissible and relatively high values of peak current may be drawn.

Editor's note: The adaptability of this type tube to both audio- and radio-frequency circuits is demonstrated in the 14-mc. 'phone transmitter described elsewhere in this issue.

1935 Supplies for 1935 Stations

.. THE LOG BOOK

Designed to comply with the detailed regulations of Federal Communications Commission regarding logkeeping, providing for the recording of every item of required information. To this end places are provided on the inside cover and at the page heads to log basic information which may stand for long periods of time, and the actual logging of transmissions is reduced to a very simple operation. Columns are provided for recording signal reports by the R-S-T method, both as to your observation of the station contacted and as to the other fellow's report of your signals. The QSA- and R- scales are given with suggestions for logging by that method if desired. The new page heading makes the log as useful for mobile or portable operation as it is for fixed. 38 ruled pages in book form.

40c each

3 for \$1.00

.. THE RADIOGRAM BLANKS

The radiogram blank has been revamped to allow for that much needed room for the body of the message and to facilitate copying of messages. 7½ x 8½ sheet padded 100 sheets to the pad. It will reflect credit on your station when you deliver a message on this form.

35c each

3 for \$1.00

... THE MESSAGE FILE

The F. C. C. requires amateurs to keep messages handled for a period of one year. The message file has been designed to facilitate compliance with that regulation. An expanding file of thirteen compartments (one for each month and one for extra papers), it provides for more messages per month than the average station will handle. On the face of the FILE, space is provided for a complete and accurate record of traffic handled. It will accommodate a year's traffic. For a practical and convenient solution of the regulation, you can't beat it.

40c each 3 for \$1.00

AMERICAN RADIO RELAY LEAGUE WEST HARTFORD, CONNECTICUT



170 BROADCASTING STATIONS Employ CREI Graduates and Students

FREE 44-Page CATALOG

Describes
Home-study
and Residence
Courses . . .
and easy
terms. Send
for your copy,
TODAY

Broadcasting executives want men who possess engineering training. CREI students offer that extra something; the ambition to excel, the will to learn, and the sound knowledge that a constantly revised course of study offers to men who are constantly meeting new problems. If you have a good job, STUDY TO KEEP IT, if you want a good job STUDY TO JUSTIFY ITI There must be a reason why so many Radio stations prefer CREI Men . . write for the catalogue and you'll know why.

CREI TRAINING WILL PREPARE YOU FOR A BIGGER FUTURE

CAPITOL ENGINEERING



RADIO INSTITUTE

14th and Park Road, N. W.


Dept. Q-6

Washington, D. C.

The Superiority of our dynamic microphone over other types is mainly in its sensitivity.

No high gain preamplification required.

No background noise.



RADIO RECEPTOR CO., INC. 110 7th Ave., N. Y. City

A Portable Receiver

(Continued from page 29)

the gain set at maximum, that it was very uncomfortable to wear the headphones. I have never heard such signals from a two-tube receiver.

The results obtained with this receiver have been more than gratifying and the labor involved in making it has been repaid many many times. Reception is quite equal to that on the eight-tube superhet in my home station. Naturally it does not tune as sharply as the superhet, and it is also slightly affected by body capacity, but it certainly does bring in the DX. For example, Algeria, Morocco, Czechoslovakia, Switzerland and Kenya Colony are a few among the many countries copied on this receiver on 14-mc. band, only using the fishpole antenna. All of them were at least R_4 or better. I have set up this receiver in many different locations in the last eight months and in every case have been able to pull in the most surprising amount of real DX.

Experimenters' Section

(Continued from page 48)

Fig. 5. This makes a dependable fuse, the current carrying capacity of which can be changed by varying the width of the tinfoil. The smaller the tinfoil, of course, the less current it will carry without blowing, and after a little experimenting the right size of strip to use can be determined quite accurately.

-E. W. Hill, Fitchburg, Mass.

Field-Strength Meter

A note from D. C. Ketcham, W4BBX, encloses data on an inexpensive field-strength meter used by him in making adjustments to his antenna system. It should appeal to those who are deterred from making similar measurements by the expense usually involved in building up such an instrument. He writes:

"To those of the fraternity to whom the purchase of a 0-1 milliammeter represents a major

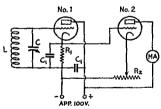



FIG. 6—INEXPENSIVE FIELD-STRENGTH METER The tuned circuit, LC, should resonate at the operating frequency. C1 and C2 are 0.002µfd. or higher-capacity by-passes. R1 is 50,000 ohms, R2 a 10,000-ohm variable. The milliammeter, MA, is a 0.5 full-scale instrument. The tubes may be 27's, 56's or similar triode types with indirectly-heated cathodes.

problem in finance, the meter used here will be of interest. It will be seen from the diagram (Fig. 6) that it is a d.c. amplifier. The drop across the cathode resistor of tube 1 is applied to the grid of tube 2 and results in a change in its plate current proportional to the signal applied to tube

Send for bulletin 3011

PEAK announces A NEW ULTRA-



4. Heavy Copper-Plated Chassis

HIGH FREQUENCY 5 TUBE SUPERHET RECEIVER "Q-5 Has These Big Features

Real Superheterodyne performance without the usual objectional super-regeneration characteristics, yet sufficient band width to receive modulated self-excited signals.

LIST \$36. Less 40 percent to Hams, net \$21.60 complete in metal cabinet, less tubes. Used with AC power supply or

batteries. Provision for Headphones
 A compact, good looking job
 Surprisingly low price for such high

5. "Quiet" Operation with AVC
6. Highest Quality Materials throughout
7. All metal crystalline finish Cabinet
8. Maximum 3 watts output

11 POINTS — IT'S A NATURAL!

Write today for illustrated literature and complete details

Complete your station with these PEAK PRODUCTS! PEAK P-11 — Preselector. "Predates and modernizes your present receiver giving you 'new' radio performance beyond your expectations." List price \$33. Amateur net \$19.80

.K M-2 — Monitor. "A necessity for proper radio telephone operation." List price \$33. Amateur net \$19.80 PEAK M-2All leading Jobbers and Dealers stock PEAK Products Ask for them or write us direct

performance

EASTERN RADIO SPECIALTY CO.

Manufacturers of PEAK Products

1845 Broadway Dept. Q-65 New York, N. Y.

WI THEY COST LESS THAN EVER BEFORE!


Johnson Type "D" TRANSMITTING CONDENSERS

Johnson Type "D" Transmitting Condensers . . compact, sturdy, low-loss, with 9 exclusive points of superiority . . . brought radio amateurs a "new deal" in transmitting condenser "dollar-value" last year.

Now, new production economies make possible still lower prices . . . more husky, fine-performing condenser value than you have ever performing condenser value than 700 seen before—and at no sacrifice of quality! Now you pay actually less for most Type "D" Condensers than for inferior products with lower electrical ratings.

See them, compare values, before you buy transmitting condensers. Ask your jobber for **Bulletin 200** or write us direct.

 Use Matched Condensers and Inductors in your transmitter for highest efficiency! Ask for Bulletin 350 describing the new Johnson "Hi-Q" Transmitting Inductors.




Type "D" Transmitting Condensers are now available with 1/4 inch airgap in Single and Dual-Section models. Other models have 0.080" and 0.175" airgaps.

Available from Authorized Johnson Distributors

E. F. JOHNSON COMPANY

Manufacturers of Radio Transmitting Equipment WASECA, MINNESOTA U. S. A.



OVERSIZE KNOB: This large knob, 23/8 inches in diameter, facilitates critical tuning when used to replace standard knobs on FB-7 or other receivers, and it has a comfortable grip which is not tiring in use. Standard equipment on the HRO. Catalog Symbol HRK.

List Price \$.85

Usual Discounts apply

NATIONAL COMPANY, INC. MALDEN, MASS.



It's easy to acquire the CODE

with Instructograph Automatic Code
Teacher. You learn at home at whatever time
suits you best; Book of Instructions explains each
step, just as an instructor would do, Machines for
sale or for rent at very attractive terms. Extra
tapes also sold separately, Write TODAY for full
details; there's no obligation.

INSTRUCTOGRAPH CO., Dept. Q6 912 Lakeside Place Chicago, III.

Representatives for Canada
RADIO COLLEGE OF CANADA, Ltd., 863 Bay St., Toronto

The Shure Model 71AS CRYSTAL HAND MICROPHONE

The Model 71AS Crystal Hand Microphone makes available the fine performance of Shure Crystal Microphones in the hand mounting so essential for many applications. The instrument is of the close-talking type with a convenient "push-to-talk" switch in the handle.

List Price.....\$26.50

Models without switch, as well as "non close-talking" Crystal Hand Microphones, are also available. Shure Crystal Microphones are licensed under patents of the Brush Development Company.

Ask your Jobber or see QST "Where To Buy It" Section



SHURE BROTHERS COMPANY Manufacturers Microphone Headquarters Delaphone Delap

1, but of greater magnitude. The outfit used here has a variable cathode resistor for biasing the second tube, with a 0-5 milliammeter in its plate circuit. This works well, but battery bias would give greater sensitivity.

"With old 27's or 56's kicking around most ham shacks this rig can be put together at very little cost, and with a sixty-cent milliammeter

will give perfect results."

W4BBX supplies filament and plate power for the tubes from a small transformer having an appropriate heater winding and a second output winding giving about 100 volts a.c. No rectifier is used.

Michigan State Convention

(Continued from page \$1)

\$1.25 worth (yes, that is, the registration fee) of good time with a big banquet at the end.

Director Roberts of the Central Division has promised to be present and as this is the first time that a director has attended one of our affairs let us show him that we appreciate his visit by attending the convention and meet him in person.

Further information may be obtained by writing to J. A. Dyer, General Chairman, 818 North Maple St., Ishepeming, Mich.

Silent Revs

It is with deep regret that we record the passing of these amateurs:

Clifford G. D. Bond, VE3JD, Toronto, Canada

Robert W. Finter, W2UR, Irvington, N. J. John T. Flynn, W5DXS, Houston, Texas Willard M. McCulla, W9AE, Waukegan, III.

Julian L. McGuire, W4CHR, Anniston, Ala.

H. D. Price, G6HP, London, England Russell E. Olson, W9ELW, Minneapolis, Minn.

W. R. Smith, W9AQL, Chicago, Ill. Robert A. Waschek. W4CAR, Lakeland,

Robert M. Wood, W2HMX, Ossining, N. Y.

Carroll L. Wright, W6FEC, San Bernardino, Calif.


A.R.R.L. QSL Bureau

FOR the convenience of its members, the League maintains a QSL-card forwarding system which operates through volunteer "District QSL Managers" in each of the nine U. S. and five Canadian districts. In order to secure such foreign cards as may be received for you, send your district manager a standard No. 8 stamped envelope. If you have reason to expect a considerable number of cards, put on an extra stamp so

PREMIER CRYSTALS Were Used on the Last STRATOSPHERE FLIGHT—

There's a Reason!





	UNMOU	JNTED	MOU	NTED
Kilocycles	≠0.1%	≠0.03%	±0.1%	±0.03%
1716-2000 3500-4000	<i>\$</i> 7.00	\$10.00	\$9.50	\$12.50

	UNMOU	INTED .	MOUN	VTED .
Kilocycles	≠0.1%	±0.03%	±0.1%	±0.03%
1716-2000 3500-4000	\$3.95	\$5.95	\$6.45	\$8.45
7000-7300	\$5.95	\$7.50	\$8.45	\$10.00

MOUNTED "AT" or "X" cut crystals covered by the above quotations are supplied in Type 182 Isolantite Holder. Type 180-A Holder is optional, but must be specified when ordering. Calibration accuracies are only guaranteed when the crystal is mounted in our own holder, or in a holder checked and approved by us. The percentage figures, which head price columns, represent a tolerance deviation from a requested frequency and not an accuracy of calibration. The actual frequency of the crystal, stamped on each holder, is guaranteed accurate to within the limits of our primary standard, which is maintained constant to slightly over one part in ten million, which, at the fundamental frequency of the 50 kilocycle standard bar, represents an accuracy of 0.005 cycles.

Send for Bulletin 103 describing our complete line of Isolantite low-loss holders




PREMIER CRYSTAL LABORATORIES, INC. 53 PARK ROW, NEW YORK, N.Y.

YOU CAN DEPEND ON

G-E PYRANOL CAPACITORS

THEY'RE inexpensive, too, and scientifically designed. Years of experience in manufacturing capacitors for leading broadcast and short-wave communication stations and the government are built into them. Big, cumbersome capacitors need no longer use valuable space in your transmitter. Nor do you have to worry about fire — Pyranol won't burn. You can use more voltage —



G-E Pyranol capacitors will stand continuous operation up to 10 percent above rated d-c. voltage. They make possible better signals and have longer life. Get them from your dealer. Radio Department, General Electric, Schenectady, N. Y.

360-101



SPEED Up Your

GET your COMMER-CIAL TICKET! Punch a mill high speed!

Copy as much as a sen-tence behind! Read 35 wpm. like a language! Candler has taught thou-

sands of big league operators,—and almost every one of the Champions,—the fine points you learn at home. Pay for the course as you take it. Stop anytime you



wish. Ted McElroy on March 11 at Chatham, Mass. officially copied 77 words per minute, Continental Code, without

error. He's a Candler graduate! Copy of ADIO OP-ERATORS" is yours for the

asking, Write TODAY

S. KEDZIE AVE. Dept. Q6 Chicago, Illinois, U. S. A.

IN PRODUCTION The New Improved Patterson PR-12



Out of months of painstaking research and engineering, the completely revised PR-12 has finally been evolved. It contains every feature an amateur could wish for - and more.

Pre-selection—Accurate Logging Band Spread—Crystal—Modulation and R meter Built-in Monitor—and dozens of other desirable features. Send for new descriptive

MARINE RADIO COMPANY

(Formerly L. I. MARINE & ELECTRIC CO.) Eastern Distributors

124-11 101st Avenue, Richmond Hill, N. Y. Telephone: CLeveland 3-2400 Cable Address: "Elecmarine" that it has a total of six-cents postage. Your own name and address go in the customary place on the face, and your station call should be printed prominently in the upper-left-hand corner. When you receive cards, you should immediately furnish your QSL manager with another such envelope to replace the used one. List of managers follows:

W1-Allen W. Jones, W1NW, 1626 Commonwealth Ave., Boston, Mass.

W2-H. W. Yahnel, W2SN, Lake Ave., Helmetta, N. J.

W3-R. E. Macomber, W3CZE, 418 10th St., N. W., Washington, D. C.

W4-B. W. Benning, W4CBY, 520 Whiteford Ave., Atlanta, Ga.

W5-E. H. Treadway, W5DKR, 2749 Myrtle St., New Orleans, La.

W6-C. E. Spitz, W6FZQ, Box 1804, Phoenix,

W7-L. Q. Kelly, W7BPC, 4919 So. Prospect

St., Tacoma, Wash. W8-F. W. Allen, W8GER, 324 Richmond Ave., Dayton, Ohio

W9-George Dammann, W9JO, 319 Sherman Ave., Evanston, Ill.

VE1-J. E. Roue, VE1FB, 84 Spring Garden

Rd., Halifax, N. S.
VE2-W. H. Oke, VE2AH, 5184 Mountain
Sights Ave., N. D. G., Montreal, P. Q.
VE3-Bert Knowles, VE3QB, Lanark, Ont.

VE4—Dr. J. J. Dobry, VE4DR, Killam, Alberta. VE5—E. H. Cooper, VE5EC, 2024 Carnarvon St., Victoria, B. C.


Book Review

"SOS to the Rescue," by Karl Baarslag. Published by Oxford University Press, New York City. 310 pages, 18 illustrations. Price \$2.50.

Men who work at a job can often write of that job better than the best of trained writers. Karl Baarslag, who gives us 'SOS to the Rescue," is able to write good prose, but that his every phrase and paragraph. That's what makes the book good. He knows whereof he speaks, and what he has not known he has made shift to find out. The result is that his book, although couched in formal and often prosaic English, smacks with the salty tang of true verisimilitude.

"SOS to the Rescue" is a recountal of the major sea disasters-the Titanic, the Vestris, the Morro Castle, and many others—in which radio (thank Heaven for the honesty that eschews the archaic "wireless") played an important part. to which has been added an introductory chapter telling of the origins of CQD and SOS, one on pioneer wirelessmen, another of girl marine operators, and a concluding section of citations of those operators who went down to the sea with their ships listed on the Memorial in Battery Park. The whole is enormously stirring and absorbing, not to mention informative, for many hitherto little-known facts are brought out and many points on which there is still argument are analyzed with gratifying impartiality. If you're a true radio man-commercial or amateur-once you start reading this book you may put it down, but you won't be likely to let it out of your possession until you've finished it.

-C. B. D.



1 TO 15 METERS

How do you measure wavelengths in the ultra-short-wave band? You can do it accurately if you have a General Radio Type 419-A Wavemeter. Its frequency range is 300 Mc to 20 Mc; each of the plug-in inductors is calibrated accurately in terms of the General Radio primary standard of frequency; resonance is indicated by means of a micro-ammeter in a

vacuum-tube rectifier circuit; power supply from a No. 6 dry cell. The walnut case provides space for dry-cell, inductors and the 4 individually drawn calibration curves:

Type 419-A Rectifier-Type Wavemeter: \$100

Write for further details, mentioning QST

GENERAL RADIO COMPANY

30 State Street

Cambridge A, Massachusetts

ese Valu

EXTRA SPECIAL!! PYRANOL CONDENSERS 2 MFD.—2000 VOLTS

 No restrictions as to use — No Bleeder is necessary they can be used in condenser or choke input — In fact we guarantee them in any part of the circuit.

• Amazing but nevertheless true—these Pyranols have been subjected to test voltages three and four times the specified rating. They DO NOT Break Down— Insist that the condenser that you buy be marked

• Insist on Pyranol and have no regrets. Ask an amateur who owns them.

\$9.00

V.T. 203A (Graphite Plate)

DEFOREST 210's90c

TRIPLETT METERS

0-5 to 500 mills \$3.75 0-15V a.c. \$3.75

IMMEDIATE DELIVERY

RCA 136 receiver....\$69.50

THE MAC-KEY

INTERNATIONAL PLATE TRANSFORMERS



Insis: Pyranol.

Outstand-

866's (Heavy Duty) \$1.60

BALDWINTYPE \$2.50

BLILEY mounted \$3.95 crystals EIMAC 50T \$13.50

EIMAC 150T \$24.50 5 METER SPECIALS

SICKLES 5M Kit\$1.20 Audio trans. with

winding \$1.20
Output to match \$.90
4 DPT switch \$.27
RCA Hand-mike \$1.20 SUPER SKYRIDER, \$59.95 PIONEER Gen-E-Motor 250V 50 mills......\$10.80

THORDARSON CASED TRANSFORMERS

600V each side c.t. 200 mills 2.5V-10A, 5V-3A \$2.75 7.5V-3A

2.5V-12A transformer. For 866's.....\$1.25

8H-300 mill choke \$2.00

20H 200 Mill choke....\$2.00

10 volt 6.5A Transformer (cased).....\$2.10

Fil. Trans. for 4-83s in bridge

OHMITE 200 WATT RESISTORS (adjustable) 500 to 100,000 Ohms

\$1.50

Mail orders filled. Please send M.O. Foreign customers. Payment must be made here. Cannot ship C.O.D. THE RADIO SHACK 46 BRATTLE STREET BOSTON, MASS.

TURNER Crystal Microphone \$13.50

KENCO, JR. Semi-automatic Key

\$3.95

The Radio Amateur's LICENSE MANUAL

No. 9 in the series entitled The Radio Amateur's Library

A NECESSITY for the beginner—equally indispensable for the already licensed amateur. Going after your first ham "ticket"? You need the manual for its instructions on where to apply, how to go about it in the right way—and, most important of all, for the nearly 200 typical license exam. questions and answers. Already got a license? The manual is still necessary—for its dope on renewal and modification procedure, the Class A exam. (with questions and answers), portable procedure, etc.

All the dope on every phase of amateur licensing procedure, and, of course, the complete text of the new regulations and pertinent extracts from the basic radio law.

ORDER YOUR COPY TODAY

25c postpaid (no stamps, please)

HINTS AND KINKS

FOR THE

RADIO AMATEUR

No. 10 in the A.R.R.L. series entitled The Radio Amateur's Library

AMATEURS are noted for their ingenuity in overcoming by clever means the minor and major obstacles they meet in their pursuit of their chosen hobby. An amateur must be resourceful and a good tinkerer. He must be able to make a small amount of money do a great deal for him. He must frequently be able to utilize the contents of the junk box rather than buy new equipment. This book is a compilation of hundreds of good ideas which amateurs have found helpful. It will return its cost many times in money savings — and it will save hours of time. Why try to figure these things out for yourself? You might just as well profit by the experience of others. Order your copy today.

80 PAGES IN ATTRACTIVE PAPER COVERS

Price 50 cents

(No stamps, please), postpaid anywhere

American Radio Relay League, Inc.
West Hartford, Conn.

The New 838

(Continued from page 74)

D.c. grid current (approx.) **

(at crest of a.f. cycle) Driving power (approx.)**	65	60	milliamperes
(at crest of a.f. cycle) Power Output (approx.)**	12	10	watts
(at crest of a.f. cycle)	40	42.5	watta
As Plate-Modulated R. R. Class C Telephony:	F. Po	wer 1	Amplifier—
Carrier Conditions per tube; for factor up to 1.0 (100%).		with :	a modulation
D.c. plate voltage		1000	max. volts
D.c. plate current		175	max. milli-
			amperes
D.c. grid current		70	max. milli-
			amperes
R.f. grid current			max. amperes
Plate input		175	max. watts
Plate dissipation		67	max. watts
Typical operation:			
Filament voltage (a.c.)	10		volts
D.c. plate voltage	750		volts
	-100	135	volts
Peak r.f. input grid volt. (ap-			
prox.)	220		volts
D.c. plate current	150		milliamperes
D.c. grid current (approx.) **.	60		milliamperes
Driving power (approx.) **	14		watts
Power output (approx.)	65	100	watts


R. F. Power Amplifier and Oscillator—Class C Telegraphy:

Key-down Conditions per tub	e:			
D.c. plate voltage			1250	max. volts
D.c. plate current	.		175	max. milli-
				amperes
D.c. grid current			70	max. milli-
_	,			amperes
R.f. grid current			7.5	max, amperes
Plate input				max. watts
Plate dissipation				max. watts
Typical operation:				
Filament voltage (a.c.)	10	10	10	volts
	750	1000	1250	volts
D.c. grid voltage (ap-				
	-80	-85	90	volts
Peak r.f. grid input		•		,
	190	195	200	volts
	150	150		milliamperes
D.c. grid current (ap-				
prox.)**	30	30	30	milliamperes
Driving power (ap-		•		man per ce
prox.)**	б	6	в	watts
Power output (approx.)	65	100	-	watts
** Subject to wide varieties				

** Subject to wide variations depending on the impedance of the load circuit. High-impedance load circuits require more grid current and driving power to obtain the desired output. Low-impedance circuits need less grid current and driving power, but plate-circuit efficiency is sacrificed. The driving stage should have a tank circuit of good regulation and should be capable of delivering considerably more than the required driving power.

The 838 may be used at full ratings at frequencies as high as 30 mc. (10 meters). It is also feasible to operate the tube in carefully-tuned and well-designed circuits at still higher frequencies provided the plate voltage is reduced in accordance with the following table. At these frequencies, special attention should be given to adequate ventilation and the maintenance of normal ambient temperatures.

Frequency	30	60	90 megacycles
Plate voltage (max.)			
Class-B Telephony	1250	800	600 volts
Class-C Telegraphy	1250	800	600 volts
Class-C Telephony	1000	650	450 volts



RME-9D STANDARD — 550 KC TO 23,000 KC RME-9D SPECIAL — 1450 KC TO 32,000 KC

To the amateur operator and to those who would prefer to have a receiver incorporating all of the fine features for which our standard model has become so well-known on the air, we now offer a special model RME-9D to include the 10 meter amateur band. Summer-time is a good time to get started on the 28 to 30 MC band. Here is a single signal super with all of the fine selective RME-9D features which will give you outstanding performance. A complete descriptive circular will be sent on request.

RADIO MFG. ENGINEERS, INC.

313 BRADLEY AVENUE

PEORIA, ILLINOIS



GET THE RIGHT START IN AMATEUR RADIO—OBTAIN A COPY OF

The 1935 Edition of

HOW TO BECOME A RADIO AMATEUR

(No. 8 in the A.A.R.L. series entitled The Radio Amateur's Library)

Completely done over in 1935 style, telling all about amateur radio and describing the latest equipment.

- push-pull crystal transmitter
- bandspread receiver
- -- simplest of monitors

giving modern operating instructions


The fourth edition of "How to Become a Radio Amateur" marks another milestone in amateur development.

Universally recognized as the standard elementary guide for the prospective amateur, the 1935 edition of HOW TO BECOME A RADIO AMATEUR describes, in clear, understandable language, apparatus incorporating features hitherto confined to more advanced stations, Although completely modernized, the station can still be built at a minimum of expense, and the designs have been made flexible so that parts out of the junk box readily can be substituted. While easy to build, the performance of the equipment is such that any amateur can own and operate it with satisfaction and pleasure. Complete operating instructions and references to sources of detailed information on licensing procedure are given, as well as a highly absorbing narrative account of just what amateur radio is and does.

25c (no stamps, please) postpaid anywhere

THE AMERICAN RADIO RELAY LEAGUE, WEST HARTFORD, CONN.

The TURNER (Type G) Crystal Mike



The microphone that has swept into instant popularity with the better amateur stations. This popular microphone is now available for push-pull input, being furnished when so ordered with a two conductor shielded cable at no extra cost. This arrangement eliminates inductive interference and greatly decreases line loss on long leads. Free circuit diagram on request. The Turner Type G Crystal Microphone lists at \$22.50.

Usual amateur discount from your jobber. Licensed under patents of the Brush Development Company.

THE TURNER COMPANY CEDAR RAPIDS, IOWA

New BIRNBACH 5-METER ANTENNA

DEAL for portable 5-meter transceivers and beam arrays. Three aluminum tube sections, adjustable to desired frequency from 3-ft. (closed) to 9-ft. (open), and tightly locked by brass bushings. Highly efficient (41/2" high) standoff insulator base.

Two types: (1) Complete with standoff, \$3.00 list. (2) Extensible antenna only, with 1/4-20 threaded end for attaching to insulator, directly to transceiver or other portables, \$2.50 list.

Write Dept. Q-6 for Details

BIRNBACH RADIO CO., Inc. 145 HUDSON STREET NEW YORK CITY



SOS TO THE RESCUE

By Karl Baarslag

This book by a wireless operator tells, largely in their own words, the radio operators' stories of marine dis-asters and rescues, some never before fully revealed, from the days of Jack Binns and the first CQD down to Rogers and Alagna of the Morro Casile. Illustrated.

OXFORD UNIVERSITY PRESS 114 Fifth Avenue, New York

New England Division Convention

THREE of the thirteen annual A.S. Division A.R.R.L. conventions have been THREE of the thirteen annual New England held in the city of Worcester, Mass. Most recent and most notable of the three, the one held on April 26th and 27th was a typical New England gathering—conservatively, intelligently, interestingly and suavely presented.

Following inspection trips to WTAG, WORC. and other points, there was a general assembly in the main ballroom at which addresses of welcome were tendered by Donald S. Bennett, W1BPH. chairman of the general convention committee, and Harold A. Johnson, W1DA, president of the Central Massachusetts Radio Association. At the general communications meeting, presided over by Percy C. Noble, S.C.M. for Western Mass., Communications Manager F. E. Handy reported to and received opinions from the gang on numerous C.D. matters. The I.A.R.U. meeting, conducted by Clinton B. DeSoto, was highlighted by a DX open forum. P. C. McGaughey, of RCA-Victor, concluded the Friday afternoon session with a graphic illustrated discussion of "Receiving Antennae Systems."

Shortly after 7:00 p.m. busses transported a large number to Worcester Tech, where Prof. T. H. Morgan and the W.P.I. Radio Club offered demonstrations of modern applications of electricity. From there, all adjourned to the Chamber of Commerce building, next door to the Bancroft, where an interesting and competent routine of chorus, tap, specialty and acrobatic dancing, as well as Hawaiian music and sleight-of-hand, offered a new and pleasing convention note. At midnight, the traditional R.O.W.H. initiation, ably coached and presented by A. E. Boyden, wound up a full first day.

The Saturday morning sessions got under way a bit confusedly, but by 1:00 o'clock there had been held Army, Navy and 'phone meetings, an open forum under the chairmanship of Fieldman A. A. Hebert, and T. R. McElroy's demonstration of high speed telegraphy. At 1 p.m., then, L. S. Fox, of the National Carbon Co., discussed "Super Regeneration" in terms to enable everyone to understand it. John L. Reinartz divided his time between cathode-ray oscilloscopes and antennas. James J. Lamb presented a discussion of "Receiver Circuits for Reducing Electrical Interference." A large group occupied the auditorium for the Saturday afternoon sessions. The technical gathering was concluded by Roy C. Corderman, W3ZD, who, under "Something New in Crystals," told how to accomplish wide frequency changes by special air-gap variation treatment. Meanwhile, the New England Division Radiophone Association meeting was going on in the Chamber of Commerce Building.

Speakers at the banquet were the Hon. John C. Mahoney, mayor of Worcester; Dr. H. Eugene Watkins, Worcester's "T.O.M."; Walter Butterworth, beloved Boston R.I.; A. A. Hebert;

(Continued on page 96)

Where to buy i

A directory of suppliers who carry in stock the products of these dependable manufacturers.

415 S. Dearborn Street

per SKYRIDER hallicrafters

BUTLER, MISSOURI

211-215 N. Main Street Henry Radio Shop

CHICAGO, ILLINOIS Chicago Radio Apparatus Company

CHICAGO, ILLINOIS 520 S. State Street

Midwest Radio Mart CHICAGO, ILLINOIS 226 W. Madison Street

Newark Electric Company FARGO, N. D. 123 Broadway

Dakota Electric Supply Company KANSAS CITY, MO. 1012 McGee Street Burstein-Applebee Company

MOLINE, ILL. 1631-5th Avenue Lofgren's

ST. LOUIS, MO. 927 Pine Street Gordon Radio Company

2484 University Ave. ST. PAUL, MO. Lew Bonn Company



BUTLER, MISSOURI 211-215 N. Main Street Henry Radio Shop

CHICAGO, ILLINOIS 226 W. Madison Street Newark Electric Company

CHICAGO, ILL. 520 S. State Street Midwest Radio Mart

Northern Ohio Laboratories

2073 West 85 Street

Listings on this page do not necessarily imply endorsement by QST of the dealers or of other equipment sold by them.

DETROIT, MICHIGAN 129 Selden Avenue Radio Distributing Company

GRAND RAPIDS, MICH. 235 Market Street, S. W. Radio Distributing Company

LA CROSSE, WIS. 131 South 6th St. SOS Radio Supply Co.

CLEVELAND, OHIO

LANSING, MICHIGAN

1444 Sheridan Street Wm. Gram Distributing Company

MOLINE, ILL.

1420 5th Ave. Bengston's Radio Store

WINNIPEG, CAN.

Electrical Supplies, Ltd.

310 Ross Ave.

NATIONA





520 S. State Street

NATIONAL COMPANY, INC., MALDEN, MASS.

BUTLER, MISSOURI Henry Radio Shop

211-215 N. Main Street

CHICAGO, ILLINOIS Midwest Radio Mart

CHICAGO, ILLINOIS 833 W. Jackson Blvd. Allied Radio Corporation

CHICAGO, ILLINOIS 415 S. Dearborn Street

Chicago Radio Apparatus Company 633 Walnut Street CINCINNATI, OHIO

Steinberg's, Inc. CLEVELAND, OHIO 2073 West 85 Street

Northern Ohio Laboratories COLUMBUS, OHIO 178 N. 3rd Street Hughes-Peters Electric Corp.

DAYTON, OHIO 140 E. 3rd Street Burns Radio Company

DES MOINES, IOWA 1212 Grand Avenue Iowa Radio Corporation

DETROIT, MICHIGAN 171 E. Jefferson Ave. Radio Specialties Company

GRAND RAPIDS, MICH. 235 Market Street, S. W. Radio Distributing Company

INDIANAPOLIS, IND. 316 N. Illinois Street State Distributing Company

KANSAS CITY, MO. 1012 McGee Street Burstein-Applebee Company

KANSAS CITY, MO. 1515 Grand Avenue Radio Laboratories

LOUISVILLE, KY. 911 W. Broadway P. I. Burks & Company

MILWAUKEE, WIS. 332 W. State Street

Radio Parts Company 93

Where to buy it

LOUISVILLE, KY.

PEORIA, ILL.

TOLEDO, OHIO

BUTLER, MO.

CHICAGO, ILL.

CHICAGO, ILL.

CHICAGO, ILLINOIS

CHICAGO, ILLINOIS

CINCINNATI, OHIO

CINCINNATI, OHIO

CLEVELAND, OHIO

CLEVELAND, OHIO

COLUMBUS, OHIO

DAYTON, OHIO

DES MOINES, IOWA

DETROIT, MICHIGAN

DETROIT, MICHIGAN

A directory of suppliers who carry in stock the products of these dependable manufacturers.

OMAHA, NEB.

2855 Farnham Street

Radio Accessories Company

Warren Electric Company

Walter Ashe Radio Company

PEORIA, ILLINOIS Klaus Radio & Electric Company

707 Main Street

SIOUX CITY, IOWA

647 Water Street

ST. LOUIS, MO.

1100 Pine Street

ST. PAUL, MINN.

2484 University Avenue

Lew Bonn Company

WINNIPEG, CAN.

Electrical Supplies, Ltd.

310 Ross Ave.



BUTLER, MO.

Henry Radio Shop

211 N. Main St.

CHICAGO, ILL.

226 W. Madison Street

Newark Electric Company

CHICAGO, ILL.

833 W. Jackson Blvd.

Allied Radio Corporation

520 S. State Street

CHICAGO, ILL.

Midwest Radio Mart

CINCINNATI, OHIO

633 Walnut Street Steinberg's, Inc.

CLEVELAND, OHIO Northern Ohio Laboratories

2073 West 85 Street

CLEVELAND, OHIO

1301 Superior Avenue

Cleveland Distributing Co.

129 Selden Avenue

DETROIT, MICHIGAN

Radio Distributing Company

DETROIT, MICH.

171 E. Jefferson Ave. Radio Specialties Co.

GRAND RAPIDS, MICH.

235 Market Street, S. W. Radio Distributing Co.

Moser & Suor, Inc.

KANSAS CITY, MO.

McGee at 23rd Street

KANSAS CITY, MO. Burstein-Applebee Company

1012 McGee Street

LA CROSSE, WIS.

SOS Radio Supply Co.

131 South 6th St.

DETROIT, MICH.

171 E. Jefferson Ave.

Radio Distributing Company

FARGO, N. D.

715 S. Seventh Street

707 Main Street

211 N. Main St.

520 S. State Street

226 W. Madison Street

833 W. Jackson Blvd.

415 S. Dearborn Street

633 Walnut St.

111 Fast 5th Street

2073 West 85 Street

610 Huron Road

178 N. 3rd Street

140 F. 3rd Street

1212 Grand Avenue

129 Selden Avenue

1326 E. Congress Street

1013 Jefferson Ave.

Universal Radio Supply Company

Klaus Radio & Electric Company

Baumgardner Distributing Co.

RCA Radiotron Division of RCA Manufacturing Co., Inc.

Henry Radio Shop

Midwest Radio Mart

Newark Electric Company

Allied Radio Corporation

Chicago Radio Apparatus Company

Steinberg's, Inc.

Krauss Radio Stores, Inc.

Northern Ohio Laboratories

Goldhamer, Inc.

Hughes-Peters Electric Corp.

Burns Radio Company

Iowa Radio Corporation

Aitken Radio Corp.

Dakota Electric Supply Company

123 Broadway

Listings on this page do not necessarily imply endorsement by QST of the dealers or of other equipment sold by them.

Where to buy i

A directory of suppliers who carry in stock the products of these dependable manufacturers.

FORT WAYNE, IND. 130 West Columbia Street Protective Electrical Supply Co.

GRAND RAPIDS, MICH. 235 Market Street, S. W. Radio Distributing Company

MADISON, WISC. 201 E. Washington Ave. Taylor Electric Co.

MILWAUKEE, WISC. 720 N. Jackson St.

Taylor Electric Co. 707 Main Street PEORIA, ILL.

Klaus Radio & Electric Company ST. PAUL, MINN. 2484 University Ave.

Lew Bonn Company

TOLEDO, OHIO 1014 Madison Avenue Aitken Radio Corp.

YOUNGSTOWN, OHIO 46 E. Federal Street Ross Radio Company



CHICAGO, ILL.

CETROIT, MICH.

Midwest Radio Mart CHICAGO, ILL. 226 W. Madison Street Newark Electric Company

520 S. State Street

5027 Hamilton Ave.

CHICAGO, ILL. 833 W. Jackson Blvd. Allied Radio Corp.

CLEVELAND, OHIO 610 Huron Road Goldhamer, Inc.

DES MOINES, IOWA 1212 Grand Ave. Iowa Radio Corporation

Rissi Bros.

DETROIT, MICH. 171 E. Jefferson Ave. Radio Specialties Co.

LOUISVILLE, KENTUCKY 911 W. Broadway P. I. Burks & Company

LOUISVILLE, KENTUCKY 715 S. Seventh Street Universal Radio Supply Company

2168 Ann Arbor St. ST. PAUL, MINN. R. R. Bauman Co.

TOLEDO, OHIO 1014 Madison Ave. Aitken Radio Corp.

BUTLER, MISSOURI

211-215 N. Main Street Henry Radio Shop

CHICAGO, ILL. 226 W. Madison Street Newark Electric Company

CHICAGO, ILL. 520 S. State Street Midwest Radio Mart

CINCINNATI, OHIO 633 Walnut Street Steinberg's, Inc.

CLEVELAND, OHIO 610 Huron Road Goldhamer, inc.

DETROIT, MICH. 1326 E. Congress Street Aitken Radio Corp.

DETROIT, MICH. 5027 Hamilton Ave. Rissi Bros.

FARGO, N. D. 123 Broadway

Dakota Electric Supply Co.

TOLEDO, OHIO 1014 Madison Ave. Aitken Radio Corp.

ited TRANSMITTING TUBES

CHICAGO, ILL. 415 S. Dearborn St. Chicago Radio Apparatus Co.

CHICAGO, ILL. 226 W. Madison St. Newark Electric Co.

CHICAGO, ILL. 520 S. State St. Midwest Radio Mart

DETROIT, MICH. 171 E. Jefferson Ave.

Radio Specialties Co.

The Kreamer-Weber Co.

313 Factory St.

711 W. Dayton St.

FARGO, N. D. 121-123 Broadway Dakota Electric Supply Co.

Wilke and Sessions

95 Listings on this page do not necessarily imply endorsement by QST of the dealers or of other equipment sold by them.

DOVER, OHIO

FLINT, MICH.



By use of mica the loss of power flowing through the capacitor is 1/20 that of ordinary or flint glass dielectric capacitors.

Available at Nation's Leading Distributors

Get your copy of the #128 catalog illustrating in detail these mica condensers.



CORNELL-DUBILIER

CORPORATION

4373 BRONX BOULEVARD NEW YORK

WHEN BETTER AERIALS ARE MADE LYNCH WILL MAKE THEM... AND OTHERS WILL TRY TO COPY THEM

Write for Free Bulletin on LYNCH PATENTED and GUARANTEED Noise-Reducing Antennas for Home. Auto Use.

ARTHUR H. LYNCH, INC., 227 Fulton St., N.Y. PIONEER OF NOISE-REDUCING AERIALS

GENTRY CRYSTALS

X-CUT 1715 — 2000 & 3500 — 4000 Kc± 5 Kc. . \$2.00; Exact Kc. . \$3.00 7000 — 7300 Kc±25 Kc. \$3.75

A-CUT 1715-2000 & 3500 - 4000 Kc+5 Kc. \$5.00; Exact Kc. \$7.50 Bulletin on Request

GENTRY LABORATORIES
100 W. Maple Ave. Independence, Mo.

OUTDOOR QSO's

WITH THE NEW COMPACT

MOBILE and PORTABLE

Duplex Transmitter-Receiver Units

Containing Medium Power Transmitters —
Tuned R. F. Receivers

WRITE FOR BULLETIN C

RADIO TRANSCEIVER LABORATORIES 86-27-115th Street Richmond Hill, N. Y.

New England Division Convention

(Continued from page 92)

F. E. Handy; Roy C. Corderman, W3ZD; Donald S. Bennett; Harold A. Johnson; Capt. George Morris; Ensign Clarence J. Green; Lt. Col. D. S. Boyden, president of the N.E.D. Radiophone Assn., and, first as well as last, Director George W. Bailey, toastmaster.

Boston has it for 1936, and all that can't be done in putting over a great ham convention. they promise to do! BCNU there.

-C. B. D.

Circulation Statement

IN COMPLIANCE with the regulations of the Code Authority for the Periodical Publishing & Printing Industry (A-3), we print the following:

PUBLISHER'S STATEMENT OF CIRCULATION

This is to certify that the average circulation per issue of QST for the six months' period July 1st to and including December 31st, 1934, was as follows:

 Copies sold
 39,798

 Copies distributed free
 344

> American Radio Relay League, 38 LaSalle Road, West Hartford, Conn., U. S. A. By K. B. Warner, Secretary

Subscribed to and sworn before me on this 19th day of March 1935.

Alice V. Scanlan Notary Public

A New Type Crystal Microphone

THE new Shure crystal microphone differs from the conventional diaphragm-actuated types in the method used for coupling the dural diaphragm to the "bimorph" piezo-electric crystal unit. Instead of the ordinary direct coupling, a "matched impedance" mechanical linkage based on the cantilever principle is employed, increasing the efficiency of the energy transfer from the diaphragm to the crystal. The manufacturer claims increased sensitivity and better overall frequency response. The sensitivity is such that many amplifiers have sufficient inherent gain to permit use of the microphone without pre-amplification. With a low-gain single-stage preamplifier the output level is -30db. A typical frequency response curve shows a characteristic flat within 6 to 8 db. from 30 to 10,000 cycles, with a gradual rise at the high frequency end. An amplifier with a somewhat "distorted" frequency characteristic is therefore required for flat overall response—the sort of amplifier most amateur 'phones have. When used under average circumstances, sibilants and other high note characteristics will be present in high degree. This characteristic of crystal micro-



• NOTE

The illustration shows each binder with a yearly mark. This marking is not stamped on the binder. Simply cut the year label from a calendar, or paste on a piece of paper, marking it in your own handwriting.

TO

- > enhance the appearance of your station
- ▶ facilitate your reference work
- preserve the records of the advancement of the radio art

YOU NEED

ost inders

One for this year's issues and one for each of the accumulated year's issues that you have. It will accommodate twelve issues of QST and a yearly index. The QST Binder is covered in deep maroon cloth. It is cleverly designed to take each issue as received and hold it firmly without mutilation. It permits the removal of any desired issue without disturbing the rest of the file.

(Not available outside of the United States and Possessions, and Canada)

A GOOD INVESTMENT AT \$1.50 POSTPAID

AMERICAN RADIO RELAY LEAGUE, WEST HARTFORD, CONN.

"The Crystal Specialists Since 1925"

PIEZO-ELECTRIC CRYSTALS
Guaranteed Accurate to BETTER than .01%
SCIENTIFIC RADIO SERVICE
UNIVERSITY PARK, HYATTSVILLE, MD.

Quicker LITTELFUSES

- INSTRUMENT LITTELFUSES, for meters, ½00 amp. up.
 HI-VOLT. LITTELFUSES for transmitters, etc., 1,000, 5,000 & 10,000 volt ranges, ⅓6 amp. up.
- NEON VOLTAGE FUSES & Indicators (TATTELITES) 100, 250, 500, 1,000 & 2,000 volt ratings.
- AIRCRAFT FUSES, AUTO FUSES, FUSE MOUNTINGS, etc. Get new Cat. No. 6.

Littelfuse Labs., 4509 Ravenswood Ave., Chicago, Ill.



Radio
Engineering
Complete in
TelegraphyTelephony



Studio Jechnique and Jransmitter Operating Experience Guaranteed

KPAC

500-Watt 1260 Kilocycles

IN 3 to 7 months we train you to secure Commercial Telegraph Second-class, and Radiotelephone First-class government licenses. Course consists of Wireless Code, Radiophone, Microphone-Studio Technique, Service, Police, and Aeronautical Radio. We are authorized to teach RCA texts. At completion of course you receive practical studio technique experience in our commercial broadcast studios located in administration building, and experience as an operator on K-P-A-C (500-Watt Commercial transmitter located on the campus and owned and operated by the college), and WPA, 4000-Watt Commercial Wireless Station. If interested, write for Bulletin R.

PORT ARTHUR COLLEGE

Port Arthur (world-known port) Texas

To **OUR READERS** who are not

A.R.R.L. Members

YOU should become a member of the League! That you are interested in amateur radio is shown by your reading of QST. From it you have gained a knowledge of the nature of the League and what it does, and you have read its purposes as set forth on the page opposite the editorial page of this issue. We should like to have you become a full-fledged member and add your strength to ours in the things we are undertaking for Amateur Radio. You will have QST delivered at your door each month. A convenient application form is printed below — clip it out and mail it today.

A bona fide interest in amateur radio is the only essential qualification for membership

AMERICAN RADIO RELAY LEAGUE West Hartford, Conn., U.S.A.

Do you know a friend who is also interested in Amateur Radio, whose name you might give us so we may send him a sample copy of QST?

Thanks

phones, by the way, compensating for the deficiencies of the speech system, is one of the principal reasons for their popularity among amateurs.

The cantilever-diaphragm-type crystal microphone, model 70H, is manufactured by Shure Bros. Co., 215 West Huron St., Chicago, Ill.

Standard Frequency Transmission

		-	•		
Date	Schedule	Station	Date	Schedule	Station
June 5	C	W9XAN	July 3	C	W9XAN
June 7	В	W9XAN	July 5	\mathbf{B}	W9XAN
	A	W6XK	1	A '	W6XK
June 12	BB	W9XAN	July 10	BB	W9XAN
June 14	BB	W6XK	July 12	$\mathbf{B}\mathbf{B}$	W6XK
	A	W9XAN		A	W9XAN
June 15	$\mathbf{B}\mathbf{X}$	W6XK	July 13	$\mathbf{B}\mathbf{X}$	W6XK
June 16	C	W6XK	July 14	С	W6XK
June 21	A	W6XK	July 19	A	W6XK
June 28	В	W9XAN	July 26	В	W9XAN
	В	W6XK		В	W6XK
		1	July 31	C	W9XAN

STANDARD FREQUENCY SCHEDULES

Time (p.m.)	Sched. and Freq. (kc.)		Time	Sched. and Freg. (kc.)	
	A. T	B	(p.m.)	BB	Ċ
8:00	3500	7000	4:00	7000	14,000
8:08	3600	7100	4:08	7100	14,100
8:16	3700	7200	4:16	7200	14.200
8:24	3800	7300	4:24	7300	14,300
8:32	3900		4:32		14.400
8:40	4000				,

	Sched. &
Time	Freq. (kc.)
(a.m.)	BX
6:00	7000
6:08	7100
6:16	7200
6:24	7300

The time specified in the schedules is local standard time at the transmitting station. W9XAN uses Central Standard Time, and W6XK, Pacific Standard Time.

TRANSMITTING PROCEDURE

The time allotted to each transmission is 8 minutes divided as follows:

divided as follows:

2 minutes—QST QST QST de (station call letters).

3 minutes—Characteristic letter of station followed by call letters and statement of frequency. The characteristic letter of W9XAN is "O"; and that of W6XK is "M."

I minute-Statement of frequency in kilocycles and announcement of next frequency.

2 minutes-Time allowed to change to next frequency. W9XAN: Elgin Observatory, Elgin National Watch Company, Elgin, Ill., Frank D. Urie in charge. W6XK: Don Lee Broadcasting System, Los Angeles.

Calif., Harold Peery in charge.

Copying Bee

(Continued from page 32)

HOMONYM JINNEE ICHNEUMON ZOOPHYTE LYD-DITE NAIVETE PYJAMA REREDOS QUEUE VIVAVOCE GEISHA SKOVVEIEN ONOMATOPOEIA ULULATE YWAINE TIRESLAS \$2343B SCHEHERAZADE ISIS FORE-SHEET XIPHOIDIAN MNEMOSYNE ERRATIC

The text transmitted from W1MK:

The text transmitted from WIMK:

TANTALUM UMLAUT AUTUMN MNEMONICS ICHTHYOPHAGOUS NICTITATING NIHILISM TEUCRI
ISEULT TENNEESSEE JEREED ORIENTATE JEQUIRTHY SIESTA ARIES SIMOOM SIRENIAN APPANAGE
PATENTEE YTTRIA LAITY UDOMETER ERRANT
VITEBEK ANTEATER AORTA BACCARAT DEIFY COOPERAGE FANFARONADE TIENTSIN GENRE HA WAIIAN
QUARTERN KANAKA KAYAK LIGNIN NITER DROHOBYCZ VERISIMILITUDE WAPITI VALLETTA ZACATECAS 7M3432 LAUTTASAARI ENZYME MELLIFLUENCE BYSSUS VALVULAR FINDESIECLE

HAM-ADS

(1) Advertising shall pertain to radio and shall be of nature of interest to radio amateurs or experimenters in their pursuit of the art.

(2) No display of any character will be accepted, nor can any special typographical arrangement, such as all or part tapital letters be used which would tend to make one advertisement stand out from the others.

(3) The Ham-Ad rate is 15e per word, except as noted in paragraph (6) below.

(4) Remittance in full must accompany copy. No cash or contract discount or agency commission will be allowed.

(5) Closing date for Ham-Ad is the 25th of the second month preceding publication date.

(6) A special rate of 7e per word will apply to advertising which, in our judgment, is obviously mon-commercial in nature and is placed and signed by a member of the American Radio Relay League. Thus, advertising noulring to a parature of the properties of the comparature of the properties of the comparature of the properties of the parature of the parature

Having made no investigation of the advertisers in the classified columns, the publishers of QST are unable to vouch for their integrity or for the grade or character of the products advertised.

QUARTZ-Direct importers from Brazil of best quality pure quartz suitable for making piezo-electric crystals. Diamond Drill Carbon Co., 719 World Bldg., New York.

RADIO engineering, broadcasting, aviation and police radio, servicing, marine and Morse telegraphy taught thoroughly. All expenses low. Catalog free. Dodge's Institute, Byrd St., Valparaiso, Ind.

REPAIRS: Microphones, meters, broadcasting equipment, electronic devices, instruments. Prompt repair service. Low prices. Estimates on request. Sound Engineering Corp., 2200 Kinzie, Chicago.

HAM equipment bought, sold or traded. Distributors of all nationally known ham apparatus. Write for catalogue. Walter Ashe Radio Co., St. Louis, Mo. 1000W General Electric transformers, 1100-2200-4400 each side center on 110. Sold hams right years. \$13.50. Dawson, 5740 Woodrow, Detroit.

REBUILDING time—add that million dollar touch, relay racks, Panels, sub-bases, dust covers. Heavy duty power equipment for 100% performance. Edison B batteries, antennas. Rectifier Engineering Service, 4837 Rockwood Rd.,

OSLs, SWLs, real prices. Samples. (Stamps). W8ESN, 1827 Cone, Toledo, Ohio.

QSLs, SWLs. W6DOU, Hayward, Calif. QSLs. Samples? W2SN, H. W. Yahnel, Helmetta, N. J.

CHICAGO hams! X cut crystals 80 meters within 3-kc. \$2.35. W9CUK.

QSLs, SWLs, 75¢ per hundred, two colors, samples on request. WSECM, 319 Rosetta, Little Rock, Ark.
RECEIVERS—new and used sold and traded in, as Hammarlund, National, Postal, International, etc. Schwarz Radio Service, Dumont, N. J.

HAMMARLUND with crystal filter—like new \$80.00. Instructograph with electric motor \$10.00. W9PSW, Harvey, Illinois.

QSL cards, two color, cartoons, message blanks, stationery, snappy service. Write for free samples to-day. W1BEF, 16 Stockbridge Ave., Lowell, Mass.

50 watters, \$7.50; 203A and 854s, new. Amateur Service, Fairview, N. J.

CRYSTALS! Unsurpassed!! Write W8DED.

OSLs!! SWLs!! World's Finest!! Samples? (stamp) WSDED, Holland, Michigan.

Callbooks! (summer) \$1.25 W8DED.

CRYSTALS for one-spot-nets; 80M, \$2. each, lots of 10 @ \$1.50; 40M, \$3.50 each, lots of 10 @ \$3. Vollmer Radio Lab., 5126-35th St., San Diego, Calif.

CALLBOOKS—new Summer 1935 Radio Amateur Call Book, hundreds of late W and VE calls, important changes in prefixes, many pages of new DX QRAs, is yours for \$1.25, or one year (four issues) for \$4.00. (In foreign countries \$1.35 and \$4.35, postpaid.) W9FO-610 S. Dearborn, Chicago.

PATTERSON, RME9D, Skyrider, McMurdo Silver, Sargent. Large stock Cardwells, Bliley, Sangamo, Raytheon, Sylvania, Speed-X. Trade in your receiver. Vinson Radio Company. W5VK. 2123 Broadway, Little Rock, Arkansas. FOLDER free, crystals \$1.50-W9DAX, Faberadio, Sandwich,

QSLs! The largest variety of the finest samples. Free to hams. Also, any other ham printing. W2FJE, 145 Lafayette Avenue, Brooklyn, N. Y.

FB7A Complete tubes power supply 20-40 meter coils \$40. W2BRE, 3455 56th St., Woodside, N. Y.

SALE-Almost new AC SW-3 tubes, 20, 40, 80 coils \$17. W4CWB.

TELEPLEXES, Vibroplexes, Ommigraphs, Meters, Receivers—Bought, sold, traded.

SELL Complete 72 Lesson RCA Course—\$15. H. W. Noyes. R2, Aurora, Oregon.

QSL's that click! W6FZQ/W6HEU, Box 1804, Phoenix, Ārizona.

FOR Sale: 5W5 d.c. receiver, Universal double button microphone, monitor, 32 volt dynamotor, Triplet 1176 set tester, and 40 Watt c.w. fone xmter. W9DLC, Spruce, Mo.

SWAP: WE 518-B volume indicator, 17-B line amplifier; rack type. Wanted: sextant, spectroscope, chronometer. A. H. Dreesen, Mansfield Center, Conn.

CRYSTALS: Zero cut. Your approximate frequency, 80 or 160 meters \$1.85. Forty meters \$3.95 postpaid. Guaranteed to compensate at near zero without oven control. Plug-in holders 75¢. Fisher Laboratory, 4522 Norwood Street, San Diego, California. "Pioneers of low priced crystals."

CRYSTALS—160-80 meters \$1.50. W1HAZ, Pittsfield, Mass. 80, 160 meter crystal controlled phone transmitter complete. Tubes, microphone, crystal, ready to plug into light socket and go—\$20.00. Folder—stamp. W8FHI, 5860 Forward, Pittsburgh, Pa.

TRANSMITTER: Two '10s push-pull, 150 watts input; Tritet, link coupling, fixed neutralization, antenna network. Bakelite panel, aluminum frame. Good DX record. \$45.00 complete. Hal Justice, W4TS, Canton, North Carolina.

CONTROL or Standard Carrier Phone—c.w. Transmitters, any power, any band; also audio and P. A. equipment, to order. Dubilier, Ward Leonard, UTC, Westinghouse parts for sale. Standard Communications Co. W2BNY, 1492 East 12th Street, Brooklyn, New York.

SEMIAUTOMATIC keys, mikestands. Card for photo-descriptions. W2CPQ, 245 Martine, White Plains, N. Y.

CRYSTALS:—Regularly \$1.95. For June only, \$1.75. 1715-4000. 1". "X". Within two kilocycles. Sensational machined Formica Holders. Genuine "GR" plugs or pins. \$1.00. Catalogue. Ham Crystals, 1104 Lincoln Place, Brooklyn, N. Y.

AUTOMOBILE call letter plates. Steel 6" x 12". Colors optional, pair 60ϕ , W9AIN.

MILLIAMMETERS—triple range Jewells. W9SXF, 1237 "C" Street, Lincoln, Nebraska.

"G" Street, Lincoln, Nebraska.

FOR SALE—Early issues Everyday Engineering, Practical Electrics, Radio Electrical Experimenter, Science and Invention, Radio News, QST, Popular Radio, Radio Digest. Box 424, Decatur, Texas.

FIVE & two-half meter superhetrodyne, completely built; \$13.50, Concentric Line transmitters \$10.00 Push-pull \$12.50; Master Universal Exciter transmitter \$32.50; We build to order transmitters, receivers. Precision Radio Laboratories, 109 East 94th Street, Brooklyn, N. Y.

CRYSTALS Guaranteed. 160-80 meter, less than 1", x or y, within five kilocycles \$1.35; within two kilocycles, 1" \$1.75. Rough-cut blanks 60¢; oscillating 85¢; odds and ends five for \$1.00. Speedy service. William Threm, WSFN 4021 Davis Avenue, Cheviot, Ohio.

LEICA or Contax wanted. Trade New 204A's, 860's, SW-3, Used 212D's, 204A's, transmitting equipment. W5BOW.

QSLs? None better. Samples? W8DDS, 2156 West 80th St.,

QSL's 75¢ a 100, 2 color. W9DGH, 1816 N. 5th Avenue, Minneapolis, Minn.

EXCELLENT, slightly used ham equipment. SW3 receiver and power supply, three transmitters, frequency meter, monitor, meters, many other items. Write for list—now. W2EQK, 1934 University Avenue, New York City.

COMET Pro—airtuned I.F., 6 prs. coils: first \$50. takes it. Also new ACSW-3 with power pack, 5 prs. coils for \$25.—Fowler, 165 Franklin St., Bloomfield, N. J.

150 QST's February 1917 to date incomplete \$20. lot, 25¢ apiece. SW3 a.c.-d.c, tubes fil. trans. 16 coils \$25. Also meters and other parts. Write for list. Arthur Southworth, White Ave., Wakefield, Mass.

SELL or trade 5 k.w. screen-grid tube including all accessories. FB for grid modulation. What have you? W9QT. W9ADN Crystals—New high activity types—80-\$1,50: 40— \$3,00.

QSLs-Samples. W1AZF, 83 Orange, Roslindale, Mass.

WANTED: Rider's Service Manuals and other radio books: State age, condition and price. WICHB.

DYNAMOTORS 6/400 volts 500 milliamperes \$15. Permanent magnet ribbon mike \$7.50. 845 new \$15. 203A new \$12.50. Photo tubes and transmitting tubes. W6LSH, 1975 Navarro Ave., Pasadena, Cal.

QSLs? Samples. Waggoner, 458 S. 5th Street, Louisville, Ky. FOR sale W9FGX eighty meter phone transmitter. Four hundred watts. Complete with tubes and racks, Five hundred dollars. Write Mrs. H. I. Crawford, Wausau, Wisconsin.

ESCO M-G used three months, 110-220 3 HP 3 phase-2000v .5 amp 14v 25 amp. \$285.00 or make offer. W5EHZ. OSLs by Maleco. Finest in country. Free samples. Maleco, 1512 Eastern Parkway, Brooklyn, New York.

QSLs. Samples. 2143 Indiana Ave., Columbus, Ohio. TRANSMITTER, Phone-c.w. WE242A final. Four stage, aluminum cabinet. Make cash offer. Want telescope rifle sight. W3AGA.

NATIONAL FB7XA latest model, 20, 40, 80, 160 meter bandspread coils, power supply \$52. For W3ESY, Hellam, Pennsylvania.

CLASS B transformers—Universal for two or four 46's, 210's, 800's, RK18's, etc., \$7.75 pair postpaid. 70 watts audio from 46's, 100 watts from 10's. Write for details. W8UD, Douglas, 46's, 100 v Michigan.

QSLs, free samples. Printer, Corwith, Iowa.

CRYSTALS Introduction Sale 1" square approximate frequency, 160-80 Y—80 X—98 AT—1.98 Holders—Gross 1.00 Wolverine 1.00 Blanks—45 AT—69 SSF Mounted 3.20 Guaranteed. Wolverine Crystal Service, Calumet, Michigan. CRYSTAL blanks—Best quality Brazilian quartz. Special quantity prices. W6KLR-W6HQT. Box 144, Palm Springs, California.

TRADE for FBX-A with coils tubes and power pack, one good triple objective Bosch & Lamb Type FFSS microscope. E. E. Huffman, I Notasulga Drive, Rome, Ga.

SWAP. Rochelle crystals suitable microphone pickups; heavy chokes, relays, Movie outfit for? Denmark, 2816


Jerome Ave., New York City.

SELLING out. Silver xtal 5C only 4 months old. \$65. Small xtal xmitter \$25. W9ORY.

SELL or trade. Surplus equipment. Two commercial battery chargers. Bargains. Hosea Decker, Delaware, Ohio.

SELL-surplus equipment-list-W3BYK-923 N. 27th St., Camden, N. J.





Space-Saver Resistors

Genuine wire-wound vitreous-enameled resistors . . . smaller than a cigarette! Quality wire . . . refractory tubing . . . wire ends brazed to lugs . . . pigtalls soldered to terminal bands. Conservatively rated. Long life. Fit companions for Aerovox condensers.

Get the Facts: New 1935 catalog on complete line of condensers and resistors. Also sample copy of monthly Research Worker. Meanwhile, see your dealer about Aeroyox components.



73 Washington Street

Brooklyn, N. Y.

PANELS — BAKELITE — RUBBER — ALUMINUM All Sizes Cut to Order BAKELITE TUBING & RODS Drilling, Engraving & Special Work ALUMINUM CANS—Stock sizes, Special sizes, made to order. ALUMINUM CHASSIS—Threaded brass studs for 6/32 screws. Length from 1/2" to 6"—price 5c to 30c.

Insulating bushings for all size shafts or Bakelite—15c Bakelite Tubing Threaded to Specifications.



UNITED RADIO Est. 1923 191 Greenwich St., New York

RCA Amateur Radio Equipment DeForest Transmitting Tubes IN STOCK

ACR-136, \$69.50. RCA No. 9545 Oscillograph, \$84.50. All other ACR-136, \$69.50, RCA No. 9545 Oscillograph, \$54.50. All other RCA equipment. RMEDD \$112.50, NATIONAL HRO \$139.80. SUPER PRO (when available) complete \$164.64. BRETING 12 complete \$93.00. SILVER 5C complete shipped prepaid \$74.70. SUPER SKVRIDER complete shipped prepaid \$59.95. PATTERSON PR-12 (when available) complete shipped prepaid \$50.00 cm. shipped prepaid \$83.70.

All Collins Transmitters at Lowest Prices TRADE IN YOUR RECEIVER OR TRANSMITTER

POSITIVELY IN STOCK shipped prepaid: Elmac 150Ts \$24.50, 50Ts \$13.50; Mac-Keys \$7.95; Astatic D-104 and Turner G crystal miles \$13.23; Peak Preselectors and Peak Telephony Monitors \$19.80; Bliley crystals. Absolutely any other apparatus at lowest prices. Your used apparatus taken in

Every inquiry and order is personally attended to by Robert Henry, WyARA, an active amateur for ten years; graduate E.E. from M.I.T.; owner of Henry Radio Shop selling amateur apparatus for six years, Your orders are valued and appreciated. Write for any information.

211-215 No. Main St. Henry Radio Shop BUTLER, MISSOURI

Your Nearest Dealer Is Your Best Friend

Your nearest dealer is entitled to your patronage. You can trust him. He is equipped with a knowledge and understanding of amateur radio. He is your logical and safe source of advice and counsel on what equipment you should buy. His stock is complete. He can supply your needs without delay. His prices are fair and consistent with the high quality of the goods he carries. He is responsible to you and interested in you.

Patronize the dealer nearest you — You can have confidence in him

CHICAGO, ILLINOIS

Allied Radio Corporation 833 West Jackson Blvd.

Complete standard lines always in stock—W9NRV—W9IBC—W9RZI

CHICAGO, ILLINOIS

Chicago Radio Apparatus Company 415 South Dearborn Street (Est. 1921)

W9RA and W9PST - Amateurs since 1909

CHICAGO, ILLINOIS

Mid-West Radio Mart 520 S. State Street All standard lines carried in stock

CLEVELAND, OHIO

Northern Ohio Laboratories 2073 West 85 Street

Wholesale Distr. for National, Hammarlund, Thordarson, Cardwell

DENVER, COLORADO

Inter-State Radio & Supply Co. 1639 Tremont Place

Amateur Radio Headquarters in the Rocky Mountain Region

DETROIT, MICHIGAN

Aitken Radio Corp. 1326 E. Congress St.

Complete stock nationally known brands for amateur and serviceman

DETROIT, MICHIGAN

Radio Equipment Sales Co. 14036 Woodward Avenue, Highland Park A complete stock of amateur, shortwave and service parts

DETROIT, MICHIGAN

Radio Specialties Company
171 E. Jefferson Avenue
Ham Supplies — National & Hammarlund Sets and Parts

DETROIT, MICHIGAN

Rissi Brothers 5027–31 Hamilton Ave. at Warren W8KXK Manager Amateur Department

FRESNO, CALIFORNIA

Ports Mfg. Co. 3265 E. Belmont Ave. Wholesale: RCA-Thorderson-Billey. All Standard Lines

KANSAS CITY, MISSOURI

Burstein-Applebee Company 1012–14 McGee Street "Specialists" in supplies for the Amateur and Serviceman

KANSAS CITY, MISSOURI

Radio Laboratories
1515 Grand Avenue
Amateur Headquarters — Complete Stock — Quality Parts

LOS ANGELES, CALIFORNIA

Pacific Radio Exchange, Inc. 729–31 South Main Street

Most completely diversified stock of amateur equipment in the West

MILWAUKEE, WISCONSIN

Radio Parts Company, Inc. 332 West State Street Complete stock Nationally Known products

ST. PAUL, MINNESOTA

Lew Bonn Company 2484 University Avenue Rex L. Munger, W9LIP, Sales Engineer

Radio Wholesaler

Complete Stock

SAN FRANCISCO, CALIFORNIA

Offenbach Electric Company, Ltd. 1452 Market Street

"The House of a Million Radio Parts"

SIOUX CITY, IOWA

Warren Electric Co. Standard Lines and Discounts T. J. Morris, W9SSN, Mgr. Parts Dept.

TOLEDO, OHIO

Aitken Radio Corp. 1014 Madison Ave.

Complete stock nationally known brands for amateur and serviceman

TORONTO, CANADA

A & A Radio Service Supply 101 Queen Street, West Canada's foremost radio supply house

You Are Protected When You Buy From QST Advertisers

¶ "Advertising for QST is accepted only from firms who, in the publisher's opinion, are of established integrity and whose products secure the approval of the technical staff of the American Radio Relay League."

Quoted from QST's advertising rate card.

Every conceivable need of a radio amateur can be supplied by the advertisers in QST. And you will know the product has the approval of the League's technical staff.

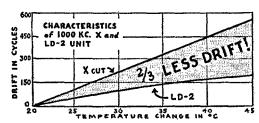
For Your Convenience QST'S INDEX TO ADVERTISERS IN THIS ISSUE

Aerovox Corporation
Barr Laboratories 66 Birnbach Radio Company 92 Billey Electric Company 103 Brach Mfg. Co., L. S. 97 Burgess Battery Company 104
Candler System Company 88 Capitol Radio Engineering Institute 84 Cardwell Mfg. Corp., Allen D 69 Central Radio Laboratories 70 Cohen's Sons, I. S. 93 Collins Radio Company Cov. 2 Communications Products, Inc. 72 Cornell-Dubilier Corp. 96
Eastern Radio Specialty Co. 85 Eby, Inc., Hugh H. 76 Eitel-McCullough, Inc. 78
General Electric Company 87 General Radio Company 89 Gentry Laboratories 96 Gross Radio, Inc. 63 Gulf Radio School 78
Hammarlund Mfg. Company 4 Heintz & Kaufman 77 Henry Radio Shop 100 Hipower Crystal Company 78
Instructograph Company
Jappe Company, H. 97 Jefferson Electric Co. 73 Johnson Co., E. F. 85
Kaltman and Romander
Leeds
Mallory & Company, P. R. 67 Marine Radio Company 2,88 Massachusetts Radio School 82 Mignon Transformer Co. 80
National Company
Offenbach Electric Company. 90 Oxford University Press. 92
Port Arthur College 97 Precision Piezo Service 82 Premier Crystal Lab 87
Radio Mfg. Engineers. 91 Radio Receptor Corp. 84 Radio Sakek. 89 Radio Supply Company 97 Radio Tanseceiver Labs. 96 Raytheon Mig. Company 82 Raytheon Production Corp. 64 RCA Institutes, Inc. 80 RCA Radiotron Division Cov. 4 RCA Victor Division. 65
Scientific Radio Service 97 Shuler Supply Company 93 Shure Brothers Company 86 Stromberg-Carlson Telephone Mfg. Co. 74
Teleplex Company 76 Triplett Electrical Instrument Co. 62 Turner Company 92
United Electronics Co

BLILEY Presents PRESENTS CONTROL SELF-EY REPORTS TYPE LD-2 PREQUENCY DRIFT TYPE LD-2 PREQUENCY DRIFT

LOOK AT THESE LD-2 FEATURES!

- Extremely low drift—Less than 8 cycles/megacycle/°C.
- 2. Greater activity.
- 3. Choice of 3 bands-40, 80, and 160 meters.
- 4. Guaranteed Precision 0.03% Accurate in your transmitter.
- 5. Supplied within 0.1% of your desired frequency, or choice from dealer's stock.
- Greatly Improved Holder—Permanently Sealed.
- Extremely Inexpensive—Only \$4.80 at your dealer.



From the Bliley research laboratories comes the Bliley LD-2 Unit—the greatest single development in crystals since their application to radio.

The LD-2 operates with unbelievable efficiency because it is the result of an entirely new manufacturing principle. Frequency drift is guaranteed less than 8 cycles/megacycle/°C. Greatly improved holder construction increases crystal efficiency.

But here is the best yet! With all these improvements the LD-2 sells for the amazingly low price of \$4.80 at your nearest Bliley dealer. Stop in and see the new Bliley LD-2 Unit today.

BLILEY ELECTRIC CO.



ERIE, PENNA.





BURGESS Announces the "A" and "B" MIDGET Batteries




Two new BURGESS Batteries for portable use. Especially for use in portable transceivers! In the photograph above, you see Mr. M. J. Dyrud, BURGESS Sales Engineer, comparing a standard BURGESS "B" with the two new Midgets:


The BURGESS 3-Volt "A" (the smaller battery in Mr. Dyrud's right hand)—only $1\frac{3}{20}$ " x $2\frac{1}{20}$ " x $3\frac{3}{4}$ " and weighs only 8 oz. The BURGESS 45-Volt "B"—only $1\frac{5}{16}$ " x $3\frac{1}{16}$ " x $4\frac{1}{16}$ " and weighs just $1\frac{4}{16}$ oz.—less than an ordinary $4\frac{1}{12}$ -Volt "C" battery—but it will give 22 hours, of intermittent service. Rated capacity—13 watt-hours.


Use these new BURGESS Midgets in your portable transceivers. They are recommended for Amateur Clubs, Hospitals, Radio Stations, Construction Gangs—for any users of portable transmitters or receivers. They are Midget in size and weight, but they deliver a POWERFUL, even current. Chalk up two more "FIRSTS" for BURGESS Engineers! BURGESS BATTERY CO., Freeport, Ill.



QST for June, 1935, CENTRAL Edition








THE HRO


A few of the 59 air-dielectric condensers that make each HRO drift free are illustrated on this page, plus a few of the moldings that contribute to its efficiency, and a few of the machinings that lend it precision.

It is as unique in construction as in performance. Look it over at your dealers.










ANNOUNCING THE ACORN-TYPE PENTOE NEW RCA-954 OFFERS GAINS OF TO OR MO AT 3 METERS



THIS new companion to the RCA-955 triode makes it possible for the amateur and experimenter to design and construct ultra-high frequency circuits embodying the well-known pentode advantages of stability plus high gain. The new RCA-954 Pentode is similar in size and general appearance to the original acorn tube, except for the addition of the plate and No. 1 grid connections at either end of the tiny bulb.

Experiments show that the RCA-954 can be worked as low

as 0.7 meter, and that at 1 meter gains three or more are practical with convetional r-f pentode circuits. Higher gain are, of course, obtainable at lower frquencies. The RCA-954 is also valuable use in portable apparatus whe compactness is desirable, and in vacuur

tube voltmeter circuits for high fr

data, write to

quencies. Now available through RC deForest distributors at amateur's n price of \$5.80 including connecting clips. For complete technic

AMATEUR RADIO SECTION

RCA RADIOTRON DIVISION

RCA MANUFACTURING CO., INC., CAMDEN, N. J.