
may, 1940 25 cents 30c in Canada e de Ciro Revins N. C. W. S. Constant the many and the constant of the cons



Perfect Keying and Break-in

Crystal oscillators cannot be keyed satisfactorily at high speeds. Consequently conventional transmitters are keyed in one of the stages following the oscillator with the result that the oscillator runs continuously and interferes with break-in

reception on the transmitting frequency.

Collins 231C Transmitter utilizes a unique keying system which gives unsurpassed characteristics. The crystal portion of the oscillator operates continuously but is doubly shielded and filtered in the manner of a high quality signal generator so that no "back wave" is observed even in a sensitive receiver located side-by-side with the transmitter and with its antenna in the field of the transmitting antenna. Keying is accomplished by application of cut-off bias to the suppressor grid of the 837 oscillator tube and to the control grid of all succeeding tubes. Keying bias is applied by an inverted 6J7G direct coupled amplifier tube. There are no keying relays which might require critical adjustments.

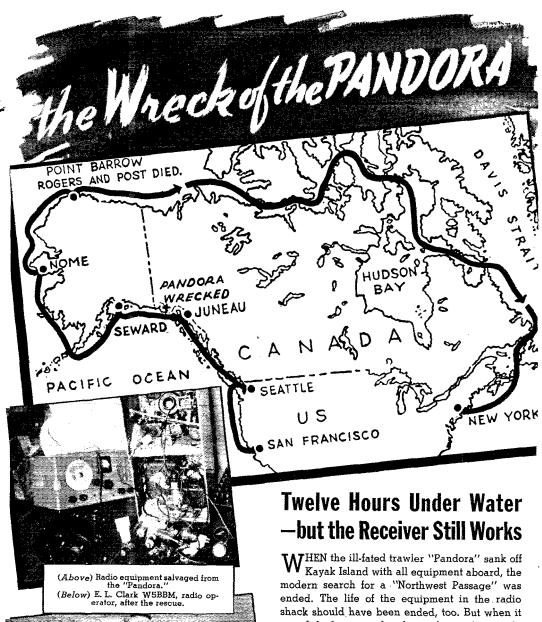
Plate supply filter systems are designed to minimize supply voltage transients at any keying speed, and perfect keying pulses are produced at all rates up to several thousand bauds per second. Thus, even facsimile keying systems may be used if desired. Further, a simple time constant circuit in the keying amplifier permits control of the pulse shape and is adjusted for minimum band width consistent with

sharp keying at normal machine speeds.

This thoroughly modern keying system with Collins Autotune frequency shift device makes the 231C Transmitter really outstanding.

						FNN		
OUTPUT								
				a in i				


COLLINS RADIO COMPANY



was fished up, twelve hours later, the sturdy Hallicrafters Sky Champion needed only a new RF-AF gain control and a tone control to go back on the air! The transmitter was a total loss.

Your amateur equipment will never soak in arctic seaweed, but it is good to know that it is built to stand up under any conditions.


WORLD'S LARGEST BUILDERS OF AMATEUR COMMUNICATIONS EQUIPMENT



THE COMPLETE LINE OF Gmateur Equipment




THE SKY BUDDY, we believe, is owned by more amateurs than any other communications receiver. Covers everything from 44 mc to 545 kc. Electrical bandspread, BFO, AVC switch, pitch control, built-in speaker, phone jack. Tunes 10, 20, 40, 80 and 160 meter bands plus broadcast. Complete \$29.50.




SKYRIDER DEFIANT covers 43.5 mc to 545 kc in 4 bands. Frequency meter tuning on 10, 20, 40 and 80 meter bands. Stage of preselection. Noise limiter. 6-point variable selectivity. Crystal phasing. BFO switch. ANL switch. Meter calibrated in S and DB units. Complete with tubes and crystal (less speaker) \$69.50.



SUPER DEFIANT is the receiver with "everything." Covers 42 mc to 540 kc. 2 stages preselection. Calibrated bandspread dial for frequency meter tuning. Noise limiter. 8 watts output. 6-step variable selectivity. Oscillator compensation. Meter calibrated in S and DB units, Crystal phasing. BFO switch. ANL switch. 10-inch speaker in matching cabinet. Complete for \$99.50.



SKYRIDER 23 covers 44 mc to 545 kc. 8 bandswitch positions. Noise limiter. 6-step variable selectivity. Frequency stability both from temperature-humidity effects and line voltage variations. S-DB meter. ANL switch. Pitch control. Crystal phasing. Absolute reset accuracy. Complete with crystal \$115.50.



HT-6 25 WATT TRANSMITTER has a range from 1.7 to 60 mc. Coils for any three bands may be plugged in, pretuned and switched from the front panel. Only necessary to retune the final amplifier plate. Excellent voice quality with 100% modulation from any high level high impedance mike. With tubes, less coils and crystals, \$99.00.

LINE OF MARINE EQUIPMENT

THE HT-8 25 WATT RADIO-PHONE is rapidly becoming the best seller for ship-to-shore work on both pleasure and commercial craft. Less only crystals, \$290.00.

SKYRIDER MARINE is a special marine receiver. With built-in speaker, \$64.50. HT-9. 100 WATT TRANSMITTER. Exciter coils for 5 bands can be plugged in, pretuned and switched from front panel. Carrier hum at least 40 db below 100% modulation. Every function controlled from front panel. Less coils and crystals, \$199.50.

the hallicrafters inc.
CHICAGO, U. S. A.

FM/AM RECEIVER 450 WATT TRANSMITTER

MODEL S-27 is the first communications receiver to operate on either Frequency Modulation or Amplitude Modulation by throwing a switch. Complete \$175.00.

HT-4 450 WATT TRANSMITTER Complete with tubes, crystals, and coils \$695.00.

WORLD'S LARGEST BUILDERS OF AMATEUR COMMUNICATIONS EQUIPMENT

MAY 1940

VOLUME XXIV
NUMBER 5



STAFF

Editorial

KENNETH B. WARNER, WIEH Editor and Business Manager

CLARK C. RODIMON, W1sz

Managing Editor

GEORGE GRAMMER, WIDE Technical Editor

Donald H. Mix. wits Byron Goodman, wlipe Assistant Technical Editors

EDW. P. TILTON, WIHDQ Contributing Editor, U.H.F.

VERNON CHAMBERS, WIJEQ Technical Information Service

JAMES J. LAMB, WIAL Research Engineer, A.R.R.L.

Advertising

F. CHEXNEY BEEKLEY, W108
Advertising Manager

CHARLES BRUNELLE Asst. Advertising Manager

Circulation

DAVID H. HOUGHTON
Circulation Manager

RALPH T. BEAUDIN, WIBAW Asst. Circulation Manager



OFFICES

38 La Salle Rosd West Hartford, Connecticut

Subscription rate in United States and Possessions, \$2.50 per year, post-paid; all other countries, \$3.00 per year, post-paid, Single copies, 25 cents. Foreign remittances should be by international postal or express money order or bank draft negotiable in the U. S. and for an equivalent amount in U. S. funds,

Entered as second-class matter May 29, 1919, at the post office at Harriord, Connecticut, under the Act of March 3, 1879. Acceptance for maing at special rate of postage provided for in section 1103, Act of October 3, 1917, authorized September 9, 1922. Additional entry at Concord, N. H., authorized February 21, 1929, under the Act of February 28, 1925. Additional second-class entries to cover sectional editions authorized March 20, 1936.

Copyright 1940 by the American Radio Relay League, Inc. Title registered at United States Patent Office.

Q5T

devoted entirely to

AMATEUR RADIO

PUBLISHED, MONTHLY, AS ITS OFFICIAL ORGAN, BY THE AMERICAN RADIO RELAY LEAGUE, INC., AT WEST HARTFORD, CONN., U. S. A.; OFFICIAL ORGAN OF THE INTERNATIONAL AMATEUR RADIO UNION



Editorials .

CONTENTS

Splatter	8
15th Annual Hudson Division Convention	8
Extended Variable Frequency Crystal Control	
Byron Goodman, W1JPE	9
An Inexpensive Electric Key George Grammer, WIDF	12
A Compact 112-Mc. Station Howard C. Lawrence, W2IUP	15
What the League Is Doing	19
U.H.F. Contest and Relay	20
New Receiving Tubes 7B4, 7J7, 7L7	21
The YL's Unite	
Anita Calagni Bien, W8TAY and Enid Carter, W9NBX	22
The West Coast Celebration	28
A New Electronic Television Transmitting System for the	
Amateur J. B. Sherman	30
Flasher-Type Overmodulation Indicator	37
Quote and Unquote	38
A 56-Mc. Mobile Station Arthur H. Lynch, W2DKJ	40
1939 Sweepstakes Contest Results E. L. Battey, W1UE	14
A.R.R.L. QSL Bureau	49
On the Ultra Highs	50
Narrow-Band Constant-Level Speech Amplification	
Gene Turney, W2APT and Richard Shimer	54
Book Review	57
Hints and Kinks	
Series Noise Limiter with Plate Detectors — Simple Rotatable	
Three-Element Antenna — Voltmeter as Sensitive Neutralizing	
Indicator — Discharging Tool for Safety — Postscript on	
B.C.L. Elimination — Simple Bridge for C and R Checking.	58
I.A.R.U. News	61
Calls Heard	63
Naval Communication Reserve Notes	64
Correspondence from Members	65
Operating News	66
How's DX?	70
WWV Schedules	92
Ham-ads	122
QST's Index of Advertisers	126

Section Communications Managers of the A.R.R.L. Communications Department

All appointments in the League's field organization are made by the proper S.C.M., elected by members in each Section listed. Mail your S.C.M. (on the 16th of each month) a postal covering your radio activities for the previous 30 days. Tell him your DX, plans for experimenting, results in 'phone and traffic. He is interested, whether you are an A.R.R.L. member or get your QST at the newstands; he wants a report from every active ham. If interested and qualified for O.R.S., O.P.S. or other appointments he can tell you about them, too.

or other appointments he can te	m you about t			
Eastern Pennsylvania	W3BES	ATLANTIC DIVISION_ Jerry Mathis	5132 Haverford Ave.	Philadelphia
Maryland-Delaware-District of Columbia	W3CIZ	Hermann E. Hobbs	9701 Monroe St. Silver Spring P.O.	Linden, Maryland
Southern New Jersey Western New York Western Pennsylvania	W3CCO W8PLA	Lester H. Allen Fred Chichester	704 Quinton Ave.	Trenton Sonyea
Western Pennsylvania	W8OFO	Kendall Speer, Jr.		Lowber
Illinois	W9RMN	Leslie M. Dickson	Edellyn Farms	Waukegan
Indiana Kentucky	W9QG W9ÄRU	Noble Burkhart	R, 4, Box 1 116 N. Longworth Ave.	Indianapolis Louisville
Michigan	WADPE	Darrell A. Downard Harold C. Bird	R.F.D. 2	Pontiac
Ohio Wisconsin	W8ÃO W9UIT	E. H. Gibbs Aldrich C. Krones	405 Broad St. 2702 So. 46th St.	Wadsworth Milwaukee
	_	DAKOTA DIVISIONAnton C. Theodos		
North Dakota South Dakota	W9WWL W9VOD	Dr. A. L. Russell	Box 444	Williston Philip
Northern Minnesota Southern Minnesota	W9IGZ W9YNQ	Dr. A. L. Russell Edwin L. Wicklund Millard L. Bender	R.F.D. 3 608 N. Huron Ave.	Kensington Spring Valley
		DELTA DIVISION		
Arkansas Louisiana	W5ABI W5DWW	H. E. Velte W. J. Wilkinson, Jr.	4415 West 12th St. 1523 Laurel St.	Little Rock Shreveport
Mississippi	WSEWD	Jewell W. Cole	c/o City of McComb Wate Dept.	McComb City
Tennessee	W4DWS	William Harold Walker	1901 Cedar Lane	Nashville
Eastern New York	W2LU	Robert E. Haight	511 South Holmes St.	Scotia
Eastern New York N. Y. C. & Long Island Northern New Jersey	W2AZV W2GVZ	E. L. Bannach Joseph P. Jessup	102 Central Ave. 131 California St.	Massapequa, L. I.
NOTCHELL INEW Jersey		Joseph P. JessupMIDWEST DIVISION		Ridgewood
Iowa Kansas	W9PJR W9UEG	L. B. Vennard Melvin D. Kirby	P. O. Box 304	West Burlington
Kansas Missouri	W9OUD	Miss Letha Allendorf	1015 W. 3rd St.	Arlington Joplin
Nebraska	W9DI	William J. Bamer -NEW ENGLAND DIVISION	V	Tobias
Connecticut	WICTI	Frederick Ells, Ir.	19 Merrill Rd.	Norwalk
Maine Eastern Massachusetts	WILLE	H. W. Castner Frank L. Baker, Jr.	147 Church 21 Colby Road	Damariscotta North Quincy
Western Massachusetts New Hampshire	W1JAH W1BFT	William I Barrett	163 South Main St.	Adams Concord
Rhode Island Vermont	WIHRC WIKJG	Carl B. Evans Clayton C. Gordon Clifton G. Parker	70 Columbia Ave., Gaspee Box 537	Plateau, Warwick Morrisville
		NORTHWESTERN DIVISIO		
Alaska* Idaho	K7GNN	James G. Sherry Carl Eichelberger	Route 2	Chichagof Kuna
Montana *	W7EMT W7CPY	Rex Roberts	Box 1088	Clondiva
Oregon Washington	W7DXF W7FCG	Harold W. Johnston W. Beale	902 N. W. DeSpain R. 4, School Ave.	Pendleton Walla Walla
	·			~
Hawaii Nevada	K6ETF W6BIC	PACIFIC DIVISION Francis T. Blatt Edward W. Heim	837 16th Ave. 509 Claremont St.	Honolulu Reno
Santa Clara Valley East Bay	W6FBW W6TI		454 Washington St. 414 Fairmount Ave.	San Jose Oakland
San Francisco Sacramento Valley	W6CIS	Kenneth E. Hughes Vincent N. Heldhausen	622-36th Ave. 113 South Quincy St.	San Francisco McCloud
i Philippines	W6MDI KAIGR W6CUT	Horace R. Greer Kenneth E. Hughes Vincent N. Feldhausen George L. Rickard Edwin A. Andress	Box 849	Manila
San Joaquin Valley	W6KUT	POANOKE DIVISION	2921 North Van Ness Blvd.	
North Carolina South Carolina	W4CYB W4ROEANIC	W. J. Wortman Ted Ferguson Frank S. Anderson, Jr.	P. O. Box 566 1213 College St.	Morganton Columbia
Virginia *	WIGNO	Frank S. Anderson, Jr.	4703 New Kent Ave.	Columbia Richmond
West Virginia	MAOXO	W. D. Tabler OCKY MOUNTAIN DIVISI	238 Watson Ave.	Fairmont
Colorado	W9EHC	Carl C. Drumeller	819 East Dale St.	Colorado Springs Midwest, Wyoming
Utah-Wyoming	W7CLG	Ernest E. Parshall SOUTHEASTERN DIVISIO	Salt Creek Electric Plant	Midwest, Wyoming
Alabama	W4DGS	James F. Thompson	12 Clanton Ave.	Montgomery
Eastern Florida	W4PEI	Carl G. Schaal	Waucoma Apts.	Clermont
Western Florida	W4AXP W4AGI	Oscar Cederstrom Leland W. Smith	Second St. & Bruce Ave. 2010 Pennsylvania Ave.	De Funiak Springs
Georgia West Indies (Cuba-Isle-of-Pines-	·-			Augusta
Porto Rico-Virgin Islands)	CM2OP	Mario de la Torre SOUTHWESTERN DIVISIO	Escobar 110 (Altos)	Habana, Cuba
Los Angeles	W6MQM	Rainh S. Click	1038 Milwaukee Ave.	Los Angeles
Arizona San Diego	W6MQM W6KMM W6JRM	Marson B. Hull Howard K. Breedlove	617 North Fourth Ave. R. 2, Box 636	Phoenix San Diego
		WEST GULF DIVISION.		
Northern Texas Oklahoma	W5DXA W5GFT	Lee Hughes Russell W. Battern Horace E. Biddy	125 N. Main St. 431 South Buchanan	Childress Enid
Oklahoma Southern Texas	WIMN	Horace E. Biddy	1746 Schley Ave.	San Antonio
New Mexico	W5ENI	Dr. Hilton W. Gillett MARITIME DIVISION	•	Lovington
Maritime	VE1DQ	A. M. Crowell	69 Dublin St.	Halifax, N. S.
Ontario	VE3SG	F. H. B. Saxon	302 Lee Ave.	
VALUE OF THE PARTY	. 150003	F. H. B. Saxon QUEBEC DIVISION	JOZ LICE AVE.	Toronto, Ont.
Quebec	VE2CO	Lindsey G. Morris	Apt. 6, 4510 Girouard Ave.	***
		VANTATION	N.D.G.	Montreal, P. Q.
Alberta	VE4GE	VANALTA DIVISION C. S. Jamieson	581 W. Riverside Drive	Drumheller, Alta.
British Columbia	VE5DD	C. O. I. Sawyer	2634 West 31st Ave.	Vancouver
Manitoba	VE4AAW	A, W, Morley	747 McMillan Ave.	Winnipeg
Saskatchewan	VE4AAW VE4SY	Arthur Chesworth	1071 4th Ave., N. W.	Moose Jaw
	Walter 1	*		

^{*} Officials appointed to act until the membership of the Section choose permanent S.C.M.s by nomination and election.

Plenty of Sock! Plenty of Saving!

NEVER has economical medium-power performance been easier to get than now, with such favorites as these G-E tubes at your command.


We've come a long way since the day of the seven-dollar 210. Today you get more watthours from a \$2.50 GL-809 or GL-1623 than the best '10 ever gave.

Today seven dollars buys a pair of GL-811's or GL-812's capable of handling 450 watts input up to 60 megacycles, in Intermittent Commercial and Amateur Service.

And that GL-807 ... There's a bottle of per-

formance no ham should overlook. Flexible—yes, and potent, too. Puts out a mean sig even as a crystal oscillator—and two low-cost GL-807's in the final will give you 100 watts output (ICAS, cw) with less than half a walt driving power! Yes, sir—THAT'S "Sock... at a Saving."

You save, too, by investing in G-E quality—famous in radio for a quarter of a century. Your dealer has complete dope on the G-E transmitting tube line. Ask him for your copy of bulletin GEA-3315, or write direct to General Electric, Radio and Television Department, Schenectady, N. Y.



GENERAL ELECTRIC

AMERICAN RADIO RELAY LEAGUE

Directors

Vice-President
GEORGE W. BAILEY...WIKH
74 Webster Road, Weston, Mass.

Canadian General Manager
ALEX REID. VE2BE
169 Logan Ave., St. Lambert, P. Q.

Atlantic Division

President
EUGENE C. WOODRUFF.....W80
234 W. Fairmount Ave., State College, Pa

Box 612, Roslyn, Pa.
R. H. G. MATHEWSex-W9ZN 4534 Dover St., Chicago
Dakota Diotsion FRED W. YOUNG
Delta Dioision E. RAY ARLEDGE
Hudson Dietsion KENNETH T. HILL
Midwest Dirision FLOYD E. NORWINE, JR
New England Division PERCY C. NOBLE WIBVR 37 Broad St., Westfield, Mass.
Northwestern Division RALPH J. GIBBONS
J. L. McCARGAR
H. L. CAVENESS
GLEN R. GLASSCOCK
WILLIAM C, SHELTON
CHARLES E. BLALACK. 1273 Main St., El Centro, Calif. We Cold Declare.
West Gulf Division WILLIAM A. GREEN. W5BKH 801 Ross St., Abilene, Texas

THE AMERICAN RADIO RELAY LEAGUE, INC., is a non-commercial association of radio amateurs, bonded for the promotion of interest in amateur radio communication and experimentation, for the relaying of messages by radio, for the advancement of the radio art and of the public welfare, for the representation of the radio amateur in legislative matters, and for the maintenance of fraternalism and a high standard of conduct.

It is an incorporated association without capital stock, chartered under the laws of Connecticut. Its affairs are governed by a Board of Directors, elected every two years by the general membership. The officers are elected or appointed by the Directors. The League is noncommercial and no one commercially engaged in the manufacture, sale or rental of radio apparatus is eligible to membership on its board.

"Of, by and for the amateur," it numbers within its ranks practically every worth-while amateur in the nation and has a history of glorious achievement as the standard-bearer in amateur affairs.

Inquiries regarding membership are solicited. A bona fide interest in amateur radio is the only essential qualification; ownership of a transmitting station and knowledge of the code are not prerequisite. Correspondence should be addressed to the Secretary.



HIRAM PERCY MAXIM, FIRST PRESIDENT

Officers

President EUGENE C. WOODRUFF, W8CMP
State College, Pa.

Vice-President.......GEORGE W. BAILEY, W1KH
Weston, Mass.

Communications Mgr. F. Edward Handy, W1BDI West Hartford, Connecticut

Address all general correspondence to the administrative headquarters at West Hartford, Connecticut.



One of the most interesting phenomena in radio occurs when a startling new invention is put on display and the art turns out en masse to hear about it. The two weeks' hearing that the Federal Communications Commission gave frequency modulation in March was such an occasion. Frequency modulation of course is several years old; it has, in fact, well passed the experimental stage. But that is what made the hearing particularly important, as those who had pioneered in the new art met to tell the Commission of their successes and to ask for regular facilities. About three hundred people were present, some dozens to testify but most of them to listen. They had come from all over the nation and they were eager to learn. Almost everyone had a notebook, and the meeting building and nearby hotels were filled for hours after the daily sessions with earnest technical discussions and inquiries. The hearing a great deal more resembled the Rochester spring meeting of the technical societies than it did a formal Commission proceeding.

All of which is by way of saying that there are plenty of people besides ourselves and the broadcasters who are interested in f.m.: police, aviation, facsimile, forestry, and numerous other services were there to hear and learn—as we were ourselves. Armstrong's "day in court" turned into a two-weeks' technical session. (Our own attendance, by the way, was not only for the purpose of hearing more about what f.m. could do but to be ready for action if anybody made come-hither gestures at any of our bands. They did not. F.m. broadcasting wants to go ahead around its present frequencies near 43 Mc. and there were no cracks

about amateur frequencies.)

The Commission has the subject in tow now and from its deliberations some answer will appear within a few weeks, probably a green light for f.m. broadcasting in some form. As to our own application of the system to amateur radio, we remain in the position where not much more can be seen and determined until the method is put into more extensive use by amateurs. There is no gainsaying some of its advantages, chiefly in the reduction of electri-

cal noise. But only practical experience can tell us what our interference patterns will be or whether we can get reliable communication over a greater distance with f.m. than with a.m. That is why we hope that more of the u.h.f. fellows will interest themselves in giving the new method a practical workout. And that is why great interest attaches to our Board's consideration this month of whether to ask for the opening of parts of our 5-meter and 10-meter bands to this new type of emission. Our technical editors hope you will report your f.m. results. Swing it, hams, and tell us about it!

Throughout the years of A.R.R.L. contests, the Communications Manager of the A.R.R.L. in choosing his dates has rubbed hard on his rabbit's foot, looked up the ionosphere dope, and relied a lot on practical ham experience. By and large we all must agree that he has done a mighty swell job of it. But didn't he pick a lulu this year, with the greatest ionosphere upset in man's knowledge smack on the wind-up weekend! Hi! The Ides of March have been pretty obstreperous this year. The daily press took cognizance of the situation and for a day or two it looked like the combined imaginations of Messrs. H. G. Wells and Orson Welles were again perpetrating a cosmic incident.

Indeed it was an amazing phenomenon. We heard of one land-line that was said to have experienced a potential of 4000 volts. The disgruntlement of the DX-Contest crowd naturally was complete and dark with the wipe-out of all normal signals. That there was a silver lining, however, is amply attested by the extraordinary behavior of the ultra-highs. Five meters went on a wild orgy, the results of which Ed Tilton reports in his column this month with unconcealed glee. You'll read it in fascination.

This aurora skip business is mighty interesting stuff. It has had the 5-meter gang worked up to fever pitch. Apparently there is little knowledge of the effect in scientific circles. We scouted around for someone that might be able to tell us more about it but

couldn't find anyone who would undertake to say what was happening. There is but little definite data. Auroral displays in these latitudes are generally the accompaniment of magnetic storms and ionosphere disturbances where anything may be happening. We did uncover one thought new to us, the belief that a region where aurora is occurring constitutes a sort of vertical layer which could give reflections horizontally instead of vertically except that no one seems to know whether the proper conditions exist in it for reflections. This is probably one more field in which we amateurs are doing the pioneer observing. We'll be looking around at this spring's U.R.S.I. meeting for anybody who can tell us more about it. Meanwhile, let us hear of your observations.

EIGHT months of the European war and we have demonstrated that amateur activity offers absolutely no hazard whatever to the neutrality of our country. It is a performance of which we can be extremely proud. We have shown individual good sense and judgment and collective trustworthiness, and have earned both praise and confidence at Washington.

We must not ever get careless about this matter, even for a moment. You, the individual amateur, should be constantly alert to escape any possibility of embroilment. We have come thus far successfully. Don't spoil it. It can still be spoiled by a careless or wanton action. Keep in mind the A.R.R.L. neutrality code and test every contemplated act against its standards. Do just that and we'll continue smooth sailing. Don't get careless! K. B. W.

* SPLATTER

The authors of the YLRL story on page 22 did a very thorough job, take it all in all. They forgot just one thing. They didn't tell us about themselves.

To rectify this omission, we put our sleuths on the trail and gleaned the following: W8TAY, publicity officer of the league, gave up a promising career as a dancer to marry W8SSV. She has also done professional publicity (e.g., for Dolores del Rio), was secretary to a vice-president of General Motors, now works at Cleveland's Union Bank of Commerce. Expert at tournament casting and target shooting, it's only natural she should turn to 28 and 14 Mc. DX.

W9NBX, on the other hand, sticks to 40 and 80—c.w. only. Licensed about a year and a half, she wields a hundred watts to good effect. She is married to W9ERR, O.P.S.—well known, also, for his coyote hunting and his dogs. (Yes, those are his coyotes in the picture.) Incidentally, W9NBX is a bug on cryptography, as befits a loyal A.A.R.S. Ah, me—remember when it was a man's Army?

Our Cover

Once more we feature the electronic key on the cover. George Grammer was convinced he could do away with a few relays and thus simplify and make the key much less costly. The cost of his creation is in the neighborhood of \$10 and is reproduced life size.

Don't fail to read the lead article on Extended Variable Frequency Crystal Control. It should go a long way in curing the ills of variable-frequency self-controlled oscillators. It is the result of a suggestion we had from W9ZGD.

15th Annual Hudson Division A.R.R.L. Convention

THE 15th Annual Hudson Division Convention is being sponsored by the Union County Amateur Radio Association, Inc., and is to be held on May 11, 1940, at the New Krueger Auditorium, Springfield and Belmont Ave., Newark, N. J.

The program for the one-day conclave is divided as follows:

- 1- 6 P.M.: Demonstrations, technical talks, motion pictures, League organization meetings, code speed contests.
- 6-8 P.M.: Banquet informal short speeches by League officials.
- 8-11 P.M.: Real old-time hamfest, including informal speeches, entertainment, demonstrations, motion pictures, prize drawings (over \$1000 in prizes).
- 11-2 A.M.: Dancing and refreshments.

This convention is open to all persons interested in amateur radio. Admission (including banquet), \$2.25. Convention or banquet ticket separately, \$1.25 each. For tickets or information write Stanley Allen, W2CZS, 116 Poplar Street, Roselle, N. J. (telephone RO 4-2187-J).

Strays "

The expression "soup to nuts" must have originated in ham circles—from the soup in the antenna to the nuts that pound the key.

-- W3QP.

Every once in a while someone comes along with a new idea that is obvious enough (after it has been proposed) to bring forth a "Why didn't I think of that?" reaction. Such an idea is the one suggested by W9ZGD for extending the frequency variation of a variable-frequency crystal. It's hot enough to make it appear that here is the answer to variable-frequency operation with complete crystal control all the way, and we need suffer no longer from chirpy and rough e.c.o. notes. Incidentally, it allows break-in operation on one's own frequency with the crystals running all the time, and 7-Mc. crystals can be used for 30-meter control. In case you've felt there's nothing new in ham radio, start reading and have your mind changed. — EDITOR.

Extended Variable Frequency Crystal Control

Wide-Range Variation with Quartz Crystal Oscillators

BY BYRON GOODMAN, *WIJPE

wo major avenues of attack have been followed in coping with the amateur's ever-present problem of changing his operating frequency to the right spot in any particular band. One, which has become exceedingly popular in the last few years, is the use of the often-praised (and criticized!) electron-coupled oscillator, and the other employs the "conversion" exciter, which uses a low-frequency self-excited oscillator to beat with a crystal-controlled oscillator. The latter type of control has never reached any particular height of popularity, probably because of its penchant for additional frequency combinations that are sometimes confused with the desired frequency. The electron-coupled oscillator is capable of good performance, providing a reasonable amount of care is used in its construction, but there is too great a tendency for amateur constructors to overlook a few of the fine points so essential for optimum results. Even then the performance can never match that of a good crystal.

One other method of QSY has received some consideration and, from an amateur standpoint, is undoubtedly the most logical. This is the use of variable-gap crystal holders where, by changing the air gap between the holder and the crystal, the frequency of a 3.5-Mc. crystal can be changed

approximately 6 kc. If the range of variation of such a crystal could be extended to cover 100 kc. or so, it would be possible to cover the entire 14-Mc. band with only one crystal, and we would have an ideal control system. It can be done.

The Principle of Frequency Extension

Full credit for the conception of the principle goes to Mr. Keith Hayes, W9ZGD, who wrote to Headquarters suggesting the method. Not having time to try the system himself, Mr. Hayes asked us what we thought of it. That was a superfluous question, as evidenced by our dropping everything else and making a dash for the lab to toss together an experimental model.

The principle is simplicity itself, and was suggested to Mr. Hayes by work on frequency modulation. Referring to Fig. 1, two crystal oscillators, one with a fixed crystal on 3790 kc. and one with a variable-gap crystal on 3984 kc., work with their outputs on the third-harmonic frequencies. These aren't the only frequencies that will work in the system — they are simply used as examples. The third-harmonic outputs from these two oscillators are fed independently to two frequency-tripler

te frequency of a 3.5-Mc. crystal can be changed

1 One of the crystal manufacturers has recently announced a variable crystal capable of a 12-kc. variation at 3.5 Mc.

Eb.

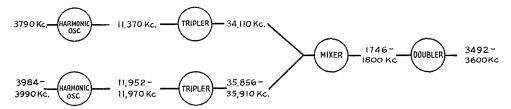



Fig. 1-A block diagram illustrating the principle of extended frequency variation. The crystal frequencies shown are not the only ones that can be used — they were selected only as examples.



Four tubes were used in the experimental version of the full-range variable-frequency crystal control unit. The two crystals can be seen at the left - the tubes are two 6A6's and two 6V6's.

stages, giving the 9th harmonics of the two crystals, or 34,110 and 35,856 kc. respectively. If this energy is mixed in a converter stage, we can obtain the beat or difference frequency of 1746 kc. The sum frequency of 69,996 kc. could also exist, but by tuning the plate circuit of the converter to 1746 kc., the "image" is completely eliminated. The 1746-kc. output can now be introduced to a doubler stage to obtain 3482-kc. output. When the variable-gap crystal is set to 3990 kc., the 9th harmonic from this oscillator becomes 35,910 kc., and the difference between this and the fixed-frequency oscillator's 9th harmonic is 1800 kc. Doubled, the 1800 kc. becomes 3600 kc., and we have a variation in our output on 80 meters of from 3500 to 3600 kc. with but one variable crystal!

It isn't necessary, of course, to use crystals with exactly the frequencies mentioned — any two 80-meter crystals (one of them variable) with a minimum frequency difference of 194 kc. would give the same result. Nor is it necessary to hold to only the use of 80-meter crystals -- 40-meter ones should work just as well, although one or both would necessarily be ground to outside the 7-Mc. band. Practically an infinite number of combinations can be worked out.

In general, it is necessary to have two crystals, one (or both) of which is a variable-frequency unit, that have a frequency difference which when multiplied by the harmonic used will give the fundamental difference frequency required. For example, any two crystals that have a difference of 200 kc. will, when worked on their 9th har-

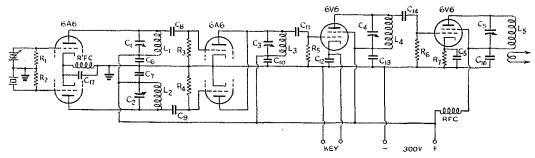


Fig. 2 — Wiring diagram of the experimental version.

 C_1 , $C_2 - 50 - \mu \mu fd$. midget variable.

- 35-μμfd. midget variable.

-- 100-μμfd. midget variable shunted by 50-μμfd. mica.

-50- $\mu\mu$ fd. midget variable shunted by 25- $\mu\mu$ fd. mica. C₅, C₇, C₁₀ — 0.002-μμfd. mica. C₈, C₉, C₁₁, C₁₄, C₁₇ — 100-μμfd. mica. C₁₂, C₁₈, C₁₈ — 0.01-μfd., 400-volt paper. R₁, R₂, R₃, R₄ — 50,000 ohms, 1-watt.

R5, R6 - 75,000 ohms, I-watt.

R₇ — 300 ohms, 1-watt. RFC — 2.5-mh. r.f. choke.

L1, L2 - 14 turns No. 20 enam., 34-inch diam., 34-inch

long.

5 turns No. 18 enam., 3/4-inch diam., 1/2-inch long. -77 turns No. 34 d.c.c., close-wound on 1-inch

diam. form.

-65 turns No. 34 d.c.c., close-wound on 34-inch diam. form.

monics, give a fundamental frequency of 9×200 or 1800 kc. For reasons to be discussed later, it is advisable to select crystals that have no harmonics within the operating range. The crystals shown in Fig. 1 will have harmonics falling outside the operating range, as would many other combinations.

If both crystals have the same temperature coefficient, the resultant drift will be exactly the same as if one crystal were used. However, by properly selecting the temperature coefficients of the two crystals used, it should be possible to obtain practically a zero coefficient as a resultant.

Perfected Break-In Keying

The major objection many amateurs have to break-in operation is the slight keying chirp that accompanies oscillator keying, particularly on the higher frequencies. Many amateurs key their oscillators satisfactorily on the 3.5- and 7-Mc. bands, but on the higher frequencies the chirp becomes accentuated and undesirable. The oscillator system just described opens up an entirely new field for perfected break-in keying. For example, the operator working on 7000-7200 or 14,000-14,400 kc. with the crystal combination mentioned above can let the crystals run continuously and key the cathode circuit of the converter stage. The crystals, running continuously with a practically constant load (the input circuits of the tripler stages), yield constant frequencies with the key up or down, but when the key is up no signal exists on the operating frequency. The crystals must, of course, run with constant frequency and have no fluctuation caused by voltage changes, since any frequency change will be accentuated in proportion to the amount that the variable range has been increased. This presents no serious problem, however, since it is relatively easy to stabilize the power supply feeding the oscillators. The

harmonics from the crystals are well outside the operating range and are not heard, except possibly as images in a superheterodyne without adequate preselection.


An Experimental Version

The photographs show the experimental model that was hurriedly thrown together to test the new system. As can be seen from the wiring diagram in Fig. 2, the two triodes of a 6A6 are used as oscillators in the so-called "harmonic oscillator" circuit, with a common cathode reactance and their plate circuits tuned to the third harmonics of the crystals. These oscillators are used to drive tripler stages (also 6A6 sections) tuned to 35 Mc. A common 35-Mc. tank circuit is used. since the selectivity of a circuit at this frequency is not so great that a good load isn't offered to both frequencies. The two outputs of the tripler stages are fed to the grid of a 6V6 converter stage, and the plate circuit of the converter is tuned to 1.75-1.8 Mc. Another 6V6 follows, to double to the 80-meter band.

With 300 volts on the plates of all tubes, enough output is obtained on 3.6 Mc. to light a flashlight lamp to half brilliancy, representing an output of about 3 watts and quite sufficient to drive any of the usual beam-power or pentode-type tubes. Keying the cathode of the 6V6 converter, no signal is heard with the key up, and the keyed signal is as rock-steady and free from chirps as any multi-stage crystal rig keyed a stage or two after the crystal stage. The 6V6 doubler following the converter draws plate current with the key up because no provision was made for fixed cut-off bias, but the cathode resistor R_7 limits the key-up current to a normal value. The power output from the converter is not too great, but it is enough to enable the following 6V6 to do a fair job of doubling to 80 meters.

(Continued on page 57)

A view under the chassis of the experimental model shows the arrangement of parts and the coils mounted on or near the condensers. A better version would include shielding of the various stages and other refinements.



An Inexpensive Electronic Key

A Compact Automatic Dot-and-Dash Unit with Manual Switching

BY GEORGE GRAMMER,* WIDF

CONTRARY to most beginners' beliefs, it is much harder to send than receive — at least after the first hurdle of learning the code has been passed. The doubter can find plenty of evidence surrounding him on any band where the art of amateur c.w. telegraphy is practiced. That's why we believe that a device such as W2ILE's electronic key ¹ offers an opportunity for every ham to put more readable code on the air — it makes sending easier. Not only that; it forces the acquisition of a "swing" that goes with the code itself. The other kind of swing is too well known to need comment.

Cost is always an important factor with a large percentage of the ham community, and it is axiomatic that the lower the cost of a thing the more use it is going to get. The key described here represents an attempt to get the cost down to a minimum without sacrificing too many of the advantages inherent in W2ILE's original model. It is presented not primarily as something to be duplicated, but in the hope that it will, as well, generate other and better ideas along manual switching lines, since manual switching is the clue to economical construction.

The basic circuit is, of course, the same as that used by W2ILE. The switching operations necessary for the selection of dots or dashes are performed by a three-pole double-throw spring switch of the type mentioned in April QST, with some modification of the mechanical arrangement for moving the springs.


Circuit Details

The circuit, shown in Fig. 1, omits a few of the functions performed by that in April QST. There

* Technical Editor.

is, for instance, no dot length control, the dot length being set permanently by means of a fixed resistor, R_5 . This reduces the flexibility somewhat, but in practice works out quite well for the range of speeds over which an amateur is likely to use the key. The provision for keeping a small charge in condensers C_1 and C_2 has also been omitted, as experience with the key showed that the lengthening of the first dot or dash was apparent only at quite slow speeds and could not be noticed at moderate and high speeds. It is no doubt still there, but it is difficult to detect. An addition to the circuit is the two-way switch, S_2 , to cut out the automatic dashes when desired, so that the key can be used as an ordinary "bug" or as a straight key with a side motion. This feature is useful for very slow sending, or to enable a visiting ham who hasn't previously used an automatic-dash key to do some operating. The two positions of S₂ close one dotted circuit at a time, leaving the other open. When the upper position is closed the dash contact springs shortcircuit the relay coil, thereby closing the external keyed circuit. The circuit will stay closed just so long as the key is in the dash position. At the same time the lower contacts of S_2 are open, disconnecting the moving dash spring from ground when the operating arm is in the neutral position; this is necessary to avoid short-circuiting the 884 plate to ground. Throwing S_2 to the other position, closing the lower contacts and opening the upper set, restores the automatic dash operation.


A number of different sensitive relays were tried, and all worked quite well. The differences between them are largely in mechanical features such as solidity of construction, ease and range of adjustment, size of contacts, and so on. The contact question should be given particular attention



Taking the same table space as an ordinary key, this "economy" version of the electronic key can be built by anyone handy with simple tools.

¹ Beecher, "Electronic Keying", QST, April, 1940.

An inside view, showing arrangement of parts on base and chassis. The switch is a standard unit removed from its regular mounting and fastened to a bracket made of sheet brass to bring it to the right height above the base.



in view of the type of circuit to be keyed; probably all the sensitive relays are best suited to keying relatively low-voltage low-current circuits since the contact spacing is not wide. For blocked-grid keying, or for center-tap keying of transmitters of moderate power, the relays can be used directly. Center-tap keying in a high-power transmitter, or primary keying, undoubtedly would necessitate a separate keying relay. In the present instance we selected a low-cost relay, since we were interested in building the key as economically as possible.

There is no built-in power supply in this model, because in many cases sufficient power to operate the key will be available from a receiver power pack, bias supply, or other low-voltage source. The tube heaters require 0.9 amp. at 6.3 volts, and the plate requirements are very modest—less than 15 ma. at 250 volts.

Construction

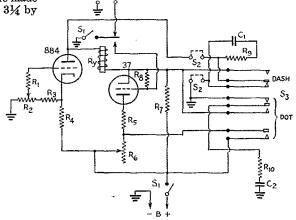
In building this key one of the objectives was to keep the dimensions small enough so that no more table, space would be occupied than is taken by an ordinary "bug." As shown in the photographs, the key mechanism is mounted on a rectangular base with a small panel. Base and panel are made of \(\frac{1}{3} \)-inch aluminum, the base measuring 314 by

6 inches and the panel $3\frac{1}{6}$ wide by 2 inches high. The panel width is slightly less than that of the base to permit the folded chassis to fit around it and come out flush with the edges of the base. The chassis is $5\frac{1}{2}$ inches long overall and the inside measurements of the folded parts are $3\frac{1}{6}$ inches wide by 2 inches high. The naterial is 1/16-inch aluminum.


On top of the chassis the speed control, R_1 , is at the front, the two tubes just behind, and the relay at the rear. The keyed-circuit contacts of the relay drop through the chassis top and make connection to a two-terminal strip on the rear folded-down edge. The dash-length control, R_6 , is mounted on the left side of the chassis near the front. Since this control does not need frequent manipulation, the shaft is sawed off and a slot cut in it for screwdriver adjustment. The two switches are on the panel.

The inside view shows how the remaining parts are fitted in. Condensers C_1 and C_2 lie on the base; the spark-absorbing resistors, R_9 and R_{10} , are soldered directly to the wire leads from the condensers. R_7 is mounted between an appropriate pair of terminals on the key switch, S_3 ; one end

Fig. 1 — Electronic key with manual switching. Tube beaters are connected in parallel. C1, C2--- 1-μfd. paper, 400-volt. R₁ — 40,000 ohms, ½-watt. R₂ — 500-ohm potentiometer. R3 -- 600 ohms, 1-watt. R4 -- 25,000 ohms, 10-watt. - 25,000 ohms, 1-watt. R_5 - 0.25-megohm potentiometer. -0.15 megohm, 1-watt. -2 megohms, $\frac{1}{2}$ -watt. $m R_8$ \cdot Ro, R10 - 100 ohms, 1/2-watt. S₁ - D.p.s.t. toggle. -Two circuit, alternate closing, toggle S2 switch. -3-pole double-throw jack switch (Yaxley No. 63). S.p.d.t. relay, to close on 1.5 ma. approximately (RCH-11-D).



KEYED CKT.



A close-up of the back of the key-lever mechanism. Made of quarter-inch square brass, this assembly mounts on the small panel.

of it is visible under the group of lugs at the rear of the switch. The other resistors are mounted inside the chassis near the tube sockets as shown, with R_4 held in place by a pair of insulated lugs on the chassis. The connecting wires between the base and chassis are bunched into a cable along the right-hand side of the base and run vertically up the rear right corner of the chassis. Base and chassis are fastened together at the rear by means of a short piece of half-inch angle brass tapped for $4{\text -}36$ screws. The clamping action of the chassis on the panel holds the assembly together at the front.

There is probably no real necessity for making the key highly compact; we were interested, however, in seeing what could be done. Any type of construction will be satisfactory since, unlike r.f. circuits, placement of parts and length of leads have no effect on the performance of the circuit.

Key Mechanism

There are many possible ways in which the necessary switching might be accomplished. The method shown here is not necessarily the best, but it represented a convenient means of obtaining the requisite number of contacts and switching action without undue mechanical complications. The haywire key pictured in April QST had two principal defects: Lack of spring tension adjustment (also a kind of spring action which does not have the right "feel"), and lack of positive centering of the key lever in the neutral position. In the present version, the former has been partially overcome by cutting out about half of each spring to make it narrower, and filing down the remaining part to make the action as light as possible. Auxiliary springs are provided on the

key levers for tension adjustment. Centering was taken care of by using a double-lever arrangement, one lever for dots and the other for dashes, so that each lever returns to the back stop independently of the other. Some operators do not care for this type of action, particularly those used to a single-lever "bug." A single-lever key having the necessary centering could be constructed along regular "bug" lines, of course; it seemed to us, however, that the double-lever scheme offered fewer constructional problems.

A small amount of facility in the use of simple metal-working tools will enable anyone to make a practicable key. A hacksaw, file, a couple of drills and a tap are about all the tools needed. The key shown here is constructed from pieces of 14-inch square brass salvaged from the junk box, plus a small amount of 1/8-inch brass rod and halfinch brass strip. A general idea of the construction can be obtained from inspection of the various photographs. The three vertical pieces which hold the assembly together are 2 inches long; the middle piece is the back stop for the levers and the two outer pieces are drilled and tapped for the adjustable front-stop and spring-adjustment screws. The horizontal members are $1\frac{1}{4}$ inches long; both are drilled for 4-36 machine screws which tap into the vertical members at top and bottom to hold the works together. The top horizontal piece is also tapped for the pivot screws, while the lower has small holes drilled in it for the pivots. The pivot screws are drilled likewise. after having been filed flat on the ends. The pivots are pieces of 1/8-inch round brass rod filed to a point on each end, with the taper smoothed off with steel wool. The pivot rods are soldered to the key arms, each of which is a 2-inch length of 1/16inch brass strip 2 inches long. The paddles and the arms which push the switch springs are pieces of 1/8-inch bakelite; insulation is necessary at the switch end because the springs are carrying voltage. The fibre piece on the switch which normally gangs all three movable springs together is cut so that only the two dot springs are coupled, leaving the dash spring independent.

The small coil springs for tension adjustment on the key mechanism are taken from tire valve insides, cut down to a suitable length to fit. These springs, as a matter of fact, have a highly-satisfactory action for keying purposes. Unfortunately, the springs on the switch still come into the picture and the action of the whole combination is not so good as that of the lever mechanism alone. We think, in fact, that it might be a good idea to discard the switch entirely and mount the contacts on the levers, but this again would introduce some other problems - including that of getting suitable small contacts. W2ILE has suggested using pivoted switch arms, thus doing away with any tension in the switch; this may be the answer, although it would be necessary to

(Continued on page 21)

A Compact 112-Mc. Station

Complete Unit for Portable or Mobile-Use

BY HOWARD C. LAWRENCE, JR..* W21UP

■400KING around for a versatile mobile and portable 2.5-meter companion to the short-lines equipment used at the home station, it was decided to convert to 112-Mc. operation a piece of 56-Mc. equipment built for similar use about two years ago. That equipment had been used extensively up to the time the new regulations went into effect and had proved very satisfactory. It had been used with a storage battery and dynamotor power supply in several different automobiles for communication with a glider, other automobiles, and power-boats, in two different power-boats for relaying news of crew and swimming races to shore, and with the 110-volt a.c. power supply at several different shore locations.

The requirements for the new equipment were essentially the same as for the old. A rig was wanted that could be used for portable and mobile use, powered by either a 6-volt storage battery or an a.c. line. Since this equipment would not be used in any one location for any great length of time, the complete station had to be as compact as possible, with a minimum of extras to be carted along when setting up. Past experience with transceivers had shown the desirability of a separate transmitter and receiver. Duplex operation had shown itself very desirable under certain conditions of operation. The power consumption had to be low to avoid excessive drain on a battery supply and to keep down the cost of the power supply used for mobile operation.

* ^04 Redman Avenue, Haddonfield, N. J.

1 .awrence, "A Compact 56-Mc. Portable-Mobile Transmitter-Receiver," QST, December, 1937.

Convenience in operation dictated that there be no vernier dials so that the band could be covered quickly; that the transmitter frequency be controlled by a single knob so that it would be easy to shift frequency to avoid QRM or to find a frequency suitable for duplex operation; that the change from send to receive be made with a single control, and that the equipment be provided with a small light to illuminate the control panel and provide sufficient illumination for filling in the log at night. All wires and controls were to be brought out on the control panel so the unit could easily be pushed back against the wall or into a corner.


Operation of the 56-Mc. version indicated that an optional internal carbon microphone voltage supply would be useful when operating from an a.c. line. It was also decided to bring out an input connection that would allow use of an external preamplifier and high quality microphone for some types of work.

The Circuit

The transmitter uses a 6J5 for the oscillator and a 41 as modulator. Shunt feed of the oscillator keeps all high voltage for this stage below the chassis. The receiver is a 6J5 "Minute Man" super-regenerative detector, transformer-coupled to a 6J5 first audio amplifier. For simplex operation the 41 modulator acts as a second audio amplifier driving a loud speaker. Only the first stage of audio amplification is used for duplex operation.

The short leads and low interelectrode capac-

The complete 112-Mc. station is only 9 inches by 6 inches by 5 inches deep. The transmitter tuning dial is on the left and the receiver dial on the right. The two knobs at the bottom of the panel control receiver volume (left) and regeneration. The power supply is brought in through a cable to the socket at the right, to permit the station's being tucked away in a corner.



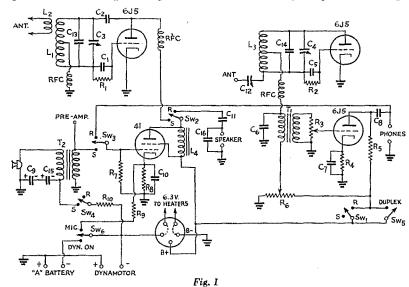
Summer revives interest in portable and mobile work, and the 112-Mc. enthusiast will have a hard time beating this little rig for simplicity and performance.

ities of the type 6J5 metal tubes make them more suitable for use as oscillators at ultra-high frequencies than the type 76 tubes originally used. The first audio amplifier uses a type 6J5 tube in order to keep the number of different types of tubes in the equipment at a minimum, thus decreasing the number of spare tubes that need be taken along on field trips. The modulator stage could use a type 6K6G tube if all octal-base type tubes were desired.

The transmitter circuit was changed slightly from the lower-frequency version to provide more efficient operation at the higher frequencies.

When the transmitter tank-circuit capacity is reduced to a point where the interelectrode capacities are a large portion of the total capacity in the tank circuit, the tube will oscillate better if these interelectrode capacities are allowed to establish the ground point on the tank circuit unhampered by a tap on the coil. For this reason the d.c. ground return of the tank circuit is made through a small r.f. choke, making the oscillator circuit essentially a Colpitts. By tapping this choke on the tank coil at a point of relatively low r.f. potential, the characteristics of the choke become less critical.

Two methods of spreading the desired tuning range over a large portion of the tuning dial were tried. The first was to reduce the capacity of the tuning condenser to a point where it was only a small portion of the total combined tube, distributed and tuning capacity in the circuit. This method was unsatisfactory for several reasons. It was necessary to split the stator plate of the



C₁ - 22-μμfd. ceramic capacitor (Centralab, RCA No. 33101).

-- 100-μμfd. mica. C2 -Cs, C4--- 15-μμfd. variable with one stator plate removed (Cardwell ZR-15-AS).

47-μμfd. ceramic (Centralab, RCA No. 33102).

C₆ — 0.002-µfd. mica. C₇, C₁₀ — 10-µfd. 25-volt electrolytic.

C₈, C₁₁ — 0.01-\(\mu\)fd. 400-volt paper. C₉, C₁₅ — 50-\(\mu\)fd. 25-volt electrolytic.

C₁₂ — 35-μμfd. compression-type adjustable (Hammarlund EC-35).

C₁₈, C₁₄ — 5.6-\(\mu\)µfd. ceramic (Centralab, RCA No. 33478). C₁₆ — 0.002-µfd. 400-volt paper. R₁ — 10.000 ohms.

R₂ - 10 megohms.

ries M).

— 0.5 megohm.

R4 - 1500 ohms, 1-watt.

R5 - 100,000 ohms, 1-watt.

- 500 ohms, 5-watt (Clarostat type 5, wire-wound). Ro - 1500 ohms.

Rz, Ro - 500,000-ohm midget po-

tentiometers (Clarostat se-

R₁₀ --- 200 ohms.

Unless otherwise noted, all resistors are 1/2-watt I.R.C. insulated type BT.

L₁ — 4 turns No. 14 enameled wire, ¾ inch inside diameter, ½ inch long. Tapped at center.

L2 - 3 turns No. 12 enameled wire, 1/2 inch inside diameter.

L₃ — 3 turns No. 14 enameled wire, 3/8 inch inside diameter, 3/8 inch long.

22-henry, 35-ma. choke (Thor-darson T18C92).

RFC — Approx. 50 turns No. 30 enam., wound on IRC 1 megohm, 1/2-watt resistor.

T1 - 3:1 audio transformer (Thordarson Type R-260).


T2 - Single-button microphone transformer (Kenyon type KR-79M).

Sw1, Sw2, Sw3, Sw4 - 4 p.d.t. rotary switch (Yaxley).

Sw5 -- S.p.s.t. toggle.

Sws - S.p.d.t. toggle.

Dotted lines on power plug indicate connections made by dynamotor power plug.



A rear view of the 112-Mc. set shows the receiver portion and modulator to the left of the shield and the transmitter on the right. Note the shield under the chassis which runs around the transmitter-tube socket and wiring.

tuning condenser to get a small-enough variable capacity without spacing the stator further away from the rotor than the construction of the condenser would allow. This left only 90° of rotation available for tuning. Cutting down the size of this tuning capacity required that the coil inductance be increased. When low tank capacities are used at these ultra-high frequencies, the leads to the tube form an appreciable part of the tank circuit inductance. This means that when the coil is mounted on the tuning capacitor and leads run from the tuning capacitor to the tube, the tuning capacitor is in effect tapped across only part of the tank coil. This reduces its tuning effect. As the size of the tuning capacitor is reduced and the inductance in the coil increased, the tuning capacitor effectively becomes connected nearer and nearer to the ends of the coil where it becomes more effective in tuning the circuit. Thus a decrease in tuning capacitor size is partially offset by the increased effectiveness of the remaining capacity, making it necessary to decrease the size of the tuning capacitor much more than world at first be suspected.

Decreasin, the tank-circuit capacity also decreases the output and stability of the oscillator. For these reasons it was decided to put a small amount of fixed capacity across the variable capacity. A small Centralab tubular ceramic capacitor was used — these capacitors have very low losses even at 112 Mc.

It was necessary to reduce the size of the transmitter grid condenser to prevent superregeneration. The value indicated should be satisfactory

for all transmitters, although it would be well to check the transmitter in this respect. If the transmitter is superregenerating, varying the position of the regeneration control on the receiver while the unit is set up for duplex operation will produce a series of chirps in the receiver as the varying receiver quench frequency beats with that of the transmitter. It is important that this grid capacitor, as well as the oscillator tube socket, be made of some low loss material.

The receiver is very much the same as the transmitter except for the plate voltage and grid-leak values. The position of the tap on the tank coil is not very critical, except that proper positioning of this tap will make up for some deficiencies of the choke. The antenna coupling capacitor, C₁₂, must be adjusted to a suitable value when the receiver is put in operation. The maximum capacity will give the best gain, although a resonant antenna will pull the receiver out of oscillation if the coupling is too great.

Construction

The complete unit is built on a 16-inch thick sheet aluminum chassis which fits into a black wrinkle-finished steel cabinet 9 inches long, 6 inches high, and 5 inches deep. The aluminum was cleaned and, after all drilling and cutting was completed, given a dull satin finish by dipping it in a solution of lye and water for a few minutes and then washing it well in clean water. All mounting bolts are equipped with lock washers to prevent their shaking loose. Care was taken to see that all resistors and capacitors are securely

supported so that they cannot vibrate and break loose. Paper capacitors that are normally supported by their leads should have short, heavy leads.

Looking at the control panel, the transmitter is on the left and the receiver on the right. The antenna terminal insulators are equipped with Fahnestock clips to make it easy to connect to the portable antenna. The toggle switch next to the transmitter tuning knob turns on all power when a storage battery is used. When using an a.c.-operated power supply, this switch selects either an external battery or the internal voltage supply for a carbon microphone. The duplex switch turns the receiver back on for duplex operation after the send-receive switch in the center of the panel is turned to the "send" position.

The four binding posts in the lower left-hand corner of the panel are for the storage battery and dynamotor when these are being used. The external microphone battery is connected to the battery terminals when one is being used during a.c. operation. The positive side of the battery is grounded as is standard practice in automobiles. Different type binding posts were used here to reduce the possibility of reversed connections; the grounded posts take a straight end of wire, while the negative terminals take a forked lug. The variable controls at the bottom of the panel are receiver volume and regeneration.

The socket in the lower right hand corner takes the power plugs. The plugs and socket are so arranged that the necessary circuit changes are automatically made when going from one type of power supply to the other. When working from the 110-volt a.c. supply the plug furnishes 6.3 volts a.c. to the heaters and the d.c. potential to the plates. The plug used with the dynamotor brings in the positive B and connects the heaters into the battery circuit as shown by the dotted lines in the circuit diagram. The negative B lead is connected to the case containing the dynamotor and filter. Drain on the high-voltage supply is about 60 ma, at 250 volts when working duplex.

One side of each of the circuits terminating in the pin jacks at the lower center of the panel is grounded. This keeps high voltages inside the cabinet and also makes it possible to use a standard three-wire telephone handset for duplex operation. Both of the microphone terminals are in the high side of the circuit. One is the input side of the microphone transformer for use with a carbon microphone, and the other is on the secondary of this transformer for use with an external preamplifier and high-quality microphone. Either the speaker or phone ground terminal is used for the other side of this circuit.

Looking inside the case, the modulation choke and modulator tube are mounted next to the transmitter shield. The first audio amplifier tube is next to the detector. The microphone transformer is mounted under the chassis.

While no control is provided for tuning the transmitting antenna, this circuit should be tuned for best results. The scheme used at this station is to build a general purpose antenna out of some flexible wire and then cut the feeders to the proper length to make them resonate with the coupling coil without any tuning capacitor. The proper length is determined by measuring the transmitter output with a simple field-strength meter consisting of a pickup coil, diode rectifier and a 0-1 milliammeter placed near the antenna, and clipping the feeders until maximum output is obtained. The antenna used most here consists of a 4-foot-long antenna fed at one end by 10-footlong spaced feeders. The feeders are in line with the antenna so that the whole thing can be put up with one support.

🤏 Strays 🤏

Why don't they sell antenna wire (and other wire too) in connected coils of 100 ft. like they do with fishing line and clothes lines so a fellow won't have to buy a 1000-foot coil just to get a few hundred feet of unbroken wire?

--- W5FGE

Here is a good one I overheard on the fivemember band: "Sorry ob, but I must QRT as my ow wants me to put the bottles I am using back in the b.c. set so she can hear FDR give a speech."

-- W80IE

A.A.R.S. Aids C.C.C. Enrollee

For Boyd, an eurollee at C.C.C. Company 363, NP-14-VA., Camp Rocky Knob, Woolwine, Va., had a pertensillar abscess which suddenly grew worse while the camp physician, Dr. Russo, was in Roanoke. The camp is located in rough mountainous country and is without telephone service, so the camp radio operator, William H. Kiblinger, contacted W3BTM at Roanoke via A.A.R.S. State Net channels. The situation was explained briefly to W3BTM, who called the doctor's residence and was informed that he was in the vicinity of Simpsons, about twenty miles from Roanoke. The long-distance telephone operator then put in a call to Simpsons, and it was learned that the doctor was already on his way back to Roanoke. Several homes along the route were contacted by long distance, and when Dr. Russo was seen driving along the highway he was halted by one of the many residents who were on the look-out for him. He went to the nearest telephone and was connected with W3BTM, via whom first aid instructions were given directly to the Commanding Officer who was at W3IFZ. The hospital orderly carried out the instructions as ordered and in a short time the doctor arrived to continue the treatment. He now has recovered completely. It required but one hour to contact the doctor and get his instructions. W3BTM (Eldridge Emswiler) is the State Net Control Station of the Virginia A.A.R.A. 'Phone Net and W3IFZ (operated by Wm. H. Kiblinger, W3HBH) is Alternate State Net Control Station for the Virginia A.A.R.S. C.W. Net. W3IFZ and W3BTM express thanks to the fellows who stood by to clear the net frequency so the emergency messages could be handled. - WSIFZ/HBH/WLQN

* WHAT THE LEAGUE IS DOING *

WEST GULF COAST ALTERNATE ELEC-TIONS

The West Gulf Division has just held a special election to choose a new alternate director to succeed W. H. Burt, W5BRC, who recently died. The new alternate is William Thomas Caswell, jr., W5BB, of Austin, Texas, who was high man in a field of five candidates. The voting was as follows:

Mr. Caswell	151	vote
Carter L. Simpson, W5CEZ	97	**
David H. Calk, W5BHO	78	**
Fred L. Mason, W5CCB	33	**
James F. Manship, W5ALE	23	**

Mr. Caswell, a past president of the Austin Radio Club, is manager of the Austin Cotton Gin. W5BB is a well-known DX man, being a member of the DXCC and, of course, WAS and WAC. Although only 23 years of age, he has been an active ham since 1929. His term of office runs until the first of 1943.

BOARD MEETING

THE Board of Directors of A.R.R.L. will hold its annual meeting in Hartford the end of May. Members are cordially invited to write their directors their opinions on pending questions and any suggestions they may have for the betterment of amateur radio.

Most of the items so far on the agenda relate to internal matters of government. A president and a vice-president are to be elected at this year's meeting. The Pacific-Southwestern convention has proposed that the constitution be amended to provide that the president and vice-president be chosen from amongst the division directors. rather than being separate officers, so that some directors will serve both as the representative of his division and as the president of the League, and similarly for the vice-president. It is proposed to simplify the by-laws relating to the eligibility of the Canadian General Manager by simply saying that the same requirements apply as in the case of the U.S. directors, rather than repeating the rules in detail. Mr. McCargar proposes that b.c.l. servicemen be declared eligible to the Board provided they do not service or handle amateur equipment. The Secretary suggests that when no eligible candidate is named in director elections and it is necessary to repeat the solicitation, the procedure be done three months later instead of two months as at present specified, inasmuch as QST's publication date does not make it possible to begin the procedure two months after the original solicitation.

Mr. Mathews will present an application from

the Chicago Area Radio Club Council to hold a national convention in Chicago in 1941. The Pacific-Southwestern convention proposes that each affiliated club and/or A.R.R.L. section be authorized to send to division conventions one delegate for each 25 club or League members, authorized to speak for the clubs.

There will doubtless be a number of suggestions about amateur regulations from the Planning Committee. We do not yet know what these will be. There will be a question whether the Planning Committee should be continued. There will be a proposal to double the 14-Mc. 'phone allocation, and there will probably be some discussion of 7-Mc. 'phone. One item of which we are certain is that the Board will examine the desirability of asking F.C.C. to open portions of the 56-and 28-Mc. bands to frequency modulation.

The Board of course will also be occupied with hearing the reports of its officers and committees, as well as receiving reports and suggestions from each director. As we write, it is nearly two months until the meeting, so there will doubtless be additional proposals as the date approaches.

WASHINGTON NOTES

The time has come for us all to drop the old punctuation marks for period and comma, and to use the new Cairo marks. (The new period is the old comma; the new comma is the old exclamation mark; and there is now no exclamation mark!) Although only the unchanged interrogation point appears in the amateur copying test, other marks may appear in the sending test, and F.C.C. now require knowledge of the new marks where they appear in examinations. They are in fact coming into general adoption and it is our considered opinion that amateur radio from now on should use only the new marks.

Modifying what we say in the *License Manual*, an applicant for Class A may not take the examination until he has actually served a minimum of a year as a licensed amateur within the last five years (or has held a commercial extra first). It used to be different but was changed when our rules were last overhauled. See Sec. 151.01, which now reads in terms of who is "eligible to apply".

The address of the St. Paul office of the F.C.C. has been changed to 208 Uptown P.O. & Federal Courts Building. The Los Angeles office has moved to 1749 Federal Bldg.

It is not true that F.C.C. is reserving the right to change or cancel our present 112- and 224-Mc. bands without hearing or notice. They stuck that label on these bands when they assigned them tentatively to us in advance of their general u.h.f. allocation. After the latter job was done, in April of 1939, our assignments became definitive, not tentative, and the notation about reserved rights was washed out some months ago, so that these bands have the same status as the other ham bands.

Some confusion is existing about the meaning of a new question recently appearing in the Class-B examination, requiring one to name two basically-different and commonly-used methods of modulation. Everybody being f.m.-minded, there is a temptation to answer this question in terms of amplitude modulation and frequency modulation. But it seems to us that, as the question asks for methods and not for types, a better answer would be plate modulation and grid modulation.

AN ANALYSIS OF ELECTIONS

A.R.R.L. elections by members who are not licensed amateurs at the time of voting has now reached very small proportions. We made an analysis of the 1939 elections which showed that only 2.5 per cent of the voting was done by nonlicensed amateurs. You may be interested in the figures:

Division	Amateur Votes	Per Cent	Non-licensed Member Votes	Per Cent
Canada	530	98.3	9	1.7
Atlantic	732	95.2	35	4.8
Dakota	175	98.3	3	1.7
Midwest	340	98.8	4	1.2
Southeastern.	231	99.5	1	0.5
Total	2008	97.5	52	2.5

U.H.F. Contest and Relay—May 17th-18th

The Contest Period: May 17th (Saturday), 3 P.M. local time, to May 18th (Sunday), 7.59 P.M. local time.

Scoring of Contacts: List all different stations worked in the contest period, and beside the calls show the *location* of the stations obtained as you work them for the claimed points. Contact points depend on the transmitter frequency of the station for which the claim is entered, and the distance covered, in line with the table below:

Distance of Number of Points Score, for Contacts
Station Worked Using Transmitter on
56-60 Mc. 118-116 Mc. Above 224 Mc.

	00 00 m.c.	IIN-IIU MIC.	110000 224 10
Under 25 miles	. 1	2	10
25 to 75 miles	. 2	4	20
75 to 250 miles	. 5	10	50
Over 250 miles	. 10	20	100

Scoring Message Credits: All contacts must be on frequencies assigned amateurs by the F.C.C. To the contact points computed as above may be added points for message copies submitted, which show proper handling data such as the station from which message was received, station to which the message was sent by radio, and the time and date of each such transfer of acknowledgments of receipt between stations. The call of the reporting amateur should of course be indicated on each message, too.

For originating and sending a test message of approximately five to ten words, specifically addressed to remote sections of the country and submitting copy with handling data (but one such message per station may receive credit) ——10 points.

For relaying such messages away from the starting point toward destination and submitting full copies (1 for receiving by radio, 2 for relay onward) — 3 points.

Reply and 3rd party messages relayed, with copies submitted, also count as just explained, but for originating stations, but — 1 point.

Field Multiplier: Operators at field locations, under portable designation, may multiply the sum of their contact and relaying scores by two.

Three successful u.h.f. Contests have been held. With May a month of traditional u.h.f. DX and success, we hope to see new gaps bridged, longer relay routes — and Marathon points and success and fun for everybody.

C.w. is recommended for accurate copy on the messages, and to insure identification of your signal under difficulties at distant points. Scoring is the same for either 'phone or c.w. After you get your test message off, the aim is to work as many as possible, and push other test communications on their way in a responsible manner. The u.h.f.'s are capable of fine Emergency Communication utilization, and those with relay experience are better prepared to work creditably in a pinch than other amateurs. For a sample message, see p. 33, Sept. 1939 QST, or the Operating An Amateur Radio Station booklet or Handbook.

If you transmit in a different u.h.f. band, the same station may be worked more than once to count in the contact score. 2½-meter work began to come forward more rapidly with the February activity, and routes on this frequency will soon vie with the 5-meter results in some parts of the nation. All amateurs are invited to try the u.h.f.'s and stick a separate rig there for the summer. Fun and results are now assured, and informal week end work will assure happy results for everybody. Above all, don't miss the May 17th-18th u.h.f. Contest. Many more states should be represented in the reports. (Special

medallions are to be engraved at the end of 1940 for the fellows working most states. See p. 23, Jan. QST.) Be sure we get your report, with claimed score and message copies, promptly after the May Contest-Relay. Originally set for May 11th-12th, the schedule has been changed to May 17th-18th, to avoid falling on the same date as the Hudson Division Convention.

-F.E.H.

An Inexpensive Electronic Key

(Continued from page 14)

build the switch since nothing of the sort is available ready-made. Although the key shown here is entirely practicable, its "feel" is not exactly like that of a regular "bug," and there is need for a good, easily constructed design which would simulate bug action as closely as possible. Since no two operators like the same kind of action—and have pretty violent opinions about the merits of their own pet adjustments—it is desirable to provide as wide a range of adjustment as possible. Some good suggestions along these lines would be welcome.

Operating

It is not hard to learn to operate an electronic key, despite the fact that most fellows who are used to regular bug keys get badly mixed up on the first attempt or two. About an hour's practice, however, is enough to get the hang of the key, and after that making dashes by hand seems like hard work. Those who have the most trouble are the ones who have the habit of making speedy dots and slow dashes; their timing is all wrong in the first place. And learning to send on an electronic key is almost 100% a matter of correct timing.

The dash-length adjustment should be made with the key set for a moderate rate of speed. One dash plus a space is equal to two dots plus the two spaces associated with them, so in a given period of time the key should make just half as many dashes as it does dots. R_6 should be adjusted to give this timing. After that, regulating the speed is simply a matter of setting R_2 . With the constants given, the speed range is approximately from 20 to 40 words per minute. A higher or lower "B" voltage will change the range somewhat, but does not otherwise affect the operation of the key.

Possibly the most important adjustment to be made is that of the key and switching mechanism. The stops on the levers can be set for whatever length of paddle are suits the operator; similarly with the adjustable tension springs. From then on it is a matter of getting the switch springs to make contact at the right time, preventing too much "follow" on the part of the springs so that the contacts do not stay closed too long when a lever is released, and similar individual adjust-

ments which will make for best operation. It will be necessary to spend some time bending the front and back contact springs back and forth before the happy medium is reached. Specific instructions are of little value, since personal preferences determine the sort of action that is wanted. But once the right adjustment is found and the operation of the key mastered, sending good clean code becomes practically automatic. And higher speeds are easier to attain.

★ New Receiving Tubes

;S *

SYLVANIA recently announced several additions to their Loktal tube line. The 1232, a high mutual conductance tube designed primarily for television, is now identified as the 7G7/1232.

The additions include the 7B4, a single-ended high-mu triode similar to the type 6F5G; the 7J7, a triode-hexode converter somewhat similar to the 6J8G; and the 7L7, a single-ended triple-grid amplifier resembling the 7G7/1232 except for lower heater current and mutual conductance.

As with all Loktal tubes, the nominal heater-voltage rating of 7.0 volts corresponds to a 130-volt line condition—the normal 6.3-volt rating of the heater corresponds to a line voltage of 117.

7B4 High-Mu Triode

6.3	6.3 volts
0.30	0.30 ampere
100	250 volts
- 1	- 2 volts
0.5	0.9 ma.
85,000	66,000 ohms
1175	$1500 \mu \mathrm{mhos}$
100	100
	0.30 100 - 1 0.5 85,000 1175

7.37 Triode-Hexode Converter

Heater voltage	6.3	6.3 volts
Heater current	0.30	0.30 ampere
Plate voltage (hexode)	100	250 volts
Osc. plate voltage (triode)	100	*250 volts
Screen voltage (hexode)	100	100 volts
Control grid voltage (hexode)	- 3	- 3 volts
Osc. grid resistor (triode)		$50,000 \mathrm{~ohms}$
Plate current (hexode)	1.1	1.3 ma.
Screen current (hexode)		2.9 ma.
Osc. plate current (triode)	3.7	5.4 ma.
Osc. grid current (triode)	0.3	0.4 ma.
Plate resistance (hexode)	0.3	1.5 megohm
Conversion conductance	260	300 µmhos
Conversion conductance $(E_{c_1} = -20) \dots$	2	$2 \mu \text{mhos}$
Total cathode current	8.2	10 ma.

Triode Characteristics

Plate voltage	150 volts
Grid voltage	- 3 volts
Plate current	7.5 ma.
Plate resistance	10,400 ohms
Mutual conductance (approx.)	1350 µmhos
Amplification	

* Applied through 20,000 chms series resistance properly bypassed.

(Continued on page 102)

The YL's Unite!

The Story of the Young Ladies' Radio League

BY ANITA CALCAGNI BIEN, WSTAY, AND ENID CARTER, W9NBX

Lt was that lace-bordered ad for "Two Hundred Meters and Down" in May 1939 QST that started the whole thing. It got W7FWB curious, and just a little bit annoyed. So she sat down and wrote a letter to the editor. "How many YL key-twitchers are there?" she demanded. "Nobody seems to know, but I think we could tell." And she went on to ask YL's everywhere to write to her, telling her all about themselves.

The result is the YLRL — the Young Ladies' Radio League. Little did W7FWB dream, when she suggested "Perhaps we can band ourselves together in a YLRL or something," that the organization would materialize and grow to its present grand estate. From its inception, the YLRL has been fairly pulsating with activity.

The actual organization date was October, 1939. It was then that the Constitution was adopted and temporary officers elected. The officers at present are:

President - Ethel Smith, W7FWB, Wenatchee, Wash.

Vice-Pres. and Activities Mgr. — Carol Keating, W9WWP, Chicago, Ill.

Secretary - Enid Carter, W9NBX, Bowbells, N.D.

Publicity Chairman - Anita Bien, W8TAY, Cleveland, Ohio.

District Chairmen:

WIGQT — Lida King, Holyoke, Mass. W2IXY — Dorothy Hall, Springfield, N. Y. W3FXZ — Mary LeVan, Oreland, Pa.

W4DAI — Mrs. E. F. Sanford, Buchanan,

W5DEW — Mary Palmer, Port Arthur, Texas W6RGX — Genevieve Capstaff, Van Nuys,

Calif. W7FWB — YLRL President

W8SBB — Mary Stocking, Cleveland Heights,

W9CHD — Lenore Kingston, Chicago, Ill.

A low yearly membership fee (the girls have proved their optimism by paying 2 to 4 years' dues in advance!) has boosted the roster to 71 paid members in a few months' time. Thirty states, plus Alaska, Canada, Puerto Rico and Hawaii, contribute to this enrollment. Requests from club-minded individuals are constantly pouring into Bowbells, N. D., from points East, West, North and South. International recognition and A.R.R.L. affiliation are being sought.

The first monthly news sheet was published in November. From a wide variety of names submitted, the girls chose "YL Harmonics." (The OM's offered such helpful suggestions as "Parasitic Oscillations" and "Spurious Radiations"!) The paper contains district news, Personality



Loretta Ensor, W9UA, Olathe, Kansas. Active since 1923, first YL to span the Pacific, she is best known through W9BSP's code lessons on 160.



Carrie Jones, W9ILH, Alton, Ill. An outstanding "traffic man, one of the faster c.w. ops, active on Trunk Line "G."



Carol Keating, W9WWP, Urbana, Ill. Vice-president and activities manager of YLRL. Another "c.w. only" gal and a crack op.







Lida King, W1GQT, Holyoke, Mass. First District Chairman of YLRL. Performed emergency work in 1936 New England floods.

Lenore Kingston, W9CHD, Chieago. Ninth District Chairman of YLRL. Well-known NBC radio actress ("Affairs of Anthony") and model.

Mary Palmer, W5DEW, Port Arthur, Texas. Fifth District Chairman of YLRL. The "Texas Dewdrop," widely known on 10-meter 'phone.

Parades, lists of new members, donations, contests, QSO Parties, requests and explanations of various radio items, etc., with all members cooperating, especially the district chairmen.

The girls have their own net, with spot frequencies and control stations on 40 and 80 meters. Similar operation on all bands is planned. On file in the club headquarters are pictures of members, abstracts covering personal information, characteristics, accomplishments, experiences and affiliations, plus a record of operators' equipment and power for regular and emergency operation. One YL, after filling out the lengthy questionnaire, facetiously offered to supply even her finger prints.

The ordinary feminine reluctance to reveal ages was not evident in the Ladies' League. While amateur radio embraces the younger and the older generation and all creeds, races and professions, a surprising revelation was the wide divergence of ages in the YLRL—13 to 73. Our 13-year-old member, W9HIG—Jerry Burgett of Flaxton, N. D.—rivals Marjory Allingham, W7HER,

What is the YLRL? Well, it seems to be an association of YL's banded together for purposes of mutual protection, admiration and assistance. What is a YL? Apparently, by the new definition, any feminine radio amateur regardless of age or marital condition. (But not regardless of sex: one New England ham of undoubted masculinity found that out when, trading on his feminine-sounding name, he managed to sneak inside the sacred portals of YLRL membership. When his true nature was revealed he was ignominiously expelled by the frilly seat of his disguise!) Anyway, whatever they're called - YL's, XYL's or OW's - we love 'em, and to prove it here is their story.

who likewise received her license at the same age. Jerry runs 3 watts on 80 meters and gets out remarkably well. The activities of our senior member command our highest respect and are an inspiration to us all; were it not for her modesty her experiences might furnish an interesting story. The average age is thirty. The president, vice-president and secretary all grace the twenties.

Unmarried leaguers total 39%, with most of them attending colleges or acting as teachers. W1KUI, Ellen Hastings, is a physics teacher and all-around outdoor girl, and no doubt found the exams a simpler matter than most of us. Other single girls' occupations are: secretaries, clerks, cashier, interior decorator, nurses, office manager, etc. The married 61% comprise housewives, secretaries, ex-teachers and active teachers, telephone operators, cosmetologists, Clerk of the Superior Court and other varied pursuits.

Lenore Kingston, W9CHD, and Genevieve Capstaff, W6RGX, are doubly radio-minded, both being radio actresses and also good district chairmen. Lenore leads a dual life as June Daly in the "Affairs of Anthony," an NBC Blue Network presentation, but still finds time to be interested in golfing, sewing and making recordings. Genevieve's double life is being the XYL of an NBC engineer, and she likes ranching when she isn't busy adding to her file of 6th district YL ops — which now totals almost 100, by the way. California will soon far outdistance Ohio in League representation, if Genevieve has her way.

The versatility of the girls doesn't cease in their being good students, homemakers and mothers, as well as good operators — which bears out the fact that the busiest persons are always so well organized that they can still find time to accomplish more things. Many find added recreational diversion in other fields. Among the hobbies listed are:

Skating: VE4VO, W7EIU, W9JWJ, Swimming:







Enid Carter, W9NBX, hard-working secretary-treasurer of YLRL, coauthor of the article, Also editor of "YL Harmonics." A.A.R.S. and O.R.S.

Dot Fitts, VE4VO, Calgary, Alta. An enthusiastic Canadian member, she reports photography is keeping the VE gang together in lieu of ham radio.

Dorothy Hall, W2IXY, Springfield, L. I., N. Y. Second District Chairman of YLRL. Known the world over, she recently worked KC4USC

W1FRO, W1KUI, W5IRS, W8TLE, W9EXM. Bicycling: W8TLE, W9JWJ, VE4VO. Riding: W5IRS. Tennis: W9ZTU. Lida King, W1GQT, is a typical New England sports girl, fond of hiking, swimming, skiing, bike riding, etc. W7FWB is interested in woodcarving, as is also W9ZWL. Philately: W9WWP, W9OUD, W1MCW. W1FTJ and W9NLW -- so send them commemoratives. Farm managing for W9UA. W1KUI likes raising chrysanthemums. Photography is, however, her chief pastime, which hobby is shared by W1BDN, W5GXT, W8PZA, W9DBD, W9WWP and others, some of them going in for movie cameras. Gardening: W1BDN, W2FKA, and W9LW, with flowers specified by W9OWQ. Badminton and bridge: VE2HI, Birds: W1BDN. Pencil drawing: W9AFK. Arts and crafts: W9JWJ and W7HDS. Cryptography: W3AKB W5GXT. W9OUD also likes cipher busting, plus dancing. Music: W1FRO, W4GFO, VE2HI and W9JWJ. Numismatics: W1FTJ. Flying: W1FRO and W8NAL. Carmella has also experimented with and built radio-controlled model planes. Boats, canoes or outboard motoring: W1FRO, W2FKA, W8TLE, VE2HI. Dogs: W9OUD. Incidentally, Letha was the only girl who had the temerity or thoughtfulness to mention cooking as a hobby, although W9EXM likes to collect recipes (what girl hasn't more than she will ever use!) and W9WWP is studying to be a dietitian. Bowling: W9ZTU, W5IRS, W7HDS. Poetry: W9JWJ. Model trains: W1FTJ. W8SBB is going to art school to learn to be an architect. W8TPZ is Assistant Editor of "Mike & Key," a publication of the Greater Cincinnati Amateur Radio Ass'n, a real live coördinated group.

A QSO with any of these operators should not lack for a conversational topic.

Despite all the funning about women liking to talk, three-fourths of the YL's are on c.w. Code operation comes easier for one who has gained a sense of rhythm through music appreciation or typing, and since many have learned such coordination this has aided immeasurably in their good code operation. A listening ear on the 'phone bands will convince you, too, that the

girls can also hand you a critical report and know something about peaks, sidebands and modulation. One of the most consistent signals on 20-meter 'phone emanates from W5DEW's shack. She puts out a real "sock" morning, noon and night. Mary has just been appointed 5th district chairman, and it is a one-sided bet that the YLRL will be hearing from girls in foreign countries, since Mary is on their side.

While the science of electricity is easier for the average male mind to assimilate, the girls must have a high order of intelligence to begin with due to the isolation of such theory from the ordinary feminine routine of work. Many of the boys, however, are unaware how rapidly the YL contingent is gaining momentum.

W9EXM, Emily Schuette (Frenchy) of Kenosha, Wisconsin, has organized a YL Keno Club, and part of the time is spent teaching the women code practice.

Loretta Ensor, W9UA, is kept busy at W9BSP (her brother's station) giving code lessons. This



WHO KNOWS WHAT THE FUTURE MAY HOLD?

is one of A.R.R.L.'s leading code practice stations and dates back to 1917. (1903 kc., girls, 7:30–8:30 C.S.T.) W9UA is also said to have been the first woman to work across the Pacific by amateur radio, and has been active since 1923.

Among the remarkable personalities in the YLRL is Mrs. Mamie Hamilton, W9OWQ ("Our Wonderful Queen" is the slogan with which she has been tagged). Six years ago, at the age of 50, after the tragic loss of her two operator sons, she decided to take up their hobby, and has become a successful "ham." She has worked enough countries for DXCC eligibility.

While the average YLRL member is a comparative newcomer and still has her biggest thrills and best DX ahead of her, the League's ranks are bolstered by the following early licensees:

May Smith, W1BDN, is unquestionably the senior operator in point of years of radio experience. She is a pioneer experimenter, having been encouraged by her brother, W1HPM. Since



Ethel Smith, W7FWB, Wenatchee, Wash. President and founder of YLRL. It was her letter in QST that inspired the organization.

becoming licensed, in 1920, she has never ceased having an avid interest in radio development and experimentation. (W1HPM was instrumental in restoring the old Smythe Tower, the stone tower for the Manchester Radio Club. W3MY, May's nephew, has been doing the instrument installation work at the tower.)

Gertrude Palacek Roddy, W8CKH, is believed



*--GOOD STUDENTS, HOMEMAKERS AND MOTHERS -AS WELL AS GOOD OPERATORS

to have been the first licensed YL ham in northern Ohio, if not of all Ohio, and has operated c.w. since 1929. She has been off the air for several years but is resuming operation soon.

W9RNO, W3AKB, W6RGX, W9ILH, W9OUD, W9OWQ and VE2HI have all possessed the coveted "ticket" longer than the average YL ham.

An analysis based on about 46 questionnaires shows the following division of operators:

Class "A," 22%; Class "B," 63%; Class "C," 15%

Many of the girls hold A-1 Certificates. W8NCJ has copied the Navy Day Message 100% for two successive years.

A breakdown of time spent on the air shows the following allocation:

DX, 14%; Traffic, 20%; Rag Chewing, 66%

The Rag Chewers' Certificates weren't gained by talking about their "operations" or their neighbors' children, either. Chief title claimants: W1FOF, W9DBD and W1GQT.

The DX group is perhaps more venturesome, and the resultant pleasure wholly compensates for the constant dial turning, ear straining, etc. W9OWQ holds a 210DX certificate. W1FTJ admits 60% of her time is spent DX hunting.



May L. Smith, W1BDN, Manchester, N. H. Well-known old-timer in amateur radio, first licensed in 1920, still an avid experimenter.



Ella Christensen, K6ROJ, Kukuihaele, T. H. The first YLRL member in Hawaii, her big accomplishment is WAS in 29 days on 28-Mc. 'phone.

W9UA earned WAC and WAS before certificates were issued for such merit.

WAS Certificate holders include W1FTJ, W8NCJ, W8PZA, W9LW, W9OWQ, W9OUD, W9RNO, W9WWP, K4EZR and K6ROJ. Eleanor Christensen, K6ROJ, licensed only a few months, worked 47 states in 20 days and took 9 more days to get Vermont, having then snagged



Anita Bien, W8TAY, Cleveland, Ohio. Publicity chairman of YLRL, co-author of the article. Also active in the Cuyahoga Radio Association.

48 states in 29 days on 10 meters — a real accomplishment, using only 40 watts. W2FKA lacks Nevada. W8SFJ needs one more state and W9JWJ almost has her WAS.

WAC certificates have been presented to W8PZA, W9LW and W9OWQ. W2FKA lacks only Asia. W9LW, who has a kilowatt, says 45% of her time is spent looking for DX and she certainly gets it.

Our traffic handlers are the busiest girls of all. Those spending 25% or more of their time on the air in such work are the following:

W1BDN 25% OPS W8PZA 50% — W9NBX 45% ORS W1FTJ — ORS W8SJF 75% ORS W90UD 45% ORS W3AKB 80% ORS W9AFK 30% — W9ZWL 90% ORS W3FXZ — ORS W9CHD 30% ORS VE2HI* — ORS

W5GXT 30% — W9ILH 30% ORS K4EZR 25% — W8NAL 90% — W8NCJ — ORS (W1FRO is ex-ORS)

Several of the girls are on more than one State Net and also ably handle numerous Trunk Line operations. WSSJF has lately been a consistent leader in the traffic handling of the Central Division.

The following YL's are members of the A.A.R.S., affiliated with the Signal Corps: W3AKB, W5GXT, W7FWB, W8NAL, W8PZA, W9AFK, W9ILH, W9NBX, W9OUD and W9ZWL. (Notice to single girls: 'Tis said that Flora, W6EK, met her OM while he was operating W6ZG-WLV on an A.A.R.S. Corps Net.)

Certificates for Public Service have been earned by many of the girls. Emergency coördination of some of these women is already case history. We cite a few operators deserving of special commendation:

W3AKB, Assistant Section Communications Manager in charge of Emergency Organization, Eastern Pa., Route Manager, and Manager of Trunk Line C, holds the Public Service Certificate. Fran has the added ability to break down Army ciphers expertly. She is a very active A.R.R.L. worker with her ace traffic station.

Letha, W9OUD, has been a very busy Section Communications Manager (Missouri) since her election in 1937, and is one of the few girls so honored. She is also Manager of Trunk Line B, her Midwest Division coöperating splendidly. Letha, too, holds PSC.

Carrie, W9ILH, is busy on Trunk Line G and is an experienced, fast operator. She is also the proud possessor of the Public Service Certificate.

W9WWP, W1FTJ and W1BDN have also assisted in emergency disaster work. Alice, W1FRO, relayed news to the *Union-Leader* of Manchester from Boston during the 1936 Flood. Lida, W1GQT, First District Chairman, was



L. Eloise ("Cookie") Cook, W1FOF, Springfield, Mass. In charge of Y1.RL meeting room at N. E. Division's Worcester (April) Convention.



Letha Allendorf, W9OUD, Joplin, Mo. S.C.M., manager of TL-B, NCS-2 in A.A.R.S., an outstanding amateur by any criterion.



Mrs. E. C. Hamilton, W9OWQ, Sedalia, Mo. "Our Wonderful Queen" works c.w. only and has much outstanding DX to her credit.

^{*} Now inactive.

active on 80 meters in the same flood. Many YL's were active in relay work, but Dot and Cookie did outstanding work. W1FOF, assisted by Guardsmen, is credited with having passed 571 messages in this disaster, maintaining vital contacts. This proves she doesn't always ragchew 100% of her time.

Second District Chairman Dorothy Hall, W2IXY, has done some notable radio work. Of national magazine and "Hobby Lobby" fame, she is well known for her alert operating and maintaining skeds with DX stations, and for having picked up the plea of the starved descendants of the "Bounty" mutineers on lonely and isolated Pitcairn Island. Through the British Admiralty she got a food ship rushed to Pitcairn and later kept regular schedules with the island's station, VR6AY. When their transmitter broke down, she contacted NY2AE in Panama, and the boys there repaired the Pitcairn transmitter and it was returned to Andrew Young through the kindness of Captain Johnson of the "Yankee." In the meantime, however, the British Government had perforce laid down the QRT rules on transmitting. W2IXY is also the first licensed YL ham to have contacted KC4USC, the Byrd expedition now at the South Pole.

The "quiz" failed to request percentage of time spent in experimentation, yet the following operators volunteered this information: W9OUD and W1BDN are on 5 meters, while W1KUI and W7HDS are learning the mysteries of both 2½ and 5 meters. The latter — Lizette Wolf of Cheyenne, Wyoming — first served as a listening post for some of the OM's last summer and got bit by the bug, so she decided to supply the missing link — that much-needed 7th District u.h.f. QSO — for the boys and girls working all districts. She claims she will hole in on the highest mountain and make the men step lively. Lizette holds a Second-Class radiotelephone license as well as her Class-A.

What made these girls radio-minded? How did they get interested enough to obtain tickets? Most of the girls followed suit since their OM's had licenses. Many of them, however, failed to get interested until their friends or relatives got on 'phone, although a few were intrigued with the dits and dahs sent out by the boys and, rather than become c.w. radio widows, decided to learn code also. Some girls got their licenses just to show their friends and hubbies that they could pass the exams, others to win bets. Some talked to boys at various stations, with friendships and lessons following. (Hams are very cooperative!) Rather than remain the "second harmonics" in the shacks, the girls prefer to have their own operators' licenses, and most of them their own station license as well. Some of the girls went to radio schools, either alone or with their boy friends or relatives, while the majority like W9FRR started from scratch, using the License Manual,



A.R.R.L. Handbook and some OM's help. W9ZWL, President of the Aberdeen Amateur Radio Association, got interested at the gigantic balloon ascension at Rapid City in 1935, when she met several NBC engineers. Then W2LV taught her code, and W9TOP the theory. She is now planning for the 1940 South Dakota State Convention.

The OM's will be glad to take a bow for these licensed XYL's in their shacks: W1FTJ/BFT (the latter the OM); W1GQT/EVZ; W1MCW/CRU; W2KUG/IOF; W4GFO/FCU; W6QOG/MBD; W6RGX/ex-2CDQ; W6SGD/RWW; W7EIU/AUH; W7HDS/EUZ; W8CKH/8PI ex-8DJV and W3RD; W8NCJ/NCJ; W8PZA ex-7FKS/8PWY ex-7UJ; W8SJF/ex-op; W8TAY/SSV; W8TLE/DQZ; W8TPZ/ticket on way; W9AFK/ZKL; W9CHB/YOO; W9EXM/BOB; W9FRR/AKJ; W9ILH/ICN; W9NBX/ERR; W9ZTU/ZTU; W9ZWL/YQR; K4EZR/K4FKC; and K6ROJ/K6OQM.

W6SGD's husband, W6RWW, has been ill and is trying to work a YL in every state. W9SEB in Pierre, S. D., is trying the same stunt, as are many of the YLRL'ers. We wonder which girl will be the first to earn "WYLAS" and "WYLAC" (worked YL All States and All Continents)?

Whether it is a one-watt or one-kilowatt signal you tune in, you are going to hear from the YLRL members, for a CQ means each member is bearing in mind the slogan of the vice-president, W9WWP—"We Women Persist"!

Strays 🐒

A coating of finger-nail polish thinned down with cuticle remover will lower the frequency of a crystal in no uncertain terms. If the first coat is too thick, a light application of the emery board will bring it to the frequency desired. No effect upon strength of oscillation has been noticed.

- W4DMC



Larry Barton, W6OCH, can afford to relax after having run up a score of 1,287,000 on 'phone in the Contest. The receiver is an RME-69 with DB-20 preselector, and the transmitter is a kilowatt rig. The control unit on the table carries five variable-frequency crystals to cover 20 and the first 150 kc. of the 10-meter 'phone band, switches for selecting any one of five antenna systems, transmitter on-off switches, and a modulation indicator.

The Battle of the Sixes

Or, "California Here I Come"

Any ideas of fun in the annual DX soirce seemed to get more remote as additional rules were applied and the scoring system became more complicated. With continental European stations barred from the contest as well as French and British colonies, it looked as though DX would be nothing but happy memories of better days gone by.

However, with the revamped rules there was still plenty to do and when the scores started rolling in it was apparent from the start that the West Coast arose as in unison and made good their threat, "Give us a contest without Europe and 80 meters and we'll show you!" Take a squint at the highest scores reported so far and you will note without too careful examination that those were no idle words.

With Century Club leader "Doc" Stuart, W6GRL, at the head of the pack the boys in the Sixth district really went to town. W6GRL didn't call a halt until he added and multiplied to the tune of two and one-half million points! As the scoring system differed from previous


HIGH SCORES*

C.W.	W6RMT 743,690
W6GRL 2,500,000	W8OQF 738,000
W6QD 1,800,000	W3FQP 733,000
W6VB 1,700,000	W5BRR 675,000
W6HJT 1,700,000	W6EAK 653,000
W6ITY 1,547,200	
W60EG 1,500,000	
W3CHE 1,440,000	
W3EMM 1,382,000	
W2UK 1,303,000	
TTT ITT I CONT ORG	
W4ECI 1,225,000	'Phone
W4ECI 1,225,000 W6MUS 1,172,000	
	W6OCH 1,287,600
W6MUS 1,172,000	W6OCH 1,287,600 W6ITH 843,000
W6MUS 1,172,000 W8LEC 1,094,000	W60CH 1,287,600 W6ITH 843,000 W6NNR 840,000
W6MUS 1,172,000 W8LEC 1,094,000 W5KC 1,015,000	W6OCH 1,287,600 W6ITH 843,000 W6NNR 840,000 W4EEE 822,000
W6MUS 1,172,000 W8LEC 1,094,000 W5KC 1,015,000 W3BES 897,000	W60CH 1,287,600 W61TH 843,000 W6NNR 840,000 W4EEE 822,000 W6AM 775,000
W6MUS 1,172,000 W8LEC 1,094,000 W5KC 1,015,000 W3BES 897,000 W9IU 894,000	W6OCH 1,287,600 W6ITH 843,000 W6NNR 840,000 W4EEE 822,000 W6AM 775,000 W6EJC 731,895
W6MUS 1,172,000 W8LEC 1,094,000 W5KC 1,015,000 W3BES 897,000 W9IU 894,000 W8BTI 885,000	W6OCH 1,287,600 W6ITH 843,000 W6NNR 840,000 W4EEE 822,000 W6AM 775,000 W6EJC 731,895 W6NHK 655,000

*Scores not checked. Final accurate scores will be published with the final writeup of this contest.

W6QD has a station built for results and operating efficiency. The operating table carries the X-EC frequency-control unit, the NC101X receiver and various control switches. The transmitter winds up with a pair of 250TL's driven by a 250TH on either 10 or 40—another final amplifier, permanently on 14 Mc., is cut in for 20-meter operation. The plate voltage is on both finals all of the time and switching is done in the filament circuits. Another driver unit, not shown in the picture, uses 35T's to drive the 250TH. Each final amplifier has its own relay for cutting the tank circuit over to the 600-ohm line feeding the antennas.





W6VB, located within two blocks of the Pacific Ocean at Playa Del Rey, California, believes in straightforwardness in transmitter design. The output from his homemade e.c.o. feeds directly to the 813 buffer which drives the final push-pull HK345C's amplifier. The receiver is an NC101X.

In running up his score, Glenn used four antennas; two 14-Mc. Sterba curtains, a two-section rotatable W8JK for 10, and a long wire for 40-meter operation.

years it is impossible to do much more than speculate with scores this year and those of years gone by, when it comes to comparison. But with the contest limited to 2 weekends, that figure of 365 contacts by W6GRL certainly speaks for itself.

In second running we find Herb Becker, W6QD, who must have worked more than a few W9's to roll up that score of 1,800,000! In the third track we find W6VB and W6HJT running neck and neck followed by W6ITY and W6OEG. Then we come to that well known EC (East

Coast to you) triumvirate — W3CHE, W3EMM and W2UK — precisely in that order, as it was last year! Of the high scores reported over 500,000 only W2UK shows from the Second District and W1IOZ appears to be the only W1.

This year it was a single contest, c.w. or 'phone, make your choice and bang away at it. Larry Barton, W6OCH, led the tonsil twisters a merry chase and signed, sealed and delivered better than one and a quarter million points. Reg Tibbetts, W6ITH, was his nearest competitor with 843,000 points. It was nip and tuck with W6NNR and final computations may easily swing the honor one way or the other. In fourth place comes Georgia's W4EEE, the only station reporting east of the Fifth District to knock off more than half a million points by 'phone. In fact, the only other stations out of the Sixth District to make this bid for fame are W5VU and W5VV.


Reports from foreign contestants are few and far between at this time. It is certain that there was a terrific eruption in the Hawaiian Islands with the outcome still in doubt, but K6's: SCB; PAH; PIN, CGK and SVU all had more than 600 contacts. Speaking of contacts, XF1A (XE1A of previous years?) is known to have had more than 1300 QSO's three hours before the contest ended, and XE1CM had passed out 1100 numbers with 17 hours still to go!

At times this seemed to be a contest of confusion, with NY4 appearing in Cuba, XF in Mexico and the dilemma of "whether to call or not" when ZC3A stood by — a new country and possible disqualification! The new numbering system came in for its share and we note many who stuck to the well worn "triplets" of former years, 333 and 555 appended to an RST report.

Whether this contest was an international affair (one station reports 26 QSO's and not a one of these outside continental U. S.!) or a "junior Sweepstakes" as we heard it termed, the fact remains that hams the world over can get together, forget everything save the common bond of interest, ham radio, and have fun with it. In the meantime, the final and accurate results of this contest will appear in an early fall issue of QST.

The rig at W60EG ends up with a pair of HK354E's driven by a pair of 35T's, and starts out with the inevitable e.c.o. The receiver is an NC101X.

Antennas in use are two 4-element Sterba curtains for 20, a 7-Mc. Q-fed half wave, and a 3/2-wavelength Q-fed for 10 meters. A single feed line from the shack runs to a "dog house" in the field where the proper antenna is connected by means of relays controlled from the station.



A New Electronic Television Transmitting System for the Amateur

The Complete Modulator Including Iconoscope Camera and Monitor Units

BY J. B. SHERMAN*

This article describes all of the equipment necessary to furnish a complete television signal for modulating the r.f. amplifier of an amateur transmitter. For convenience, all of this equipment will be referred to as the "modulator."

Reviewing very briefly, it will be recalled that a complete television signal contains the picture intelligence, horizontal and vertical synchronizing signals, and horizontal and vertical blanking signals. The synchronizing signals cause the lines and frames of the received picture to be started at their proper times; and the blanking signals extinguish the receiving Kinescope spot during the intervals between lines and between frames, so that no retraces appear on the screen.

The essential equipment for producing this composite signal comprises an Iconoscope, or picture pick-up tube, with a video amplifier capable of raising the initial signal to a level sufficient for modulation; a monitor Kinescope on which to observe the picture as picked up; scanning circuits for the Iconoscope and monitor; blanking and synchronizing signal generators, and means for mixing these signals with the video


signal; high-voltage supply for the Iconoscope and monitor; and low-voltage regulated supply.

The Iconoscope used in this outfit is a simplified small-size version of the type in current commercial use. The mosaic is translucent; the picture is projected on one side and the scanning is performed from the other side. Unlike the larger commercial type, the mosaic lies in the same plane as both the image and the scanning raster, which makes it possible to use simple rectangular scanning. Further simplifying steps are the use of electrostatic scanning, and the omission of direct connection to the signal plate. Instead of a direct connection through the bulb, a conducting coating on the inside provides a capacitive coupling to an external band on the tube. This series capacitance means that the video signal will consist of high frequencies alone. The picture thus produced is very acceptable and material advantages result in the design of the video amplifier, as will be pointed out later.


The system to be described is based on a picture of 120 lines, which gives adequate definition in small pictures. The scanning frequencies are 30 frames per second and 3600 lines per second. The video channel width thus required is about 200 kc., which of course means 400 kc. on the air with double-sideband modulation. Inasmuch as the entire 2½-meter amateur band, for which this

* Formerly with RCA Mfg. Co., Inc., Harrison, N. J.

1 "Introduction to Modern Cathode-Ray Television Reception," by Marshall P. Wilder. QST, Dec., 1937. — Epr-



The controls are readily accessible to the operator viewing the image on the monitor from this end of the chassis. The location plan of the tubes and controls is shown in Fig. 6.



The camera-modulator unit as viewed from the Iconoscope end.

equipment is intended, is only 4 megacycles wide, it is evident that the channel and hence the picture definition must be restricted to minimize interference. This is especially evident when it is considered that the channel required varies as the square of the number of lines in the picture.

The Video Amplifier

By building the entire modulator into a single unit the necessity for an Iconoscope pre-amplifier and transmission line is avoided. Likewise, none of the scanning or power connections need be carried to another unit. Referring to circuit diagram of Fig. 1, it will be seen that the video amplifier contains a 6SJ7 in its first stage, 6AC7/1852's in the second, third, and fourth stages, and a 6L6 in the output stage. The blanking signals are inserted by suppressor modulation of the 6AC7/ 1852 in the fourth stage, and the synchronizing signals are inserted by screen modulation of the 6L6. The blanking signals drive the 6AC7/1852 to cut-off; hence no video signal passing through the amplifier can have a greater amplitude than the blanking level. The sync signals appear in the output with the same polarity as the blanking and with approximately 25% greater amplitude. This is a true "super-sync"; that is, no adjustment of picture level can interfere with the sync signals.

In order to obtain adequate signal output from the Iconoscope, a high load resistance (0.5 megohm) is used. This arrangement means that the higher frequencies will suffer because of the shunting effect of the tube and circuit capacitances. To compensate for this effect the cathode circuit of the second video stage is made degenerative by inserting the large resistor R_7 in addition to the bias resistor. The small condenser C_5 then "peaks" the high frequencies only. The values given for R_7 and C_5 are correct for the input capacitance of this particular setup; R_7 at least should be adjusted for a different arrangement. This adjustment is readily made by focusing the Iconoscope on a subject having vertical lines offering good contrast to their background, increasing R_7 until white or black shadows appear after the lines as seen on the monitor and then decreasing R_7 until the shadows just disappear. Optimum high-frequency response is then being obtained.

The first three video stages need pass only the frequencies actually contained in the video signal, and freedom from hum and microphonics is thus attainable by using high-pass interstage couplings. However, the 30-cycle blanking and sync

Practical two-way amateur communication was envisioned when the first articles on modern electronic television were presented to amateurs in the program inaugurated in these pages over two years ago and since that time we have sought continuously for a way to simplify the standard commercial technique in picture pick-up. If that could be done, the rest would be easy. Earlier in this program several manufacturers coöperated by furnishing experimental picture pick-up tubes, but none was obtained that had the requisite sensitivity along with simple scanning requirements—and low enough cost. What we wanted was a low-cost camera tube that would require a minimum of auxiliary pulse-generating and video amplifying apparatus, no critical correction circuits for reshaping a "keystone" raster into a rectangle, and which would be satisfied with an inexpensive lens system. This called for optical focusing and electronic scanning along the same axis, with a short focal-length lens system and a pretty good order of photo-sensitivity.

These once-impracticable general specifications at last have been met by a new type of miniature Iconoscope. A developmental model of this tube is the heart of the purely amateur television transmitting system described by Mr. Sherman in the accompanying article. Complete details of the new tube, including ratings and constructional description, are scheduled for an early issue. — EDITOR.

May 1940 31

MODULATOR FOR AMATEUR TELEVISION TRANSMITTER

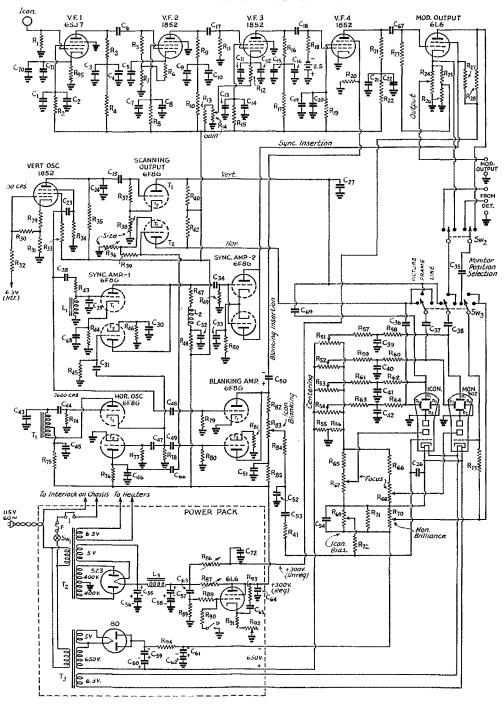



Fig. 1 — Circuit of the complete television modulator and power supply units. R₁, R₇₈ — 0.5 meg., ½ w.
R₂ — 0.25 meg., ½ w.
R₃ — 10,000 ohms, ½ w.
R₄, R₈₈, R₉₄ — 50,000 ohms, ½ w.
R₅, R₁₁, R₁₈, R₄₂, R₄₈, R₇₁ — 0.1 meg., ½ w.
R₅, R₁₂ — 160 ohms, ½ w.
R₇ — 4000 ohms, ½ w. R6, R12 — 100 ohms, ½ w.
R7 — 4000 ohms, ½ w.
R8, R15, R15 — 60,000 ohms, ½ w.
R9, R10, R16, R17 — 10,000 ohms, 1 w.
R13 — 0.1 meg., 1 w.
R14 — 5000-ohm pot.
R20, R55, R56 — 20,000 ohms, ½ w. $R_{21} = 7500 \text{ ohms}, \frac{1}{2} \text{ w.}$ $R_{22} = 50,000 \text{ ohms}, 1 \text{ w.}$ R23, R32, R35, R48, R45, R57, R59, R61, R63, R76, R77 — 1
meg., ½ w.
R27 — 6000 ohms, 10 w.
R24 — 3000-ohm pot.
R28 — 1000 ohms, 5 w. $R_{25} - 1000 \text{ ohms, } 1 \text{ w.}$ $R_{26} - 2000 \text{ ohms, } 2 \text{ w.}$ R₂₉ — 500 ohms, ½ w. $R_{30} - 25,000 \text{ ohms}, \frac{1}{2} \text{ w}.$ R₃₁, R₇₅ — 5000 ohms, ½ w. R31, R75 — 5000 ohms, $\frac{1}{2}$ w. R33, R65, R66 — 0.2 meg., $\frac{1}{2}$ w. R34, R79 — 5 meg., $\frac{1}{2}$ w. R36, R38 — 50,000-ohm pot. R_{37} , $R_{39} = 10$ meg., $\frac{1}{2}$ w. $R_{40} = 150,000$ ohms, $\frac{1}{2}$ w. 100 to mis, ½ w. R44, R46 — 4 meg., ½ w. R47 — 33,000 chms, ½ w. R47 — 85,000 chms, ½ w. R49, R58, R59, R52, R54, R50, R59 — 2 meg., ½ w. R50 — 250 chms, ½ w. R51, R52, R53, R54 — 1 meg. pot. R61, R62, R63, R64—1 meg. pot.
R67, R68—0.25-meg. pot.
R69, R70—0.1-meg. pot.
R72—50,000 ohms, ½ w.
R74—70,000 ohms, ½ w.
R78, R81, R84, R90, R41—1000 ohms, ½ w.
R82, R85—20,000 ohms, 1 w.
R83—500-ohm pot.
R83 R85—5000-ohm pot. R₈₆, R₈₇ — 5000 ohms, 25 w., slider type. R₉₁ — 1000 ohms, 5 w. R₉₃ — 10 R₉₂ — 1000 ohm pot. R₉₅ — 80 $R_{93} - 100 \text{ ohms}, \frac{1}{2} \text{ w}.$ $R_{95} - 800 \text{ ohms}, \frac{1}{2} \text{ w}.$ R92 — 1000-0-0m pot.
C1, C3, C5, C7, C9, C13, C15, C19, C21, C27, C44, C49, C70 —
0.002-\(\mu\)fd. 400-v. mica.
C2, C4, C8, C10, C14, C16, C20, C22, C45, C56, C54, C59,
C50 — 4-\(\mu\)fd. 450-v. elec.
C4, C17, C18 — 0.004-\(\mu\)fd. 400-v. mica. C11, C28, C30, C31, C47, C66 — 0.01-µfd. 600-v. paper. C12, C71 — 25-µfd. 25-v. electrolytic. C22 - 16-ufd. 450-v. elec. C23 - 0.004-ufd, 400-v. mica. C₂₃ = 0.004-µd. 400-v. mea. C₂₄ = 0.25-µfd. 600-v. paper. C₂₅, C₃₄, C₄₈, C₅₂, C₆₇ = 0.1-µfd. 600-v. paper. C₂₉ = 0.001-µfd. 200-v. mica. C₃₃ = 50-µfd. 25-v. elec. C₃₅, C₅₈ — 0.05-\(\mu \)40. 1000-v. paper. C₃₆, C₆₈, C₂₆ — 0.05-\(\mu \)4d. 600-v. paper. C₃₇, C₃₈, C₆₉ — 0.25-\(\mu \)4d. 600-v. paper. C₃₉, C₄₀, C₄₁, C₄₂ — 0.1-\(\mu \)4d. 200-v. paper. - 0.006-μfd. 400-v. mica. C42 -C46, C65 — 0.001-μfd. 400-v. mica. C46, C65 — 0.001-μfd. 400-v. mica. C61, C65, C56, C57, C68, C61, C62, C64, C72 — 20-μfd. 450-v. elec. C68 - 1-µfd. 600-v. paper. T1 - RCA output transformer No. 9852 with keeper removed from core. Only primary used.

T₂ — Thordarson power transformer No. T-13R16.

T₃ — Thordarson power transformer No. T-13R11. L₁ - Thordarson choke No. T-2927, 1080-henry. L2 - 60-mh. choke. La — 20-henry, 200-ma. filter choke. SW1 — S.p.s.t. toggle switch. SW2 — D.p.d.t. toggle switch. SW3 — Yaxley switch, single-deck three-position. F - Fuse. I - Interlock. P - Pushbutton, normally open. 2.5-volt grid-bias battery of V.F.-4 consists of

two 1.25-volt Mallory bias cells in series.



Actual-size unretouched photograph of the 120-line image appearing on the 902 monitor screen.

signals require excellent low-frequency amplifier response. This requirement is satisfied by the coupling systems in the fourth and output stages.


The modulator output is taken from the cathode of the 6L6. About 30-volt peak is the maximum available signal. The outfit is specifically intended for grid modulation of an 829, one of the few tubes suitable for $2\frac{1}{2}$ -meter operation. Since this requires a modulating signal of about 20-volt peak value the modulator output is ample. The maximum output can be increased or decreased, without changing the amount of sync, by either increasing or decreasing R_{21} , which varies the blanking level.

It is intended that an increase in carrier level shall represent a decrease in illumination of the received picture, in accordance with usual American practice. Hence in the modulator output the blanking, sync and "dark" video appear in the positive direction. If applied directly to the grid of a Kinescope receiving tube, this would produce a negative picture; that is, a picture in which the light and dark values are interchanged. Therefore, in order that the monitor may show the original scene correctly, it is operated from a load in the plate circuit of the 6L6, where the picture polarity is opposite to that in the cathode circuit.

The video gain control consists of a cathode bias adjustment on the third video stage.

Vertical Scanning, Blanking, and Sync

In the interest of simplicity, blanking and sync signals are derived from the same oscillators which supply scanning to the Iconoscope and monitor. The vertical oscillator is a simple relaxation oscillator of the negative transconductance type and uses a 6AC7/1852. This circuit is synchronized with the 60-cycle supply and operates reliably at 30 c.p.s. without the necessity of a speed control. The oscillogram of Fig. 2 shows



The power-pack chassis carries the main regulated 300-volt supply and a separate 600-volt supply for the Iconoscope and monitor tubes, along with the necessary filament-heating windings.

the form of the vertical oscillator voltage appearing at the screen of the 6AC7/1852. It will be observed that this is a straight-sided impulse at 30 c.p.s., plus a 60-c.p.s. sine wave from the synchronizing source.

The plate circuit of the 6AC7/1852 contains the condenser C_{24} which is charged from the 300-volt supply through R_{35} , and discharged each time the screen impulse occurs because of the resulting low plate resistance. Thus a saw-tooth wave appears across C_{24} at 30 cycles. This saw-tooth wave is amplified in one-half of a 6F8G double triode and applied to the vertical deflection plates of the Iconoscope and of the monitor.

The screen impulse is clipped and amplified in one-half of a 6F8G so that it appears in the plate circuit with negative polarity and no longer has the 60-cycle ripple base. This is the vertical blanking signal, which is applied to the suppressor of the fourth video stage.

The same screen impulse is applied to the choke L_1 , which "differentiates" it; that is, produces from the rectangular wave two narrow impulses of opposite polarity. These impulses are applied to one-half of a 6F8G which clips off all of the negative impulse and most of the positive one so that the plate circuit contains a small, narrow, negative signal. This is then amplified in another 6F8G and becomes a large, narrow, positive signal which is applied to the screen of the 6L6 modulator to produce the vertical synchronizing impulse. It is desirable to have this impulse start slightly after the beginning of the blanking period, so that at the receiver the edge of the scanning raster will be darkened. This is accomplished by placing the small condenser C_{29} across L_1 , which delays the sync impulse. It is also desirable to have the vertical sync impulse narrow enough so that a large part of the blanking period remains after the impulse. The reason for this is that the horizontal sync signals are interrupted for the duration of the vertical sync pulse; for smooth operation of the horizontal oscillator in the receiver the horizontal sync pulse should commence before the beginning of the new frame. The oscillogram of Fig. 3 shows the vertical blanking and synchronizing pulses, and the horizontal sync pulse also can be seen.

Horizontal Scanning, Blanking, and Sync Pulses

In order to have a stable source of horizontal scanning, blanking and sync pulses, without the necessity of synchronizing or making speed adjustments, a sine-wave oscillator is used. One half of a 6F8G is employed, with grid-leak and cathode-resistor bias so adjusted that the operating angle is short; that is, plate current flows for only a small portion of each cycle. The oscillogram of Fig. 4 shows the form of the impulse voltage appearing across the cathode resistor under these conditions.

This positive impulse is applied to the grid of the other half of the same 6F8G, the plate circuit of which contains the time constant combination C_{46} - R_{76} . Condenser C_{46} is charged through R_{76} and is discharged by the low plate resistance of the tube each time its grid is driven positive. Hence a saw-tooth wave appears across C_{46} , which is amplified in the other half of the same 6F8G used for vertical scanning, and applied to the horizontal deflection plates of the Iconoscope and of the monitor. Cathode degeneration controls R_{36} and R_{38} make excellent scanning-size controls.




Fig. 2 (left) — Oscillogram of the vertical oscillator impulse. Fig. 3 (center) — Oscillogram of the vertical blanking and sync pulse. Fig. 4 (right) — Horizontal oscillator impulse oscillogram.

The horizontal oscillator cathode impulse is also applied to the other half of the same 6F8G used for vertical blanking, is amplified, and appears with the vertical blanking in the common plate circuit. In this manner the suppressor of the fourth video stage receives both horizontal and vertical blanking pulses. The width of the horizontal blanking pulse can be varied by changing the value of R_{31} . By changing the value of R_{33} in the vertical oscillator, the vertical blanking time can be varied.

Returning again to the horizontal oscillator cathode impulse, the tip of this signal is selected by clipping action in the other half of the first

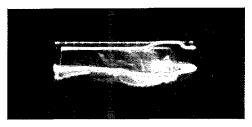


Fig. 5 — Content of one frame as seen on the monitor with SW_3 in "Frame" position.

sync amplifier and appears in the common plate circuit with the vertical sync. To maintain the high-frequency components in the horizontal sync, L_2 is added to this plate circuit. The shape of the horizontal sync pulse can be changed by varying R_{47} . Both horizontal and vertical sync pulses are applied to the second sync amplifier, and then to the screen of the 6L6.

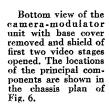
It should be noted that when the unit is to be operated near the transmitter, the 6F8G glass tubes and their grid leads must be shielded to prevent r.f. pickup.


The Monitor

The monitor is an important part of the equipment, since by showing the actual final picture it gives a check on every adjustment, including optical focus. A type 902 2-inch cathode-ray tube is used for this purpose. To avoid a contrast control for the monitor picture, it is desirable to apply to the 902 grid sufficient video voltage to give a good picture when the signal reaches the blanking level; that is, when the "pedestal" is filled. It may be desirable to vary R_{28} somewhat to accomplish this.

The usefulness of the 902 is increased by a switching arrangement which permits it to be used as an oscilloscope as well as a Kinescope, so that the video, blanking, and synchronizing signals can be observed. By switching the horizontal scanning voltage to the horizontal deflection plates, the modulator output to the vertical plates, and no signal to the grid, the content of one line appears on the monitor. Likewise, by applying the vertical scanning voltage to the horizontal plates, the modulator output to the vertical plates, and no signal to the grid, the content of one frame appears on the monitor. Since the blanking period and sync signal occur as the oscilloscope spot returns, the sync pulse appears across the top to an expanded scale, in the reverse direction. Fig. 5 shows this monitor oscillogram.

It is desirable to be able to monitor the signal leaving the antenna, as well as the modulator output. Hence another switch is provided for connecting to an external detector arranged to pick up and rectify the transmitted signal. For direct comparison of this signal with that leaving the modulator, either as picture or oscillogram, it is desirable to have both polarities available from the detector. This can be done readily by using a 6H6 double-diode for the detector.





Power Supplies

The Iconoscope and monitor tubes operate at 600 volts from a common supply. In order to keep the Iconoscope's video output circuit near ground potential, the positive side of this supply is operated at approximately ground potential. Long time-constant filtering is used as an aid in obtaining freedom from line fluctuation difficulties.

The low-voltage supply is regulated, using as regulator a 6L6, triode-connected. Because of the large grid resistor used, there is a slight possibility of occasional blocking. Should this occur, pressing the button P briefly will restore the regulator operation. The modulator output and second sync amplifier receive unregulated voltage; the rest of the 300-volt requirements are obtained from the regulator output.

Physical Layout

Fig. 6 shows the layout of parts on the modulator chassis. The Iconoscope and monitor are mounted in line so that the chassis can be moved around as desired and the picture observed on the monitor. The controls are all conveniently available to the operator watching the monitor.

The Iconoscope has the same bulb size as the 902, and therefore lends itself to the symmetrical layout. The Iconoscope shielding must be thorough on account of the high gain in the video amplifier. The shield should clear the bulb by at

VF-1 VERT. OSC. 1852 **6**5J7 1852 SCANNING BLANKING OUTPUT (RI4) **(**63) VF-4 BLANKING AMP 17" 1852 Sw₃ (6F8G · **-** -MONITOR SWITCH HOR OSC DUTPUT CONT. MOD OUTPUT 6F8G CONCENTRIC CONNECTOR CABLE CABLE SYNC. AMP-2 SYNC. AMP-1 CONNECTOR HOR. DET. 6F86 CONNECTOR (R₃₈) (R_{36}) (R69) (R_{67}) (R_{70}) (R_{68}) **5** ___ 4 占 西 BRILLIANCE FOCUS VERT. HOR BIAS FOCUS, MONITOR TONOSCOPE

Fig. 6 — Chassis layout plan showing relative positions of the tubes and operating controls. The chassis depth is 3 inches.

least 14 inch in order to reduce capacity to the output connection. It will be noted that a draw tube carrying the lens has been fitted to the fixed shield, so that optical focussing is accomplished by moving the sliding tube in and out.

It is desirable to use a large-aperture lens, but it is not necessary that it be of camera quality. A projection lens is entirely satisfactory. In this outfit, a 35-millimeter projection lens of f2.3 and 3-inch focal length has been used with good results.

In the photograph of the underside of the modulator chassis it will be noted that the first two video stages are enclosed in separate shielding to prevent any possible pickup. The chassis and power pack are connected by a single cable carrying all the power leads and covered with grounded copper braid. It is advisable to run several wires in parallel for each of the filament leads in order to minimize voltage loss. (This does not apply to the Iconoscope and monitor filaments.) The filaments should not be grounded at the power pack, but at the chassis. One side of each filament goes to ground at the socket. The bottom covers of the modulator chassis and power pack carry pin-jack interlocks which disconnect the a.c. supply when either bottom is removed.

The Iconoscope and monitor should be biased off when the outfit is turned on, so that there will be no stationary spot before the scanning starts. There have very recently appeared on the market

inexpensive thermal relays and it is suggested that one of these connected to the 80 rectifier supply would delay the application of the high voltage until after the scanning had started.

In operation it will be found that there is a certain range of Iconoscope bias over which the signal output increases with decreasing bias without hurting the picture quality. Above and below this range, although the picture level may be kept constant by readjusting the gain control, the quality will suffer.

It will be found that there is little need for an iris on the lens. No provision is made on the present outfit for stopping down the lens; it has been used on scenes ranging from sunlight to interior illumination, with adjustment of gain the only necessary change. However, there is one advantage to be gained from stopping down the lens, and that is the improved depth of focus.

EDITOR'S NOTE. — Subsequent articles in this series will describe the receiver and transmitter which complete the new amateur television system, the former by Mr. Sherman and the latter by Mr.

L. C. Waller, W2BRO, another well-known QST contributor.

Flasher-Type Overmodulation Indicator

A Simple and Inexpensive Visual Negative-Peak Monitor

Just about the simplest visual overmodulation indicator circuit we have seen was sketched out for us by Irving Strauss, W1CVC, on a recent look-in at Headquarters. Of the negativepeak indicator variety, all it takes in the way of equipment is an ordinary neon bulb and a couple of small resistors. The circuit is shown in Fig. 1.

 R_2 is an adjustable resistor of a value such that the total drop across its terminals is about 100 volts. The resistance required will depend upon the current flowing through R_2R_3 . R_3 may be the regular bleeder resistor on the plate supply; a separate unit is not essential. In any event, knowing the current through the circuit, the value of R_2 may readily be calculated by Ohm's Law. A wire-wound slider-type resistor is convenient.

 R_1 is placed in the circuit so that the plate current of the modulated stage flows through it, and its value is chosen so that the steady d.c. drop across it is about 30 volts. The value is not especially critical, but the voltage drop must be slightly greater than the difference between the ignition and extinction potentials of the neon bulb.

To adjust the circuit, the switch is thrown to the lower position, so that the bulb is connected across the left-hand section of R_2 . The tap on R_2 is then adjusted so that the bulb just ignites when the plate voltage is thrown on, with the amplifier drawing normal plate current. The more accurately this adjustment is made, the more accurate will be the indication of 100% modulation. No other adjustments need be made.

The operation of the device is as follows: With no modulation and the switch in the upper position, the 30 volts developed across R_1 bucks the voltage between ground and R_2 , and, since this bucking voltage is sufficient to keep the net voltage well below the ignition potential of the bulb, the neon is dark. When the stage is modulated the plate current through R_1 varies with the modulation, between the limits of twice the carrier value and zero. When it hits zero on a negative peak the voltage drop across R_1 also is zero, there is no bucking voltage, and the lamp flashes. On positive peaks, when the plate current is doubled the bucking voltage also is doubled, but is not sufficient to overcome the steady voltage from R_2 and cause the lamp to flash.

If the tap on \hat{R}_2 is set exactly to the ignition potential of the lamp, the neon will flash at exactly 100% modulation in the negative direction. Increasing the voltage from R_2 will cause the lamp to glow at lower modulation percentages; i.e., the ignition potential will be reached while a certain amount of current is still flowing in R_1 .

The flasher therefore can be set for slightly under 100% modulation as additional insurance that there will be no overshooting.

The by-pass condenser across R_1 should be for r.f. only, and should not be high enough in value

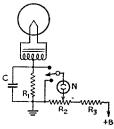


Fig. 1 — W1CVC visual-type overmodulation indicator. The values of R_1 , R_2 and R_3 will depend upon the modulated amplifier and the plate voltage; they are discussed in the text. C is an r.f. by-pass condenser, of the order of 0.002 to 0.01 μ fd.

to have an appreciable effect at audio frequencies. If possible, the d.c. grid return of the amplifier should be made directly to the filament transformer center-tap (or cathode in the case of an indirectly-heated tube) to avoid having to make allowance for the steady voltage drop in R_1 that would result from the flow of rectified grid current through it. Also, the introduction of some of the modulating voltage in the grid circuit might be undesirable. In grid-leak biased amplifiers this simply means returning the grid leak to cathode instead of ground. In amplifiers with fixed bias, the positive side of the bias supply should be connected to the cathode instead of to ground as in normal operation.

— G. G.

Strays **

In link coupling low-power stages of a transmitter, an economical link line is made of No. 14 rubber-covered flexible wire covered with ½-inch copper braid. This makes a concentric line with losses — about one-fifth those of twisted pair at 28 Mc. — W1FGO.

Maps may be mounted on a good grade of wallboard with paper-hangers' paste. The paste should be strained to remove lumps. The sizing in the paste draws the paper tight as a drum-head.

—— W4ATS

W6EBH has a brother who runs the QST auto camp on U. S. Highway No. 99, near Lodi, Calif.

QUOTE AND UNQUOTE



CATHODE MODULATION

The uncertainty surrounding the design of cathode-modulated amplifiers is dispersed in a highly satisfactory manner in an article entitled "Cathode Modulation," by E. E. Spitzer, A. G. Nekut, and L. C. Waller, in the January-February, 1940, edition of "Ham Tips." ¹ The essential

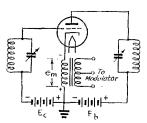


Fig. 1 - The basic cathode-modulation circuit.

information, based partly on theoretical and partly on experimental work, will be of considerable value to amateurs using or contemplating using

the system.

It is probably well known that cathode modulation is a combination of grid-bias and plate modulation, the modulating voltage ($e_{\mathbf{m}}$ in Fig. 1) being developed across the modulation transformer winding inserted in the cathode return circuit of the modulated r.f. stage. The a.f. voltages at the plate and grid are in the proper phase to aid each other in producing a modulated signal, and the system takes on more of the characteristics of either plate or grid modulation as the proportion of each type is increased in relation to the other. At the extremes of the scale we have either pure plate modulation or pure grid-bias modulation, with the possibility of an infinite number of combinations between. On the assumption of 100% modulation, pure plate modulation has these characteristics: High plate efficiency in the modulated stage, high r.f. power output, and large audio power requirements (equal to 50% of the d.c. plate input to the modulated stage). Pure grid-bias modulation, on the other hand, is characterized by low plate efficiency, low power output, and quite low audio power requirements. With cathode modulation, intermediate values should be expected all along the line. There has been a dearth of information, however, on just how these quantities vary. This need is supplied by the curves of Fig. 2.

In Fig. 2 the d.c. power input to the modulated stage (W_{in}) , plate efficiency (N_p) , carrier output

¹ Published by R.C.A. Manufacturing Co., Inc., Camden, N. J. power (W_o) , and audio power required (W_a) are plotted against the percentage of plate modulation in terms of percentage of the Class-C plate-modulated 'phone ratings of the particular tube or tubes considered. Point A is pure plate modulation, points B and C pure grid modulation. The assumed limiting plate efficiencies, which represent normal operating conditions, are 77.5% for pure plate modulation and 33.3% for pure grid-bias modulation. In plotting the curve for audio power, it is assumed that the power required for pure grid-bias modulation is negligible, which is a reasonable assumption for the present purpose.

It will be observed that the plate efficiency, and hence the permissible plate input and the power output, vary with the percentage of plate modulation. The commonly-used figure of 10% for the proportion of audio power to d.c. input gives 20% plate modulation and a plate efficiency of about 44%, which is considerably lower than the efficiency figure of over 50% generally quoted. While innumerable sets of operating conditions can be chosen, the authors suggest that operating with a plate efficiency (55%) midway between grid-bias and plate modulation would represent a reasonable standard. To obtain this efficiency, approximately 40% plate modulation is required, which in turn calls for an audio power output from the modulator equal to 20% of the d.c. input to the stage. The power output is then ap-

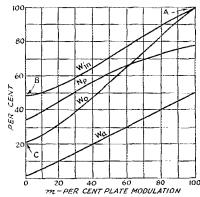


Fig. 2 — Cathode-modulation performance curves, in terms of percentage of plate modulation against per cent of Class-G telephony tube ratings.

Win — D.c. plate input watts in per cent of plate-modulation rating.

Wo - Carrier output watts in per cent of plate-modulation rating (based on plate efficiency of 77.5%). Wa - Audio power in per cent of d.c. watts input.

Np - Plate efficiency in per cent.

proximately 48% of that obtainable from the same tube 100% plate-modulated. In round figures, then, with a given tube the carrier power output with cathode modulation is one-half its rated power output with pure plate modulation, and the audio power required is two-fifths of that needed for pure plate modulation.

Besides the necessity for knowing just how much audio power is required for a given set of conditions, it is also just as necessary to know the impedance presented by the r.f. stage to the modulating frequency as it is in ordinary plate modulation. This is stated by the authors to be approximately equal to the peak modulating voltage divided by the peak audio-frequency component of the plate current; or stated in another way:

$$Z_{\mathbf{k}} = m \frac{E_{\mathbf{b}}}{I_{\mathbf{b}}}$$

where m is the percentage of plate modulation, E_b the d.c. plate voltage and I_b the d.c. plate current to the modulated stage. In other words, the modulating impedance of the cathode circuit is the familiar impedance figure used for plate modulation, but multiplied by the percentage of plate modulation in use. With the "standard" for cathode modulation suggested above, the modulating impedance of the cathode circuit is 40% of its value for pure plate modulation, assuming the same d.c. plate voltage and current. Triodes having a normal ratio of plate voltage to plate current will have a cathode modulating impedance in the neighborhood of 6000 ohms; this value is halved when two tubes are used in push-pull.

The curves of Fig. 2 will enable any interested amateur to figure out for himself the economics of the various systems of modulation, for any particular type of tube or for comparisons between different types, particularly in the case where a choice is to be made between small tubes platemodulated and larger tubes cathode-modulated, for the same carrier output. The increased tube (and possibly power-supply) cost in the latter case must be balanced against increased cost of audio power in the former. The relative amount of 'phone and c.w. operation, and the possibility of operating on higher power on c.w. with the cathode-modulated tubes, also should be taken into consideration. No specific conclusions can be drawn, since the answers to some, at least, of these questions can be given only on the basis of individual preference. For the same carrier output, however, the following comparison may be of interest:

	Plate	Cathod	Gria- Bias	
	Mod.	(m = 40%)	(m = 20%)	Mod.
Carrier output, watts	100	100	100	100
D.c. plate input, watts		178	228	300
watts	29	78	128	200
Audio power required,	65	26	-99	_

For other carrier powers the figures are of course in proportion.

The preferable method of adjustment of the effective grid modulation percentage is by selection of a suitable tap on the secondary of the modulation transformer, so that optimum a.f. grid-voltage regulation can be secured.

-G. G.

NOTE ON SUPPRESSION OF IGNITION INTERFERENCE ON FREQUENCIES BETWEEN 40 AND 60 MC.

THE following significant information on this subject is taken from the paper "The Ultra-Short-Wave Interference Suppression of the Electrical Ignition System of Motor Vehicles," by W. Scholz, and G. Faust, T. F. T., November, 1939, Vol. 28, No. 11, pages 409-414. The usually recommended scheme of screening the whole ignition system is deemed too expensive as a general solution, while the introduction of high-frequency chokes merely serves to displace the interference to lower frequencies. Furthermore, the use of by-pass condensers large enough to be effective for the ultra-high frequencies reduces the efficiency of the engine, since capacitances greater than 100 µµfd. are required. As for resistances, while they are effective for suppression of the ignition interference affecting reception on the standard broadcast band, the suppressing action decreases for frequencies above about 15 Mc. because the capacitive leakage reactance becomes lower than the ohmic resistance value. An effective solution was found in using the distributed type of resistance rather than concentrated resistance units. This distributed resistance is obtained by making the ignition connecting leads of spirally-wound resistance wire on an insulating core. This lead has a resistance of 5000 to 10,000 ohms, about 3000 ohms per foot of special cable. Leads of this type in combination with capacitances of only 10 µµfd. and a fixed series resistance of about 2000 ohms gives effective suppression not only on the ultra-highfrequency range 40-60 Mc., but also on the frequencies below 15 Mc. to which the maximum interference was displaced by the inductance of the special spiral-wound resistance lead.

When combined with special spark plugs in which the resistor unit was enclosed, the interference level at a distance of 7 meters was brought down to a field strength so small that it could not be measured, although the field strength with the untreated motor was of the order of 32 millivolts per meter. With ordinary spark plugs the interference field strength was of the order of 13 mv. per meter with conventional suppressor-type resistance units. The field strength of the ignition interference at this same distance was only 4.3 millivolts per meter with the special high-resistance lead and 2000-ohm resistor unit in series in combination with an ordinary type of spark plug.

-J. J.

A 56-Megacycle Mobile Station

Storage-Battery Powered Equipment for Aircraft or Car Use

BY ARTHUR H. LYNCH.* W2DKJ

NE of the most successful 56-Mc. portable rigs we ever used was built in a metal box about half the size of a cigar box, and it had only a single 45 oscillator modulated by a 2A5. That little job gave an excellent account of itself in our car as well as on numerous airplane flights with George Wies, W2BKX, and while using it in the tower at 40 Wall Street, New York City, during one of the A.R.R.L. Field Day Contests we ran up the highest score ever made on the ultra-highs.

But along came the new regulations and it became necessary to cast aside our modulated oscillator, so we decided to go whole-hog into the thing with a good crystal-controlled unit. Then, too, we had never been proud of the very hay-wire contrivance we had been fastening to a piece of Masonite with angle brackets and wood screws, which was tossed on top of the baggage compartment of George Wies's four-place "Waco" when we wanted to do a bit of flying.

Back in 1935 George Shuart, W2AMN, designed and built for us a somewhat different type of super-regenerative receiver. That receiver has been given such a severe beating, ever since the day we got it, and has delivered so much satisfaction that we decided it would be hard to beat, so it will be described a bit later. In passing, however, it may be well to allay some of the fears which some of the brothers seem to have about acorn tubes. As the circuit indicates, a 955 is used and the very same tube which came with the receiver is still on active duty, though it is nearly six years old.

Furthermore, this particular receiver has been bumped around for many thousands of miles in


* 17 Damson St., Garden City, L. I.; Managing Director, W2USA Radio Club.

our own car; it was used aboard yachts during the races on Long Island Sound, which were reported by the Garden City Radio Club; it was used at the Headquarters Experimental Station and bounced around hundreds of miles in police cars by the N. Y. City Police Department; and it has been our companion on airplane trips which have carried it many thousands of miles, under all kinds of weather conditions. It has been duplicated by a great many 56-Mc. operators, and in every case has produced enthusiasm by its performance.

Emergency Use

A study of the part which amateur radio has played in past disasters leads to the conclusion that there is a real need for a good, portable complete ultra-high station, which may be operated either from 110-volt power lines or from a six-volt storage battery. From our own experience on the roof of the Hotel New Yorker (over 400 feet high) and from our tower location at 40 Wall Street (over 900 feet high), we are convinced that, entirely aside from the communication which is so important in getting traffic from the stricken area to the outside world, there has always been a crying need for better communication between some high spot within the area and those portions which are actually involved. Better control of the actual relief, at the scene, can be organized if a suitable group of ultra-high portable and portable-mobile stations is available.

As a matter of fact, the unit shown here was originally built for battery operation exclusively. It served its purpose very well, in conjunction with several special events arranged by W2USA at the N. Y. World's Fair, as well as on a few air-



Transmitter and receiver are built in identical small cabinets, both mounted on a steel chassis containing the vibrator power-supply unit. The small metal box at the right houses the transformer and rectifier for a.c. operation.

The Vibrapack and plate-supply filter are mounted underneath the chassis base, along with the antenna change-over and "B" change-over switch.

plane flights. However, on one occasion the batteries were missing, and then and there it was decided that provision for light-socket operation would be a distinct advantage. The filter used with the Mallory Vibrapak would be sufficient for a.c. operation, and all we required was a suitable transformer, socket, rectifier tube and a metal container.


The method of changing from line to battery operation is clearly indicated in the accompanying pictures and diagram.


Constructional Arrangement

Our old receiver had been built in a National type C-SRR steel cabinet, which led us to the of the units individually and then join them together. Parker-Kalon screws simplified that job for us. The pictures show that connections between the units are made by running heavy wires through rubber grommets. "Hot" connections are passed through the sub-panels, by using Victron through-point bushings. The same procedure has been followed in getting connections from the units mounted under the chassis to suitable points in the transmitter and receiver.

If the receiver or transmitter are to be used for other purposes, it is suggested that all the

Inside the cabinets; transmitter at right, receiver at left. The transmitter uses an RK-34 as an oscillator-doubler, using a 28-Mc. crystal. The circuits are straightforward.





conclusion that it would be well to attempt to get the transmitter into a similar cabinet. Then they would fit together nicely, side by side, on a heavy-gauge chassis which could be used to house the vibrator power supply and the filter circuit.

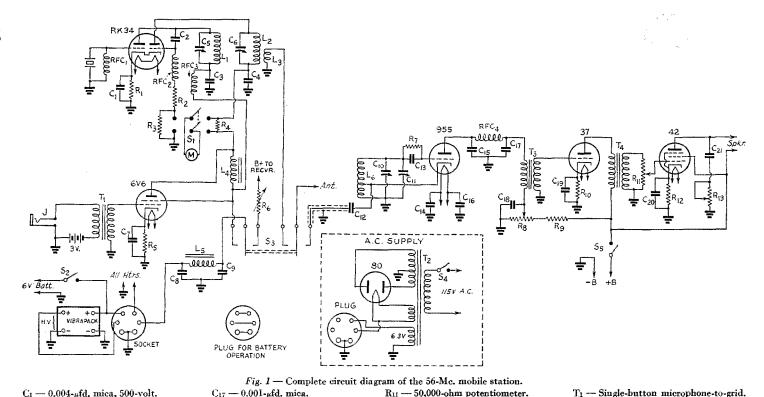
Since we anticipated keeping the unit together all the time, there was no need to provide for removing either the transmitter or the receiver from the chassis, so the bottom plates were taken off and the same holes were used to hold the cabinets to the chassis, after all the wiring had been completed. It seemed simpler to wire each

Constant use has established the practicability of the 56-Mc. outfit described in this article. Standard circuits and constructional methods contribute to reliability, but without increasing bulk or weight unduly. Alternative a.c. power supply is provided.

wiring for the power supply and switching be made under the chassis, and that an additional plug be attached to each of the power cables coming from the transmitter and receiver. Two additional sockets should be set in the rear of the chassis to take these plugs. Any convenient method of holding the two units to the chassis may be employed, and in such an event it is suggested that the bottoms be left on the cabinets.

In some of our more hay-wire set-ups, switching from transmitting to receiving was accomplished by means of a small d.p.d.t. knife switch, but in the present arrangement we have installed a Federal anti-capacity key, S₃. In addition to keeping the high voltage off our hands — and we did get a few nasty wallops — the present method seems to be warranted as a means of cutting losses to a minimum. It must be remembered that there is not much power to throw away.

The toggle switch at the left on the chassis (S_2) is used to cut off all power when the rig is operated from a storage battery. With the handle



C3 - 0.001-µfd. mica, 500-volt. C4 - 0.002-ufd. mica, 500-volt. C5 - 75-µµfd. variable (National UM-75). C6 - 35-µµfd. variable (National UM-C7 - 10-µfd. electrolytic, 25-volt. Cs, Cs - 8-µfd. electrolytic, 450-volt. C10 - 30-uufd. mica trimmer. C11, C12 - 15-uufd. variable (National ST-15). C_{13} , C_{14} , C_{15} , $C_{16} - 100 - \mu \mu fd$. mica.

C2 - 100-uufd, mica, 500-volt.

C21 - 0.01 ufd. R₁ - 400 ohms, 10-watt, $R_2 - 25,000$ ohms, 1-watt. R3. R4 - 20 ohms. 1/2-watt. Rs - 500 ohms, 1-watt. Ro - 5000-ohm adjustable, 25-watt. R7 - 0.5 megohm. 1-watt. Rs - 50,000-ohm potentiometer. Ro - 75.000 ohms, 1-watt. R₁₀ - 2000 ohms, 1-watt.

C20 - 10-ufd, electrolytic, 25-volt.

C17 - 0.001-ufd, mica.

C18 - 0.25-µfd. paper.

C19 - 1-ufd. paper.

R₁₃ — 50,000-ohm potentiometer. Li - 6 turns No. 12, diameter 1 inch, turns spaced diameter of wire. L₂ — 4 turns same as L₁. L₃ — 2 turns same as L₁. L4-20 henrys, 65-ma. (Kenyon KC-L₅ — 8 henrys, 165-ma. (Kenyon KC-Ls - 7 turns No. 12, diameter 1/2 inch, length 13% inches. RFC1, RFC2, RFC4, RFC4-2.5-mh. r.f. choke.

R₁₂ - 500 ohms, 1-watt.

T₁ — Single-button microphone-to-grid. transformer (Kenyon KSMG). $T_2 - 350$ volts each side c.t.; 75-ma.; 5-volt and 6.3-volt filament windings (Kenyon T-205). T3. T4 - Interstage audio transformer. 3:1 ratio. S₁ - D.p.d.t. toggle. S2, S4, S5 — S.p.s.t. toggle. S3 - D.p.d.t. anti-capacity switch (Federal). M - 0-50 d.c. milliammeter. J — Open-circuit jack.

Vibrapack — Mallory Type VP-552.

of the anti-capacity key in the center position, as shown in the front view picture, plate voltage is off both units. Throwing it to the left puts the voltage on the transmitter and to the right the voltage is put on the receiver plates. Filaments are kept burning during the entire time of operation.

The toggle switch mounted between the two tuning controls of the transmitter is a d.p.d.t. unit (S_1) and is used to connect the milliammeter into the plate circuit of the oscillator or amplifier portions of the RK-34 when thrown to the left or right, respectively.

As the receiver was not intended originally for its present occupation, a toggle switch was provided for cutting off the plate voltage. It is shown in the lower left-hand corner, next to the headphone jack. The headphone plug, in the front view of the set, casts a shadow over the microphone plug which is inserted in the jack in the front of the power supply chassis; this jack may be seen to better advantage in the bottom view. The second stage audio output jack in our receiver is on the right-hand side of the receiver cabinet; it would be better to mount it on the front panel under the audio gain control. Another improvement, especially where the operation is to be in crowded quarters, would be to include an output transformer or other form of output circuit in the second audio stage. In building a similar receiver the Garden City Radio Club Technical Committee included a tone control circuit, which does cut down much of the hiss, even though a fixed filter for the same purpose is included in the original circuit. The control knob and variable resistor for the tone control circuit in that case were installed in the upper righthand corner, in line with the antenna tuning control.


We are not very proud of the wiring in the power supply chassis; it was literally tossed in, in an attempt to get the rig on the air for some job or other. We have never gotten around to squaring it up since the outfit works very well the way it is.

After throwing the transmitter out of adjustment a couple of times by inadvertently brushing against one of the tuning knobs, we added a pair of National type ODL dial locks to the knobs. They have proved to be very well worth while.

The entire assembly for portable use measures 19 inches in width, 10 inches in depth and 10½ inches in height. The photographs show that there is no crowding of components.

Performance

After many trials, both in cars and airplanes, we are convinced that best all-round results so far as mobile operation is concerned are obtained by the use of a quarter-wave vertical antenna. For most of that work we have been very well satisfied



A rear view, showing the method of making power connections between units.

with the performance and the ease of installation which is provided by any good telescoping auto antenna designed for broadcast reception. Most of our work was actually done with a Premax Auto Antenna. One of them was attached to a plane which was piloted by George Wies for the N. Y. Daily News, and it remained in place for many thousands of miles.

Results

From a point over Roosevelt Field, which is about a mile from Garden City, L. I., we have worked fellows as far north as Hartford and as far south as Philadelphia. No doubt greater distances could have been covered if more stations had been on the air at the time the flights were made.

On a more recent flight from Roosevelt Field to Hartford with Bob Wormald, W2RZ, we killed the motor when over New York at a height of 7500 feet, and took a glide all the way out to Farmingdale, about forty miles. Up there in the silence we heard stations from Boston to Baltimore, but were not able to raise them — most of them were busy, and our frequency was pretty well down toward the end of the band. Some time we are going to put on a night flight and arrange for stations to be on the lookout for us, just to see what kind of distance we can cover.

At our home station, in Garden City, which is a notoriously poor location for any kind of radio work because of interference from two very active flying fields and three high-tension power lines, as well as an electric railroad at the corner and plenty of auto traffic on three streets which surround the house, we have hooked this little rig to one of W2AMJ's extended double Zepp antennas and worked up to forty miles with reasonable regularity.

 $^{^1}$ Lynch, "More Thoughts on Effective Antennas," QST. November, 1939.

1939 Sweepstakes Contest Results

All Records Broken in Tenth A.R.R.L. "SS"

BY E. L. BATTEY,* WIUE

A DECADE of Sweepstakes Contests was completed in November, 1939, as the curtain fell on the Tenth A.R.R.L. "SS." And a gala tenth anniversary it was! Overshadowing its nine predecessors the '39 contest was the greatest national competition of similar nature ever held. From the standpoint of the number of individuals participating throughout the League's Field Organization, the Tenth Sweepstakes has been equalled as an operating activity only by the '39 Field Day.


Competition was extremely keen with 1704 operators submitting reports on their participation! It should be noted that only 64 of the 71 Sections were active, due to the absence of the VE's. Had the Canadians been active, it is estimated that the total of reporting operators would have been approximately 1850, surpassing even the Field Day! We pass along the expression of hundreds of participants when we say to the . E's, "You were missed"!

Since the 1939 contest marked a milestone in Sweepstakes, it is interesting to look back to the first SS in 1930. That first contest had a total participation of 117 operators. How SS interest has increased through the years! In 1939, there were 133 logs from Illinois alone, 93 from Eastern Pennsylvania, and similarly intense competition in the other Sections. The SS must have that certain "something" to warrant the growth it has enjoyed! If you haven't experienced that "something," see your nearest SS-er for details!

Meet the Winners

The Sweepstakes was actually 64 contests rolled into one. Competition was between the contestants within each individual Section, and the operators in each of the active Sections really made it interesting for their competitors; 1436 individuals submitted c.w. logs, 310 sent 'phone logs, with 42 taking part in both classifications. Snappy tie holders with diamond-shaped charm

*Assistant Communications Mgr.



attached (see page 10, Nov. '39 QST) were offered to the c.w. winner and the 'phone winner in each Section; 63 c.w. awards, 60 'phone awards are being made. The winners are listed in a special table showing their transmitter line-ups, type oscillators, receivers, and bands used. There you have an abbreviated station description of each winner. Give the champs a big hand, gang. Watch for those nifty tie holders at hamfests and conventions, and congratulate the wearers in person. Theirs is a hard won victory!

All Sections Worked

It was a big year for working all sections, eight operators succeeding in snagging the available 64. The usual rare ones, such as KA, K7, etc., were successfully ferreted out by W2HXQ and



W9RBI on 'phone, and W1TS (all first week-end), W2UK, W6GRL (W4DHZ, op.), W6HZT, W6NIK and W8DOD on c.w. If you failed to recognize the call, W2HXQ is Kay Kibling, YF of W2EOA. So, congratulations, boys and gal!

Eleven operators missed but one section, and also deserve a place of honor. We list them, indicating the "one that got away." On 'phone — W6DTB (Vermont). On c.w. — W2HHF (K7), W2IOP (K6), W3AGV (KA), W3DUK (K7), W7CMB (KA), W9CWW (KA), W9GKS (KA), W9UM (KA), W9VES (KA) and W9VKF (KA).

The following each worked 62 sections. On c.w. — W1BFT, W1EZ, W1FTJ, W2GVZ, W3BES, W3EDP, W3FRY, W6AXC, W6EPZ, W6PCE, W6QAP, W6QQL, W7UQ (W9AHR, op.), W8BWC, W8IQB, W8LCN, W8OFN, W8OGF, W9GY, W9QCJ, W9YCR and W9ZAR. On 'phone — W3DQ, W5BB, W6ITH, W6OCH and W9YQN.

Club Participation

The clubs really went to town in the '39 SS. Scores were submitted by 60 club groups in competition for the gavel award put up for the




WENTT WENTK, WZUK, WEGRL (W4DHZ 04), WSRBI, WZHXQ WBDOD AND WITS WORKED ALL SECTIONS

club having the highest aggregate score. Steadily pursuing its object of "a gavel for every member," the Frankford Radio Club of Philadelphia made its fourth consecutive win with 1,000,164 points! We take pleasure in presenting the gavel to this group of master contest sharks. Well earned, Frankford! Veteran W3BES led F.R.C. Again in second place is the Milwaukee Radio Amateurs' Club, Inc., Frankford's greatest threat. M.R.A.C.'s crew ran up 572,015 points, led by W9EYH (c.w.) and W9TXF ('phone). This gang is after F.R.C.'s scalp! A dark horse, the Greater Cincinnati Amateur Radio Ass'n, jumped into third place with 421,478, headed by W9FS (c.w.) and W8BFB ('phone). Still plugging for first place, the York Radio Club of Elmhurst, Ill., considerably bettered its previous scores and hit 405,366. W9YFV (c.w.) and W9CIU ('phone) were winners in Y.R.C. Third high in 38, the Delaware Amateur Radio Club (Wilmington) slipped into fifth place, 336,769, with honors going to W3DUK (c.w.) and W3DQ ('phone).

Certificate awards are being made to the leaders (c.w. and 'phone) in each club having three or more reporting participants. The remaining 55 clubs eligible for these individual awards are listed in order of aggregate scores, together with the calls of the winners. Except where otherwise indicated the winners used c.w.: New Haven Amateur Radio Ass'n (Conn.), 235,984, W1KQY (c.w.), W1GDC ('phone); Columbia University Radio Club, 228,993, W2IOP; Birmingham Amateur Radio Club (Ala.), 224,213, W4EV; Merrimack Valley Amateur Radio Ass'n (Concord, N. H.), 181,353, W1BFT (c.w.), W1ATE ('phone); Trenton Radio Society 179,936, W3EDP (c.w.), W3AIR (N. J.), ('phone); Queens Radio Amateurs (N. Y.), 173,147, W2CWE (c.w.), W2KCH ('phone); Beacon Radio Amateurs (Phila.), 170,981, W3ATR; North Newark Amateur Radio Club (N. J.), 170,651, W2LXI; Northern Nassau Wireless Ass'n (N. Y.), 163,312, W2AYJ; Chester Radio Club (Pa.), 146,633, W3DGM (c.w.), W3DRQ ('phone); Wisconsin Valley Radio Ass'n, Inc., 144,985, W9RQM (c.w.), W9ZTO ('phone); Richmond Amateur Radio Club (Va.), 143,452, W3FBL (c.w.), W3GWQ ('phone); Wichita Amateur Radio Club (Kans.), 137,611, W9AWP; Elmira Amateur Radio Ass'n (N. Y.), 132,847,

W8DZC; Rochester Amateur Radio Ass'n (N. Y.), 132,075, W8DOD (c.w.), W8ATH ('phone); Austin Radio Club (Chgo.), 129,014, W9ZMG; Southern Connecticut Radio Ass'n, 120,202, W1DOV (c.w.), W1KNY ('phone); Mountaineer Amateur Radio Ass'n, 120,061, W8OXO (c.w.), W8JM ('phone); Hi-Q Radio Club (Lynn, Mass.), 97,781, W1BSG (c.w.), W1ERH ('phone); Twin City Bug Twiddlers (Mpls.), 95,126, W9NYH; Red River Radio Club (Alexandria, La.), 94,800, W5WG (c.w.), W5HBY ('phone); Philadelphia Wireless Ass'n, 93,420, W3HLZ; Seattle Amateur Radio Club (Wash.), 91,523, W7RT (c.w.), W7EKA ('phone); Westlake Amateur Radio Ass'n (Ohio), 86,655, W8HGW; Providence Radio Ass'n, Inc. (R. I.), 83,174, W1KOG; Southern Montana Amateur Radio Ass'n, 81,076, W7JC (c.w.), W7CT ('phone).

South Jersey Radio Ass'n, 76,871, W3HEH (c.w.), W3HDJ ('phone); Utah Amateur Radio Club, 69,900, W6FRN; Chattanooga Amateur Radio Club (Tenn.), 62,100, W4CDC; Dayton Amateur Radio Ass'n (Ohio), 60,595, W8GER (c.w.), W8CDR ('phone); Yakima Amateur Radio Club (Wash.), 59,814, W7AYO (c.w.), W7ALH ('phone); Ozark Empire Radio Club (Springfield, Mo.), 52,599, W9GBJ; Chair City Radio Ass'n (Gardner, Mass.), 51,183, W1BIV (c.w.), W1AUN ('phone); San Mateo Jr. College Radio Club (Calif.), 51,095, W6PBV; York Road Radio Club (Pa.), 49,703, W3DPU; Enid Amateur Radio Club (Okla.), 48,611, W5GFT (c.w.), W5GHN ('phone); Waltham Amateur Radio Ass'n (Mass.), 48,071, W1JOX; Santa Monica Mike & Key Club (Calif.), 48,038, W6LJD (c.w.), W6AQJ ('phone); Starved Rock Radio Club (Ill.), 46,968, W9NGG (c.w.), W9NOO ('phone); Hartford County Amateur Radio Ass'n (Conn.), 44,630, W1CSC (c.w.), W1EAO ('phone); Tu-Boro Radio Club (N. Y.), 39,663, W2KYV; Intercity Amateur Radio Club (Irvington, N. J.), 38,708, W2MAX; Cahokia Amateur Radio Club (Ill.), 37,682, W9EBX (c.w.), W9OAW ('phone); Black Hills Amateur Radio



Club (So. Dak.), 34,604, W9YOB (c.w.), W9ADJ ('phone); Bloomfield Radio Club (N. J.), 34,520, W2HZY (c.w.), W2IMT ('phone); North East Amateur Radio Club (Cleveland, O.), 30,292, W8ORM (c.w.), W8PJL ('phone); Georgia Tech Radio Club, 25,068, W4DYH (W4ERD op.); Bridgeport Amateur Radio Ass'n (Conn.), 23,777, W1GVK (c.w.), W1ACV ('phone); Sunrise Radio



MORCHIDS TO THE YF'S AND YIL'S WHOSE COOPERATION AND TOLERANCE MADE THE HIGH SCORES POSSIBLE

Club (N. Y.), 20,404, W2EVZ; Iowa-Illinois Amateur Radio Club (Burlington, Ia.), 19,093, W9QVA; Montgomery Amateur Radio Club (Ala.), 18,246, W4GBV (c.w.), W4ECF ('phone); Marin Radio Amateurs (Calif.), 16,985, W6MUF (c.w.), W6GPB ('phone); Pierre Amateur Radio Club (So. Dak.), 15,957, W9SEB; Hamfesters Radio Club (Chgo.), 15,385, W9RBR; Eastern Massachusetts Amateur Radio Ass'n, 11,812, W1WV (c.w. and 'phone).

High C.W. Participants

Scores reached adding machine proportions in the Tenth SS. Twenty-seven operators topped 70,000 points. For the first time under the present rules (40 hours, 1.25 multiplier) an operator went over the one-hundred thousand mark! Credit for this outstanding operating feat goes to Larry LeKashman, W2IOP, who worked 646 stations in 63 sections, and rang the bell at 101,115. We salute you, Larry! Swell stuff!! So near the six-figure mark that it hurts, Bert Brown, W9FS, wound up with 99,583 points, 653 stations, 61 sections. Now if one of those sections hadn't eluded him. . . .!! Nice work, Bert.

Near-ties are not new in SS contests, but actual ties are rare, especially among the high scorers. But nothing was ordinary about the '39 fray and W3BES and W8OFN tied for fourth high position with identical results — 626 stations, 62 sections, 96,798 points. Shall we flip a coin for you boys?

W3DUK's tally showed 95,445 points (609 stations, 63 sections), and W2GSA's 92,720 (608 stations, 61 sections). Respectable records on any man's slide rule. FB! Other national highs are W9EYH 86,250, W3DGM 84,638, W9VES 83,554, W1TS 83,120, W8DOD 82,240, W3EDP 81,375, W1BFT 81,298, W9RQM 79,986, W6GRL 79,552, W9ZAR 78,818, W9VFZ 78,700, W9VDY 78,075, W8OKC 77,216, W8JIN 76,425, W8NLQ 76,125, W9RSO 76,097, W7CMB

76,073, W1EZ 74,865, W9ASO 70,476, W9YCR 70.293. W8HHF 70,009.

The highest scorer in each district: W1TS 83,120, W2IOP 101,115, W3BES 96,798, W4CYC 61,729, W5KC 67,350, W6GRL 79,552, W7CMB 76,073, W8OFN 96,798, W9FS 99,583.

Leader in number of contacts was W9FS, who worked 653 stations, a new record for Sweepstakes. Also breaking the previous high and going over the 600 mark are W2IOP 646, W6GRL 635, W3BES and W8OFN 626, W3DUK 609 and W2GSA 608. Somewhat lower in contacts but not exactly lagging are: W9EYH 576, W2JAE 565, W3DGM 555, W9YFV 535, W9VES 531, W9VFZ 527, W1BFT and W8OKC 526, W3EDP, W8NLQ, W9RMQ and W9VDY 525, W1TS 520, W8DOD 519, W8JIN 512, W9ZAR 510, W2UX and W4EV 502.

Leading 'Phones

Maintaining his position as No. 1 voice man in the SS, Reg Tibbetts, W6ITH, set a new high with 55,676 points — 449 stations in 62 sections. Fast talking, Reg! Not too far behind was Larry Barton, W6OCH, 45,694, the result of 370 contacts in 62 sections. Larry continues as W6ITH's toughest competitor. A close third is W9RBI with 44,480, followed by other highs as follows: W6QEU 36,383, W9USH 32,627, W3DQ 31,124, W5BB 31,062, W9YQN 31,000, W6DTB 29,610, W9ZTO 27,592, W2JUJ 25,300, W2HXQ 24,448, W9NDA 23,790, W6AM 23,659, W7HEY 22,880, W9QJB 22,287, W9UVA 21,863, W9DKU 21,775, W9ZVX 21,708, W1ATE 21,417, W9PNX 21,340.

The highest 'phone scorer in each district: W1ATE 21,417, W2JUJ 25,300, W3DQ 31,124, W4DRZ 18,821, W5BB 31,062, W6ITH 55,676, W7HEY 22,880, W8ATH 19,494, W9RBI 44,480.

Working the most stations on 'phone were W61TH 449, W6OCH 370, W6QEU 301, W9RBI 280, W9USH 279, W3DQ and W5BB 252, W9YQN 250, W9ZTO 242, W6DTB 235, W2JUJ 232, W9DKU 223, W7HEY 211, W9ZVX 204 and W6AM 201.

General Notes

There were two definite classes of SS participants: (1) those using variable frequency oscillators, and (2) those using crystal control. The technique used by the first group



THE E CO BOYS FLOCKED 'ROUND

WINNERS, TENTH A.R.R.L. SWEEPSTAKES CONTEST

RADIOTELEGRAPH

				Type Osc. (E.C.O.		
Section	Winner	Call	Transmitter Line-Up	or C.C.)	Receiver	Bands Used
E. Penna.	Jerry Mathis	W3BES	6J7-6V6-807-809's	Both	NC101X	3.5, 7, 14
MdDelD, C.	Clyde L. Bunch, Jr.	W3DUK	802-807-807-HK54	e.c.o.	NC101X	3.5, 7, 14
S. N. J.	Hy Siegel	W3EDP	6SJ7-6V6-6A6-RK39-807's-			
			HK254's	e.c.o.	HRO	3.5, 7, 14
W. New York	Elmer Grabb	W8DOD	802-RK25-RK20	e.c.o.	NC100X	3.5, 7, 14
W. Penna.	D. J. Rairigh	W9YXD/8	6F6-6L6-814		SX16	14, 7, 3.5
Illinois Indiana	Phillip Simmons M. W. Macy	W9VES W9UM	2A5-42-6L6G-T40 X-EC Unit-802-RK25-RK20's-	e.c.o.	SACROPP COMM	3.5, 7, 14
	n . n		150T's	Both	Comet Pro	3.5, 7, 14
Kentucky	Bert Brown	W9FS	6F6/6V6-807/813	Both	RME69/DB20	3.5, 7, 14
Michigan	F. D. Bornman H. E. Stricker	WSQDU	6F6-6L6-RK20's-250TL's 6SK7-6L6-6L6-35T	e.c.o.	Super Pro HQ120X	3.5, 7
Ohio Wisconsin	Walter Wallace	W8OFN W9EYH	6F6-6L6-6L6's	e.c.o.	Homemade: 6-tube regen. super	3.5, 7, 14 3.5, 7, 14
No. Dakota	Carlyle Norman	W9ZOU	6L6G-6L6G-6L6G-100TH	c.c.	Sky Champion	3.5, 7, 14
So. Dakota	Carl G. Strauss	W9FOQ	'47-'10-T40	c.c.	McMurdo Silver 5B	3.5, 7, 14
No. Minn.	C. W. Davies	W9YCR	6SK7-6SJ7-807-808	e.c.o.	RME9D	7, 14
So. Minn.	L. A. Morrow	W9VKF	6K7/6L6-6L6G-6L6G-814	Both	HQ120	3.5, 7, 14, 28
Arkansas	Lester Woosley	W5EIJ	'47-'46'8	c.c.	SX24	7
Louisiana	Vincent L. Rosso	W5KC	59-802-807-100TH		NC101X-DB20	3.5, 7, 14, 28
Mississippi	Fred L. Ford	W5AVF	6L6-6L6G's		NC81X & pre.	7, 14
Tennessee	Paul C. McCampbell	W4CDC				3.5, 7, 14
E. New York	Elbert L. Taylor	W2EWD	'47-'46-TZ20-809's		Sky Chief	3.5, 7, 14
N. Y. C. & L. I.	Larry Le Kashman	W2IOP	Meissner Sig. Shifter-814		NC101X	3.5, 7, 14
N. N. J.	Bob Morris	W2GSA	Meissner Signal Shifter-803		RME69	3.5, 7, 14
Iowa	C. E. Gross	WOGKS	E.c.oT40; e.c.o'46-T40	e.c.o.	HRO	7, 14
Kansas	Charles A. Pine	W9CWW	802-807-814	Both	NC101X	3.5, 7, 14
Missouri Nebraska	Oscar Short Kenneth F. Peterson	W9RSO W9ZAR	59-6L6-RK39-RK37's 24A's-T20-809-T55		T.R.F., 3 tubes Howard 440X	3.5, 7, 14 7
Connecticut	Edmund R. Fraser	WIKQY	Meissner Signal Shifter-809-809's		NC101X	3.5, 7, 14
Maine	Clarence Arey	WIASG	6A6's-RK20's-HK54's	e.e.	Homemade 12-tube super	7
E. Mass.	Roger F. Hathaway	W1RY	59-6L6G-808	Both	HRO	3.5, 7, 14, 28
W. Mass.	Victor W. Paounoff	W1EOB	802-RK47		SX9	3.5, 7, 14
N. H.	Carl B. Evans	W1BFT	RK23-RK20-860	Both	Homemade super; Comet Pro	3.5, 7, 14
R. I.	Casey Infrate	W1KOG	6F6/2A5-6L6-T40	Both	ACR175	3.5, 7
Vermont	Hal Pratt	WIEZ	'03A	6.0.0.	DetAud201A	3.5, 7, 14
Alaska	Arthur B. McBride	K7GOM	802-T20	c.c.	RME69	7, 14
Idaho	E. V. Whitlock	W7GDU	6F6-6A6-6L6-809's	e.e.o.	Sky Champion & homemade pre.	7, 14, 28
Montana	E. M. Van Houten	W7JC	6L6-'10-'10's-211's	c.c.	SX16	7, 14
Oregon	L. James Larsen	W7DZL	6F6-6L6-811	6.0.0.	RME70	3.5, 7, 14
Washington	Harold G. Ingledue	W7CMB	24A-58/42-6L6-HY61-S08	Both	Homemade super	3.5, 7, 14
Hawaii	W. Howie Lee	K60QV	6A6-807.		SX24 & 1851 pre.	14, 28
Nevada	George H. Osborn	W6QQL	6A6-6L6G-TZ10's		S18	3.5, 7, 14
Santa Clara V.	Robert E. Leo	W6PBV	Meissner Signal Shifter-809-211	e.c.o.	NC101X	7, 14
East Bay	Elvin Feige	W6TT	807/802-807-100TH-250TH's		RME70 & DB20	7, 14
San Francisco Sacramento V.	Wm. A. Ladley Wilfred C. Dodds	W6RBQ W6NHA	802-841-35T-150T-250TH's 6K7-6V6-807-50T-HK54's	e.e. Both	HRO; Super Pro SX18	7, 14
San Joaquin V.	Frank Valentich, Jr.	W6MEK	59-6L6-TZ20-35T	e.c.o.	HRO	3.5, 7, 14, 28 7, 14
No. Carolina	Tom Brandon	W4CEN	76/802-807-36L6's-RK47-250TH's	Both	Homemade super	7, 14
So. Carolina	C. W. Jackson	W4DAM	6F6-HY61-HK254		HQ120X	7, 14
Virginia	Larry Arnold	W3FBL	802-6L6-807-811		HQ120	3.5, 7
West Va.	W. D. Tabler	W8OXO	89-807-100TH; 89-807		RME69 & DB20	3.5, 7, 14
Colorado	Ed F. Miller	W9WTW	6L6-6L6-809's-T55's		SX16	3.5, 7, 14, 28
Utah-Wyo.	George S. Keeler	W6FRN	6V6-6N7-809-T40's	c.c.	SX16	7, 14
Alabama	Reginald R. Cain, Jr.	W4CYC	6SK7-6L6G-RK49-75T	Both	RME69	7, 14
E. Florida	James L. Dyer	W4COB	Meissner Signal Shifter-809- TZ40's	e.c.o.	SX23 & pre.	7, 14
W. Florida	Geo. Eggart	W4EPT	6L6G-T55,,	c.c.	NC101X	7, 14
	Titles to total la Ter	W4DIA	6F6-6L6-HY61-HK24's	e.c.o.	Comet Pro	7, 14
Georgia	Wm. F. Fields, Jr.			0.0.	NC101X	7, 14, 28
West Indies	Ramon M. Marti	K4FCV	6L6G-807-35T-100TH's			
West Indies Los Angeles	Ramon M. Marti Dave Evans, W4DHZ	W6GRL	6J7-6F6-6L6-6L6-813-250TH's	Both	HQ120X	3.5, 7, 14
Los Angeles Arizona	Ramon M. Marti Dave Evans, W4DHZ Winchell Keller	W6GRL W6QAP	6J7-6F6-6L6-6L6-813-250TH's 6L6-809; X-EC-807-812	Both Both	HQ120X HRO	
West Indies Los Angeles Arizona	Ramon M. Marti Dave Evans, W4DHZ	W6GRL	6J7-6F6-6L6-6L6-813-250TH's	Both	HQ120X HRO 2-tube "blooper"-	3.5, 7, 14 3.5, 7, 14
West Indies Los Angeles Arizona San Diego	Ramon M. Marti Dave Evans, W4DHZ Winchell Keller Hayes Acton	W6GRL W6QAP	6J7-6F6-6L6-6L6-813-250TH's 6L6-809; X-EC-807-812	Both Both	HQ120X HRO	3.5, 7, 14 3.5, 7, 14 7, 14
West Indies Los Angeles	Ramon M. Marti Dave Evans, W4DHZ Winchell Keller	W6GRL W6QAP W6NIK	6J7-6F6-6L6-6L6-813-250TH's 6L6-809; X-EC-807-812	Both Both e.c.o.	HQ120X HRO 2-tube "blooper"- 57-56	3.5, 7, 14 3.5, 7, 14
West Indies Los Angeles Arizona San Diego No. Texas	Ramon M. Marti Dave Evans, W4DHZ Winchell Keller Hayes Acton R. E. Cowan, Jr.	W6GRL W6QAP W6NIK W5GKA	6J7-6F6-6L6-6L6-813-250TH's 616-809; X-EC-807-812 6L6-807-35T-100TH 6L6-HY61	Both Both e.c.o.	HQ120X HRO 2-tube "blooper"- 57-56 SW3	3.5, 7, 14 3.5, 7, 14 7, 14 7, 14

RADIOTELEPHONE

			RADIOTELEPHONE			
				Type Osc		
Section	Winner	Call	Transmitter Line-Up	(E.C.O. or C.C.)	Receiver	Bands Used
E. Penna. MdDelD. C.	Paul J. Thompson Willard S Wilson	W3DRQ W3DQ	6L6-809-T55 T21-T21-TZ40-TZ40's-T200's		Breting 12 HRO; Hallicrafter	3.9, 14, 1.75 28, 14, 3.9, 1.75
S. N. J.	A TO TIT!!!!	мопъ	ATT AT A DOM DOD TITZOFA		5-10	0.0 14.00
S. N. J. W. N. Y.	A. E. Williams Chas. F. Snyder	W3HDJ W8ATH	6J7-6L6-807-800-HK254 RK25-RK39-810-276A's		SX23 SX17	3.9, 14, 28
W. Penna.	R. H. McCague	W8KBJ	GA6-802-RK20's-HF300's		NCIOIX	3.9, 14, 28 3.9
Illinois	Paul L. Edwards	W9NDA	6F6-6L6-TZ40-35T's-354's	DOM	MOIOIA	3.9, 14, 28
Indiana	Aldwin G. Ferris	WOUTL	6K8-6F6-6L6-T20-T55	e.c.o.	S-20	3.9
Kentucky	W. E. Leatherman	W9YQN	802-807-807-T40's	e.c.o.	RME69	3.9, 14, 28
Michigan	Zeph Willison	W8JAH	Signal Shifter-807-801-354's; 6L6- HK24-HK24's	Both	FBXA	3.9, 14, 28
Ohio	Robert J. Neff	W8CDR	59-59-841; 89-802's		NC100X	3.9, 14
Wisconsin	Ross E. Hansch	W9RBI	807-807-T40; 6C5-6L6-807	Both	NC81X	1.75, 3.9, 14, 28
No. Dakota	D. M. Beaudine	W9RPJ	6L6G-HY60-T20-T40's	e.c.o.	11-tube homemade super	3.9, 14
So. Dakota	Robert Mattison	W9USH	6L6G-807-807's	c.c.	RME69 & DM36	3.9, 14, 28
No. Minn.	Jack P. Burke	W9UVA	6L6-807-T55	c.c.	SX16	3.9, 14, 28
So. Minn.	Francis C. Kramer	W9DEI	6L6-807-T55-T200		Hammarlund Pro	3.9, 14
Arkansas	Wayne Chitwood	WEDDYT	6A6-807-T55-T55's	c.c.	RME70	14, 28
Lousiana Tennessee	R. K. Andrews Homer Smith	W5HBY W4DFB	6V6-807-HK24's '47-59-809-808's	e.e.	Sky Champion HRO	1.75, 28 14
E. New York	Kay I. Kibling	W2HXQ	6L6-809-'03A; 6L6-807-RK47-			
N. Y. C. & L. I.	Viola Grossman	W2JZX	RK63's 6L8-RK20-T200's	c.c.	RME69 & pre-sel. HQ120	1.75, 3.9, 14, 28 3.9
N. N. J.	James A. Wotton	W2JUJ	80 -35T-100TH's		HRO	3.9, 14, 28
ľowa	Wm. R. McGrew	W9JIS W9PNX	6L6-6L6-807's-51Z's Meissner Signal Shifter-T40-		HQ120X	3.9
Kansas	George E. Jauss	Walky	TZ10's	e.c.o.	RME9D-RME510X	14, 28
Missouri	Dow. B. Summers	W9KOH	6F6-6L6-RK39's-RK63		SX17	1.75, 28
Nebraska	Harrison S. Campbell	W9ZVX	6V6-809-809-809's	C.C.	Sky Chief; Howard 438	1.75, 28
Connecticut	F. M. Dingwall	W1GDC	6F6-6L6-808-852's	Both	Homebuilt; HQ120	3.9, 14
Maine E. Mass.	V. H. Ashton Webster Reynolds	W1COM W1JNX	6A6-6L6-T20-T556L6-HK54; 6L6-RK49; 35T's;		SX17	14
Pr. WIRSS.	Webster Keynolds		6L6-RK49-809-HK54's		RME70	1.75, 14, 28
W. Mass.	Gordon Wiley	WIAUN	802-807-T55's		RME70	3.9, 14, 28
N. H.	C. R. Knowlton	WIATE	6L6-6L6's-100TH's	c.c.	RME70	3.9, 14
R. I.	Leonard Finkle	WILBY	NITTED 11 TETELOO		AYCHOOXE A	
Vermont Alaska	S. F. Martin Herman I. Lerdahl	W1BJB K7HQZ	NTE exciter-HF100	c.c.	NC100XA	28
Idaho	Kenneth M. Rude	W7FQT	6L6-'10-100TH; 6L6-'10-T55	c.c.	Patterson PR10; Halli	
Montana	Dan Fulton	W7FLT	6D6-6V6-6N7-807-35T	Both	crafter Super Seven Homemade super	3.9, 14 1.75, 3.9, 14, 28
Oregon	Carl Austin	W7GNJ	6L6-T20-T55-T55's		HQ120X	1.75, 3.9, 14, 28
Washington	Albert W. Wesley	W7EKA	42-6L6-6L6-TZ40-50T		RME69	3.9, 14, 28
Nevada	B. E. Edwards	W6FUO	6L6-TZ20's-T55's		PR10 & pre.	3.9, 14
Santa Clara V.	H. D. DeVoe	W7MF/6	6A6-6A6-807-150T		Breting 12AX	3.9, 14
East Bay	D. Reginald Tibbetts	W6ITH	6C5-6L6G-807-814-806's	Both	Super Pro; Homemade super	1.75, 3.9, 28, 56, 112
San Francisco	Joseph Horvath	W6GPB	RK23-TZ40-HK354	e.c.o.	Comet Pro & Sargent signal booster	14, 28
Sacramento V.	W. E. Norsworthy	W6IMV	'47-6L6-100TH's		RME69	14
San Joaquin V.	Peter K. Onnigian	W6QEU	6F6-809-809's	Both	9-tube A.R.R.L. super	
No. Carolina	Chas. W. Boyles	W4DST	6L6-807-35T-100TH's	c.c.	('38 Handbook) PR10	1.75, 28 3.9, 14
So. Carolina	Wade H. Holland	W4AZT	6V6G-6L6's-805's	e.c.o.	Hammarlund	
Vicainia	F. S. Anderson, Jr.	W3GWQ	6L6-807-T40's	Both	Super-pro ACR155	3.9 1.75, 3.9, 14
Virginia West Va.	J. E. Hoffer, Jr.	W8CWY	6L6-6L6's-T40's-852's		Homemade super	14
Colorado	James H. Goss	W9ZIX	6L6-807-T40's	c.c.	RME9DS	1.75, 3.9, 14, 28
Utah-Wyo.	Chester R. Ashby	W6DTB	807-RK20/TZ40-800's	e.c.o.	SX16	3.9, 14, 28
Alabama	Bill Britton	W4ECF	42-807-35T-100TH's	c.c.	RME69	14
E. Florida W. Florida	Robert M. Haskins Eddie Collins	W4DRZ W4MS	53-53-801's-T125 6A6-RK49's-T55-T200	c.c.	RME69-DB20 RME69; HRO;	14, 28, 56
					HQ120X	14, 28
Georgia	Geo. P. Rankin	W4BK	6J5-6L6-809-809's		RME70	hambangana.
Los Angeles	Don C. Wallace	W6AM	6A6-6L6GX's-250TH-300T's	6.6.	RME69/RME70 & DM36	1.75, 3.9, 14, 28
Arisona	James B. Stevens	W6PCB	6L6-807-HY51Z	c.c.	NC101X	28
San Diego	R. H. Culbertson	W6CHV	59-802-HF100	Both	Homemade super	1.75, 3.9, 14, 28
No. Texas	W. E. Varley	W5FAB	53-HY25-HY40Z-HY40's	e.e.	Homemade super	3.9, 14
Oklahoma	Thomas S. Depew	W5GHN	E.c.o./c.c6L6-RK28-250TL's	e.c.o.	NC101X	3.9, 14
So. Texas	Wm. T. Caswell, Jr.	W5BB	53-RK23-TZ20's-100TH's		NC101X	3.9, 14, 28
New Mexico	T. J. Fitzsimmons	W5UU	6L6-6L6-807-HY25's	e.c.o.	SX17	28

was to flit here and there through the bands, alighting on the stations with which contact was desired. This is the proven best method of getting sections. The second group, confined to one or a comparatively few frequencies, put on their best Sunday dress and invited the band-cruising lads to "come to them." CQ's were profitable to this crystal-controlled gang as they cleaned up stations available in the vicinity of their frequencies, and sat tight until a new crop appeared out of the wilds.

34.2% of all winners used e.c.o. entirely, 41.6% used c.c. entirely, and 24.2% used both e.c.o. and c.c. The c.w. contingent went strong for variable frequency work with 41.3% using e.c.o. entirely, while only 26.3% of the 'phones chose exclusive use of this method. 54.4% of the 'phone winners stuck by e.c. throughout the contest, and 19.3% used both methods. 30.1% of the c.w. gang used c.c. and 28.6% used both crystal and e.c.o. These percentages, figured only from the work of the winners, would hold substantially for all contestants.

7-Mc. continues as the most popular and profitable c.w. SS band, with 14-Mc. a close second. 3.5-Mc. is also well used, a comparatively small number using 28-Mc. Among the voice operators, 14-Mc. was most used, followed closely, in order, by 3.9- and 28-Mc. 1.75-Mc. was used about 45% as much as these latter two bands, and 56- and 112-Mc, were not entirely forgotten. W6ITH made contacts on six bands, 112 through 1.75-Mc.

The highest one-band score seems to be that of W9ZAR -78,818, all on 7-Mc. Also on 7-Mc. exclusively, W2GUP made 57,348, W3HEH 52,987, W4WE 30,648, W8SCW (single frequency) 5,168, W9ZFP 23,368, and W1ASG 17,138. Using only 3715-kc., W2DYO ran up 12,450 points. while W3AKT, operating only between 14,250 and 14,300 kcs., made 10,783. W8CWY, with two crystal frequencies on 14-Mc. 'phone, hit 13,409.

Did you notice that many well-known DX-ers tried their hand at the SS? Such familiar calls as W2UK, W6GRL, W2HHF, W9RBI, W3EDP, W9FS, W5BB, W4CEN and W8ELC and many others were very much in evidence. The DX gang found a new thrill awaiting in the good ole SS! . . . W8LEC made W.A.S. in a total elapsed time of 22 hours, 45 minutes, with less than half of that time actually spent as operating time. . . . Numerous others worked all states and dozens, even hundreds, filled in missing states towards the W.A.S. award. . . . The SS provides the year's biggest opportunity to work the elusive states. . . Remembering WIEZ (Vt.) on about 7280-kc. in the previous contest, W6PJR bought a crystal near that spot in a studied attempt to get Vermont—he got it, and W1EZ at that... W1BJB took a portable rig to Vermont, not for the contest, but at the request of several W6 28-Mc. 'phones, who were working for W.A.S. His choice of the SS week-ends was a happy one. . . . W9PNE received answers to 35% of his CQ's, while 41.5% of his calls to other stations brought results. . . . Says W9TQL, voicing the feelings of hundreds, "More and more hams are awaking to the fact that the Sweepstakes Contest is by far the greatest contest sponsored by the League, and that pleasure in seeing how many stations and states can be worked is much greater than can be derived from any other amateur activity." . . . Out of 220 stations, W9WQB worked 180 on 3.5 and 7 Mc. with 7 watts to a pair of '45's, the balance with 35 watts to a 6L6. . . W9RQM writes, "Operating was faster in this contest

than in any I have ever entered, and this was my sixth consecutive SS. Worked 382 stations in '38, and 525 this year in the same time." . . . And W9UM observes, "The contest certainly far exceeded any of the past, and one can only marvel at the skill of operators over that of past years." . . . Did you have any trouble deciphering the names of some of those towns, such as Nacogdoches, Texas?! But think of the poor fellows who lived in those places and had to send such "ten-dollar-words" on each contact! You should have seen how some of the lads guessed at the difficult ones. It was "accuracy last" in some cases. . . . Third highest 'phone, W9RBI, confesses, "I went out to get W6ITH's scalp. However, got quite a kick out of working all 64 sections and hope at least to have slight honor of being only 100-watt 'phone to do that." The honor is yours, OM, and not a slight one, either. . . . Return postal cards were sent to hundreds of stations that did not submit contest logs, to obtain confirmations of contacts indicated in winners' logs. These confirmations provided final proof that the winners are rightfully the winners! . . . W4AAQ used more log pages in 36 hours of SS operating than he usually does in six weeks of normal operating. Didn't we all! . . . (Continued on page 92)

* A.R.R.L. QSL BUREAU

FOR the convenience of its members, the League maintains a QSL-card forwarding system which operates through volunteer "District QSL Managers" in each of the nine United States and five Canadian districts. In order to secure such foreign cards as may be received for you, send your district manager a standard No. 10 stamped envelope (standard business size, $9\frac{1}{2}$ " x $4\frac{1}{8}$ "). If you have reason to expect a considerable number of cards, put on an extra stamp so that it has a total of six cents postage. Your own name and address go in the customary place on the face, and your station call should be printed prominently in the upper left-hand corner.

- W1 J. T. Steiger, W1BGY, 35 Call Street, Willimansett, Mass.
- W2 H. W. Yahnel, W2SN, Lake Ave., Helmetta, N. J.
- W3 Maurice Downs, W3WU, 1311 Sheridan St., N. W., Washington, D. C.
- W4 G. W. Hoke, W4DYB, 328 Mell Ave., N. E., Atlanta, Ga.
- W5 James F. Manship, W5ALE, 910 So. Boston, Tulsa, Okla.
- W6 Horace Greer, W6TI, 414 Fairmount Ave., Oakland, Calif.
- W7 Frank E. Pratt, W7DXZ, 5023 So. Ferry St., Tacoma, Wash.
- W8 F. W. Allen, W8GER, 324 Richmond Ave., Dayton, Ohio.
- W9 Alva A. Smith, W9DMA, 238 East Main St., Caledonia, Minn.
- VE1 L. J. Fader, VE1FQ, 125 Henry St., Halifax, N. S.
- VE2 C. W. Skarstedt, VE2DR, 236 Elm Ave., Westmount, P. Q.
- VE3 Bert Knowles, VE3QB, Lanark, Ont.
- VE4 George Behrends, VE4RO, 186 Oakdean Blvd., St. James, Winnipeg, Manitoba.
- VE5 H. R. Hough, VE5HR, 1785 First St., Victoria, B. C.
 - K4 F. McCown, K4RJ, Family Court 7, Santurce, Puerto Rico.
 - K5 Norman F. Miller, K5AF, 15th Air Base Squadron, Albrook Field, Canal Zone.
 - K6 James F. Pa, K6LBH, 1416D Lunalilo St., Honolulu, T. H.
 - K7 Jerry McKinley, K7GSC, Box 1533, Juneau, Alaska.
 - KA George L. Rickard, KA1GR, P. O. Box 849, Manila, P. I.



ON THE ULTRA HIGHS




CONDUCTED BY E. P. TILTON.* WIHDQ

VIOLENT sunspot activity and its resultant magnetic disturbances, of which the aurora borealis is visual evidence, may raise havor with our wire services and cripple our highfrequency commercial radio, but it certainly injects new life into the old Five-Meter Band! Though this phenomenon, "aurora skip," has been observed many times in the past, there has probably never been, in the history of u.h.f. communication, a period when the peculiar effects of this condition on 56-Mc. signals have been so pronounced as during the last week of March, 1940. Starting, apparently, on the morning of March 24th, the five-meter band went on a most amazing binge; and only as this is being written, March 31st, does it appear to have sobered up!

Saturday evening, February 24th, also produced a brief but exciting spell of "aurora DX" in the hour between 10:30 and 11:30 p.m. The familiar flutter, now generally recognized as the "tip-off," was noticed on the signals of W2MO during his regular 9:30 sked with the W1's. All

*329 Central St., Springfield, Mass.

All time mentioned is local time for the station whose work is reported.



The famous horizontal "Q" Beam at W9ZHB, a quarter-wave spaced affair fed with a two-inch transposed line. Height above ground 65 feet. This beam and two others are rotated by a common mechanism.

signals appeared to broaden out, as though badly frequency-modulated, this condition growing gradually worse until c.w. became the only satisfactory means of communication.

W8QDU, Detroit, started things off at 10:15 P.M. when a c.w. CQ raised W2AMJ, thereby completing the first 25-point contact to be recorded in the 1940 U.H.F. Marathon. This was quickly followed by c.w. contacts with W1IZY, W1HDQ, W3BZJ, and W3BYF; a total of 95 points in one hour, on a band which had appeared dead when Fred first listened in at 10 P.M.!

W3BZJ worked, in addition to W8QDU, W1's IZY and FJN; both in eastern Massachusetts. This may be regarded as a fair indication of the range of effectiveness (200 to 450 miles), as neither of these stations was audible with any degree of strength at W1HDQ, one-third of the way in between. W3BZJ was also much weaker than normal at this time at Wilbraham. W2AMJ, using tone, worked W1IZY; and W1LSN at Exeter, N. H., reported hearing W2AMJ, W3BZJ, and W8QDU. QDU was apparently heard at all points in W1, 2, and 3 where any stations were active.


All this was but a practice session for the recurrence of this phenomenon on the 28-day cycle on March 24th. The disruption of all sorts of communication on this date, by one of the most violent and widespread magnetic disturbances on record, is probably not news to anyone. For our own part, we "missed the boat" quite completely. The winter's deepest snowdrifts — this on Easter Sunday in New England — made roads to our Wilbraham QTH impassable, so we learned about the excitement too late to get in on the best of it. With sincere thanks to those who reported their observations promptly, we offer the following hastily-compiled summary of "stationsheard-and-worked" reports received thus far:


W1HXP, Newton Center, Mass., worked W3's BZJ, DBC; heard W2AMJ, W3FJ, and W8CIR.

WIGUY, Ludlow, Mass., heard W3's DI, DBC, BYF; W8's NYD, VO, CIR. No contacts made because of lack of c.w. facilities. New beam ineffective. Signals of semi-locals weaker than normal. Band equally good March 25th.

W1LLL, Hartford, Conn., worked W3's DI, DBC; W8's CIR, LKD. Heard W3's BYF, BZJ, FJ; W8's NYD, VO, QQS. First signal heard was W3DBC at 11:00 A.M. Signals best around noon and midnight.

W3BZJ, Glenside, Pa., worked W1's VC, DBM, HXP; W3CYW; W8's NYD, LKD,





High winds and sleet storms exacted a heavy toll in February and March. The 12-element beam at W1DEI, shown "before and after," was one of the casualties.

CLS. First sign of flutter noted on W2JCY at 11 A.M. Last station worked was W8NYD, 13 hours later.

W3DI, Philadelphia, worked W1's LLL, IZY; W8's CLS, CIR, the latter on Monday night. Heard W1's KLJ, KTF, HXP; W3FJ; W8's RKE, VO; W9's ZHB, GGH.

W3CGV, Wilmington, Del., heard W8's CIR, CLS; W3's EIS, DBC, BYF; W2AMJ.

W3DBC, Washington, D. C., worked W3's CUD, HOH, EIS, BYF; W1's HXP, LLL, CLH, KTF, VC, IZY; W8CIR, and possibly W8VO. All contacts on c.w. Last activity heard at 1 A.M. Conditions apparently similar on Monday night, but no long distance heard.

Va., W3FJ, Richmond, heard W1IZY. W2AMJ, W3DBC, W8CIR, and many unreadable 'phones. W3DBC, normally S7, a wavery S3.

First noted band open at 10:30 A.M.

W8VO, Akron, Ohio, heard W1KTF, W2AMJ, W3DBC, W8CIR. Contacts with these and others awaiting confirmation. High audio-frequency background, apparently about 15,000 c.p.s. at 4 p.m., 10 to 12 db above average noise level. Under this racket, 2 to 5 db down, mixture of sigs which could not be identified until 5 P.M., when W2AMJ was unscrambled. By 6 p.m. interfering noise was down about 5 db, and c.w. sigs began to take shape, and W1's, 2's, 3's and 9's were logged with difficulty. W2AMJ's nice tone sounded like buzz-saw, signal 500 kc. wide, while W8CIR (70 miles away) on c.w. sounded like low drone of airplane motor and was 1000 kc. wide! At one time, around 9:30, W1KTF was nearly 30 db up, 300 kc. wide, practically impossible to copy.

W9ARN, Bartonville, Ill., worked W8's LKD, QQS, TIU, CIR. Heard W3's DI, DBC, EIS, BZJ; W2AMJ, W8's CLS, NYD, VO; W9GGH, and some station standing by for W9GHW at Kirkwood, Mo. First noted high-frequency buzzing on Ten at 1 P.M., getting very bad at 4 P.M. Thought it must be power line. Went out with car radio to check line - no bad spots. Stopped at airport and found teletype haywire. Ten wide open to East Coast all the while. No contacts made until c.w. was arranged for at 10:50 P.M. Called all 56-Mc. stations, using voice previously with no success. Any sig heard never seemed to get more than one "R" above noise level - more like trying to copy very weak local. Best position of beam for W8CIR shifted from north to northeast. Michigan sigs best with beam straight north. Aurora plainly visible during late evening.

W9KOA, Ironton, Minn., heard W8CIR and W9GGH in QSO at 7:52 P.M., both S-6. Heard W9ARN on voice at 8 P.M. Conditions poor on all frequencies all day. All commercial bands dead. 14 and 28 Mc. open at intervals, skip short. Northern lights very bright. Weather was clear

and cold.

All the above information, in the form of liberal quotes from an avalanche of letters received between March 26th and 30th, relates to conditions prevailing on the 24th and 25th; but it is not the entire story, by any means. W3BZJ states that every night from the 24th to the 29th, at least one signal was heard which showed aurora effect. On Friday night, the 29th, our compilation of this copy was interrupted by a phone-call from W1GUY telling us that the band was opening up again. A mad dash to W1HDQ ensued — and we're not sorry we went!

The daily weather map, the barometer indications, and general local weather conditions had been screaming "Five-meter DX tonight" at us all day. One of the best nights for inversion bending yet experienced this year — with some aurora refraction thrown in for good measure — added up to one of the most interesting sessions we've

had on Five in many a day.

U.H.F. DX RECORDS

TWO-WAY WORK

56 Mc.: W1EYM — W6DNS, July 22, 1938. 2500 miles.

112 Mc.: W9WYX/9 — W9VTK/9, Oct. 7, 1939.

224 Mc.: No two-way work beyond a few miles definitely recorded. 224-Mc. workers, please report claims.

U.H.F. DX HEARD

56 Mc.: VK2NO, heard by Cecil Mellanby, Pwelheli, Wales. 10,000 miles.*

112 Mc.: Record uncertain. We have reports, as yet unconfirmed, of Boston-New Jersey reception. Facts needed.

224 Mc.: Mt. Washington, N. H., heard by W1FUR, Seabrook, N. H. 99 miles.

* Not substantiated.

It is too late, at this time, to attempt a complete summary of conditions; but due to the extraordinary state of affairs a few observations certainly are in order. At times it was difficult to tell whether the signals were inversion-bent or whether a short "aurora skip" was involved. Between 7:45 and 9 P.M., contacts with W3DI, Philadelphia (200 miles), and W2KLZ, Johnsonville, N. Y. (100 miles over hilly country), showed a combination of both effects. Both sigs were clear and strong at times, showing no indication of flutter whatsoever; indicating that pure inversion-bending, only, was present. Occasionally the c.w. would weaken and go fuzzy, and at these times the band would fill up with the raspy c.w. of the aurora-refracted W8's and southern W3's. Aurora effect was almost completely absent between 9 and 10, during which time several excellent voice contacts were had with W2's and 3's over distances ranging from 100 to 200 miles. Later these faded out again, and the aurora flutter (and the W8's) reappeared. Between 10 and 11:30, W8's CIR, VO, and QDU; and W3DBC and W3RL were heard knocking off the QSO's in fine style, all of them on c.w. With these and countless W1's and 2's on c.w., the five-meter band presented a strange sight to one accustomed to 'phone or m.c.w. only, after nine years of listening to modulated signals on Five! Though not a few ragged fists were heard (including your conductor's), plenty of real operating was going on, too. The predominance of chirpless T9 c.w. was a far cry from the hash of u.h.f. DX sessions of another day! Significantly, a number of fellows were heard Saturday, March 30th, sending "V's" and getting set for the next time.

Shortly before midnight the aurora effect disappeared and extended-locals came up in strength. An after-midnight chat with W3BZJ brought out the fact that Bob, usually one of the most successful, had been having little luck in raising stations, though his list of calls heard was impressive: W1's IUU, IZY, LLL; W3's RL, DBC, IIS;

W8's BIQ, CIR, QDU, PKJ, LZN, VO, LKD; W9's ZHB, GGH, UDO.

Such, briefly, has been the state of things on Five in late March. Before we leave this aurora business we'd like to ask for observations from fellows beyond the range thus far reported. The most western call mentioned is that of W9ZJB, Kansas City, Mo., who was heard by W8CIR on March 29th. And a word of advice, too: remember that sunspot activity reputedly runs in 28-day cycles—note peaks on Feb. 24th and March 24th. If you are reading this in late April, be sure to keep a close watch on Five. And don't just listen—get out the old key and make calls at frequent intervals—you never know what may be waiting to break!

HERE AND THERE:

INTEREST in Five is growing in nearly every section of the country, it appears, in proof of which we offer a few facts gleaned from SCM reports and correspondence.

In Alabama, W4's GRL, EIJ, CVM, CYM, EAY, EDR, and ELV are reported on Five, or getting ready. Stick with it, boys; we'll be looking for Alabama this spring. Very few of us have it, to date, I'm sure. And in Florida a 56-Mc. Net is in process of organization, with W4's ACZ, GFN, BYD, FNR, DCF, ALP, AKA, EQK, and MS mentioned. Robbie, W4EDD, and W4DRZ are still checking Five daily, and have been recently joined by W4FLH.

In Georgia, W4FBH reports W4AEI and W4DNO getting set. W4GMK (ex-W2LOY) is interested in skeds with W1, 2, 3, and 8. He reports considerable activity in Atlanta

weekends.

Another "Century-Clubber" gone wrong is Wilmer Allison, W5VV, who has 600 watts on Five, as promised, and a DM-36-HRO combination. In northern Texas W5IKH and W5FVN are after recruits for a 56-Mc. Net.

W7AXS, Mercer Island, Washington, reports contacts with W7's EUI, Kirkland; DYD, Bothell; CEC, Everett; and GKF, HCU, and GXP, all of Seattle. He says he was doubling in the final when heard on 28 Mc. by W9ZJB, as reported last month. This has now been corrected by revamping the exciter so that the final now runs straight-through. He is on each Sunday night at 8 P.M., running 400 watts.

W8's RTW and TXB, Elmira, N. Y., are active on 28, 56, and 112 Mc. They would like skeds with out-of-town stations, with a view to working some u.h.f. DX.

W9ZHB and W9ARN have several new prospects in Illinois and around Davenport, Iowa, where W9HAQ is already on and W9's UKH, QNG, and EWH coming. Another new state is thus in prospect for many of us. ZHB relates that Five worked out very nicely in handling an interesting bit of traffic recently. Contacting CE2BX on Ten, Ed learned that Mr. Poulter (of Byrd snow-cruiser fame) was in Valparaiso, Chile, and was desirous of contacting W9TP. A contact with W9VHG, a 'phone-call by VHG, and W9TP was on Ten to keep the sked.

It has been suggested that we include each month a small "box" listing the current records for u.h.f. DX. Thumbing through our *QST* file netted the following:

112 MC.:

strange goings-on on 2½ recently, but no word has yet been received of any DX being worked, other than a slight extension of the daily operating range on several occasions. On March 14th, between 4:45 and 5:45 P.M., W2HNY at Riverhead, L. I., heard music, apparently a s.w. b.c. harmonic, on 112 Mc. W2BZB, some 60 miles distant, and W1CPL, 30 miles, were heard fading rapidly at this time. At 7 to 7:45 this same evening, W1HDQ was heard with good strength by W2IQF and W2GPO of Huntington, L. I., nearly 100 miles from Wilbraham, and by several

operators along the Connecticut shore at distances ranging from 60 to 85 miles. W1HWB insists that he heard a German s.w. station and some commercial c.w. on 112 Mc., one day early in March, around noon. These sigs were heard for only a brief period, but both Crawford and his wife heard the

signals clearly.

We feel sure that some sort of DX will be worked on this band before the end of 1940. It will be interesting to watch 112 Mc. during periods when Five is obviously "open." The right combination of fortunate conditions might easily bring 112-Mc. signals down at some distant point. We most heartily recommend careful listening on 2½ at such times. This band will bear watching during late April, if the 28-day sunspot cycle manifests itself as anticipated.

Frequency modulation has many new recruits. Users of f.m. now include W1's KH, ELP, JP, EYM, INF, LFS; W2BZB; W3HFE; and W8AGU; with scores of others reported abuilding. Some of the crystal-controlled stations are W1's LIH, HDF, HDQ, AVV, KLJ; W2HGU; W3's FX and

EIS; W6's AVR and OIN; and W8QDU.

The real need on 21/2 is for more use of the f.m.-type of superhet. The attractive thing about this type of receiver is that, even if there are no f.m. transmitters in your vicinity, it will do a swell job on the modulated-oscillator rigs. Selectivity, while of course not equal to that of the a.m.-type of receiver, is far better than that obtainable with the superregen. Even the worst of the oscillators are quite readable, and if the audio in the transmitter is even decent the quality of the received signal will at least equal that of similar modulation applied to a low-frequency rig.

Acorns, while desirable, are by no means necessary. The Goodman Converter, described in March QST, has demonstrated that the loktal tubes can be made to do a very nice job on 21/2. W1KH has put one of these together and is using it in conjunction with a Browning f.m. receiver, in place of the regular 43-Mc. r.f. section. This combination not only does very nicely on 21/2 and 5 but works splendidly

on the 43-Mc. band also.

From small and moderate-sized cities everywhere are coming reports of increased interest in 112 Mc. In Fitchburg, Mass., for instance, W1KJO sends word that JYA, KYI, LAH, LDV, LXE, LXT, and MBL are on regularly. An Emergency Net is active each Tuesday night, with all 112-Mc. stations participating. Some of these boys will, no doubt, be working portable from the top of nearby Mt. Wachusett, now that mountain-climbing weather has returned. A 50-mile working radius is assured from this 2250foot elevation with even the simplest equipment.

Here's a good chance for the gang of W2 and W3 to take a crack at working some 112-Mc. DX: On the afternoon of Saturday, May 4th, at about 3 P.M., W3BZJ/3 will be operating from a plane at an altitude of 7000 feet over Washington's Crossing, up the river from Trenton. If flying conditions are unfavorable the event will be postponed until

May 11th.

The volume of reports of 112-Mc. activity picked from SCM reports, alone, is such as to preclude the possibility of listing all the active stations mentioned each month. Instead of trying to do this we hope to present a brief résumé of the conditions in one particular area each month. What is going on in your town? Drop us a line and give us the details on your neighborhood.

224 MC.:

1BBM, at North Harwich, on Cape Cod, reports that he has been heard by WIJLY, Taunton, Mass., some 50 miles away, which is mighty creditable going on this frequency. WICGY, who spends his weekends on the Cape during the summer, has promised that he will be on

11/4 this summer, to keep Bates company. W1HDF, Elmwood, Conn., has HK-54's running on 224 Mc. Carl says they appear to be able to take plenty more than the 160 watts he's putting into them. He's plenty strong at W1HDQ, and is working to contact W1AIY at Wolcott. They work, with fairly strong signals, on Five, but have not broken down this 18-mile indirect path on 11/2 to date, though both insist that they will make it -- "or

else."

U.H.F MARATHON

COMPLETE JANUARY AND FEBRUARY RE-PORT-EARLY REPORTS FOR MARCH

Call	JanFeb. Contacts 56 112 224	JanFeb. March Score Reports	States in 1940
WIATY WICLH WICUC WIDJ WIEHT WIEKT WIEKT WIADF WIHDQ2 WIHDQ2 WIHXP WIJJR	13 2 33 32 10 4 56 4 32 38 22 38 26 6 43 13 15 36 5 1 63 14 63 14 63 14 63 62 12 39 6 6 33 23	44 9 666 27 199	251422487688421487284781
W2AMJ W2BZB W2COT W2GAX W2HNY W2JND W2IUN W2LAL W2LEN W2LEN W2MO W2VK	57 5 55 36 18 2 3 25 28 27 96	122 173 129 73 49 20 36 13 10 60 13 58 16 242 26	11 25 223 4 228 1
W3AC/3 W3AWM W3AWS W3BYF W3BZJ W3CYW W3CYW W3FJ W3FSM W3FJ W3FSM W3FSM W3FSM W3FSM W3FSM W3FX W3HOH W3HOH W5ALG W6KYT W6KYT W6KYT W6KYY W6KYY W6CP/6 W6OVK W6OVK W6OVK	32 11 13 82 7 23 30 10 10 10 10 10 10 10 10 10 10 10 10 10	78	5331355444312229561111111111
W7G8J	man, 200mg 400-g	4	1
W8AGU W8BJG W8MEM W8NKJ W8QDU* W8QQS W8RUE W8TIU	19 6 8 4 1 19 2 6 15 1	32 — 8 — 7 — 29 141 175 20 — 36 — 15 9 98	1 1 1 8 1 2 4
W9ARN W9ASO W9BJV W9VHG W9VWU W9ZJB	5 4 1 16 2 5	6 155 2 — 27 — 4 — 6 2	5 1 3 1 2

Includes reports received up to April 7th only.
 Not eligible for award.
 February certificate winner.
 Looks like tops for March.

A few others are reported "firing up" for 224 Mc. Prospects look good for some interesting doings in the vicinity of Washington, D. C., with W3AWS planning to work from White Oak Canyon in Virginia this summer. This spot is 75 miles from Washington, but it is a clear-vision path and should present a fine opportunity for setting up a two-way record on 224 Mc.

Narrow-Band Constant-Level Speech Amplification


Combining Band-Pass Filter and Output Limiter for More Effective Modulation

BY GENE TURNEY,* W2APT, AND RICHARD SHIMER*

■THAS been generally realized — although the principle has had little application in amateur 'phone circles — that more effective voice communication could be obtained by limiting the band of transmitted audio frequencies to those which contribute most to the intelligibility of speech. These frequencies, lying between approximately 300 and 3000 cycles, do not ordinarily have as high an energy content as those below 300 cycles; but the latter are the ones which, because of their higher amplitude, set the level for 100% modulation. Therefore if we eliminate frequencies below about 300 cycles the level of the intelligibility-bearing higher frequencies can be boosted appreciably before the 100%-modulation mark is reached, resulting in higher effective modulation -from the standpoint of clarity and "getting through"—than is possible when the whole audio band is transmitted.

The elimination of the lower frequencies also removes hum originating in the preceding stages in the speech system, and takes out a good deal of the background noise. Elimination of frequencies above 3000 cycles takes out hiss and the general "shushing" caused by improper enunciation of words at the microphone. The net result is much clearer, more understandable speech which will be highly effective in penetrating through noise and QRM.

* Kenyon Transformer Co., Inc., New York City.



The speech amplifier is built in a standard cabinet for table mounting. Potentiometer controls are the usual volume control and a control for speech compression. A toggle switch is provided for cutting the band-pass filter in and out.

The telephone people know what's needed to get maximum communication with minimum power. Hams could benefit by taking the tip, if they would—even if it meant sacrificing some of that great intangible, "quality." Voice signals will pack more wallop, especially through QRM.

A band-pass filter of suitable characteristics, combined in the speech amplifier with a modulation-limiting device which will keep the average modulation percentage as close as possible to 100% without "shooting over," should represent a combination hard to beat in putting the most effective signal on the air. The unit shown in the accompanying photographs was built to do just such a job, and actual use in ham communication has shown that the two features are well worth the small trouble of installing them.

The complete circuit diagram is given in Fig. 1. The amplifier has three stages — 6SJ7 pentode microphone input, followed by a single 6F8G section, which works into the 6F6 output stage — resistance-coupled up to the grid of the 6F6. The band-pass filter is inserted between the 6F6 and the following amplifier, modulator, or whatever is driven. The limiter circuit, using the second section of the 6F8G, is rather novel, and since it occurs first in the circuit will be considered first.

Limiter Operation

The left-hand section of the 6F8G is the limiter tube. The 6F8G plate and 6SJ7 suppressor are at the same d.c. potential, and the value of this potential is initially set, by adjustment of the 6F8G circuit, so that it is approximately the same as that of the 6SJ7 cathode when there is no signal; i.e., no sound at the microphone. Under these conditions the gain through the 6SJ7 is the same as in a normal stage having the suppressor connected directly to cathode. Actual adjustments are made by setting the 6F8G plate and cathode taps on the bleeder, R_{18} , so that the plate current flowing through the 100,000-ohm resistor, R_{3} , causes a drop sufficient to bring the plate to the same potential as the 6SJ7

cathode. At the same time, the grid bias should be such that the tube operates practically as a plate detector; that is, the bias is near the platecurrent cutoff point. With the 30,000-ohm bleeder

specified for R_{18} , the proper point for tapping on the plate is 4300 ohms from ground, and the cathode tap should be 24,000 ohms higher (1700 ohms from the negative end).

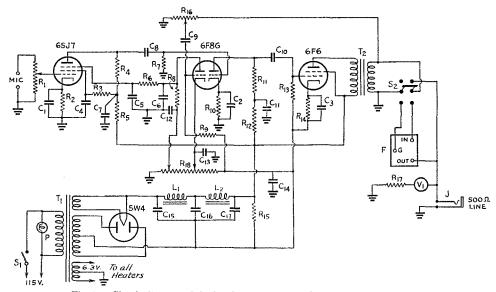


Fig. 1 — Circuit diagram of the band-pass speech amplifier with output limiting.

C₁, C₂, C₈ — 10-µfd. electrolytic, 50-volt. C₄, C₁, C₅ — 0.1-µfd. paper, 400-volt. C₇ — 0.25-µfd. paper, 400-volt. Cs, Co, C10 - 0.05-µfd. paper, 400-volt. C11 - 4-µfd. electrolytic, 450-volt. C12-C17, inc. - 8-µfd. electrolytic, 450-volt. R₁ — 5-megohm volume control, R₂ — 3000 ohms, ½-watt. R₃ — 2 megohms, 1-watt. R₄ — 0.5 megohm, 1-watt. R₅ — 50,000 ohms, ½-watt. R₆ — 0.25 megohm, ½-watt.

R₇, R₈, R₀ — 0.1 megohm, ½-watt. R₁₀ — 2500 ohms, ½-watt. R₁₁ — 50,000 ohms, 1-watt. R₁₂ — 5000 ohms, ½-watt.

R₁₃ — 0.25 megohm, ½-watt.

R₁₄ — 440 ohms, 10-watt. R₁₅ — 0.1 megohm, 1-watt.

R₁₆ — 0.1-megohm volume control.

R₁₇ — Multiplier for volume-indicator meter.

 $R_{18} - 30,000$ -ohm, 25-watt adjustable (see text).


T₁ - 320 volts each side c.t., with 5- and 6.3-volt windings (Kenyon T-245).

Output transformer, 7000 to 500 ohms (Kenyon T-104).

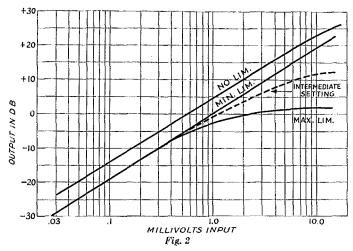
M — Rectifier-type meter for volume-level indication. L₁, L₂ — 20 henrys, 50 ma.

F - Band-pass filter unit (Kenyon T-800).

 S_1 — S.p.s.t. toggle. S_2 — D.p.d.t. toggle.



The chassis is arranged logically with, in the top view, the amplifier at the right and power supply at the left. The large cased unit is the filter. Under-chassis wiring is neatly arranged and relatively simple.



Under these conditions, when an audio signal is applied to the grid of the limiting section of the 6F8G its plate current increases. The signal is taken from the secondary of the output transformer, T_2 , and applied to the limiter grid through the limiting control, R_{16} , and coupling condenser C_9 . The increase in plate current causes an increased drop in R_8 , consequently the 6F8G plate and 6SJ7 suppressor become negative with respect to the 6SJ7 cathode and the gain of the stage is reduced. C_5 , C_6 and R_6 form an a.f. filter to wash out the a.f. variations in plate current so that only d.c. is applied to the suppressor.

The setting of the limiter control governs the amount of voltage applied to the limiter tube and so controls the gain of the amplifier. The gain in turn determines the maximum output obtainable from the amplifier. The voltages on the limiter tube are chosen so that with maximum limiting that is, limiter control full on — an output of plus 2 db (zero level, 6 milliwatts) is the maximum attainable for any value of input. With minimum limiting the full output of the 6F6 is available, although there is a small amount of residual limiting action present which tends to reduce distortion caused by overdriving the 6F6. Gain curves showing the normal amplifier, amplifier with limiting control set for maximum, and with the control set for minimum limiting are shown in Fig. 2.

Band-Pass Filter

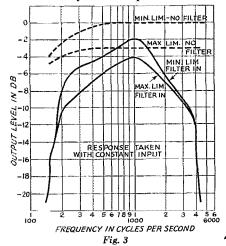
The band-pass filter, F in Fig. 1, is a newly-developed unit intended for universal application, and may be connected either as a high-pass, low-pass or band-pass filter, capable of working between 10,000- and 500-ohm values of input and output impedances. In the present application it is used as a band-pass filter in the 500-ohm output circuit. A double-pole double-throw switch permits cutting the filter in or out at

will. Curves showing the frequency response of the amplifier with the filter in are given in Fig. 3. The transmission characteristic of the filter alone is flat within a few db between 300 and 3000 cycles, with a sharp cut-off at 4000 and a pronounced drop below 300, but in working out of the 6F6 in the speech amplifier there is a considerable mismatch of impedances with the result that the response curve is changed somewhat. The difference is not serious, however.

Incidentally, the filter is equally useful in reception, where it is valuable in getting rid of high-frequency

heterodynes, carrier hum, and other annoying noises that tend to impair reception.

The authors believe that it would be worth the while of every ham operating in the 'phone bands (which, heaven knows, are congested enough) to consider seriously the incorporation of similar



devices in his speech equipment. Not only will you be doing yourself a favor, but at the same time you'll be doing your bit to help clear up undesirable QRM.

Strays "

"My little boy was playing with a neighbor's boy when W9HIU was in the act of calling CQ on 160-meter 'phone. The neighbor's boy said:

"'We hear your daddy on our radio, and we always turn the radio off and turn the carpet sweeper on."

(The neighbors have a midget five-tube set!)
—W9HIU

Strays **

"It often happens in radio articles that an error or omission has been made that is corrected in another month. I find it helpful to possess a stamp pad and dating stamp. Whenever I see a correction made I set my dating stamp to the date of the correcting article and then go back to the original article and stamp this date at the first and last of this original idea or article. This could also be used to coördinate a series of articles running through several issues, such as those QSL-40 transmitter articles of late."

-Fay O. Wood

Jack Morgan, W3QP, had a 265-foot antenna between chimney and tree broken in the recent Philadelphia earthquake. There's ordinarily nothing very unusual about having an antenna broken, but this one broke simultaneously in two places—one near each end.

Did I ever tell you about the time I had one broken by such a sudden jerk that the wire fell in hundreds of pieces about one inch long?

Extended Variable Frequency Crystal Control

(Continued from page 11)

We wish to point out that this is only an experimental model, and because of its shortcomings, we do not recommend that it be duplicated. In a more finished version of the system, such as one might use in his station, we wouldn't use the type of crystal oscillator circuit shown. The third-harmonic output is not as much as can be obtained from a Tritet working at the same plate voltage and the output depends too much on the activity of the crystal, so that when the frequency of the variable-frequency crystal is varied the output drops off too fast. However, the gadget satisfactorily demonstrated the practicability of the system and that's what we were after. We had a spot of trouble with the 6V6 doubler oscillating, but this was corrected by better separation of the coils and wiring. In a good version, we would shield the various stages from one another to eliminate any such feedback troubles and to reduce the stray radiation. Any stage following the keyed stage can introduce key clicks if it has a tendency to oscillate, and it would be a shame to spoil the beautiful keying characteristic of this system by hanging on a parasitic oscillation somewhere along the line.

The thing we were mainly interested in—whether or not any spurious crystal-controlled frequencies would develop—never showed up. With the key down, the signal frequency and its harmonics were the only ones apparent in the receiver with, of course, the exception of the crystal frequencies and their harmonics. However, these were all far enough away from the operating

frequency to have no effects at all. Neither of the crystal frequencies showed up in the output circuit. With the key up, the signal frequency was clean and showed no trace of a signal.

We had been a little worried about whether or not it would be possible to set the variable crystal frequency accurately, since the frequency changes quite rapidly over the first few degrees of rotation of the adjustment knob on a variable crystal, but we found that it wasn't too difficult a job to set the frequency to zero beat anywhere in the 14-Mc. band. Doubtless a more finished version would be rigged up with a vernier dial for fine adjustments. This particular oscillator circuit wouldn't work over the whole range of the crystal, and we had to use an external oscillator for the experiment. However, a Tritet oscillator will work well over the entire range, as we found out.

Although the system has more advantages for the high-frequency man than for the low-, it should be a natural for trunk-line operators interested in good keying. Two 7-Mc. crystals (one outside the band, however) can be used to give the trunk frequency on 80 meters, with the most perfect kind of break-in keying possible. (Notice we say "keying" - we don't mention "operating" because we still don't know how to make one's own transmitter sound by S3 in his receiver, which would be the ultimate in break-in operation.) It would take several variable crystals to cover the entire 80-meter band, but the 7- and 14-Mc. bands can be covered easily with two crystals. We hope that the crystal manufacturers will soon make available matched sets of crystals for this type of frequency-control system.

Crystal control? Sure — anywhere in the bands.

* BOOK REVIEW

Audel's New Radioman's Guide, by E. P. Anderson. Published by Theo. Audel & Co., 49 West 23rd St., New York. 765 pages, including index, 519 illustrations. Price, \$4.00.

Theo. Audel & Co. are the publishers of a series of books designed to make the complexities of mechanics, electricity and allied arts simple. Audel's New Radioman's Guide sets out to do the same job for radio theory, construction and servicing, and it does its job well. The highly-trained engineer may complain that at times it over-simplifies, in that some of the aualogies are more picturesque than exact and some of the explanations verge on the dogmatic. But this won't worry the man for whom this book is intended — the one who wants to get a rough working knowledge of radio in the easiest and most painless way.

The book is an exceptionally complete one, covering the functions both of a text on fundamentals and a handbook of miscellaneous data. Its 34 chapters provide a range of information from radio principles to the Underwriters' rules, covering such matters en route as physics of sound, the various elements of a radio system and the parts used, a description of aircraft and marine radio (including radio compass, beacons and alarms), television, testing and test equipment, trouble shooting and interference suppression.

-- C. B. D.



SERIES NOISE LIMITER WITH PLATE DETECTORS

You may be interested in publishing this revised circuit (Fig. 1) of the series diode noise limiter described in October QST. The limiter, installed in an NC-100 receiver, has done an excellent job here at W2GQM, located just a few feet from one of the main arteries of traffic in northern New Jersey. Before the receiver was equipped with the limiter 10-meter reception was impossible and even 80-meter reception was difficult at times. Now even the weakest signals on 10 meters may be copied practically 100%. In fact it seems that the weaker the signal, the better the limiter works!

The original diagram was tried without much success. The difficulty lay chiefly with the infinite impedance detector with which we attempted to replace the plate detector in the NC-100. Because the audio output from the infinite impedance detector was so low, the plate detector had to be reinstalled. Also it was found that the diode used in our case, a 6H6 with cathodes paralleled and plates paralleled, required a much greater range of voltage than was provided for in the original circuit.

There is no sharp threshold position for the potentiometer. The best position for operation seems to be at the point, for each individual station, where the distortion introduced by the limiter is not too objectionable. If the limiting action is increased beyond this point there will be little improvement in noise reduction and a considerable impairment of audio quality will result. If the limiting action is carried in the other di-

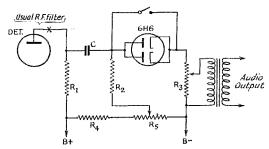


Fig. 1 — Circuit of series noise limiter as used with plate detector.

 $R_1 - 0.1$ meg. $R_2 - 0.3$ meg. Rs -- 50,000 ohms. $R_4 - 50,000$ ohms. $R_5 - 50,000$ ohms. $C - 0.1 \mu fd$.

rection, audio distortion will not be noticeable but the signal to noise ratio will be lowered. The individual operator will find the position most suitable to himself after a bit of experience. Because of the sharp cutoff action of the limiter, high-frequency distortion of both the signal and noise is present, to a certain extent, in the audio output when the limiting action takes place. If the tone control of the receiver is operated to reduce the high-frequency response, this effect will not be noticed. As was mentioned in the original article, when a strong beat oscillator signal is present, the incoming noise will modulate it and the limiter will have a harder job to do. In this case the limiting action can be advanced beyond the point that would be objectionable for 'phone work, because the resultant distortion can be tolerated in c.w. reception.

Although the circuit as shown was designed for an NC-100 receiver, the same circuit may be applied to any transformer-coupled detector. The 100,000-ohm resistor in the plate circuit may be replaced by an audio choke of 250 henrys or more, but it was not deemed necessary because the d.c. drop through the resistor to the plate is negligible in most detectors. The switch shown across cathode and plate is provided so that the operator may disconnect the limiter without disturbing the setting of the potentiometer, although the same result may be achieved by setting the potentiometer to the extreme position away from limiting action. Contrary to what might be expected, there is no noticeable reduction in the audio volume of the receiver when the limiter is in normal use, although of course the extreme setting of the potentiometer will limit everything completely!

The limiter is most effective on auto ignition and least effective on vacuum cleaners and electric razors, although even on these latter it may mean the difference between reading and not reading the signal. — Paul Rafford, Jr., W2GQM.

SIMPLE ROTATABLE THREE-ELEMENT ANTENNA

W4ANN sends in the sketch (shown in Fig. 2) of a three-element rotatable antenna system which has several unusual features. The system, which is for 14 Mc., is supported by a 66foot lattice tower. Construction and adjustment of the antenna mounting are simplified by suspending the reflector and director elements

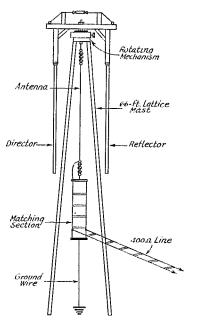


Fig. 2 — Simple 3-element rotatable antenna suggested by W4ANN. Approximate dimensions for a frequency for 14.2 Mc. are: Antenna — 32.9 ft. (0.475 λ); reflector — 34.6 ft. (0.5 λ); director — 32 ft. (0.46 λ); matching section — 32.9 ft. (0.24 λ); ground wire — 32.9 ft. (0.24 λ); director spacing — 6.9 ft. (0.1 λ); reflector spacing — 6.55 ft. (0.095 λ).

vertically from the simple rotating arm. The antenna is suspended from the top of the tower and runs down through the tower itself. Since the antenna is fed at the end where the impedance is much higher than at the center, impedance-matching difficulties are reduced. A "J" matching section is used to couple to a 400-ohm open-wire line. The system is automatically protected against lightning by connecting the shorting bar at the bottom of the "J" section to ground with a quarter-wavelength wire, which should not affect the operation of the system. Since the antenna is stationary, there is no trouble from twisting transmission lines.

The director and reflector are made of telescoping copper tubing so that the lengths may be adjusted readily either by climbing the tower to the 30-foot level or by a long pole or stick from a lower level. The matching-section may be adjusted from a height of only 15 feet or so. The dimensions given under Fig. 2 are approximate for 14 Mc. The lengths should be divided by two for a 28-Mc. system.

VOLTMETER AS SENSITIVE NEUTRALIZING INDICATOR

A VOLTMETER makes an excellent indicator of perfect neutralizing. It is considerably more sensitive than the usual indicators such as

neon bulbs, flashlight bulbs and grid current meters. The meter should have a range of several hundred volts and should be connected as shown in Fig. 3. Notice that the connections are reversed; that is the positive terminal of the meter is connected to the negative power-supply terminal of the amplifier and vice versa. The radio-

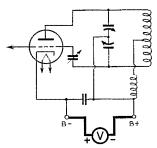


Fig. 3 — D.c. voltmeter connected as sensitive neutralizing indicator.

frequency current present in the tank circuit is rectified by the tube and is indicated by the meter.

Medium- or high-power amplifiers can be neutralized in the usual manner with one of the ordinary indicators and the finishing touches put on with the meter connected. Connections to the power supply should be removed and the neutralizing condenser adjusted for minimum voltmeter reading. With low-power amplifiers the whole process can be done with the voltmeter.

In our amplifier it was found that the voltmeter would register several volts even when the grid meter showed that the amplifier was perfectly neutralized, and even a fraction of a turn of a "micrometer"-type condenser would make a very noticeable change in the voltmeter reading. This permits very accurate neutralizing of even flea power rigs, which sometimes prove to be a problem in this respect.

- Donald Clark, W1MJU.

DISCHARGING TOOL FOR SAFETY

THE bleeder on the power supply for the final r.f. stage at W1EH recently opened up. Thus, even with the main switch pulled, I was due for trouble the next time I shut down the rig to change bands and put my elbows on the chassis and took hold of the final coil to pry it out of its socket. Fortunately for me, I was suspicious of the thing at the time, so I didn't get bitten.

My safety item for this hazard is a discharging tool, consisting simply of a dry 2' dowel bearing at one end a "U" of No. 12 soft tinned bus wire. As shown in Fig. 4, the wire goes through a pair of holes in the end of the dowel so it won't pull off. The wire can be readily formed to any desired shape to form a short circuit across filter output terminals, etc. When I have to change bands or otherwise touch the rig, I not only pull the main



Fig. 4 - Safety gadget for discharging filter con-

switch but I apply the tongs across the filter terminals. When nothing happens, I know it is safe and that the bleeder is still doing its stuff. If I get a report like a pistol shot I'll know the bleeder was open and I'll be glad I tried it.

Don't get to worrying about the surge current from the condensers and be tempted into putting a resistor in series with the shorting wire. The resistor might open up the same as it sometimes does in the bleeder. Ordinarily there will not be any current. The first time there is, it's time to fix something. — K. B. Warner, W1EH.

POSTSCRIPT ON B.C.I. ELIMINATION

From W2APT comes word that he omitted mention, in his article on eliminating b.c. interference last month ("It Did Happen Here . . . "), of the untold thousands of old Majestics which have survived this midget era. These jobs, it will be remembered, use 26's in t.r.f. stages with a 27 detector. When there is trouble it can usually be traced to the detector. W2APT found that in 90% of the cases the interference could be cleared simply by substituting a 56 for the 27 - we can't explain why, unless there is some structural feature of the 56 which would account for it. Oddly enough, shielding of the detector does not seem to help.

The remaining 10% can be cured by changing the detector circuit over to the "power" or plate type of rectifier, which was suggested some years ago in this department. A 10,000-ohm resistor, by-passed by a 5-μfd. electrolytic, should be in-

10000 leeee

Fig. 5 — Circuit of simple bridge for rough checking of unknown capacities and resistances.

 $C_1 = 0.002 \mu \text{fd.}$ (see text). $C_2 = 4 - \mu \text{fd.}$, 300-volt filter condenser. Cs - Standard condensers (see text).

R₁ - 50,000 ohms to 0.1 meg., ½-watt. R2 - 2000-ohm potentiometer (see text).

- Standard resistors (see text).

stalled between cathode and ground, while the grid connection is run directly from the tuned circuit to the grid, omitting the grid condenser and leak installed in the receiver.

SIMPLE BRIDGE FOR C AND R CHECK-ING

Confronted with several dozen mica by-pass condensers which were not marked as to value, the writer was temporarily stumped. No condenser measuring equipment was at hand, and checking them by the frequency-measurement method was too involved. A raid on the local junk box produced a fairly good 2000-ohm potentiometer of the wire-wound variety and of uniform resistance taper. This potentiometer in conjunction with a few calibrated mica condensers of known dependable quality made possible a quite serviceable yet simple capacity bridge. The audio test oscillator furnished the 1000-cycle audio note for the bridge.

The first model, hastily thrown together, was so satisfactory that it was rebuilt to its final form. As long as it was being built the writer decided to make it applicable to resistance measurement also. A double-pole 11-position switch (Sw_2) , also from the junk box, was used to switch from condensers to resistors in the standard position. A simple audio oscillator and power supply were built in so the unit would be complete and permanent. The oscillator can be any audio oscillator giving good headphone volume. The one used here is quite simple, with more than ample output. The only parts which may need adjustment are R_1 and C_1 . They should be changed if necessary to get the desired note. A refinement would be a variable resistor for R_1 .

The bridge was calibrated by substitution of condensers and resistors of known accuracy in the position of the unknown "X". With two resistors or condensers of like value in the two positions of the bridge circuit, a null point (or point of lowest volume in the phones) will be at the center of rotation of the variable resistor. Interchanging two resistors or condensers of known value, one of which is exactly ten times the value of the other (such as 10 ohms and 100 ohms, or 0.0001 and 0.001 μ fd.), points can be found on the scale of the resistor control dial where the value of the unknown part is one tenth or ten times the value of the known standard. Other divisions can be found by substituting values of other relationships, such as two-to-one or three-to-one. Additional points can be found by careful interpolation between known points.

While this bridge definitely does not have the accuracy of such a bridge as described in QST for July, 1938, it is much simpler to construct, and much cheaper. It is quite adequate for the ham who has only occasional use for such an instrument, and is excellent for calibrating those un-

(Continued on page 62)

I.A.R.U.

Devoted to the interests and activities of the

AMATEUR INTERNATIONAL RADIO

Headquarters Society: THE AMERICAN RADIO RELAY LEAGUE, West Hartford, Conn.

MEMBER SOCIETIES

American Radio Relay League Asociatia Amatorilor Romani de Unde Scurte ssociazione Radiotecnica Italiana

Burma Amateur Radio Society Canadian Section A.R.R.L. Ceskoslovensti Amateri Vysilaci Deutscher Amateur Sende-und-Emplangs Dienst

Eesti Raadio Amatooride Uhing Experimental Radio Society of Egypt
Experimenterende Danske Radioamatorer
Federation des Emetteurs Belges Irish Radio Transmitters Society

MEMBER SOCIETIES

日本アマチュア無線勢型 Japan
Lletuvos Trumpuju Bangu Radio Megeju
Draugija
Liga Colombiana de Radio Añcionados
Liga Mexicana de Radio Experimentadores
Magyar Rövidhullāmu Amatórök Országos
Exyesülete
Nederlandische Vereeniging voor Internationaal Radioamateurisme
Nederlandsch-Indische Vereeniging Voor
Internationaal Radioamateurisme
New Joundland Amateur Radio Association
New Zealand Association of Radio Transmitters. New Zealand Association of Radio Transmitters
Norsk Radio Relæ Liga

Polski Zwiasek Krotkofalowcow Radio Club de Cuba Radio Club Venezolano Radio Society of Great Britain Rede dos Emissores Portugueses Reseau des Emetteurs Français

Reseau Luxembourgeois des Ama-teurs d'Ondes Courtes South African Radio Relay League Suomen Radioamatööriliitto r.y. Sveriges Sändareamatörer Unión de Radioemisores Españoles Union Schweiz Kurzwellen Amateure Wireless Institute of Australia

EAST JAVA

When the aviation division of the government of the Netherlands East Indies last December was planning a mass demonstration of the country's aerial forces, it called upon the N.I.V.I.R.A. to provide communications between the various points of operation. Considering that the distances to be covered were large, and that the number of amateurs in the country is small, it required a good deal of planning on the part of the society. With typical amateur thoroughness they did an excellent job, and their communications system enabled government officials to know at all times the positions of the various air squadrons. The accomplishment received praise from the government and it won, we know, much good will for amateur radio.

ESTONIA

SL Manager Richard W. Paide, ES5C, of the Eesti Raadio Amatooride Uhing, reports that he has received in the last year a great number of cards (many of them from U.S.A.) to "very fantastic ES calls." The society therefore wishes to have their postal authority's system of issuing calls explained briefly:

All calls for licensed amateur stations in Estonia have only one letter after the number. There are no districts; calls are issued in blocs of nine, one bloc for each final letter. Example: ES1A, 2A, 3A, etc.; then ES1B, 2B, etc. At the present time calls have been assigned up through final letter G and the next is H, so that (with the single exception of ES9M) any Estonian call with a final letter further down the alphabet than H, as well as all two-letter calls, are illegitimate.

E.R.A.U., one of the two member-societies in Europe whose governments now permit amateur radio operation, held its annual elections in January, and the new officers are as listed under the photograph on page 62.

CUBA

In the annual general election of officers of the Radio Club de Cuba held in February, the following were chosen: President, Pablo Valdes, CO2PV; Vice-President, Justo Mahia Rivas, CO2JM; Secretary, Eduardo Oliva Radelat, CO2WL; Treasurer, Julio Rodriguez.

It would appear that the rumor we reported last month concerning the Cuban prefixes is true and the prefix "CM" is expected to be applied universally to all Cuban stations before long.

HAITI

WE PROMPTLY reported the temporary close-down on September 14th, last year, of the Haitian amateurs by their government but it was only recently that we received confirmation, through HH2MC, of the removal of this restriction in the case of many amateurs. Our informant himself, along with several others, was permitted to return to the air in November; since that time the restriction has been withdrawn for a number of other Haitian amateurs as well.

LITHUANIA

In the official organ of one of our two new societies, L.R.M., we find the following bits of news:

Because war operations came quite close to the Lithuanian border, the amateurs of that country were closed down on the 17th of September 1939. Mobilization called many amateurs into the services. On a military expedition to Vilnius, Lithuania's former capital lost to Poland in 1920 and



The board and special managers of E.R.A.U. for the

year 1940.

Left to right, seated: Cashier Alexander Rähn, ES2F; Vice-President Leopold Vedru, ES2C; President Cap-tain Arnold Isotamm, ES5F; Honorary member of E.R.A.U. Ing. F. Olbrei, Director of Estonian Broad-

casting Co.; Secretary Paul Sammet, ES7D.

Standing: QSL Manager Richard W. Paide, ES5C;
Member of Board Ing. Karl O. Leesment, ES3F;
Publications Manager Aleksander Illi, ES7E.

now regained, LY1J and LY1S visited the SP amateurs living there, but they succeeded in finding only a few as most of them had joined the Polish army and had disappeared.

With the restoration of comparatively normal conditions and the cessation of war in eastern Europe, Lithuanian amateurs were permitted to resume operation on January 7th of this year with the stipulation that communication with belligerent states in Europe is forbidden. In general the work of amateurs is subject to the laws issued by the government in 1939. The permit to keep a short-wave transmitter is given to persons not younger than 17 and who have passed the necessary examinations. During the first year the beginner can work only with c.w., but subsequently may use radiotelephony. Fifty watts of power is permitted for the first two years of operation, after which it is possible to ask for authorization to increase power to 1000 watts.

At the present time amateurs are mostly occupied with the further technical development of radio apparatus, and very few are to be heard on the air. A c.w. and 'phone contest is arranged every year (within the state), and the last such contest took place on February 11th-18th on the 40- and 80-meter bands. On the 7th of January, 1940 there was a general meeting of the members in Kaunas, at which a new committee was chosen for the organization. Petras Vanagaitis, LY1J, was chosen President for the second time; Simas Grina, LY1AR, was chosen Secretary; Stepas Dedonis, Treasurer; QSL Manager Antanas Sausionis, LY1BG, and Jonas Vilkaitis as General Manager.

NEWS AND NOTES

THE Danish society, E.D.R., announces a new certificate of achievement for its members, now unable to transmit. It is to be known as the

"R.A.C." (received all continents), and is to be awarded those members who can submit proof of confirmed reception of amateur stations in all continents. . . . "Break-In," official organ of the N.Z.A.R.T., has been further reduced in size and the heavy paper cover omitted to reduce the cost. But we are pleased to note their determination to continue the journal in some form. . . . Although the R.E.F. has suspended all activities, several of the old officers are carrying on in their spare time and on their own initiative, principally to the extent of issuing small printed bulletins ("war numbers") to keep the spark of amateur spirit alive among the members, including those mobilized. . . . In February, the PMG advised the S.A.R.R.L. that the weekly bulletin transmissions of its headquarters station must be discontinued, since it was for "the best interests of the state." The League thinks the restriction unjust, and will protest.

Simple Bridge

(Continued from page 60)

labelled variable condensers and trimmers which clutter up the average ham's junk box. The only precautions in construction are to shield the bridge circuit proper from the rest of the unit, and to keep all leads solid, short and well spaced. The new silver-plated mica condensers made by several reliable companies make good standards, as they can be obtained with accuracies as high as 1% at reasonable cost in the lower-capacity values (up to 500 $\mu\mu fd$).

- Harry K. Long, W7CQK.



Contest Ditty

O-K es F-B C-U-L es 7-3

The shell of an extinct metal 6F6 or 6L6 makes a dandy form for winding small air-spaced coils. The coil is started by twisting the end of the wire around one of the prongs. After the turns are spaced, the coil may be strengthened by interweaving cellophane strips between the turns and touching up with coil dope to hold the strips in place. — W6VS.

Why are most commercial code stations always sending, "Fibber McGee, Fibber McGee, Fibber McGee"? - W2FQG.

Arc-back in 866 rectifiers, when the high voltage is first applied, may be eliminated by first applying low voltage for about 2 seconds and then shifting to full voltage. This may be accomplished with a delay relay or switch which cuts out a series resistance or 110-volt lamp in the platetransformer primary circuit. — W. B. Ferguson.

CALLS HEARD

ex-HB9J, Jean Lips, Switzerland

(Heard between Jan. 28th and Feb. 6th)

28-Mc. 'phone band

wime lw lsw bfj eer apu jgm hvs fgm igd kyj apa bra jsc w2lku fxb mpa acz izv min jlr jev afr lah lsh fit iyx isy ftl

ghy lui ifz kbg w3hqj ecc hhv gdp hud fii af hlx igw gio bgr gev iid dyr hgm w4eqm gmm ft ezy eje emv byt ayu fwa oc fgb w5zv fta hqj hlv w6pcb w8fjv kyy hrv pyo bkp lac pwa ppr sim rsr qxv w9za kxx ew wcd drz hrc k4fow gig ezi hc1fg jy co2wm hi7g

7-Mc. c.w.

wilnk isj fru w2rv ijc imm bhw w8hrs adi hje hjg qt fqt w4crc gfq ghq hrs w5hwj fxw idr w6qb w7vy w8svh ubu irt ojs pen pak qeh w9naw fti ew ki

kalpo fg py6aj 7vb

ex-G6QS, S. Roberts, "Moor View," Belmont Grove, Rawdon, Leeds, Yorks., England

(Heard between Jan. 13th and Jan. 24th)

28-Mc. 'phone

wicde apu dqk hsx ifi jas jdv wżezc mid iks lnw hfi lfm w3hgj fmq jt gro hwn hno igw w8rlt sgh fgv dst fco cog w9hco akj ny4ad

3.5-Mc. c.w. (Feb. 14th)

wieru evi lxf

7-Mc. c.w. (Feb. 14th, 15th, 19th, 28th, 29th)

wizp dkx bez iwp aok izm hud ejq kbp mgg fnp jro jra ilw hxf hsx bau eof mgw ldu lal mef mg w2guw hus lym jin ljr bzs kv imm fnn lyi mvd hhx ber mri w3bfd ilx igw hof igy hau imv bax ind iin had hrh ipc hox w4ig hkl dza abd zx gpd aye giy w5ul w8rfx rcn ueu npa yx phj tgr tdx w9gqgll

28-Mc. 'phone (Feb. 13th, 15th, 18th, 19th, 20th, 27th, 29th) wlalt lmb tj cqr jzr le lte kiv gou juj lki w2hy lwy kzn iqu mse lzs ad lbk izv lyo lol

w8hlx cco iid evp bhr bwq cbp awx hhz w4fzq gmi yf fap drj cur ay w5gkz bek w8oco kyy fco mgy rsr myj w9cbj acd lx

ex-G5CB, Capt. K. Hartridge, 72 Greenway, Tatteridge N. 20, England

28-Mc. 'phone (Jan. 7th)

wikhe bmk lev eer ehf inb dnl w2iyx aog jfb mjs w3fil bso w4azh

Alfred H. Rowe, Jr. (W2BSJ), aboard S.S. Black Gull e/o American Communications Assn., CIO, Room 302, 10 Bridge St., New York City

(Heard at Weymouth, England)

7-Mc. c.w. (Nov. 12th)

wilht evj liv kae amq lsk khe ibf lxj jjr ts wickq kic uk w3edp gbk fsp gzh hxa w4cyc w6mly w8rei rpb bmx wanmy agz mov vbq voq efa

Nov. 18th-20th

wikhe haa lpy mfc cae me asg kcq kaj ibf aqw cay lop ftj ixb mdf ldl lxj jbo ltl eni lyg cgy

w2hya iyq ayj av ahc kle jae hzn hop jin gnw bfr gp ltk inf kir fba kgn bgv uk izo kzx wz ify egg rv

w3rr eju gyx hec fgb sco hc fsp eu eew duu bkz hqu dpu dpa gkl crw w4dam cyc bsj cen w5kc giw cxq w8sjf lcn qxm okg csk oqf rap szb ofn qdm jtt qdu w9kxk fs fuo, vív lwg vzo

ex-GW3AX, Stan Thomas, "Roseland," Kittle, Bishopton, Nr. Swansea, South Wales

7-Mc. c.w. (Nov. 19th)

w2ibf uk lak wz iyo cuq

w4ezf axl w5avf

wßbir w9zir

3.5 Mc. (Nov. 19th)

w3duu w5dae

ex-G6MC, J. C. Martin, "Holyoak," Holyoak Ave. Bingley, Yorks., England

3.5-Mc. c.w.

w1gg cob w2moy lpv w3og w4fit w8trk cdg

3.9-Mc. 'phone

wiald w3hn uk

7-Mc. c.w. (Feb. 14th-19th)

wimgg hms fiz eof ldu aop liw mef jum jra ixc nfk dtb hgv lzm lob ljx aok

w2hus qt lo llz bdo mlo mjw mgx lym lrb fnn kms ifg lrg luc esk gvu ide ddg ele bfg lkh mld

w3ilx hox ing gig hek iim iln ijk asn ged aae w4fwz fli fyo fgc fre gpd wovb w8gra oth rcm kel knd ave dpn w9ew reo

ex-G5PY, R. F. R. Clark, 18 Parkthorne Rd., Clapham Park, S. W. 12, London

7-Mc. c.w. (Jan. 28th)

wilug w2mhe mkg wx w3ale hrj al ihf w8uhf

14 Mc. (Jan. 28th-29th)

wich blo dgw within ixy lir wiev bkq hzg fst widk wivg coh k4esh

3.5 Mc. (Feb. 6th)

widlx lkp cjd w2kqp

S. Walker, 18 Crescent, Old Clee, Grimsby, Lincolnshire, England

(Heard between Feb. 14th and Feb. 18th)

14-Mc. 'phone

właza gkb fbj jkb dq jhd iyl je bie ire fbx ql jkv fjx aep ise end w2cqw dmj ixy w3bcs gei ew amj cta w4dsy fb eed bfy egl ye w8gy cj bf enx okb jpz mhd sd bxy w9ois bra k4fke

ex-G4AB, John B. Burtt, The Weaver's House, Burleigh, Stroud., Glos., England

(Heard between Dec. 14th and Jan. 9th)

7-Mc. c.w.

wlaue aw cpg djc drv ecm ekh elf enk fnp fsk hul ifa ira iku kge krq krx kua liu lqq lrz lxr lzm mfc mgg mdo or orf sm sz ws

whaey agm alp aup her bhw bj bo bom bpm bqv cgh dkf esk feq fo fqt hdg hmj ilf iyq jkk kha kms knw ksl kyv liy ljk lle liz lny lpv ltj ltz mpz mag maj mal me mei mel mff mfr mfg mhb mjw mkx/4 mpz mrm mxa ot qpa tp usa w3alp aup beo bez bev bsx buy ewv dal dyb ekk elo fre gdi gso gyx hdp hdv hhk hhs hqa hra hsd hus igo igy iif ikr

ilo iwr ktl nle zb w4aob byu cde chq dah dna drd eep ena end fao fgq fgy

fjl fky fnr foo frt fan fth gbj gea gef ggl gkb gln jr w5dgb fpz ls

w6bic jyx psi qap rqp

w7blk blt exr

w8daq hmz iip im itf kd kel khm kzb lux mot mfd ngn nhb nss okl oqf paj pim prd ptf qpb qpu rdk rww sag sfh snm ssk szn tb tbf tgf tjd tkk tof tud tvj twi txi txs tzf ueu wf w9bso bvs chu dbi dup edp efa gih/9 grf hoe huv iwy jxr

ly lyk naw qmq req sao sem spq svh tke yxo em2bz mb pf pp qe 7fr 8ro k4aan k6egk qui ka1hq lu4pa

pyłge ką uj py2lm 00 py4ae



NAVAL COMMUNICATION RESERVE NOTES

THE NINTH NAVAL DISTRICT

BY J. C. McMANUS, W9FZ Lieutenant (jg), C-V (S), USNR

The Ninth Naval District is the largest in the country, both in area and in Naval Communication Reserve personnel. It comprises the States of Ohio, Kentucky, Michigan, Indiana, Illinois, Wisconsin, Minnesota, Iowa, Missouri, Kansas, Nebraska, South Dakota, and North Dakota. For NCR administrative purposes, the District is divided into ten Sections, which for the most part correspond to State boundaries. Each Section is under the command of a Section Commander, with a staff of officers and men to assist him.

In the principal cities and in many smaller centers, Units have been established, there being a total of about sixty Units in the District at present. The standard Unit consists of thirty-one officers and men and is commanded by a Unit Commander.

The District Communication Officer, who is a regular Navy officer, also serves as the District Naval Communication Reserve Commander. He is assisted by a staff of NCR officers, who are assigned duties relating to personnel, instruction, operations, and material for the District as a whole.

Almost all of the officers and a large majority of the men are more or less active radio amateurs. The enlisted men have always been recruited chiefly from the amateur ranks; however, a considerable number have qualified for amateur licenses through the training they have received in the NCR.

A well-rounded training program is provided to enable NCR men to take their places in the communication service of the Navy. It includes Unit Headquarters drills, training manuals and other Navy publications, radio network drills, and training periods aboard ship and at shore establishments.

The Unit Headquarters drills afford basic training in naval radio procedure and methods, naval regulations and customs, seamanship, manual of arms, and other subjects with which a radioman in the Navy should be familiar. These drills are conducted in Naval Reserve armories, when possible; if there is no armory in the city, they are held in a Federal building or in other suitable public or private quarters.

An important part of the training is accomplished through radio network drills, in which the

officers and men, at their own amateur stations or at the various headquarters stations, handle messages and maneuvering signals under conditions simulating those in the Fleet. All drills are conducted on Navy frequencies, seven frequencies being assigned to this District for this purpose. The Navy Department supplies crystals and a certain amount of radio equipment. No equipment is available for installation in NCR members' homes. The millennium has not yet arrived!

The high point in the year's activities is the summer training cruise. The NCR in this District is very fortunate in the opportunities afforded for cruises. It is perhaps not generally known that we have in this inland District a large number of naval vessels devoted exclusively to the training of the Naval Reserve. During the summer months, they assemble on the Great Lakes for several training cruises of two weeks each.

Radio plays an important part in the cruises and it is a real thrill for a radio amateur to go aboard ship as a Naval Reservist and stand a radio watch. The life aboard ship is in itself a new and invigorating experience and shore liberty in unfamiliar places, athletic contests, small boat training and the many other activities which are scheduled make the two weeks pass all too quickly.

A few words about the various ships may be of interest. All of the five larger ships, with the exception of the U.S.S. Wilmette, have been in regular Navy service in various parts of the world. The U.S.S. Wilmette, whose home port is Chicago, is a former passenger ship entirely rebuilt along naval lines. The U.S.S. Wilmington, a veteran of the Asiatic station, is based at Toledo. The U.S.S. Sacramento was recently assigned to this District after doing her part in the rescue and salvage operations in connection with the U.S.S. Squalus. Her home port is Michigan City. The U.S.S. Dubuque and U.S.S. Paducah are sister ships which have also seen service in China. The former is stationed at Detroit and the latter at Duluth. The ships range in length and tonnage from 200 feet and 990 tons for the last two mentioned to 275 feet and 1820 tons for the U.S.S. Wilmette, which is the flagship.

In addition to the larger ships, there are four sub-chasers and a number of former Coast Guard patrol boats, which have been turned over to the Naval Reserve. All of the ships carry radio equipment and some are fitted with radio direction finders.

(Continued on page 102)



CORRESPONDENCE FROM MEMBERS

The Publishers of QST assume no responsibility for statements made herein by correspondents.

KIDDING OURSELVES

4915 N. Sawyer Ave., Chicago

Editor, QST:

There may be some truth to the story that most people like to be kidded by optimism — it makes them feel better. Maybe that is why our present-day modern receivers are fitted with a little gadget called an "S" meter which, as a visual indicator, is pleasing to the eye. The correspondence which has appeared in recent issues of QST indicates that some amateurs would like to stick to the plain unadulterated truth — no matter what it may be.

Any meter that has a scale reading not in keeping with good engineering practice ought to be regarded as wholly unreliable for intelligent use. Just why any signal-strength scale should be greater than from 0 to 5 is not understood. At the present time there is no standard which has been adopted by all receiver manufacturers, and that is too bad indeed. To be sure, manufacturing costs often dictate the degree to which a meter and circuit may be used.

One possible suggestion is to adopt a standard that is in keeping with good engineering practice and then have all the manufacturers agree to it. Thus, if all agree to the type of meter and the circuit, there can be no chiseling or cornercutting. Either it is or it is not. For example, suppose the standard meter scale would be made from 0 to 5, with no half-way or fifth-of-a-division markings. Such a scale could then be calibrated on the basis of microvolts input to the receiver, with a scale that would read only 0—1—2—3—4—5. These are the figures which would be of interest to the receiving operator.

The actual standard of calibration would be like this:

S Scale	μυ	db
1	10	20
2	100	40
3	1000	60
4	10,000	80
5	100,000	100

That sort of a scale and calibration would require a bit more equipment, such as a v.t. voltmeter, and no manufacturer can incorporate such gear with pins and buttons—it takes money. But, it would do away with liars. Not only that, but to have a signal of S5 it would just about take a 1000-watt transmitter to ram that needle up to S5 if the transmitter was within a distance of a mile. There would be no more of this flapdoodle of S9 plus 72 db, or, "On this meter the signal is S4 but on any other receiver that would be the same as S9 plus."

It wouldn't make one bit of difference insofar as the human error is concerned, because the human error is greater than all others combined, and the great one in this instance is the folly of twiddling and twaddling with gadgets which please the eye such as the ones we now have on our receivers.

Of course, there would still be those ginks who would attempt to employ their "ear meter" to make a wild guess at the input in microvolts between S3 of 1000 μv and S4 of 10,000 μv , or between 60 db and 80 db. But those scales should not appear. Of course, S1 to S5 perhaps isn't a large enough box-car figure to satisfy some birds who will insist upon four to ten numerals whether they know what they mean or not. But let's quit kidding ourselves and become honest.

-F. H. Schnell, W9UZ

EDITOR'S NOTE. — Robert M. Morris, W2LV, has, quite independently, suggested the following scale as a basis for

argument concerning standardization of receiver "S"-meter calibration:

Scale	Microvolts at Receiver Input Terminals	db Above Reference
so	1	0
$_{81}$	3	+ 10
S2	10	+ 20
83	30	+ 30
84	100	+40
S5	300	+ 50
S6	1000	+ 60
87	3000	+70
88	10,000	+ 80
89	30,000	+ 90

A.R.R.L.'s Research Engineer now has this subject under consideration, and will welcome comment.

Q-R-S

700 S. Carpenter Ave., Oak Park, Ill. 748 N. Laramie Ave., Chicago, Ill.

Editor, QST:

Since the inception of the R-S-T system for reporting code signals, it has become increasingly apparent that a 'phone reporting system is essential. . . With that object in view, we undertook, experimentally, a system of our own derivation and applied it to our own 'phone contacts, carefully registering its approval, acceptance, criticism and adoption by the 'phone stations we contacted. We found that it "clicked." Our system, even in its embryonic stage, received practically 100% approval and adoption. Many 'phone men complimented us with, "At last we are to have an honest-to-goodness 'phone reporting system of our own; something that we really have needed." Inasmuch as the number of 'phone stations we were capable of presenting the system to represents but a small percentage of the entire amateur 'phone fraternity, we are herewith submitting our system to be presented through the medium of QST for their approval.

Our system is divided into three sections, namely, "Quality-Readability-Strength," or, abbreviating, "QRS." Some criticism may arise in that QRS is an international code abbreviation. That is true. QRS is an international abbreviation applicable strictly to telegraphic communication. We are not applying the letters "QRS" to our system as having any association with the international QRS sign. Ours is simply an abbreviation. . . .

The "Q" section of "QRS" applies to 'phone quality.

The "Q" section of "QRS" applies to 'phone quality. We sincerely believe that every 'phone man desires good quality, regardless of whether he is using a single-button carbon microphone or a \$50 dynamic. In presenting this system to others, we have found that all 'phone men are anxious to procure a "good quality" report, much as the code man strives for a "T9X" report on his note. Therefore, from a psychological standpoint, we believe this system should be an incentive to 'phone men to work for "Q5" reports on their quality, much as the "T" system helped in clearing up r.a.c. notes on c.w.

clearing up r.a.c. notes on c.w.

We have divided the "Q" section into five divisions, as follows:

- Q5 Good quality. No hum or distortion present.
- Q4 Good quality but noticeable hum.
- Q3 Fair quality because of distortion. Q2 Poor quality because of bad hum.
- Q1 Poor quality because of bad distortion.

(Continued on page 88)

OPERATING NEWS

F. E. HANDY, WIBDI, Communications Mgr.

E. L. BATTEY, WIUE, Asst. Communications Mgr.

Sunspots. Our general transmission conditions are known to vary closely in accordance with the sunspot cycle. Old Sol in addition to giving us light and heat and other radiations, sometimes sends electronic bombardments that are the wonderment and despair of communication men. Impotent humans have no control over such effects. On the week ends of March 24th and 31st it was necessary to record a complete washout of our lowest frequency bands. Occasional attenuated, wavering, weak and fuzzy signals were able to push through on a few DX bands for short and uncertain periods; a few unusual u.h.f. contacts took place. Communication, both wire and radio, was seriously interrupted, except for service on an extremely local basis. Some progress in correlation of sunspot numbers with our communications conditions has been made. The short-time vagaries are as yet beyond absolute prediction. Assuming prediction accomplished the subject remains, like the weather, just something to talk about; one cannot do much about the weather - or the sunspots!

A.R.R.L.'s 12th DX Competition Results. Logs are rolling in, and you will find early returns elsewhere in this issue. In spite of the effects of unexpected solar radiations near the end of the contest, participants were well rewarded for their efforts. Many express thanks to the League for working out a plan for these war-neutrality times, to permit having such an activity this year. Thanks to those that put in the proper licks outside the mainland U.S. A., there were actually new DX contacts reported, in spite of the current shortage of stations representing many countries. The W-portion of W scores kept the gang busy and relieved what would otherwise have been a too one-sided contest with too many e.c.o.'s standing in the waiting lines. Many reported that they found the attempt to work all districts on three h.f. bands in just two week ends a sufficiently difficult accomplishment in itself. The numerous letters that accompany scores are sincerely appreciated. Analysis will enable us to accurately gauge what you want, should we have to approach another March under identical circumstances. The usual excellent contestant response is heart-warming. While there have to be blackouts of European credits due to the war, and far-reaching solar blackouts of signals beyond our control will occur, the log-reports show there was no blackout of DX hopes, but operating fun in plenty in the March 1940 Contest.

Neutrality Operating Precautions. We continue to urge proper common sense and restraint in all amateur operating, particularly that on any frequencies on which signals cross international boundaries. F.C.C. gave us a clear warning some months back. All hams are solidly behind A.R.R.L. in the desire to see every amateur fully living up to neutrality operating policies and responsibilities—lest we black out our own hobby and pleasure by inviting suspicion, curtailment or unpleasant restriction. Reviewing previous issues, QST has said:

Follow A.R.R.L.'s Neutrality Code.

Remember, there is surveillance.

Don't talk about the w-r over the air.

Make no calls or contacts with even legitimate stations in belligerent territory . . . no exchanges with the theater of war.

Communicate with no unlicensed stations (unlawful).

Allow no unlicensed operators to use equipment.

Make no international transmissions to receiving points.

Work no amateurs in countries or colonies where amateurs have been shut down as a precautionary measure.

Live up to every F.C.C. amateur service regulation.

U.H.F. Occupancy Due to Progress in May. The days just to come are days of ultra-high frequency opportunity. Traditionally May brings u.h.f. results, and we trust this year will prove no exception. The dates of the special A.R.R.L. u.h.f. Contest-Relay have been changed to May 18th-19th, not because we claim any wisdom in predicting conditions, but to avoid a convention conflict. The Marathon standings are already looking up. Somebody who starts in May is fully eligible to Marathon listings; may prove to be one of the leaders. The relays have added to the training and emergency value of the u.h.f.'s. There is something of the old pioneer spirit in the increasing accomplishments reported in these. The May activity is bound to be the biggest held. We hold highest hopes for seeing gaps in relay lines filled — be they north, south, east or west. The winter u.h.f. activity reported this issue shows that in dead winter there was hardly any drop from the participation of previous contests. May is going to bring weather in which more of us have the courage to venture forth portable or portable-mobile. Fellows who are going to enjoy u.h.f. all summer are preparing the equipment for greatest operating convenience and effectiveness right now. Why not get in the vanguard and assure yourself of the utmost the ultra-highs can offer? The operating news of the coming months will include new states and records on these bands; there'll be F.M. considerations and news

together with extensions of routes and ranges by simplified and improved 56- and 112-Mc. gear on the conventional pattern. To anyone interested in the fascinating field of antenna experimentation, these frequencies offer all the heart could desire. Opportunity is knocking; don't pass up the u.h.f.'s; make 'em a definite part of your amateur life and you will have no regrets.

-F, E, H.

ARTICLE CONTEST

In this month's prize-winning article, Rus Sakkers, W8DED, tells why he considers Ten-Meter 'Phone the "Most Interesting Band." Have you told the world about your "pet band"?

For the next several months we are inviting articles for the C.D. contest based on various individuals' ideas of "the most interesting frequency band." Practically every operating amateur has a "favorband, one that he would swear by to the bitter

end. What is your favorite?

Send in your article on why such-and-such-aband is, in your opinion, the best available. Each month we will print the most interesting and valuable article received on this subject. Please mark your contributions "for the C.D. contest." Prize winners may select a 1940 bound Handbook, QST Binder and League Emblem, six logs, eight pads radiogram blanks, DX Map and three pads, or any other combination of A.R.R.L. supplies of equivalent value. Try your luck.

The Most Interesting Band

BY RUS SAKKERS W8DED*

Aving been a ham for over ten years and working every band except the five-meter band, the writer feels competent to judge the most thrilling band of all the bands the Ten-Meter 'phone band. Many fellows familiar with the band may think this a surprise from an old-timer, because the Ten-Meter band fades out usually after dark and especially during the winter months when the amateur activity is at its height. However, the band has something that the lower frequency bands do not have, something that is more than enough to counter-balance the fade-out-MUCH LESS QRM. Because of the less QRM, real QSO's and memorable rag-chews can be accomplished.

Low power is capable of doing more on Ten Meters than any other band; this feature is appealing to most every ham; 100 watts input will do a splendid job, and many fellows

are using but 25 watts with excellent results.

Some will say the fading and fade-outs on Ten are objectionable, but this is not true. Fading is not usually bad enough for a single word to be missed. Fade-outs are not objectionable because there are always other stations coming in when one station or section of the country fades out. The element of the unknown brings a thrill to the Ten-Meter 'phone man because he never knows what is going to happen

For DX QSO's the band is excellent because there is much less QRM, and every ham knows what "W" QRM will do to a foreign contact. Still another reason why Ten is the best band is because there is a higher percentage of sociable and friendly hams to work than on other bands. The hams can really get to know each other because of the rag-chews possible on Ten.

*O.R.S., O.B.S., 53 East 7th St., Holland, Mich.

During the summer months there is the "short-skip," which is another thrill all its own. One never knows what section of the country will come through or when. The very strongest signals heard on any band can be heard during short-skip season. Short-skip adds variety to the Ten-Meter band. For the experimenter there are the beam antennas and the struggle to make the transmitter efficient. The Ten-Meter beam antenna, without any doubt, attracts more experimenters than any other single thing. These are the reasons why Ten is "tops" among the ham bands.

Amateur Radio in Sacramento Valley Flood

Again the importance of amateur radio during emergencies was demonstrated in late February and early March when the Sacramento River and its tributaries, swollen by a four days steady downpour in Northern California, overran its banks, broke through dikes and levees and spread out like an inland sea over thousands of acres of farm lands, homes and whole towns, wrecking highways, washing out railroads, destroying livestock and even human life. Amateur radio is credited with an effective program centered in relaying the latest reports of river conditions and hundreds of messages regarding the whereabouts and safety of persons in the flooded areas. In cooperation with the Amateur Net for the American Legion, with stations located in all key points of the state, stations in the flooded areas were in a position to give the news as it happened to the proper authorities. Station W6BDW with Chet Ullom as chief operator and Boyd Benham, W6RPI, as relief operator, acted as control for the net during the entire flood emergency. The station was in operation 24 hours a day and had emergency power in the form of a 1000-watt gasoline engine driven a.c. generator in case of power line failure. At all times W6BDW was in contact with Red Bluff, Corning, Chico, Orland, Butte City, Oroville, Grimes, Glenn, Marysville, Sacramento, San Francisco and Oakland, with reports coming in all the time from local officials and low powered portable transmitters which were scattered all through the affected areas. The following stations and their operators were on duty and active during the entire emergency: W6OEX, W6SLS, Oroville; W6RAQ, W6RHC, W6DPL, Chico; W6KUI, Glenn; W6KYO, Butte City; W6SBH, Red Bluff; W6SGU, Orland; W6GUK, W6GSP, W6GCM, Marysville; W6OJX, Sacramento; W6BDW, W6RPI, Gridley; all working in cooperation with the Amateur Net for the American Legion on 1.75-Mc. 'phone. During the afternoon of Tuesday, February 27th, equip-

ment at the Naval Reserve headquarters in the Yuba City grammar school building was made ready for communication on the Legion net frequency. At the same time, portable equipment of W6GCM was installed in a station wagon for the purpose of establishing fast communication from any area which might be threatened by flood. W6GUK was placed on the air from Yuba City and acted as contact station for portable W6GCM. W6GUK was manned by Ed Benham, Jr., under the supervision of Lieut. Comdr. Chester D. Winship, U.S.N.R. W6GCM was manned by Gordon H. Jones (W6GUK's licensee). During Wednesday afternoon the station wagon, crewed by Jones, George Johnson, Harold Herr and John Frederick, made a circuit down the Feather River as far as Nicolaus, A stop at Rio Oso was made and W6GUK contacted. The next stop was made on the Nicolaus bridge with flood waters roaring a few feet below. At that time, officials decided to close the bridge as pilings were being undermined. This information was immediately

radioed to authorities in Marysville. At 3:00 o'clock Friday morning word came that serious trouble had developed in western Sutter County in the form of a levee break in the Sutter By-Pass. The portable station

was rushed to the scene and communication established with W6GUK at 5:45 A.M. It was found that there was no telephone communication from that point, and word had to be sent to people to evacuate that general area. This informa-

tion was sent to W6GUK, Yuba City, where Lieut. Comdr.

Winship had evacuation orders broadcast from stations KFBK in Sacramento and KHSL in Chico. Then began a busy day and night of relaying information to and from Yuba City. By mid-afternoon, W6SJN from Grass Valley had arrived and was taken across the flooded area in a motor boat to Meridian, where he set up portable equipment and contacted W6GCM at Longbridge. As night drew on and the need for communication increased, worry was felt as to the ability to carry on successful communication due to interference from other amateur stations. As a result the Longbridge station became a Naval Reserve unit operating under the call DD122 on 2844-kc.

By Friday night the communication was functioning as well as if it had been organized and drilled for several years. Inasmuch as the situation was being handled by several organizations, conflicting and unauthorized messages began to crop up. It was decided that no messages would be transmitted unless signed by an authority in charge, and also that all information passed would be fully confirmed before being accepted for transmission. The matter of secrecy also became very apparent, as it was learned that many radio receivers in the valley were tuned to the frequencies being used, and extreme care was taken to prevent the transmission of anything that might cause the starting of rumors. Saturday saw a repetition of the foregoing day with the exception of the water having reached its crest in the flooded area. The emergency which existed at Meridian the night before had been taken care of on that side. During Saturday afternoon W6FEJ was sent to Meridian to relieve the operator there. Saturday night W6GSP was sent across with additional equipment. Sunday was spent in the almost complete evacuation of refugees from Meridian to Colusa. To aid in the evacuation, W6CC in Colusa joined the net and three-way communication was controlled from Longbridge. Sunday evening at 8:30 telephone communication had been established across the flooded district and amateur radio had accomplished its purpose, and all hands retired for badly needed rest.

W6IAP, Oroville; W6EWB, Sacramento; W6EUH, W6OOP, Redding; W6RYL, Dunsmuir; W6KKL, Roseville; W6OGJ, Delevan; W6BYS, Napa; and W6MDI, McCloud, monitored the 7- and 3.5-Mc. bands and stood by on A.A.R.S. frequencies, rendering communication service for their localities whose landline services were temporarily disrupted. W6RYL, Dunsmuir, was on for practically the entire emergency. W6BYS in Napa had his portable rig going. Half-hour schedules were maintained between W6MDI, McCloud, W6BYS and W6RYL. Contact was established also between W6RYL and W6RHA, Woodland, for traffic from Red Bluff and vicinity. For two days there was no rail or highway traffic in or out of Dunsmuir and W6RYL's portable 30 watts served well. W6RRC, Dunsmuir, established contact with San Francisco and with Klamath Falls, Oregon, and handled important traffic for the railroad.

All in all, it was another job well done. Congratulations to all participants!

Byrd Antarctic Expedition

AC4USB, East Base station of the Antarctic Expedition, is now actively on the air. Johnnie Griggs, W6KW, had the good fortune to be the first amateur to contact KC4USB. This was at 2:00 A.M. PST, March 26th, when a two-hour contact took place between USB (with W1LWD at the key) and W6KW. W6AM was the second station to contact the East Base.

W6KW maintains a twice-weekly schedule with KC4USB, on Tuesday and Saturday at 1:30 a.m. PST. KC4USB's frequency is about 7075 kc., while W6KW uses 7104 kc. It is requested that interference to these schedules be avoided since much personal traffic is handled for some twenty-three members of the expedition. It is the policy of all KC4 stations to ignore anyone calling on their frequencies or the frequencies of stations being worked. W6KW has schedules coming up soon with the West Base, KC4USA. W6RJN got a report of 579X from the East Base on 7 Mc.

Another west coast amateur working the expedition reports that the operator of the Snow Cruiser (KC4USC) told him that it would be at least a year before the expedition would attempt to consider the detail of handling acknowledgment cards. It was said that at some later date the expedition will designate some central office in the United States to which any QSL's may be sent from those who may desire confirmation.

The Snow Cruiser, KC4USC, may be heard nightly at this writing at 8:00 p.m. PST on 14248 kc. They are working U. S. hams. W4DSY reports a schedule with USC every night for traffic handling. W2AIW worked KC4USC at 7:32 A.M. on March 6th for a half-hour contact, and also worked KC4USB at 1:18 A.M., March 29th. On this latter contact operator Lamplugh, W1LWD, advised that expedition members there were living in tents and that houses would not be finished for about six weeks. In the meantime radio activity will be limited. 4USB was using 150 watts to a Harvey 1000-watt rig.

Expedition calls, other than amateur, are as follows: Commercial and Broadcast — KRTK, West Base; KRTC, East Base; KRTA, Snow Cruiser. Navy — NUW, West Base; NPQ, East Base; NLC, Snow Cruiser; NKG, Pacific Coast Base. Planes — NUW/1, W. B.; NPQ/1, E. B.; NLC/1, S. C. Base outposts — NUW/9, NPQ/9, Frequencies used: For commercial traffic (KRTK, KRTC, KRTA) Commercial mobile marine bands. For broadcast service (KRTK, KRTC, KRTA) 6424, 9135, 11060, 12862.5, 17310 and 23100 kcs. For inter-service between the bases and the snow cruiser — NLC: 4385, 6355, 7455, 10255, 11390; NUW: 4435, 6230, 7595, 11060; NPQ: 4265 series, 6120, 7305, 10035, 11240. Other Navy frequencies are used for handling official traffic with the United States.

BRIEFS


When a National Guard plane was pressed into service to aid in locating a missing Trenton, N. J., child, W3ZI, operating from the plane under the call DU7 (3295-kc.), and W3CCO, operating from his home on 1.75-Mc. 'phone, provided communication for officials in charge. This set-up functioned for three hours and was highly commended.

Coincident of the month: W9GHM called CQ on 1827-kc, running 8 watts to a 6L6, with a 6-volt vibrator power supply, a double button mike and a Delco battery operated receiver. The answering station was W9WYH, on the same frequency, running 8 watts to an almost identical rig, and using 6 volt vibrator supply, double button mike and Delco battery operated receiver. This was their initial contact.



W.P.R.

Here's another one to shoot at, gang — a Worked Puerto Rico certificate. The Puerto Rico Amateur Radio Club offers one of these attractive tickets to every amateur working 25 K4's. Send your 25 verification cards with return postage and this award will be yours. Address all communications to Puerto Rico Amateur Radio Club, P. O. Box 15, Hato Rey, P. R.



Station "SWL"

Most elaborate bootlegger's (Bridgeport, Conn.) station put out of running by action of Inspectors Charles C. Kolster and Ralph Renton of the Boston office of the Federal Communications Commission. Notice giving names of those apprehended appeared in last QST. Note to all (and sundry) little bootleggers: Crime does not pay; it's proper to get a license from F.C.C. first!

Potomac Valley Net

Under the sponsorship of the Weather Bureau the responsibility of the Potomac Valley Net is to furnish in time of emergency, particularly when other communication systems have been disrupted, such communication channels as may be required for the forwarding of weather information from each of the weather offices in the Potomac River Valley to the Weather Bureau at Washington, and to distribute weather forecasts originating in Washington to the community in which a station is located. A secondary objective is to furnish communications for the American Red Cross. This would include reports from county chapter head-quarters to Washington and replies thereto.

The net control station is W3CTD in Hagerstown, Maryland. Drills are held on the second Sunday of each month at 9:00 A.M. Eastern Time, on 3935-kc. W3ZD, organizer of the net, assists in controlling the Sunday morning sessions. Net members include W8ESC, W8MOV, W3AQV, W3GME, W3CTD, W3AHQ, W3BIG, W3BJX, W3WN, W3ZD, W3KKG, W8RDC, W8GWE, W3OL and W3BCT. Supporting Members are W3ESV, W3UA. W3EMM, W8PX and W3HAL.

Volunteers Wanted for Connecticut Valley Emergency Net

E. J. Christie, Meteorologist U. S. Weather Bureau, Hartford, Conn., has requested the establishment of a network of amateur stations in the Conn. River Valley for handling weather forecasts from weather reporting stations in emergencies. Since only two reports a day will be required it is planned to use the network for other services as well. Conn. State Police have already indicated a desire to tie their radio system in with the net.

Amateur contact in the following places is needed: West Stewartstown, N. H.; N. Stratford, N. H.; St. Johnsbury, Vt.; Bethlehem, N. H.; South Newbury, Vt.; Rochester, Vt.; W. Hartford, Vt.; White River Jct., Vt.; Newport, N. H.; Walpole, N. H.; Brattleboro, Vt.; Keene, N. H.; Montague City, Mass.; Ware, Mass.; Holyoke, Mass.; Springfield, Mass.; Somerset Dam and Hartford, Conn. The names of owners of weather reporting stations will be furnished participating amateurs.

Several points should be noted: (1) A source of emergency power or battery operated equipment is essential. (2) Cross-band operation will be used in any case where necessary to reach the places listed. (3) Both 'phone and c.w. stations will be used if stations of similar service are not available. (4) It is planned to have monthly tests of the network. Those willing to coöperate and located at any of the points listed, are requested to write Harold W. Ballard,

WICSC, A.R.R.L. Regional Coordinator, 2 Bliss Street, East Hartford, Conn., giving full particulars on the equipment and bands used, previous experience in emergency work, if any, and other information which might be valuable to the net.

Brass Pounders' League

(February 16th-March 15th)

				Extra D	el.
Call	Orig.	Del.	Rel.	Credit	Total
W9QIL	95	248	1106	195	1644
W4PL	23	32	1472	20	1547
W3EML	58	150	804	141	1153
W7EBQ	25	83	942	65	1115
WeDH	44	209	644	191	1088
W9EKQ*	6	12	1036	5	1059
W6LUJ	164	425	38	422	1049
W8GZ	21	20	952	16	1009
W5FOM	116	281	150	266	813
WeILH	17	33	740	20	810
W3QP	207	283	11	270	771
W5CEZ	34	151	558	23	766
W2SC	29	179	380	176	764
W9YXH	16	64	616	40	736
W9EKQ	6	10	712	2	730
W6LMD	11	16	674	5	706
W6IMI	71	172	294	151	688
W3GKO	33	34	544	30	641
W3BWT	51	73	453	61	638
W8SJF	22	19	574	3	618
W4IR	19	64	494	32	609
WZITX	34	31	524	13	602
W6FYR	ĭi	33	532	26	602
WSMN	24	93	408	76	601
W3EEW	68	48	444	35	595
W3CIZ	31	86	363	83	563
W9ABE*	3	3	553	ő	559
WIFFL	56	159	290	53	558
WICCF	58	39	448	9	554
W5FSK-4	232	178	2	120	532
WEIOX	29	27	436	25	517
W6ZX	25	160	180	151	516
W9FAM	7	17	480	12	516
WSFDR	98	131	186	97	512
WIEOB	24	45	406	28	503
WONFL	16	24	446	17	503
W2PL	249	123	28	102	502
WSJOE	67	44	376	14	502 501
1103 (12				14	301
MODE THAN ONE OPERATOR STATIONS					

MORE-THAN-ONE-OPERATOR STATIONS

			Extra Del.		
Call	Orig.	Del.	Rel.	Credit	Total
KA1HR	1208	677	264	638	2787
KAIHQ	500	307	884	299	1990
W5OW	159	230	1378	141	1908
W1AW	64	126	349	115	654
W9BNT	18	159	399	34	610

These stations "make" the B.P.L. with total of 500 or over. One hundred deliveries + Ex. Del. Credits also rate B.P.L. standing. The following one-operator stations make he B.P.L. on deliveries. Deliveries count.

W6PCP, 266	W1JCK, 118	W8ASW. 108
W5HAG, 228	W3ELN, 117	W4DNA, 107
W2MT, 171	W6RH, 117	W5EOE, 107
W8KWA, 158	W1BFT, 115	W6MFH, 106
W2LR, 153	W2CGG, 115*	W2CGG, 105
W9CRO, 153 W9REH, 153*	W2LZR, 114	W2DBQ, 105
W2KI, 147	W5ZM, 111	W8NCJ, 103
W3BZE, 139	W1KCT, 110	W1GTN, 102
W2GVZ, 136	W3HRS, 110	W6KOL, 102
W6PGB, 127	W1EMG, 109	W1UE, 101

A.A.R.S.

WLNB (W2DBQ) made the B.P.L. on 139 deliveries. MORE-THAN-ONE-OPERATOR STATIONS

Call Orig. Del. Rel. Credit Total
WLM(W3CXL) 144 138 2828 67 3177
A total of 500 or more or 100 deliveries + Ex. D. Cr. will
put you in line for a place in the B.P.L.


* January-February.

HOW:

OME to think of it, we might pass along a suggestion or two to some of the newcomers in DX (old-timers can pass this up and jump down to the next paragraph). It has to do with the business of getting all hepped up about the strange calls that sometimes appear on the air. For example, XF1A shows up in the Contest and says he's in Mexico, but a lot of fellows immediately start wondering about him. Heck, why shouldn't he be in Mexico? The normal amateur prefix is "XE" but the call-letter block asfor a Mexican amateur to sign "XF" if he can talk his government into letting him use it. Or maybe it did it on its own accord, having run out of XE1 calls (but we doubt it). In any event, the idea is to familiarize oneself with the callletter blocks. On the other hand, when these "ZZ" and "YQ" jobs appear, there's a mighty good chance that they emanate from lads with the salt spray on them or from land-locked goofs trying to be funny. Our point is that if you watch the call assignments and glance at the Call Book once in a while, you can get a pretty fair line on things. There are other tricks, of course, such as knowing that all VP7 calls are VP7N - and things like that, that one just gradually acquires. We don't recommend passing up signals because they sound queer - we just suggest tempering one's excitement, (OK. Jeeves, so I was 97 on my last birthday.)

WHERE:

APPARENTLY we were right in not getting too excited about those cards from TAIAA that came through. The G's seem to have him cold, if the ribbing he gets in



The rig at AC4YN, Lhasa, Tibet. The rig at the upper right is the RK20 oscillator rig which Fox used in several of his W contacts and the black box below is the receiver used on all bands. The other gear is for various frequencies used in other services.

G2MI's DX column in the current T. & R Bulletin is any indication Some of the boys got a bit mixed up on NY4AD in the Contest, not knowing what country to count him. He's a Navy station at the U.S. Naval Reservation at Guantanamo Bay, Cuba, but a quick glance at some of the Contest logs shows fellows putting him everywhere from the Canal Zone to Honduras. The station operates within the amateur bands and is licensed indirectly by the F.C.C. by mutual agreement of the F.C.C. and the Navy. Five calls have been assigned, from NY4AA to NY4AE - ex-COSYB will soon be on with NY4AB. Oh, yes—it counts as Cuba in the Contest Jerry Petranek, our hope down in Samoa, says in his latest letter that he has been assigned the call KH6SHS, the first one in Samoa. However, he can't operate without the specific authority of the Governor and, with the various w-rs going on, he's having trouble getting the permission. When he does, he'll be on 14,390 with 10 watts to a 6L6, powered by the 220-volt d.c. main. He won't be able to handle traffic, but wants to get on to give the gang a new country and, in the immortal words of Olsen (or was it Johnson?), "That's yoost what we want!" Jerry says that the KH6RZQ in Samoa reported was very likely KB6RZQ in Guam The following fellows who worked a station signing LZ1ID between Sept. 29th and Oct. 12th last year will ing LZIID between Sept. 29th and Oct. 12th last year will be disappointed to learn that they didn't work the Bulgarian one: W1KHE, IKT, BXC, FZ, LVH, IME, GRK, GCL, LSK, W2IOP, ARB, ZA, KYO, KM, BHW, LRG, CJM, BJ, W3EYY, CSY, FGB, EUJ, EKN, ZX, KD. CRW, DPA, GVS, FQF, QT, W4FDA, DBF, W6GRL, W8JDB, DWV, OQF, QIZ, CRA, PUD, ODH, OSL, ADY, W9JDP, VKF, YFV, JZKN, EA5A and HA2N. He was near there but, out of justice to the real LZIID. The records near there but, out of justice to the real LZ1ID, the records should be kept straight, in case you've wondered about not getting a card J9PA (14,400 T6) got on 40 and 20 a bit during the Contest. We assume he was the real McCoy, in the Marshall Islands VPSAF down in the Falkland Islands writes to say that he and VPSAJ are rakand Islands writes to say that he and VFSAJ are anxious to get going again, as soon as the ban is lifted, and that VPSAD has gone to South Georgia, confirming the rumor that was kicking around recently The TWA (Tibet Workers of America) has several new members, according to prexy W9HLF. They are W2AIW, W8BTI, W9OVU, W8CRA and W2GTZ. The station, of course, is our very good friend whose signal we haven't heard yet, ACAYN. They work him around 1330 GT.... W4DWU gives the address of HCIVT as Box 755, Quito, Ecuador.... W6OBK has the address of XUOA as Box 172, Chunking, China, for those who have been anxious to QSL him. W2GT adds dope from XUOA that the new Chinese "division numbers" are arranged as follows:

XU1 — Mongolia, Heilungkiang, Kirin, Lianin, Ningaia

XU2 - Jehol, Chahar, Suiyuan, Hopeh, Shansi

XU3 - Shantung, Honan

XU4 - Szechwan, Shensi, Kansu, Sinkiang

XU5 - Yunnan, Kweichow, Sikang, Tsinghai, Tibet (!)

XU6 — Kwangtung, Kwansi

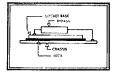
XU7 — Fukien, Kiansi

XU8 - Kiangsu, Anhwei, Chekiang

XU9 — Hupeh, Hunan

No mention is made of XUO, and Ed thinks that the prefix may be reserved for official C.A.R.L. stations. Don't ask us about that Tibet listing — we've had our argument about that! W8JSU worked a J9PC (7290 T7) one morning recently, but doesn't put much faith in him.

A few things have been happening on 80. W4GNQ knocked over K6CGK (3505 T9) at 4 a.m. with only a 6V6 oscillator, WSSNA raised XEICA (3650 T9), and W9THS got CM6AC (3780).



BUILDING equipment for the ultra-high frequencies always presents special problems. These are bad enough with simple circuits, but communication or frequency-modulation superhets present some real headaches for the home constructor. For the benefit of the ambitious amateurs who are working on such gear, we are passing on

some "hints and kinks." Of course, the main problem in ultra high frequency circuits has to do with stray inductance and capacity. Either one alone is not so bad, but usually both show up together, making a series or parallel resonant circuit (whichever is worse). To show just how a bypass condenser turns into a wave trap, let's take an example.

The cathode of an acorn tube must be bypassed to ground right at the socket. The National pentode acorn socket accomplishes this by having a large copper plate for the base which is insulated from the chassis (ground) by a piece of mica. This provides a capacity of 500 mmf or so, and does a nice job at high frequencies. At lower frequencies (say 20 meters), more capacity is needed so another condenser is added in parallel. This condenser takes care of the lower frequencies very well, but you will now find that the high frequencies have gone haywire. This is because the leads on the external condenser have inductance, and this inductance will be in parallel resonance with the built-in bypass condenser at some frequency which will probably be within the range of the receiver. Even though the Q of this circuit may be very poor, it will have high enough impedance to spoil the bypassing effect at its resonant frequency. After all, the cathode resistor will only be a few hundred ohms.

This sort of thing will show up all through the circuit. Grid returns on the AVC circuit will probably give trouble. Heater wires will probably be resonant, due to the cathode-to-heater capacity and the filament wiring inductance. And so on.

There is no simple cure-all for this. However, it is always possible to move the resonant frequency of these wave-traps to some point in the spectrum where they are not objectionable. Probably most amateurs will be interested in working only in certain bands, so it should not be hard to find a graveyard where the receiver's dead spots can be buried. The actual adjustment of the frequency is easy: — just move the offending wire or condenser a little, to change its capacity or inductance.

Although this is not a very elegant solution, it is quite practical and straightforward. If you insist on building a wide range receiver without any dead spots, we will encourage you by telling you that it can be done. We will also extend our sympathy to you in your trouble. We have been all through it on the NHU (which has no dead spots).

However, we do have an elegant solution to the high-frequency oscillator problem. We will have to tell you about it next month, as there does not seem to be much space left on this page.

Dana Bacon



Which is the BEST ? Amateur Band

Do you favor -

160 meters—the friendly rag-chewers' band for medium and short distance

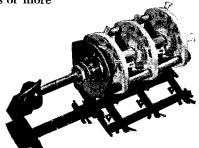
80 meters—the traffic man's band for distances up to 1,000 miles or more

40 meters—cw only and good for hundreds of miles by day-light and worldwide range at night. But—oh, boy—the QRM

20 meters—worldwide range—but of limited value for medium distance, and usually dead late at night

10 meters—phenomenal worldwide DX with low power—but open only a portion of the day

5 meters—the dandy band for crosstown rag-chewing—with occasional DX to 1000 miles or more



Band Switching is Easy When You Use MALLORY-YAXLEY HamBand Switches

Much can be said of the advantages and disadvantages of each band. But this is obvious—no one band has all the desirable characteristics. It is only by rapid band switching that you can enjoy all the benefits that amateur radio can offer.

Band switching is easy when you use Mallory-Yaxley HamBand switches, Type 160C. Designed especially for amateur service, with exclusive long life, high efficiency features.

Find out about these improved transmitting switches. Ask your distributor or write for Form Y-646 which gives complete technical details.

P. R. MALLORY & CO., Inc. INDIANAPOLIS INDIANA Cable Address—Pelmallo



W6AM skeds KC4USB (7050) on Mondays. That's the base station W3ATR, a regular subscriber to the 7-Mc. cause, offers in evidence such worthies as HC1VT (7210), HK5EJ (7070), K(B)4AAN (7298), PY1JC (7265), PY2DV (7170), PY3AL (7140), PY5AG (7075), PY2AC (7200), K7HKB (7070), HC1EM (7200), HR4Z (7180). LU9AX (7030), and OA4U (7175) To this, W2EQS adds HC3CL (7195 T6), HK4DD (7010 T7), K7GTB (7100 T9) and KA1HQ (7075 T9), and W2LX1 brings HK5EE (7050 T9), K6QUJ (7070 T8), K6AYD (7040 T9), LU7AZ (7000 T7) and XF1A (7030 T8) Out west W6QKB has XUSMI (7100 T9), HA3RA (7020 T9), J6CD (7190 T8), and J3CW (7085 T9), and W6RAM bids with J2IH (7045), J2OP (7170 T9), J3OV (7080 T9), HK3BD (7210 T9), K4ESH (7190 T9) and KA1HR (7140 T9).

W2HHF starts the ball on 20 with one of those nice long lists of his: KA1AC (14,390), KA1DM (14,355), XUSMK (14,320), KA7TT (14,280), KA1DM (14,355), XUSMK (14,320), KA7TT (14,280), KA1KX (14,320 T8), J2LL (14,360), KA1LB (14,260, 14,300), PK5AB (14,295), J2OV (14,320), KA1MN (14,370 T8), XU6SF (14,320 T7), XU3LK (14,310), K7BUB (14,285), XU9HU (14,340 T7), J3CG (14,310), KA1AF (14,400), U5AH (14,390), and XU6MK (14,320). Among those heard: K6NYD/KE6 (14,345 T8), KF6SJJ (14,320) and ZP6AB (14,020), W9DIB drops in with KA1EL (14,290), ES5D (14,330), U9AW (14,400, 11MS (14,400), XU5CA (14,350) and XU6K (14,400-380), while W1BFA adds EA5A (14,400 T4), XU0A (14,400 T9), XU8WS (14,395 T9) and EA7AV (14,400 T9) W6MUS' list includes PJ3CE (14,400 T9), H13C (14,355 T7), PK1IM (14,360 T9), MX3EH (14,360 T9) and KB6RWZ (14,400), as does W2EQS with KC4USC (14,355 T9), H12MC (14,390 T9), HA9U (14,360 T9), OQ5AV (14,400 T4), H13L (14,400 T9), OA4R (14,400 T9), CX1FB (14,395 T8x), IIIR (14,400 T9) and OQ5BF (14,400 T8) Other frequencies, gleaned from notes from W2LXD, W4FLW, W5BGP, W8JIW and W9FFR: HC2HP (14,040 T9), HA9Q (14,000 T9), HH2PB (14,355 T8), OA4U (14,355 T9), LY1J (14,270 T9), YU7LX (14,400 T7), HK4DA (14,040 T9), YV4AE (14,120 T9), LU5FB (14,400 T7), HK4DA (14,040), YV4AE (14,120 T9), LU5FB (14,400 T9) and USIB (14,400).

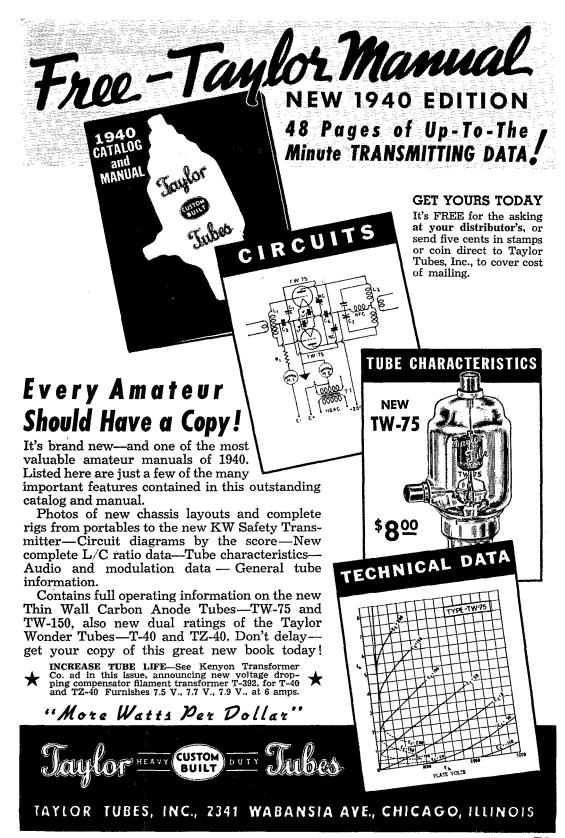
PHONE:

O_N 75, W9THS worked HIIKC (3943), K6CIB (3950) and K7AWH (3940).... And in case you think 160 hasn't possibilities, W1BES received a heard report from England during February, from a fellow using a one-tube regenerative or something like that.

Twenty, of course, is the best bet. W9DIB worked KAIME (14,140), KAIJH (14,100) and HPIA (14,130), (Continued on next left-hand page)



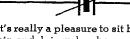
JEEVES



ating leasure



BLILEY Vari-X



It's really a pleasure to sit back in your chair and leisurely choose your transmitter frequency to suit varying conditions. Maybe you'll shift a few kilocycles to dodge bad QRM. Or, perhaps, you'll select a certain frequency for contacting a particular desired station.

Frequency selection is easy with the Vari-X and VF2 Variable Crystal Units. And, you can forget worries about frequency stability (so difficult to obtain with a self-excited oscillator) because the Vari-X is 100% crystal controlled. Here in a single compact 40-80 meter exciter unit, the advantages of crystal and self-excited oscillators are fully combined.

Ask your Bliley Distributor to show you the Vari-X and to give you a copy of descriptive circular D-2.



VF2 CRYSTAL UNIT

Biffiffy Bifficherice (co. UNION STATION BUILDING



Ricardo Radaelli, LU2CW (left), and Enzo Sommaruga, CX2AJ, well-known South American DX merchants.

while W5DYT has CP2AC (14,300), CE3BK (14,020), CEIAC (14,130), HI6Q (14,110), YV5ACM (14,085), YV5ACA (14,095), TI5NA (14,060), HK4DK (14,080), YS1YO (14,070), TG9BA (14,280) and EK1AF (14,075) W8BWC says KC4USC (14,250) is plenty 'agin" the e.c.o. boys who indulge in muscle tactics and break up QSO's. It happens more on c.w. than on 'phone, apparently W1ZI scared up YS1MS (14,100) in the Contest, along with a string of KA's, J's and PK's .. W6ITH has his usual nice list of stuff: CE2AR (14,030), PY2AC (14,110), OA3B (14,015), CE1AA (14,015), PK1OG (14,085), CE3BE (14,030), CE1AM (14,025), OAAI (14,010), XUSAM (14,085), CE1BD (14,145), KAIZL (14,110), KA4LH (14,140), KA7FS (14,255), KE6NYD (14,240), J2XA (14,160), XUSAM (14,085), J7OB (14,050), KA1SM (14,110), XUSRA (14,200), HC1FG (14,260), J2KI (14,140), KA1TJ (14,150) and KA1LJ (14,160) and KAIJJ (14,140).

On 10, W6PMB reports PK3JK, PK1VM, J2NF, J2KC, J2XA, CX2CO and HC1JV coming through, while W6ITH is more definite on the subject and gives frequencies: LU3AA (28,060), LU1DA (28,060), HP1A (28,100), XU8AM (28,170), PY1GJ (28,025), PY5AQ (28,225), PY2AC (28,170), **PY1GJ** (28,025), **PY5AQ** (28,225), **PY2AC** (28,190), and **CE2BX** (28,300). W6NWK/mobile-marine is out in the Pacific somewhere.

WHO:

W6BIL says W6EMI will be on 40 in Guam soon he has gone there for four years for Globe Wireless. W6FOF, with PAA, will be on at Midway soon, on 20 K4KD has a new ambition, to work WAS on four bands. It isn't far-fetched, either --- he needs Arizona, Arkansas and Wyoming on 80, South Dakota on 40, New Mexico, Utah and Wyoming on 20, and 10 owes him Arkansas, Idaho, Montana, New Mexico, Nevada, Oklahoma and Wyoming. We have a hunch he'll do it before long ZS5BZ has dismantled the rig and joined the Air Corps, and is thus unable to answer all the QSL cards he has received, but he promises to catch up first thing after the w-r. Let's hope you get the chance real soon, OM Someone should send HI3C a crystal or something. W9EVD caught him creeping from 14,340 to 14,265 during a normal-length transmission. No telling whether he'd be on 20 or 40 if he started to chew the rag. That's one way to dodge the QRM, but it samples it all on the way .. G6NG says he has caught up on his QSL's to W's but hasn't received a single one in reply and wonders what it's all about. Jeeves suggests that probably the W's have stopped QSL-ing because they're afraid the cards won't reach their destination, which may be good economics but poor ham spirit W4DWU tells us not to worry about the scarcity of DX. No matter how tough things get, that well-known Chinese operator, Wun Long See Cue, will always be going strong. As Confucius never said, "Lid who call CQ too long never paper wall but sure plaster band." --- W1JPE

O.R.S.

The following is a supplement to the list of A.R.R.L. Official Broadcasting Stations in October QST (page 76): W3GKL, W3IDZ, W5CPC, W7CZJ, W8SES.




STABILITY in the "HQ-120-X" was obtained, first, by a voltage regulator for the high frequency oscillator so that even considerable changes in line voltage have no appreciable effect on the oscillator frequency—the oscillator doesn't see-saw back and forth during unsteady line conditions. Second, the "HQ-120-X" has drift correction which takes care of oscillator changes due to tempera-

ture rise. The usual warm-up period has been reduced to a matter of minutes. Mechanical construction probably has the greatest bearing on stability. In the "HQ-120-X" special attention was paid to design of the tuning condenser and coil rack so as to practically eliminate the possibility of twist during temperature changes. If you are looking for high class performance at a moderate price — try the "HQ."

WRITE FOR 16-PAGE "HQ" BOOKLET!



NEUTRALIZ



★ Here are essential components of properly constructed triode R.F. amplifiers. Select a proper size and style of neutralizing capacitor to suit your choice of tubes and circuit design.

★ CARDWELL Catalog No. 41 offers you a wide selection of capacity and airgap ranges in mechanical designs best suited to your needs.

★ Disc types for low capacity, high power tubes; a series of five "NA"-6500 V. types for medium power; and a wide selection of Trim-air types up to 4500 volts are represented by the group illustrated.

The CARDWELL "C" on your capacitors is "Trouble Insurance" worth having.

"Play Safe" with CARDWELLS

PARDON PLEASE

The FEX and XE-160-70-XQ Multi-Band Condensers are erroneously listed in Catalog No. 41 with a .084" airgap. Both these condensers have a .100" airgap with a voltage peak rating of 4800 volts.

THE ALLEN D. CARDWELL MANUFACTURING CORPORATION 63 PROSPECT STREET, BROOKLYN, NEW YORK

DX CENTURY CLUB AWARDS

These have been made to the first-listed amateurs, based on contacts with 100 or more countries, the credits all certified by examination of written evidence under the award rules.

THOOTE 14	WODET 190	W3EDP., 122
W6GRL 147	W8BTI 132	
W2GT 147	W4BPD 132	W8NJP 122
W8CRA 145	W2CMY 131	W9TB 122
G6WY 145	W8OSL 130	W9F8 121
		1104 10 11 11 11
W2GW 144	W80QF 130	
W2GTZ 143	W5BB 130	W8JMP 120
W1TW 141	W8ADG., 130	J5CC 120
G2ZQ 141	W3CHE., 130	W2GVZ 120
W9TJ 141	HB9J 129	W3FRY., 120
W6KIP 140	W1FH 129	W1AXA 120
W1BUX 139	W2JT 129	W1JPE 119
W8DFH. 139	W3EPV 128	W9PST 118
ON4AU 139	W8LEC 127	ZL1HY 118
W1SZ 137	W2UK 127	W9ADN 118
W3EMM . *137	W2HHF 127	W8MTY., 118
W6CXW., 135	W9KG 126	W7AMX 117
W1TS 134	W2ZA 126	VK5WR 117
W5VV 134	W9ARL 125	W9EF 116
W2BHW., 134	W1DF 124	W3EVW 116
W1LZ 133	W8DWV., 123	W2BYP., 116
W8DHC. 132	W4CEN . 123	W1ADM 116
		MINDM: 110
G6RH 132	D4AFF 123	

115: W6ADP, W2CYS, W1WV, W4CYU, W1HX, G5BD, W8QXT
114: W9KA, G5RV, W8BKP, W2DC, W1CH, G2DH, G5BY, W11AS
113: G6CL, W2CJM, W4DRD, W2DSB, W3BES, W3BES,

113: G6CL, V W2GRG

W2GRG
112: W9GDH, W6FZL, W6GAL, W3EVT, W3GAU
111: W2AAL, W1DUK, VE2AX, W3FQP
110: ON4UU, PAØXF, W9UM, W2AER, W8IWI, W5QL, W2IYO
109: W3DDM, W6FZY
108: W6HX, ZS2X, HB9BG, G2MI, W3BEN, VE3QD, HB9CE, VK3QK, W1BXC, W2ARB
107: W2CBO, G5BJ, W3AG, VK2DG, W1BGY, W9CWW, W7DL, W6MVK, W9RBI, W2AV, W6AHZ

106: G2TR, W8EUY, W6TJ, W9UQT, W1RY, W2VY, W3GEH, W8LFE
105: W2OA, G5QY, VK3CX, W1ICA, W2IOP, W1ZI, W4TO, W2GNQ, W1GNE, W8LYQ, W3ZX

W3ZX
W3ZX
W1GCX, W8DOD, W4IO, W2BMX
103: G6KP, W8KKG, J2JJ, W5CUJ, W9RCQ, W3KT, W9NNZ, W3AGV, W4BVD, VK6SA
102: W4CBY, W8AU, W8OXO, W1FTR, VF2EE, W2BXA, W81AH, LUSEN, W8AAJ
101: F8RJ, VK3KX, W6DOB, SU1WM, W1CC, SU1SG, G6MK, W4MR, W6GHU, W6BAM, W8JTW, W8HGW, W6KWA, W4EQK, W9VDY, LU7AZ, W1AB
100: G6NF, W6KRI, VK2ADE, ZL1CX, HB9X, ZL1MR, PAQQF, W8BSF, D3BMP, W9LBB, W4CCH, W8KTW, W5ASG, W8JIN, W8QDU, G6GH, W1IOZ, W8PQQ
Radiotelephone: W2AZ, W2GW 104; W6OCH 100


The following have submitted proof of contact with 75-or-more countries: W1AVK, W2BJ, W9AJA 99; LY1J, W1CBZ, W2ALO, W3AIU, W3AOO, W6ADT 98; W2JME, W4PP, W4TZ, W81ZK, 87; G81G, W2CTO, W4DMB, W8BOX 96; F8LX, F88AB, G6XL, W3EMA, W3FLH, W3OP, W81QB 95; W3GHD, W6TT, W8CJJ, W9BEZ 94; G6ZO, ON4GK, PAØCZ, W2WC, W6FKZ, W6MEK, W9JDP 93; SPILC, W4FIJ 92; W1BGC, W1DOV, W9GBJ 91; D3CSC, G6YR, ON4FE, SPIAR, W1RID, W8LAV, W9OVU 90; VK3HG, W1KHE, W2CUQ, W8AAT, W9VKD 90; VK3HG, W1KHE, W2CUQ, W8AAT, W9VKD, W6CPB, W6LDJ, W31FC, W9AEH 87; W2FLD, W6CPB, W6LDJ, W31FC, W9AEH 87; W2FLD, W6CPB, W6CK, W8GME, W8CUK, 85; SMGWL, W1BFT, W2AYJ, W6AM, W8BWB, W8BWC, W8CCD, W9GKS 84; E14J, OZ7CC, VE2GA, W2AWF, W6DTB, W6KUT, W8BFG, 83; W1EWD, W3AYS 82; J2LL, W1BPN, W9GV 81; G3BS, LAZX, W2BNX, W3EDGP, W3IKW, W3DIR, W9GMY 80; W3EUJ, W4ZZ, W9MRW, 79; W3DIR, W9GMY 80; W3EUJ, W4ZZ, W9MRW, 79; W3DIR, W9GMY 80; W3EUJ, W4ZS, W9MRW, 79; W3DIR, W9GMY 80; W3EUJ, W3BSB, W3FHY, ZEJIJ 76; HHBMC, W1N1 75; Radiotelephone: W4CYU 95; W2IXY 91; G5RY, W3CON, W3 END, W3EUS, W1 W1 EN W3BSB, W3FHY, ZEJIJ 76; HHBMC, W11 TY W3BSB, W3FHY, W4D, W3 W1 TY W3BSB, W3FHY, ZEJIJ 76; HHBMC, W11 TY W3BSB, W3FHY, W4D, W3 W1 TY W3BSB, W3FHY, W4D, W3FHY, W3BSB, W3FHY, W3FHY, W3FHY, W3BSB, W3FHY, W3FHY, W3FHY, W3BSB, W3FHY, W3FHY, W3FHY, W3FHY, W3BSB, W3FHY, W3FHY, W3FHY, W3FHY, W3BSB, W3FHY, W3FHY, W3FHY, W3FHY, W3FHY, W3FHY, W3FHY, W3FHY, W3FHY, W3BSB, W3FHY, W3

Radiotelephone: W4CVU 95; W2IXX 91; G5RV, W3EMM 89; W8LFE 87; W1ADM 83; W1AKY 81; W2IKV 80; W1BLO 77; W9TIZ 76; W2GRG, W8QXT



EITEL-McCULLOUGH, Inc. San Bruno, Calif.





VELVET-SMOOTH CONTROL

The TIME has come to announce several years of accumulated receiver research translated into concrete form.



TO THE THOUSANDS WHO HAVE BEEN WAITING FOR IT

The New RME-99 Is Now Ready!

and what a receiver!

othe the new calibrated band spread scale laid out on an 8" semicircle. A scale that looks like "BIG BEN" — white lines on a dull black background, illuminated by reflected light. A scale for the 10, the 20, the 40, and the 80 meter bands, with a fifth scale for arbitrary logging.

To the left is the carrier level meter, calibrated in decibels and R values, and to the right the six-band megacycle scale, both of which are indirectly illuminated through translucent material. The total frequency covered extends from 540 kc. to 33,000 kc. on no less than SIX switch positions...... not 4 or even 5 would do.

The RME-99 uses the fine loktal tubes in every important circuit adaptation. These new tubes have exceptionally good high frequency characteristics, and when used in a communications receiver lend themselves to better engineering tolerances. What a swell job these are doing in actual operation!

Then there is the new six-position crystal band-pass selector which works like a charm. Pick your favored selectivity, either phone or c.w. and forget that you ever fiddled with an old-time crystal filter. Even a tone control is passé with this new arrangement.

We licked the drift problem through special adaptation of the VR150 voltage regulator tube on the heterodyne oscillator. Retaining the cast aluminum chassis frame, this new RME-99 is held as stable and rigid as old Gibraltar.


And an automatic noise limiter which follows the peaks, blots them out when they are of the interfering kind, works lightning fast and is adjustable, for percentage of modulation, from the front panel. You'd be surprised what a difference it makes over the purely automatic kind, and this one is also automatic.

A new R.F. stage ahead of the first detector, one which rejects images and performs an admirable job in setting the signal to noise ratio high. With a doublet input circuit, an overall sensitivity of uniform value, an undistorted power output of 4 watts, relay-control and break-in feature added, there is just one other thing left to say:

"TRY ONE ... And convince yourself"

A booklet on the new RME-99 is available. Write for it, TODAY!

RADIO MFG. ENGINEERS, INC. 111 HARRISON ST. PEORIA, ILLINOIS



The latest Sylvania Technical Manual is a regular encyclopaedia of worthwhile information about radio tubes. Operating conditions, characteristics and circuit applications are given for hundreds of types including many types needed for special applications.

If you ever need technical data on radio tubes, you'll want this book. It's a handy size, easy to use and a bargain at only 35c. Send the coupon below for your copy today.

Syracuse Hamfest

May 25th at Syracuse, N. Y.: Bigger and better than ever, the Central New York Radio Club Hamfest will be held at the Turn Hall, 619 N. Salina St., Syracuse. A full program to satisfy and entertain all. Special program for the ladies. Novelty contests. Ping-pong tournament and exhibition. Bowling. Sound movies. Entertainment by a popular magician. Bingo party for the ladies in the afternoon, with many useful prizes. A midget radio receiver, main door prize. A turkey dinner. A few short but good talks. Many valuable and useful prizes headed by a De-Luxe Signal Shifter, crystal and dynamic mikes, tubes, etc. A hamfest you can't afford to miss. Price \$2.00.

The Dog House Net was organized some three years ago by a group of 1.75-Mc. 'phone operators, with the idea of emergency possibilities and as a means of experimental tests. The net operates at 6:00 P.M. EST on 1935-kc. with the following participating: WSSPT, STZ, TPQ, TPC, DSZ, MEA, RRC, TRX, SXM, UKK, OXG, TGU, SVI and W9QLF.

W9WVZ is organizing a net for the U. S. Weather Bureau in conjunction with New Mexico and Colorado hams. All interested operators should write Wayne E. Buckley, W9WVZ, Box 278, Antonito, Colo.. for complete details.

W1AW Operating Schedule

OPERATING-VISITING HOURS.

3:00 P.M.-3:00 A.M. E.D.S.T. daily, except Saturday-Sunday.

Saturday - 8:30 P.M.-2:30 A.M. E.D.S.T.

Sunday - 7:00 P.M.-1:00 A.M. E.D.S.T.

OFFICIAL BROADCAST SCHEDULE (for sending addressed information to all radio amateurs).

Frequencies

C.W.: 1761-3825-7280-14,254-28,600 kcs. (simultaneously)

Starting Times (P.M.) Speeds (W.P.M.)

E.D.S.T. C.D.S.T. M.D.S.T. P.D.S.T. M T W Th F Sat Sun 8:30 7:30 6:30 5:30 20 15 25 15 20 20 20 Midnight 11:00 10:00 9:00 15 25 15 20 15 15 20 PHONE: 1806, 3950.5, 14,237, 28,600 kcs.

Each code transmission will be followed in turn by voice transmission on each of the above frequencies.

GENERAL OPERATION:

Besides specific schedules in different bands, W1AW devotes the following periods, except Saturdays and Sundays, to GENERAL work in the following bands:

rrequency
28,600 kc. Fone/CW
14,237 kc. Fone
14,254 kc. CW
14,254 kg, CW
3950 kc. Fone
14,237 kc. Fone
1760/1806 kc. CW/Fone
3825 kc. CW
7280 kc. CW
on 80 meters.
unk NCS 3670 kc.

At other times, and on Saturdays and Sundays, operation is devoted to the most profitable use of bands for general contacts and to participation in special week-end operating activities. The station is not operated on legal national holidays.

Give W1AW a call for an accurate frequency measurement, to communicate with any department of A.R.R.L., to rag-chew when time permits, or to pass a message to ham friends, making use of the Headquarters station's multiband facilities.

Colorado Emergency Service

The morning of March 2d found Lamar, Colorado, entirely cut off from outside communication following a wind, dust and snow storm the previous day and evening. W9CAA, Denver Emergency Coördinator, was requested by the (Continued on next left-hand page)



Use of an over-size power transformer to reduce heat; Polystrene insulation at strategic points; a temperature-compensated trimmer that automatically prevents frequency drift, and other RCA features make this new super "tops" in stability of tuning. For instance, during a 60-minute test starting one minute after turning "on", the drift at 30 megacycles was only 3.0 kilocycles. In this same test, when the line voltage was varied from 105 volts to 125 volts the drift at 30 Mc. was only 1300 cycles. Match this performance if you can!

As for sensitivity—well, the AR-77 has the highest signal-to-noise ratio of any receiver made by RCA, and that's saying plenty.

These features are typical of the superiority that has been built into every electrical and mechanical characteristic of this new receiver. In it, RCA engineering has gone the limit in providing the most exacting performance at a moderate price. Try it at your nearest RCA distributor's store. You be the judge!

Complete Technical Bulletin on request.


COMMUNICATION RECEIVER

Frequency coverage, 540-31,000 KC in six Ranges—dual R-F alignment; stay-put tuning; negative feedback in audio amplifier; uni-view dial; calibrated bandspread for 10, 20, 40 and 80 meter bands; accurate signal reset; variable selectivity in six steps with crystal filter; improved image rejection; adjustable noise limiter and many other features.

Net Price, \$139.50 f.o.b. factory. 8" Speaker in matched cabinet, \$8.00.



GAMMATRON Engineering Costs no more



For the same price as an orainary tube, the Type 24 GAMMATRON gives efficient performance at even I meter. On usual amateur frequencies it will operate with large outputs and high voltages (2000 volts max.) with no danger of failure due to overload. Gammatron engineering plus tantalum construction throughout is your protection. WRITE FOR BULLETINS.



telephone company to attempt to establish communication. W9CDE, A.A.R.S., at La Junta was already on the job looking for contacts with Lamar and other points east for the Santa Fe Railroad. In the meantime W9WWB, Emergency Coördinator at Pueblo, had been requested by the A.T.S.F. Railroad to make contact with someone between Las Animas, Colo., and Dodge City, Kansas. They had two trains they had not heard from for 17 hours. W9WWB raised W5FJY/9 in Kansas City, who agreed to cover the 7-Mc. band for stations in the area needed. The aid of stations on 1.75-Mc. was also enlisted. W9WWB, W9CAA and W9CDE were on 3.5-Mc. Broadcasting stations KOKO (La Junta), KGHF (Pueblo) and KOA (Denver) assisted by broadcasting appeals to Lamar amateurs to get on the air. It was about 11:00 A.M. when W9CAA get on the air. It was about 11:00 a.m. when W9CAA finally succeeded in raising W9AWR, Garden City, Kans. Santa Fe traffic passed from W9WWB to W9AWR via W9CAA, with W9CDE also in the line-up. Contact was later established with W9FKK, Lamar, and through him traffic was handled for the Santa Fe. W9NDM, La Junta Emergency Coördinator, coöperated in this work. Some telegraph company traffic also was handled. Trains were dispatched through the services of ham radio for two days.

Again on March 6th telephone communication in Colorado. Wyoming, Montana and Nebraska was disrupted due to extremely bad sleet storms. Through the coöperation of Western Union, whose lines had not been affected, messages were sent to various amateurs by W9WWB and shortly W7GGG, Cheyenne, Wyo.. W9ESA, Denver, W9USP, Durango, Colo., W9AMQ/5, San Ysidro, N. Mex., W9KSE, Walsenburg, Colo., W9GLI, Monte Vista, Colo. and W9AUI, Alamosa, Colo., all on 3.5-Mc., were on the job and ready for any kind of duty. The storm abated and telephone communication was resumed, but the gaug was ready for service, had the occasion demanded!

A Unique Contest

Something "different" in QSO contests for its members has been successfully staged by the Chester Radio Club, Chester, Pa. It is called "Alphabetical Soup" and is conducted as follows. Ruled forms are prepared with nine vertical columns, having headings of 1 through 9, and with an outside column with letters A through Z (with the omission of X), thus:

	1	2	3	4	5	6	7	8	9
A									
В									
C									
D		-							
E									
e	te. (minus	X)							

The idea is to see how many blocks the operator can fill in, one point being allowed for each block filled. If W1AW were worked, the letters AW would be placed in the "1" column opposite "A": if W4ABT were worked, ABT would be placed under "4" opposite "A," etc. If another W1A or W4A were worked, it would not count. There are a possible 225 total points. The Chester Radio Club's contest ran for one week and one operator made 84 points. Prizes were given for (1) the greatest number of blocks filled, (2) greatest number filled in any one district and (3) greatest number of any particular letter filled. W3DGM, president of C.R.C. writes, "This contest-encourages the less experienced operator to participate and also proves interesting to the seasoned operator." It looks good to us, OM.




11 ACRES FOR ANTENNAS! THREE tops the tower! And it was built for action — as the emergency headquarters o

and a MIMS DUAL a whole state.

WILVK's Dual Three installation atop Smyth Observatory is shown here. The Manchester (N. H.) Radio Club, in purchasing this Mims Beam from Evans Radio of Concord, N. H., avail themselves of:

a whole state.

The Dual Three—and other Mins Signal Squirters—may be had by everyone, with time payments available from dealers everynable of the state of the signal, where you want action—more signal, where you want it there—a Mins Signal Squirter will give it to when you want it there—a Mins Signal Squirter will give it to when you want it there—a Mins Signal Squirter will give it to you. See your dealer now, or write me for details. Mims Radio Co., Texarkana, Ark. Tex. 73, M. P. Mims, W5BD






Features that make a Fine Receiver

Receivers of the NC-100 series are thoroughbred communication receivers, built to the most exacting standards. From the first RF stage which is so largely responsible for their high signal-to-noise ratio to the audio output which contributes so much to their splendid tone, these receivers show the mark of quality in every detail.

The NC-100 Receivers are built in a variety of types to suit every purpose. For AC or DC, with or without crystal filter, general coverage or amateur bands only. Look over the model of your choice at your dealers. You will find the quality of its construction as impressive as its performance.


THE NC-101X

Coverage on amateur bands only, with extreme bandspread. Has noise-limiter, micrometer dial and crystal filter. List Price \$215.00 with speaker. Available at the same price with full-vision dial, Type NC-101XA.




ACCURATE TUNING

A rugged precision condenser, driven through a preloaded gear drive, provides smooth tuning free from backlash. The full vision dial used on the NC-100A, NC-100XA and NC-101XA is shown at the right. Separate direct-reading scales are used for each range. In addition to swinging over the scale, the pointer moves radially when the coil range is shifted so that it points directly to the frequency. A separate vernier dial is added for precise logging.




HIGH PERFORMANCE

The 11 tube superheterodyne circuit of these receivers gives high signal-to-noise and great sensitivity and selectivity. To the fine basic circuit have been added all those features which years of experience in building fine communication receivers have shown to be helpful. These include a new noise limiter of truly remarkable effectiveness and (on the "X" models) a crystal filter with wide range control of both phasing and selectivity.




MOVABLE COILS

The movable coil tuning unit combines the convenience of a coil switch with the efficiency of plug-in coils. The large cast aluminum shield in the base of the receiver has a separate shielded pocket for each of the RF and oscillator coils. This heavy shield moves bodily on its track when ranges are changed, bringing the desired coils directly below the main tuning condenser and tubes, thus providing the shortest possible leads. Unused coils are moved out of the way, contributing to the receiver's complete freedom from dead spots.



QUALITY PARTS

Quality parts are used throughout, to insure highest performance and long trouble-free service. Typical is the use of air-dielectric trimming condensers throughout RF, IF and oscillator stages. Everywhere you look in this fine receiver you will find abundant evidence that it is built to the finest communication standards, from parts specially designed for communication work.



NATIONAL COMPANY, INC., MALDEN, MASS.






TYPE XL TRANSOIL

For permanent filters; surge-proofleak-proof; temperature stabilized.



TYPE XA TRANSMICA
Current-carrying; low corona
losses utmost permanency; humless



TYPE XM MOLDED MICA

Write for catalog No. 10 which lists all Solar Capacitors with ratings and sizes, Free.

SOLAR MFG. CORP. Bayonne, New Jersey

College Ham News

Acrive and alumni members of Rho Epsilon are invited to contact other members on Rho Epsilon night, the first day of each month between 7 p.m. and midnight, local standard time. Frequencies to be used are 3500-3700, 7000-7300 and 14,300-14,400 kcs. The general call is "CQ RE." The first fifteen minutes of each hour is the best time for establishing contact.

W9YX, Michigan Tech., and W8PZS, Ohio Univ., have joined the midwest section of the N.I.P.A. Net. W7GWT, W7YH and W7HIX, comprising the Pacific Northwest Section of this net, have been holding daily schedules on 7170 kc. at 3:15 P.M. PST. Hams at other colleges may secure information on joining these nets from the National Secretary of Rho Epsilon. W7EOY, drama instructor at Oregon State College, transmitted basketball game stories to W7GWT for the Univ. of Wash. Daily. Epsilon chapter members at Armour Tech, have a South Pole beam for W9YW. W7EYD, W7GZD, W7FEH, W7AGE, W7HNT and W7FVZ are new members of Beta Chapter at the Univ. of Wash. Winter-term officers for Eta Chapter at Tri-State were W9LEJ, pres.; W9FLL, vice-pres.; W3HZF, secy.; and VE4AEK, treas. Twenty-one members attended an initiation banquet meeting on Jan. 29th. After the dinner each pledge gave a short "history" of his introduction to ham radio and a few choice experiences in the game. The Theta Chapter Radio Room at Newark College of Engineering was open to visitors on the Annual Visitor's Day Celebration, Feb. 10th. Spectators were permitted to talk for a short time to various stations in Newark and suburbs over the mike at W2JPK. An oscilloscope was the source of considerable amusement for many who were able to "see" their voices. W2LGV, W2JBI and W2GFW operated from their own shacks, while W2HIT and W2KBS operated W2JPK. W9FSC and W9AIW are members of Alpha Tau World Ware and Ware and Well's of Kansas. W5DXG, W2IOE, W7EYS, W9HPF and W9HJS attend Parks Air College in East St. Louis, Ill. All ham college students and college radio clubs are invited to send their news notes to Nillo E. Koski, W7LD, National Secretary of Rho Epsilon, 5822 E. Green Lake Way, Seattle, Wash.

- W7LD

Leading O.O.'s in F.M.T.

In recent Frequency Measuring Tests, the following amateurs stood highest among the Class I A.R.R.L. Official Observers. A high degree of accuracy was demonstrated. The next tests will be conducted in May and any operators interested in O.O. appointment are invited to send a card to Headquarters at once for bulletin containing details. In this list of highest Class I Observers, the average error, parts per million, is indicated in each case:

W1EAO 4.785; W3IGK 4.88; W9OUI 5.3; W3EEW 5.72; W9RIL 6.71; W2IXQ 8.3; W3CHE 13.96; W6GM 16; W3EMM 17.14; W9FA 18.15.

BRIEFS

W3QP got a message from a lady in Buffalo to go to Manila, and she included an addressed envelope for delivery of the message at Manila! Boy, are we good!!

W7DPU, Concrete, Wash., is sending code practice on 1958-kc., Monday, Tuesday and Friday at 6:30 p.m.


The world's largest W8JK beam? W6HJT reports that W6YX, in the 1.75-Mc. W.A.S. Party, used a "160-meter 8JK of two sections." The thing was 120 feet high and 500 feet long with 118 foot spacing!

A word of caution is in order for the benefit of hams designing QSL cards. Unless you care to slap a 3¢ stamp on each card, take care to keep the size within the U. S. Postal Regulations. For 1¢ mailing, dimensions must not exceed 3 %6 inches by 5 %6 inches.

One of W5GWL's CQ's was answered simultaneously by W3IJW and W8SYD/3, both in the same city (Harrisburg, Pa.) and on the same 7-Mc. frequency.







YOU'VE solved your problem of getting maximum efficiency from your transmitter when you invest in a Model 1696-A Modulation Monitor.

And . . . better yet . . . it saves you money by increasing your range without the added expense of remodeling your transmitter. (Amateur experience has shown that a properly modulated 10-watt rig can be as efficient as a 50% modulated 40-watt transmitter.) The Model 1696-A is easy to use. Plug it into your A.C. line - make simple coupling to the transmitter output and the monitor shows:

- CARRIER REFERENCE LEVEL
- PER CENT OF MODULATION
- INSTANTANEOUS NEON FLASHER (no inertia) indicates when per cent of modulation has exceeded your predetermined setting. Setting can be from 40 to 120 per cent.

Use of the monitor permits compliance with FCC regulations. Two RED®DOT Lifetime Guaranteed Triplett instruments. . . . Modernistic metal case, 141/2" x 75/8" x 41/2", with black suede electro ename finish. Black and white panel.

Modulation Monitor Booklet — regular purchase price \$1.00 — Furnished FREE with each Model 1696-A. Tells you what you want to know about this monitor, and includes details, including diagrams, for operation of Model 1696-A.

Model 1696-A. Amateur Net Price (U.S.A.) \$34.84

For Rack Panel Mounting

Also available as a rack panel mounting unit. Monitor is mounted in heavy steel panel, 19" x 101/2", with wrinkle finish. Amateur Net Price

For Mere Information-Write Section 255 Harmon Drive

THE TRIPLETT ELECTRICAL INSTRUMENT CO. Bluffton, Ohio

Correspondence From Members

(Continued from page 65)

Q5 - Good quality doesn't necessarily mean "broadcast quality." a term, we think, that is being run to death. Good quality, here, implies good voice fidelity for amateur use. and not the high fidelity associated with broadcast stations. Therefore, a single-button microphone, together with a speech amplifier that doesn't introduce hum or distortion, can warrant a "Q5" report for good voice fidelity as well as the expensive mike and high-fidelity speech amplifier.

Q4 - Good quality but noticeable hum. (The bugaboo of all 'phone - hum!) Slight hum originating in a speech amplifier or being picked up by a sensitive mike from a hum-

ming relay or transformer in the shack, Eliminate the source for a "Q5" report!

Q3 — Fair quality because of distortion. Let us say right now that all distortion is objectionable, and no one can conscientiously pass a "good quality" report to a man whose voice is breaking up on peaks or has slight distortion throughout the entire voice frequency range. Eliminate the distortion and jump from "fair" to "Q5" quality!

Q2 and Q1 — These are to be used where the a.c. hum or

distortion is so objectionable that the voice becomes almost unintelligible. It should never be necessary to give a Q2 or Q1 report, but we still hear, occasionally, a case that warrants passing a Q2 or Q1 on, so we incorporated it here to give that extra degree for critical checking. Also, grouping Q1 and Q2 or Q3 and Q4 also illustrates the system's flexibility.

The "R" and "S" sections remain as they are in the R-S-T system. We had thought of reducing the "R" section to three divisions instead of the present five, and the ' section to five divisions instead of the present nine, but to do this would conflict with the universally accepted and standardized R-S-T system. Therefore, to promote mutual acceptance and sponsorship by c.w. men who do work 'phone occasionally, we decided to leave the "R" and "S" sections in their present set-up, to eliminate possible confusion.

It may serve as a remainder that the "R" simply replaces the old "QSA" and the "S" replaces the old "R" of the antiquated and inadequate "QSA-R" 'phone reporting

system.

As another point of interest, QSL cards can be printed with a QRST space for inserting the other fellow's report. Then, a c.w. man would cross out the Q and fill in "RST 599X" for reporting on c.w. and a 'phone man would cross out the T and fill in "QRS 559" for reporting a 'phone sig-

Less confusing, more flexible, and more readily adaptable. Yours for more "QRS 559" signals on 'phone!

--- Charles J. Uher, W9ONR and Eugene R. Taylor, W9ADF 834 N. Harlem Ave., River Forest, Ill.

QRM-LESS QSO'S

Editor, QST:

I have seen many gentle hints in the correspondence column about the fact that there are c.w. bands on 160, the other side" of 20, and on 10. I don't see what on earth the boys can have against these bands. The 1.75-Mc. band in my opinion is every bit as good, if not better, than 80. There is no QRM there, and from here I hear everything except 6's and 7's. I suppose I could work them, too, if I stayed on


after midnight.

The "other side" of 20 is very good, too, but does not have quite the possibilities of the one-sixty band because a few of the boys seem to have discovered that it is there. During the contest I worked five foreign countries there,

and heard a few more.

The 10-meter c.w. band is one of the best, and the least used. If you don t believe this, just ask anyone who got on 10 c.w. to get extra multipliers for the contest. I heard a lot of the boys working a ZP, which is a nice grab for anybody. For the fellows who don't care for 'phone, the 6's come through during the day, before 20 opens up, so that if you use both 20 and 10, you can have contacts over a reasonable distance during most of the day. During the contest the South Americans were coming through in the middle of the afternoon, when 20 was dead as far as any DX was concerned.

(Continued on next left-hand page)



THE Series 200 "Super-Pro" with its many new features represents the ideal receiver for the high frequency phone bands. Its improved noise limiter and exceptional sensitivity make operating on 10 and 20 meters a real pleasure. If stations are coming through you will hear them on a "Super-Pro," because its weak signal sensitivity extends far below the noise level of even the best locations. In the more crowded phone bands, such as 20 and 75, the crystal filter can be adjusted to weed out practically all hash and heterodynes. Two stages of high gain tuned RF amplification, of course, provide image-free reception. Even on 10 meters, images are rarely found. In addition, the "Super-Pro" has an electrostatically shielded input, three stages of I.F. amplification, an abundance of audio power, variable I.F. selectivity, an "S" meter that really means something — it can be adjusted

to coincide with the operator's custom of reporting signal strength, and an accurately calibrated tuning control. When designing the new "Super-Pro," our engineers set out to produce the best receiver money could buy, and we judge from its overwhelming acceptance by amateurs and engineers who really know that this objective has been reached. If you want to be sure, get a "Super-Pro."

SEND FOR BOOKLET!

HAMMARLUND MFG. CO., INC. 424–438 W. 33rd St., New York City	
Please send "Super-Pro" Booklet	Q-5-O
Name	
Address	
CityState	



HAMMARLUND MFG. CO., INC. 424-438 WEST 33rd ST., NEW YORK

CANADIAN OFFICE: 41 WEST AVE. NO., HAMILTON, ONTARIO

EXPORT DEPT. . . . 100 VARICK ST., NEW YORK CITY



voltage condensers: (1) Lifeguard Terminal Insulation Caps; (2) Terminals perfectly insulated from cans; (3) Automatic grounding of cans through mounting clamps; (4) All condensers oil-impreg

clamps; (4) All condensers oil-impregnated and oil-filled (not oil-impregnated and war-filled) with SPRACOL, the 500° flash protection oil. Ask for them by name! Big catalog free.

Round or Rectangular with Universal Mounting



only SPRAGUE KOOLOHM RESISTORS

Have These Features

New wire coating — every bit of wire insulated before winding — larger wire sizes — layer windings — greater resistance values in smaller size units — fully insulated — new type of pigtail. . . . Such are but a few of the features

that make Sprague Koolohm Wire Wound Resistors tops for any need. They operate cooler—there is no danger of shorted turns—and all resistance values may be used at FULL WATTAGE RATINGS. Truly non-inductive resistors at lowest prices yet. 5% resistance accuracy guaranteed. See Koolohms today at your jobber's or write for catalog.

SPRAGUE
PRODUCTS COMPANY
North Adams, Mass.

I don't see that we have any right to gripe about congestion or want any more frequencies, when we don't use the ones we have now. It is a sort of a "dog-in-the-manger" policy, so why not try one of these less inhabited bands, and for once enjoy a QRM-less QSO?

- John M. Bell, W9EVD

118,000 MILES PER WATT

4358 Franklin Ave., Hollywood, Calif.

Editor, QST:

After reading several reports in QST during the past year concerning field day tests and the fine results the boys were getting with their low-power portables, I was bit by the bug myself. About three weeks ago I built a little portable transmitter. It uses a 6F6 tube in a conventional crystal circuit and normally feeds a 135-foot end-fed antenna. The little gadget is only 6 inches on a side and will almost fit into a coat pocket, but since its inception the big 500-watt rig has hardly been touched. . . .

An input of 5 watts from a bank of "B" batteries brings S9 reports from anywhere in California during the day on 7 Mc. At night, with the same input, contacts have been made with East coast W's, Hawaii, Alaska and Japan. Reports at these distances average S4 to S5. It was a QSO with W6IJB in San Francisco that awakened me to the possibilities of extremely low power. He reported the 5-watt signal RST599 and suggested reducing power. I started down the battery taps and finally wound up on the last tap of the last battery, with W6IJB still reporting RST559. The input at this time was 22 volts at 2.5 ma. — about one-twentieth of a watt. I had no way of further reducing power and decided then to be ready for real QRP in the future. A search in the junk box brought to light a 4.5-volt "C" battery and two 1.5-volt dry cells. The total output of this combination was 7 volts, and the transmitter would still oscillate drawing one milliampere of plate current - an input of 0.007 watt. On March 6th, at about 1:00 A.M. P.S.T., I successfully worked W9VZZ in Denver, Colorado, with this input. Starting with an input of 5 watts and an RST589 report, the power was gradually reduced. At one-twentieth of a watt W9VZZ reported me still easily readable at S3 to S4, so the 7-volt supply was hooked up and a call made. W9VZZ came right back and reported the signal down to S1, but he was still able to identify the test characters sent. Hollywood, California to Denver, Colorado — 830 miles — on seven thousandths of a watt! This works out to better than 118,000 miles per watt, and unless somebody else has hung up a better score we are offering it as a record for QRP over this distance.

Would somebody make me an offer on a nice 500-watt transmitter?

-- Court Matthews, W6EAK

TROUBLE AHEAD

Box 89, Kenvil, N. J.

Editor, QST:

Does anybody know how to eliminate broadcast interference in one of the new super-fangdangled no-aerial receivers?

If there is someone who can tell me, let me know soon, please, before you read about W3CWG in "Silent Keys."


— John F. Lee, W3CWG



In connection with some work on television equipment W2CPE has encountered two different types of 6L6, one of which will withstand much higher voltages than the other without arcing over. The high-voltage type has a glass "header" into which the element leads are sealed, while the leads of the other type have the insulation of only individual glass beads. The types may be identified by an inspection of the base. In the high-voltage type, the lower of the two metal flanges extends down to the bakelite piece, while in the other type, the metal portion between the bakelite piece and the lower flange is a separate piece of metal.

TAKES GUESSWORK OUT OF SELECTING TRANSFORMERS






"How to Determine Correct Driver Transformer Ratio" and "Multi-Match and Universal Modulation Transformers" are two bulletins of great technical value to Amateurs. Both are available from your THORDARSON Distributor or may be obtained gratis by writ-

THORDARSON ELEC. MFG. CO.

ing the factory and asking for

SD-442 and SD-423.

45th Anniversary



THORDARSON MULTI-MATCH and UNIVERSAL TRANSFORMER RATIOS

TRANSFORMER SPECIALISTS

SINCE 1895

WWV Schedules

EXCEPT for the special broadcasts of WWV using 20 kw. as described below, WWV is now running a continuous schedule (day and night) on 5000 kc. with a power output of 1 kw. This continuous transmission is modulated with the standard pitch in music, 440 cycles per second.

Each Tuesday, Wednesday and Friday (except legal holidays), the National Bureau of Standards station, WWV, transmits with a power of 20 kw. on three carrier frequencies as follows: 10:00 to 11:30 A.M., E.S.T., on 5000 kc.; noon to 1:30 P.M., E.S.T., on 10,000 ke.; 2:00 to 3:30 P.M., E.S.T., on 20,000 kc. The Tuesday and Friday transmissions are unmodulated c.w. except for 1-second standard-time intervals consisting of short pulses with 1000-cycle modulation. On the Wednesday transmissions, the carrier is modulated 30% with a standard audio frequency of 1000 c.p.s. The accuracy of the frequencies of the WWV transmissions is better than 1 part in 5,000,000.

Sweepstakes Contest Results

(Continued from page 49)

Says W4AAQ, "It sounded like moving day when W6QQL in Nevada came on and everybody moved to his frequency."
... WSBEA, operating WSEK, reports, "With only one crystal on hand, all I could do was work my section of the band until it was dry, then shut down until some new stations moved in. One QSO, on 7 Mc. in QRM, was the result of my 10-second CQ, followed by W7CMB's 5-second call

(W8EK twice, sign once). There were dozens of calls nearly as short, and the effectiveness of short, snappy calling with frequent signing was never more forcibly shown.

So ten Sweepstakes have passed into history. It's going to take some operating to better the all-time high records established in 1939, but you'll have a chance to try in November of this year. Think you can do it? See you in the Eleventh SS — November 9-10 and 16-17, 1940.

Scores

Tenth All-Section Sweepstakes Contest, 1939

(Scores are grouped by Divisions and Sections. . . . The operator of the station first-listed in each Section is winner for that Section. . . . Asterisks denote stations not entered in contest, reporting to assure that stations they worked get credit. . . . The number of sections and number of stations worked by each participant are given following the score. . . Likewise the "power factor" used in computing points in each score is indicated by the letter A or B. . A indicates power up to and including 100 watts (multiplier of 1.25), B indicates over 100 watts (multiplier of 1), AB indicates operation in both power groups. . . . The total operating time to the nearest hour is given for each station and is the last figure following the score. . . . ample of listings: W3BES 96798-62-626-A-40, or, Final Score 96798, number of sections 62, number of stations 626, power factor of 1.25, total operating time 40 hours. . . .) W3GJY 53500-50-428- A-40 MOIRIVICE DIVISION

ATHANTIC	DIAIDION		11 OCIO T	00000 00 120	11 10
E. Pennsyl	ไพทาใส		W3GHD	50780-56-362-	A-37
W3BES	96798-62-626- /	A-40	W3FQG	49815-52-383-	A-39
W3DGM		Ä-40	WSEML	49706-55-363-	A-38
WSOKC		Ã-40	W3DMQ	46295-47-394-	A-40
WSATR		A-40	W3GDI	45820-58-317-	A-37
W3GHM		A-39	W3CHH	42012-51-330-	A-25
W3FRY		A-39	W3KT	41250-55-300-	A-31
W3GRF	58800-56-420- A	A-36	W3GET	41000-50-328-	A-37
W3AGV	56164-63-359- 1		W3HLZ	40530-42-387-	A-40
W3CPV			W8FDA	39275-60-259-	A-40
W3FLH	54540-54-404- A	<u> </u>	W3BXE	3628559246	A-37

(Continued on next left-hand page)

FOR THOSE WHO WANT THE BEST

MORE POWER ON 11/4 AND 21/2 METERS AT LOW COST! BY USING THE NEW HY75, THE ONLY MEDIUM-POWER, LOW-COST TUBE EXCLUSIVELY DESIGNED FOR ULTRA-HIGH-FREQUENCY OPERATION.

The HY75 is two to five times MORE EFFICIENT at 11/4 meters, which means that it provides the same output as larger tubes requiring two to five times as many watts plate input. Naturally with lower plate voltages and current, the power supply, modulator, and associated parts cost much less when the HY75 is employed. Further advantage of the HY75 is that for batteryoperated transmitters, the battery drain is only one-fifth to one-half that of other tubes providing the same power output. Use the HY75's singly or in push pull for all U-H-F applications including frequency modulation. No special or trick circuits required. Of course the HY75 is even more efficient at 21/2 meters and longer wavelengths than at 11/4 meters.

● The HY75 employs a pure tantalum vertical-bar grid, cylindrically-coiled thoriated-tungsten filament, and a SPEER cylindrical GRAPHITE anode. Short leads to twin top caps, small and 100% cylindrical elements provide highest efficiency. Relatively close spacing of electrodes reduces transittime losses to a minimum. High mutual conductance makes the HY75 very easy to drive, thus increasing output when used as an oscillator. Full power output obtainable at plate potentials from only 350 to 450 volts.

Characteristics of HY75

Oscillator — Class C amplifier

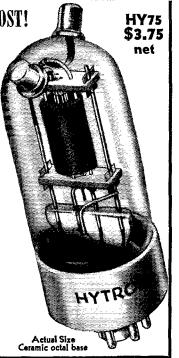
*Approximate output. Actual values con-trolled by associated circuit constants.


†DC plate input reduced 20% when modulated to allow for audio power input from modulator.

HYTRONIC LABORATORIES

A DIVISION OF THE HYTRON CORP.

23 Derby Street, Salem, Mass.





Vioneers Again! BY PRODUCING THE WORLD'S

FIRST TRANSFORMER

WITH TUBE BASE, PLUG-IN FEATURE

Again Kenyon sets the pace. Here truly is an amazing new idea in transformer design . . . a unit with an octal base that may be plugged in just like a radio tube. Where space is at a premium and where efficiency must be maintained at a high standard—these new Kenyon "A" Line transformers fill the bill.

We urge you to investigate the possibilities involved for their use particularly in aviation, submarine, mobile or portable equipment—in short any equipment where maximum quality and limited space are the specifications. "A" Line transformers save time in assembly and design. Each unit comes complete with special Kenyon Octal Socket.

PATENTS APPLIED FOR

Illustration Actual Size

Size 2" high x 11/6" diameter. Available in both standard and submersion-proof types to meet all Army and Navy and C.A.A. specifications: line to line, line to grid, interstage, output, high inductance chokes, crystal mike to line, low impedance to grid. (Frequency response with no D.C. in windings plus or minus 2 DB, 30-20,000 cycles.)

CATALOG READY



The finest ever produced by us. Especially valuable to engineers, designers, etc. FREE to those requesting it on their business letterhead.

Kansas City, Mo. , .

AGAIN WE SCOOP!

A brand new filament transformer featuring the now famous voltage dropping compensator which insures longer tube life. Designed especially for the high performing

TAYLOR T-40, TZ40 TUBES Primary tapped to give the following secondary voltages: 7.5, 7.7, 7.9 at 6 amp. Be sure you have a Taylor Manual giving complete dope on these tubes and Kenyon Transformers. T-392 Amateur Net Price \$2.55

KENYON LEADERSHIP RESTS ON VALUE

Compare Kenyon Quality and Kenyon Prices CATHODE MODULATION TRANSFORMERS

Туре	D.C.		Audio Tubes	Size	Price
T-471	200 M	.A.	SINGLE 6F6	2 A	\$2.40
T-472	300 W		9 6V6's or 2A3's	3 A	3,00
T-473	450 M		L6's — AB1 or AB2	4 A	3.60
T-474	500 M	.A. Universal	(120 Watts of AUDIO)	6 A	7.20
KEN-O-	TAP U	INIVERSAL	MODULATION	TRANSFOR	MERS
T-489		15 watts	audio	3 A	\$ 2.40
T-493		40 watts	audio	4 A	3.60
T-494		75 watts	audio	5 A	5.40

	SPECIAL AMAIEUR	PLAIE IKANSI	-OKWEK2	
	D.C. Volts	D.C. MA.		
T-668	500/750	300	51⁄2 A	\$ 5.85
T-669	1000/1250	300	7 A	9.60
T-670	1500/1750/2000	300	8 A	12.90
T-671	1000/1250	300	8 A	12.90
T-672	1000/1250/1500	300	8 A	11.85

FREE Amplifier Bulletin including impedance chart for Cathode Modulation. Send for latest dope on Kenyon Amplifier Kits.



co., Inc. NEW YORK, N. Y.

840 BARRY STREET


2004 Grand Ave.

CITIES

PRINCIPAL OFFICE'S IN 3292 Cedarbrook Rd. Seattle . . .

2605 Second Ave. New Orleans 618 Girod St. Richmond, Va. . . 1106 Edgewood Ave. Dallas P. O. Box 4116, Sta. A

JOHNSON Tube Sockets Are Recognized Everywhere For Their Superiority



WANT TO KNOW WHY?

Notice the exacting care with which each detail of this No. 225 Socket has been designed to give you better service — and better performance:

ULTRA STEATITE REINFORCED TO PREVENT GROOVE TO MAKE **BREAKAGE** INSTALLATION O TUBE EASY RECESSED ON UNDER SIDE TO SLOTTED HOLE STANDARD PREVENT MOVE-CENTERS FOR MENT OF CONTACT MOUNTING 400

RECESSED TO ELIMINATE SHORTING WHEN MOUNTED UNDER METAL CHASSIS

You hear only that thousands upon thousands of JOHNSON Sockets have been used by the U. S. Government, large manufacturers and discriminating amateurs. But back of that (and the reason for it) is the meticulous care with which JOHNSON constantly tests, experiments and improves upon each little detail to give you a better product.

In addition to the sockets above shown and so well known, watch for the new No. 213 Socket to fit the new EIMAC tubes and the new No. 214 Socket with air jet (also for EIMAC tubes).



W3FJU	33276-59-282- B-26	W3BIL	42- 3- 7- B- 1
	00210-09-202- 10-20		42- 3- 7- B- 1 15- 3- 3- A
W3DPU	32340-44-296- A-30	W3EBP1	15- 3- 3- A
W3CRW	31875-51-250- A-39		
MOCEM	31875-51-250- A-39	MJ DJ :	n 11
I W3BXD	30964-61-262- B-32	MdDelI	D. U.
	20100 00 0E1 D 20	W3DUK	95445-63-609- A-40
W3ADE	30120-60-251- B-36		FORTO OF 00 TI 10
W3HXA	30015-46-261- A-40	W3GZH	58789-61-387- A-40 55860-51-395- A-40
	00010 10 011 11 10	W3FQZ	55860-51-395- A-40
W3ENH	28560-48-241- A-38	1101.00	00000-01-090- V-10
W3GYX	27560-52-276- B-40	W3BKZ	4436X-59-37X- B-36
		W3CIQ	
W3EFH	27370-46-240- A	MOOTE	43820-56-314- A-34
W3RR	26950-44-245- A-35	W3F8P	42798~53-323- A-39
		W3FSP W3DPA	1000E 11 970 1 9E
W3GYV	26606-45-237- A-29	Wandy	40095-44-378- A-35
		M3HOII	36400-52-280- A-40
W3HLM	26400-40-265- A-35	W3HQU W3GYQ	OF 100 04 200 11 10
W3ARK	26016-48-275- B-38	W3GYQ	2777-741-271- A-35
TTTOTTOTT	20010-20-210- 15-00	W3BTQ	26831-53-203- A-21
W3HRD	25520-44-233- A-40		20001-00-200- U-VI
W3HHK	25478-43-238- A-32	W3DRD	26765-53-202- A-21
	20410-40-200- 11-04	W3HC	20875-50-169- A-32
W3BIP	22932-49-234- B-34 20138-45-180- A-29		
W3FHD	90120 AF 100 A 30	W3HEC	20641-49-169- A
	20138-45-180- A-29	W3HUM	
W3BHP	18460-52-175- B-21		15892-39-163- A-13
	10000 to 100 D of	W3HCO	14014-49-143- B-25
W3NF	18096-48-189- B-21		
W3HCH	17850-34-210- A-25	W3EUJ	11054-37-120- A-11
	11000-02-210- 12-20	W3GBB	11050-40-113- A-19
W3HZK	17779-33-216- A-39	HOUDD	
W3HAC	17470-37-195- A-37	W3CDG	11000-40-110- A-22
		WaHQX	
W3EUC	15800-40-200- B-36	топыл.	10585-29-148- A-30
		W3HTK	8973-37- 97- A-27
W8GSS	15470-41-152- A-24		
W3HTF	14535-36-170- A-27	W3FNI	8710-26-134- A-18
MOTOTO	11000 00 110 11 21	W3FDJ	5887-29-100- B-21
W3ICK	14250-40-145- A-29		0001-25-100- 0-21
W3CHU	13770-36-153- A-19	W3HMH	3478-33- 74-AB-23
WOOTING	14250-40-145- A-29 13770-36-153- A-19	W3HTW	2403-27- 45- B- 8
W3FXZ W3FTQ	13170-47-194-AB		
1372 EVEC	12600-42-120- A-26	W3HUP	1903-15- 51- A-11
Morre	12600-42-120- A-26		1107 10 00 7 10
W3DDX	11357-41-140- B-28	W3ER	1197-19- 32- B-12
Walled	10005 04 107 4 10	W3GKP	880-11- 32- A- 5
W3HFO	10935-36-127- A-18	TOULLE	000 11 02 11 0
W3HNQ	10498-34-127- A-19	W3FE	880-11- 32- A- 5 675-15- 19- A-11
TTOTTTOE		W3EYX	480-12- 22- B- 6
W3HTM	10238-30-138- A-37	MOTITY	
W3GXQ	9620-37-105- A-23	W3HEQ	160- 8- 10
		W3HBE	
W3C8N	8938-30-114- A	Marring	34-3- 5- A-1
W80ML	8640-27-128- A-19	W3AQV	23 3 3 A 4
AL OCTATYS		TTOTTT	
W3FQA	8603-31-111- A-21	W3HLQ	3- 1- 1- A- 1
INTOT A YT	0101 07 100 107	wxwii	
W3IAY	8404-27-126- A-27	W3WU	38
W3IAY	8404-27-126- A-27		38
W3IAY W3JN	8404-27-126- A-27 8151-39-107- B-13	Phone	
W3IAY W3JN W3GIX	8404-27-126- A-27 8151-39-107- B-13 7285-31-118	Phone W3DQ	
W3IAY W3JN W3GIX	8404-27-126- A-27 8151-39-107- B-13 7285-31-118	Phone W3DQ	31124-62-252- B-38
W3IAY W3JN W3GIX W3CWQ	8404-27-126- A-27 8151-39-107- B-13 7285-31-118 6840-24-115- A-26	Phone W3DQ W3HEC	31124-62-252- B-38 543-14- 16- A
W3IAY W3JN W3GIX W3CWQ W3AKB	8404-27-126- A-27 8151-39-107- B-13 7285-31-118 6840-24-115- A-26	Phone W3DQ	31124-62-252- B-38
W3IAY W3JN W3GIX W3CWQ W3AKB	8404-27-126- A-27 8151-39-107- B-13 7285-31-118 6840-24-115- A-26 6588-31- 85- A-10	Phone W3DQ W3HEC	31124-62-252- B-38 543-14- 16- A
W3IAY W3JN W3GIX W3CWQ W3AKB W3HHS	8404-27-126- A-27 8151-39-107- B-13 7285-31-118 6840-24-115- A-26 6588-31- 85- A-10 5500-22-100- A-23	Phone W3DQ W3HEC W3HBE	31124-62-252- B-38 543-14- 16- A 324- 6- 28- B- 6
W3IAY W3JN W3GIX W3CWQ W3AKB W3HHS W3EEW	8404-27-126- A-27 8151-39-107- B-13 7285-31-118 6840-24-115- A-26 6588-31- 85- A-10 5500-22-100- A-23	Phone W3DQ W3HEC W3HBE So. New J	31124-62-252- B-38 543-14- 16- A 324- 6- 28- B- 6 ersey
W3IAY W3JN W3GIX W3CWQ W3AKB W3HHS W3EEW	8404-27-126- A-27 8151-39-107- B-13 7285-31-118 6840-24-115- A-26 6588-31- 85- A-10 5500-22-100- A-23 5425-28- 79- A-7	Phone W3DQ W3HEC W3HBE So. New J	31124-62-252- B-38 543-14- 16- A 324- 6- 28- B- 6 ersey
W3IAY W3JN W3GIX W3CWQ W3AKB W3HHS W3EEW W3ALB	8404-27-126- A-27 8151-39-107- B-13 7285-31-118 6840-24-115- A-26 6588-31- 85- A-10 5500-22-100- A-23 5425-28- 70- A- 7 5220-29- 72- A- 5	Phone W3DQ W3HEC W3HBE So. New J W3EDP	31124-62-252- B-38 543-14- 16- A 324- 6- 28- B- 6 ersey 31375-62-525- A-39
W3IAY W3JN W3GIX W3CWQ W3AKB W3HHS W3EEW W3ALB W3DRJ	8404-27-126- A-27 8151-39-107- B-13 7285-31-118 6840-24-115- A-26 6588-31- 85- A-10 5500-22-100- A-23 5425-28- 70- A- 7 5220-29- 72- A- 5 4859-23- 85- A- 8	Phone W3DQ W3HEC W3HBE So. New J. W3EDP W3HEH	31124-62-252- B-38 543-14-16- A 324- 6- 28- B- 6 ersey 81375-62-525- A-39 52987-54-401- A-40
W3IAY W3JN W3GIX W3CWQ W3AKB W3HHS W3EEW W3ALB W3DRJ	8404-27-126- A-27 8151-39-107- B-13 7285-31-118 6840-24-115- A-26 6588-31- 85- A-10 5500-22-100- A-23 5425-28- 70- A- 7 5220-29- 72- A- 5 4859-23- 85- A- 8	Phone W3DQ W3HEC W3HBE So. New J. W3EDP W3HEH	31124-62-252- B-38 543-14- 16- A 324- 6- 28- B- 6 ersey 31375-62-525- A-39
W3IAY W3JN W3GIX W3CWQ W3AKB W3HHS W3EEW W3ALB W3DRJ W3CDY	8404-27-126- A-27 8151-39-107- B-13 7285-31-118 6840-24-115- A-26 6588-31- 85- A-10 5500-22-100- A-23 5425-28- 70- A-7 5220-29- 72- A-5 4859-23- 85- A-8 4169-23- 74- A-34	Phone W3DQ W3HEC W3HBE So. New J W3EDP W3HEH W3CBR	31124-62-252- B-38 543-14- 16- A 324- 6- 28- B- 6 ersey 81375-62-525- A-39 52987-54-401- A-40 42903-51-332- A-38
W3IAY W3JN W3GIX W3GWQ W3AKB W3HHS W3EEW W3ALB W3DRJ W3CDY W8LAP	8404-27-126- A-27 8151-39-107- B-13 7285-31-118 6840-24-115- A-26 6588-31- 85- A-10 6500-22-100- A-23 5425-28- 79- A- 7 5220-29- 72- A- 5 4859-23- 85- A- 8 4169-23- 74- A-34 8978-26- 77- B-25	Phone W3DQ W3HEC W3HBE So. New J W3EDP W3HEH W3CBR W3HGS	31124-62-252- B-38 543-14- 16- A 324- 6- 28- B- 6 ersey 51375-62-525- A-39 52987-54-401- A-40 42903-51-332- A-38 55338-47-305- A-38
W3IAY W3JN W3GIX W3GWQ W3AKB W3HHS W3EEW W3ALB W3DRJ W3CDY W8LAP	8404-27-126- A-27 8151-39-107- B-13 7285-31-118 6840-24-115- A-26 6588-31- 85- A-10 6500-22-100- A-23 5425-28- 79- A- 7 5220-29- 72- A- 5 4859-23- 85- A- 8 4169-23- 74- A-34 8978-26- 77- B-25	Phone W3DQ W3HEC W3HBE So. New J W3EDP W3HEH W3CBR W3HGS	31124-62-252- B-38 543-14- 16- A 324- 6- 28- B- 6 ersey 51375-62-525- A-39 52987-54-401- A-40 42903-51-332- A-38 55338-47-305- A-38
W3IAY W3JN W3GLX W3CWQ W3AKB W3HHS W3EEW W3ALB W3CDY W3CDY W8LAP W3GEW	8404-27-126- A-27 8151-39-107- B-13 7285-31-118 6840-24-115- A-26 6588-31- 85- A-10 5500-22-100- A-23 5425-28- 79- A- 7 5220-29- 72- A- 5 4859-23- 85- A- 8 4169-23- 74- A-34 3978-26- 77- B-25 3930-24- 68- A-12	Phone W3DQ W3HEC W3HBE So. New J. W3EDP W3HEH W3CBR W3HGS W3HPE	31124-62-252- B-38 543-14-16- A 324-6-28- B- 6 ersey 81375-62-525- A-39 52987-54-401- A-40 42903-51-332- A-38 35338-47-305- A-38 32130-51-252- A-39
W3IAY W3IN W3GIX W3CWQ W3AKB W3HHS W3EEW W3ALB W3DRJ W3CDY W8LAP W3GEW W3BIL	8404-27-126- A-27 \$151-39-107- B-13 7285-31-118 6840-24-115- A-26 6588-31- 85- A-10 5500-22-100- A-23 5425-28- 79- A- 7 520-29- 72- A- 5 4859-23- 85- A- 8 4169-23- 74- A-34 3978-26- 77- B-25 3930-24- 68- A-12 546-19- 68- B-12	Phone W3DQ W3HEC W3HBE So. New J. W3EDH W3EBR W3HEH W3CBR W3HGS W3HHG	31124-62-252- B-38 543-14- 16- A- 324- 6- 28- B- 6 ersey 52987-54-401- A-40 42903-51-332- A-38 32130-51-252- A-39 12357-42-119- A-16
W3IAY W3IN W3GIX W3CWQ W3AKB W3HHS W3EEW W3ALB W3DRJ W3CDY W8LAP W3GEW W3BIL	8404-27-126- A-27 \$151-39-107- B-13 7285-31-118 6840-24-115- A-26 6588-31- 85- A-10 5500-22-100- A-23 5425-28- 79- A- 7 520-29- 72- A- 5 4859-23- 85- A- 8 4169-23- 74- A-34 3978-26- 77- B-25 3930-24- 68- A-12 546-19- 68- B-12	Phone W3DQ W3HEC W3HBE So. New J. W3EDP W3HEH W3CBR W3HGS W3HPE	31124-62-252- B-38 543-14- 16- A- 324- 6- 28- B- 6 ersey 52987-54-401- A-40 42903-51-332- A-38 32130-51-252- A-39 12357-42-119- A-16
W31AY W31N W3GIX W3CWQ W3AKB W3HBS W3EEW W3ALB W3DRJ W3CDY W3CBY W3GEW W3BIL W3HRS	8404-27-126- A-27 8151-39-107- B-13 7285-31-118	Phone W3DQ W3HEC W3HBE So. New J. W3EDH W3EDH W3CBR W3HGS W3HPE W3HHG	31124-62-252- B-38 543-14-16- A 324-6-28- B- 6 ersey 81375-62-525- A-39 52987-54-401- A-40 42903-51-332- A-38 32130-51-252- A-39 12357-42-119- A-16 12250-22-179- A-34
W3IAY W3JN W3GIX W3GWQ W3AKB W3HHS W3EEW W3ALB W3CDY W3CDY W8LAP W3GEW W3BIL W3HRS	8404-27-126- A-27 8151-39-107- B-13 7285-31-118 6840-24-115- A-26 6588-31- 85- A-10 5500-22-100- A-23 5425-28- 70- A- 7 5200-29- 72- A- 5 4859-23- 85- A- 8 4169-23- 74- A-34 3978-26- 77- B-25 3930-24- 68- A-12 2546-19- 68- B- 2448-24- 51- B- 8 2000-20- 50- B-12	Phone W3DQ W3HEC W3HBE So. New J W3EDP W3HEH W3CBR W3HGS W3HPE W3HHG W3HTP W3FBT	31124-62-252- B-38 543-14- 16- A- 324- 6- 28- B- 6 ersey 81375-62-525- A-39 52987-54-401- A-40 42903-51-322- A-38 32130-51-252- A-39 12357-42-119- A-16 12250-22-170- A-34 11385-33-138- A-32
W3IAY W3JN W3GIX W3GWQ W3AKB W3HHS W3EEW W3ALB W3CDY W3CDY W8LAP W3GEW W3BIL W3HRS	8404-27-126- A-27 8151-39-107- B-13 7285-31-118 6840-24-115- A-26 6588-31- 85- A-10 5500-22-100- A-23 5425-28- 70- A- 7 5200-29- 72- A- 5 4859-23- 85- A- 8 4169-23- 74- A-34 3978-26- 77- B-25 3930-24- 68- A-12 2546-19- 68- B- 2448-24- 51- B- 8 2000-20- 50- B-12	Phone W3DQ W3HEC W3HBE So. New J. W3EDH W3EDH W3CBR W3HGS W3HPE W3HHG	31124-62-252- B-38 543-14- 16- A 324- 6- 28- B- 6 ersey 81375-62-525- A-39 52987-54-401- A-40 42903-51-332- A-38 32130-51-252- A-39 12357-42-119- A-16 12250-22-179- A-13 11385-33-138- A-32 10880-32-136- A-28
W3IAY W3JIX W3GIX W3GIX W3GIX W3GIX W3GIX W3GIX W3EEW W3ALB W3CDY W3CDY W3CDY W3GEW W3BIL W3HRS W8GV W3COWU	8404-27-126- A-27 3151-39-107- B-13 7285-31-118 6840-24-115- A-26 6588-31- 85- A-10 5500-22-100- A-23 5425-28- 70- A-7 5200-29- 72- A-5 4859-23- 85- A-8 4169-23- 74- A-34 3978-26- 77- B-25 3930-24- 68- A-12 2448-24- 51- B-8 2000-20- 50- B-12 1870-17- 44- A-5	Phone W3DQ W3HEC W3HBE So. New J. W3EDP W3HEH W3CBR W3HGS W3HPE W3HPE W3HPF W3HPF W3HTP	31124-62-252- B-38 543-14- 16- A 324- 6- 28- B- 6 ersey 81375-62-525- A-39 52987-54-401- A-40 42903-51-332- A-38 32130-51-252- A-39 12357-42-119- A-16 12250-22-179- A-13 11385-33-138- A-32 10880-32-136- A-28
W3IAY W3JN W3GIX W3GWQ W3AKB W3HHS W3EEW W3ALB W3CDY W3CDY W8LAP W3GEW W3BIL W3HRS	8404-27-126- A-27 8151-39-107- B-13 7285-31-118 6840-24-115- A-26 6588-31- 85- A-10 5500-22-100- A-23 5425-28- 79- A- 7 5220-29- 72- A- 5 4859-23- 85- A- 8 4169-23- 74- A-34 3978-26- 77- B-25 3930-24- 68- A-12 2546-19- 68- B- 2448-24- 51- B- 8 2000-20- 50- B-12 1870-17- 44- A- 5 938-15- 25- A- 12	Phone W3DQ W3HEC W3HBE So. New J W3EDP W3HEH W3CBR W3HGS W3HPE W3HPE W3HFBT W3FBT W3EGG W3DEA	31124-62-252- B-38 543-14-16- A 324-6-28- B- 6 ersey 81375-62-525- A-39 52987-54-401- A-40 42903-51-332- A-38 32130-51-252- A-38 12357-42-119- A-16 12250-22-179- A-34 11385-33-138- A-32 10878-37-147- B-32
W31AY W3JN W3GIX W3CWQ W3AKB W3HHS W3EEW W3ALB W3DRJ W3CDY W3CDY W3GEW W3BIL W3HRS W8GV W3CWU W3GYL	8404-27-126- A-27 8151-39-107- B-13 7285-31-118 6840-24-115- A-26 6588-31- 85- A-10 5500-22-100- A-23 5425-28- 79- A- 7 5220-29- 72- A- 5 4859-23- 85- A- 8 4169-23- 74- A-34 3978-26- 77- B-25 3930-24- 68- A-12 2546-19- 68- B- 2448-24- 51- B- 8 2000-20- 50- B-12 1870-17- 44- A- 5 938-15- 25- A- 12	Phone W3DQ W3HEC W3HBE So. New J W3EDP W3HEH W3CBR W3HGS W3HPE W3HPE W3HFBT W3FBT W3EGG W3DEA	31124-62-252- B-38 543-14- 16- A 324- 6- 28- B- 6 ersey 81375-62-525- A-39 52987-54-401- A-40 42903-51-332- A-38 32130-51-252- A-39 12357-42-119- A-16 12250-22-179- A-13 11385-33-138- A-32 10880-32-136- A-28
W31AY W3CWQ W3AKB W3HHS W3EEW W3ALB W3CDY W3CDY W3LAP W3GEW W3BIL W3HRS W3EW W3BIL W3HRS W3GYL W3GYL W3GKR	8404-27-126- A-27 8151-39-107- B-13 7285-31-118 6840-24-115- A-26 6588-31- 85- A-10 5500-22-100- A-23 5425-28- 79- A- 7 5200-29- 72- A- 5 4859-23- 85- A- 8 4169-23- 74- A-34 3978-26- 77- B-25 3930-24- 68- B-12 2546-19- 68- B-12 2448-24- 51- B- 8 2000-20- 50- B-12 1870-17- 44- A- 5 938-15- 25- A-12 875-25- 14- A- 3	Phone W3DQ W3HEC W3HBE So. New J. W3EDP W3HEH W3CBR W3HGS W3HPE W3HHG W3HTP W3FBT W3FCG W3DEA	31124-62-252- B-38 543-14- 16- A 324- 6- 28- B- 6 ersey 52987-54-401- A-40 42903-51-332- A-38 32130-51-252- A-39 12357-42-119- A-16 12250-28-179- A-34 11385-33-138- A-32 1080-32-136- A-28 10878-37-147- B-32 10783-41-132- B-29
W31AY W31N W3GIX W3GWQ W3AKB W3HHS W3HHS W3ALB W3ORJ W3CDY W8LAP W3GEW W3BIL W3HRS W8GV W3GYL W3GYL W3GKR W3EBP	8404-27-126- A-27 8151-39-107- B-13 7285-31-118 6840-24-115- A-26 6588-31- 85- A-10 5500-22-100- A-23 5425-28- 79- A- 7 5200-29- 72- A- 5 4859-23- 85- A- 8 4169-23- 74- A-34 3978-26- 77- B-25 3930-24- 68- B-12 2546-19- 68- B-12 2448-24- 51- B- 8 2000-20- 50- B-12 1870-17- 44- A- 5 938-15- 25- A-12 875-25- 14- A- 3	Phone W3DQ W3HEC W3HBE So. New J. W3EDP W3HEH W3CBR W3HPB W3HPB W3HPB W3HFB W3HFB W3FBT W3ECG W3DEA W3AKT	31124-62-252- B-38 543-14- 16- A 324- 6- 28- B- 6 ersey 81375-62-525- A-39 52987-54-401- A-40 42903-51-332- A-38 32130-51-252- A-39 12357-42-119- A-16 12250-22-179- A-34 11385-33-136- A-28 10880-32-136- A-28 10878-37-147- B-32 10783-41-132- B-29 9050-40- 81- A-13
W31AY W31N W3GIX W3GWQ W3AKB W3HHS W3HHS W3ALB W3ORJ W3CDY W8LAP W3GEW W3BIL W3HRS W8GV W3GYL W3GYL W3GKR W3EBP	8404-27-126- A-27 8151-39-107- B-13 7285-31-118	Phone W3DQ W3HEC W3HBE So. New J. W3EDP W3HEH W3CBR W3HPB W3HPB W3HPB W3HFB W3HFB W3FBT W3ECG W3DEA W3AKT	31124-62-252- B-38 543-14- 16- A 324- 6- 28- B- 6 ersey 81375-62-525- A-39 52987-54-401- A-40 42903-51-332- A-38 32130-51-252- A-39 12357-42-119- A-16 12250-22-179- A-34 11385-33-136- A-28 10880-32-136- A-28 10878-37-147- B-32 10783-41-132- B-29 9050-40- 81- A-13
W31AY W3GLX W3CWQ W3AKB W3HHS W3HHS W3DRJ W3CDY W8LAP W3GEW W3BIL W3HRS W8GV W3CWU W3GYL W3GKR W3EBP W3TEG	8404-27-126- A-27 8151-39-107- B-13 7285-31-118 6840-24-115- A-26 6588-31- 85- A-10 5500-22-100- A-23 5425-28- 70- A- 7 859-23- 85- A- 8 4169-23- 74- A-34 3978-26- 77- B-25 3930-24- 68- A-12 2546-19- 68- B 2448-24- 51- B- 8 2000-20- 50- B-12 1870-17- 44- A- 5 938-15- 25- A-12 875-25- 14- A- 3 689-13- 27- B- 6 688-11- 29- A- 8	Phone W3DQ W3HEC W3HBE So. New J. W3EDP W3HEH W3CBR. W3HGS W3HHGS W3HHFP W3FHTP W3FET W3FET W3FET W3FET W3AWH W3AWH W3EYH	31124-62-252- B-38 543-14-16- A- 324-6-28- B-6 ersey 81375-62-525- A-39 52987-54-401- A-40 42903-51-332- A-38 32130-51-252- A-39 12357-42-119- A-16 12250-22-179- A-34 11385-33-138- A-32 10880-32-136- A-28 10878-37-147- B-32 10783-41-132- B-29 8050-40- 81- A-13 6580-28- 94- A-19
W3IAY W3GIX W3GUX W3GWQ W3AKB W3HHS W3HHS W3CDY W3ALB W3CDY W3CBY W3GW W3BIL W3GW W3BIL W3GYL W3GYL W3GKR W3EBP W3IEG W3SEN W3ESP	8404-27-126- A-27 8151-39-107- B-13 7285-31-118 6840-24-115- A-26 6588-31- 85- A-10 5500-22-100- A-23 5425-28- 70- A-7 5220-29- 72- A-5 4859-23- 85- A-8 4169-23- 74- A-34 3978-26- 77- B-25 3930-24- 68- A-12 2546-19- 68- B 2448-24- 51- B-8 2000-20- 50- B-12 1870-17- 44- A-5 938-15- 25- A-12 875-25- 14- A-3 688-13- 27- B-6 688-11- 29- A-8 162- 9- B-3	Phone W3DQ W3HEC W3HBE So. New J. W3EDE W3HEH W3CBR W3HEH W3CBR W3HPE W3HFBT W3FBT W3FFT W3ECG W3DEA W3AWH W3EYH W3EYH W3DNDU	31124-62-252- B-38 543-14- 16- A 324- 6- 28- B- 6 ersey 81875-62-525- A-39 52987-54-401- A-40 42903-51-332- A-38 32130-51-252- A-39 12357-42-110- A-16 12250-28-179- A-34 11385-33-136- A-28 10878-37-147- B-32 10783-41-132- B-29 8050-40- 81- A-13 6580-28- 94- A-19 3550-20- 71- A-12
W3IAY W3GIX W3GUX W3GWQ W3AKB W3HHS W3HHS W3CDY W3ALB W3CDY W3CBY W3GW W3BIL W3GW W3BIL W3GYL W3GYL W3GKR W3EBP W3IEG W3SEN W3ESP	8404-27-126- A-27 8151-39-107- B-13 7285-31-118 6840-24-115- A-26 6588-31- 85- A-10 5500-22-100- A-23 5425-28- 70- A-7 5220-29- 72- A-5 4859-23- 85- A-8 4169-23- 74- A-34 3978-26- 77- B-25 3930-24- 68- A-12 2546-19- 68- B 2448-24- 51- B-8 2000-20- 50- B-12 1870-17- 44- A-5 938-15- 25- A-12 875-25- 14- A-3 688-13- 27- B-6 688-11- 29- A-8 162- 9- B-3	Phone W3DQ W3HEC W3HBE So. New J. W3EDE W3HEH W3CBR W3HEH W3CBR W3HPE W3HFBT W3FBT W3FFT W3ECG W3DEA W3AWH W3EYH W3EYH W3DNDU	31124-62-252- B-38 543-14- 16- A 324- 6- 28- B- 6 ersey 81875-62-525- A-39 52987-54-401- A-40 42903-51-332- A-38 32130-51-252- A-39 12357-42-110- A-16 12250-28-179- A-34 11385-33-136- A-28 10878-37-147- B-32 10783-41-132- B-29 8050-40- 81- A-13 6580-28- 94- A-19 3550-20- 71- A-12
W31AY W3GLX W3GLX W3GLX W3GLX W3ALB W3HHS W3EEW W3ALB W3CDY W3CDY W3GEW W3BIL W3HRS W8GV W3GKR W3GKR W3EBP W3EBP W3IEG W8HNZ W3HFE*	8404-27-126- A-27 8151-39-107- B-13 7285-31-118 6840-24-115- A-26 6588-31- 85- A-10 5500-22-100- A-23 5425-28- 79- A-5 4859-23- 85- A-8 4169-23- 74- A-34 3978-26- 77- B-25 3930-24- 68- A-12 2546-19- 68- B 2448-24- 51- B-8 2000-20- 50- B-12 1870-17- 44- A-5 938-15- 25- A-12 875-25- 14- A-3 689-13- 27- B-6 683-11- 29- A-8 162- 9- B-3 130- 6- 8- A-	Phone W3DQ W3HEC W3HBE So. New J W3EDP W3HEH W3CBR W3HGS W3HFS W3HFS W3HFF W3FFT W3FGT W3FET W3F	31124-62-252- B-38 543-14-16- A- 324-6-28- B-6 ersey 81375-62-525- A-39 52987-54-401- A-40 42903-51-332- A-38 3538-47-305- A-38 32130-51-252- A-39 12357-42-119- A-16 12250-22-179- A-34 11385-33-138- A-32 10783-41-132- B-29 9050-40- 81- A-13 6580-28- 94- A-19 3550-20- 71- A-12 3098-21- 59- A-12
W31AY W3GLX W3GLX W3GLX W3GLX W3ALB W3HHS W3EEW W3ALB W3CDY W3CDY W3GEW W3BIL W3HRS W8GV W3GKR W3GKR W3EBP W3EBP W3IEG W8HNZ W3HFE*	8404-27-126- A-27 8151-39-107- B-13 7285-31-118 6840-24-115- A-26 6588-31- 85- A-10 5500-22-100- A-23 5425-28- 79- A-5 4859-23- 85- A-8 4169-23- 74- A-34 3978-26- 77- B-25 3930-24- 68- A-12 2546-19- 68- B 2448-24- 51- B-8 2000-20- 50- B-12 1870-17- 44- A-5 938-15- 25- A-12 875-25- 14- A-3 689-13- 27- B-6 683-11- 29- A-8 162- 9- B-3 130- 6- 8- A-	Phone W3DQ W3HEC W3HBE So. New J. W3EDH W3CBR W3HPE W3HPB W3HPF W3HPP W3FPP W3FPP W3FPP W3FAPP W3FDF W3ECG W3DEA W3AWH W3ENU W3SJ W3CSR	31124-62-252- B-38 543-14- 16- A 324- 6- 28- B- 6 ersey 81875-62-525- A-39 52987-54-401- A-40 42903-51-332- A-38 32130-51-252- A-39 12357-42-119- A-16 12250-28-179- A-34 11880-82-138- A-32 10878-37-147- B-32 10783-41-132- B-29 9050-40- 81- A-13 6850-28- 94- A-19 3098-21- 59- A-12 2703-23- 48- A-8
W3IAY W3GIX W3GUX W3GWQ W3AKB W3HHS W3HHS W3CDY W3ALB W3CDY W3CBY W3GW W3BIL W3GW W3BIL W3GYL W3GYL W3GKR W3EBP W3IEG W3SEN W3ESP	8404-27-126- A-27 8151-39-107- B-13 7285-31-118 6840-24-115- A-26 6588-31- 85- A-10 5500-22-100- A-23 5425-28- 70- A-7 5220-29- 72- A-5 4859-23- 85- A-8 4169-23- 74- A-34 3978-26- 77- B-25 3930-24- 68- A-12 2546-19- 68- B 2448-24- 51- B-8 2000-20- 50- B-12 1870-17- 44- A-5 938-15- 25- A-12 875-25- 14- A-3 688-13- 27- B-6 688-11- 29- A-8 162- 9- B-3	Phone W3DQ W3HEC W3HBE So. New J. W3EDH W3CBR W3HPE W3HPB W3HPF W3HPP W3FPP W3FPP W3FPP W3FAPP W3FDF W3ECG W3DEA W3AWH W3ENU W3SJ W3CSR	31124-62-252- B-38 543-14- 16- A 324- 6- 28- B- 6 ersey 81875-62-525- A-39 52987-54-401- A-40 42903-51-332- A-38 32130-51-252- A-39 12357-42-119- A-16 12250-28-179- A-34 11880-82-138- A-32 10878-37-147- B-32 10783-41-132- B-29 9050-40- 81- A-13 6850-28- 94- A-19 3098-21- 59- A-12 2703-23- 48- A-8
W3IAY W3GIX W3GIX W3GIX W3GIX W3ALB W3HHS W3EEW W3ALB W3DI W3CDY W8LAP W3GEW W3GEW W3GWU W3GWU W3GWU W3GKR W3EBP W3IEG W8SUU W3GKR W3EBP W3IEG W8SIII	8404-27-126- A-27 8151-39-107- B-13 7285-31-118 6840-24-115- A-26 6588-31- 85- A-10 5500-22-100- A-23 5425-28- 79- A-5 4859-23- 85- A-8 4169-23- 74- A-34 3978-26- 77- B-25 3930-24- 68- A-12 2546-19- 68- B 2448-24- 51- B-8 2000-20- 50- B-12 1870-17- 44- A-5 938-15- 25- A-12 875-25- 14- A-3 689-13- 27- B-6 683-11- 29- A-8 162- 9- B-3 130- 6- 8- A-	Phone W3DQ W3HEC W3HBE So. New J. W3EPH W3CBR W3HPE W3HPE W3HPE W3HPE W3HPE W3HPE W3HPE W3HPE W3HPE W3AKT	31124-62-252- B-38 543-14- 16- A 324- 6- 28- B- 6 ersey 81375-62-525- A-39 52987-54-401- A-40 42903-51-332- A-38 35338-47-305- A-38 32130-51-252- A-39 12357-42-119- A-16 12350-28-179- A-34 11385-33-138- A-32 10783-41-132- B-32 10783-41-132- B-29 3650-40- 81- A-13 6580-28- 94- A-10 3550-20- 71- A-12 3098-21- 59- A-12 2703-23- 48- A-8 2200-20- 44- A-8
W31AY W3GIX W3GCWQ W3AKB W3HHS W3HHS W3HS W3HS W3CDY W3CDY W3CDY W3CDY W3CDY W3HFS W3GYL W3GYL W3GYL W3GSH W3EBP W3IFF W3HFF W3HFF W3HFF	8404-27-126- A-27 8151-39-107- B-13 7285-31-118 6840-24-115- A-26 6588-31- 85- A-10 5500-22-100- A-23 5425-28- 79- A-5 4859-23- 85- A-8 4169-23- 74- A-34 3978-26- 77- B-25 3930-24- 68- A-12 2546-19- 68- B 2448-24- 51- B-8 2000-20- 50- B-12 1870-17- 44- A-5 938-15- 25- A-12 875-25- 14- A-3 689-13- 27- B-6 683-11- 29- A-8 162- 9- B-3 130- 6- 8- A-	Phone W3DQ W3HEC W3HBE So. New J. W3EDH W3CBR W3HPE W3HPB W3HPF W3HPP W3FPP W3FPP W3FPP W3FAPP W3FDF W3ECG W3DEA W3AWH W3ENU W3SJ W3CSR	31124-62-252- B-38 543-14- 16- A 324- 6- 28- B- 6 ersey 81375-62-525- A-39 52987-54-401- A-40 42903-51-332- A-38 32130-51-252- A-39 12357-42-119- A-16 12350-28-179- A-34 11385-33-138- A-32 10880-32-136- A-28 10878-37-147- B-32 10783-41-132- B-29 8050-40- 81- A-13 6580-28- 94- A-19 3550-20- 71- A-12 3098-21- 59- A-12 2703-22- 48- A-8 2200-20- 44- A-9 2112-22- 48- B-9
W31AY W3GIX W3GCWQ W3AKB W3HHS W3HHS W3HS W3HS W3CDY W3CDY W3CDY W3CDY W3CDY W3HFS W3GYL W3GYL W3GYL W3GSH W3EBP W3IFF W3HFF W3HFF W3HFF	8404-27-126- A-27 8151-39-107- B-13 7285-31-118 6840-24-115- A-26 6588-31- 85- A-10 5500-22-100- A-23 5425-28- 79- A- 7 75220-29- 72- A- 5 4859-23- 85- A- 8 4169-23- 74- A-34 3978-26- 77- B-25 3930-24- 68- A-12 2546-19- 68- B 2448-24- 51- B- 8 2000-20- 50- B-12 1870-17- 44- A- 5 938-15- 25- A-12 875-25- 14- A- 3 689-13- 27- B- 6 688-11- 29- A- 8 162- 9- 9- B- 3 130- 6- 8- A	Phone W3DQ W3HEC W3HBE So. New J. W3EDH W3CBR W3HCS W3HCS W3HCS W3HFBT W3ECG W3DEA W3AWH W3ECG W3AWH W3EYH W3DNU W3SJ W3SJ W3SGSR W3FCR	31124-62-252- B-38 543-14- 16- A 324- 6- 28- B- 6 ersey 81375-62-525- A-39 52987-54-401- A-40 42903-51-332- A-38 32130-51-252- A-39 12357-42-119- A-16 12350-28-179- A-34 11385-33-138- A-32 10880-32-136- A-28 10878-37-147- B-32 10783-41-132- B-29 8050-40- 81- A-13 6580-28- 94- A-19 3550-20- 71- A-12 3098-21- 59- A-12 2703-22- 48- A-8 2200-20- 44- A-9 2112-22- 48- B-9
W3IAY W3GIX W3GIX W3GIX W3GIX W3CDQ W3ALB W3HHS W3DRJ W3CDY W8LAP W3GEW W3BIL W3HRS W8GV W3GWU W3GYL W3GKR W3EBP W3IEG W8SHFE* W3LIK Phone W3DRQ	8404-27-126- A-27 8151-39-107- B-13 7285-31-118 6840-24-115- A-26 6588-31- 85- A-10 5500-22-100- A-23 5425-28- 79- A- 7 5220-29- 72- A- 5 4859-23- 85- A- 8 4169-23- 74- A-34 3978-26- 77- B-25 3930-24- 68- A-12 2546-19- 68- B- 24 2448-24- 51- B- 8 2000-20- 50- B-12 1870-17- 44- A- 5 938-15- 25- A-12 875-25- 14- A- 3 688-11- 29- A- 8 162- 9- B- 3 130- 6- 8- A- 1 5925-30- 79- A-22	Phone W3DQ W3HEC W3HBE So. New J W3EPE W3HEH W3CBR W3HES W3HPE W3HPE W3HFF W3FFT W3ECG W3DEA W3AWH W3EYH W3EYH W3SJ W3FCR W3FCR W3FCR	31124-62-252- B-38 543-14- 16- A 324- 6- 28- B- 6 eraey 81875-62-525- A-39 52987-54-401- A-40 42903-51-332- A-38 32130-51-252- A-39 12357-42-110- A-16 12250-28-179- A-34 11385-32-136- A-28 10878-37-147- B-32 10783-41-132- B-29 8050-40- 81- A-13 6580-28- 94- A-19 3550-20- 71- A-12 2098-21- 59- A-12 2703-23- 48- A-8 2200-20- 44- A-9 2112-22- 48- B-9
W31AY W3C1X W3CWX W3CWX W3CWX W3CWX W3HHS W3DHJ W3CDY W8LAP W3GEW W3BIL W3HRS W8GV W3GYL W3GKR W3EBP W3CWU W3GYL W3GKR W3EBP W3TEG W3SNZ W3HFE*	8404-27-126- A-27 8151-39-107- B-13 7285-31-118 6840-24-115- A-26 6588-31- 85- A-10 5500-22-100- A-23 5425-28- 79- A- 5 4859-23- 85- A- 8 4169-23- 74- A-34 3978-26- 77- B-25 3930-24- 68- A-12 2546-19- 68- B 2448-24- 51- B- 8 2000-20- 50- B-12 1870-17- 44- A- 5 938-15- 25- A-12 875-25- 14- A- 3 689-13- 27- B- 6 688-11- 29- A- 8 162- 9- 9- B- 3 130- 6- 8- A- 1 5925-30- 79- A-22 5040-30- 84- B-36	Phone W3DQ W3HEC W3HBE So. New Y W3EDP W3HEH W3CBR W3HCS W3HGS W3HFS W3HFS W3HFS W3HTP W3FBT W3FCG W3DNU W3GSR W3FNU W3GSR W3GSR W3FAZ W3GUS W3GUS W3EUS W3GUS W3EUS	31124-62-252- B-38 543-14- 16- A 324- 6- 28- B- 6 ersey 81375-62-525- A-39 52987-54-401- A-40 42903-51-332- A-38 32130-51-252- A-39 12357-42-119- A-16 12350-28-179- A-34 11385-33-138- A-32 10880-32-136- A-28 10878-37-147- B-32 10783-41-132- B-29 8050-40- 81- A-13 6580-28- 94- A-19 3550-20- 71- A-12 3098-21- 59- A-12 2703-22- 48- A-8 2200-20- 44- A-9 2112-22- 48- B-9
W31AY W3C1X W3CWX W3CWX W3CWX W3CWX W3HHS W3DHJ W3CDY W8LAP W3GEW W3BIL W3HRS W8GV W3GYL W3GKR W3EBP W3CWU W3GYL W3GKR W3EBP W3TEG W3SNZ W3HFE*	8404-27-126- A-27 8151-39-107- B-13 7285-31-118 6840-24-115- A-26 6588-31- 85- A-10 5500-22-100- A-23 5425-28- 79- A- 5 4859-23- 85- A- 8 4169-23- 74- A-34 3978-26- 77- B-25 3930-24- 68- A-12 2546-19- 68- B 2448-24- 51- B- 8 2000-20- 50- B-12 1870-17- 44- A- 5 938-15- 25- A-12 875-25- 14- A- 3 689-13- 27- B- 6 688-11- 29- A- 8 162- 9- 9- B- 3 130- 6- 8- A- 1 5925-30- 79- A-22 5040-30- 84- B-36	Phone W3DQ W3HEC W3HBE So. New Y W3EDP W3HEH W3CBR W3HCS W3HGS W3HFS W3HFS W3HFS W3HTP W3FBT W3FCG W3DNU W3GSR W3FNU W3GSR W3GSR W3FAZ W3GUS W3GUS W3EUS W3GUS W3EUS	31124-62-252- B-38 543-14- 16- A- 324- 6- 28- B- 6 ersey 81375-62-525- A-39 52987-54-401- A-40 42903-51-332- A-38 35338-47-305- A-38 32130-51-252- A-39 12357-42-110- A-16 12250-22-170- A-34 11385-33-138- A-32 10783-41-132- B-29 8050-40- 81- A-13 6580-28- 94- A-19 3550-20- 71- A-12 3098-21- 50- A-12 2703-23- 48- A- 8 2200-20- 44- A- 9 1538-15- 41- A- 7 1380-18- 60- A-14
W31AY W3GIX W3GUX W3GWQ W3AKB W3HHS W3HHS W3CDY W3ALB W3CDY W3CBW W3BIL W3GYL W3GYL W3GYL W3GYL W3GYL W3GYL W3GFF W3IEG W3HFE* W3HFF W3TEG W3HFF W3TEG W3FFG W3FFG W3TFG	8404-27-126- A-27 8151-39-107- B-13 7285-31-118 6840-24-115- A-26 6588-31- 85- A-10 5500-22-100- A-23 5425-28- 79- A- 7 5220-29- 72- A- 5 4850-23- 74- A-34 3978-26- 77- B-25 3930-24- 68- A-12 2546-19- 68- B- 2448-24- 51- B- 8 2000-20- 50- B-12 1870-17- 44- A- 5 938-15- 25- A-12 875-25- 14- A- 3 689-13- 27- B- 6 688-11- 29- A- 8 180- 6- 8- A- 10- 1- 4- A- 5 5925-30- 79- A-22 5040-30- 84- B-36 4794-34- 71- B-12	Phone W3DQ W3HEC W3HBE So. New J. W3EPH W3CBR W3HPE W3HPB W3HPF W3HTP W3FTP W3FOR W3AWH W3SJ W3GSR W3FCR W3FCR W3GUS W3GUS W3EWK	31124-62-252- B-38 543-14- 16- A 324- 6- 28- B- 6 ersey 81875-62-525- A-39 52987-54-401- A-40 42903-51-332- A-38 32130-51-252- A-39 12357-42-119- A-16 12250-28-179- A-34 11380-82-136- A-28 10878-37-147- B-32 10783-41-132- B-29 8050-40- 81- A-13 6580-28- 94- A-19 3098-21- 59- A-12 2703-23- 48- A-8 2200-20- 44- A-9 2113-28- 49- B-9 2113-28- 49- B-9 2113-28- 40- B-9 2113-28- 44- A-1 3300-18- 60- A-14 956- 9- 44- A-1
W31AY W3GLX W3GLX W3GLX W3GLX W3GLX W3ALB W3HHS W3ALB W3ALB W3CDY W3CDY W3GLAP W3GEW W3GWU	8404-27-126- A-27 8151-39-107- B-13 7285-31-118 6840-24-115- A-26 6588-31- 85- A-10 5500-22-100- A-23 5425-28- 79- A- 7 5220-29- 72- A- 5 4850-23- 74- A-34 3978-26- 77- B-25 3930-24- 68- A-12 2546-19- 68- B- 2448-24- 51- B- 8 2000-20- 50- B-12 1870-17- 44- A- 5 938-15- 25- A-12 875-25- 14- A- 3 689-13- 27- B- 6 688-11- 29- A- 8 180- 6- 8- A- 10- 1- 4- A- 5 5925-30- 79- A-22 5040-30- 84- B-36 4794-34- 71- B-12	Phone W3DQ W3HEC W3HBE So. New Y3MEH W3CBR W3HCBR W3HGSR W3HFE W3HFBT W3ECG W3DEA W3AKT W3AWH W3BYJ W3GSR W3FOR W3HAZ W3GSR W3HAZ W3GSR W3HAZ W3GSR W3HAZ W3GSR W3HAZ W3GSR	31124-62-252- B-38 543-14-16- A-324-6-28- B-6 resey 81375-62-525- A-39 52987-54-401- A-40 42903-51-322- A-38 3538-47-305- A-38 32130-51-252- A-39 12357-42-110- A-16 12250-22-170- A-34 11385-33-138- A-32 10783-41-132- B-29 8050-40- 81- A-13 6580-28-136- A-28 10783-41-132- B-29 200-20-44- A-9 2112-22-49- B-9 2112-22-49- B-9 211380-18-60- A-14 956-9-44- A-11 768-16-94-48-51
W31AY W3GLX W3GLX W3GLX W3GLX W3GLX W3ALB W3HHS W3ALB W3ALB W3CDY W3CDY W3GLAP W3GEW W3GWU	8404-27-126- A-27 8151-39-107- B-13 7285-31-118 6840-24-115- A-26 6588-31- 85- A-10 5500-22-100- A-23 5425-28- 79- A-5 4859-23- 85- A-8 4169-23- 74- A-34 3978-26- 77- B-25 3930-24- 68- A-12 2546-19- 68- B 2448-24- 51- B 82000-20- 50- B-12 1870-17- 44- A-5 938-15- 25- A-12 875-25- 14- A-3 689-13- 27- B-6 638-11- 29- A-8 162- 9- B-3 130- 6- 8- A- 10- 1- 4- A- 5925-30- 79- A-22 5040-30- 84- B-36 4794-34-71- B-12 1320-22- 30- B-15	Phone W3DQ W3HEC W3HBE So. New Y3MEH W3CBR W3HCBR W3HGSR W3HFE W3HFBT W3ECG W3DEA W3AKT W3AWH W3BYJ W3GSR W3FOR W3HAZ W3GSR W3HAZ W3GSR W3HAZ W3GSR W3HAZ W3GSR W3HAZ W3GSR	31124-62-252- B-38 543-14-16- A-324-6-28- B-6 resey 81375-62-525- A-39 52987-54-401- A-40 42903-51-322- A-38 3538-47-305- A-38 32130-51-252- A-39 12357-42-110- A-16 12250-22-170- A-34 11385-33-138- A-32 10783-41-132- B-29 8050-40- 81- A-13 6580-28-136- A-28 10783-41-132- B-29 200-20-44- A-9 2112-22-49- B-9 2112-22-49- B-9 211380-18-60- A-14 956-9-44- A-11 768-16-94-48-51
W31AY W3GIX W3GZWQ W3AKB W3HHS W3HHS W3CDY W3ALB W3CDY W3CDY W3CEW W3GEW W3BIL W3HFS W3GYL W3GYL W3GYL W3GYL W3GYL W3GEP W3EP W3EPP	8404-27-126- A-27 8151-39-107- B-13 7285-31-118 6840-24-115- A-26 6588-31- 85- A-10 5500-22-100- A-23 5425-28- 79- A- 7 5220-29- 72- A- 5 4859-23- 85- A- 8 4160-23- 74- A-34 3978-26- 77- B-25 3930-24- 68- A-12 2546-19- 68- B 2448-24- 51- B- 8 2000-20- 50- B-12 879-17- 44- A- 5 938-15- 25- A-12 875-25- 14- A- 3 689-13- 27- B- 6 688-11- 29- A- 8 180- 6- 8- A 10- 1- 4- A 5925-30- 79- A-22 5040-30- 84- B-36 4794-34- 71- B-12 1320-22- 30- B-15 660-16- 18- A- 8	Phone W3DQ W3HEC W3HBE So. New J. W3EPH W3CBR W3HPE W3HPE W3HPB W3HTP W3ECG W3DEA W3AWH W3DNU W3SJ W3GSR W3FAZ W3GUS W3FAZ W3GUS W3HAZ	31124-62-252- B-38 543-14- 16- A 324- 6- 28- B- 6 ersey 81875-62-525- A-39 52987-54-401- A-40 42903-51-332- A-38 32130-51-252- A-39 12357-42-119- A-16 12250-28-179- A-34 11357-42-119- A-16 12250-28-179- A-34 11357-42-1132- B-29 8050-40- 81- A-32 10878-37-147- B-32 10783-41-132- B-29 8050-40- 81- A-13 6580-28- 94- A-19 200-20- 44- A-1 3098-21- 59- A-12 2703-22- 48- A-8 2200-20- 44- A-9 2113-22- 48- A-9 2113-28- 49- B-9 2113-28- 44- A-7 1380-18- 60- A-14 956- 9- 44- A-11 768-16- 24- B-5 490-14- 10- B-7
W31AY W3GIX W3GZWQ W3AKB W3HHS W3HHS W3CDY W3ALB W3CDY W3CDY W3CEW W3GEW W3BIL W3HFS W3GYL W3GYL W3GYL W3GYL W3GYL W3GEP W3EP W3EPP	8404-27-126- A-27 8151-39-107- B-13 7285-31-118 6840-24-115- A-26 6588-31- 85- A-10 5500-22-100- A-23 5425-28- 79- A- 7 5220-29- 72- A- 5 4859-23- 85- A- 8 4160-23- 74- A-34 3978-26- 77- B-25 3930-24- 68- A-12 2546-19- 68- B 2448-24- 51- B- 8 2000-20- 50- B-12 879-17- 44- A- 5 938-15- 25- A-12 875-25- 14- A- 3 689-13- 27- B- 6 688-11- 29- A- 8 180- 6- 8- A 10- 1- 4- A 5925-30- 79- A-22 5040-30- 84- B-36 4794-34- 71- B-12 1320-22- 30- B-15 660-16- 18- A- 8	Phone W3DQ W3HEC W3HBE So. New J. W3EDH W3HEH W3CBR W3HGS W3HFE W3HGS W3HTP W3FBT W3FCG W3AKT W3SJ W3GSR W3HAZ W3GGSR W3HAZ W3GGSR W3HAZ W3GGSR W3HAZ W3GGSR W3HAZ W3GGSR	31124-62-252- B-38 543-14-16- A-324-6-28- B-6 ersey 81375-62-525- A-39 52987-54-401- A-40 42903-51-332- A-38 3538-47-305- A-38 32130-51-252- A-39 12357-42-110- A-16 12250-22-170- A-34 11385-33-138- A-32 10783-41-132- B-29 8050-40- 81- A-13 6580-28- 94- A-19 3550-20- 71- A-12 3098-21- 59- A-12 2703-23- 48- A-8 2200-20- 44- A-9 2112-22- 49- B-9 21136-18- 60- A-14 956- 9- 44- A-11 768-16- 24- B-5 490-14- 19- B-7 970-19- 19- B-7
W31AY W3GLX W3GLX W3GLX W3GLX W3GLX W3CDY W3ALB W3ALB W3DRJ W3CDY W3GEW W3BIL W3GEW W3BIL W3GEW	8404-27-126- A-27 8151-39-107- B-13 7285-31-118 6840-24-115- A-26 6588-31- 85- A-10 5500-22-100- A-23 5425-28- 79- A- 7 5220-29- 72- A- 5 4859-23- 85- A- 8 4160-23- 74- A-34 3978-26- 77- B-25 3930-24- 68- A-12 2546-19- 68- B 2448-24- 51- B- 8 2000-20- 50- B-12 879-17- 44- A- 5 938-15- 25- A-12 875-25- 14- A- 3 689-13- 27- B- 6 688-11- 29- A- 8 180- 6- 8- A 10- 1- 4- A 5925-30- 79- A-22 5040-30- 84- B-36 4794-34- 71- B-12 1320-22- 30- B-15 660-16- 18- A- 8	Phone W3DQ W3HEC W3HBE So. New J. W3EDH W3HEH W3CBR W3HGS W3HFE W3HGS W3HTP W3FBT W3FCG W3AKT W3SJ W3GSR W3HAZ W3GGSR W3HAZ W3GGSR W3HAZ W3GGSR W3HAZ W3GGSR W3HAZ W3GGSR	31124-62-252- B-38 543-14-16- A-324-6-28- B-6 ersey 81375-62-525- A-39 52987-54-401- A-40 42903-51-332- A-38 3538-47-305- A-38 32130-51-252- A-39 12357-42-110- A-16 12250-22-170- A-34 11385-33-138- A-32 10783-41-132- B-29 8050-40- 81- A-13 6580-28- 94- A-19 3550-20- 71- A-12 3098-21- 59- A-12 2703-23- 48- A-8 2200-20- 44- A-9 2112-22- 49- B-9 21136-18- 60- A-14 956- 9- 44- A-11 768-16- 24- B-5 490-14- 19- B-7 970-19- 19- B-7
W31AY W3GIX W3GCWQ W3AKB W3HHS W3HSS W3EEW W3ALB W3CDY W3CDY W3CEW W3BIL W3CH W3GEW W3BIL W3GYL W3GYL W3GYL W3GYL W3GYL W3GYL W3GYL W3GFR W3EBP W3IEG W3BFF W3BF W3B	8404-27-126- A-27 8151-39-107- B-13 7285-31-118 6840-24-115- A-26 6588-31- 85- A-10 5500-22-100- A-23 5425-23- 79- A- 7 5220-29- 72- A- 5 4859-23- 85- A- 8 4169-23- 74- A-34 3973-24- 77- B-25 3930-24- 68- A-12 2546-19- 68- B 2448-24- 51- B- 8 2000-20- 50- B-12 1870-17- 44- A- 5 938-15- 25- A-12 875-25- 14- A- 3 689-13- 27- B- 6 638-11- 29- B- 3 130- 6- 8- A 10- 1- 4- A 5925-30- 79- A-22 5925-30- 79- A-22 5940-30- 84- B-36 4794-34- 71- B-12 1320-22- 30- B-15 660-16- 18- A- 8 448-14- 16- B- 8 384-12- 16- B	Phone W3DQ W3HEC W3HBE So. New J. W3EDH W3HEH W3CBR W3HPE W3HFBT W3HTP W3HTP W3HTP W3HTP W3ECG W3DEA W3DEA W3ECG W3DEA W3FOR	31124-62-252- B-38 543-14-16- A 324-6-28- B-6 ersey 81375-62-525- A-39 52987-54-401- A-40 42903-51-332- A-38 32130-51-252- A-39 12357-42-119- A-16 12250-28-179- A-34 11385-33-138- A-32 10380-32-136- A-28 10378-37-147- B-32 10783-41-132- B-29 8050-40- 81- A-13 6580-28- 94- A-19 3550-20- 71- A-12 3098-21- 59- A-12 2703-22- 48- A-8 2200-20- 44- A-9 91538-15- 41- A-7 1360-18- 60- A-14 788-16- 24- B-9 1538-16- 24- B-5 490-14- B-5 490-14- B-5 490-14- B-5 490-14- B-5 490-14- B-5 490-14- B-7 270- 9- 12- A-3 340-8- 12- A-3
W31AY W3GIX W3GCWQ W3AKB W3HHS W3HSS W3EEW W3ALB W3CDY W3CDY W3CEW W3BIL W3CH W3GEW W3BIL W3GYL W3GYL W3GYL W3GYL W3GYL W3GYL W3GYL W3GFR W3EBP W3IEG W3BFF W3BF W3B	8404-27-126- A-27 8151-39-107- B-13 7285-31-118 6840-24-115- A-26 6588-31- 85- A-10 5500-22-100- A-23 5425-23- 79- A- 7 5220-29- 72- A- 5 4859-23- 85- A- 8 4169-23- 74- A-34 3973-24- 77- B-25 3930-24- 68- A-12 2546-19- 68- B 2448-24- 51- B- 8 2000-20- 50- B-12 1870-17- 44- A- 5 938-15- 25- A-12 875-25- 14- A- 3 689-13- 27- B- 6 638-11- 29- B- 3 130- 6- 8- A 10- 1- 4- A 5925-30- 79- A-22 5925-30- 79- A-22 5940-30- 84- B-36 4794-34- 71- B-12 1320-22- 30- B-15 660-16- 18- A- 8 448-14- 16- B- 8 384-12- 16- B	Phone W3DQ W3HEC W3HBE So. New J. W3EDH W3HEH W3CBR W3HPE W3HFBT W3HTP W3HTP W3HTP W3HTP W3ECG W3DEA W3DEA W3ECG W3DEA W3FOR	31124-62-252- B-38 543-14-16- A 324-6-28- B-6 ersey 81375-62-525- A-39 52987-54-401- A-40 42903-51-332- A-38 32130-51-252- A-39 12357-42-119- A-16 12250-28-179- A-34 11385-33-138- A-32 10380-32-136- A-28 10378-37-147- B-32 10783-41-132- B-29 8050-40- 81- A-13 6580-28- 94- A-19 3550-20- 71- A-12 3098-21- 59- A-12 2703-22- 48- A-8 2200-20- 44- A-9 91538-15- 41- A-7 1360-18- 60- A-14 788-16- 24- B-9 1538-16- 24- B-5 490-14- B-5 490-14- B-5 490-14- B-5 490-14- B-5 490-14- B-5 490-14- B-7 270- 9- 12- A-3 340-8- 12- A-3
W3IAY W3GIX W3GUX W3GUX W3GUX W3HIS W3HIS W3HIS W3CDY W3GUY W3GUY W3GUY W3GYI W3HFG*	8404-27-126- A-27 8151-39-107- B-13 7285-31-118 6840-24-115- A-26 6588-31- 85- A-10 5500-22-100- A-23 5425-28- 79- A- 7 5220-29- 72- A- 5 4859-23- 85- A- 8 4169-23- 74- A-34 3978-26- 77- B-25 3930-24- 68- A-12 2546-19- 68- B- 2 2448-24- 68- B- 2 2448-24- 51- B- 8 2000-20- 50- B-12 1870-17- 44- A- 5 938-15- 25- A-12 875-25- 14- A- 3 689-13- 27- B- 6 683-11- 29- A- 8 182- 9- B- B- 3 130- 6- 8- A- 10- 1- 4- A- 5 5925-30- 79- A-22 5040-30- 84- B-36 4794-34- 71- B-12 1320-22- 30- B-15 660-16- 18- A- 8 348-12- 18- B- 8 334-12- 18- B- 3 30-11- 18- B- 3	Phone W3DQ W3HEC W3HBE So. New J. W3EPH W3CBR W3HPE W3HPE W3HPF W3HPF W3FPP W3FFP W3FFR W3AWH W3ECG W3DEA W3AWH W3ECG W3AWH WAH W3AWH WANH W3AWH WANH WANH WANH WANH WANH WANH WANH W	31124-62-252- B-38 543-14- 16- A 324- 6- 28- B- 6 ersey 81875-62-525- A-39 52987-54-401- A-40 42903-51-332- A-38 32130-51-252- A-39 12357-42-119- A-16 12250-22-179- A-34 11385-33-138- A-22 10880-82-138- A-22 10783-41-132- B-29 8050-40- 81- A-13 6580-28- 94- A-19 3750-20- 71- A-12 2098-21- 59- A-12 2703-23- 48- A- 8 2200-20- 44- A-1 1360-18- 60- A-14 956-9- 44- A-11 768-16- 24- B- 5 490-14- 10- B- 7 270- 9- 12- A- 3 240- 8- 12- A- 3 240- 8- 12- A- 3
W31AY W3GIX W3GCWQ W3AKB W3HHS W3HSS W3EEW W3ALB W3CDY W3CDY W3CEW W3BIL W3CH W3GEW W3BIL W3GYL W3GYL W3GYL W3GYL W3GYL W3GYL W3GYL W3GFR W3EBP W3IEG W3BFF W3BF W3B	8404-27-126- A-27 8151-39-107- B-13 7285-31-118 6840-24-115- A-26 6588-31- 85- A-10 5500-22-100- A-23 5425-23- 79- A- 7 5220-29- 72- A- 5 4859-23- 85- A- 8 4169-23- 74- A-34 3973-24- 77- B-25 3930-24- 68- A-12 2546-19- 68- B 2448-24- 51- B- 8 2000-20- 50- B-12 1870-17- 44- A- 5 938-15- 25- A-12 875-25- 14- A- 3 689-13- 27- B- 6 638-11- 29- B- 3 130- 6- 8- A 10- 1- 4- A 5925-30- 79- A-22 5925-30- 79- A-22 5940-30- 84- B-36 4794-34- 71- B-12 1320-22- 30- B-15 660-16- 18- A- 8 448-14- 16- B- 8 384-12- 16- B	Phone W3DQ W3HEC W3HBE So. New J. W3EDH W3HEH W3CBR W3HPE W3HFBT W3HTP W3HTP W3HTP W3HTP W3ECG W3DEA W3DEA W3ECG W3DEA W3FOR	31124-62-252- B-38 543-14-16- A 324-6-28- B-6 ersey 81375-62-525- A-39 52987-54-401- A-40 42903-51-332- A-38 32130-51-252- A-39 12357-42-119- A-16 12250-28-179- A-34 11385-33-138- A-32 10380-32-136- A-28 10378-37-147- B-32 10783-41-132- B-29 8050-40- 81- A-13 6580-28- 94- A-19 3550-20- 71- A-12 3098-21- 59- A-12 2703-22- 48- A-8 2200-20- 44- A-9 91538-15- 41- A-7 1360-18- 60- A-14 788-16- 24- B-9 1538-16- 24- B-5 490-14- B-5 490-14- B-5 490-14- B-5 490-14- B-5 490-14- B-5 490-14- B-7 270- 9- 12- A-3 340-8- 12- A-3


(Continued on next left-hand page)


(Continued on next left-hand page)

1 Two odds. 3 Two odds., WSTXB, WSTOE. 3 Two odds.
1 Two odds. 3 Two odds., WSTXB, WSTOE. 3 Two odds.
2 Central Illinois Amateur Radio Cult. WSNOP, WWMIX.
3 Central Illinois Amateur Radio Cult. WSNOP, WWMIX.
4 WSOLZ, WSWIJIN, WWBUK. 3 Stayted Rock Radio Cult.
5 Central Illinois Amateur Radio Citt.
5 Central Illinois Amateur Radio Citt.
6 WSOLZ, WSWIJIN, WWBUK. 3 Stayted Rock Radio Club.
7 WSOLZ, WSWIJIN, WWBUK. 4 Stayted Rock Radio Club.
7 WSOLZ, WSWIJIN, WJWIJIN, WSWIJIN, WJWIJIN, WJWIJIN, WJWIJIN, WJWIJIN, WJWIJIN, WJWIJIN, WSWIJIN, WJWIJIN, WSWIJIN, WJWIJIN, WSWIJIN, WJWIJIN, WSWIJIN, WJWIJIN, WSWIJIN, WJWIJIN, WJ



1





HENRY RADIO SHOP

BUTLER, MO.

SELLS EVERY RECEIVER MADE!

That means that YOU can benefit from my experience. Handling every model receiver, all makes, enables me to study and operate them all. I gladly pass along the word about which one will best suit YOU. Ten-day free trial. Liberal trade-in for your set. Careful, prompt shipment.




CASH AND TIME PAYMENT PRICES:

(I finance "time" purchases personally)


Model	Cash Price	Down Payment	12 Monthly Payments
1. SX-25	\$ 99.50	\$19.90	\$7.03
2. SX-24	69.50	13.90	4.90
3. S-20R	49.50	9.90	3.49
4. RME-70	138.60	27.72	9.79
5. HQ-120X	138.00	27.60	9.75
6. Super Pro	279.00	55.80	19.71
7. HRO Sr	179.70	35.94	12.70
8. NC-101XA	129.00	25.80	9.11
9. RCA AR-77	139.50	27.90	9.85
10. Howard 435	29.95	5.99	2.12
	*		


A receiver, like a car, is something that has to be adaptable to your personal needs and inclinations. I want to see that you get the right one. Write me fully: tell me all about yourself and your operating problems—and I will help you choose the receiver best suited to your personal desires.







4













AN ORCHID TO W3LE



38 ZONES — 115 COUNTRIES

What a record for the winner in the Phone Section of "Radio's" 1939 DX Marathon! That's some accomplishment, even with the Premax Six-Element Array that Lou Bremer is using in Baltimore, Md.

If you would know more about Premax Elements for beams and verticals, ask your jobber for Technical Handbook H-3, containing over 30 proven hookups. If your jobber does not have it, write direct - IT'S FREE!

PREMAX PRODUCTS

Division Chisholm-Ryder Co., Inc.

4020 HIGHLAND AVE. NIAGARA FALLS, N. Y.

iezo-Electric Crystals Exclusively

Quality crystals of all practical frequencies supplied SINCE 1925. Prices quoted upon receipt of your specifications.

Our Pledge: QUALITY FIRST

SCIENTIFIC RADIO SERVICE

"The Crystal Specialists Since 1925" University Park, Hyattsville, Md.

LEARN TO SEND AND RECEIVE

earn to send and receive code signals, like operators on ships at sea and at commercial and amateur land stations. Intercept distress signals, news flashes, bulletins, and dozens of other kinds of interesting radio communications.

MASTER TELEPLEX teaches you to receive code exactly the

way the world's best operators do by sound. A heavy waxed paper tape, running through a machine, operates an automatic key which sends mesan automatic key which sends measages to you, at any speed you desire. As you improve in speed, the machine sends faster, gradually preparing you for top-speed amateur and commercial signals. With the new All Electric MASTER TELE-PLEX you learn to send by sending and the signals you send are repeated back to you, exactly as you sent hem; thus enabling you to expret



back to you, exactly as you sent them, thus enabling you to correct your own errors. We furnish a com-plete course, lend you the improved All Electric MASTER TELEPLEX and give you personal instruction with a MONEY BACK GUARANTEE. Send for our new TELEPLEX FOLDER Q5 today. IT'S FREE.

"HAM" SPECIAL Standard Teleplex—a highly efficient code teacher using heavy specially prepared waxed paper tape, baving two rows of perforations. Write for Free folder "Q.T.-5"

TELEPLEX CO., 67-69 Park Place, N. Y. In Canada, Write

Canadian Electronic Institute, Toronto, Ontario

Phone			W8TIG	2720-21- 53- A-14 2688-24- 56- B-22
W3HDJ	17690-58-153-	B-34	WONDOV	2688-24- 56- B-22
W3BEI	4416-32- 69-	B-20	W8NWY W8SYR	2600-25- 52- B-15
W3FIS			WOOIL	2000-20- 02- D-10
Waria	3660-30- 61-	A- 5	W8NRB*	2484-23- 54- B-13
W3FMR	3190-29- 55-	B-12	W8N8Y	480-12- 16- A
W3ASW	1522-21- 29-	A-13	W8WIR	63- 5- 5- A
W3AEJ	54- 3- 9-	B- 4	W8RTU	56- 3- 8- A
W3AIR	10- 1- 4-	A- î	W8RHD*	2-1-1
			W8TFI*	52
W. New Y	ork		W8GYR*	50
W8DOD	82240-64-519-	A-40	WOOTIL	2422 302 - 42
W8JTT	58725-58-406-	A-39	W8SWX*	26
MONTT	50680-56-362-	A-39	W8NRE*	7
W8DZC W8ADV	4000E EE 054		Phone	
WSALLY	18675-55-354-	A-38	W8KBJ	1320-22- 32- B- 5
W8QCH	43304-49-355-	A-40	WODDI	882-18- 26- B- 4
W8QCH W8SBV	41310-54-306-	A-40	W8RBJ*	
W8KAU	31320-58-216-	A-30	W8SWK*	300-10- 12- A
W8CZB	25542-54-238-	B-37	W8HMJ	140- 7- 8- A- 2
W8BJH	20436-52-202-	B-34	W8RWV*	3
W8BJO	19776-48-206-	B-31		
WSETH	18352-49-191-	B-33	CENTRAL I	DIVISION
W8MVQ	14456-45-130-	A-34	Illinois	
W8QQB	14190-33-173-	A-23	W9VES W9VFZ	83554-63-531- A-40 78700-60-527- A-35
W8SEI	12920-38-138-	A-22	WAALX	
WALLH	11588-30-156-	A-25	W9UTB	67135-58-466- A-40
W8QMK W8QZP W8QCP	10815-35-156-		W9YFV	63240-60-535- B-40
WSOZP	10128-48-107-	B-19 B-20	W9TH	62220-61-408- A-39
Wayun	8540-28-156-	B-31	WOGY	62000-62-400- A-40
TOUCE		Y 112	WOWFS	59188-56-439- A-36
W8NNP W8TNP	7210-28-103-	A-17		
WSTNP	6041-27- 90-	B-21	W9ERU	
W8CSK	5400-30- 90-	B-13	W9ZMG	53000-53-401- A-35
W8TXB2	5280-33- 80-	B-28	W9YQE	52510-59-455- B-38
W8TXB2 W8PVG	5115-31- 66-	A-19	W9NST	52500-60-355- A-33
WSTUQ	4505-34- 54-	A-19 A-14 A-10	W9MGN	47250-60-316- A-40
W8LGU	4500-18- 50-	A. 10	WOPNE	46328-58-323- A-37
WSDHU	4313-23- 75-	A 10	WOLLD	46207-61-306- A-38
MADEO		A-12 B-12	W9AOB W9TGB	
W80CQ	4278-31- 69-	B-12	MAIGE	
W8KIJ	3000-24- 50-	A-16	W9MIN	40745-58-281- A-25
W8AQE	2964-19- 78-	B	W9NQI	38285-52-297- A-40
W8NVG	2375-19- 50-	A-10	W9TQL	34581-55-256- A-39
W8SWB	2120-16- 55-	A-17	W9TQL W9WEN	33438-50-268- A-40
W8NOU	2100-20- 42-	Ã- 5	W9UAI	33060-48-276- A-40
WSKEL	1864-13- 72-	B	W9VOQ	31725-54-235- A-13
WSTXL	1470-21- 28-		WOOTS	26365-51-261- B-34
WOLVE	1375-20- 55-	A- 9	W9OTS W9TKN	26325-52-203- A-34
W8SVC*		A-16	WAIKN	
W8MNW	1330-19- 28-	A- 8	W9ICO	
W80CY	1296-17- 31-	A-18	W9WQB W9YTV	25850-47-220- A
W8AOR	1294-15- 35-	A-10	W9YTV	25688-50-208- A-36
W8TOH	1268-14- 26-	A- 5	W9MUX	24745-49-203- A-18
W8SZG	1268-14- 26- 1257-19- 31-	Ã-23	W9WC	23690-46-206- A-20
W8JQE	800-16- 20-	A- 9	W9ZFP	23368-46-257- B-34
W8BLH	585-12- 20-	A-10	WONRB	22800-60-195- B-31
		V-10	W9GLU4	22125-50-177- A-19
W8TC*	374-11- 17-		MOLLAG.	22100-50-222- B-27
W8DTV* W8DHQ*	84-6-7-		W9KXZ W9NGG	22100-50-222- B-27 18400-46-160- A-37
Mannd.	72-6-6-		WUNGG	18400-46-160- A-37
W8BCN	3- 1- 1-	A-2	W9IML	17646-51-174- B-31
Phone			W9CKA	17545-55-161- B-36
WEATH	19494-57-171-	B-38	WONFL	17213-45-153- A-18
W8ACY	4102-22- 40	B-10	W9EUL	15919-45-142- A-19
WOOD	4192-33- 62- 938-15- 25-		W9DB0	15494-37-168- A-37
W8GWP	900-10- 2 0 -	A- 8	W9GMT	15000-40-150- A-20
W Danner	Inania		WOPAE	15000-50-120- A-20
W. Pennsy W9YXD/	8 58520-56-419-	A-40	W9UQT*	14820-39-152- A-25
W8NCJ	55825-58-385-		Manair	14570-47-124- A-23
WANCI	00820-08-380-	A-40	W9AGM	
W8MJF	44550-55-324-	A-44	W9LIV	13314-48-139- B-23
W8SFV	38250-60-256-	A-40	W9EBX	12771-43-149- B-28
W8AQT* W8IYI	27440-56-196-	A	W9EBX W9IVD	12714-39-163- 15-34
W8IYI	26082-54-242-	B-40	WOEFA	12500-40-126- A-34
W8QCM	21178-43-197-	Ã-35	W9YTS	11750-40-118- A-21
W8IQB	10220-82-155-	B-25	W9EIP	11730-43-137- B-34
WOD A Pa		A-40	WOIEU	11400-40-118- A-31
W8RAP* W8OLI	15631-41-160-	A 10	WOTOTE	11295-36-127- A-35
M SOTT	14746-37-163-	A-19	W9TCK W9FTU	11295-36-127- A-35 10836-35-125- A-25
W8SNA	14225-30-193-	A-38	WALLO	
W8QES	13068-44-150-	B-13	W9JGH	10627-39-109- A-27
W8NUR	11506-35-132-	A-33	W9TTJ	10410-34-121- A-33
WSRIT	9072-36-126-	B-16	W9ZEM	10105-43- 95- A-23 10038-42-122- B-29
W8SGA	8100-30-109-	A-15	W9QDG	10038-42-122- B-29
W8JSU*	7905-34- 93-	A-15 A-11	W9BGI	9281-33-113- A-14
W8JMP	7392-42- 88-	B	WOVEY	9102-41-111- B-14
	7013-34- 83-	A-40	W9VDX W9AMP	8750-35-100- A-21
W8ZU	1010_0#_ 00_	A-40	WOLDER	
W8RNH	5800-29- 81- 4253-21- 81-	A-27	W9FBW	
WSTWI		A-33	WORTA	8126-34-120- B-27
W8TOJ	3975-30- 53-	A-32	W9NGA W9YDQ	8098-31-105- A-22 8000-32-100- A-24
W8RWJ	3053-22- 56-	A-10	W9YDQ	8000-32-100- A-24

(Continued on next left-hand page)

3053-22- 56- A-10



Tait?

Enjoy that new receiver **NOW** . . . get that kit you've wanted . . . parts you need — everything on my

Step out on 112 Mc with the **NEW TR-112** TRANS-

MITTER-RECEIVER

HARRISON HAS IT!

HAS

HARRISON

•

HARRISON HAS IT!

HAS

HARRISON

•

HARRISON HAS IT:

H

HVS

HARRISON

•

E HAS

HARRISON



RECEIVER: 6156TX, 615, 41. Meter type dial. Built-in PM dynamic speaker. Phone jack.

TRANSMITTER: 0E6 (or RK34 optional) short lines oscillator. Modulated 100%, by class AB 6V6 with 6V6 speech amplifier.

All compactly and efficiently contained in a rugged steel cabinet ""x" "x 15". Modern grey finish.

RTL TR-112. Ready for operation, less \$39.75 tubes and power. Net.

COMPLETE SET OF TUBES...... \$4.76 (With RK-34, \$7.20)

Power requirements: 6.3 volts at 3 amps, AC or DC, 300 to 400 volts at 100 to 200 ma.
RTL Pack, For complete 110 volt AC operation...\$11.50 Electronic heavy duty pack for 6-volt battery or 110-volt AC supply, Output 400 volts at 200 ma, With tube, \$19.74 BUY IT on the HARRISON EASY PAYMENT PLAN!

10% down, 6% carrying charge on balance You can test everything in the shack with this new "DEPENDABLE" meter!



2000 ohms per volt

DC and AC

41½′′ meter

Linear AC scale

READS: .1 to 5,000 volts, DC and AC — 200 microamp, to 25 amp, DC — .0001 to 300 mfd — .05 ohm to 15 megohm — 250 microhenry to 10,000 henry. Dependable in Performance as Well as Name!

Model 414. Open face hardwood cabinet. 914" x 914" x 514". Net.........

Model 414P. Hardwood case with hinged cover, as illustrated. Nct. \$23.95

BUY IT ON THE HARRISON EASY PAYMENT PLAN! 10% down, 6% carrying charge on balance

EASIER PAYMENT PLAN!

10% down, 6% carrying charge on balance, a year to pay! You figure the terms to your own convenience. Make up your order from this page or any catalog. Send it to me with your down payment — and I'll do the rest, quickly!

Bill Harrison, W2AVA

HARRISON HAS

•

HARRISON HAS IT!

HARRISON HAS

Ţ

HARRISON HAS

IT

•

HARRISON

SVH

IT!


HARRISON

MILLEN PRODUCTS

"Designed for Application"

Here are just a few of the popular and new MILLEN "Modern Parts for Modern Circuits." - Many more in the big free catalog. Send for it today!

*New "12000" series of compact transmitting condensers, Isolantite bars, extra heavy (.040") aluminum plates with rounded and polished edges (plain edge at lower price), steatite standoffs, rugged construction. .070" air gap.



	Cap. Per	Section	211
Code	Min.		
12035	. 6	43	\$3,60
12050	. 7	5.5	4.25
12075	. 9	76	5,50
SINGLE SECTIONS (V	Vith plain	edge	plates)
12536	. 6	4.3	\$2,00
12551	. 7	55	2.25

	SIN	١C	LI	3	SE	C".	ГΙ	О	7	S	3	r	Wi	ith	plain	edge	plates)
12536	٠		٠.												6	43	\$2,00
12551			٠.				٠.						٠.		7	55	2.25
12576			٠.	٠.			٠.	٠					٠.		9	76	2.50
12510	٠	٠.	٠.				٠.				,		, .	1	2	101	3.00
12515	i		٠.	٠.					٠.					1	.8	151	3.75



MILLEN HETROFIL -- The adjustable audio filter that solves most QRM problems,...,.\$3,50

HARRISON HAS IT! Complete stock of MILLEN condensers, sockets, dials, insulators, etc., for immediate

HARRISON HAS IT!

Everything you need (when you want it!) — prompt delivery of phone and mail orders — triendly assistance and prices no higher than the very lowest! See for your-

HARRISON RADIO CO.

WEST BROADWAY . NEW YORK CITY

WOrth 2-6276

RADIO TRAINING

W9ZOG

7613-30-102- A-12

Kentucky



PORT ARTHUR COLLEGE - not privately owned, not operated for profit, a college built and endowed by the late capitalist-philanthropist, John W. Gates offers the most thorough practical Radio training in America. P. A. C. owns Radio Station KPAC, which is equipped with the very latest type 1000-Watt high fidelity RCA transmitter, operating on 1220 kc. with directional antenna system. The college is authorized to teach RCA texts. Additional equipment consists of the latest type Marine and Airways Transmitter installation complete; SOS Automatic Alarm; Marine Direction Finder, two-way Television Transmitter and Receiver; Trans-radio Press Receiving Equipment; laboratory facilities where every phase of practical radio assembly technique is taught. Students assemble composite transmitters, amplifiers, audio amplifiers, RF amplifiers, etc. The Radio training covers thoroughly Airways, Press, Announcing, Teletype, Typewriting, Laboratory and practical experience at KPAC transmitter, control room and studios. Announcing is an optional part of this training; nevertheless a number of students annually make successful announcers.


Port Arthur College pioneered the teaching of radio with its first classes in 1909, and for thirty-one years has maintained an active Employment Bureau that is successful in placing graduates in airways, broadcast and marine radio industries.

If interested in details about the Radio Course, write for Bulletin R

PORT ARTHUR COLLEGE

PORT ARTHUR (World-Known Port)
TEXAS

PRECISION CRYSTALS



Highest quality crystals carefully prepared for dependable performance.

Low frequency drift Type 4-A unit plugs into tube socket, 40, 80 or 160 meter bands, within 5 kc. of your specified frequency — \$4.00. Calibration 0.03%.

'X' cut in Type 4 holder --- \$3.50.

Crystals for commercial requirements quoted on at your request. Now in our Tenth year of business.

PRECISION PIEZO SERVICE

427 Asia Street

Baton Rouge, La.

W9ZOG W9BWN	7613-30-102- 7156-25-115-	A-12	Kentucky W9FS	99583-61-653-	A-40
W9BWN W9DGK	6698-38- 71-	A-26 A-22	W9ZWR	39555-54-294-	A-39
W9NIU W9PNB	6558-33- 83- 6496-32-102-	A-33 B-31	W9THS9 W9GIO	36898-59-311- 14550-40-146-	B-32 A-33
M3ODX	6480-36 72-	A	W9IFM		A-10
W9OBW W9TWL	6338-30- 86- 6075-27- 90-	A-20 A-28	W9NYW W9YGR	2501-23- 44- 1567-19- 33-	A-17 A- 7
W9NMY	5985-28- 87-	À20	W9JIT	3272-22- 60- 2501-23- 44- 1567-19- 33- 885-12- 30- 270- 9- 12- 45- 4- 5- 51-	A- 8
W9RBR W9TLC	5929-27- 88- 5329-20- 74-	A-18 A-14	W9ZKW W9YQO	270- 9- 12- 45- 4- 5-	A- 6 A
W9TLC W9KZV	5326-30- 71-	A-15	W9ZLF	103-	
W9QKL W9DWQ	4930-17-116- 4128-26- 66-	A-10	W9PYH* Phone	51-	
WORAO	4128-26- 66- 4125-21- 81- 3990-24- 67-	A-33	W9YQN	31000-62-250-	B-40
W9OQZ W9UXO W9FXW	3990-30- 67-	A-36 B-12	W9THS9 W9HRP	1250-20- 26- 15- 2- 3-	A- 7
W9FXW	3920-35- 56-	B-10		10- 2- 0-	
W9TZQ W9KWU	3738-26- 60-	B-11 A-14	Michigan W8QDU	58528-59-496-	B-35
W9EPW	3623-21- 71- 3375-27- 51-	A12	W8RMH	58528-59-496- 58072-58-401-	A-39
W9QBA W9VQE	3256-22- 56→	A-12 A- 7	W8OQF W8BCV	54312-62-439- 53863-61-444-	B-40 B-40
W9ASF W9TAL	3107-22- 58- 3000-20- 60-	A-7 A-25	W8BWC	35092-62-285-	B-33
W9END	2875-25-46-	A-10 A- 7	W8HUD W8SCW	28470-52-220- 25168-52-243-	A-35 B-38
W9TNZ	2550-24- 43-	A-15	W8DAQ	23230-52-171-	A-35
W9MRQ W9VGQ	2331-21- 56- 2236-26- 43-	B7	W8JVI W8JVI	21560-55-198- 19148-44-228-	B-25 B-24
WORFJ	2200-20- 44-	A-13	WSIFT	I9372-58-167 →	B-30
W9NVW W9DXL	1876-19- 40- 1573-17- 37-	A-12 A- 8	W8QIZ W8CUP	18973-43-179- 17453-39-179-	A-30 A-32
W9VLT	1120-14- 33-	A~ 9	W9AEW/	8 16380-56-117-	A-40
W9AGV W9CEO	882-14- 31-	A-11 B	W8KPL W9AAO	10950-40-110- 10158-43- 95-	A-23 A-26
W9ECD	840-14- 25-	A- 5	W8SQQ	8850-30-121-	A-39
W9CZS W9HQH*	680-20- 14- 680-17- 20-	A- 6 B- 2	W8RRW W8DDJ	7286-29-107- 6750-40- 68-	A-35 A-24
W9BIN	495-11- 18-	A- 8	W8LEC	6018-48- 63-	B
W9JVC W9CHD	240- 8- 12-	A- 1 B- 2 A- 2 B	W9VJD W8OAF	5472-32- 86- 5184-32- 83-	B-15 B-24
W9DSO*	240-10- 12-	B- 2	W8NUV	5180-32- 63-	A-11
W9ZSS W9ARN	160- 8- 10-	A- 2 B	W8SZW W8SNM	4582-26- 71- 4500-24- 77-	A-26 A-13
W9UIN W9UN	113- 5- 9-	A- 2 A- 5	W8RXY	4174-21- 89-	A-13 A -7
W9NN	84-6-7-	15-4	W8QFH10 W8TNN	4000-32- 64- 3610-32- 49-	B-15 A-17
WOLZ	68- 5- 6- 53- 3- 7-	A- 2 A- 4	W8EGI W8ROF	3395-28- 49-	A-13 A-22
W9QLZ W9BAY	30-3-4-	A- 4	WODVI	2185-19- 47- 1608-12- 68-	B-12
W9AKV W9GGG*	30- 3- 4- 2- 1- 1- 55-	B	WSTCY	1550-20- 32-	A- 9
Phone			WSTCY WSFTW WSSWA	1292-17- 38- 1240-16- 31-	B- 3 A- 8
W9NDA	23790-61-196-		MSDM	986-17 29-	B~ 6
W9DKU W9CIU	21775-61-223-A 3100-31- 50-	B-33 B-10	W8DBS W8TVK	713-15- 19- 595-14- 17-	A A-14
W9JSI	924-21- 22-	B~ 7	W8TLL	540-12- 19-	A- 6
W9OAW W9MOO	845-13- 26- 306- 9- 15-	A- 6 A- 6	W8FXB W8HAN	435-12- 15- 425-10- 18-	A- 4 A-13
WORYS	123- 7- 7-	A- 4	W8QHA W8TMQ*	250-10- 10-	A-13 A- 7
W9QWM* W9ZYP	90~ 6~ 6- 75~ 5~ 8~	B-11	W8PUF*	36- 6- 6-	
W9CQI	63- 5- 5-	A- 4	W8MQT*	2-	u .u
W9ARN W9MKS	63- 5- 5- 56- 4- 7- 40- 2- 8-	B A- 4	Phone W8JAH	17934-61-147-	B-32
W9ATA	30-2~6-	A- 9	W8EMP	9246-46-102-	B-40
W9YBY W9NN	23- 2- 5- 18- 2- 4-	A- 3 A	W8NNF W8DOO	7172-44- 82- 920-20- 23-	B-16 B- 8
W9NE	15- 2- 3-	A 5	W8RXY	200- 8- 10-	A
W9CFV* W9TLB	4- 2- 2- 2- 1- 1-		W8QGZ W8CUP	126- 7- 9- 30- 3- 4-	Ã
W9UZ*	1- 1- 1-		W8MQT*	35-	
Indiana	*****		Ohio		
W9UM W9UYP	50589-63-404- 40875-50-327-	B-38 A-38	W80FN	96798-62-626-	A-40
W9KBL	36401-51-288-	A-40	W8JIN W8NLQ	76125-58-525-	A-39 A-40
W9ENH W9ENH	32640-51-256- 22000-50-177-	A-35 A-24	W8HGW	63425-59-430-	A-35
W9AET	21019-59-143-	A-20	W8SMC W8OYI	49518-58-355- 45500-56-325-	A-40 A-38
W9YB8	19596-46-215- 19253-51-151-	B-26 A-31	W8ROX	38037-47-320-	A-40 B-24
W9CNG	14060-37-152-	A-30	W8NOE W8RSP	29700-54-277- 27948-51-282-	B-30
W9AMM W9EJA*	11546-46-126- 9840-40-123-	B-26 B-36	W8SJF	26244-54-246- 24224-52-274-4	B-33
W9WCE	591 6-34- 87-	B-11	W8MOA W8DAE	23940-48-200-	A-28
W9CKP W9ZYK	1650-22- 31- 1428-21- 34-	A-12	WSCED	23836-59-202-	B-19
W9AB	1395-18- 31-	A- 4	W8NHO W8TDN	23690-46-207- 22027-53-184-	A-38 B-35
W9NVA W9EUP	840-14- 24- 468-11- 17-	A- 6 A- 6	W8REN	21000-40-217- 18720-52-180-	A-39 B-33
W9QLW	245- 7- 14-	A- 5	W8BMX W8IEH	18681-49-153-	A-24
Phone	4770-30- 81-	T) 09	W8ORM	18681-49-153- 18585-36-207- 15570-47-125-	A-33
W9UTL W9WVK	3564-33- 54-	B-23 B-12	W8EIU W8LVH	15180-46-165-	A-19 B-22
W9DJU W9HFB	120- 6- 10- 84- 6- 7-	B B- 1	W8QKQ W8SIY	13110-38-138- 12870-33-156-	A-39 A-31
W9GWL*	42-3-7-	D- I	W8QXM	12642-49-130-	B-17
	(Cont	inued (on page 106		

(Continued on page 106)

Would YOU spend five minutes

on the improvement of your station?

Naturally, every wide-awake amateur is always looking toward obtaining better equipment. You are to be especially congratulated, however, that your interest has led you to read about these three outstanding instruments. Five minutes will suffice to tell you about them and the rest is up to you.

When you buy new equipment, your first considerations should be Quality and Performance — see that it provides what you want — and then look at the price tag. These Meissner instruments will not become obsolete — they will always be vital parts of your station equipment, no matter how much you expand in the future. They are your guarantee of success in this grand game.

MEISSNER SIGNAL SHIFTER

Since its introduction two years ago, the Signal Shifter has become the standard unit for reliable ECO operation. Over 1200 units sold to discriminating amateurs. Provides remote frequency control with crystal quality and stability. Self-powered, voltage-regulated, temperature-compensated, ceramic-insulated, precision-tuned — full scale coverage on any band. Especially designed for either CW or Phone operation; built-in keying filter. Complete, ready to operate, except tubes, only \$44.95 Net.

MEISSNER SIGNAL BOOSTER

A new instrument that has proven its merit in a short time. Used ahead of any receiver, the full frequency coverage of 1600 to 31,000 ke with a gain of 40 DB insures maximum sensitivity on any band. Illegible or inaudible signals are brought up to clearly-readable volume and clarity. Provides two stages of super-gain RF amplification using 1852's. Large linear-scale dial, four bands. Completely self-powered; assembled, aligned and ready to operate, except tubes, only \$38.25 Net.

MEISSNER MC 28-56 CONVERTER


For outstanding performance on the 5 and 10 meter bands, this versatile unit is unexcelled. Operates as a converter with an output frequency of 7 MC to be tuned in on any receiver. Arranged for use of separate high-frequency antennas, automatically switched as bands are changed. Three tuned circuits, high-gain tubes, precision-tuned with ceramic-insulated condenser. Voltage-regulated for maximum stability. Completely self-powered, assembled, ready to operate, except tubes, only \$41.25 Net.

TIME PAYMENT PLAN

Any one of the instruments described above, as well as many other Meissner products, may be easily purchased on the Meissner Time Payment Plan. Ask your Parts Jobber for details or write direct to the address below.







WRITE FOR FREE CATALOG

Dozens of other products of interest to the progressive Amateur are described in the big 48-page Meissner catalog. Send for your free copy at once—just mail a postal card to Dept. Q-5, Meissner Mfg. Co., Mt. Carmel, Illinois.



Station Activities

NEW ENGLAND DIVISION

ONNECTICUT — SCM. Frederick Ells, Jr., W1CTI -The following appointments have been made since the last report. O.R.S.: CCF, IKE, 8MYW/1; E. C. for Hartford: KDK; Regional E.C. for the Connecticut River Weather Bureau Net: CSC. AW. CCF and UE hit the B.P.L. In the A.A.R.S. speed contest, LVQ and UE made 45 w.p.m. rating. MHF joined A.A.R.S. ITI has been assigned WLGQ. GB has the New Haven Club's new enclosed 3.5-Mc. rig on several nights a week, with different operators each night. ES is recovering from three months' illness and is back on the air. TD's new home-brewed 9-tube superhet perks very FB. The Manchester Radio Club will have a Field Day Round-up at the State Trade School, April 23rd. Admission 25¢ to defray refreshment expenses. The March 3rd and 4th ice storm should be a lesson to all of us. Although there was no communication emergency, some sections were without electric power 5 days. Get your emergency equipment ready now. Test it regularly and plan to take part in the A.R.R.L. Field Day this June. Would you like to see more space taken by the Connecticut Section on this page? Send in the dope.

Traffic: W1AW 654 (WLMK 6) CCF 554 UE 378 KKS 374 CTI 133 JXP 124 KFN 117 IKE 74 KYQ 65 TS 56 VB 49 BDI 33 CJD 32 MEC 31 MHF 28 KSJ 26 ES 14 LOC-LMK 12 TD 11 LQK 7 LZR 2 LYQ 27 8MYW/1 94.
MAINE — SCM, H. W. Castner, W1IIE — They're

forming a fine radio club in Lewiston, with LYK taking the lead. I hear much activity between the C.C.C. Camps. KTT was on 1795-kc. c.w. with 125 watts to a T55 final, and received a letter from G6ZR with a fine report; this was at 6:00 P.M. Everyone enjoys the broadcasts from WGAN entitled "Two Hundred Meters and Down." These are really fine. Listen every Wednesday on WGAN, 640 kc., at 7:30 P.M. E.S.T. Don't fail to QSL the station with comments on the program. That new e.c.o. 3.9-Mc. 'phone of ATS sounds fine. The boys who meet on 3.9-Mc. 'phone at noon time sure are interesting. LHA is certainly going places; he never uses over 50 watts, and has worked all districts on 3.9-Mc. 'phone twice in one week and with a good report from K60QE. Carl is new P.A.M. and R.M., and now on the Pine Tree Net. An old-timer is back with his original call. Welcome, Ray, FV. LNI and CRP are on 112 Mc. actively. IQZ is building a fine new rig. LWG has been on 7 Mc. A "G" ham listening in England writes GXY his 3.5-Mc, signals are FB over there. JCT has been transferred to Mass. VF is building a fine new shack, QH is building the rig over. IOQ is back on 7 Mc. HTZ has new modulator. ERO is on 3.5 and 7 Mc. MJR is new Bangor ham. PQ likes to rag-chew on 7 Mc. AID has new 28-Mc. rotary beam. BGQ is on 7 Mc. DLC has an e.c.o. with T20 final. LNY has new modulator. AKR likes 14-Mc. 'phone and c.w. GBV put a motor on his rotary beam. EBJ has a 35T on his 28-Mc. 'phone. AQL has been on 14-Mc. 'phone. UP rebuilt his crystal osc. LBX, AID, LEV, LVJ, HTZ and LNY have quite a time on 28-Mc. 'phone at night for local rag-chewing. DAS sounds fine with those HF100's in the final. DHD is using 812's in the final. AUC has a signal shifter and 812's in the final. AWN is heard on 3.9-Mc. 'phone. JUV has a nice 3.9-Mc. 'phone signal. LIP has been on 3.9-Mc. 'phone with 20 watts. MNI is new Calais ham with 70 watts on 1.75-Mc. 'phone. FIV is still rebuilding. LRP went skiing over on Mt. Mansfield, and took the lefthanded bug and a 28-Mc. rig; they tell us he was a grand sight coming down the mountain with the key in one hand and the rig in the other! KSS is giving 3.5 Mc. a try. We are mighty glad to welcome CFO, KOU and the other A.A.R.S. boys as League members. LWG has been trying 7 Mc. for a while. We hear MDG on 3.5 Mc. OR is quite active on 3.9-Mc. phone. MLP is on at East Boothbay as the first ham there, we believe. There are several Official Broadcasting Stations in Maine, and the messages are most interesting: IIE 3597 kc. 6:30 p.m. week nights; INW 3750 ke, at 8:30 P.M. Mon. and Wed. and 3597 ke. Fri. 8:30 P.M.; VF 3564 kc. 1:00 P.M. Mon. and Fri. and 7128 kc. Sat. 1:00 P.M.; IQZ 3596 kc. 8:30 P.M. Mon., Tues., Wed. and Thurs., 10:30 P.M. Fri., and 7:00 P.M. Sat. and Sun.; LHA 7008 kc.

12:15 p.m. Mon., Tues., Wed., 7236 kc. at 5:30 p.m. Thurs., Fri. and Sat., and 7236, 3618, 3961 kc. beginning at 3:30 p.m. on 7236 kc. Sun. BWS is visiting APR; Bob used to live in Lewiston but is now with R.C.A. in Caracas, Venezuela. LCV has been transferred to Maine A.A.R.S. Welcome, Irving. BTA has been called to active duty at a Naval Radio station. The ham ranks will sorely miss you, Bill. A Maine A.A.R.S. hamfest was held at KOU in March, with 12 members present and a swell time as usual. KTN, new A.A.R.S. member, is doing fine.

Traffic: W1IIE 91 LHA 191 GXY 13 LRP 161 LML 75 AFA 1 INW 89 LIC 45 LMQ 11 LER 24. A.A.R.S.; W1AMR 202 BTA 63 CFO 156 EFR 48 FAP 231 GE 72 GHT 27 GVS 174 IJF 43 IOM 13 IST-KMM 41 KOU 381 KTN 56 LAP 75 LIC 57 LML 140 LMQ 5 LCV 20. N.C.R.; 280

EASTERN MASSACHUSETTS - SCM, Frank L. Baker, Jr., W1ALP - I wish to thank all of the members of the Section that elected me S.C.M., and I hope that all will continue to cooperate as they have in the past. Let us make this Section bigger and better. My address is 21 Colby Road, North Quincy. GAG also wants to express his thanks to those who supported him. JK has old call (formerly FGA). KJ is working on new speech unit. BHW made Class II O.O. Welcome to new brother op's MNU and MOP in Cambridge, JXU has daily schedule with ATS. GOU completed W.A.S. on 28 Mc. HUV is doing fine job as O.O. JDG is still working DX and usual YV's. LZW has new skyhooks for 3.5 and 112 Mc. LMB and LTC now have Class A and are on 14-Mc. 'phone. LEU is working on new dual 4-element for 28 and 14 Mc. FHW put in Class B. KQN worked HA8B for new country on 14 Mc. IN is working on e.c.o. for 56- and 28-Mc. 'phone. AKY has schedule with KC4USC. BVL moved to Beverly. ALP is on 7 and 3.5 Mc. and glad to QSO with anyone; the RME-70 is working FB, ELP has fine signal on 112 Mc. with f.m. transmitter. SS is making FB progress with Emergency Net on 112 Mc.; has 25 stations now, CZV is on 112 Mc. as well as 28 Mc, GZ is on 112 Mc, KAO put on swell midget hamfest, good prizes and demonstration of f.m. receiver by CTW, Field Day this summer will go over big, with all the portable rigs coming on. BBM hears 224-Mc. receiver S9 four miles. KNW is putting big rig on 28 Mc. with beam. UX gave the ring for double modulation soon. RH is on 112 Mc. with strong signal. M.A.K. club visited Hi-Q Club of Lynn; pleasant evening. HUP in Weston is on 28 Mc. MEU and EAU are rebuilding. BYY is rebuilding for 56 Mc. EHT is building 200-watt final for 56 and 28 Mc. EKT is now e.c.o. on 56 from 1.75-Mc. e.c.o. GCU is working on new superhet. BHW is back on 3.5 Mc. KTE would like to hear from active hams in vicinity of Parkway Radio Ass'n. LQQ has new e.c.o. on all bands. WV worked R. I. for 44th state on 28 Mc. KH built f.m. converter in Mar. QST; it works FB. JNU has a pair of HK-24's for 112 Mc. AAR visited hams in Providence.

Traffic: W1EMG 169 LQQ 74 HWE 50 FWQ 35 LQV 26 WV 11 SS 8 LO 1 JCK 311 (WLGV 54) JJY 107 LWH 289 AKS 304 EPE 278 JSM 328 BDU 122 KTE 5 BB 11 KH 36 JNU 8 QW 26 AGX 42 AAR 129 KZT 72 KCT 190 FSL 49. (Jan.-Feb.: W1JJY 283.)

WESTERN MASSACHUSETTS - SCM. William J. Barrett, W1JAH -- EOB made the B.P.L. again. Nice going, Vic. A contact with JAH on 1.75 Mc. made five bands for EOB's rig. BIV finally finished his emergency transmitter. JAH added preselector and built 100-kc. standard and monitor to keep tabs on the e.c.o. which now has 11 feet of bandspread for 3,5-Mc, c.w. band. IOR reports C. MS. A.A.R.S. 'Phone Net in full swing. BKG finished bandswitching 807 buffer. FOI is doing swell job tying in the W.MS. 'Phone and C.W. Nets. BVR has vibrator power supply for receiver now, giving him complete station operation independently powered. DCH worked W6, W7 and K4 on 3.5 Mc. with 25 watts. AJ resumed schedule with NY1AA and had visits from MGE, IIP, MJP, JMH and LPO. BNL moved station up from cellar. COI worked K4USC twice for half-hour QSO, KJO is pounding brass on 14 Mc., and finally got Idaho card for W.A.S. LLY is new Emergency Coordinator for Leominster. How about some nominations for E.C. from the rest of the clubs in the Section? DCH reports KIK, LQS, AUN,

LDI and DKX active on 112 Mc. in Fitchburg. LLN worked three K6 'phones on 28 Mc. Nice work.
Traffic: W1EOB 503 BIV 257 (WLGN 63) JAH 199 (WLGH 22) IOR 125 (WLGJ 17) BKG 76 FOI 67 BVR 66 (WLG 112) DCH 23 AJ 5 BNL 2.

NEW HAMPSHIRE - SCM, Carl B. Evans, W1BFT-DMD - The fifth mobilization of the N. H. Emergency Net was held on Sunday, March 3rd, with 54 operators at 42 stations covering 30 different communities. The following stations have a perfect record for participating in all five tests: BST, CEA, DMD, FTJ, HGV, IDY, ITF, 1UI and KMH. Congratulations, and we only wish that the list were longer. ANS deserves special credit during our recent test, as he was the only station to check in on all four nets. FB, Georgel! Those checking in on three nets included DMD, FTJ, LVK, FX and JDP. The following checked in on 100% emergency power: IVU/1, IUI, DUK and AXL. Our next test will probably be held in early fall (Sept.), but more dope on that later. There has been some talk of an all N. H. QSO party. Your S.C.M. would like comments and suggestions concerning this. Tentative plans call for using all bands, with opportunity to work the same station on different bands, possibly combining this party with our next mobilization next fall. Let's hear from you fellows. What do you think of the idea, pro and con??? And don't forget, in case of flood or other emergency this spring, get on and check in on N.H.E.N. Look for the nets on 1840, 3735 and 3840 kc. (7200 in daytime if 3.5 Mc. goes dead). The M.V.A.R.A. initiated a new member, KMC. CPM now has Class A ticket. LTD has done well on 14-Mc. c.w., knocking off AC4JS and J2KN. MIP, new ham in Concord, is on 3.5 and 7 Mc. with about 30 watts input to an RK25. LVG is rebuilding with a pair of 61.6's in final. BST has been scheduling a K6 regularly for some time on 28 Mc., handling traffic between two young boys in his town to their mother, who is in Hawaii. FB! KLV has new Meissner Signal Shifter. The Manchester Radio Club has started some interest in 112 Mc., and it is expected that several stations will be on there shortly. Plans are being made for a 112-Mc. station there at the tower, which should be an excellent location for ultra-high work. IVU is building some 112-Mc. equipment and making provisions for frequency modulation. AWU has built a 100/1000-kc, frequency standard in his receiver to keep his e.c.o. in the band.

Traffic: W1FFL 558 KIN 312 BFT 138 JDP 94 GMM 76 TA 68 ANS 66 FX 65 IP 52 JBA 51 JGI 50 KBU 42 CMR 40 JKH 39 GEY 28 HGV 25 KKQ 18 CEA 17 IDY

16 HXJ 9 HTO 6 HFO-GVJ 5 EAL 3.

RHODE ISLAND -- SCM, Clayton C. WIHRC - Let me correct an error which was made in the new officer line-up for the Providence Radio Ass'n for this year. As it was given to me, KZN was one of the newly elected members of the Board of Directors. It should have read HJB where it did read KZN. Our apologies all around - sorry - entirely unintentional. We are in receipt of a fine note from MNC, Bob Hartley, Saylesville, who received his ticket, Feb. 13th and, with his 6L6-809 75watter and SX24 Defiant, has worked the 1st, 2nd, 3rd, 4th, 8th and 9th Call Areas for a total of 17 states. LWA is new O.R.S. HJB had B.C.L. trouble from 112 Mc., and found small padding condensers costing 9 cents each were just as good for wave traps as the midget variable experimental type costing 50 cents each. JEZ has been working 3.9-Mc, 'phone with his emergency rig. The AQ bowling team trimmed the P.R.A. team, as is their usual custom. BVI, LJO and JNO came up from Newport to the hamfest at the Stone House in Scituate, where Glenn Browning gave a talk and demonstration of frequency modulation reception. The hamfest had an attendance of about 140. Clam chowder was the pièce de résistance. JNO has been playing with freq. mod. receivers.

Traffic: WIINU 299 GTN 199 LAB 160 INT 158 LDL 119 KYK 105 AOP 56 BOY 54 CPV 53 KOG 50 IEG 49

KIV 29 KZN 26 HRC 16 LWA 12 KKE 9.

VERMONT — SCM, Clifton G. Parker, W1KJG-KVB returned to St. Albans and is operating on 3.9-Mc. phone, besides doing some experimental work on 112 Mc. LRL was visited by LRP and XYL. LII is going places on 14 Mc. KOO has portable rig to keep contact with Section during his summer's work. KTB works into N. H. A.R.R.L. Net, and gets on 3.9-Mc. 'phone occasionally. BJP, KJR and friend, CUN and gang of old-timers and newcomers in Barre area visited KTB. KJR and CBW have branched out to 1.75-Mc. 'phone. MCQ is obtaining FB DX on lowpowered 1.75-Mc. 'phone, and will have full Utah rig on the air shortly. JRU is rebuilding and has obtained FB7X receiver. JZF is also rebuilding. DQK is on 112 Mc. BLC is on 28 Mc. KEP entertained IEQ and GZL over week-end. MJU, one of our newcomers, is consistently on the air, and think some of the Ot's better watch out for him in the com-

ing contests. AVP has new 56- and 28-Mc. receiver and transmitter running 81/2 watts input and using beam antenna. GAN suffered an injury to his hip, keeping him off the air for some time; he is reported improved and has been heard occasionally. CGX is handling some traffic. CBW was appointed S.N.C.S. 6 in Vermont A.A.R.S., to fill vacancy caused by resignation of JRU. F.S.V. is commencing to pile up traffic totals once more. BNS is busy with A.R.R.L. Net and completing final of rig. JVS and KJR are working on 28-Mc. 'phone outfits. AEA is proud father of new YL operator. LWC, very active newcomer, uses 6L6G crystal osc. and Haynes Clipper receiver. BLC now has 1/2-kw. rig using pair of '03A's in P.P. and has new Skyrider Defiant receiver. LVO completed new 6L6G "QSL Sixty" per recent QST, and reports FB results. (That's a neat unit around which to make up your emergency-powered outfit, too!) KUY acquired Class A ticket. KWB is building an e.c.o. unit around an 89. KJG is remodeling flea-power portable 'phone for a.c. or 6 volts d.c. operation. Be sure to check on your A.E.C. registration and, if it was issued prior to December, 1939, reregister at once. Forms may be obtained from your S.C.M. or from KOO, FPS, or JVS.
Traffic: W1AVP 7 BNS 60 CGX-DQK 6 FSV 153 KJG 98

KOO 47 KTB 98 KWB 10 LRL 29 MJU 31.


HUDSON DIVISION

EASTERN NEW YORK - SCM, Robert E. Haight W2LU - KWG on 3742 and 3510 is doing a swell job. MHW worked Colo., Kansas, Fla., Calif., Texas and Wis. on 3.5 Mc. with single 6L6G crystal osc., 25 watts input. EZO covers Mt. Vernon for traffic. ISJ reports activities with N.C.R. MIY, YL in Albany district, comes to aid of our Section as a prospective O.R.S. "Dot's" rig is 6V6G crystal osc. with 6NT6 doubler and RK39 final running 11 watts input on 7 Mc. BEW is on E.N.Y. State Net of A.A.R.S. MHW reports KXF and BLU are on 1.75-Mc. 'phone. Ex-W8BHW, waiting for W2 call, is now at Scarsdale on 1907 kc. DVC, O.P.S. is overhauling for much activity this spring. LLU is heard with a swell signal on 3.5 Mc. SZ is operating mostly on 3.5 Mc. MWE is new ham in club. HUV is still active on 112 Mc. JZG is on 3.5 and 7 Mc. with single 6L6. HNH is operating portable in Kingston. LSD reports F.T.S. first anniversary party a grand success. MUB wants to be O.R.S.

Traffic: W2KWG 127 LSD 148 MHW 81 LU 66 EZO

56 ISJ 6 MIY 4 BEW 2.

NEW YORK CITY AND LONG ISLAND - SCM, Ed. L. Baunach, W2AZV - MT and WD are new O.R.S. FF is now one of the benedicts and is at new QTH: 3939 Hill Ave., Bronx. HY is at new QTH in Flatbush, operating on 3.9-, 14- and 28-Mc. 'phone. HNJ is using plug-in type oscillator units, and finds they work FB. LID is boosting power to 150 watts. MLE installed a noise limiter on his receiver; a W6 was contacted on 3545 kc. using 35 watts input. LZR rebuilt rig using a pair of TZ20's; so far the B.P.L. has been made every month this year. LGK is now using a 41 crystal oscillator to drive his P.P. 45's with 12 watts input. BYK has two new 8JK's. WD has all new National equipment, NTX30 and NSM. LWB and MEI helped AEU put up his new antenna. KYV finds the high end of 7 Mc. alive with traffic at noon. PL moves his traffic on the F.T.S. AXZ is looking for N. Mex. for W.A.S. LWE is getting out on 7 Mc. FAQ worked K6QUJ on 7058 kc. with 25 watts input. HGO is having a difficult time keeping his 7 Mc. schedules going. 9KJM/2 has portable-mobile rig working on 28 Mc. LYG is working DX on 7 Mc. with low power, B.C.L. QRM has driven LVB to 7 Mc, from 1.9-Mc. phone. CEN is using a pair of 52's on 112 Mc. ADW manages to work across the L. I. Sound regularly from Riverhead on 112 Mc. APM is giving 112 Mc. a try. Although away on business, LR managed to operate portable in Hartford and handle traffic. DOG's operating hours are now from 6:30 to 7:30 every morning. SC transmits code speed practice on 3510 kc. every Tues. and Fri. at 8:30 P.M. E.S.T., starting at 15 w.p.m. and going to 45 w.p.m. by 9:00 P.M. CHK has a tough time keeping his A.A.R.S. phone schedules through the QRM. Although away from the Section, JBL sends his report every month. JGC has new low-power rig. BGO did some snappy handling of N.C.R. traffic during the ice storm. ITX had to keep his schedules with his battery-operated rig for three days because of complete power failure in his area. EC is a new member of the Section Net. MT is handling Trunk Line "C" in place of (Continued on page 104)



GET ON 2½ With The New TR-112 TRANSMITTER-RECEIVER

A powerful station \dots not a toy

TRANSMITTER

6E6 or RK-34 push-pull Resonant Lines for stability

6V6's Class AB delivering 13 watts for abundance of modulation

RECEIVER

6J5GTX super-regen. detector with panel sensitivity control

6J5GT plus 41 for real

modulation P.M. dynamic speaker
All neatly arranged in a 15x7x6 inch cabinet for tucking into your caror desk. Amateur Net Price \$39.75

See it at your dealer, Write for literature

RADIO TRANSCEIVER LABORATORIES
8627 115 STREET RICHMOND HILL, NEW YORK CITY
CABLE ADDRESS: "RATRALAF", NEW YORK



(Continued from page \$1) 7L7

Triple Grid Amplifier

Direct interelectrode capacitances with RMA shield M8-308 connected to cathode and base shell.

TOOLS TO THE TIME WHEN MINUTED	
Grid to plate	$0.01 \mu\mu fd.$
Input	8 μμfd.
Output	6.5 µµfd.

Operating Conditions and Characteristics

	Operating Conditions and Characteristics			
	Heater voltage	6.3	6.3 volts	
	Heater current	0.30	0.30 ampere	
	Plate voltage	100	250 volts	
Suppressor voltage Tied to cath			l to cathode	
	Screen voltage	100	100 volts	
	Grid voltage	1	1.5 volts	
	Cathode bias resistor	125	250 ohms	
	Plate current	5.5	4.5 ma.	
	Screen current	2.4	1.5 ma.	
	Plate resistance (approx.)	0.1	1.0 megohm	
	Mutual conductance	3000	3100 umhos	
	Grid voltage for cathode current cut-off	- 4.5	6 volts	
	~		(approx.)	

Strays %

To prevent wearing out the December issues of QST, tear out the indices and paste them up in a scrapbook. — W9QLC.

Neat panel labels may be made by typing the label on a piece of white paper and fastening it to the panel with a piece of transparent Scotch tape over the label. — W5DLZ.

NCR Notes

(Continued from page 64)

During the training cruises, NCR men man the Navy radio station (NAJ) at Great Lakes, Illinois, for the purpose of maintaining communication between the ships and the District Headquarters, which are located there. Duty at Naval Reserve air bases in the District is also available from time to time and is eagerly sought after.

Recently, a number of NCR men in this District have had an opportunity to request active duty in the regular Navy, as Naval Reservists and on a temporary basis. Some are taking special training prior to service with the Fleet, while others are on duty at shore radio stations.

Radio amateurs in any of the States listed above, who are between the ages of 17 and 28 and in good physical condition, and who are interested in enlisting in the NCR, may obtain information on this subject by writing to the Commandant, Ninth Naval District, Great Lakes, Illinois.

W2JST

Your CALL LETTERS on gleaming black PYRALIN. White inlaid letters 13%" high on 214" x 6" plate. 75 cents each, 2 for \$1.25 postpaid. R. A. WATERS, W2JST, 240 Valley Road, Montclair, N. J. Also special sizes and wordings. Send layout for price.

NEWEST AND BEST



EVER BUILT

Own it for only \$14.75 down!

RCA TUBES

America's largest stock RCA transmitting tubes, A few best sellers listed below. If we do not list the tube you want, just ORDER it . . . we HAVE it!

803	\$28.50	811	\$ 3.50
805	13.50	812	3.50
806	22.00	813	22.00
807	3.50	814	17.50
808	7.75	866	1.50
809	2 50	866A	2.50
810	13,50	872A	11,00

WRITE for Newark's HAM CATALOG

84 pages, fully illustrated. Thousands of items for the Ham. Sets, parts, accessories, and supplies. Time Payment_details_included.

EASY TERMS 10% DOWN

Order direct from this ad. Send 10% down payment with you order. Add 6% carrying charge to balance and divide into equal monthly payments, up to 12, providing no payment is less than \$5. Include ALL sets and parts you need. We ship immediately upon credit approval. It's EASY to pay the NEWARK wayl


THF AR-77

> BY RCA

 \star PRICED AT


\$147.50 COMPLETE

WITH 8-INCH SPEAKER



Only RCA offers all the features of this fine new receiver . and NEWARK offers you a chance to own one on these EASY TERMS! The features include Dual RF Alignment, POLY STYRENE INSULATION. Lower Circuit Noise, NEGATIVE Calibrated Band Spread, ACCURATEW DIAL RESET, Variable Selectivity, IMPROVED IMAGE RESET, Variable Selectivity, IMPROVED IMAGE vision for DIVERSITY RECEPTION with two or standard specifications. standard specifications.

SEND DOWN PAYMENT WITH YOUR ORDER. SEND DOWN PAYMENT WITH YOUR ORDER, Add only 6% carrying charge to balance, and divide into any desired number of equal monthly payments month plan. And before you know it, you OWN the finest set RCA has ever built!



RCA TEST EQUIPMENT

Available on Newark's Easy Terms when your order totals \$50 or more.

No. 151, 1-inch OSCILLO-SCOPE, complete..... No. 151–2, 2-inch OSCILLO-SCOPE, complete..... No. 155, 3-inch OSCILLO-SCOPE, complete

No. 150. Electronic Sweep Oscil-

No. 150. Electronic Sweep State lator, complete.

Send only 10% down payment with any order of \$50 or more, add 6% to unpaid balance, and divide into equal monthly payments of \$5 or more.

Newark "Scoops 'Em" Again With this NEW Condenser Bargain

Newark's massive buying power enables us to continue these astonishing values in face of rising costs. Over 50,000 of these condensers already in use, by satisfied amateurs. Get yours now.

Miles of your live in the property of the prop

Never before offered . . . and probably never again, Hurry. 4 mfd.

3000 v. DC Size 4 1/8 x 3 1/4 x 3 1/8 Weight 2 3/4 lbs. \$3.75

Oil Filled . . . Oil Impregnated



\$39.95

63.95

Electric Company 323 W. MADISON ST. CHICAGO, ILL. Dept. Q

(Continued from page 101)

IOP. KJY is building new 100-kc. standard so he can keep up his O.O. work and give some real accurate frequency checks. APZ is also one of the benedicts. ECR has a 75-foot steel tower with a three-element Mims on top. BVE can be heard on 3.9-Mc. 'phone. The Suffolk Amateur Radio Club is now affiliated with the A.R.R.L. DOG is the secretary and welcomes anyone interested in amateur radio to attend their meetings. It is the only active radio club in Suffolk County, JOZ is now president and LXD secretary of the Tenmen Radio Club, The Queens Radio Amateur Club is looking for new members; interested operators living in the vicinity of Ridgewood should get in touch with LPJ, The Fisherman's Net on 1.75-Mc. 'phone is on every day at 12:30 P.M. E.S.T. It is mainly set up for rag-chewing, and anyone on that band is welcome to join in. Any stations desiring schedules on 3.5-Mc. band should look for the Section and Emergency Net on 3710 kc. every night at 8:30 p.m. E.S.T. DBQ advises all holders of 1940 A.E.C. registration blanks to fill them out and return them to Headquarters. It is not necessary to have complete self-powered equipment to join the A.E.C., and all active operators are wanted and will be needed in time of an emergency in the Section. EVA has been studying for a commercial ticket; he hopes to soon be active on 7090 kc.

Trailie: W2SC 764 ITX 602 (WLNW 300) PL 502 LZR 348 MT 237 LR 204 KI 167 DBQ 159 (WLNB 244) HMJ-LPJ 146 PF 72 AXZ 66 AZV 50 WD 43 LGK 32 CHK 30 MLE 23 KYV 22 BGO-LYG 18 AEU 17 LR/1 13 FAQ 12 EC 11 9KJM/2 10 2AZM 9 GDF 8 IRC 7 CIT 6 LBI 5 ADW 4 AA-BDR 3 JVX-BMG-DOG-HBO-HGO-HNJ-IGC 2 WLNM 7/GZF (WLNG 67) (LGK 24 Dec -Jun)

JGC 2 WLNM 7/GZF (WLNC 67). (LGK 24 Dec.-Jan.) NORTHERN NEW JERSEY — SCM, Pat Jessup, W2GVZ - Asst. SCM in charge of Emergency Coordination, Les Bagley W2JMX - R.M.'s: BCX, BZJ, CGG, nation, Les Bagiey WZJMX — R.M. S. BCA, BZJ, CGG, GVZ, P.A.M.: HNP, Section Net freq.: 3630 kc. New appointments: E.C.: CEJ, Linden; CQD, Roselle; FQK, Long Branch-West End-Elberon; JME, Plainfield. New A.E.C. registrations: AGM, ASB, CEJ, CQD, EUJ, FUP, ICG, ISW, JLL, KZG, LEK, MDP, MEO, MDZ, QD. FB, we need lots more. Effective at once, all applicants for O.R.S. and O.P.S. will serve a two months' period of probation following the qualifying test before the certificate will be issued. Regular monthly reports will be expected during this period. Les. JMX, is getting bow-legged from running around the Section recruiting E.C.'s and organizing things in general. For any information, inspiration and advice on A.E.C. matters, call on JMX. He is doing a grand job, and needs your cooperation in putting our Section out in front. CGG says that the Livingston Amateur Radio Club has just been formed. MUS has been transferred to W5-land. MOO is active in Ramsey. MWJ is new opr. at Tenneck. GVZ is alternate to BZJ on T.L. "A." Ten pounds of brand-new relief opr. came to JME's shack. Congrats. GKX and his livewire Woodbridge Twp. gang are grinding rocks for a lowpower net on 1896 kc., building emergency-powered 112and 1.75-Mc. jobs and learning how to operate if the pinch should come. KRH, working in Chicago, expects a W9 call soon. BNU, having finished remodelling his shack, is working on a 28-Mc. beam. 112 Mc. will soon see EQS. KVT and CIO. KSZ is going to try 224 Mc. LYL grabbed his first K6 on 28-Mc. 'phone. Working KC4USC with a '10 osc. for his 61st country is nice going for EQS. CIO tied the knot and moved to Ridgefield. KVT is going on 28-Mc. 'phone. MKV enjoys N.C.R. work. LDB at Fort Hancock joined A.A.R.S. MLM flew home from school for W.A.S. Party and worked as far as Oregon on 50 watts of 1.8-Mc. 'phone. Passaic and Garfield are going in for 112 Mc. with transceivers at KIN, MKT, MRN, MLV and MOP. The score at MOP in a month's time on 7 Mc. with 1/4 kw. was 35 states worked, MRI operates MRQ for the Passaic High School Radio Club on 1.75-Mc. 'phone. The J.S.A.R.A. is getting set for the next F.D. AIW worked AC4YN and KC4USC. HWX is experimenting with freq. mod. A battery-operated e.c.o. is under construction at FQK, the new E.C. at Long Branch. FZY is hopefully building an e.c.o. push-button-controlled rig for five-band operation. JUU is now helping the rig out with an indoor skywire. GRG qualified twice for Class I O.O. AOG is an expert on magnetic recording. MRJ is shifting to 7 Mc. LWD is preparing for Com'l ticket. Another successful 112-Mc. station is HNA. HLC is building new shack. DVU is getting out FB on a 34-wave skywire on 3.9 Mc. KHA, LRB and MKW are on 112 Mc. in Bayonne. MKW also substitutes for KHA in N.N.J. Traffic Net on 3.5 Mc. Shed a tear for ARB, BMK, GT, TP, VY and others who lost from one to four elements on their rotary beams in the March sleet storm. GVZ writes this during the DX contest and wonders how many countries this column cost him. See you at the Hudson Division Convention.

Traffic: **W2**GVZ/312 (WLNI 12) CGG 290 HOP 188 LMN 98 (WLNX 25) MUS 92 KMI 59 JUC 55 BZJ 39 HCO 33 ILE 28 KHA 17 DYO/GHQ-HXI 13 JDC 9 CJX-JRU-JKH 6 CIZ-LXI 5 GFW-IZV-IYQ 4 DVU 3 JUU-MOP 1. (Jan.-Feb.: **W2**CGG 376 KHA 16 MEO 8 CJX 4.)

ATLANTIC DIVISION

EASTERN PENN—SCM, Jerry Mathis, W3BES—3ADE is trying low power (24 watts) on 1.75-Mc. 'phone. We are pleased to announce that 3AOC is out of the hospital and with us again. 3AQN says, "If the gang wants good East Pa. traffic service, look on page 69, March QST, under E. Pa. Traffic Net." 3BIL is looking for new 1.75-Mc. Phone American Emergency Net members, 3BRZ is all set for summer 56-Mc, activity, 3BXE doubled his traffic total, 3EEW is proud of his first B.P.L. 3EFH expects big stuff in the next O.R.S. Party. 3FJU announces a new O.R.S. schedule on 14-Mc. 'phone. 3GYK is trying to corner the market on crystals. 3IPZ is new Germantown call. 3GYY received an S.W.L. card from England, 559X on 3.5 Mc. 3HFE is constructing a 112-Mc. co-axial antenna for F.M. 3HFE is scheduling WTDQ, which is on a training cruise. 3HZK says his local gang is organizing a club and preparing for Field Day. 3IAY is now established at the new QTH with his equipment rebuilt. 3KJ claims three new countries on 14-Mc. 'phone, LY1K, IIJKV and HC2HP. 3QP is taking a pile of traffic from KA1HR, 3RR and 3EEW visited 2JDC at the Columbia Univ. Radio Station. 3GQJ/ 4GQJ is back with us. 8ASW is QRL A.A.R.S. war games. SGV can't see why he is still missing four states after so many years on the air. 8SSA sends nice letter of his activities with the A.A.R.S. 8FLA is plugging along at WLQA. This report is brief due to your S.C.M. getting beat in the DX Contest.

Traffic: **W3**ADE 49 3AQN 59 3BIL 3 3BXE 79 3CHH 7 3DGM 10 3DXC 7 3EEW 595 3EFH 289 3EML 1153 3FJU 3 3FXZ 6 3GDI 10 3GKO 641 3GUB 3 3GYK 18 3GYY 2 3HCT 20 3HFE 13 3HRS 261 3HZK 56 3HZV 13 3IAY 8 3QP 771 3RR 17 4GQJ/3 2 8ASW 250 8ATF 58 8EU 2 8GV 5 8HKS 12 8OML 11 8PAF 182 8QLW 5 8SNZ 7 8FLA (WLQA 37) (Jan.-Feb.: **W3**3RR 22 8PAF 232) (Jan.-Mar.: **W3**8SSA 52).

MARYLAND, DELAWARE, DISTRICT OF COLUMBIA—SCM, Hermann E. Hobbs, W3CIZ—CXL, CDQ: R.M.'s. 3BWT: Chief R.M. BHE says visitors are welcome at W.M.A.R. Club. 1st and 3rd Tuesdays, 7:30 P.M., at 61 Prospect Square. The 1.75-Mc. Emergency Net has been taken into the A.A.R.S. as of Feb. 26th. EQK received an S.W.L. card from Christchurch, N. Z., reporting his 3.9-Mc. signals. GMK is using only 30 watts. BTQ got a nice writeup in local paper on his A.E.C. appointment. 1TC is putting his transmitter into a rack and panel job and has joined the Forty Traffic System. HUM reports AP T.L. running smoothly, with three new members. IEM is going to rebuild higger and better with an 812 final. IMN is rebuilding old rig into rack and panel.

Traffic: W3BKZ 252 BWT 638 CDG 7 CIZ 563 ECP 136 EKZ 2 EQK 12 FSP 108 GYQ 91 ICT 55 IMN 14 HUM 167 CDQ 20 CXL 343 (WLM 3177).

CDQ 20 CXL 343 (WLM 3177). SOUTHERN NEW JERSEY -- SCM, Lester H. Allen, W3CCO — Ass't SCM and A.A.R.S. Liaison R.M., Ed. G. Raser, W3ZI — R.M.'s: 3BEI, 3BYR, 3EUH — P.A.M. 3GNU; Section Net frequencies: O.R.S.: 3700 kc.; O.P.S. 1980 kc. Membership in both O.R.S. and O.P.S. ranks is on the increase. If you are interested in getting lined up, send in your application immediately. The Delaware Valley Radio Ass'n of Trenton announces its Fourth Annual Outing and Hamfest, Aug. 11th, with EUH as Chairman. This affair will be preceded by the 10th Anniversary Party of the Club on Aug. 10th, The Somerset Hills Radio Club announced a complete reorganization with MI and HOH at the helm. Non-members in this vicinity are invited to attend club meetings at HOH's in Bernardsville. GYG has new rig on 28 Mc. FXN has regular schedules with 2CGG and 3BWT. GUS, traveling for a living, reports into the A.A.R.S. between trips. HVO joined the "Y.L.R.L." IFT is new O.R.S. in Pitman. IOW is new call in Trenton. HDW is going to town on the A.A.R.S. 7-Mc. Net; he is now

N.C. 2 The 2nd Annual N. J. State A.A.R.S. Hamfest was held in Trenton, April 14th, everyone having a good time. ZI and CCO aided police in search for lost child on March 7th, after 5-state alarm failed to disclose her whereabouts. ZI operated in Army plane DU-7, keeping in direct touch with local authorities through CCO, who acted as ground contact station on 1880 kc. Amateurs again served their community. IOK is working out FB with 8-watter on 3.5 Mc. AID is on the air with 6L6, after not being heard from since the early c.w. days. Congratulations, Bill. ZI was presented Medal of Honor for 10 years' continuous service in N.J.N.G. at Military Ball held in Newark; Ed is now Communications Chief of the Air Corps squadron. CCC is getting to be some traffic hound; he reports into the O.R.S. and A.A.R.S. Nets five times a week. Nice going, Eddie, CFT is new member of the Delaware Valley Radio Ass'n. Arn, who won a "Gold Bug" for clean-cut fist, is now on 3.9-Mc. 'phone. GQX keeps schedule with his son FMU, who is located in Arizona. CFS is working out FB on 3.9 Mc., the latest achievement being a K6, GCU reports Foreign Broadcasters interfering with 1AW's Official Broadcast's on 7280 kc. If anyone else in our Section is having trouble with this interference, please report it immediately to Headquarters or your S.C.M. CWG and HND are the latest to join the A.E.C. FIS of Phillipsburg reports for the first time, and is anxious to become O.R.S. OQ has cited 24 stations this month for harmonics. Too much cannot be said about this harmonic business, fellows, as the F.C.C. is sending out quite a few "green" tickets. Once again I suggest each and everyone check his transmitter for harmonic emissions. EWK is erecting a new skywire. DNU has been on the sick list for quite a time, but still made the O.R.S. schedules. FB, Charlie. HEO was heard in England and Belgium on 3.9-Mc. 'phone. HES built himself a new 7-Mc. rig. INS has been busy collecting QSL cards for the W.A.S. award; needs only 6 more states. GCU needs only 5 more states for W.A.S. on 3.5 Mc. HOH and HPX lost their beam antennas in the ice storm. ABS, as usual, reports outstanding achievements on 1.75-Mc. 'phone this time, K4EIL being contacted on 2/28/40. FB, Stan. FFE has returned to 3.5 Mc. and 7 Mc. with new rig. IHO, the Official Phone of Salem, needs only 5 more states for W.A.S. on 1.75-Mc. 'phone, HTJ has new final with 400 watts input on 1.75-Mc. 'phone working FB. CFS has a pair of T-40's for 3.9-Mc, 'phone. GAF rebuilt his rig using O3A final. BWF is using an 801 in the final of his 1.75-Mc. 'phone rig, in place of the old faithful 210. IIC has new half-wave on 1.75-Mc. 'phone. HMR completed new 'phone rig, which sounds very good. All O.R.S. and O.P.S. appointees of this Section were mailed a Traffic Map showing the various outlets for QSP, in the East. If anyone other than an appointee would care for a copy of this map, there are a limited number available, free for the asking. Don't forget your reports are always welcome and should be in the hands of the S.C.M. by the 20th of each month. Until next month, 73.

Traffic: W8BZX 422 BYR 150 (WLNV 24) ZI 146 FXN 96 DNU 91 GCU 68 EUH 62 GMY 54 EWK-CCC 51 CFS 47 CCO 46 OQ 43 EFM 41 (WLNJ 5) HPX 34 GRW 3 GMN 30 ATF 27 AEJ 23 GEF-AVJ-HAZ 22 HSL 17 BWF 15 IFT 12 IHO 10 BAY 5 FFE-ASQ 4 ABS 3 ACC 2.


WESTERN NEW YORK - SCM, Fred Chichester, W8PLA -- R.M.'s: BJO, CSE, DSS, FCG. P.A.M.: CGU, E.C.'s: GWY, SBV, SMH. Net frequency: 3720 kc. JQE made the B.P.L. again, with BJO running a close second. The Binghamton Radio Association met the Scranton gang at Halfway House, March 11th. LZD had charge of entertainment, and MPS explained frequency modulation. A good time was had by all. QGS is working on plans for the annual hamfest of the Central New York Radio Club. DHU now has a crystal for net frequency. KDY has a new 'phone rig. KKR is active on 7 Mc. FCG's 211 went west and has been replaced with an 812. CVJ delivered a lecture on "High-Frequency Re-Broadcasting" before the Central New York Radio Club on March 14th. "Free lunch" was served after the meeting. TCB is now on the air. TBZ lost his skywire in a sleet storm. WS is rebuilding. Another old-timer has had his license re-issued, holding his old call. CYD. UJR is after A.A.R.S. membership. RKM and CSE are building emergency-powered equipment for Field Day.

HJM is on 1.75-Mc. 'phone regularly. DSS comes into net again. EIJ gets on 3.5 Mc. now and then. QIO, of Elizabethtown, maintains regular schedule with XYR, who is located on top of Whiteface Mountain. GLP is heard regularly on 1.75-Mc. 'phone. AXN is doing some notable work on 28 Mc. RMR got an 89 report out of Cuba with his low-power 7-Mc. rig. UNE is new call in Ogdensburg. SUV is building a modulator. DHB is on 1.75 Mc. with 125 watts. DNE formerly of Utica, is now on 7 Mc. from Cortland. OQC, SBV, SZK and JQE took Class "A" exams at Buffalo. ECY, the old 7-Mc. man, is heard on 1.75-Mc. casionally with an FB signal. FNT is soon to QRO with a pair of 812's. GZX is passing out cigars again, due to the arrival of a YL, March 8th. BCU is working 1.75 Mc. with 60 watts and a "V" beam. TUQ joined the Y.L.R.L. PWU now has a Meissner Signal Calibrator and hopes to become 1st Class O.O. soon. UMC (ex-9NGG) is new call in Rochester. JAD moved rig from the attic to the parlor and is now very active on 7-Mc. and 1.75-Mc. 'phone. MNW is back on 7 Mc. after a forced absence, due to a broken shoulder suffered in a toboggan accident; he was on 1.75-Mc, 'phone while he was strapped up, and couldn't use a key. BHK, who was O.R.S. several years ago, has been reappointed, and comes into net regularly, DOD, who has been handling traffic for Rochester and vicinity, is now O.R.S. Press of business has forced "Doc" Smith to resign as E.C., but we expect FNT to take over the job in the near future. SMH has been appointed Coördinator for Binghamton and vicinity. The Elmira Radio Club is sponsoring code practice for would-be hams. RRS is building a new rig, keeping the old one intact for net work. RTW is doing some FB 56-Mc. work. The Ithaca Amateur Club now has its club rooms at the Y.M.C.A., and boasts a club transmitter using a Browning e.c.o. JDB is short a few cards to enter the Century Club. but is plugging every day in spite of the scarcity of DX. RVM reports very fine progress with the proposed St. Lawrence 'Phone Net. SFD joined the F.T.S. CMF is on 3.9-Mc. 'phone, using the speech equipment Santa brought him. GWT is using a 25Z5 and 25L6 on 7 Mc. DX is considering cathode modulation. THC gets on 1.75-Mc. 'phone mornings. MKA hears plenty of DX on the high end of 7 Mc. IHG operated portable with QBU at Scouthaven, the Buffalo Council Scout camp. SSS is now operating at YD State Teachers College. UJW is a new call in Buffalo. PCN finally got up an antenna that really works. New officers of the Buffalo Mike and Key Club are GJ, pres., and FYH, sec. UHI is on 1.75-Mc. 'phone. The Rochester Hamfest was a great success. Good speakers, fine entertainment, a swell feed, lots of prizes and a large attendance in spite of adverse weather conditions. DOD was presented a trophy cup as winner of the Monroe County QSO Party.

Traffic: W8AOR 75 AQE 19 BGL 14 BJO 471 CMF 5 CSE 55 CTX 15 DHU 58 DOD 63 FCG 266 GWY 178 JIW 29 JQE 501 MKA 25 PCN 158 PLA 245 QQB 81 RKM 110 RMR 32 RRS 31 RVM 29 SBV 93 SMI 8 SFD 11 SZK 52 SMH 6.

WESTERN PENNSYLVANIA - SCM, Kendall Speer. Jr., W8OFO -- Ass't SCM in Charge of Emergency Coordination, R. M. Francis, W8AVY. B.P.L.'ers this month are NCJ and KWA. This is NCJ's first B.P.L. Welcome to the traffic pounders. RIT enlisted in the N.C.R. QBK received his VK2DG card after a two-year wait. HKU says TOJ worked 43 states instead of 43 countries, as stated in a recent QST. PFW is getting the traffic urge again. RAT decorated his shack with imitation paper. ZAE, FQL and OFO spent Easter week-end in New York City and at the Philadelphia Navy Yard. SFV says UKX, Freeport, Pa., was ten years old when he took his amateur examination and eleven years old when he received his ticket. TTD says TVA won a Hy4OZ at the Pittsburgh Hamfest, and is building a new final. RAU won an HY25 tube. IOH is waiting for the balance of the parts to complete his new rig. IBR, President of the Altoona Horseshoe Radio Club, says the new clubhouse is in view of the famous Horseshoe Curve. BOZ is using the Stancor P20 circuit. KYW has the new Stancor P60 rig. QEM would like to see more activity on 112 Mc.

W8QAN 428 NCJ 298 KWA 280 RAP 98 CMP 81 PX 34 RIT 26 TWI-QBK 16 HKU 14 PFW 11 NDE-RAT 10 OFO-SFY 7 AXD-TTD 6 RAU 2 YA (WLMA 159).



160 HDVL....\$5,25 80 HDVL... 4.50 40 HDVL... 4.00 20 HDVL.... 3.75

10 HDVL.... 3.25

HDV BASE...5.00

B&W type HDVL's are heavy-duty coils in every sense of the word They're built to take lots of punishment — both mechanical and electrical — and come back for morel And you can use all the power Uncle Sam allows without overloading them.

But STRENGTH is only ONE reason why so many amateurs, including most of last year's contest winners, have standardized on HDVL's. They've found these big I-killowatt coils to be the best possible buy from EVERY standpoint. Ask your jobber — or write for details.

BARKER & WILLIAMSON

Ardmore, Pa.

TAKE IT WITH YOU!



5-10 Meter Mobile **Operation** with the **Browning** Converter

W9AQZ W9UIT W9RRT

WORPW WONKT

W9DBI W9YMG W9KXK W9VSO W9YCV

W9ITJ

W9DKH

W9HMO

WHHU

29070-51-233-27136-53-256-26468-52-260-

28468-59-260- B-36 23929-57-178- B-20 23929-57-178- B-20 22372-47-240- B-29 20909-43-198- A-34 19750-40-201- A-40 16948-52-162- B-27 13056-34-192- ----12826-48-154- AB-21 12851-33-154- A-24 11895-39-154- B-1 10315-29-145- A-17 10281-35-119- A-18 1180-38-110- A-28

9180-34-110- A-28

A-40 B-34

B-36

Closely follows one described in June, 1939, OST by Thomas P. Chapman, WIKK. Rubber-cushioned mounting bracket and shielded leads supplied for dashboard mounting and connection to auto radio, which serves as IF and audio and supplies filament and plate voltage. Works equally well with stationary receivers.

Separate coils for antenna and oscillator circuits for both 5 and 10 meters.

Band switching.
Antenna throw-over switch.
All coils air trimmed and air tuned.
Voltage stabilized.
2 ½" "Sun Ray" vernier drive dial calibrated in approximate frequencies.
Adjustable to cover frequency bands between 5- and 10-meter bands.
Indirect dial lighting system facilitates non-glare night use.
Dlimenslons only 4" x 6½" x 4½".
Total current drain .45 amp, at 6 volts; 10 ma. at 250 volts.

BROWNING LABORATORIES WINCHESTER, MASS.

۱	W8SUN	12470-43-146- B-24	W9ZTP	7750-31-100- 7667-41- 94-	A-12 B-22
-	W8SZT W8BKE	11363-30-158- A-28 10500-35-120- A-27	W9BQZ W9PRA	7667-41- 94- 7098-39- 91-	B-12
	WSLCY	9750-39-100- A	W9DIJ	6831-33-105-	B - 25
l	MSEXT	8629-39- 89- A-13	WOTHE	6800-33- 82-	A-14
	W8AYS W8HMH	8167-33- 99- A-30 8160-32-102- A-16	W9QGR W9CPX W9VWG	5530-29- 80- 5180-28- 75-	A-16 A-30
	W8MOH	8160-32-102- A-16 8050-28-116- A-16 7560-42- 90- B-14	WOVWG	4350-29- 75-	B-23
Ì	W8FYM	7560-42- 90- B-14	W9VVQ W9W8Y	4060-28- 58-	A-15
1	W8KZO	7465-34- 79- A-12 7308-36-102- B-16	W9WSY	3998-26- 63- 3444-19- 75-	A- 6 A-12
	W8SQE W8OHV	7308-36-102- B-16 7200-36-100- B-16	W9BSS W9YXH	3009-21- 54-	A- 6
	W8OHV W8TSL	5712-34- 85- B-18	W9VD W9QYI	2160-24- 45-	A- 6 B- 7
1	WSSIU	506 3 -30- 68- A	W9QYI W9LUC	2100-21- 40-	A-14
į	W8PCS W8GER	5550-37- 76- B-15 5400-36- 75- B-14	W9RSR	2070-23- 36- 1995-21- 40-	A- 8 A-15 B- 4
1	W8RPB12	4384-32- 73- B-22	WODWI	1628-22- 40-	B- 4
	W8SRD	4225-26- 66- A-19	W9LFK	1596-14- 57-	A-14
i	W8RHG W8SDN	4125-30- 55- A- 6 3390-24-113- A-20	W9DYO W9QCN	1445-17- 34- 1220-16- 31-	A 8
Ì	Waltu	3240-24- 54- A- 9	W9EER	945-14 27-	A- 9
	W8QŶR W8SIX	3173-27- 47- A- 8 2940-28- 42- A-12 2900-20- 59- A-10	W9WZA	660-12- 24- 510-12- 17-	A- 4
	W8SIX W8SHD	2940-28- 42- A-12 2900-20- 59- A-10	W9MNF	510-12- 17- 507-14- 15-	A- 3 A- 4
	WSSXT	2900-20- 59- A-10 2363-27- 35- A- 4	W9JPS W9ANA	250-10- 10-	A- 4 A- 2
	W8OD	2291-29- 79- B	WORKP	219- 7- 13-	D- 4
	W8SQX	2001-23- 44- B- 5 1900-20- 38- A-13	W9WXD W9HRM	195- 6- 14- 150- 4- 15-	A- 9 A- 4
	W8SEN W8LPD	1900-20- 38- A-13 1836-17- 54	W9JZW1		A- 4 A- 1
	W8EOY	1601-21- 32- A-16	W9RH	24-3-4- 4-1-2-	B- 1
	W9UTT/8	1520-16- 38- A	WOCUW	4-1-2-	A- 1
	W8TGQ W8OTT	1475-20- 30- A-16 1320-20- 33- B- 5	Phone	44400 04 000	1 07
	WSQQR WSRHH	1040-16- 27- A-17	W9RBI W9ZTO	44480-64-280- 27592-58-242- 22287-57-110-	A-37 B-31
i	W8RHH	910-14- 28- A- 7 673-13- 21- A- 4	W9QJB W9TXF	22287-57-110-	B-26
	W8UW14 W8QMN*	673-13- 21- A- 4 616-14- 23- B	WOTXF	5830-36- 58-	A-27
ļ	WRIBM	543-14- 16- A- 4	W9ESJ W9YKH	5680-40- 71- 5226-39- 67-	B-18 B-14
	W8SYG W8CXF	465-12- 16- A-10	W9HKE*	5226-39- 67- 3132-29- 54-	B-13
	W8CXF W8TEB	240-10- 12- B- 7 144- 8- 9- A- 3 120- 6- 8- A- 8	W9YEL	910- 7- 12-	A- 4
ļ	WSTAE	120- 6- 8- A- 8	W9KSW W9PRA	98- 7- 8- 30- 5- 3-	D- 3
	WSTRX		WONMH	* 2-1-1-	B B
	W8QQU W8TRV*	32- 4- 4 27- 3- 6	W9NMH W9YCJ*	* 2- 1- 1- 2- 1- 1-	
	WakJG*	27- 3- 6 15- 3- 3	_	_	
	W8JJY*	103	Dakota I		
	W8TYH*	63	North Dak W9ZOU	tota 25811_52_322_	13_36
	Phone W8CDR	8925-42 85 A-23	W9YJL	35844-58-322- 32091-57-280-	B-36 B-33
	W8LAW	8925-42- 85- A-23 8044-39- 83- A-14	W9ZTL	23400-52-186-	A-28
•	W8BFB	6232-41- 76- B-15	W9ENK W9DM	4655-35- 75- 3728-21- 47-	B- 9 A-10
i	W8LCO	6063-43- 71- B-22 4284-36- 60- B-16	W9SWC	850-17- 20-	A- 3
	W8OVL W8JXY	4284-36- 60- B-16 3360-32- 54- B-12	W9NBX	45- 3- 6-	A- 3
	W8TPC	2200-22- 69- B-22	Phone		
	W8FSK	1364-22- 32- B-12 1197-21- 29- B-16	W9RPJ	420-14- 15-	B- 3
i	W8TAD W8LAX	1197-21- 29- B-16 1050-24- 39- B-13	South Dak		
ľ	W8QIH	826-14- 30- B	W9FOQ	33670-56-242-	A-33
	W8DIJ	704-16- 22- B- 5	W9FOQ W9WUU W9YOB	33670-56-242- 19538-49-162- 15087-45-155-/	A-33 A-38
	W8PJL W8ODF	951-15- 15-AB	W9YOB W9SEB	15087-45-155-A 13838-41-135-	A-20
	I WASAV	108- 6- 7- A- 2	W9GLA	3300-30- 55-	B-32
	W80RM	38- 2- 10- A	W9DUC	1958-18- 44-	A-20
	W8DSZ W8TRX	36- 4- 5- B 15- 3- 3- A	W90XC	1476-18- 41- 1283-19- 28-	B A-17
	W8PPF	12 1- 6- B 2	W9KNV W9AKO	705-12- 23-	A
ĺ	W8SVI W8AYS	9- 1- 6- B- 5 8- 2- 2- B- 1	WOBLK	684-15- 19-	A-15
	W8AYS W8CBI	8-2-2-B-1 3-1-1-A	W9QVY W9WLP	605-11- 23- 38- 3- 5-	A33
j	110022	<i>3</i> 1 1 11	Wadcm	38- 3- 3- 25- 2- 5-	A- 4 A- 2
	Wisconsin		W9GCW W9YNW	18-3-3-	B
	W9EYH	86250-60-576- A-40 79986-61-525- A-39	W9ANW	16- 2- 3-	Ã- 2
	W9RQM W9VDY	78075-60-525- A-40	Phone W9USH	32627-59-279-	B-37
	Maouii Maouii	78075-60-525- A-40 37800-60-252- A-31	Waadj	13464-50-132-	B-31
	Molfier A	37800-60-252- A-31 37332-51-365- B-40 36270-62-236- A-35	W9OXC W9YKY	864-18- 24-	B
	W9QCJ W9YQM	30502-49-250- A-36	W9YKY	40-4-4-	A- 3
	W9CRK	30360-46-264- A-30	17. 16:		
i	W9AQZ	29070-51-233- A-40	No. Minn	0801G 70002 00 157	4 20

19470_49_148... B_94

WAZED

7750-31-100- A-19

(Continued on next left-hand page)

No. Minnesota W9YCR 702 W9QPG 636 W9LIH 310

W9LAE W9GFR

W9QPZ W9DNY W9GRH W9WUQ W9ZWG

Phone W9UVA

WORIL

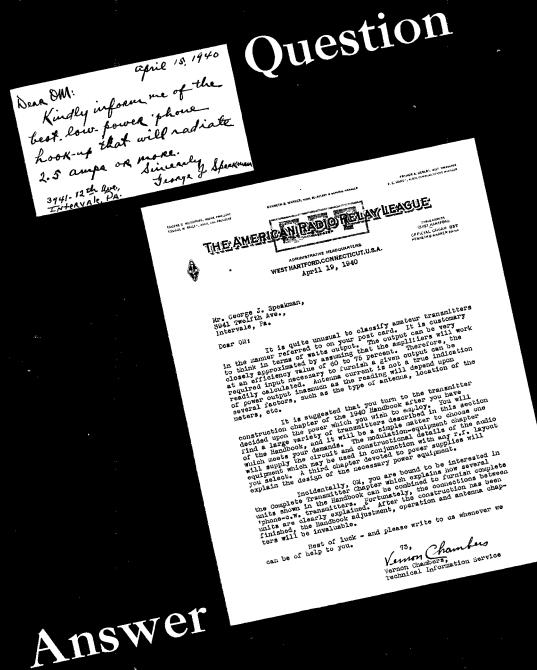
W9GFR W9OPA*

70293-62-457- A-39

70293-62-457- A-30 63665-53-437- A-40 31040-48-267- A-32 19681-47-169- A-40 17776-44-211- B-31 12954-43-121- A-28 4425-30- 61- A-24 2063-25- 38- A-21 931-15- 31- ---

21863-55-164- A-33 9338-46-107- B-23

2- 1- 1- B- 1



The files of the A.R.R.L. Technical Information Service provide our best "sales talk" for the Handbook. The answers to most questions are to be found in the Handbook. You should have this "information service" right at your fingertips.

The Radio Amateur's Handbook is priced at \$1, postpaid in Continental U.S.A.; \$1.25, postpaid, elsewhere. Buckram Bound Edition, \$2.50, postpaid, anywhere.

AMERICAN RADIO RELAY LEAGUE, Inc.

West Hartford, Connecticut



Everything in MICA...

 AEROVOX offers you dozen and a half different type of mica capacitors to choos from. Molded bakelite, meta case and porcelain-case unit

Carefully selected materials, spe cialized engineering, skille workmanship, generous propor tions and conservative ratings these factors spell good mic capacitors. Indeed, if they ar AEROVOX units, you can in stall them and forget them.

Ask for CATALOG \dots

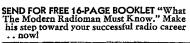
New 1940 catalog contains more page more items, more choice. Ask jobber f copy — or write us direct.



NILSO RADIO EXAM


Newly-written, low-cost, homestudy courses under supervision of Arthur R. Nilson, twenty years co-author of technical

radio books. Fit yourself for the new license ex aminations — Radio Telephone Operator 1st o 2nd class and Radio Telegraph Operator's per mit, used in the Aeronautical, Forestry and Polic services and Broadcasting. Thousands of profes sional radiomen use Nilson and Hornung text books to keep up to date. Now Arthur R. Nilson will give you direct, detailed lessons, step by ste






(So. Minnesota W9VKF 69930-63-444- A-40	W4FUF 10293-45- 93- A-15 W4IV 9888-48-106- B-20 W4DDJ 4726-34- 72- B-17 W4FLW 2957-26- 49- A-21
	W9VKF 69930-63-444- A-40	W4FUF 10293-45- 93- A-15 W4IV 9888-48-106- B-20
	W9YXO 55370-56-399- A-40	W4DDJ 4726-34-72- B-17
	W9YXO 55370-56-399- A-40 W9BQJ 48400-55-352- A-37	W4DDJ 4726-34-72- B-17 W4FLW 2957-26-49- A-21
	W9BQJ 48400-55-352- A-37 W9NYH 26910-52-207- A-36	W4FUF 1775-20- 36- A- 9
	W9NCS 25931-45-232- A-35	W4FGB 1085-12- 40- A-16
	W9CVH 22942-46-200- A-23	
	W9CVH 22942-46-200- A-23 W9DOB 12918-39-136- A-40 W9QDE 10343-42- 99- A-22	Phone
	W9DOB 12918-39-136- A-40 W9QDE 10343-42- 99- A-22	W4DFB 8464-46- 94- B-22
	W9QDE 10343-42- 99- A-22 W9NUJ 9000-36-100- A-32	W4EHO 1426-23- 31- B
	W9NUJ 9000-36-100- A-32	W4DVK 1368-18- 38- B
	W9VIP 5270-34- 62- A	W4GGR 616-11- 29- B-13
ā	W9YNQ 2670-24- 45- A-15 W9OMC 2310-21- 41- A-7	113GGIV 010 11 28 2 10
es	W9OMC 2310-21- 41- A- 7	Hudson Division
-	W9CGK 1316-13- 42- A	
se	W9FUO 385-11- 18- B- 3	E. New York
ıl-	W9FCS 358-11- 13- A- 3	W2EWD 36920-52-289- A-40
-		W2ISJ 33788-51-265- A-35
its	Phone	W2KXF 30195-44-277- A-40
	W9DEI 11536-56-103- B-16	W2AWF 19350-45-172- A-21
	W9WHR 304-9-14- A-9	W2IZO 18048-47-192- B-27
		W2JBQ 17308-43-161- A-25
e-	Delta Division	W2FBA 14890-46-162- B-18
	Arkansas	W2FBA 14890-46-162- B-18 W2DIJ* 14262-35-164- A-20 W2KFN 12800-40-127- A-31
•d	W5EIJ 30608-53-234- A-40 W5ASG 24516-54-227- B-33 W5BDX 21667-49-243- B-28	W2DIJ* 14202-30-104- A-20
r-	W5EIJ 30608-53-234- A-40 W5ASG 24516-54-227- B-33	W2KFN 12800-40-127- A-31
	W5BDX 21667-49-243- B-28	W2LRZ 6293-31-100- B-30 W2HVR 3836-31- 50- A-13
	W5BDX 21667-49-243- B-28	W2HVR 3836-31- 50- A-13
	W5EKH 9084-39-118- B-29	W2LME 3700-20- 74- A
ca	W5HYS17 4727-31- 63- A-13	W2CJM 2900-29- 50- B-12
re	Phone	W2KCG 2784-24-58- B-10
	W5DYT 13160-47-141- B-25	W2KCG 2784-24-58- B-10 W2MCO 2573-21-49- A-21
n-	W5DYT 13160-47-141- B-25 W5BRW 11475-51-120- B-30	W9KPI 1805_10_ 38_ A_ 0
	W5FPD 676-13- 26- B	W2KPI 1805-19- 38- A- 9 W2MCV 1575-20- 32- A-19
	W5FPD 676-13- 26- B W5FWD 536-12- 24- B- 9	W2FQG 1008-16- 30- A- 3
,	W5FWD 536-12- 24- B- 9	W2MCV 1575-20- 32- A-19 W2FQG 1008-16- 30- A- 3 W2GTC 342- 9- 20- B- 3
	T and adam in	W2GTC 342- 9- 20- B- 3
•	Louisiana	W2LOR 240- 8- 12- A- 4 W2LLU 220- 8- 11- A- 1
es,	W5KC 67350-60-450- A-38	W2LLU 220- 8- 11- A- 1
or	W5WG 54519-61-359- A-39	Phone
	W5IHM 82547-57-286- B-40	W2HXQ 24448-64-191- B-32
	W5IHM 82547-57-286- B-40 W5GQW 14749-43-175- B-27 W5FXF 9184-41-116- B-29	W2JLU 9184-41-116- B-37
	! W5FXF 9184-41-116- B-29	W2HCM 6232-38- 82- B-21
2	W5DAQ 7606-38- 80- A-13	WORDE OF TANK DOTTER
•	W5GUX 4050-30- 55- A-21	W2FQG 2443-19-42- A-6 W2HTU 780-15-26- B-5
	W5GUX 4050-30- 55- A-21 W5BZR 3437-25- 55- A-17	W2HTU 780-15- 26- B- 5
	W5GUX 4050-30- 55- A-21 W5BZR 3437-25- 55- A-17 W5ECH 3437-22- 68- A-19	W2DVC 220-10- 11- B- 1
66005	W5IDS 2300-23-41- A-16	W2MEC 105~ 7~ 5~ 15~ 4
纖維	W5GBB 1296-17- 31- A-7	W2LRZ 4-1-2-B-1
100	W5GBB 1296-17- 31- A- 7	
	W5GBB 1296-17- 31- A- 7 W5IKP 1126-17- 27- A-14 W5IKT 1020-17- 26- A-18	N V C & I. I
	W5IKT 1020-17- 26- A-18	N. Y. C. & L. I. W2IOP 101115-63-646- A-39
_	I W5GKS 825-15 22 A 9	W2IOP 101115-63-646- A-39 W2HHF 70009-63-451- A-40
	W5HHV 411- 7- 25- A- 3	W2HHF 70009-63-451- A-40
	W5EQP 50-5-6-B-2	W2UK 64320-64-505- B-40
	W5RR 40-4-5-B-2	W2GUP 57348-59-486- B-40
_	WATER 95_9_6_4_0	W2CWE 58725-54-441- A-40 W2GUP 57348-59-486- B-40
	W5HWE 10-2-2-A-8 W5BV* 2-1-1	W2GUP 57348-59-486- B-40
٠,	W5BV* 2- 1- 1	W 2 A V 1 54403-58-308- A-30
	W5BV* 2- 1- 1 W5HOU* 19	W2CKQ 54432-56-487- B-40
	1102200	W2BWC 46980-54-351- A-40
	Phone	W2HUG 43610-56-314- A-39
	W5HBY 8838-35-101- A-30	W2IRV 41918-54-312- A-36
	W5HBY 8838-35-101- A-30 W5AXD 7508-39- 80- A-26 W5EGU 2788-17- 85- B-17 W5HNW 2722-24- 58- B-7	W2KIR 20855-44-368- 4-28
	W5EGU 2788-17- 85- B-17	W2KIR 39655-44-366- A-36 W2EGG 38556-51-278- B-38
	W5HNW 2722-24- 58- B- 7	W2KIR 39655-44-366- A-36 W2EGG 38556-51-278- B-38 W2INF 36850-44-336- A-
	W5HIJ 2140-16- 54- A-26	WAINE 3000U-44-330- A
	W5GUX 390-10- 24- B- 5	W2LZR 35544-47-303- A-37
	W5EGG 166- 7- 10- A- 5	W2LZR 35544-47-303- A-37 W2AV 34300-49-350- B-36 W2LPJ 30120-48-251- A-30
	W5EGG 166- 7- 10- A- 5 W5AXU 66- 6- 6- B- 1	WZLPJ 30120-48-251- A-30
	W5AJJ* 11	W2ION 29138-45-259- A-36
	11 0U00	W2BGV 26765-53-202- A-39
	Mississinni	W2KYV 26493-45-236- A-35 W2CUQ 24856-52-239- B-30 W2DXL 22846-49-189- A-34
	<i>Mississippi</i> W5AVF 38831-57-273- A-28	W2CUQ 24856-52-239- B-30
	WEICH 14017 40 100 1 00	W2DXL 22846-49-189- A-34
	W5IGD 14017-42-138- A-33 W5FGE 9836-38-124- B-23	W2GTL 20758-46-181- A-39
w_	W5FGE 9836-38-124- B-23	W2JIN 20134-39-207- A-24
x-	W5DEJ 3000-25-60- B-10	W2GTL 20758-46-181- A-39 W2JIN 20134-39-207- A-24 W2HYA 19094-47-163- A-26
or	W5IEZ 731-15- 20- A-12	W2JIN 20134-39-207- A-24 W2HYA 19094-47-163- A-26 W2GP 18000-40-180- A-29
r-	W6BGF/5* 75-5-6-A-2	10701CC 14075_95_915_ 12_96
	W5HKT* 46	W2JGC 14875-35-215- B-26
ce	W5SU* 18	W 2GAG 13900-35-100- A-34
s-		W2ICO 13892-46-151- B-25
	Tennessee	W2JAU 12600-32-135- A-14
t-	W4CDC 36410-59-340-AB-37	WORYM 19025_90_1RR_ A_90
Ω	W4CXY 35550-45-300- A-38	W2KGN 11480-32-146- A-18 W2AOD 10980-36-154- B-30
	W4FCU 33376-56-300- B-37	W2AOD 10980-36-154- B-30
ep	W4CDC 36410-59-340-AB-37 W4CXY 35550-45-300- A-38 W4FCU 33376-56-300- B-37 W4CBU ¹⁸ 22896-54-212	W2KGN 11480-32-146- A-18 W2AOD 10980-36-154- B-30 W2USA ¹⁴ -1022137-111- A-29
	(Continued on nex	ti ieji-nana page)



DEPENDABLE ACCURATE ACTIVE PRECISION MADE

35 CRYSTAL UNIT 40 METERS

ASK YOUR BLILEY DISTRIBUTOR FOR A COPY OF CIRCULAR A-7



Jhe

SENSATIO OF AMATEUR RADIO

Jhe

INDUCTO-CAP TURRET

To the push button operated inductor bandswitch COTO now adds the convenience and simplicity of a capacitor turret. Each condenser is wired to its respective inductor forming a pre-tuned LC circuit on all five bands.

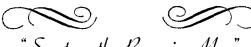
Include COTO INDUCTO-CAPS in your rig and experience the thrill of hopping from band to band with the push of a remote button. No plug-in coils and no retuning.

Other models of magnetic switches for all sorts of purposes. See them at your nearest jobber or write for

BULLETIN No. 800

COTO-COIL CO.,

71 WILLARD AVENUE, PROVIDENCE, R. I.



"Sweet as the Roses in May"



Not only in May, but day in and day out, 12 months in the year you'll find SUN giving the same sweet satisfaction to its customers—a satisfaction well-merited from plus-perfect service. At SUN, all you pay for are the goods. We throw in the service FREE. Big gobs of it, too.

In the Spring

HEAD FOR THE WIDE-OPEN SPACES with PORTABLE EQUIPMENT

ABBOTT 21/2 METER TRANSCEIVER

A complete, self-contained 112 mc. radiophone transmitter \$16.17 and receiver. Amateur Net Price (less tubes and batteries) Descriptive circular on request

GENERAL ROTARY ELEMENTS

FOR 10-20 METERS - GET YOUR ANTENNA UP EARLY! Also COMPLETE ACCESSORIES - IN STOCK Send for your copy of latest catalog and price list

LATEST RECEIVERS—JUST OUT!

HALLIGRAFTERS S-27. First general-coverage U.H.F. receiver to incorporate Frequency Modulation, 3 bands: 27-46 Mc.; 45-84 Mc.; 81-145 Mc. Complete with tubes.

Amateur Net Price. \$175.00

OTHER FAMOUS RECEIVERS IN STOCK

HALLIGRAFTERS SX-25, Complete, Amateur Net Price \$99.50 HAMMARLUND HQ-128X, 6 bands, Amateur Net Price \$138.00 HAMMARLUND "200" SUPER-PRO, Amateur Net Price \$273.00

NEW TRANSMITTER — Hallicrafters HT-9

Rated at 100 Watts C.W. and 75 Watts on Phone. \$199.50 5 bands. Amateur Net Price, less coils and crystals....

TIME PAYMENTS



All receivers and transmitters may be purchased on SUN'S EASY PAYMENT PLAN. Write us for full particulars.



BLILEY VARI-X CRYSTAL OSCILLATOR with VF-2 CRYSTAL UNIT

NOW! ACHIEVE FREQUENCY FLEXIBILITY ON 40 or 80 METERS

REDUCED IN PRICE!

RAYTHEON RK-49 — formerly \$2.10 — NOW! only.... \$1.25

Ideal for Ultra High Frequency circuits. Ceramic base,

JUST TRY US ONCE FOR SERVICE!

We'll bet you'll remain a satisfied customer!

NEW YORK'S OLDEST "HAM" HOUSE



212 Fulton Street, Dept. GT New York Cable Address SUNPADIO NEW YORK

W2GZS	9635-33-121- A	W2IB	392-14- 17-	B-12
W2EVZ	9315-36-104- A-17	W2CPJ	90-6-6-	A
W2FTX	9071-41- 93- A-16	W2GTA		Ã- 7
W2KLC	9040-32-116- A-39	W2MNT	38~ 3~ 5~	
W2GVX	8550-45 76 A-19	W2LJR*		
W2HDG	7250-29-100- A-14	W2CNZ*	8-	
W2HBO	6750-27-100- A-19	W2MLW*	8-	
W2MEM			7-	
		W2HRN*	4-	
W2BGO	4713-26- 77- A- 7	W2HCO*		
W2BVE	4406-25- 74- A-19	W2CJX*		
W2DCW	4310-25- 73- A-15	W2JDC*	2-	
W2KSW	4050-27- 60- A-22	Phone		
W2LCL	3578-27- 54- A-10	W2JUJ	25300-55-232	R-10
W2AVS	3203-21- 61- A- 8	W2IMT	10114-31-132-	
W_2KZX	3105-23- 55- A-13	W2MCF	4080-16-102-	
W2CJY	2599-27- 39- A- 7	W2JIY		B-12
W2LJC	2536-26- 41- A-15			
W2KXB	2365-22- 43- A-10	W2IUV	3300-33- 50-	B
W2KPA	2318-18- 52- A-19	W2KPZ	1054~17~ 31-	
W2KFW	2233-19- 47- A-10	W2KZW		B-14
W2LXD	2118-22- 39- A-10	W2ITD	88- 4- 11-	
W2HSV	1755-18- 39- A-27	W2IQY	64 4 8	A- 3
W2AEE21	1665-18- 37- A- 5	W2KMK*	40~ 4~ 4~	A
W2AHC	1462-17- 43- B- 5	W2MNT	5-1-2-	A- 1
W2LKR	1240-16-31- A-12	W2MPA*	7-	
	1240-10-31- A-12			
W2MCI	1140-16- 30- A-13	MIDWEST I	DIVISION	
W2LG	844-15- 23- A- 3		0212001	
W2APM	704-11- 32- B-12	Iowa	*****	
W2EC*	532-14- 19- B- 2	W9GKS	55440-63-355-	
W2LPA	400-10- 16- A- 3	W9ZDS	41820-60-360-	
W2HHW	394- 9- 18- A- 4	W9ZQW	39005~58-270-	A-33
W2LLI	360- 9- 16- A- 2	W9LDH		B-40
W2KWR	210- 7- 13- A	W9QDP	15570-36-177-	A-31
W2LGK	105- 6- 7- A- 4	W9BNG28	14288-47-152-	B-32
W2HVD	72-4- 9- A-3	W9YQY	10552-42-103-	
W2HGO	58- 6- 7-AB- 3	W9QVA	8820-36- 98-	A-18
W2LLE*	~ 51	W9WMP	8663-35-101-	A-22
W2CTP*	11	W8REV/9	7200-32- 90-	A-13
W2CZN*	5	W9SCA*	3120-24- 52-	A-11
W2DUS*	4	W9JAP	2422-19- 51-	A
		WOGCL	1810-17- 31-	A-10
Phone		W9NYX	1523-21- 29-	A- 7
W2JZX	6204-33 -94- B-17	W9SEF	1238-15- 33-	A- 3
W2USA20	5586-38- 74- B-12	W9BRB*	1050-20- 24-	Ã
W2JEB	5143-37- 70- B-15	WOMLG	910-14- 27-	
W2CHK	5025-30- 67- A-12	Warvu		A- 8
W2KJT	2760-23- 48- A- 9	W9NRR*	75- 5- 6-	
W2LHQ	2400-20- 60- B-10	WOVEM	63-5-5-	Ã- 3
W2KCH	298- 7- 18- A-14	W9YOQ*		m= N
W2LEA				
	85- 4- 10- A-14	Waeld	76-	

W2KC*	39	-
No. New J	erkeu	
W2G8A	92720-61-608- A-40)
W2JAE	63270-57-565- B-40	Ó
W2JKH	59500-56-425- A-40)
W2LXI	45630-52-352- A-30	3
W2PY	42998-49-351- A-40	
W2DZA	36180-54-268- A-33	
W2KHA	33086-51-262- A-23	
W2GSQ	30012-49-245- A-32	
W2DBY	27768-52-267- B-39 26650-50-269- B-	
W2WZ	26650-50-269- B-	
W2HZN	25774-49-271- B-30 25316-43-236- A-20	
W2JUU		
W2HZY W2IYQ	23200-44-220- A-1 22008-42-262- B-3	
W2LJY	20100-40-205- A-3	
W2LUE22	16481-45-147- A-3	
W2GVZ	16120-62-134- B-2	
W2JWZ	13158-43-153- B-3	
W2MLV	12900-39-129- A-3	
W2DYO	12450-30-208- B-2	
W2MAX	11495-38-127- A-13	
W2CFW	9653-33-117- A-2	5
W2LMO	8415-34-100- A-3	2
W2LKH	8330-28-122- A-3	
W2LMN	7455-28-107- A-1	1
W2LGY	7314-28-105- A-2	
W2IGT	7285-31- 94- A-2	
W2HZP	6615-35-107- B-2	
W2LIX	5070-26- 78- A-1	1
W2LSR	4628-23- 81- A-3 3100-20- 62- A-2	
W2EWM W2ISE	3100-20- 62- A-24 2915-22- 53- A-13	
W2ISE W2GKE	2760-24- 47- A-1	Ŕ
W2HNT	2752-23- 62- B-	
W2EQS		4
W2CW	1950-15- 51- A-	
W2WC		
W2FDL	1897-22- 35- A- 3 1700-20- 34- A- 1	3
W2DMY	1552-18- 35- A-II	D
W2ASY	1225-20- 25- A-	-
W2GNW	1140-16- 30- A-1	3
W2LKK	1040-13- 32- A-	
W2BMO	860-16- 22- A-	
W2MDA	666-13- 21- A-1	
W2JQK	640-14- 24- B-	8

W9YOQ*	2-1-2-	mm 1400 N4
W9ELC	76- 52-	A
W9KCL	52-	A
W9DJV*	5-	
Phone		
W9JIS	3193-31- 56-	R_18
W9TJA	1470 01 00	7 10
WOATE	1470-21- 28- 1448-22- 52-4	N- 4
	1440-22- 04-2	1D~ -
W9FNT	769-15- 27- 60- 4- 6-	A-13
W9KCL	60-4-6-	A
77		
Kansas	APROF AD 100	
W9CWW W9AWP	67725-63-430-	A-40
W9AWP	61500-60-410-	A-40
W9VBQ W9QXG	54290-61-357-	A-36
W9QXG	49225-55-358-	A-40
W9WCB	36322-58-251-	A-35
W9ZHD	25480-49-209-	A-40
W9QIM	22417-49-188-	A-32
W9CVL	18630-54-138-	A-22
W9QIM W9ČVL W9OWZ	9720-40-126-	B-32
WOWIN	8595-36- 96-	A-18
W9MKU	7290-36- 83-	A-26
W9OZN	6471-31- 84-	A-12
W9CMY	5916-28- 85-	A-11
	2306-25- 39-	
WOSIL	2300-20- 39-	A-10
W9VZR	1672-22- 38-	
W9JGG	192- 8- 13-	A- 5
W9TPF	32-4-4-	
W9AWB*	130-	
W9OAQ*	6t-	
W9AEF	5- 6-	
Phone		
WOPNX	21340-55-194-	B-39
W9ZAW	10428-43-101-	A-18
W9LVZ	7568-43- 90-	B
	4680-39- 61-	B-13
W9PAH	841-14- 24-	A-17
W9QQT	841-14- 24-	W-11
16		
Missouri	T000H 01 100	1 00
W9RSO	76097-61-499-	A-39
W9PGI	31313-50-251-	Á-40
W4FWW/		
	27250-50-220-	A-32
W9GBJ	24440-52-235-	B-28
W9QMD	22736-56-207-	A-35
W9LWG	19800-55-180- 14220-48-119-	B-34
WOAUB	14220-48-119-	A-34
WOHIC	13061-43-122-	A-24

13061-43-122- A-24

(Continued on next left-hand page)

Mahic



TRANSMITTING TUBES

Amateur, Broadcast, Commercial, Diathermy, Electronics, Film -- sound

50 ON THROUGH THE ALPHABET OF POWER TUBE APPLICATIONS -

VERSATILE 70-D

★INCREASE YOUR POWER with minimum cost and effort if you have been using the lower power types with 40 to 55 watts plate rating.

This heavy duty V70-D has same base style, and 71/2 volt filament, It drives easily, and its similar inter-electrode capacities make neutralizing simple when used in place of these smaller tubes.

★NONEX means non-expansion and high melting point. To be sure a tube is made of NONEX glass, look for tungsten seal wires, rather than copper clad which is used with soft glass. The expansion coefficient of soft glass is 3 times as high as NONEX. This fixes a correspondingly lower limit of safe plate dissipation and input in all soft glass



VALUING COMPARISONS, V70-D 70 watts plate dissipation

Hard glass (Nonex) envelope and stem

Heavy gauge tungsten seal wires

SPEER graphite anode # 300 watts plate input

MAXIMUM RATINGS PER TUBE R. F. Amplifier Class C R. F. Amplifier Class C Telephony CCS tICAS Telegraphy *CCS tICAS

1500 volts ---260 volts 200 mils 1500 volts 1250 1000 Éb Еc 960 --260 volts --960 -165 40 170 mils 200 40 mils 255 watts 40 mils 40 250 300 watts 165 Input -Continuous commercial service.

†ICAS—Intermittent commercial and amateur service. Filament: 7.5 volts-3.2 amperes.

Amplification factor 20, Rp-7500 ohms, GM-2560 umhos.

Interelectrode capacitance (MMF) G-P 4.5, G-K

(Cable "UNELCO")

UNITED ELECTRONICS COMPANY

42 SPRING ST., NEWARK, N. J.

ABBOTT • DK2 •



2½ METER TRANSCEIVER

Ideal for spring and summer portable operation - simple and convenient

List Price \$27.50

Less Tubes and Batteries 40% Discount to Amateurs GENERAL: The DK2 is a completely self-contained 112 mc radiophone transmitter and receiver, for use in your car,

plane, boat, or while being carried, for portable work. It is very simple to operate. The working range is between 2 to 30 miles depending on the location. Astonishing results have been obtained.

SPECIFICATIONS CASE: Size 11½" long x 9½" high x 6½" wide, grey wrinkle finish metal, heavy leather handle. All batteries are self-contained in case. Removable side panel for easy access to the batteries

FREQUENCY: Will cover 112 mc to 118 mc (amateur 2.5 meter


band).
BATTERY REQUIREMENTS: Three 45 volt B batteries like Burgess 530B, and four No. 6 dry cells, or two Burgess 9F2H batteries.
TUBES USED: One type 6J5GTX, one type 6G6G.
SHIPPING WEIGHT: 12 pounds.

For car use can be operated from vibrator power supply with an input of 6 to 7 watts

BULLETIN ON REQUEST ABBOTT INSTRUMENT, INC.

51 Vesey Street

New York City





* 2½ Meter TRANSCEIVER

with drilled panel and chassis complete with recommended parts and tubes as described by Mr. Vernon Chambers W1JEQ in April QST. Kit supplied completely assem-\$14.95 net

Set of Batteries consisting of four Eveready long Set of Batteries consistency and S4.72 net

MARION METERS

0-1 MA movement\$2.	85 net
Shunts, multipliers and scale for converting to Ohm-Milliampere	Volt-
Ohm-Milliampere	75 net

New ASTATIC Crystal Pick-up......\$2.94 net

Kit of Adapter Parts for

Frequency Modulation

Complete Kit with power supply, punched and drilled chassis.....\$21.50 net Tubes..... 7.45 net Wired and aligned with tubes..... 40.00 net

WRITE FOR DATA

LET'S TRADE

Our camera department is ready to make fair trade-in allowances on camera equipment for radio . . . or radio gear for cameras . . . What have you?

> W₂LJA W2KWY



CABLE ADDRESS: "HARADIO"

				_
W9AEJ	11993-41-118- A-32 8603-37- 93- A-22	WIIKE	360- 9- 16- A-	- 3
W9TBU	8603-37- 93- A-22	WIMEN	270 8 14 A	- 5
WORVM	5270-31- 68- A	WIGME	175- 7- 10- A-	5 2
W9EYM W9IND	5220-36- 58- A-11	WIDLX*		-
AL STIATS			75-5- 6- A-	~
W9JKI	4620-28- 67- A-17	WIATH	50-4-5-A-	3
W9WCM	4480-32- 70→ B- 9	WIACV	10- 2- 2- A-	-
WgQUD	3840-32- 60- A-12	W1KOY*	2- I- I	-
W9GMI	3600-30- 48- A-11	W1TS27 8	3120-64-520- A-	40
W9QAG	2258-21- 43- A-11	W7177747 4		$\hat{40}$
W9KIK		117 1 17 17 197		26
Warin		W1LVQ27 1 W1JMY27 1 W1AW27_28		ZU
Wadnx	2000-20- 40- A	MINIMA, I	3500-36-151- A-	10
W9QUY W9KSM	1823-18- 41- A-12	WIAW27-28	8774-41-107- B-	-
W9ZGS	840-14- 30	WIBDI27	1534-26- 30- B-	0
W9BNB25	403- 7- 24- A- 7	n.		
Wansu	380- 8- 19- A- 8	Phone		
W9SOM	250- 8- 13- A- 6	WIGDC 1 WIEAO	5785-55-144- B-	
MASOM		W1EAO	7216-41- 89- B-:	24
W9NIP	60-5-6-B-3	WINE IC.	1224-17- 36- B-	
Phone		WIDWP WIACV WIITI WIKNY	840-15- 28- B-	
W9KOH	15126-46-181- B-37	STIACY	560-14- 16- A-	š
WOUYD	13197-53-125- B	WIACV		
11.9017		W1111	540- 9- 24- A- 480-12- 20- B-	-
W9VAV	686-14- 25- B-10	WIKNY	480-12- 20- B-	6
W9HGB	36-3-6	WIAPA	416-13- 16- B-	-8
		W1WR W1LTZ	220-10- 11- B-	8
Nebraska		WILTZ	10- 1- 4- A-	_
TA COLUMNA	MODIO 40 FIG. 5 40	W1AW27_29	882-18- 25- B-	_
W9ZAR W9ASO	78818-62-510- A-40	MA TW M words	002-10- 20- 10-	_
W9ASO	70476-61-462- A-39			
W9ZRP	67329-61-444- A-40	Maine		
W9MGV	34128-54-320- B-39	WIASG 1	7138-38-229- B-	30
W9ARE	23320-55-212- B-18			
WOAZT	19968-52-193- B-28	M ITION I	4456-45-129- A-	27
WAALI	19300-02-195~ D-25	W1CRP 1	3505-37-146- A-	
W9QNP W9WPF	15700-50-157- B-28	WIIRB	9180-34-108- A-	30
W9WPF	12416-43-116- A-23	WICBU	6000-24-101- A-	20
W9DNW	12400-40-127- A-24	WIMDF	5156-25- 85- A-	35
W9CG8	8442-42- 98- B-21	WILMI.		
W9BZG	6394-38- 85- B-14	W1LML W1LMQ	3563-19- 75- A- 220- 8- 12- A- 56- 4- 7- B-	4
WORQS	4800-40 60 B-15	WIKVK	56- 4- 7- B-	1
W9DKC*	375-12- 13- A- 9	MITAN	20- 4- 1- 12-	•
MADIC.	375-12- 13- A- 9	WIDHH	50-5-5-B-	•
Wawiii	110- 1- 10- A- 9	W1GXY*	1-1-1	-
W9MTI W9RYV	130- 5- 13- B- 2	W1HUL*	103 -	-
Phone				
T HOUSE		Phone		
WOOVY	91708_K4_904_ B_40		**** D	
W9ZVX	21708-54-204- B-40	WICOM	5928-39- 76- B-	15
W9ZVX W9GDB	15480-48-137- A-30	WICOM	5928-39- 76- B- 1037-17- 31- B-	15
W9ZVX W9GDB W9KQX	15480-48-137- A-30 15360-48-130- A-20	WICOM	5928-39- 76- B- 1037-17- 31- B- 158- 7- 9- A-	15
W9KQX W9MLB	15480-48-137- A-30 15360-48-130- A-20	WICOM WIDHH WILWX	5928-39- 76- B- 1037-17- 31- B- 158- 7- 9- A-	8
W9KQX W9MLB W9LEF	15480-48-137- A-30 15360-48-130- A-20	WICOM WIDHH WILWX		15
W9KQX W9MLB W9LEF	15480-48-137- A-30 15360-48-130- A-20 6982-38- 79- A-14 439-11- 16- A- 9 45- 5- 5- B- 1	W1COM W1DHH W1LWX	setta	. 8
W9KQX W9MLB W9LEF W9ARE	15480-48-137- A-30 15360-48-130- A-20 6982-38- 79- A-14 439-11- 16- A- 9 45- 5- 5- B- 1	W1COM W1DHH W1LWX E. Massachu W1RY	setta 56018–58–457– A-	40
W9KQX W9MLB W9LEF	15480-48-137- A-30 15360-48-130- A-20	W1COM W1DHH W1LWX E. Massachu W1RY W1ICA	setts 56018-58-457- A- 31076-61-401- A-	40
W9KQX W9MLB W9LEF W9ARE W9DMY	15480-48-137- A-30 15360-48-130- A-20 6982-38- 79- A-14 439-11- 16- A- 9 45- 5- 5- B- 1 8- 2- 2	WICOM WIDHH WILWX E. Massachu WIRY & WICA &	setts 56018-58-457- A- 31076-61-401- A-	40
W9KQX W9MLB W9LEF W9ARE W9DMY	15480-48-137- A-30 15360-48-130- A-20 6982-38- 79- A-14 439-11- 16- A- 9 45- 5- 5- B- 1	WICOM WIDHH WILWX E. Massachu WIRY & WICA &	setts 56018-58-457- A- 31076-61-401- A-	40 39 40
W9KQX W9MLB W9LEF W9ARE W9DMY	15480-48-137- A-30 15360-48-130- A-20 6982-38- 79- A-14 439-11- 16- A- 9 45- 5- 5- B- 1 8- 2- 2	WICOM WIDHH WILWX E. Massachu WIRY & WICA &	setts 56018-58-457- A- 31076-61-401- A- 59841-61-491- B- 35568-57-315- B-	40 40 40 40
W9KQX W9MLB W9LEF W9ARE W9DMY NEW ENGI	15480-48-137- A-30 15360-48-130- A-20 6982-38- 79- A-14 439-11- 16- A- 9 45- 5- 5- B- 1 8- 2- 2	WICOM WIDHH WILWX E. Massachu WIRY WIICA WIKHE WILYG WILYG WILYG WILYG WILYG	isetts 16018-58-457- A- 16076-61-401- A- 160841-61-491- B- 15568-57-315- B- 12330-61-212- A-	40 39 40 40
W9KQX W9MLB W9LEF W9ARE W9DMY NEW ENGI	15480-48-137- A-30 15300-48-130- A-20 6982-38-79- A-14 439-11- 16- A- 9 45- 5- 5- B- 1 8- 2- 2	WICOM WIDHH WILWX E. Massachu WIRY WIICA WIKHE WILYG WILYG WIEVJ WIEVJ WIEBF	setts 36018-58-457- A- 31076-61-401- A- 59841-61-491- B- 55568-57-315- B- 32330-61-212- A- 38356-51-279- B-	40 40 40 40 40
W9KQX W9MLB W9LEF W9ARE W9DMY NEW ENG Connecticu W1KQY W1DOY	15480-48-137- A-30 15360-48-130- A-20 6982-38-79- A-14 439-11- 18- A- 9 45-5-5- B- 1 8-2-2 LAND DIVISION t 61180-56-437- A-39 59010-56-423- A-35	WICOM WIDHH WILWX E. Massachu WIRY WIICA WIKHE WILYG WILYG WIEVJ WIBF WIMBP	setts 56018-58-457- A- 51076-61-401- A- 59841-61-491- B- 55568-57-315- B- 52330-61-212- A- 58356-51-270- B- 7500-55-251- B-	40 40 40 40 39
W9KQX W9MLB W9LEF W9ARE W9DMY NEW ENG Connecticu W1KQY W1DOY	15480-48-137- A-30 15360-48-130- A-20 6982-38-79- A-14 439-11- 16- A- 9 45-5-5- B- 1 8-2-2 LAND DIVISION t 61180-56-437- A-39 59010-56-428- A-35 45600-60-383- B-40	WICOM WIDHH WILWX E. Massachu WIRY WIICA WIKHE WILYG WILYG WIEVJ WIBF WIMBP WIMBP WIMBP WIMBP	ssetts 56018-58-457- A- 51076-61-401- A- 59841-61-491- B- 55568-57-315- B- 52330-61-212- A- 5236-51-270- B- 57500-55-251- B- 57300-56-195- A- 57300-56-195- A-	40 40 40 40 39 37 30
W9KQX W9MLB W9LEF W9ARE W9DMY NEW ENGR Connecticu W1KQY W1DOV W1BUH W1KFN	15480-48-137- A-30 15360-48-130- A-20 9982-38-79- A-14 439-11- 16- A- 9 45-5-5- B- 1 8-2-2 LAND DIVISION 6 61180-56-437- A-39 59010-56-423- A-35 45600-60-383- B-40 43120-44-399- A-34	WICOM WIDHH WILWX E. Massachu WIRY WICA WIKHE WILYG WIEVJ WIEVJ WIMBP WIMBP WIBSG WIJSM	ssetts 56018-58-457- A- 51076-61-401- A- 9841-61-491- B- 55568-57-315- B- 52330-61-212- A- 7500-55-251- B- 77300-55-195- A- 56338-38-284- A- 56338-38-284- A-	40 40 40 40 39 37 30 34
W9KQX W9MLB W9LEF W9ARE W9DMY NEW ENGI Connecticu W1KQY W1DOV W1BIH W1KFN W1FMV	15480-48-137- A-30 15360-48-130- A-20 6982-38-79- A-14 439-11- 16- A- 9 45-5-5- B- 1 8-2-2 LAND DIVISION f 61180-56-437- A-39 59010-56-423- A-35 59010-56-423- B-40 43120-44-392- A-34 37520-56-28- A-29	WICOH WIDH WILWX E. Massache WIRY WIICA WILCA WILYG WILYG WILYG WIEVJ WIMBF WIMSG WILSS WIJSM WILXJ WILSS	sectts 16018-58-457- A- 16076-61-401- A- 15668-57-315- B- 12330-61-212- A- 12330-61-212- B- 17500-55-251- B- 17500-55-261- B- 17500-56-195- A- 16100-50-265- B-	40 40 40 40 40 39 37 30 34
W9KQX W9MLB W9LEF W9ARE W9DMY NEW ENGI Connecticu W1KQY W1DOV W1BIH W1KFN W1FMV	15480-48-137- A-30 15360-48-130- A-20 9982-38-79- A-14 439-11- 16- A- 9 45-5-5- B- 1 8-2-2 LAND DIVISION 1 61180-58-437- A-39 59010-58-423- A-35 45600-60-383- B-40 43120-44-392- A-34 37520-56-268- A-29 33258-83-251- A-38	WICOH WILWX E. Massachu WIRY WIRY WICA WILYG WILYG WILYG WILYG WILYG WILBG WIBSG WISM WISM WILXJ® WILXJ® WILXJ®	secits 16018-58-457- A- 16076-61-401- B- 15568-57-315- B- 12330-61-212- A- 17300-56-195- A- 16338-38-284- A- 16400-50-265- B- 164014-45-232- A-	40 39 40 40 39 37 30 34 39 38
W9KQX W9MLB W9LEF W9ARE W9DMY NEW ENGI Connecticu W1KQY W1DOV W1BH W1KFN W1FMV W1JJR W1AMO	15480-48-137- A-30 15360-48-130- A-20 6982-38-79- A-14 430-11- 18- A- 9 45-5-5- B- 1 8-2-2 LAND DIVISION 1 61180-56-427- A-39 59010-56-428- A-35 45600-60-383- B-40 43120-44-392- A-34 37520-56-268- A-29 32558-53-251- A-38 28665-52-221- A-27	WICOH WILWX E. Massachu WIRY WIRY WICA WILYG WILYG WILYG WILYG WILYG WILBG WIBSG WISM WISM WILXJ® WILXJ® WILXJ®	secta 56018-58-457- A- 56018-58-457- A- 11076-61-401- B- 95811-61-491- B- 15568-57-315- B- 12330-61-212- A- 18356-51-270- B- 17500-55-51- B- 17500-55-51- B- 17300-56-195- A- 16328-38-284- A- 1630-50-265- B- 16014-45-223- B- 4354-54-229- B-	40 40 40 40 39 37 30 34 40
W9KQX W9MLB W9LEF W9ARE W9DMY NEW ENGI Connecticu W1KQY W1DOV W1BH W1KFN W1FMV W1JJR W1AMO	15480-48-137- A-30 15360-48-130- A-20 9982-38-79- A-14 439-11- 16- A- 9 45-5-5- B- 1 8-2-2 LAND DIVISION (61180-56-437- A-39 59010-56-423- A-35 45600-60-383- B-40 43120-44-392- A-34 43120-44-392- A-34 28665-59-221- A-38 28665-59-221- A-28	WICOH WILDH WILWX E. Massachu WIRY WIRY WIRA WILYG WIJSM 2 WILXJ WIJSM 2 WIJSA WILYJ WIJCA WIJCA WILYG WIJCA	secta 56018-58-457- A- 56018-58-457- A- 11076-61-401- B- 95811-61-491- B- 15568-57-315- B- 12330-61-212- A- 18356-51-270- B- 17500-55-51- B- 17500-55-51- B- 17300-56-195- A- 16328-38-284- A- 1630-50-265- B- 16014-45-223- B- 4354-54-229- B-	40 40 40 40 39 37 30 34 40
W9KQX W9MLB W9LEF W9ARE W9DMY NEW ENGI Connecticu W1KQY W1DOV W1BH W1KFN W1FMV W1JJR W1AMO	15480-48-137- A-30 15360-48-130- A-20 9982-38-79- A-14 439-11- 16- A- 9 45-5-5- B- 1 8-2-2 LAND DIVISION (61180-56-437- A-39 59010-56-423- A-35 45600-60-383- B-40 43120-44-392- A-34 43120-44-392- A-34 28665-59-221- A-38 28665-59-221- A-28	WICOH WILDH WILWX E. Massachu WIRY WIRY WIRA WILYG WIJSM 2 WILXJ WIJSM 2 WIJSA WILYJ WIJCA WIJCA WILYG WIJCA	acita 18018-58-457- A- 18076-61-401- B- 18568-57-315- B- 18568-57-315- B- 18586-51-270- B- 18730-56-195- A- 1838-38-284- A- 18400-50-265- B- 18400-50-265- B- 18400-50-265- B- 18400-50-265- B- 18414-54-229- B- 18612-47-203- B-	40 40 40 40 39 40 39 38 40 38 40 38
W9KQX W9MIB W9LEF W9ARE W9DMY NEW ENG Connecticu W1KQY W1DOY W1BIH W1KFN W1KFN W1JJR W1AMQ W1CSY W11ED	15480-48-137- A-30 15360-48-130- A-20 9982-38-79- A-14 439-11- 18- A- 9 45-5-5- B- 1 8-2-2 LAND DIVISION 61180-56-437- A-39 59010-56-423- A-35 45600-60-383- B-40 43120-44-392- A-34 37520-56-268- A-29 33258-53-251- A-38 28665-52-221- A-27 26910-46-234- A-36 24340-55-216- B-22	WICOH WILDH WILWX E. Massachu WIRY WIRY WIRA WILYG WIJSM 2 WILXJ WIJSM 2 WIJSA WILYJ WIJCA WIJCA WILYG WIJCA	secits 16018-58-457- A- 16076-61-401- B- 18568-57-315- B- 12330-61-212- A- 17500-55-251- B- 17500-55-251- B- 16338-38-284- A- 16306-50-265- B- 1634-45-229- B- 18612-47-203- B- 18612-47-203- B- 18612-47-203- A-	40 40 40 40 39 37 30 34 39 40 32 40 32
W9KQX W9MIB W9LEF W9ARE W9DMY NEW ENGR Connecticu W1KQY W1DOV W1BH W1KFN W1FMV W1JJR W1CSY W1CSY W1CSY W1CSY	15480-48-137- A-30 15360-48-130- A-20 6982-38- 79- A-14 439-11- 18- A- 9 45-5- 5- B- 1 8- 2- 2 LAND DIVISION 16 61180-56-437- A-39 59010-56-423- A-35 45600-60-383- B-40 43120-44-392- A-34 37520-56-268- A-29 33258-53-251- A-37 26910-46-234- A-36 23430-55-218- B-22 21840-42-208- B-26	WICOM WIDHH WILWX E. Massachu WIRY WIICA WIKHE WILYG WILYG WIIBF 2 WIMBF 2 WIMBF 2 WIJSM WILXJ WILYSM WILXJ WILYSM WILXJ WILYSM WILXJ WILYSM WILXJ WILYSM W	sectta 18018-58-457- A- 18076-61-401- B- 18568-57-315- B- 18568-57-315- B- 18356-51-279- B- 18356-51-279- B- 18356-51-279- B- 1838-38-284- 1840-50-265- B- 1840-50-265- B- 1840-50-265- B- 1840-50-265- B- 1841-47-203- B- 18512-47-203- B- 18512-47-203- B- 18533-43-147- A-	40 40 40 40 39 40 39 38 40 32 29 21
W9KQX W9MLB W9LEF W9DMY NEW ENG! Connecticu W1KQY W1DOV W1KFN W1KFN W1KFN W1JJR W1AMQ W1CSC W1CSC W1KRV	15480-48-137- A-30 15360-48-130- A-20 6982-38-79- A-14 439-11- 18- A- 9 45-5-5- B- 1 8-2-2 LAND DIVISION 61180-56-437- A-39 59010-56-423- A-35 45600-60-383- B-40 43120-44-392- A-34 437520-56-288- A-29 33258-53-251- A-27 26910-46-234- A-36 23430-55-221- A-27 26910-46-234- A-36 23430-55-216- B-22 21840-42-260- B-26 17097-46-160- A-29	WICOM WIDH WILWX E. Massachu WIRY WIRY WIKHE WILY WILHE WILY WIBF WIBF WIBSG WILXJ® WIJSM	acits 16018-58-457- A- 16076-61-401- B- 15568-57-315- B- 12330-61-212- B- 17300-56-195- A- 16338-38-284- A- 164014-45-232- A- 16534-45-229- B- 15935-46-139- A- 15935-46-139- A- 15935-46-139- A- 15935-46-139- A- 15935-43-147- A- 1305-38-120- A-	40 40 40 40 40 40 40 39 37 30 40 32 29 21 20
W9KQX W9MLB W9LEF W9DMY NEW ENG! Connecticu W1KQY W1DOV W1KFN W1KFN W1KFN W1JJR W1AMQ W1CSC W1CSC W1KRV	15480-48-137- A-30 15360-48-130- A-20 6982-38-79- A-14 439-11- 18- A- 9 45-5-5- B- 1 8-2-2 LAND DIVISION 61180-56-437- A-39 59010-56-423- A-35 45600-60-383- B-40 43120-44-392- A-34 437520-56-288- A-29 33258-53-251- A-27 26910-46-234- A-36 23430-55-221- A-27 26910-46-234- A-36 23430-55-216- B-22 21840-42-260- B-26 17097-46-160- A-29	WICOH WILWX E. Massachu WIRY WIKHE WIKHE WILYG WIESC WIJSM WISSM WIJSM WILXI WILZI WILZI WILZI WILZI WIJOX	scita 18018-58-457- A- 18076-61-401- B- 18568-57-315- B- 18568-57-315- B- 18568-57-315- B- 17500-56-125- B- 17500-56-195- A- 18038-38-284- A- 1800-50-265- B- 18010-50-265- B- 18010-50-265- B- 18010-50-265- B- 18010-50-265- B- 18010-50-265- B- 18010-50-265- B- 18010-50-265- B- 18010-58-38-120- B- 1805-38-120- A- 18058-48-120- A-	40 40 40 40 40 40 40 40 40 40 40 40 40 4
W9KQX W9MLB W9LEF W9DMY NEW ENG! Connecticu W1KQY W1DOV W1KFN W1KFN W1KFN W1JJR W1AMQ W1CSC W1CSC W1KRV	15480-48-137- A-30 15360-48-130- A-20 6982-38-79- A-14 439-11- 18- A- 9 45-5-5- B- 1 8-2-2 LAND DIVISION 61180-56-437- A-39 59010-56-423- A-35 45600-60-383- B-40 43120-44-392- A-34 437520-56-288- A-29 33258-53-251- A-27 26910-46-234- A-36 23430-55-221- A-27 26910-46-234- A-36 23430-55-216- B-22 21840-42-260- B-26 17097-46-160- A-29	WICOM WIDHH WILWX E. Massachu WIRY WIICA WIKHE WILYG WIEVI WIBF WILYG WIBF WIJSM WILXI WILYSM WILXI WILYSM WILYSM WILYSM WILYSM WILYG WIJSM WILYG WIJSM WIJOX WIJCA WIJOX WIJCA WIJ	scita 18018-58-457- A- 18076-61-401- B- 18568-57-315- B- 18568-57-315- B- 18568-57-315- B- 17500-56-125- B- 17500-56-195- A- 18038-38-284- A- 1800-50-265- B- 18010-50-265- B- 18010-50-265- B- 18010-50-265- B- 18010-50-265- B- 18010-50-265- B- 18010-50-265- B- 18010-50-265- B- 18010-58-38-120- B- 1805-38-120- A- 18058-48-120- A-	40 40 40 40 40 40 40 40 40 40 40 40 40 4
W9KQX W9MLB W9LEF W9DMY NEW ENG! Connecticu W1KQY W1DOV W1KFN W1KFN W1KFN W1JJR W1AMQ W1CSC W1CSC W1KRV	15480-48-137- A-30 15360-48-130- A-20 6982-38-79- A-14 439-11- 18- A- 9 45-5-5- B- 1 8-2-2 LAND DIVISION 1 61180-56-437- A-39 59010-56-423- A-35 45600-60-383- B-40 43120-44-392- A-34 43120-44-392- A-34 37520-56-288- A-29 33258-53-251- A-27 26910-46-234- A-36 23430-55-221- A-27 26910-46-234- A-36 23430-55-216- B-22 21840-42-260- B-26 17987-45-160- A-33 14060-38-157- A-18 13427-41-132- A-18	WICOH WILOH WILOH WILOH WILOH WIRY WIRY WIKHE & WILYG & WILYG & WIESG & WILSS	18018-58-457- A- 18078-61-401- B- 18081-61-401- B- 18568-57-315- B- 18356-51-270- B- 18356-51-270- B- 18356-51-270- B- 18358-51-270- B- 18358-51-270- B- 18358-38-284- A- 18305-50-265- B- 18012-50-265- B- 18012-45-223- B- 18512-47-203- B- 18512-47-203- B- 18512-47-203- B- 18513-43-147- A- 18316-42-101- B- 18316-42-101- B- 18316-42-101- B-	40 40 40 40 40 40 40 40 40 40 40 40 40 4
WORQX WOMLB WOLEF WOME WODMY NEW ENGI Connecticu WIKQY WIBH WIKPMV WIJJR WICSY WICSC WIKRY WIGSC WIKRY WIGSC WIKRY WIGSC WIKRY WIGSC WIKRY WIGSC WIKRY WIGSC	15480-48-137- A-30 15360-48-130- A-20 15360-48-130- A-20 15360-48-130- A-20 16982-38-79- A-14 439-11- 16- A- 9 45-5-5- B- 1 8-2-2 LAND DIVISION 1 61180-56-437- A-39 59010-56-423- A-35 45600-60-383- B-40 43120-44-392- A-34 45800-60-383- B-40 43120-44-392- A-34 28665-52-221- A-27 26910-46-234- A-36 23430-55-221- A-27 26910-46-234- A-36 23430-55-216- B-22 21840-42-260- B-26 17987-45-160- A-33 14060-36-157- A-16 13427-41-132- A-18 11780-31-152- A-18	WICOM WICHM WICHM WICHM WIRY E. Massachu WIRY WICA WIKHE WILYG WISH WILYG WISH WISM WISM WILXJ WIJOX WIJOX WIJOX WIJCA WIJOX WIJCA W	18018-58-457- A- 18078-61-401- B- 18081-61-401- B- 18568-57-315- B- 18356-51-270- B- 18356-51-270- B- 18356-51-270- B- 18358-51-270- B- 18358-51-270- B- 18358-38-284- A- 18305-50-265- B- 18012-50-265- B- 18012-45-223- B- 18512-47-203- B- 18512-47-203- B- 18512-47-203- B- 18513-43-147- A- 18316-42-101- B- 18316-42-101- B- 18316-42-101- B-	40 40 40 40 40 40 40 40 40 40 40 40 40 4
WORQX WOMMEN WOM	15480-48-137- A-30 15360-48-130- A-20 6982-38- 79- A-14 439-11- 16- A- 9 45- 5- 5- B- 1 8- 2- 2 LAND DIVISION 6 61180-56-437- A-39 59010-56-423- A-35 45600-60-383- B-40 43120-44-392- A-34 27520-56-268- A-23 3258-53-251- A-38 28665-52-221- A-27 26910-46-234- A-36 23430-55-216- B-22 21840-42-260- B-26 21987-45-160- A-33 14060-38-157- A-16 1427-41-132- A-18 11780-31-152- A-18 11780-31-152- A-18	WICOM WICHM WICHM WICHM WIRY E. Massachu WIRY WICA WIKHE WILYG WISH WILYG WISH WISM WISM WILXJ WIJOX WIJOX WIJOX WIJCA WIJOX WIJCA W	sectta 18018-58-457- A- 18076-61-401- B- 18568-57-315- B- 185588-57-315- B- 18356-51-279- B- 18356-51-279- B- 18356-51-279- B- 18356-51-279- B- 18356-51-279- B- 18356-51-279- B- 18454-54-229- B- 18454-54-229- B- 18512-47-203- B- 18512-47- B- 18512-4	40 40 40 40 40 40 40 40 40 40 40 40 40 4
WORQX WOMLB WOLEF WOME WODMY NEW Engl Connecticu WIKDY WIED WIKDY WIFMY WIFMY WIFMY WIFMY WIFMY WISC WICSC	15480-48-137- A-30 15360-48-130- A-20 6982-38- 79- A-14 439-11- 16- A- 9 45- 5- 5- B- 1 8- 2- 2 LAND DIVISION 6 61180-56-437- A-39 59010-56-423- A-35 45600-60-383- B-40 43120-44-392- A-34 27520-56-268- A-23 3258-53-251- A-38 28665-52-221- A-27 26910-46-234- A-36 23430-55-216- B-22 21840-42-260- B-26 21987-45-160- A-33 14060-38-157- A-16 1427-41-132- A-18 11780-31-152- A-18 11780-31-152- A-18	WICOM WICHM WICHM WICHM WIRY E. Massachu WIRY WICA WIKHE WILYG WISH WILYG WISH WISM WISM WILXJ WIJOX WIJOX WIJOX WIJCA WIJOX WIJCA W	18:018-58-457- A- 18:018-58-457- A- 19:018-18-1491- B- 18:568-57-315- B- 18:5568-57-315- B- 17:500-55-25- B- 17:500-55-25- B- 17:500-55-25- B- 17:500-56-195- A- 18:100-50-265- B- 18:014-45-232- A- 18:100-50-265- B- 18:014-45-232- A- 18:16-247-203- B- 18:12-47-203- B- 18:12-47-203- B- 18:12-47-203- B- 18:12-47-203- B- 18:16-47-203- B- 18:16-47-2	40 40 40 40 40 40 40 40 40 40 40 40 40 4
WORQX WOMLB WOLEF WOME WODMY NEW Engl Connecticu WIKDY WIED WIKDY WIFMY WIFMY WIFMY WIFMY WIFMY WISC WICSC	15480-48-137- A-30 15360-48-130- A-20 6982-38-79- A-14 439-11- 18- A- 9 45-5-5- B- 1 8-2-2 LAND DIVISION 61180-56-437- A-39 59010-56-423- A-35 45600-60-383- B-40 43120-44-392- A-34 43120-44-392- A-34 57520-56-268- A-29 33258-53-251- A-38 25665-52-221- A-27 26910-48-234- A-36 21840-42-260- B-26 17987-45-160- A-33 14060-38-157- A-16 13427-41-132- A-18 11780-31-152- A-18 11790-29-144- A-27 8694-37-99- A-17 8400-28-120- A-17	WICOM WICHM WICHM WICHM WIRY E. Massachu WIRY WICA WIKHE WILYG WIEVI WIEVI WISM WISM WILXI WILXI WILXI WILXI WILXI WILXI WILXI WILXI WILYG WIJOX WIJOY	18018-58-457- A- 18076-61-401- B- 18076-61-401- B- 18568-57-315- B- 18356-51-270- B- 187300-56-51-270- B- 187300-56-195- A- 18358-61-270- B- 187300-56-195- A- 18358-61-270- B- 18612-47-203- B- 18736-48-139- B-	40 39 40 39 37 30 33 39 30 32 21 22 21 22 20 20 20 20 20 20 20 20 20 20 20 20
WORGX WOMLB WOLEF WOME WODM NEW ENG Connection WIKCY WIKCY WINGY WIDH WIKFN WIFN WIFN WIFN WIFN WIFN WIFN WIFN WI	15480-48-137- A-30 15360-48-130- A-20 9982-38-79- A-14 439-11- 16- A- 9 45-5-5- B- 1 8-2-2 LAND DIVISION (61180-56-437- A-39 59010-56-423- A-35 45600-60-383- B-40 43120-44-392- A-34 4560-56-268- A-29 33258-53-251- A-38 28665-52-221- A-27 26910-48-234- A-36 23430-55-216- B-22 21840-42-260- B-26 21840-42-260- B-26 21840-42-260- B-26 21840-42-260- B-26 21840-42-260- B-26 21840-36-157- A-16 13427-41-132- A-18 11780-31-152- A-18 11780-31-152- A-18 11780-31-152- A-18 11780-31-152- A-18 11780-31-152- A-18	WICOH WILOH WILOH WILOH WILOH WIRY WIRY WIKHE WILOH WILOH WILOH WILOH WILOH WILOH WIJSH	acita 18018-58-457- A- 18076-61-401- B- 18076-61-401- B- 18568-57-315- B- 18568-57-315- B- 18568-57-315- B- 18568-57-315- B- 18568-51-270- B- 18508-51-270- B- 18508-51-270- B- 18508-51-270- B- 18508-38-284- A- 18508-38-38-284- A- 18508-38-38-48- A- 18508-38-38-48- A- 18508-38-120- A-	40 39 40 39 37 30 32 32 21 22 21 22 22 22 22 22 22 22 22 22 22
WORQX WOMLB WOLEF WOME WODMY NEW ENGI Connecticu WIKQY WIEDH WIKPN WIFN WITH WICSY WICSC WIKRY WICSC WIKRY WICSC WIKRY WICSC WIKRY WICSC WIKRY WICSC WIKRY WITH WICTO	15480-48-137- A-30 15360-48-130- A-20 6982-38-79- A-14 439-11- 18- A- 9 45-5-5- B- 1 8-2-2 LAND DIVISION 1 61180-56-437- A-39 59010-56-423- A-35 45600-60-383- B-40 43120-44-392- A-34 37520-56-268- A-29 3258-53-251- A-38 25665-52-221- A-27 26910-46-234- A-36 24340-55-216- B-22 21840-42-260- B-26 17987-45-160- A-31 14060-38-157- A-16 13427-41-132- A-18 11729-3-151-2- A-18 11729-3-151-2- A-18 11729-3-151-2- A-18 10295-29-144- A-27 8694-37- 99- A-17 8400-28-120- A-15 6755-28- 97- A-20 6300-30-84- A-26	WICOHH WILWX E. Massachu WIRY WILYG WIKHE ! WILYG WIBF WIBSG WIJSM WIJSM WIJSM WIJSM WIJSM WIJOX WIJO	18018-58-457- A- 18078-61-401- B- 18041-61-401- B- 18568-57-315- B- 18356-51-270- B- 18356-51-270- B- 18356-51-270- B- 18356-51-270- B- 18358-51-270- B- 18358-51-270- B- 18358-51-270- B- 18358-38-284- A- 18354-54-22- B- 18354-54-22- B- 18354-54-210- B- 18354-54-210- B- 18354-42-101- B-	40 39 40 40 39 37 30 33 40 32 22 21 22 22 22 22 22 22 22 22 23 24 24 25 26 27 27 27 27 27 27 27 27 27 27 27 27 27
WORGX WOMLBF WOMLBF WODMY NEW ENGR Connecticu WIKQY WIDOV WISH WIKFN WIFN WIFN WISFN WICSY WIED WIED WIESS WIESS WIESS WIESS WIESS WIESS WIESS WIESS	15480-48-137- A-30 15360-48-130- A-20 6982-38-79- A-14 439-11- 18- A- 9 45-5-5- B- 1 8-2-2 LAND DIVISION 1 61180-56-437- A-39 59010-56-423- A-35 45600-60-383- B-40 43120-44-392- A-34 37520-56-268- A-29 3258-53-251- A-38 25665-52-221- A-27 26910-46-234- A-36 24340-55-216- B-22 21840-42-260- B-26 17987-45-160- A-31 14060-38-157- A-16 13427-41-132- A-18 11729-3-151-2- A-18 11729-3-151-2- A-18 11729-3-151-2- A-18 10295-29-144- A-27 8694-37- 99- A-17 8400-28-120- A-15 6755-28- 97- A-20 6300-30-84- A-26	WICOHH WILWX E. Massachu WIRY WILYG WIKHE ! WILYG WIBF WIBSG WIJSM WIJSM WIJSM WIJSM WIJSM WIJOX WIJO	acita 18018-58-457- A- 18076-61-401- B- 18076-61-401- B- 185568-57-315- B- 185568-57-315- B- 185568-57-315- B- 185568-51-270- B- 18508-51-270- B- 18508-51-270- B- 18508-51-270- B- 18608-51-28- A- 18608-58-38-284- A- 18612-47-203- B- 15985-46-139- A- 15985-46-139- A- 15985-46-139- A- 15985-46-139- A- 16208-38-120- A- 1720-40-89- B- 1720-40-89- B- 1720-40-89- B- 1720-40-89- B- 1720-4107- A- 1820-24-107- A-	40 40 40 40 40 40 40 40 40 40 40 40 40 4
WORGX WOMLBF WOMLBF WODMY NEW ENGR Connecticu WIKQY WIDOV WISH WIKFN WIFN WIFN WISFN WICSY WIED WIED WIESS WIESS WIESS WIESS WIESS WIESS WIESS WIESS	15480-48-137- A-30 15360-48-130- A-20 6982-38-79- A-14 439-11- 18- A- 9 45-5-5- B- 1 8-2-2 LAND DIVISION 161180-56-437- A-39 59010-58-423- A-35 45600-60-383- B-40 43120-44-392- A-34 43120-44-392- A-34 43120-44-392- A-34 37520-56-288- A-29 33258-53-251- A-27 26910-46-234- A-36 23430-55-221- A-27 26910-48-234- A-36 24340-55-216- B-22 21840-42-260- B-26 17987-45-160- A-33 14060-38-157- A-16 13427-41-132- A-18 11780-31-152- A-18 11780-31-152- A-18 11780-31-152- A-18 10295-29-144- A-27 8694-37- 90- A-17 6755-28- 97- A-20 6300-30- 84- A-25 5740-35- 82- B-12 57363-28- 83- A-17	WICOHH WILWX E. Massachu WIRY WILYG WIKHE ! WILYG WIBF WIBSG WIJSM WIJSM WIJSM WIJSM WIJSM WIJOX WIJO	acita 18018-58-457- A- 18076-61-401- B- 18076-61-401- B- 185568-57-315- B- 185568-57-315- B- 185568-57-315- B- 185568-51-270- B- 18508-51-270- B- 18508-51-270- B- 18508-51-270- B- 18608-51-28- A- 18608-58-38-284- A- 18612-47-203- B- 15985-46-139- A- 15985-46-139- A- 15985-46-139- A- 15985-46-139- A- 16208-38-120- A- 1720-40-89- B- 1720-40-89- B- 1720-40-89- B- 1720-40-89- B- 1720-4107- A- 1820-24-107- A-	40 40 40 40 40 40 40 40 40 40 40 40 40 4
WORGX WOMLBF WOMLBF WODMY NEW ENGR Connecticu WIKQY WIDOV WISH WIKFN WIFN WIFN WISFN WICSY WIED WIED WIESS WIESS WIESS WIESS WIESS WIESS WIESS WIESS	15480-48-137- A-30 15360-48-130- A-20 9982-38-79- A-14 439-11- 16- A- 9 45-5-5- B- 1 8-2-2 LAND DIVISION 1 61180-56-437- A-39 59010-56-423- A-35 45600-60-383- B-40 43120-44-392- A-34 43120-44-392- A-34 37520-56-268- A-29 33258-53-251- A-38 2665-52-221- A-27 26910-48-2551- A-38 24130-55-216- B-22 21840-42-260- B-26 21840-42-260- B-26 21840-42-260- B-26 21840-42-260- B-26 21840-42-260- B-27 1987-45-160- A-33 14060-38-157- A-16 14327-41-132- A-18 14780-31-152- A-18 14780-31-152- A-18 14780-31-152- A-18 15295-29-144- A-27 6500-30-84- A-25 5740-358- 82- B-12 5363-26-83- A-17 3850-29-70. A-6	WICOHH WILWX E. Massachu WIRY WILYG WIKHE ! WILYG WIBF WIBSG WIJSM WIJSM WIJSM WIJSM WIJSM WIJOX WIJO	sectta 18018-58-457- A-181076-61-401- B-180618-57-315- B-18568-57-315- B-18568-57-315- B-18568-57-315- B-18568-57-315- B-18568-57-315- B-18568-38-284- B-195- A-18365-38-129- A-18365-38-109- A-18360-38-109-	$\begin{array}{c} 98 \\ 40340 \\ 40337334 \\ 3221 \\ 22223719 \\ 153221 \\ 153221 \\ 153221 \\ 153221 \\ 15322 \\ 1$
WORQX WOMLB WOLEF WOME WODMY NEW ENGI Connecticu WIKQY WIBH WIKPMV WIFMV WIJJR WICSO WIKRY WIGSO WIKRY WILTB WICSO WIKRY WILTB WILTB WILTB WILTB WILTB WILTB WILTB WILTD	15480-48-137- A-30 15360-48-130- A-20 9982-38-79- A-14 439-11- 16- A- 9 45-5-5- B- 1 8-2-2 LAND DIVISION 1 61180-56-437- A-39 59010-56-423- A-35 45600-60-383- B-40 43120-44-392- A-34 43120-44-392- A-34 37520-56-268- A-29 33258-53-251- A-38 2665-52-221- A-27 26910-48-2551- A-38 24130-55-216- B-22 21840-42-260- B-26 21840-42-260- B-26 21840-42-260- B-26 21840-42-260- B-26 21840-42-260- B-27 1987-45-160- A-33 14060-38-157- A-16 14327-41-132- A-18 14780-31-152- A-18 14780-31-152- A-18 14780-31-152- A-18 15295-29-144- A-27 6500-30-84- A-25 5740-358- 82- B-12 5363-26-83- A-17 3850-29-70. A-6	WICOH WILOH WILOH WILWX E. Massachu WIRY WIKHE ! WILYG WILYG WISS WIJSM WISS WIJSM WIJSM WILXI WILSO WIJSM	18:018-58-457- A- 18:018-58-457- A- 19:018-18-19-18-19-18-19-18-19-18-18-18-18-18-18-18-18-18-18-18-18-18-	40 39 40 40 40 40 40 40 40 40 40 40 40 40 40
WORQX WOMLB WOLEF WOME WODMY NEW ENGI Connecticu WIKQY WIBH WIKPMV WIFMV WIJJR WICSO WIKRY WIGSO WIKRY WILTB WICSO WIKRY WILTB WILTB WILTB WILTB WILTB WILTB WILTB WILTD	15480-48-137- A-30 15360-48-130- A-20 9882-83-79- A-14 439-11- 16- A- 9 45-5-5- B- 1 8-2-2 LAND DIVISION (61180-56-427- A-39 59010-56-423- A-35 45600-60-383- B-40 43120-44-392- A-34 4570-56-268- A-29 32525-52-251- A-38 28665-52-221- A-27 26910-46-234- A-36 23430-55-216- B-22 21840-42-260- B-26 17887-45-160- A-33 4060-36-157- A-16 13427-41-132- A-18 11780-31-152- A-18 11780-31-3880-43-7- 90- A-17 3400-28-120- A-15 6755-28- 97- A-20 6330-30- 84- A-25 5740-35- 82- B-12 35363-26- 83- A-17 3850-22- 70- A- 6	WICOM WICOM WICOM WICOM WICOM WIRY WIRY WIRY WIKHE WILY WILY WILY WIEV WIEV WINON WIJSM WI	18:018-58-457- A- 18:018-58-457- A- 19:018-18-19-18-19-18-19-18-19-18-18-18-18-18-18-18-18-18-18-18-18-18-	40 39 40 40 40 40 40 40 40 40 40 40 40 40 40
WORQX WOMLB WOLEF WOME WODMY NEW ENGI Connecticu WIKQY WIBH WIKPMV WIFMV WIJJR WICSO WIKRY WIGSO WIKRY WILTB WICSO WIKRY WILTB WILTB WILTB WILTB WILTB WILTB WILTB WILTD	15480-48-137- A-30 15360-48-130- A-20 6982-38-79- A-14 439-11- 18- A- 9 45-5-5- B- 1 8-2-2 LAND DIVISION 161180-56-437- A-39 59010-56-423- A-35 45600-60-383- B-40 43120-44-392- A-34 4320-43-392- A-34 4320-43-392- A-34 4320-56-268- A-29 33258-32-251- A-27 26910-46-234- A-36 23430-55-221- A-27 26910-46-234- A-36 17987-45-160- B-26 17987-45-160- B-26 17987-45-160- B-26 17987-45-152- A-18 11780-31-152- A-18 11780-31-152- A-18 11780-31-152- A-18 10295-29-144- A-27 8694-37-99- A-17 8400-25-120- A-15 6755-28- 97- A-20 6300-30-84- A-25 5740-35- 82- B-12 5363-28- 83- A-17 3350-22- 70- A-6 6300-22- 67- A-21 3004-19- 65- A-21	WICOHH WILOHH WILOHH WILWX F. Massachu WIRY WIRY WILYG WILYG WILYG WILSG WIJSA WIJSA WIJSA WIJSM WIJSM WIJSM WIJSM WIJSM WIJOX WIJSM WIJSM WIJOX WIJO	18:018-58-457- A- 18:018-58-457- A- 19:018-18-19-18-19-18-19-18-19-18-18-18-18-18-18-18-18-18-18-18-18-18-	40 39 40 40 40 40 40 40 40 40 40 40 40 40 40
WORQX WOMLB WOLEF WOME WODMY NEW ENGI Connecticu WIKQY WIBH WIKPMV WIFMV WIJJR WICSO WIKRY WIGSO WIKRY WILTB WICSO WIKRY WILTB WILTB WILTB WILTB WILTB WILTB WILTB WILTD	15480-48-137- A-30 15360-48-130- A-20 15360-48-130- A-20 15360-48-130- A-20 439-11- 16- A- 9 45-5-5- B- 1 8-2-2 LAND DIVISION 16 61180-58-437- A-39 59010-58-423- A-35 45600-60-383-3 37520-56-268- A-29 33258-35-251- A-38 28665-52-221- A-27 26310-48-234- A-26 28430-55-216- B-22 2840-42-260- B-26 17987-45-160- A-33 14060-38-157- A-16 13427-41-132- A-18 1728-31-132- A-18 1728-31-132- A-18 1728-31-132- A-18 1728-31-132- A-18 1728-31-132- A-18 17387-38-38-38-38-38-38-38-38-38-38-38-38-38-	WICOHH WILOHH WILOHH WILWX F. Massachu WIRY WIRY WILYG WILYG WILYG WILSG WIJSA WIJSA WIJSA WIJSM WIJSM WIJSM WIJSM WIJSM WIJOX WIJSM WIJSM WIJOX WIJO	18018-58-457- A- 18076-61-401- B- 18568-57-315- B- 18568-38-284- A- 1803-58-284- A- 1804-58-284- A- 1804-58-284- A- 1805-38-120- A- 180	40 40 40 40 40 40 40 40 40 40 40 40 40 4
WORQX WOMLB WOLEF WOME WODMY NEW ENGI Connecticu WIKQY WIBH WIKPMV WIFMV WIJJR WICSO WIKRY WIGSO WIKRY WILTB WICSO WIKRY WILTB WILTB WILTB WILTB WILTB WILTB WILTB WILTD	15480-48-137- A-30 15360-48-130- A-20 15360-48-130- A-20 15360-48-130- A-20 15360-48-130- A-20 1439-11- 16- A- 9 145-5-5- B- 1 8-2-2 LAND DIVISION 1 61180-56-437- A-39 59010-56-423- A-35 14500-60-383- B-40 143120-44-392- A-34 143120-44-392- A-34 13258-53-251- A-38 13258-53-251- A-38 13258-53-251- A-38 13258-53-251- A-38 13258-53-251- A-38 14060-38-157- A-16 13427-41-132- A-18 11780-31-152- A-18 10295-29-144- A-27 894-37- 90- A-17 3500-28- 10- A-15 3600-30- 84- A-25 5740-35- 82- B-12 5363-26- 83- A-17 3350-22- 70- A-6 1830-22- 67- A-21 1004-19- 65- A-29 1935-18- 43- A-10 1550-20- 32- A-23	WICOHH WILOHH WILOHH WILOHH WILOH WIRY WIRY WIRY WILY WIKHE & WILY WILY WILY WILS WIJS WIJS WIJS WIJS WIJS WIJS WIJS WIJ	18018-58-457- A- 18078-61-401- B- 18041-61-401- B- 18568-57-315- B- 18356-51-270- B- 18356-4-20- B- 18356-42-101- B- 18356-43-5- 75-A- 18356-43-5- 75-A- 18356-43-5- 75-A- 18356-21-68-B- 183577-27-53- A- 18370-20- 71- A-	40 40 40 40 40 40 40 40 40 40 40 40 40 4
WORQX WORMLE WOR	15480-48-137- A-30 15360-48-130- A-20 9982-38-79- A-14 439-11- 16- A- 9 45-5-5- B- 1 8-2-2 LAND DIVISION (61180-56-437- A-39 59010-58-423- A-35 45600-60-383- B-40 43120-44-392- A-34 45120-44-392- A-34 4520-56-268- A-29 33258-53-251- A-38 25615-52-221- A-27 26910-48-251- A-38 1266-52-221- A-27 26910-48-251- A-38 1260-38-157- A-16 13427-41-132- A-18 11780-31-152- A-18 11780-31-32- A-3 1178-17-32- A-3	WICOH WICH WICH WICH WICH WICH WICH WICH WIC	18018-58-457- A- 18078-61-401- B- 18078-61-401- B- 185568-57-315- B- 185568-57-315- B- 18356-51-279- B- 18354-54-29- B- 18354-38-190- A- 18356-28-100- A- 18356-28-100- A- 18356-28-100- A- 18356-28-100- A- 18357-27- 38- 18577-27- 53- A- 18572-27- 53-	40 40 40 40 40 40 40 40 40 40 40 40 40 4
WORQX WOMLB WOLEF WOMEN WODMY NEW ENGI Connecticu WIKQY WIBH WIKPN WITM WITM WITM WITM WITM WITM WITM WITM	15480-48-137- A-30 15360-48-130- A-20 15360-48-130- A-20 15360-48-130- A-20 15360-48-130- A-20 15360-48-130- A-20 158-2-2	WICOHH WICHH WICHH WICHH WIRY WIRY WIRY WIRY WIKHE & WILYJ WIEF WILYJ WIESG WIJSS	18018-58-457- A- 18078-61-401- B- 18041-61-401- B- 18568-57-315- B- 18568-57-315- B- 18356-51-270- B- 18351-51-20- B- 18351-51-51-51-51-51-51-51-51-51-51-51-51-5	40 40 40 40 40 40 40 40 40 40
WORQX WOMLB WOLEF WOMEN WODMY NEW ENGI Connecticu WIKQY WIBH WIKPN WITM WITM WITM WITM WITM WITM WITM WITM	15480-48-137- A-30 15360-48-130- A-20 15360-48-130- A-20 15360-48-130- A-20 15360-48-130- A-20 15360-48-130- A-20 158-2-2	WICOHH WICHH WICHH WICHH WIRY WIRY WIRY WIRY WIKHE & WILYJ WIEF WILYJ WIESG WIJSS	18018-58-457- A- 18078-61-401- B- 18041-61-401- B- 18568-57-315- B- 18568-57-315- B- 18356-51-270- B- 18351-51-20- B- 18351-51-51-51-51-51-51-51-51-51-51-51-51-5	40 40 40 40 40 40 40 40 40 40
WORQX WOMLB WOLEF WOMEN WODMY NEW ENGI Connecticu WIKQY WIBH WIKPN WITM WITM WITM WITM WITM WITM WITM WITM	15480-48-137- A-30 15360-48-130- A-20 15360-48-130- A-20 15360-48-130- A-20 15360-48-130- A-20 15360-48-130- A-20 158-2-2	WICOHH WICHH WICHH WICHH WIRY WIRY WIRY WIRY WIKHE & WILYJ WIEF WILYJ WIESG WIJSS	18018-58-457- A- 18078-61-401- B- 18041-61-401- B- 18568-57-315- B- 18568-57-315- B- 18356-51-270- B- 18351-51-20- B- 18351-51-51-51-51-51-51-51-51-51-51-51-51-5	40 40 40 40 40 40 40 40 40 40
WORQX WORMLE WOR	15480-48-137- A-30 15360-48-130- A-20 9982-38-79- A-14 439-11- 16- A- 9 45-5-5- B- 1 8-2-2 LAND DIVISION (61180-56-437- A-39 59010-58-423- A-35 45600-60-383- B-40 43120-44-392- A-34 45120-44-392- A-34 4520-56-268- A-29 33258-53-251- A-38 25615-52-221- A-27 26910-48-251- A-38 1266-52-221- A-27 26910-48-251- A-38 1260-38-157- A-16 13427-41-132- A-18 11780-31-152- A-18 11780-31-32- A-3 1178-17-32- A-3	WICOH WICH WICH WICH WICH WICH WICH WICH WIC	18018-58-457- A- 18078-61-401- B- 18081-61-401- B- 18568-57-315- B- 18356-51-270- B- 18356-51-270- B- 1800-50-251- B- 1800-50-251- B- 1800-50-251- B- 1800-50-251- B- 1800-50-251- B- 1800-50-25- B- 1800-50-25- B- 18010-50-25- B- 18010-50-25- B- 18010-50-25- B- 18010-50-25- B- 18010-50-25- B- 18010-50-25- B- 18010-50-50- B- 18010-50-25- B- 18010-50-2	40 40 40 40 40 40 40 40 40 40

(Continued on next left-hand page)



The NEW Edition of

HOW TO BECOME A RADIO AMATEUR

Universally recognized as the standard elementary guide for the prospective amateur

This new enlarged 8th Edition makes the book even more valuable than before

THE opening pages are devoted to an explanation of amateur radio, of its competitive phases and the thrill of distant communication. The next section tells how radio works, giving an elementary explanation of electric current, resistance, coils, condensers, resonance, tuning, radiation, vacuum tubes as detectors, amplifiers, oscillators. Then you move on to an explanation of the amateur bands, with a chart showing the various bands assigned for amateur use. In this new edition two different methods of memorizing the code are shown, together with suggestions on ways of acquiring speed in reading the code.

The construction of a complete station for the beginning amateur is described; in fact, two complete outfits are shown, one built on wood and the other on metal, the builder being given his choice of the material with which he prefers to work. Plenty of illustrations and large-labelled photographs make it easy for you to understand the construction. The receiver is a simple yet efficient unit, the operation of which is explained in detail before construction is begun. It is first shown in wooden breadboard style, in this form it may be built for about \$11.00. This receiver using the same parts is also shown built in a metal cabinet. Details for the winding of the coils are

so complete that there is little chance of making a mistake. You are told how to use the receiver and how to understand what you hear.

The next section is devoted to the construction and operation of the transmitter. For the transmitter, as for the receiver, there are the keyed photographs and complete constructional details of either the breadboard or cabinet type of unit. The transmitter, including the power supply, can be built for approximately \$22.00. It, too, can be built on either wood or metal.

In addition the book tells you exactly how to test out each unit after it is built. There should be no question of your ability to make each of these units work. Full information concerning adjustment is given. Various types of antennas which can be used are shown, from these the one most suited to any location can be selected. A chart gives the exact specifications and dimensions for each type.

The concluding section describes the procedure in getting the requisite federal licenses, the cities where examinations are given, and the general requirements. It also gives tips on operating technique for your guidance when you put your station on the air for the first time.

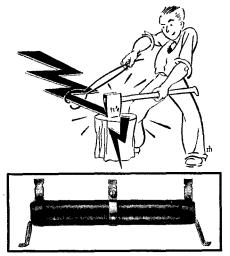
For the man who wants to become a radio amateur, here is

HOW TO BECOME A RADIO AMATEUR

25 cents postpaid

(No stamps, please)

AMERICAN RADIO RELAY LEAGUE, INC., WEST HARTFORD, CONN.



ADJUSTOHM RESISTOR

Adjustable contact saves purchasing an assortment of fixed resistors. Available from 10 to 200 watts.

Send for circular 507

LEONARD WARD ELECTRIC COMPANY

41 South Street

Mount Vernon, N. Y.



Here's a laboratory instrument with ranges so wide it will not only take care of today's engineering requirements—but tomorrow's as well.

It's the Rider VoltOhmyst and with it you can measure DC voltages in high resistance photo-cell circuits, television circuits, bias cells, operating voltages across tuned circuits with the signal present—with surprising speed and accuracy. No zero re-set! This instrument measures the actual operating voltage. No circuit loading. Its extremely high input resistances-16,000,000 ohms between .05 and 500 volts and 160,000,000 ohms between 500 and 5,000 volts—makes the Rider VoltOhmyst a universal instrument—one that truly minimizes obsolescence. Get full details and specifications from your RCATest Equipment Distributor—or write to the address below. The Rider VoltOhmyst is Stock No. 163—net price \$57.50.



W1KVB 1317-17- 31- A W1LRO 1080-18- 20- A W1LYL 810-18- 19- A-14 W1LAO 560-14- 21- B- A- W1ALG 560-14- 21- B- 4	W1LWB 300- 8- 16- A- 4 W1LYE 50- 4- 5- A- 1 Phone W1LBV 1- 1- 1
W1ALG 560-14- 21- B- 4 W1LBW 500-10- 20- A- W1FSK 344-11- 13- A- W1FSK 344-11- 13- A- W1FSK 344-11- 15- B- 2 W11XU 280- 8- 14- A- W1KYP 228- 7- 13- A- 5 W1ESM 162- 9- B- B- 3 W1LZX 30- 3- 4- A- 1 W1FZH 10- 2- 2- A- 1 W1FZH 10- 2- 2- A- 1 W1KYX* 8- 2- 2 W1LNN 3- 1- 1- A- 2 W1LYU171 W1LXO171 W1LXO106 W1PH W1LXD 106 W1L	Vermont W1EZ 74865-62-483- A-40 W1KTB 36620-54-272- A-38 W1EJK 20050-40-202- A-30 W1KOO 19321-41-191- A-36 W1KIG 15085-36-171- A-23 W1JVS 4440-20-111- B-14 W1BJB/1 1768-18- 40- A-8 W1BZS 880-16- 23- A-10 W1KJG Phone W1BJB/1 705-12- 24- A-10 W1FGO* 2- 1- 1
Phone WIJNX 12258-43-144-AB-32	NORTHWESTERN DIVISION Alaska K7GOM 7118-39-74- A-24
W1PZ 5920-40- 75- B-26 W1JCX 5576-41- 69- B-17	K7GOM 7118-39- 74- A-24 K7HJL* 24 Phone
W1JCI 1020-17- 30- B-14 W1JOM 675-12- 23- A-18	K7HQZ 2-1-1
WIERH 648-12-27- B- 6 WILOK 300-8-15- A- 6 WILEA 240-8-15- B- 9 WIWV 132-6-11- B- 1 WIALB 90-6-6-A-3 WIHIL 90-6-6-A-6 WIYW* 50-5-5 WIEZL* 12-2-3	Idaho
W1HWE* 8-2-2 W. Massachusetts	W7GGH 613-14- 18- A- 3
W1EOB 66220-61-408- A-37 W1EVS 26672-47-229- A-37 W1FN7 26370-36-292- A-38 W1FKI 19140-44-219- B-33 W1BIV 18953-42-182- A-32 W1AZW 18950-38-190- A-26	Montana W7JC 47100-60-398- B-40 W7GRR 30780-54-228- A-33 W7FMV 15015-44-139- A-27 W7HCV 13916-49-144- B-22 W7HEM 11914-46-134- B-30
W1JLT 16072-49-163- B-27	W7EOD 3250-26- 51- A-14 W7GLM 2925-25- 39- A-14
WIGHE 10/04-40-11/- D-1/	W7EWR 728-13-29- B-6 W7CT 120-6-8-A W7HPC 85-4-9-A-8
	W7FSP* 50-4-5-A W7FTV 40-4-4-A-2
W1LHY 4758-22-88- A-13 W1KIK 3798-31-49- A	W7GWO 87-3-5-A-3 W7CPY 8-2-2-B
W1BKG 3300-22- 60- A- 6 W1KJO 3010-19- 66- A- 7 W1KOS 2940-21- 57- A-36	W7FLT 18296-52-146- A-40 W7EOI 15016-56-145- B-22
WIKOS 2940-21-57- A-36 WIBDV 812-13-25- A-3 WIKT 15-2-3-A-1	W7CT 1750-25- 35- B-20 W7BOZ 350-10- 14- A- 4
Phone W1AUN 5166-42-63- B-26	W7FTV 40- 4- 4- A W7CPY 20- 2- 5- B W7DEN 10- 2- 2- A- 1
WIBDV 1120-14- 32- A-10 New Hampshire	Oregon
W1BFT 81298-62-526- A-40 W1FTJ 49445-62-319- A-39	W7DZL 43403-54-323- A-38 W7GPP 42488-55-315- A-36 W7HGP 30472-51-240- A-40
W1AWU 16421-29-227- A-20 W1KIN 8138-31-105- A- 9 W1KLV 6006-33- 92- B-21	W7ECI 22875-50-183- A-39 W7FPR 8908-39-162-AB-26
W1KLV 6006-33- 92- B-21 W1IP 5938-25- 95- A- 9 W1EAL 5014-23-109- B-21	W7GVG 8704-33-106- A-28 W7CYU 8282-41-102- B-24 W7GUR 5655-29- 79- A
W1JDP 4590-24- 76- A-25 W1EWF 4200-30- 70- B-13	W7BOH 4648-26- 72- A-20
W1LIN 1732-21- 33- A-14 W1MGH 1065-12- 36- A-16 W1KLV* 363-10- 15- A- 2	W7LT 846- 9- 47- B-19 W7GUP* 25
WiDUK* 5-2-2-A	Phone W7GNJ 13008-48-136- B-30 W7GVX 5282-34- 63- A-15
W1ATE 21417-59-184- B-36 W1IJB 11040-46-120- B-27	W7ADH 1344-24- 28- B- 3 W7ENC* 1- 1- 1
Rhode Island W1KOG 33705-42-322- A-36	Washington W7CMB 76073-63-485- A-40
W1AO32 22240-52-310- B	W7AYO 52320-60-436- B-38 W7EK 44820-60-376- B-37
W1BBN 24475-55-230- B-35 W1KWA 20600-40-206- A-19	W7F1V 44310-56-324- A-38
W1LAB 20250-45-226- B-21 W1LIV 13479-41-132- A-30 W1LDL 11850-30-158- A-20	W7AKP 31980-60-269- B-40 W7FJQ 30505-52-237- A-26 W7HAD 20250-45-180- A-36
W1KRQ* 5504-32-87- B-16 W1BLS 3810-30-64- B-18	W7GUV* 18914-49-193- B W7FOG 14847-49-152- B-29
W1MBM 3125-25- 50- A-21 W1EOF 2875-23- 50- A- 9 W1AOP 1825-20- 38- A- 5	W7HBL 13110-38-140- A-22 W7WU 9343-37-102- A-25 W7GVP 9000-36-100- A-23
W1AEI 1200-15- 32- A- 6	W7HIF 8145-36- 91- A W7HJC 6743-29- 93- A
W1LQA 1063-17- 25- A- 5	W7GWT* 6126-29- 86- A

(Continued on next left-hand page)



Maurice E. Kennedy, W6KQ, 415 W. Lexington Drive, Glendale, California

MICROPHONES THAT STAY YOUNG

Model D-104 Never Grows Old

Microphones may come and microphones may go, but Model D-104, the "oldest" member of the Astatic Microphone family, stays young, vigorous and efficient. Long the preference of a great host of veteran amateurs, Model D-104, included along with many later models, continues in demand. Years of dependable performance have made this sturdy, "tested and true" microphone a grand favorite.

See Your Jobber or Write for Catalog

ASTATIC MICROPHONE LABORATORY, INC. In Canada: Canadian Astatic Ltd., Toronto, Ontario YOUNGSTOWN, OHIO

Crystal Products Licensed Under Brush Development Co. Patents



RADIO

ENGINEERING, broadcasting, aviation and police radio, servicing, marine radio telegraphy and telephony, Morse telegraphy and railway accounting taught thoroughly. 48 weeks' engineering course, equivalent to three years of college radio work. School established 1874. All expenses low. Catalog free.
DODGE'S INSTITUTE, Day Street, Valparaiso, Indiana

HO VOLTS AC Katolight Anytime, Anywhere! with Planse HO VOLTS AC

Have special piant for operating radio re-ceivers and transmitters. Closs voltage reg-ulation. Full 350 watts AC and 100 watts at 6 volts. Filtered and Shielded. Amateur's price-JRAS, 350 watt \$67.50 Amateur's price-JR55, 550 watt 97.50

Other sizes up to 10,000 watts. "Ask your jobber"

KATOLIGHT, Mankato, Minn., U.S.A.




EASY TO LEARN CODE

INSTRUCTOGRAPH COMPANY

Dept. Q, 912 Lakeside Place, Chicago, Illinois Representative for Canada: Radio College of Canada, 54 Bloor St. West, Toronto





Designed for Application

• The new MILLEN line of MODERN PARTS for MODERN CIRCUITS includes: transmitting condensers, receiving condensers, sockets, QuartzQ coil forms, standoffs, dials, IF transformers, RF chokes, safety terminals, etc., etc.

Catalogue Upon Request



demand

"PRECISION" Series 870

Automatic Push Button AC-DC Multi-Range Tester 29 RANGES including 3000 volts AC & DC 1200 MIL-LIAMPERES

Specifications

* Six D.C. Voltage Ranges at 1000 ohms per volt to 3000 volts * 1000 ohms per volt to 3000 volts * 1000 ohms per volt to 3000 volts * 1000 ohms can to the voltage Ranges to 1200 milliam per s * Three Resistance Ranges: 0-5000 ohms (20 ohms at center of scale) 0-500,000 ohms at center of scale) 0



Ask for the PRECISION TEST EQUIPMENT 1940 CATALOG

PRECISION APPARATUS COMPANY

647 Kent Avenue Brooklyn, New York Export Div.: 458 Broadway, New York, U. S. A. — Cables: Morhanex

	SOURCE STREET, TOWNS OF THE PARTY STREET, ST. P. S.	- 73	Marie Actions at	
W7WY W7AUP W7BCS W7ALH W7ETO W7LD W7AIB* W7BSX W7BG W7CWN* W7HKA W7HKM W7HJE W7FWD* W7FMO* W7FMANI W7FLG W7FNON W7ALH W7HJE	5750-25- 92- A-28 3750-30- 50- A-11 2910-24- 48- A-13 750-15- 25- B- 5 420-10- 22- B-11 338- 9- 15- A- 4 287- 5- 23- A 182- 7- 13- B- 2 160- 8- 10 144- 9- 16- B- 7 5- 1- 2- A 3- 1- 1- A 2- 1- 1 32- 1- 1 32- 1- 1- A 3113-10- 53- A-34 460-10- 23- B- 8 84- 6- 7- B- 8 84- 6- 7- B- 8	W6MEK W6GUR W6CLZ W6PYG W6PLJ* W6GEG Phone W6QEU W6IWU	330- 8- 18- 20- 10105-47-111- 600-15- 20- in Valley 57493-61-379- 26861-57-190- 10170-45-113- 9250-37-102- 3685-22- 68- 1120-16- 28- 36383-49-301- 7438-34- 88-	A-39 A-36 B-21 A-30 A-12 A- 6 A-22 A-34
Pacific Di	VISION	W6QON	4419-29- 64-	A
Hawaii K60QV K6QYI K6CGK W6ERQ/I K6NSD*	12650-44-115- A-30 9675-45- 86- A-22 3402-24- 64- B \$\cent{C6*} 18- 3- 3- B- 1 10- 2- 2	North Care W4CEN W4WE ³⁵ W4DW W4ACA W4DLX	olina 48203-59-410- 30648-46-267- 21244-47-226-	A-40 B
W6QQL	59398-62-481- B-39		1190-16- 31-	A- 5
	8325-36- 94- A-21		32-	
		W4DST	5476-37- 75-	B-19
W6FUO W6GSB W6HCE W6CW*	17808-53-170- B-24 14831-54-136- B-26 4030-31- 53- A-25	South Care W4DAM W4EZF W4EMT	olina 27248-52-268- 13650-39-141- 8798-34-107-	
W6PBV	50175-60-338- A-38	W4CZA	4938-25- 79-	Ā-18
Wenge	30607-53-232- A-32	W4FWO	36 4 - - 5	B- 2
W6QNK W6LCS W6QLO W6RTD W6NQU	3010-34-227- A-40 21114-51-208- B-39 6122-31- 79- A-22 910-12- 28- A-15 585-14- 17- A- 7 10- 2- 2- A-	Phone W4AZT W4FWO	4160-32- 65-	B-12 B- 6
W7MF/6 W6KDX	3024-28- 55- B-16 2- 1- 1	W3FBL W3GKL W3FQP	47200-59-400- 42600-60-356-	
East Bay W6TT W6IMI W6HJE W6OKK W6PHS W6CSJ W6LMZ W6PHZ W6OVU W6EJA	42822-61-351- B-39 25872-56-233- B-35 23901-47-205- A-39 21890-44-201- A-31 19864-52-191- B-31 19260-48-161- A-34 1505-39-120- A-22 9870-35-143- B-28 5292-27- 98- B-23	W3EQQ W3BSB W3ALF W3CFL W3GTS W3IHN W3HWJ W3ICL W3GPY W3GAL**	17801-47-153- 8550-38- 91- 6520-32- 82- 4096-32- 64- 2376-22- 54- 1763-17- 42- 715-13- 22- 423-13- 13- 270- 9- 12-	A-22 B-11 B- 4 A-15
W6CIS/6* W6REP W6RXW	289- 7- 17- A- 4 233- 6- 16- A- 7	W3GWQ	11045-47-118- 9360-45-106-	B-35 B-18
W6LVI W6CMG W6JOH	91- 7- 7- B- 2 63- 5- 5- A- 1 90	W3EZR W3HAO W3EQQ	2856-28- 51- 420-12- 14-	B-13 A- 3 A- 1
W6ITH W6OCH	55676-62-449- B-4 ₀ 45694-62-370- B-3 ₁	W8OXO	52178-54-388-	A-37 B-40
		W8PSR	46180-56-332-	Å-40
W6PGB	30936-56-313-AB-37	W8RCN	31620-51-248-	A-39 A-37
W6CIS	11808-48-123- B-15	W8BTV	26169-53-198-	A-38
W6MCQ		WSNTV	13499-33-188-	A-33 A-30
W6ZS	3696-33- 56- B-13	W8TGH	11760-48-104-	A-27
		- W8MIP W8SHW		B-26 A-22
W6PLM*	20-2-54	W8TDG	3850-28- 56-	A-31
	8- 2- 2- B	W8EHA	1856-14- 51-	A- 9
Phone Wacipp	5411-37- 50- 4-9-	W8DFC	1120-14- 32-	AB- 7 A- 9
W6SG	8- 2- 2- B	W8JKN		
W6ZI*	4-2-2	Phone	19400 FO 100	20.00
Sacrament W6NHA	42123-57-370- B-36	W8JM W8JKN	10165-38-114- 10- 2- 2-	A-37
	WYAUP WYBCS WYALH WYGVH WYBCS WYALH WYGVH WYETO WYLD WYESS WYBSS WYBSS WYCWN* WYHKA WYHKA WYHKE WYCWN* WYHKA WYHIE WYEKA WYANI	W7WY 5750-25-92- A-28 W7AUP 3750-30-50- A-11 W7BCS 2910-24- 48- A-13 W7ALH 750-15-25- B-5 W7GYH 420-10-22- B-11 W7BTO 338-9-15- A-4 W7LID 287-5-23- B-2 W7BSX 160-8-10	W7WY 5750-25- 92- A-98 W7AUP 3750-30- 50- A-11 W7BCS 2910-24- 48- A-13 W7ALH 750-15- 25- B-5 W7GVH 420-10- 22- B-11 W7ETO 338- 9-15- A-4 W6RMP W7LD 287- 5- 23- A W6RMP W7BSX 160- 8- 10 W6EUH W7BCS 144- 9- 18- B- 7 W7BMA 5- 1- 2- A W6EMP W7BMA 2- 1- 1 W6IMV W7HIE W7FWD 30 W7HMA 2- 1- 1 W6IMV W7FLG 144- 9- 18- B- 7 W7EMA* 2- 1- 1 W6IMV W7FLG 14472-54-136- B-18 W7FLG 14472-54-136- B-18 W7FLG 14472-54-136- B-18 W7FLG 1755-27- 33- B- 8 W7ALH 1313-10- 53- A-34 W6UR W6GUR W7EKA 440-10- 23- B- 8 W7ALH 84- 6- 7- B W6GEU W6QON Haweii K60QV 12650-44-115- A-30 K6QYI 9675-45- 86- A-22 K6CGK 3402-24- 64- B W6EW K6CGK 3402-24- 64- B W6EW W6EW 5075-45- 86- A-22 W6CUL 59398-62-481- B-39 W6EVE W6ERQ/K6* 18- 3- 3- B- 1 K6NSD* 10- 2- 2 W6ERQ/K6* 18- 3- 3- B- 1 K6NSD* 10- 2- 2 W4CEN W6CUL 59398-62-481- B-39 W6EVE 6- W6ERQ W4DLM W6QUL 59398-62-481- B-39 W6EVE 6- W6ERG W6CEG W4DAM W4EXF W6CW 5075-60-338- A-38 W6CUS 6122-31- 79- A-22 W6CUS 21114-51-208- B-39 W6EDY 50175-60-338- A-38 W6CUS 6122-31- 79- A-22 W6CUS 21114-51-208- B-39 W6EDS 50175-60-338- A-38 W6CUS 6122-31- 79- A-22 W6CUS 21114-51-208- B-39 W6EDS 50175-60-338- A-38 W6ECS 50175-60-338- A-38 W6ECS W6EX 2-1- 1 W6EX W4DAM W4EZF W6ENT 585-14- 17- A-7 W6ERD 585-14- 17- A-7 W6ENGU 910-12- 28- A-15 W6END 585-14- 17- A-7 W6ENGU 9300-1-7-205- A-39 W6EUS 2300-1-7-205- A-39 W6EUS 230-1-7-7-B-2 W6EUS 2300-1-7-205- A-39 W6EUS 2300-1-7-205- A-39 W6	WTWY


BUY ON EASY TERMS • MAIL ORDERS PROMPTLY FILLED • Write for FREE CATALOG

Don't dream-Buy now.



FEATURES

- ★ Lower Circuit Noise
- ★ Negative Feedback
- ★ Uni-View Dial
- ★ Accurate Signal Reset
- ★ Calibrated Bandspread
- ★ Variable, Six Step Crystal Filter I.F. Circuit
- ★ Voltage Regulated Power Supply
- ★ Improved Image Rejection
- ★ Improved Noise Limiter
- ★ 500 to 31,000 KC



Pre-Selector Stage — 10 Tubes — Level Meter — Sensitivity Control — C-W Oscillator Magnetite Core IF Transformers — Headphone Jack — Standby Switch with Terminals for Relay — Modern Styling.

Model

AR77

Cash Price

Down Payment per mo. for 12 mos.

AR77 less speaker \$139.50 with speaker \$147.50

\$13.95 \$11.09 \$14.75 \$11.73

> Write for FREE 100-page CATALOG

Would YOU Like to Be a Famous Amateur?

You will never be well known with a fist like a foot. If you've practiced a long time but still copy "letter-for-letter" at slow speed and send poorly with key or "bug," you know something is wrong. You've missed that "coordinative knack," necessary to speed and copying behind. No need to worry about it or try further to overcome it by practice. Of course, practice is necessary but you must KNOW the HOW and the WHY of practice for developing the necessary FACULTIES that mean your success as an operator.

Since the all-time speed Candler-trained opera-tors, don't you believe Candler training should help you to realize your ambition?

T. R. McElroy, official champion, speed 75.1 champion, speed 75.1 WPM, says: "Candler training must be good for it gave McDonald and me our speed and skill."





THE NEW BOOK OF FACTS Tells you the whole story and a postal will bring it to you. No obligation.

CANDLER SYSTEM CO.

Dept. Q-5, Asheville, North Carolina, U.S.A.



ROCKY M	r. Division		W4PEI	550-11- 20- 108- 6- 9- 15- 2- 3-	A- 3
Colorado			W4EEO W4EIH	108 6 9	B- 2 A
W9WTW W9YFJ	42240-60-353- 17860-50-145-	B-38		10-2- 0-	A
W9SBB	15244-44-173-	A~29 B~25	Phone W4DRZ	18821-59-163-	B-22
WOCAA	5363-33- 65-	A	11 23102	10021-00-100-	13-22
W9EII	2915-22- 53-	A-16	Western Fl	orida	
WadDC3	2175-20- 45-	A-25	W4EPT	50802-57-359-	A-40
W9BML W9GLG	1733-21- 35- 935-17- 22-	A−14 A−17	W4BSJ W4AXP	32895-51-324- 4065-32- 85-4	B-40
WOOLC	920-16- 24-	A-12		4000-04- 80-7	7D-91
W9QEC W9CDP	420-12- 18-	B- 3	Phone W4MS	4224-32- 66-	В
W9RVW	180- 6- 12-	A- 2	44 41410	####-04- 00-	D
Phone		_	Georgia		
W9ZIX	17600-55-161-	B-26	W4DIA	49010-58-341- 34155-55-312-	A-35
W9CAC W9UXI	13915-55-128- 3360-28- 48-	B-34 A- 9	W4FIJ	34155-55-312-	B-39
W9IVT	180- 9- 10-	A- 9	W4AQL>S W4FVC	24500-49-251-	B-40 B-33
			W4DYH40	12177-41-150- 9072-42-108-	B
Utah-Wyor W6FRN	ning		W4CRO	9000-36-100- 3224-28- 55-	A-20
W6FRN	34762-54-258-	A-31	W4GIE	3224-28- 55-	B-13
W6PQT W7GEE	33488-56-299- 23790-52-183-	B-33	W5FIT/4	2228-22- 41-	A-30
W7DES	14223-45-128-	A-17 A-18	W4FUP*	40-	
W7GCO	7515-45- 84-	B-15	Phone W4BK	18- 3- 3-	
W7HMQ W6OWV	7515-45- 84- 5142-34- 62-	A-20	W4FVY	2- 1- 1-	
W6OWV	3578-27- 53-	A-20 A- 9 A-11	W4ERT*	2- 1- 1-	
W6QVY W6RIM	1650-20- 33- 926-13- 29-	A-11 A			
	920-13- 29-	A	West Indie		
Phone W6DTB	29610-63-235-	B-29	K4FCV	18612-47-200-	B-25
W7HEY	22880-55-211-	B-28	K4DTH K4KD	16503-41-164- 4080-34- 60-	A-28 B-15
W7HDS	1083-19- 29-	B-12	1731710	4000-04 00-	D-19
W6NPU*	10-2-2-	A	Southwes	TERN DIVISION	
Correction	net Descares		Los Angele		
	rern Division		W6GRL41	79552-64-635-	B-39
Alabama W4CYC	6172959-419-	A-40	W6IOJ	59100-60-396-	A-39
W4EV	61000-61-502-	B-39	W6HZT W6PUZ	53248-64-419- 51625-59-350-	B-39
W4ECI	61000-61-502- 53651-57-381-	A-39	W6NLZ*	45360-60-305-	A-40 A-30
W4EDR	39750-50-318-	A-32	W6MLY	44378-61-291-	A-40
W4AAQ W4EOX	36225-60-242- 11224-41-115-	A-36 A-22	W6NLI	43185-61-292-	AB-38
W4EBZ	10038-42-120-	B	W6MUO W6RDR	42630-58-295- 40390-56-291-	A-39
W4GAG	9810-36-110-	Ā	WOONG	33748-59-288-	A-39 B-40
W4FZG	6169-31-107-	B-29	W6KJG	32828-58-284-	B-38
W4AKP W4EHH	4140-30- 69- 3156-25- 51-	B-15	W6LJD	24084-54-221-	B
W4FNI	3156-25- 51- 3000-24- 51-	A-11 A-24	W6PMA	20000-50-160-	A 2 a
W4GFQ	1645-17- 39-				A-36
W4CVM		A-11	WARHE	18213-47-155-	A-28
	755-14- 21-	A-8	W6FHE	20000-50-160- 18213-47-155- 15813-46-139- 11800-40-120-	A-28 A-36
W4DS	755-14- 21- 560-14- 16-	A- 8 A- 3	W6FHE W6FMZ W6OEJ	11800-40-120- 10080-40-127-	A-28 A-36 A-19 B-20
W4DS W4GBV	755-14- 21- 560-14- 16- 546-13- 21-	A-8 A-3 B-8	W6FHE W6FMZ W6OEJ W6SN	11800-40-120- 10080-40-127- 9646-53- 91-	A-28 A-36 A-19 B-20
W4DS W4GBV W4GGC	755-14- 21- 560-14- 16-	A- 8 A- 3	W6FHE W6FMZ W6OEJ W6SN W6DBT*	11800-40-120- 10080-40-127- 9646-53- 91- 9503-43-112-	A-28 A-36 A-19 B-20 B-10 B-20
W4DS W4GBV W4GGC Phone	755-14- 21- 560-14- 16- 546-13- 21- 210- 7- 7-	A-8 A-3 B-8 A-2	W6FHE W6FMZ W6OEJ W6SN W6DBT*	11800-40-120- 10080-40-127- 9646-53- 91- 9503-43-112- 8140-37-110-	A-28 A-36 A-19 B-20 B-10 B-20 B-31
W4DS W4GBV W4GGC	755-14- 21- 560-14- 16- 546-13- 21-	A-8 A-3 B-8	W6FHE W6FMZ W6OEJ W6SN W6DBT* W6QYE W6KSX W6ARO	11800-40-120- 10080-40-127- 9646-53- 91- 9503-43-112- 8140-37-110- 8000-40- 80- 7200-40- 90-	A-28 A-36 A-19 B-20 B-10 B-20 B-31 A-21 B-30
W4DS W4GBV W4GGC Phone W4ECF W4FUM W4FLS	755-14-21-560-14-16-546-13-21-210-7-7- 14586-51-143-2856-28-51-456-12-23-	A- 8 A- 3 B- 8 A- 2 B-24 B-17 B-11	W6FHE W6FMZ W6OEJ W6SN W6DBT* W6QYE W6KSX W6ARO W6BHV	11800-40-120- 10080-40-127- 9646-53- 91- 9503-43-112- 8140-37-110- 8000-40- 80- 7200-40- 90-	A-28 A-36 A-19 B-20 B-10 B-20 B-31 A-21 B-30 B-
W4DS W4GBV W4GGC Phone W4ECF W4FUM W4FLS W4FTP	755-14-21-560-14-16-546-13-21-210-7-7- 14586-51-143-2856-28-51-456-12-23-312-12-13-	A- 8 A- 3 B- 8 A- 2 B-24 B-17 B-11	W6FHE W6FMZ W6OEJ W6SN W6DBT* W6QYE W6KSX W6ARO W6BHV	11800-40-120- 10080-40-127- 9646-53- 91- 9503-43-112- 8140-37-110- 8000-40- 80- 7200-40- 90-	A-28 A-36 A-19 B-20 B-10 B-20 B-31 A-21 B-30 B B-12
W4DS W4GBV W4GGC Phone W4ECF W4FUM W4FLS W4FTP W4DXI	755-14-21-560-14-16-546-13-21-210-7-7- 14586-51-143-2856-28-51-456-12-23-312-12-13-264-11-13-	A-8 A-3 B-8 A-2 B-24 B-17 B-11 B-5 B-3	W6FHE W6FMZ W6OEJ W6SN W6DBT* W6QYE W6KSX W6ARO W6BHY W6PJR W6MYT	11800-40-120- 10080-40-127- 9646-53-91- 9503-43-112- 8140-37-110- 8000-40-80- 7200-40-90- 5544-36-77- 4992-32-78- 4760-32-60-	A-28 A-36 A-19 B-20 B-10 B-20 B-31 A-21 B-30 B-
W4DS W4GBV W4GGC Phone W4ECF W4FUM W4FLS W4FTP W4FTP W4AUP	755-14-21-560-14-16-546-13-21-210-7-7- 14586-51-143-2856-28-51-456-12-23-312-12-13-264-11-13-	A- 8 A- 3 B- 8 A- 2 B-24 B-17 B-11	W6FHE W6FMZ W6OEJ W6SN W6DBT* W6QYE W6QYE W6KSX W6ARO W6BHV W6FJR W6MYT W6QNV W6JQB	11800-40-120- 10080-40-127- 9646-53- 91- 9503-43-112- 8140-37-110- 8000-40- 80- 7200-40- 90- 5544-36- 77- 4992-32- 78- 4760-32- 60- 4440-30- 75-	A-28 A-36 A-19 B-20 B-10 B-20 B-31 A-21 B-30 B-12 A-19
W4DS W4GBV W4GGC Phone W4ECF W4FUM W4FLS W4FTP W4DXI W4AUP W4FYB*	755-14-21-560-14-16-546-13-21-210-7-7- 14586-51-143-2856-28-51-456-12-23-312-12-13-264-11-13-48-3-8-30-3-5	A-8 A-3 B-8 A-2 B-24 B-17 B-11 B-5 B-3	W6FHE W6FMZ W6OEJ W6SN W6DBT* W6CYE W6KSX W6ARO W6BHV W6PJR W6MYT W6QNV W6JQB W6NQG	11800-40-120- 10080-40-127- 9646-53- 91- 9503-43-112- 8140-37-110- 8000-40- 80- 7200-40- 90- 5544-36- 77- 4992-32- 78- 4760-32- 60- 4440-30- 75- 4316-26- 83- 3923-29-105-	A-28 A-36 A-19 B-20 B-10 B-20 B-31 A-21 B-30 B-12 A-19 B-10 AB-20
W4DS W4GBV W4GGC Phone W4ECF W4FUM W4FLS W4FTP W4DXI W4AUP W4FYB*	755-14-21-560-14-16-546-13-21-210-7-7- 14586-51-143-2856-28-51-456-12-23-312-12-13-264-11-13-48-3-8-30-3-5-orida	A-8 A-3 B-8 A-2 B-24 B-17 B-11 B-5 B-3 B-2	W6FHE W6FMZ W6OEJ W6SN W6DBT* W6GYE W6KSX W6ARO W6BHV W6FJR W6MYT W6QNV W6JQB W6NQG W6DIO	11800-40-120- 10980-40-127- 9646-53- 91- 9503-43-112- 8140-87-110- 8000-40- 80- 7200-40- 90- 5544-36- 77- 4992-32- 78- 4760-32- 60- 4440-30- 75- 4316-28- 83- 3923-29-105- 3306-29- 57-	A-28 A-36 B-20 B-10 B-20 B-31 A-21 B-30 B-12 A-19
W4DS W4GBV W4GBV W4GGC Phone W4ECF W4FUM W4FLS W4FTP W4DXI W4AUP W4FYB* Eastern FI W4COB	755-14- 21- 560-14- 16- 546-13- 21- 210- 7- 7- 14586-51-143- 2856-28- 51- 456-12- 23- 312-12- 13- 264-11- 13- 48- 3- 8- 30- 3- 5- orida 30540-60-259-	A-8 A-3 B-8 A-2 B-24 B-17 B-11 B-5 B-3 B-2 B-37	W6FHE W6FMZ W6OEJ W6SN W6DBT* W6QYE W6KSX W6ARO W6BHY W6PJR W6MYT W6QJW W6JQB W6NQG W6DIO	11800-40-120- 10080-40-127- 9646-58- 91- 9503-43-112- 8140-37-110- 8000-40-80- 7200-40-90- 5544-36-77- 4992-32-78- 4760-32-60- 4440-30-75- 4316-28-83- 3923-29-105- 3306-29-57- 3304-28-59-	A-28 A-36 A-19 B-20 B-10 B-31 A-21 B-30 B-12 A-19 B-10 AB-29 B-11
W4DS W4GBV W4GGC Phone W4ECF W4FUM W4FLS W4FTP W4DXI W4AUP W4FYB* Eastern FL W4COB W4EPY	755-14-21-560-14-16-560-14-16-546-13-21-210-7-7- 14586-51-143-2856-28-51-456-12-23-312-12-13-264-11-13-30-3-5-orida 30540-60-259-29120-56-210-	A-8 A-3 B-8 A-2 B-24 B-17 B-11 B-5 B-3 B-2 B-37 A-38	W6FHE W6FMZ W6OEJ W6DBT* W6DBT* W6QYE W6KSX W6ARO W6BHV W6PJR W6MYT W6QNV W6JQB W6NQG W6DIO W6NNV W6EAR	11800-40-120- 10980-40-127- 9646-53-91- 9503-43-112- 8140-37-110- 8000-40-80- 7200-40-90- 5544-36-77- 4992-32-78- 4760-32-60- 4440-30-75- 4316-28-83- 3923-29-105- 3306-29-57- 3304-28-59- 2592-16-54-	A-28 A-36 A-19 B-20 B-30 B-31 A-21 B-30 B-12 A-19 B-10 AB-20 B-10 AB-20 B-11 A-14
W4DS W4GBV W4GGC Phone W4ECF W4FUM W4FUS W4FTP W4DXI W4AUP W4FYB* Eastern FI W4COB W4EPV W4QN W4ELA	755-14- 21- 560-14- 16- 546-13- 21- 210- 7- 7- 14586-51-143- 2856-28- 51- 456-12- 51- 466-12- 51- 312-12- 13- 264-11- 13- 48- 3- 8- 30- 3- 5- orida 30540-60-259- 29120-56-210- 26373-59-226- 3188-25- 53-	A-8 A-3 B-8 A-2 B-24 B-17 B-11 B-5 B-3 B-2 B-37	W6FHE W6FMZ W6OEJ W6SN W6DST* W6QYE W6KSX W6ARO W6BHV W6FJR W6MYT W6QNV W6JQB W6NQG W6DIO W6DIO W6EAR W6MQS	11800-40-120- 10080-40-127- 9646-58- 91- 9503-43-112- 8140-37-110- 8000-40-80- 7200-40-90- 5544-36-77- 4992-32-78- 4760-32-60- 4440-30-75- 4316-28-83- 3923-29-105- 3306-29-57- 3304-28-59-	A-28 A-36 A-19 B-20 B-20 B-31 A-21 B-30 B-12 A-19 B-10 AB-20 B-10 AB-20 B-11 A-1
W4DS W4GBV W4GGC Phone W4ECF W4FUM W4FLS W4FTP W4DXI W4AUP W4FYB* Eastern FI W4COP W4QN W4ELA W4GHP	755-14- 21- 560-14- 16- 560-13- 21- 210- 7- 7- 14586-51-143- 2856-28- 51- 456-12- 23- 312-12- 13- 48- 3- 8- 30- 3- 5- orida 30540-60-259- 29120-56-210- 20373-59-226- 3188-25- 53- 720-15- 24-	A-8 A-8 B-8 A-2 B-24 B-17 B-11 B-5 B-3 B-3 A-38 B-32 A-17 A-3-17	W6FHE W6FMZ W6OEJ W6SN W6DBT* W6QYE W6KSX W6ARO W6BHY W6FYR	11800-40-1227- 1086-40-127- 1086-40-127- 1086-6-5- 01- 5503-43-112- 5503-43-110- 5000-40- 507- 5504-36-77200-40- 499-33-78- 4760-32- 60- 4440-30-75- 4316-28- 3306-29- 57- 3304-28- 59- 2592-16- 2305-22- 43- 2312-23- 34- 1495-13- 46-	A-28 A-36 B-20 B-10 B-20 B-30 B-31 B-12 B-12 B-10 AB-20 B-11 A-14 A-17 A-12
W4DS W4GBV W4GGC Phone W4ECF W4FUM W4FUS W4FTP W4DXI W4AUP W4FYB* Eastern FI W4COB W4EPV W4QN W4ELA	755-14- 21- 560-14- 16- 546-13- 21- 210- 7- 7- 14586-51-143- 2856-28- 51- 456-12- 51- 466-12- 51- 312-12- 13- 264-11- 13- 48- 3- 8- 30- 3- 5- orida 30540-60-259- 29120-56-210- 26373-59-226- 3188-25- 53-	A-8 A-8 B-8 A-2 B-24 B-17 B-11 B-5 B-3 B-3 A-38 B-32 A-17 A-3-17	W6FHE W6FMZ W6OEJ W6SN W6DST* W6QYE W6KSX W6ARO W6BHV W6FJR W6MYT W6QNV W6JQB W6NQG W6DIO W6DIO W6EAR W6MQS	11800-40-120-1080-40-127-1080-40-127-1080-40-127-1080-43-112-10800-40-80-5544-36-77-4992-32-78-4310-22-810-810-80-80-810-80-80-80-80-80-80-80-80-80-80-80-80-80	A-28 A-36 A-19 B-20 B-31 A-21 B-30 B-12 A-19 B-12 A-19 B-10 AB-20 B-11 A-14 A-17
W4DS W4GBV W4GGC Phone W4ECF W4FUM W4FLS W4FTP W4DXI W4AUP W4FYB* Eastern FI W4COP W4QN W4ELA W4GHP	755-14- 21- 560-14- 16- 560-13- 21- 210- 7- 7- 14586-51-143- 2856-28- 51- 456-12- 23- 312-12- 13- 48- 3- 8- 30- 3- 5- orida 30540-60-259- 29120-56-210- 20373-59-226- 3188-25- 53- 720-15- 24-	A-8 A-8 B-8 A-2 B-24 B-17 B-11 B-5 B-3 B-2 B-37 A-38 B-32 A-17 AB-9	WöfHE W65M1 W65M1 W65M1 W65M1 W62M2 W64M2 W64M4	11800-40-1227- 10880-40-1227- 10846-53- 01- 1503-43-11- 1503-43-11- 1604-37-110- 1604-37-110- 1604-37-110- 1604-37-110- 1604-37-110- 1604-38- 1604-	A-28 A-36 B-20 B-10 B-20 B-30 B-31 B-12 B-12 B-10 AB-20 B-11 A-14 A-17 A-12
W4DS W4GBV W4GGC Phone W4ECF W4FUM W4FLS W4FTP W4DXI W4AUP W4FYB* Eastern FI W4COP W4QN W4ELA W4GHP	755-14- 21- 560-14- 16- 560-14- 16- 560-13- 21- 210- 7- 7- 14586-51-143- 2856-28- 51- 456-12- 23- 312-12- 13- 48- 3- 8- 30- 3- 5- orida 30540-60-259- 29120-56-210- 26373-59-226- 3188-25- 53- 720-15- 24- 570-20- 24-A	A-8 A-8 B-8 A-2 B-24 B-17 B-11 B-5 B-3 B-2 B-37 A-38 B-32 A-17 AB-9	WöfHE W65M1 W65M1 W65M1 W65M1 W62M2 W64M2 W64M4	11800-40-1227- 10880-40-1227- 10846-53- 01- 1503-43-11- 1503-43-11- 1604-37-110- 1604-37-110- 1604-37-110- 1604-37-110- 1604-37-110- 1604-38- 1604-	A-28 A-36 B-20 B-10 B-20 B-30 B-31 B-12 B-12 B-10 AB-20 B-11 A-14 A-17 A-12



AUTOMATIC **SENDER**

Postpaid in U.S.A.

\$12.50


Sends up to 70 words a minute. Motor driven. Built-in tape perforator. Uniform spacing. Excellent practice me-

\$13.50 West of

dium for beginners. Complete with Denver practice tape covering Alphabet,
Numerals, Word combinations and ample supply of blank tape. Speed up your receiving. Full operating instructions. If your dealer can't supply, write us.

FULLY GUARANTEED

GARDINER-LEVERING CO. Haddon Heights New Jersey, U.S A.



"always specify CENTRALAB"

Centralab



Keeps late hours with the Servicemen


With fingers weary and worn the poor lad probes for trouble in the shape of some nice noise, sar-

castic shorts, "lousy" leaks and open circuits.

When he finds them . . . Centralab replacement parts end his worries. Hams . . . servicemen . . . or set builders agree on CENTRALAB ... Fixed Resistors ... Volume Controls . . . Ceramic Capacitors . . . Switches.

Div. of Globe Union, Inc., Milwaukee

ONAN ELECTRIC PLANTS COMPLETE—READY TO OPERATE



ONAN A.C. ELECTRIC PLANTS are powering AMATEURS' TRANSMITTERS and RECEIVERS all over the world. Used as EMERGENCY power supply when main lines fail.

ACCURATE VOLTAGE CONTROL, NO INTERFERENCE, PORTABLE, RUGGED, DEPENDABLE—thousands in operation.

OVER 40 STOCK MODELS 350 to 10,000 WATTS

Write for Complete Information

D. W. ONAN & SONS 347 ROYALSTON AVENUE MINNEAPOLIS, MINN,

TECHNOLOGY



RCA Institutes offer an intensive course of high standard embracing all phases of Radio and Television, Fractical training with modern equipment at New York and Chicago Schools, Also specialized courses and Home Study Courses under "No obligation" plan.

Illustrated Catalog on request

RCA INSTITUTES, INC. Dept. ST-40
A Radio Corporation of America Service

75 Varick St., New York

1154 Merchandise Mart, Chicago

See the NEW VIBROPLEX AT YOUR CHAMPION" **DEALER'S**



Standard size black base. Chromium finished top parts. Equipped with 3/16" contacts. Fur-nished without circuit closer, cord and wedge.

Easy to Learn... Easy to Use chines \$1 extra.

Left-hand ma-

Like all true champions, this new genuine
Vibroplex "Champion" defles competition. Amazingly easy to
learn, professionally fast and easy to operate and made to last for
years. Imagine a genuine full-sized Vibroplex key with up-to-date
exclusive Vibroplex features for only \$9.95. If you
can use the Standard key — you can send better,
faster and with less effort with the "Champion"
Vibroplex. Simply press lever — Vibroplex does
the rest. Ideal for "Ham" or professional. See the
"Champion" at your dealer's today. If he cannot
supply you, write or order direct from us. Remit by
money order or registered mail. Write to-day for
descriptive literature of other Vibroplex models
including the sensational 1940 De Luxe models.

The BUG trade



THE VIBROPLEX CO., Inc. mark taenuine the Genuine Vibroplex 832 Broadway New York, N. Y.

COMMUNICATIONS CRYSTALS **HOLDERS AND OVENS**






Precision Made by

WRITE FOR CATALOG G-11

BLILEY ELECTRIC CO.. ERIE. PA.





Terminal, you may be sure it cannot be bought elsewhere for less!

But we give you more than mere merchandise. We add a wealth of experience, a touch of personal service, a dash of friendliness and many other intangibles which go to make Terminal Service really unique.

New Public Address Catalog

Hundreds of money-saving "buys" are listed in our new P.A. catalog! Amplifiers, microphones, speakers, tuners, etc., at great savings! Write for your copy today!

Radio Corp.

68 West 45th St. • 80 Cortlandt St. 2 stores in NEW YORK CITY VAnderbilt 6-5050 ● Cable: TERMRADIO

W6FJK W6FVD W6QAR W6DHS W6RYR W6AGF W6AGF W6RJC W6RVH* W6PYA*	729-11- 27- A-11 525-10- 21 217- 7- 16- B- 7 160- 8- 10 30- 3- 4- A- 1 3- 1- 1- A- 2 1- 1- 1	Phone WSFAB WSFUP 12393-51-123- B-36 WSABN 8303-41- 81- A-29 WSIKH* Oklahoma WSBOR WSLW 33936-56-303- B-36 WSLW 33794-61-287- B-40
Phone W6AM W6QOZ W6AQJ W6OGM W6PKZ W6GFE W6BUK W6MHS W6MCP* W6LFN* W6LIP* W6NHK*	23650-59-201- B-25 12690-45-143- B-23 12648-51-124- B-18 7849-47- 84- B-28 77525-43- 88- B-29 7401-31- 97- A-24 1080-18- 30- B- 9 280- 8- 14- A-10 23- 3- 3- A- 14 3 2 2	W5CEZ 32704-59-278- B-34 W5AQET 1738-44-189- B W5CPC 17159-53-131- A-37 W5CNQ 10710-42-106- A-28 W5HQS 9240-40-116- B-18 W5HQD 7799-41- 95- B-25 W5CMW 5610-33- 88- B-23 W5CBH 5404-33- 66- A-21 W5CBB 3625-29- 50- A-8 W5CVS 3139-27- 47- A-13 W5HLD 2184-24- A8- B-9 W5FMF 2000-20- 40- A-15
Arizona W6QAP W6PUM W6RHL W6RAM W6GBN W6OMD* Phone W6PCB	54870-62-358- A-32 15984-48-168- B-32 14351-43-135- A-36 9800-40- 99- A-38 9463-37-105- A-37 1 9406-35-108- A-23	W5GRQ 1084-17- 26- A-11 W5HXM 988-19- 31- B- 9 W5HLD/5 350-10- 20- B- 9 W5HLD/5 300-10- 12- A- 3 W5GRM 136- 8- 9- B- 5 W5HBB 120- 6- 8- A- 2 W5CEB/5 40- 4- A- 1 Phone W5GHN 2640-30- 44- B- 7 W5FQN 1606-22- 37- B
W6OJK W6PQG W6OIF	7280-40- 92- B-20 4728-31- 62- A-19 1318-17- 33- A- 8	W5FQN 1606-22- 37- B W5GXL 663-17- 20- B- 5 Southern Texas W5CWW 51900-60-346- A-40
San Diego W6NIK W6AXC W6PCE W6EPZ W6EPZ W6MUS W6ISG W6GTM W6FZH W6LUJ W6NGN W6LXS W6COV W6FCT Phone	67200 - 64 - 425 - A - 39 53485 - 62 - 346 - A - 40 48325 - 62 - 316 - A - 40 37200 - 62 - 300 - B - 38 5428 - 52 - 350 - B - 27 15840 - 44 - 144 - A - 31 8960 - 28 - 86 - A - 18 6278 - 27 - 93 - A - 23 5440 - 40 - 68 - B - 14 3313 - 25 - 53 - A - 23 735 - 14 - 21 - A - 8 410 - 8 - 21 - A - 13 53 - 3 - 7 - A - 3 12000 - 48 - 100 - A - 36	W5FZA 2809-0-347-8 A-30 W5FAQ 26193-52-205- A-26 W5IGQ 2439-53-234- B-32 W5EWZ 23949-49-201- A-31 W5HBH 23863-46-213- A-38 W5FJM 23576-56-209- B-37 W5DBR 23014-51-182- A-32 W5DM 1560-50-150- A-30 W5HHO 15180-44-143- A-23 W5GWL 8050-40- 81- A-21 W5GGS 1320-22- 31- A-8 W5GUW 675-15- 19- A-7 W5HBE 488-13- 15- A-7 W5HBE 341-9- 18- A-7 W5HD 112- 5- 9- A-3 W5ARO 50-4-5- A-4
W6QKI West Gul Northern T	1100-20- 22- A-15 F Division [exa:	W5HTB 30- 3- 4- A- 1 Phone W5BB 31062-62-252- B-38 W5FDI 12688-52-123- B-20
W5GKA W5GSE W5AWT W5HZA*2 W5EN W5DWO W5DLM W5BYX W5BAM W5FPR W5HFN W5HFN W5HEM*	32794-55-241- A-40 32450-59-275- B-38 24544-51-194- A-31 19250-55-140- A-31 19250-55-140- A-31 1950-48- 98- A-21 9130-44- 84- A-21 7474-37-101- B-5071-33- 63- A-13 3482-24- 60- A-27 2300-25- 40- A-1470-14- 42- A-19 378-13- 27- A-13 350-10- 14- A 17	New Mexico W5HAG W5DQP 18840-44-170- A-36 W5CJP 14194-47-152- B-38 W5GSD 4030-31- 52- A-11 W5HJF 1375-20- 28- A-9 W5HDN 1140-16- 31- A-9 W5HDY 880-16- 22- A-9 W5FZF 40- 4- 4- A-2 W5ZM 8- 1- 3- A- Phone W5UU 731-15- 21- A-8 W5DWP

SICKLES COILS

ALL TYPES OF RF AND IF WINDINGS.

Manufactured by

F. W. SICKLES COMPANY

300 Main Street

Springfield, Mass.

RADIO LICENSES

Day and Evening Classes in Code and Theory HOME STUDY COURSES

Reasonable, Efficient and Thorough, Hundreds of Licensed Students Now on the Air

American Radio Institute, 1123 Broadway, New York, N. Y.

Where

A directory of suppliers who carry in stock the products of these dependable manufacturers.



ALBANY, N. Y. Uncle Dave's Radio Shack 356 Broadway

ATLANTA, GEORGIA
Radio Wire Television Inc.

265 Peachtree Street

BOSTON, MASS.

Radio Shack

167 Washington Street

BOSTON, MASS.

110 Federal Street Radio Wire Television Inc.

BRONX, N. Y.

542 East Fordham Rd.

Radio Wire Television Inc.

BUTLER, MISSOURI

Henry Radio Shop

CHICAGO, ILL.

833 W. Jackson Blvd. Allied Radio Corp.

CHICAGO, ILL.

901-911 W. Jackson Blvd. Radio Wire Television Inc.

CINCINNATI, OHIO

1103 Vine Street

DETROIT, MICH.

United Radio, Inc.

325 E. Jefferson Ave. Radio Specialties Co.

DETROIT, MICHIGAN Radio Specialties Co. 11800 Woodward Ave.

HARTFORD, CONNECTICUT

Radio Inspection Service Company 227 Asylum Street

HOUSTON, TEXAS R. C. & L. F. Hall 4021 Huey Street

INDIANAPOLIS, INDIANA 34 West Ohio Street

an Sickle Radio Supply Co. JAMAICA, L. I. 90-08 166th Street

Radio Wire Television Inc. KANSAS CITY, MO. 1012 McGee Street

Burstein-Applebee Company

NEW YORK, N. Y. Harrison Radio Co. 12 West Broadway

NEW YORK, N. Y. Radio Wire Television Inc. 100 Sixth Ave.

NEWARK, N. J. Radio Wire Television Inc. 24 Central Ave.

READING, PENN. George D. Barbey Company

404 Walnut St.

SPRINGFIELD, MASS. T. F. Cushing 349 Worthington St.

WASHINGTON, D. C. 938 F Street, N. W. Sun Radio & Service Supply Co.

ALBANY, N. Y.

Uncle Dave's Radio Shack

356 Broadway

ATLANTA, GEORGIA Radio Wire Television Inc.

265 Peachtree Street

BOSTON, MASS.

Radio Shack

167 Washington Street

BOSTON, MASS.

Radio Wire Television Inc.

110 Federal Street

BRONX, N. Y.

542 East Fordham Rd. Radio Wire Television Inc.

BUTLER, MISSOURI

211-215 N. Main Street

Henry Radio Shop

CHICAGO, ILLINO;S Allied Radio Corp.

833 W. Jackson Blvd.

CHICAGO, ILL.

901-911 W. Jackson Blvd.

Radio Wire Television Inc.

CINCINNATI, OHIO

1103 Vine Street

JAMAICA, L. I.

90-08 166th Street

Radio Wire Television Inc.

409 W. 3rd St.

LITTLE ROCK, ARKANSAS

Beem Radio Company

1124-26 Harmon Place

MINNEAPOLIS, MINNESOTA Lew Bonn Company

MUSKOGEE, OKLAHOMA Home Radio Mart

204 No. Twelfth Street

NEW YORK, N. Y. Radio Wire Television Inc.

100 Sixth Avenue 24 Central Ave.

NEWARK, N. J.

Radio Wire Television Inc.

READING, PENN. George D. Barbey Co.

404 Walnut Street

938 F Street, N. W.

WASHINGTON, D. C.
Sun Radio & Service Supply Co.

Listings on this page do not necessarily imply endorsement by QST of the dealers or of other equipment sold by them.

Are You Ready for a GOOD JOB IN RADIO?

Put your valuable radio experience to work for you



Amateur Experience Backed by Technical Training Prepares You for a Career in Radio and Television Engineering

Your amateur experience is a valuable asset in preparing for a career in the professional field. Many top engineers and others in radio today turned their "hobby into a career' and now enjoy good technical jobs. You have the same opportunity, by applying your inherent love for radio to a planned, proven course of training. C.R.E.I. courses are selected by men in the industry who realize that technical training is the difference between "just a job" and a real future in radio! Among our students are many amateurs who are now heading into good engineering jobs . . . hundreds of men in more than 300 broadcasting stations . . . more than 700 radiomen in the Navy . . . scores of airways men. C.R.E.I. training must bring results. May we show you why?

WRITE FOR COPY OF

"A Tested Plan for

a Future in Radio"

Read all the facts for yourself. This interesting booklet may

hold the answer to your future success. Sent without

obligation. Write today!

Your Choice of HOME STUDY or RESIDENCE Training in PRACTICAL RADIO and TELEVISION ENGINEERING

◆ THE HOME STUDY WAY — A sparetime study plan covering every important phase of Radio and Television Engineering. Personalized instruction service and helpful guidance. A modern course for men in the radio industry.

■ THE RESIDENCE COURSE — A thorough one-year course at the school in Washington, D. C. Combines theory with practice on modern, working equipment, 95% of graduates during past 5 years stepped into good jobs.

— In our effort to answer intelligently your inquiry, please state briefly your background, education, present position — and whether you are interested in Home Study or Residence training.

DEPT. Q-5 3224 SIXTEENTH STREET, N. W. WASHINGTON, D. C.

Max. Res. 7500 ohms

50 watts Max. Res. 12,500 ohms 100 watts

Max. Res. 25,000 ohms For one-half power rat-

ings, multiply max. res. available by four.

Also note Series 581

wire-wound non-


inductive potentiome-ters for attenuators,

where voltage ratio

is independent of frequency.

RADIO INSTITUTE CAPITOL ENGINEERING

-YOUR METER!



Model 333 Multirange Meter

- 45%" METER
- Ohms, Amps, Decibels AC-DC Volts to 3000!
- Mirror backed scale
- Knife-edged pointer
- Complete with 15 Volt

34 RANGES

Amateurs - Jobbers write for catalog

TRIUMPH MFG. CO. 4017-19 W. LAKE ST., CHICAGO, ILL.



You asked for it . .

Clarostat new Series Z non-inductive resistors may be used for (1) Terminating resistance for Rhombic antennae; (2) Dummy antenna for check-ing before going on the air; (3) For high-frequency applications; (4) Grid leaks; (5) Parasitic suppression, (6) Interstage Clarostat new Series Z correspondent suppression, (6) Interstage power measuring instruments. Lowest inductance of any presently-available resistor of this type. Ask local jobber about them. Or write to CLAROSTAT MFG. CO., Inc., 285-7 N. 6th St., Brooklyn, N. Y.





HAM-ADS

(1) Advertising shall pertain to radio and shall be of nature of interest to radio amateurs or experimenters in their pursuit of the art.

(2) No display of any character will be accepted, nor can any special typographical arrangement, such as all or part capital letters be used which would tend to make one advertisement stand out from the others.

(3) The Ham-Ad rate is 155 per word, except as noted in paragraph (6) below.

(4) Remittance in full must accompany copy. No cash or contract discount or agency commission will be allowed.

(5) Closing date for Ham-Ad is the 25th of the second month preceding publication date.

(6) A special rate of 7¢ per word will apply to advertising which, in our judgment, is obviously non-commercial in nature and Belag and signed by a member of the American Radio or apparatus offered for exchange or advertising inquiring for special equipment, if by a member of the American Radio capparatus offered for exchange or advertising inquiring for special equipment, if by a member of the American Radio Relay League takes the 7¢ rate. An attempt to deal in apparatus in quantity for profit, even if by an individual, is commercial and all advertising by him takes the 15¢ rate. Provisions of paragraphs (1), (2), (4) and (5) apply to all advertising in this column regardless of which rate may apply.

Having made no investigation of the advertisers in the classified columns, the publishers of QST are unable to vouch for their integrity or for the grade or character of the products advertised

QUARTZ - direct importers from Brazil of best quality pure Quartz suitable for making piezo-electric crystals.

Diamond Drill Carbon Co., 719 World Bldg., New York City.

CALLBOOKS — Spring edition now on sale containing complete up-to-date list of radio hams throughout entire world. Also world prefix map, and new time conversion chart. Single copies \$1.25. Canada and foreign \$1.35. Radio Amateur Call Book, 610 S. Dearborn, Chicago.

QSL'S — By W8NOS — 13 Swan St., Buffalo, N. Y.

CRYSTALS, mounted, 80-160, \$1.25, V-cut 40, \$2.25. R9 Crystals, 338 Murray Ave., Arnold, Pa.

QSL's, all colors, cartoons, snappy service. Write for free samples today. W1BEF, 78 Warrenton, Springfield, Mass.

TELEPLEXES, Instructographs bought, sold. Ryan's, Hannibal, Mo.

MACAUTO code machines: low monthly rental 50,000 words practice tapes. Write N. C. Ayers, 711 Boylston St., Boston, Mass. GRAnite 7189-W.

QSL's, Maps, Cartoons. Free samples. Theodore Porcher, 7708 Navahoe, Philadelphia, Pa.

USED receivers. Bargains. Cash only. No trades. Price list 3¢. W3DQ, Wilmington, Del.

QSL's. Free samples. Printer, Corwith, Iowa.

CRYSTALS: famous P.R., mounted in latest Alsimag 35 holders — 40, 80 meter PR-X, 160 meter PR-Z, \$3; 40, 80 meter PR-Z (low drift), \$3.50; 20-meter PR-20, \$4.50; unconditionally guaranteed. Immediate shipment. Wholesale Radio Labs., Council Bluffs, Iowa, W9GFQ.

QST'S wanted prior to 1923. Floyd Norwine, W9EFC.

QSL's. Samples. W5FGE, Hattiesburg, Miss.

CRYSTALS: police, marine, aircraft, and amateur frequencies. Descriptive catalog, Ham Crystals, 1104 Lincoln Place, Brook-

RADIO control for models by RCH — the only complete line, lightweight, inexpensive, guaranteed. Send stamp for circular. Radio Control Headquarters, Granby, Conn.

- samples. Brownie, W3CJI, 523 No. Tenth St., Allen-

CRYSTALS in plug-in heat dissipating holders. Guaranteed good oscillators. 160M-80M, \$1.25. (No Y cuts.) 40X, \$1.65. 80M vari-frequency (5 kilocycle variance) complete, \$2.95. State frequency desired. C.O.D.'s accepted. Pacific Crystals, 1042 S. Hicks, Los Angeles.

QSL'S - SWL's. 100, 3 color, 75¢. Lapco, 344 W. 39th, Indianapolis, Ind.

CRYSTALS — police, marine, aircraft, amateur. Catalog on request. C-W Mfg. Co., 1170 Esperanza, Los Angeles.

CUSTOM ground 40 M X-cut crystals in ceramic holders, \$2.50. 160-80 M crystal, \$1. Koradio, Mendota, Ill.

RACK — panel xmtr — 500 watts phone, 750 watts CW. 100TH's in final, ZB120's in modulator. Each stage metered separately, with all tubes, \$350. W4EZP, 149 Barksdale Drive, N.E., Atlanta, Ga.

FOR sale: entire transmitting equipment including complete 500 watt transmitter. Net value \$360. What am I offered? W7HKV, Box 701, Medford, Ore.

Z872A rectifiers 2.5 amps. 10,000 volts inverse guaranteed. \$7.95. Mason Shaw, Rt. 1, Box 830, Redwood City, Calif.

MUST sell all transmitting and receiving equipment. Write for list. Carl A. Kowalski, W9KHC, 1239 Kinsmoor Ave., Ft. list. Carl A. Kowalski, Wayne, Ind.

QSL'S? QSL's? SWL's? (Modernistic? Cartoon? Photographic?)
Fastest service. Samples? W8DED, Holland, Mich.

ALL communication equipment at lowest prices. Sale on used receivers, write for list and details. W9KJF, Van Sickle, 34 W. Ohio St., Indianapolis, Ind.

SELL: 1940 SX24, speaker, \$60. Wanted: oscilloscope, pay cash. Anderson, 28 Park, Jamestown, N. Y.

CRYSTAL blanks, modern cuts, wholesale prices. W8OUE.

QSL's — prices, samples for hams. W2AEY, 338 Elmora, Elizabeth, N. J.

SELL - G.E. recording ammeter, 0-5 amps. Guaranteed FB. G. L. Danforth, Danvers, Mass.

CRYSTALS, X-cut, 160-80 meters, ± 20 kilocycles, 85t; ± five kilocycles, \$1.35. Blanks, X-cut, 40-80-160 meters, three for \$1.20, including carborundum. William Threm, W8FN, 1833 Elm St., Cincinnati, Ohio.

QSL'S — SWL's. Colorful, economical. W9QKS (Meade) Print, 819 Wyandotte, Kansas City, Mo.

FB7A — coils — pack — tubes — speaker — \$21. W3KJ.

DOUGLAS — Value plus. Modulation transformers. Match all tubes. 50 watts audio \$4.95 pair; 100 watts audio \$7.75 pair. Postpaid in U. S. One year guarantee. Write W9IXR, Rice Lake, Wis.

CARTOON QSL's. Send for free samples. W1CJD, Gildersleeve, Conn.

W8BNP selling out. 1 kw. phone and RME-69. Stamp for list.

GRIEF? Woe? Beam stall swing? Sure cure — install a Hi-Torque all-steel Beam Drive. Positive Worm Lock, Tip-down head, hollow shaft. Contest winning beams, parts. Photos, bulle-tins. Rotary Array Service, WSML.

WANTED: 2½ meter converter or substitute. Ruckstuhl, 12 Commonwealth, Boston.

QSL'S. Latest, finest. Samples. Maleco, 1805 St. Johns Place, Brooklyn, N. Y.

RECONDITIONED xmtrs, receivers at lowest prices. Breting 14, \$55; Howard 460, \$55; SX-24, \$49; SX-15, \$39; SX-18, \$44; Utah, Jr. xmtr and many others at real prices, terms to suit you as we finance own paper. Write Leo W9GFQ today, Council

FELLOWS: real bargains — lowest prices on aluminum tubing for beams — 70 watt rigs only \$35 — two 6L6 in final modulators complete \$25. Get most popular ham catalog today from Leo, W9GFQ, who always gives the best deals. Radio Laboratories, Council Bluffs, Iowa.

TRANSFERS for labeling controls, meters, terminals on transmitters, receivers, sound, test equipment. Neat white lettering on decalcomania film. 150 different, 50¢. Trial assortment, 10¢. W6QG, 1117 W. Third, Santa Ana, Calif.

CRYSTALS: Eidson high grade commercial frequency crystal units are available in various cuts and holders at attractive prices. Send for commercial folder and full information. For the prices. Send for commercial folder and full information. For the amateur: those time-tested, fully guaranteed T9 crystals. 40, 30, and 160 meter bands, \$1.60 postpaid. T9 ceramic holders, \$1. C.O.D.'s accepted. Sold by: Kerr's Radio Shop, El Paso, Texas; Frank Anzalone, 375 W. 46th, N. Y. C.; Radio Doc, 721 S. Main, Los Angeles, Calif.; Pembleton Labs., Ft. Wayne, Ind.; Henry Radio Shop, Butler, Mo.; O'Laughlins Radio Supply, Salt Lake City, Utah; Frank Mayer Co., Corpus Christ, Texas; Valley Radio Distributors, Appleton, Wis.; Casa Edison, Havana, Cuba; and Eidson's, Temple, Texas.

SELL: McMurdo Silver 15-17 receiver with Clifton console, \$110. Gay Morrison, Jr., Box 123, Conway, Ark.

ACR-136, reconditioned, \$20; Electro-bug, \$5; Two-inch oscilloscope, vertical, horizontal amplifiers, linear sweep, practically new, \$35. W2CML

RACKS: Meinikheim, 614 Main, Toms River, N. J.

HALLICRAFTER SX-23, \$90 or offer. Frank Smith, 133 Wilson, Manoa, Upper Darby, Pa.

DISTINCTIVE QSL's. W4FVC, C3, Gainesville, Ga.

SELL: Collins 4A 40 watt CW xmtr, 2 separate power packs with tubes, \$35. 450 watt T55 amplifier with tubes, \$35. Standard 19 relay rack, \$15. Collins network system, \$20. Sell separately or completely mounted in rack. By appointment only. Geo. Laundrie, 6 Tremont St., Woburn, Mass.

SELL: improved Gross CP60 xmtr including P60 pwr supply, L60M modulator, 35T final, 130 w. input. All tubes, coils, meters ready operate. Sell all \$60 or units. Will install locally. Write—phone—W2BRE.

wESTINGHOUSE double current generator inputs 6-12 v., output 400-800 v. 400 ma. Price \$10. W2LGT.

BEST place to get amateur receivers is W9ARA. Best price; best trades; best terms (financed by myself); free trial. Prompt shipment from world's largest stock. Shipment from factory if preferred. So for best deal write W9ARA, Butler, Mo.

RECONDITIONED guaranteed receivers and transmitters. Practically all models cheap. Free trial. Terms. List free. W9ARA, Butler, Mo.

QSL'S for 1940. Better in ideas, workmanship, and value. Free samples to hams. W2FJE, 101 Hanson Place, Brooklyn, N. Y. ALL-Star 40 watt CW transmitter, four bands, \$37. Want manufactured receiver. W9QEC.

YOUR Class A or B ticket in a hurry. Simple and easy explanation of amateur theory makes a license possible in thirty days. Code classes 25f, all theory and code in semi-private. Inquire—Radio License Training School, 728 S. Hill St., Los Angeles, Calif.

COMPLETE station: Harvey 80T transmitter with tubes, coils, meters, two xtals. 160M-10M. National oscilloscope with tubes. 12 tube receiver with xtal filter. 75' Bassett feeder cable — matching transformer. Everything \$175 or make offer for parts. W5CSL, Box 1710, San Benito, Texas.

TRANSMITTER. New 400 watt CW, 250 watt phone. Photo. Sell cheap. Write A. Harrison, % KORN, Tremont, Neb.

LEARN RADIO • TELEVISION

60-page catalog on request. Oldest, largest and best equipped in New England. Write for new catalog.

MASS. RADIO SCHOOL

18 Boylston Street

Boston, Massachusetts

OHMITE **BROWN DEVILS** Amateurs, make a note of this! Ohmite vitreous-enameled "Brown Devil" Resistors stay on the iob thru thick and thin! Ideal for voltage dropping, bias units, bleeders, etc. Amateur and commercial installations all over the world prove it! Popular 10-watt and 20-watt sizes, resistances from 1 to 100,000 ohms. Write now for Free Catalog 17 OHMITE MANUFACTURING COMPANY 4864 Flournoy Street * Chicago, U.S.A. Se Right with OHMITE

NEW, LOWER COST

TURNER R22X Crystal Microphone

Adds Pep to Your Rig

R22X with 8-Ft. Cable, Changeable without Opening Mike; Diagrams, and Chamoisette Mike

Add \$1,50 for 25-Ft. Cable

For enviable performance and modern, streemline design, choose this handsome R22X. It's identical with the 22X in performance but does not have the swivel and cable coupler, thus affording you a saving.

Range 30-7,000 cycles. Level -52DB. Built in diaphragm guard protects cartridge, which is inertia mounted to absorb mechanical shock and prevent breakage. shock and prevent breakage.
Crystal impregnated against moisture. Automatic barometric compensation. Large capacity crystal permits long lines with minimum loss of level, Full satin chrome

A rugged, dependable mike, pro-fessional looking, bringing you features usually found only in higher priced units.

> SEND FOR FREE TURNER CATALOG

Licensed Under Patents of The Brush Development Co.



Model R22X — Shown with Stand Model TI, finished in same satin chrome as R22X, to give perfectly matched desk set. Stand, 9" high. Base 54". 3 rubber feet to prevent tips and slides. R22X and T1 — Desk Stand, both, \$18.45 List.

The TURNER CO. 904 17th St. N.E. CEDAR RAPIDS, IOWA

FOR YOUR TOOL KIT



IS TOPS IN VALUE

This is the drill to buy for your tool kit. It is the same drill used by electricians, radio repairmen, and shops. Capacity 1/4" in steel, 1/2" in hardwood, measures 12" long, speed 2950 R.P.M., trigger switch; 8-foot rubber cord and plug; weight 51/2 pounds. SIGNAL drills are dependable because they're well made, and they are outstanding values because they're priced right. If your radio jobber cannot supply you, write us.

SIGNAL ELECTRIC MFG. CO., Menominee, Mich.

Established 1892



Your Nearby Dealer Is Your Best Friend

Your nearby dealer is entitled to your patronage. He is equipped with a knowledge and understanding of amateur radio. He is your logical source of advice and counsel on what equipment you should buy. His stock is complete. He can supply your needs without delay. His prices are fair and consistent with the high quality of the goods he carries. He is responsible to you and interested in you.

One of these dealers is probably in your city — Patronize him!

ATLANTA, GEORGIA

Radio Wire Television Inc. 265 Peachtree Street
"The World's Largest Radio Supply House"

JAMAICA, L. I., NEW YORK

Radio Wire Television Inc. 90–08 166th Street (Merrick Road) "The World's Largest Radio Supply House"

BALTIMORE, MARYLAND

Radio Electric Service Co. 3 N. Howard St. Everything for the amateur

NEWARK, N. J.

Radio Wire Television Inc. 24 Central Avenue "The World's Largest Radio Supply House"

BOSTON, MASS.

Radio Wire Television Inc. 110 Federal Street "The World's Largest Radio Supply House"

NEW YORK, N. Y.

Radio Wire Television Inc. 100 Sixth Avenue "The World's Largest Radio Supply House"

BRONX, NEW YORK

Radio Wire Television Inc. 542 East Fordham Road "The World's Largest Radio Supply House"

NEW YORK, N. Y.

Harrison Radio Company
12 West Broadway
Harrison Has It! Phone WOrth 2-6276 for information or rush service

BUFFALO, NEW YORK

Radio Equipment Corp.
326 Elm Street
W8PMC and W8NEL — Ham, service and sound equipment

PHILADELPHIA, PENNSYLVANIA

Eugene G. Wile 10 S. Tenth Street Complete Stock of Quality Merchandise

BUFFALO, NEW YORK

Dymac Radio 1531 Main Street — Cor. Ferry Open Evenings GA. 0252

PROVIDENCE, RHODE ISLAND

W. H. Edwards Company 85 Broadway National, Hammarlund, Hallicrafter, Thorderson, Taylor, RCA

HOUSTON, TEXAS

R. C. & L. F. Hall 4021 Huey Street (W 9-2713) "Specialists in Amateur Supplies"

RICHMOND, VIRGINIA

The Arnold Company
Broad at Harrison St.
W3EQQ —"The Virginia Ham Headquarters" — W3FBL

YOU CAN BE SURE WHEN YOU BUY FROM

QST

ADVERTISERS

"Advertising for QST is accepted only from firms who, in the publisher's opinion, are of established integrity and whose products secure the approval of the technical staff of the American Radio Relay League."

Quoted from QST's advertising rate card.


Every conceivable need of a radio amateur can be supplied by the advertisers in QST. And you will know the product has the approval of the League's technical staff

Index to Advertisers


Abbott Instrument, Inc. 111 Aerovox Corp. 108 American Radio Institute. 120 Astatic Microphone Laboratory, Inc. 115	
Barker & Williamson. 106 Biliey Electric Company. 74, 109, 119 Browning Laboratories, Inc. 106 Burgess Battery Company. 127	
Candler System Company 118 Capitol Radio Engineering Institute 122 Cardwell Mfg. Corp., Allen D. 76 Centralab 119 Clarostat Mfg. Company, Inc. 122 Collins Radio Company Cov. 2 Coto-Coil Company, Inc. 109	
Dodge's Institute	
Eitel-McCullough, Inc	
Gardiner-Levering Company	
Hallicrafters, Inc., The	
Instructograph Company	
Jensen Radio Mfg. Company 87 Johnson Company, E. F. 94	
Kato Engineering Company 115 Ken-Rad Tube & Lamp Corp 115 Kenyon Transformer Company, Inc 93	
Mallory & Company, Inc., P. R. 72 Massachusetts Radio School 124 Meissner Mfg. Company, Inc. 90 Millen Mfg. Company, Inc., James 116	
Mims Radio Company 83 Monitor Piezo Products Company 111	
Monitor Piezo Products Company 813	
Monitor Piezo Products Company 111 National Company, Inc. Cov. 3, 71, 84, 85 Newark Electric Company 103	
Monitor Piezo Products Company 111 National Company, Inc. Cov. 3, 71, 84, 85 Newark Electric Company 103 Nilson Radio School 108 Ohmite Mfg. Company 124	
Monitor Piezo Products Company 111 National Company, Inc. Cov. 3, 71, 84, 85 Newark Electric Company 103 Nilson Radio School 108 Ohmite Mfg. Company 124 Onan & Sons, D. W. 119 Pioneer Gen-E-Motor Corp. 118 Port Arthur College 98 Precision Apparatus Corp. 116 Precision Piezo Service 98	
Monitor Piezo Products Company 111 National Company, Inc. Cov. 3, 71, 84, 85 Newark Electric Company 103 Nilson Radio School 108 Ohmite Mfg. Company 124 Onan & Sons, D. W. 119 Pioneer Gen-E-Motor Corp. 118 Port Arthur College. 98 Precision Apparatus Corp. 116 Precision Piezo Service 98 Premax Products 98 RCA Institutes, Inc. 119 RCA Mfg. Company, Inc. Cov. 4, 81, 114 Radio Mfg. Engineers, Inc. 78, 79 Radio Parts Distributing Company 117	
Monitor Piezo Products Company	



TESTS Protect Your Battery Investment



The service you get in your battery depends on the purity of the raw materials and the care with which they were handled in the manufacturing process. It may seem like a long and costly procedure—119 tests or inspections for a small Burgess battery. Yet by insuring extra service -they save you money. Buy protected batteries by Burgess.






BURGESS BATTERY COMPANY FREEPORT, ILLINOIS

BURGESS





STANDARD UNIVERSAL MATCHING TRANSFORMERS

Universal Primary Transformers are tapped to accommodate all popular tubes.

Type	Undistorted	List
No.	Peak Watts	Price
ST-1	up to 4	\$1.00
ST-2	up to 6	1.50
ST-3	up to 10	2.25
ST-4	up to 15	2.75
ST-5	up to 25	3.50

Universal line matching provide primary impedances of 500, 1000, 1500 ohms.

Type	Undistorted	List
No.	Peak Watts	Price
ST-6	up to 4	\$1.00
ST-7	up to 6	1.50
ST-8	up to 10	2.25
ST-9	up to 15	2.75
ST-10	up to 25	3.50

\$500,000

Expended for Development, Backs Our Slogan NO FINER SPEAKER MADE IN ALL THE WORLD

CONAUDAGRAPH SPEAKERS FEATURES OF PUBLIC ADDRESS SERIES

- ★ HIGH POWER handling ability in these speakers has been provided through careful design consideration of distortion elements, voice coil heat dissipation, and cone structure.
- ★ FREQUENCY RESPONSE characteristics of these speakers are ideal for general applications. The design features provide full, true, low notes instead of the false lows frequently encountered, and excellent high frequency definition for voice reproduction.
- ★ HIGH EFFICIENCY is obtained through quality Feralnic magnet structures and good voice coil space factor.
- ★ RIBBON WIRE ACIM voice coils on heavier units.
- ★ POLYFIBROUS CONES MOISTURE PROOF CENTERING assure permanent quality and dependability.
- ★ RUST PROOF DUST PROOF.

New PA PERMANENT MAGNET SPEAKERS

Type No.	Cone Housing Dia.	Und. Peak Watts	Und. Normal Watts	Peak Power Watts	Voice Coil Dia.	Voice Coil Ohms	Wt. Lbs.	List Price
PM-18-33	18"	33	28	43	3½" 1½"	6-8	70	\$115.00
PM-15-18	15"	18	15	23	11/2"	6-8	20	30.00
PM-13-25	131/4"	25	21	29	2"	6-8	30	40.00
PM-12-18	12"	18	15	23	11/2"	6-8	16	27.50
PM-12-16	12"	16	13	21	11/2"	6-8	11 1	18.50
PM-12-13	12"	13	10	18	1"	6-8	8 7	12.50
PM-10-12	101/2"	12	9	16	1"	6-8	7	10.00
PM-10-10	101/2"	10	7	14	1"	6-8	6	8.50
PM-8-11	8"	11	8	14 15	1"	6-8	6	8.50
PM-8-9	8"	9	6	13	1"	6-8	5	6.75
PM-6-7	61/2"	1 7	5	11	3/4"	6-8	41/2	4.25
PM-5-5	5"	5	3	8	3/4" 3/4"	6-8	4	4.00

New PA ELECTRODYNAMIC SPEAKERS

Type No.	Cone Hsg. Dia.	Und. Peak Watts	Und. Norm. Watts		Field Voltage	Field Ohms	Field Watts	Voice Coil Dia.	Voice Coil Ohms	Wt. Lbs.	List Price
PE-18-40	18"	40	35	46	110V. DC	300	35/50	31/2"	6-8	78	\$95.00
PE-18-30	18"	30	25	40	110V. DC	350	22/35	31/2"	6-8	60	60.00
PE-15-25A	15"	25	20	30	110V. DC	850	14/21	11/2"	6-8	28	26.50
PE-15-25B	15"	25	20	30 l		2500	14/21	11/5"	6-8	28	26.50
PE-13-30	131/4"	30	25	35	110V. DC	350	22/35	21/2"	6-8	40	35.00
PE-12-20A	12"	20	15	25	110V. DC	1000	14/21	11/2"	6-8	20	16.75
PE-12-20B	12"	20	15	25		2500	14/21	ī½"	6-8	20	16.75
PE-12-16A	12"	16	13	21	110V. DC	1000	10/15	11/4"	6-8	12	10.50
PE-12-16B	12"	16	13	21		2500	10/15	11/4"	6-8	11	10.50
PE-10-12A	101/2"	12	10	16	110V. DC	1000	8/12	1"	6-8	10	9.00
PE-10-12B	101/2"	12	10	16		2500	8/12	1"	6-8	10	9.00
PE-8-10A	8″	10	8	14	110V. DC	1000	8/12	l"	6-8	8	7.00

UNITED TELETONE CORP.

150 VARICK STREET * NEW YORK, N. Y.


EXPORT DIVISION: 100 VARICK STREET

NEW YORK, N. Y.

CABLES: "ARLAB"



ntode Acorn Socket ctron Terminal Strip ode Acorn Socket



- 5. Victron Bushing
- 6. Flexible Coupling
- 7. Padding Condenser
- 8. Tuning Condenser
- 9. Tuning Condenser
- 10. Victron Coil Dope
- 11. 20-meter Inductance
- 12. Low-loss Socket
- 13. Type B Dial

FOR HIGH FREQUENCIES

When constructing ultra-high frequency equipment, you will find that the parts shown above will simplify your problems. All were designed with the actual constructor's needs in mind by men thoroughly familiar with high frequency technique. Among them you will find an acorn socket with built-in by-pass condensers. You will find a flexible coupling that works around corners, so that you can lay out your circuit for electrical efficiency rather than mechanical necessity. You will find tuning condensers small enough to fit in compact layouts, and miniature coil forms to go with them. National makes what you need.



S-a-a-y! I Beat You Fellows to 'em by 5 Years!

"Sure! Those new ICAS Ratings represent a swell 'yardstick' that tells me just what to expect of RCA Transmitting Tubes in my amateur rig-but, shucks! I've known all along an amateur could load a lot more power into RCA's than the old, continuous 'key-down' commercial ratings would indicate. On sprints, I've poured power into a couple RCA-809's to the tune of 500 watts input, although I knew they were rated at only 150 watts-and still they always came back for more. I've done almost the same thing with other RCA's, too. ICAS Ratings? Sure! I'm the guy that invented 'em!"

... So run comments by many amateurs ever since RCA announced the higher ICAS (Intermittent Commercial and Amateur Service) Ratings. And they're right!

For years, RCA Tubes have been noted for their big, extra measure of dependability—and, for years, hams have told us that RCA Ratings were too conservative for intermittent amateur use. So now, the two sets of ratings are given for popular amateur types-the old CCS (Continuous Commercial Service) and the new ICAS ratings. You take your choice. You eliminate guesswork-and, as an amateur, you get higher power output at lower cost plus long tube life, plus the utmost in economy of weight and space.

These Ratings Tell Their Wn Story of Values Unexcelled

	Tube			D-C Plate Input, Watts*			
RCA Tube Type	Classifi- cation	Amateur Net Price	CCS Rating	ICAS Rating			
802	Pentode	\$3.50	25	33			
804	Pentode	15.00	120	150			
806	Triode	22.00	600	1000			
807	Beam	3.50	60	75			
809	Triode	2.50	75	100			
810	Triode	13.50	500	620			
811	Triode	3.50	155	225			
812	Triode	3.50	155	225			
814	Beam	17.50	180	225			
828	Beam *Class	17.50 C telegraphy valu	200	270			

FREE 20-page booklet, "INCREASED RATINGS," giving full information on the new RCA Dual Rating System (originally announced October 15, 1939) gladly sent upon request to Commercial Engineering Section, RCA Manufacturing Co., Inc., Harrison, N. J.

REDUCED PRICES! (Effective April 1st, 1940) RCA-813 ... Beam Power Amplifier—360 watts input up to 30 Mc.

RCA-832 ... Push-pull Beam Power Amplifier—36 watts input up to 150 Mc.

RCA-1624 ... Beam Power Amplifier (Filament type) — 54 watts input up to 68 Mc.

Previous Net New Ne \$22.0

\$28.50

17.0 28.75



RCA MANUFACTURING CO., INC., CAMDEN, N.J A Service of the Radio

Corporation of America

FIRST IN METAL — FOREMOST IN GLASS — FINEST IN PERFORMANCE