December 1958 50 Cents

55c in Canada

devoted entirely to



A MERRY CHRESTMAS TO A HU



FOR YOUR APPLICATION FROM STOCK...

700 STOCK ITEMS to cover every electronic application.

300 HERMETIC ITEMS... proved to MIL-T- 27A, eliminates test delays. All with the UTC plus value... HIGHEST RELIABILITY IN THE FIELD.

HERMETIC AUDIOS



FOR TUBE, TRANSISTOR, CHOPPER, AND MATCHING SERVICE. B to 12 0Z.

TRANSISTOR AUDIO



TRANSISTOR POWER



INVERTERS TO 550V 2A FROM BATTERY TRANSISTOR SUPPLY TO SOV 7.5A

LINE ADAPTORS



VOLTAGE ADJUSTORS ... STEPPOWN ISDLA-TION UNITS TO 2500 W

> Ani Special Units to Year Specifications

FILTERS



LOW PASS HIGH PASS BAND PASS 60 to 12000 Cycles



TELEMETERING 400 to 70000 CYCLES.



TELEGRAPH 425 to 2975 CYCLES

HIGH Q INDUCTORS



STANDARD

VARIABLE VARI



VARIABLE HERMETIC



DECADE.



LOW, FREQU.



PERMALLOY DUST TOROIDS HIGHEST Q.
ACCURACY, STABILITY

HERMETIC POWER COMPONENTS Military, Industrial



POWER TO



PLATE TO 6 KV CT.



REACTORS TO 1.25A



FILAMENT TO SV 80A



FILAMENT 400 CYCLE.

COMPACT WIDE RANGE



OUNCER



PLUG-IN



ULTRA COMPACT

HIGHEST FIDELITY



LINEAR STANDARD HIPERMALLOY BROADCAST AND HI-FI FAVORITES

COMMERCIAL GRADE



A COMPLETE LINE OF AUDIO AND POWER UNITS FOR COMMERCIAL EQUIPMENT.

PULSE

MAGN, AMPS.



MINIATURE, WOUND CORE. 05 TO 25 uSec.

FOR SERVO MOTORS 2 TO 18 WATTS

AMATEUR SERIES



COMPLETE LINE OF AUDIO AND POWER FOR HAM, MARINE, ETC. COMMUNICATIONS

REPLACEMENT TYPES



AUDIO, POWER, FILAMENT AND REACTORS TO 200 MA

UNITED TRANSFORMER CORPORATION

150 Varick Street, New York 13, N. Y.

PACIFIC MFG. DIVISION: 4008 W. JEFFERSON BLVD., LOS ANGELES 16, CALIF. EXPORT DIVISION: 13 EAST 4016 STREET, NEW YORK 16, N. Y. CABLES: "ARLAB"



}}}+}}+} Once again it is our privilege to express the best wishes of the entire Hallicrafters family through the words of "A Christmas Bonus." It was written in 1956 by the late Cyrus T. Read, W9AA — a loyal friend of amateur radio whose entire life reflected the spirit of ". . . good will toward men." Bill Halligan, Jr.

A Christmas Bonus

N THE DAY BY DAY PURSUIT of our hobby we radio amateurs have a wonderful time. The fascination of experimenting with new circuits and equipment — the thrill of DX — the organized teamwork of net operation - the excitement of Field Day, Sweepstakes, the DX Contest — all combine to make ours an incomparable avocation. In the midst of such absorbing interests it may be that we fail to remember the one enduring reward which comes to all of us through our amateur activity.

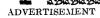
HAT REWARD is the many lifelong friendships which we all establish directly or indirectly through amateur radio. From the day we start to work toward an amateur license we begin to make new friends. Some may live near enough to help in learning the code, building equipment, or putting up an antenna. Others are so far away that we never hope to see them in person. None-the-less, near or far, they are all close friends. Most of us have had the heartwarming experience of visiting some distant place, calling on an amateur whom we knew only through contacts over the air, and being welcomed like one of the family.

WE AT HALLICRAFTERS like to feel that those interested in amateur radio are our friends. And, at this particular season, we want to extend to all amateur enthusiasts, everywhere, our sincere best wishes for a Very Merry Christmas and a Happy New Year.

Vy 73,

---CY READ, W9AA


Buelfelyin fr. W J. Hoseyan WSAC



NICHTAN BELTETATE TETATETATE TO THE TETATE THE TETATE TO THE TETATE THE TETATE TO THE

COLLINS S LINE

No finer way to please





DECEMBER 1958

VOLUME XLII • NUMBER 12

PUBLISHED, MONTHLY, AS ITS OFFICIAL ORGAN, BY THE AMERICAN RADIO RELAY LEAGUE, INC., WEST HARTFORD, CONN., U. S. A.; OFFICIAL ORGAN OF THE INTERNATIONAL AMATEUR RADIO UNION

TECHNICAL -

STAFF
A. L. BUDLONG, WIBUD
Editor RICHARD L. BALDWIN, WIIKE
Managing Editor
GEORGE GRAMMER, WIDF
Technical Editor
DONALD H. MIX, WITS
BYRON GOODMAN, WIDX
Assistant Technical Editors
EDWARD P. TILTON, WIHDQ
V.H.F. Editor
LEWIS G. McCOY, WIICP
E. LAIRD CAMPBELL, WICUT
Technical Assistants
ROD NEWKIRK, W9BRD
Contributing Editor, DX
ELEANOR WILSON, WIQON
Contributing Editor, YLs
NANCY A. ACKERMAN
Production Assistant
<u></u>

LORENTZ A. MORROW, WIVG
Advertising Manager
EDGAR D. COLLINS
Advertising Assistant
Chris Dunkle and Associates
740 S. Western Ave.
Los Angeles 5

DAVID H. HOUGHTON
Circulation Manager
J. A. MOSKEY, WIMY
Assistant Circulation Manager

California Representative

OFFICES

38 La Salle Road West Hartford 7, Connecticut Tel.: ADams 6-2535 TWX:HF 88

Subscription rate in United States and Possessions, \$4.00 per year, postpaid; \$4.25 in the Dominion of Canada, \$5.00 in all other countries. Single copies, 50 cents, Foreign remittances should be by international postal or express money order or bank draft negotiable in the U. S. and for an equivalent amount in U. S. funds.

equivalent amount in U. S. runds.
Intered as second-class matter May
29, 1919, at the post office at Hartford,
Connecticut, under the Act of March
3, 1879. Acceptance for mailing at
special rate of postance provided for in
section 1102 Act of October 3, 1917,
authorized Reptember 9, 1922. Additional entry at Concord, N. H., authorized February 21, 1929, under the Act
of February 28, 1925.

Copyright 1958 by the American Radio Relay League, Inc. Title registered at I. S. Patent Office. International copyright secured. All rights reserved. All rights reserved. Frinted in U. S. A.

INDEXED BY Applied Science and Technology Index Library of Congress Catalog Card No.: 21–9421

-CONTENTS-

The "SimpleX Super" Receiver Byron Goodman, WIDX	11
Wide-Band Moderate-Power Dummy Loads	
David T. Geiser, WA2ANU	18
A Simple Quad Antenna Support	
Jack G. Hollenbeck, W6JIC	27
Working Ionospheric Scatter on 50 Mc.	
Joe Taylor, jr., K2ITP	28
New Thresholds in V.H.F. and U.H.F. Reception	
Ross Bateman, W4AO and Walter F. Bain, W4LTU	30
Technical Topics:	
Input Impedance and Feed-Through Power in Grounded-	20
Grid Amplifiers	32
Screen Protection Ten-Meter Transistorized Phone Transmitter	184
Major Gilbert, K6LMW	36
Recent Equipment:	30
Globe Sidebander DSB-100	40
The Heath Mohawk Receiver Kit	41
Technical Correspondence:	
The Slot AntennaJulian N. Jablin, W2QPQ	44
Amateur Satellite Reception and Recording	
Frank K. Dearborn	44
New Apparatus:	
	192
	194
Miniature Components	194
BEGINNER —	
The "SimpleX Super" Receiver. Byron Goodman, WIDX	11
The Novice 50 Watter Lewis G. McCoy, WIICP	15
MOBILE —	
Two-Tube Mobile Transmitter M. J. Westrem, WOHOB	24
OPERATING —	
Record II,316 Hams on 1958 Field Day!	
Phil Simmons, WIZDP	46
12th V.H.F. Sweepstakes Announcement	66
Originating Message TrafficDavid B. Fell, W3TN	76
	104
A Method for Scoring Hidden Transmitter Hunts	
Frank A. Jerome, KICQP 2	206
GENERAL —	
Yasme II to Aves Island	72
Danny Weil, $VP2VB$, $YV\emptyset AB$ The Perils of Six Meters Robert Seals, $K9AHK$	78
From Pole to Pole on 40 Watts	10
Daniel Linehan, WIHWK	78
Highball to EyeballMark E. Ballard, W9BSZ	
What Is a DXer?	320
	83
Hamtest Calendar 10 The World Above 50 Mc	89
Quist Quiz	94 98
In OST 25 Years Ago 45 With the AREC	97
Silent Keys	110 224
YL News and Views 80 QST Index for 1958	435



W6ZIU W6TNK K6OAZ WØAZT W5SLQ **M&DJI** W6IXD W6ZLB W6TVS WADOZ W6JBC W6ODT KØIUN W6ADK W6UF W6ZVV W6JFV W60EG/7 W4DUW WØNWW WA6AFG W6OHU WHU9W K6ZYR K6AFH W6DVB K6JJI WØRPE W6OMC **W6UMX** K7BYQ WWD9W W6JOR WICHS WA6ANY W6UOV K7BYR W6OMD K6JUL WIKKP K6AVP W6ENV W6VAX K7BZA W6AY K6ENX W6KEV W6OS W2BNH W6VBJ KN7CQP W6BAX W6FBR W6KM K6OUS W2CN VE2AGF/W6 KN7CQS W6KSU W6PHS W6FJN W2QA K6BCM K6KWE W6QD K6VRQ KN7CUC W6BDN **W6FKS** W2VL W6VW KN7CUD KH6QH W6BHI W6FYM W6LAD W3PXX M6VYH KN7EDX K6BAS K6GJF W6LCO W6QQV K4AIM W7EPM K6RCD K6VZU W6GMK K6LFG K6BJ W4DLL W6LOZ W7ESK W6GVY W6RW1 W6WBC W4JQM W6BMU W7HDI K6LYE W6RXW W6WC W6HB W4TO W6BZ W7IYD W6SC W6WSL W6MGO W6CBN W6H1K W5FBL W7NPY W6HVN W6SCZ K6YEM W5FPV W6CDT KN6MIT K6SGD K6YKD W7SLC W6MUC K5QZC **W4CEO** W6INJ W7YWL K6SMM W6YSX W6IQO W6NBD K5QZW W6CHE W6IVZ W6NGP K6SRC W6ZGV W7ZKL M₆CJL W5SKL KN6RIX W6SZP W6TAP K6GPX K6LDQ W9AIO WA6BAN K9JFQ W9PA

> EITEL-McCULLOUGH, INC. SAN CARLOS, CALIFORNIA

Ineres a FK for every Service



40, 80 and 160 Meters, PR Type Z-2

Rugged. Low drift, fundamental oscillators. High activity and power output. Stands up under maximum crystal currents. Stable, long-lasting, permanently sealed; ±500 cycles..........\$2.95 Net

20 Meters, PR Type Z-3

Third overtone oscillator. Low drift. High activity. Can be keyed in most circuits. Fine for doubling to 10 and 11 meters or "straight through" 20 meter operation; ±500 cycles.......\$3.95 Net



24 to 27 Mc., PR Type Z-9A



Third overtone; multiplies into either 2-meter or 6-meter band; hermetically sealed; calibrated 24 to 27 mc., ± 3 kc.; .050" pins.

\$4.95 Net

50 to 54 Mc., PR Type Z-9A

Fifth overtone; for operating directly in 6-meter band; hermetically sealed; calibrated 50 to 54 mc., ± 15 kc.; .050" pins.

\$6.95 Net



Commercial Crystals available from 100 Kc. to 70 Mc. Prices on request.

Type Z-1, AIRCRAFT

3023.5 Kc., .005%......\$3.45 Net

Type Z-1, MARS and CAP Official assigned transmitter frequencies in the range. Calibrated to .005%. 1600 to 10000 Kc. \$3.45 Net

Type Z-6A FREQUENCY STANDARD

To determine band-edge. To keep the VFO and receiver properly calibrated.

. . . \$6.95 Net 100 Kc. . .

PR PRINTED OSCILLATOR KIT

Has many uses—

- As 100 Kc. Marker
- As 1000 Kc. Marker for Check Points up to 54 Mc.
- As Foundation Circuit for Low Frequency SSB Crystals

tains everything but 6BA6 oscillator tube and crystal.

Each \$4.50 Net





Type 2XP

Suitable for converters, experimen-tal, etc. Same hold-er dimensions as er dimen Type Z-2.

1600 to 12000 Kc. (Fund.) ±5 Kc. ... \$3,45 Net

12001 to 25000 Kc. (3d Mode) ± 10 Kc. . . . \$4,45 Net | 27,255 Mc., .005% . . . \$4,25 Net | 10.7 Mc. FM, IF, .01% . . . 2,95 Net

requiring crystals in 30 Mc. range. . . . \$4.95 Net Each .

VHF Type Z-9R, Aircraft

For Lear, Narco

and similar equip-

ment operating in

the 121 Mc. region,

Type Z-9A RADIO CONTROLLED

Type Z-1 TV Marker Crystals

Channels 2 through 13 \$6.45 Net 3100 Kc. . \$2,95 Net 4100 Kc. . \$2.95 Net 4.5 Mc. Intercarrier.

.01% . . . 2,95 Net 5.0 Mc. Sig. Generator, .01% 2.95 Net

ALL PR CRYSTALS ARE UNCONDITIONALLY GUARANTEED. ORDER FROM YOUR JOBBER.


ETERSEN RADIO COMPANY, INC.

2800 W. BROADWAY COUNCIL BLUFFS, IOWA

Section Communications Managers of the ARRL Communications Department

Reports Invited. All amateurs, especially League members, are invited to report station activities on the first of each month (for preceding month) direct to the SCM, the administrative ARRI, official elected by members in each Section. Radio club reports are also desired by SCMs for inclusion in QST, ARRI, Field Organization station appointments are available in the areas shown to qualified League members holding Canadian or FCC amateur license, General or Conditional Class or above. These include ORS, OES, OPS, OO and OBS, SCMs also desire applications for SEC, EC, RM and PAM where vacancies exist, OES appointment is available to Novices and Technicians.

			ATLANTIC DI	VISION 1372 W. Indian Creek Dr. 9904 Gardiner Ave.	
Eastern Pennsylvania Maryland-Delaware-D, C.	W3JNQ W3UCR	Richard F	3. Mesirov Proneberger	1372 W. Indian Creek Dr.	Philadelphia 31 Silver Spring, Md.
Southern New Jersey Western New York	K2BG K2HUK	Herbert C	. Brooks	500 Lancom Ave.	Palmyra
Western New York Western Pennsylvania	K2HUK	Herbert C Charles T Antony J.	, Hansen	211 Rosemont Drive	Buffalo 26
western rennsylvania	W3UHN		CIENTED AT INTO	475-5th St.	Donora
Lilinois	W9PRN W9TQC W9KQB	Falmond	A. Metzger . Evans olda	1520 South 4th St. 823 North Bosart	Springheld
indiana	Watec	Arthur G	Evans	823 North Bosart	Indianapolis
Wisconsin	Wardb	George W	DAKOTA DIV	2103 South 9 St.	Manitowoe
North Dakota South Dakota	WØHVA	Harold A.	Wengel	821-14th St.	Bismarek
South Dakota	WØFLP	Les Price		Custer State Park	Hermosa
Minnesota	WøKLG	Robert N	eison DELTA DIVI	P. O. Box 425	Dassei
Arkansas	W5ZZY	Ulmon M	. Goings	P. O. Box 207 3409 Beaulieu St.	Osceola
Louisiana Mississippi	W 5FMO W 5EHH	Thomas J	l. Morgavi ian Houston, sr.	3409 Beaulieu St.	Metaire Cleveland
Tennessee	W4UIO	R. W. Ing	ian Houston, sr. graham	114 North First Ave. 105 West Park Drive	Kingsport
		C3	REAT LAKES	DIVISION	
Kentucky Michigan	W4SUD W8RAE	Robert A.	Thomasen 3. Mitchell Weckel	626 Eastwood Drive	Owensboro Buchanan
Ohio	WSAL.	Wilson E.	. Weckel	409 Liberty 2118 Tuscarawas St., W.	Canton 8
			HUDSON DIV Tracy Dannals lart, jr.	ISION	
Eastern New York	W2EFU	George W	. Tracy	1138 North Country Club Drive 139 East Zoranne Drive 51 Washington St.	Schenectady
N. Y. C. & Long Island Northern New Jersey	W2TUK W2ZVW	Edward H	art. ir.	51 Washington St.	Farmingdale, L. I. Phillipsburg
iowa Kansas	WØBDR WØFNS WØGEP	Russell B. Raymond	Marquis	807 North Fifth Ave. 1014 Lincoln St.	Marshalltown Neodosha
Missouri	WOGEP	James W.	Hoover	15 Sandringham Lane	Ferguson 21
Nebraska	WÖEXP	James W. Charles F	. McNeel	Route 3, RFD	North Platte
(1)	M. PONZO	* ***	TTT TIRECTY A RITE	DIVISION	t to a Lagran
Connecticut Maine	WITYQ	Victor L. Charles W	W ENGLAND Crawford Lander Baker, jr. indholm . Wright P. R. Burkett L. Chandler		Danbury Bangor
Eastern Massachusetta	WIQJA WIALP	Frank L.	Baker, jr.	91 Atlantic St.	North Oniney 71
Western Massachusetts New Hampshire	WIDGL	John F. Li	indholm	7 Harding St. 18 Pine St.	Fitchburg Concord
Rhode Island	WIVXC	Mrs June	. Wright • R. Burkett	172 Ferris Ave.	Rumford 16
Vermont	WIOAK	Mrs. Ann	L. Chandler	RFD 2	Barre
			X TILL WE'D I DEVIN	DIVISION	
Alaska Idaho	KL7DZ W7RKI	Eugene N	. Berato neis A. Peterson	P. O. Box 1893 Box 542	Anchorage St. Anthony
Montana W	W7RK1 7NPV/WXI W7JDX	Vernon L	ncis A. Peterson . Phillips . McNally . Thurston	Box 971	St. Anthony Harlowton
Oregon Washington	W7JDX W7PGY	Hubert R	. McNally	11908 S.E. Madison St. 7700-31st Ave., N.E.	Portland 16 Scattle 15
Washington				ISION	Beattle 18
Hawaii	KH6AED W7VIU	Samuel H Charles A W. Conte B. W. Soi Fred H. I	. Lewbel	P. O. Box 3564 Box 1025	Honolulu
Nevada	K6DYX	Charles A	. Rhines	BOX 1025 67 Cuesto Vieto Drive	Elko Monterey
Santa Clara Valley East Bay	W6OJW	B. W. Soi	uthwell	200 South Seventh St.	Dixon
San Francisco	WOOPL	Fred H. I	-aubscher	655 Wakerobin Lane	San Rafael
Sacramento Valley San Joaquin Valley	K6CFF W6JPU	LaVaught Ralph Sai	1 SHIDICA	67 Cuesta Vista Drive 200 South Seventh St. 655 Wakerobin Lane 3005 Maison Way 6204 E. Townsend Ave.	Sacramento 25 Fresno
		-	ROANORE DIV	VISION	r resire
North Carolina	WARRH	B, Riley 1	fowler	Box 143	Morganton
South Carolina Virginia	W4GQV W4KX	Dr. J. O. John Carl	Dumap Morgen	P. O. Box 447 e/o Radio Station WFVA, Box 269	Rock Hill Proderickshurg
West Virginia	WSPQQ	Albert H.	Hix	1013 Belmont St.	Forest Hills, Charleston 4
/ tolorede	WATER LE	ROC	KY MOUNTAII	N DIVISION	Duckle
Colorado Utah	WØDML W7QWH K5DAA	Thomas I	e Spoonemore H. Miller	224 Carille Avc. 1420 E. 3045 St.	Pueblo Salt Lake City
New Mexico	K5DAA	Allan S. F L. D. Bra	largett	1001 Birch Lane	Carlsbad
Wyoming	W7AMU	L. D. Bra	nson UTHEASTERN	342 South Elk DIVISION	Casper
Alabama	W4HKK	Clarke A.	Simms, jr.	16 Posamary Dd	Montgomery
Eastern Florida Western Florida	MARGI	John F. P	orter	Box 7295, Ludiam Branch 28 South Elliott Rd. 1687 Fairway Hill Drive, S.E. 563 Ramon Llovet	Miami 55
Georgia	W4RKH W4CFJ	William F	Butter, jr.	1687 Fairway Hill Drive S E	Fort Walton Beach Atlanta 17
West Indies (Cuba-P.RV.I.)	KP4DJ	William V	Butler, jr. C. Kennedy Verner	563 Ramon Llovet	Urb. Truman Rio Piedras. P. R.
Canal Zone	KZ5RV	Ralph E.		Box 15	Rio Piedras, P. R. Balboa Heights
		SOU	THWESTERN	DIVISION	and the second
Los Angeles	W.glQB	Albert F.	Hill, jr,	DIVISION 861 No. Millard Ave.	Rialto
Arizona San Diego	W70IF W6LRU	Cameron Don Stan	A. Allen	1020 East Maryland Ave. 4427 Pescadero	Phoenix San Diego 7
Santa Barbara	K6CVR	Robert A.	. Hemke	728 W. Mission	Santa Barbara
Northern Texas	W5BNG	<u>V</u>	VEST GULF DI	IVISION 4515 Calmont	Fort Worth 7
Oklahoma	W5FEC	Richard I	. Hawkins	1408 Bell Ave.	Lawton
Southern Texas	WSQEM	Roy K, E	iggleston	1109 Vernon Drive	Corpus Christi
Maritime	VEIWB	D. E. We	GANADIAN DI	VISION	St Stophen M R
Ontario	VEIWB VEING	Richard V	eks V. Roberts irstedt	170 Norton Ave.	St Stephen, N. B. Willowdale, Toronto, Ont.
Quebec	VE2DR	C. W. Skt	ırstedt	62 St. Johns Rd.	Pointe Claire
Alberta	VE6VM	Gordon W	'. Hollingshead	108 Hudson Rd.	Montreal 33, P. Q. Calgary, Alta.
British Columbia	VE7JT	Peter M.	Meintare	981 West 26th Ave.	Vancouver, B. C
Yukon Manitoba	VE41F	James A.	Elliott	190 Oakdean Blvd.	St. James, Winnipag 12
Saskatchewan	VE5LU	Lionel O'	Byrne		Rowatt



THE AMERICAN RADIO RELAY LEAGUE, INC.,

is a noncommercial association of radio amateurs, bonded for the promotion of interest in amateur radio communication and experimentation, for the relaying of messages by radio, for the advancement of the radio art and of the public welfare, for the representation of the radio amateur in legislative matters, and for the maintenance of fraternalism and a high standard of conduct.

It is an incorporated association without capital stock, chartered under the laws of Connecticut. Its affairs are governed by a Board of Directors, elected every two years by the general membership. The officers are elected or appointed by the Directors. The League is noncommercial and no one commercially engaged in the manufacture, sale or rental of radio apparatus is eligible to membership on its board.

"Of, by and for the amateur," it numbers within its ranks practically every worth-while amateur in the nation and has a history of glorious achievement as the standard-bearer in amateur affairs.

Inquiries regarding membership are solicited. A bona fide interest in amateur radio is the only essential qualification, ownership of a transmitting station and knowledge of the code are not prerequisite, although full voting membership is granted only to licensed amateurs.

All general correspondence should be addressed to the administrative headquarters at West Hartford, Connecticut.



Past Presidents

HIRAM PERCY MAXIM, W1AW, 1914-1936 EUGENE C. WOODRUFF, W8CMP, 1936-1940 GEORGE W. BAILEY, W2KH, 1940-1952

Officers

U U
President GOODWIN L DOSLAND, WØTSN Moorhead, Minnesota
First Vice-President WAYLAND M. GROVES, W5NW P.O. Box 586, Odessa, Texas
Vice-President FRANCIS E. HANDY, W1BDI 38 La Salle Road, West Hartford, Connecticut
Vice-President PERCY C. NOBLE, WIBVR 37 Broad St., Westfield, Massachusetts
Secretary A. L. BUDLONG, W1BUD 38 La Salle Road, West Hartford, Connecticut
Treasurer DAVID H. HOUGHTON 38 La Salle Road, West Hartford, Connecticut
• • • • •
General Manager A. L. BUDLONG, WIBUD
Communications Manager FRANCIS E. HANDY, W1BDI
Technical Director GEORGE GRAMMER, WIDF
Assistant General Manager JOHN HUNTOON, WILVO
Assistant Secretary PERRY F. WILLIAMS, WIUED

General Counsel PAUL M. SEGAL 816 Connecticut Ave., Washington 6, D. C.

38 La Salle Road, West Hartford, Connecticut

DIRECTORS

•	DIRECTORS
ı	Canada
	ALEX REIDVE2BE
ı	Vice-Director: William R. SavageVE6EO 833 10th St. N., Lethbridge, Alta. Atlantic Division
	GILBERT L. CROSSLEYW3YA Dept. of E.E., Penna. State University State College, Pa.
ı	Vice-Director: Charles O. BadgettW3LVF 725 Garden Road, Glenside, Pa.
ı	Central Division
ı	JOHN G. DOYLE
1	Dakota Division
1	ALFRED M. GOWAN
I	Vice-Director: Charles G. ComptonW0BUO 1011 Fairmount Ave., St. Paul 5, Minn. Delta Division
	VICTOR CANFIELDW5BSR Box 965, Lake Charles, La.
	Vice-Director: Sanford B. DeHart
	227 S. Purdue Ave., Oak Ridge, Tenn. Great Lakes Division
	JOHN H. BRABB
1	708 Ford Bidg., Detroit 26, Mich. Vice-Director: Dana E. CartwrightW8UPB 2979 Observatory Ave., Cincinnati 8, Obio
	2979 Observatory Ave., Cincinnati 8, Ohio Hudson Division
I	GEORGE V. COOKE, JRW20BU 3 Datsy Lane Commack, L. L. N. Y.
	Vice-Director: Lloyd H. ManamonW2VQR 709 Seventh Ave., Asbury Park, N. J.
	Midwest Division ROBERT W. DENNISTONWØNWX Box 631, Newton, Iowa
	Vice-Director: Sumner H. FosterW0GQ 2315 Linden Dr., S.E., Cedar Rapids, Iowa
	New England Division
	MILTON E. CHAFFEEW1EFW 53 Homesdale Ave., Southington, Conn. Vice-Director: Frank L. Baker, irW1ALP 91 Atlantic St., N. Quincy 71, Mass.
	Northwestern Division
-	R. REX ROBERTSW7CPY
	Vice-Director: Howard S. Pyle
	Pacific Division
	HARRY M. ENGWICHT
	4212 Berrendo Drive, Sacrameuto 25, Calif.
	Roanoke Division P. LANIER ANDERSON, JR
	1 428 Maple Lane, Danville, Va.
	1702 N. Rhett Ave., North Charleston, S. C.
	Rocky Mountain Division
	CLAUDE M. MAER, JR
	Vice-Director: Carl L. Smith
	Southeastern Division JAMES P. BORN, JR
	Pice-Director: Thomas M. MossW4HYW P.O. Box 644, Municipal Airport Branch, Atlanta, Ga.
::	Southwestern Division
	WALTER R. JOOSW6EKM 1315 N. Overhill Drive, Inglewood 3, Calif.
	Vice-Director: Virgil Talbott
	West Gulf Division
. 1	GRADY A. PAYNE
	Vice-Director: Carl C. Drumeller. W5EHC 5824 N.W 58th St., Oklahoma City 12, Okla.

"It Seems to Us..."

MISINFORMATION

In recent weeks several rumors and other forms of distorted fact have crossed the editor's desk — sufficiently widespread, we think, to require correction.

In some quarters there are cries of alarm that the 15-meter band is being taken away from amateurs, or at least being moved somewhere else, and that the League is meekly acquiecing to this outrage without a fight. We can tag that one quickly—someone left off his bifocals when he read a QST item dealing with the 21,000-Mc. (not kilocycles) band and its FCC-proposed move to 22,000 megs, in which the League concurred. There is no

change proposed at 15 meters. We have received letters of indignation from Technicians that the League is not looking out for their interests. This is obvious, they say, because ARRL concurred in an FCC proposal (actually, an alternate version of a League petition to tighten licensing procedures) which would "require all Technicians to be re-examined by an FCC engineer or lose our tickets." Wrong again, OMs. The proposal, in which the League did indeed concur, simply gives the Commission authority, at its discretion, to call up Technicians (and Novices, too) for personal examination. It is precisely the same procedure applying for many years to Conditional Class licensees, and therefore only puts all mail-system licenses on an equal basis. FCC seldom has to use this authority, and does so only in cases where a "mail order" amateur is cited several times for regulatory violations to the point where his actual qualifications for the license are open to question, or whenever other information available to the Commission similarly casts sufficient doubt on the amateur's real ability. No wholesale reexamination is contemplated.

Some of our Technicians have also misunderstood another current FCC proposal which, among other things, would authorize 6F2 (essentially, audio-frequency-shift keying) in the 50-Mc. band. Once again the cry is that Technicians are losing privileges. Not so! No Technician privilege will be withdrawn under the proposal. The new form of emission, assuming its adoption, will be equally available to Techs if they want to use it.

Nor is the printed page immune to misinformation. One esteemed contemporary just published a quiz, sent in by a radio club, which included some amateur regulatory questions. Good idea but the wrong dope in the case of an

example that is likely to be run into by hundreds of amateurs. The published answer to one question is that if you're going to engage in portable operation away from home for more than 48 hours you don't need to send in prior written notice to the Engineer in Charge of the radio inspection district in which such mobile operation is intended. (A QST reference is even given as authority.) Not so, OMs. You do have to give such notice; the guy who read the QST reference misread it. The FCC still requires such notice; the action which the FCC took and which has been erroneously interpreted in this case merely eliminates the requirement of continuing the old monthly notices on extended trips under certain conditions; the initial notice for over-48-hour operation is still required and you'd better make sure you send it in if you don't want to get into hot water. To be on the safe side, consult Sections 12.90. 12.91 and 12.93 of the Amateur Rules if you plan on operating either portable or mobile away from home for more than 48 hours. What! You don't have a License Manual? Better get one or make sure your club secretary has an up-to-date version! (50¢ at your dealer's or postpaid from ARRL.)

ARL FIFTY-EIGHT

From time to time in this section we like to bring up the public relations aspects of our hobby. Not the least of numerous ways in which the public comes in contact with amateur radio is our handling of messages, and this month traffic on the amateur nets will swell to its Holiday peak. One p.r.-minded club is setting up an amateur station at each of several shopping centers in a large eastern city, offering our message service.

If handled efficiently, this can be an excellent way to call the favorable attention of non-amateurs to the usefulness of ham radio. On the other hand, if such an operation is poorly run — if relaying arrangements are not carefully planned in advance, if amateurs along the way are lackadaisical in forwarding the messages — the total impression will be exactly the opposite of what we seek to achieve.

So pitch in — make it a point to be in your section net as often as possible this month. Accept message traffic for your town or immediate area. Until delivered, a message on the amateur bands is a liability. After prompt and courteous delivery, you have added an important nail to the structure of public service.

Tamfest Calendar

California — Everyone is invited to attend the annual Christmas Dinner of the San Francisco Radio Club at the New Tivoli Restaurant, 1438 Grant Avenue, San Francisco, on Saturday night, December 20, at 7:00 p.m. Tickets are \$2.50 per person. For reservations or further information, please contact Harry Witzke, WV6CVJ, 1256 Masonic Avenue, San Francisco. Phone Underhill 1-5650.

Maryland — The Chesapeake Amateur Radio Club will run a transmitter hunt on Sunday, December 14, starting at one p.m. The starting point will be the Food Fair parking lot, Hillendale Shopping Center, Loch Raven Boulevard and Taylor Ave., Baltimore, The hunt will be on 28.88 Mc. There will be refreshments, and prizes to the winners.

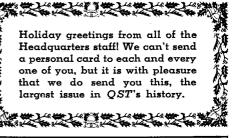
Strays 🖏

Earlier this year, through the efforts of a number of people, amateurs all over the country sent greetings on his 85th birthday to Dr. Lee De Forest. At the ARRL National Convention the Potomac Valley Radio Club collected hundreds of personal, signed messages which were forwarded to the doctor. W8BAH suggested a campaign of birthday greetings on QSL cards and subsequent to a W1AW bulletin hundreds of QSLs were delivered to Dr. De Forest.

A 30-minute tape was recorded by Dr. De Forest, thanking amateurs for their thoughtfulness on his birthday. On the tape Dr. De Forest also recounts many of his early experiences in radio. We have the master copy here at the Headquarters, and it is simply fascinating to hear. This tape is available from our Training Aids section to all affiliated clubs—it will be interesting to old-timer and newcomer alike. The actual recording was done by W6MBD, recording supervisor at 20th Century-Fox.

In the photograph below Dr. De Forest is sitting before some of the thousands of QSLs and messages that he received for his 85th birthday, cards that meant a great deal to him.





HAMS AT HEADQUARTERS W1AW, ARRL Headquarters Station

The following list shows the present calls and former calls (if any) of the Headquarters gang:

WIBDI F. E. Handy (1XAH, 8BCM) WIBUD A. L. Budlong (IASN, WIJFN) WICIE Constance Campbell WICUT E. Laird Campbell (W5TQD) WIDF George Grammer (3AIH, 3ARJ) Byron Goodman (W6CAL, W1JPE) W1DX WIFEA Belden Morgan, jr. WIFGF Ronnie Gann WIHDQ E. P. Tilton WIICP L. G. McCoy (W9FHZ, WØICP) WIIKE Richard L. Baldwin WIJMY J. A. Moskey WILLF Robert A. Smith John Huntoon (W9KJY) WILVQ WINJM George Hart (W3AMR, D4ALS) WIQIS Murray Powell (18HO) D. H. Mix (4DM, 9AT) W1TS WITUW David Cabaniss (CN8IID) Perry Williams WILED A. Morrow (8AOF, 1VC, 8BZJ, WIVG 8BAB, W8JNI, W8DKE, W9VKF) W1VLH Mason P. Southworth W1WPO R. L. White (W6QEZ, W6YYN, W2-QPZ, KH6QJ) C. R. Bender (W3ODU) WIWPR W1YYM Ellen White (W6YYM, W2RBU. KH6QI) Phil Simmons (W3VES, W9VES) W1ZDP Kenneth Lamson WIZIF WIZIM Miriam Knapp

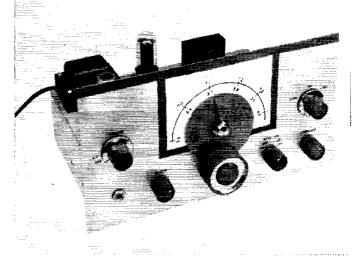
William A. Ladley, WIGRBQ

Lillian M. Salter

WIZJE

It is with extreme regret we report the passing of William A. Ladley, W6RBQ, Director of the Pacific Division of the League from October 21, 1946 to January 1, 1950. Bill had also served as Section Communications Manager for the San Francisco section from December 15, 1943, through February 15, 1946, and had been a director of the San Francisco Radio Club, He held appointments as Route Manager, Official Relay Station and Official Bulletin Station in the League's operating organization, and was a member of the A-1 Operators' Club and the Amateur Radio Emergency Corps. He had also served as a captain in the California State Guard. Not so active in recent years due to ill health, Bill will nevertheless be deeply missed, especially by the old-timers in the San Francisco area.

The SimpleX Super receiver uses three dual tubes and a crystal filter to cover the 80- and 40-meter bands, and it can tune to 5 Mc. for copying WWV. The dial scale is made from white paper held to the panel by red Scotch tape; the pointer is a slice of the tape.



The "SimpleX Super" Receiver

BY BYRON GOODMAN,* WIDX

N several occasions when the author has played around with one of the inexpensive (under \$100) short-wave receivers, he has wondered how many new amateurs handicap themselves through the false economy of buying such a receiver. The mere thought of struggling through a QSO in a crowded band with one of these toys is enough to make seasoned amateurs weep. Any such experience would certainly justify a beginner's wondering how anyone can get enjoyment out of ham radio. Frankly, these receivers are aimed at the short-wave listener market, not the radio amateur. The receivers aren't too bad for their intended purpose of copying the louder short-wave broadcast stations, but they smell in spades as "communications receivers" if you have ham communications in mind.

The 3-tube receiver to be described will permit the single-signal reception 1 of code signals. Single-sideband phone can be handled with no difficulty at all, even though the tuning rate is a bit faster than we would like. With the b.f.o. turned off for the reception of a.m. signals, a threshold effect shows up that prevents your digging all the way down for the weak ones, but you can still copy plenty of a.m. signals. Since the receiver uses only three tubes, it doesn't have the more-than-enough gain of a big receiver, and its performance won't be very impressive on a poor (short or low) antenna. However, if you use your transmitting antenna for receiving, as you should, you will find yourself backing down on the volume control to save your ears.

* Assistant Technical Editor, QST.

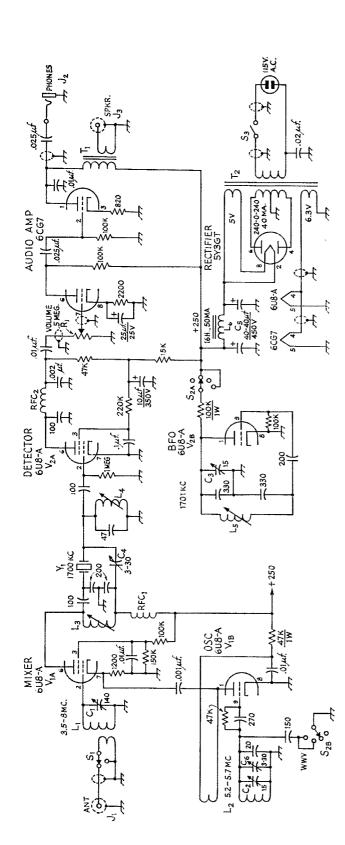
Referring to the circuit diagram in Fig. 1, the receiver is a superheterodyne with an intermediate frequency of 1700 kc. With the h.f. oscillator tuning 5.2 to 5.7 Mc., the 3.5- or the 7-Mc. amateur bands can be tuned merely by retuning the input circuit, L_1C_1 . Since C_1 is large enough to hit the two bands without a coil change, the band-changing process consists of turning C_1 to the low- or high-capacitance end of its range. To copy WWV at 5 Mc., the oscillator must be tuned to 3.3 Mc., and this is done by switching in an additional capacitor across the oscillator circuit.

If you are disappointed because the receiver doesn't tune the 21-Mc. band, remember that the "under-\$100" receivers don't either. Sure, the dials show 21 Mc., but try to use the receivers to hold a signal for any length of time! The SimpleX Super, with a crystal-controlled converter 2 be-

² McCoy, "The 'Bonus' 21-Mc. Converter," QST, Oct., 1958

The name of this receiver derives from "simple," "X" for crystal (filter), and "super" for superheterodyne; hence a "simple crystal-filter superheterodyne." For about \$50 and a few nights at the work bench this little receiver will allow you to copy practically any c.w. or s.s.b. signal in the 40- or 80-meter band that a much more expensive receiver might drag in. By the flip of a switch you can tune to 5 Mc. for WWV, a stunt some more-expensive receivers can't do!

¹ Single-signal reception requires a receiver with sufficient selectivity so that setting the b.f.o, frequency off the mid-frequency of the i.f. gives a stronger signal on one side of zero beat than on the other. An excellent c.w. receiver will show no trace of signal on "the other side" of zero beat.



L₂, L₁—105-200-uh. slug-tuned (North Hills 120-H coil L₅--36-64-µh. slug-tuned (North Hills 120-F coil mounted mounted in North Hills S-120 shield can). in North Hills S-120 shield can). J₂—Open-circuit headphone jack L, L2-See Fig. 2. capacitors over $0.025~\mu f$, are 400-volt molded tubulars. Fig. 1-Circuit diagram of the SimpleX Super receiver. Unless otherwise indicated, capacitances are in µµf., resistances are in ohms, resistors are 1/2 watt. Polarity shown on electrolytic capacitors, fixed capacitors 330 µµf. or less are silver mica or NPO ceramic. Nonelectrolytic fixed

 $T_{
m i}$ -1 0,000-ohms-to-voice-cail output transformer (Stancor T₂—480 v. c.t. at 40 ma., 5 v. at 2 amp., 6.3 v. at 2 amp. S3-S.p.s.t. switch, part of R1. A-3822 or equiv.}.

(Centralab PA-2003).

Y₁---1700-kc. crystal in FT-243 holder (E. B. Lewis or (Knight 62-G-034 or equiv.). equiv.).

Electric Co., 402 Sagamore Ave., Mineola, N. Y.; Knight is handled by Allied Radio, 100 N. Western Ave., Chicago (All radio stores do not handle the above components. For prices and names of dealers write to North Hills 80, III.; Waters Afg. Inc., Boston Post Rd., Wayland, Mass., E. B. Lewis, 11 Bragg St., E. Hartford, Conn.

R₁-1/2 megohm volume control, audio taper, with

equiv.). switch.

 $C_1 - 140$ - $\mu\mu f$. midget variable (Hammarlund APC-140-B). Fixed capacitors 0.001 through 0.025 are ceramic. $C_2-15-\mu\mu f$. midget variable (Hammarlund HF-15).

23-15-µuf. trimmer (Hammarlund MAPC-15-B). 24, C6-3-30-µµf. mica compression trimmer.

Le-16-hy. 50-ma. filter choke (Knight 62-G-137 or

S₁-1-pole 12-position (2 used) rotary ceramic switch S2-2-pole 6-position (4 used) rotary ceramic switch

Centralab PA-2001).

RFC1, RFC2-2.5-mh. r.f. choke (Waters C1155)

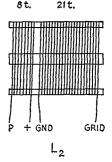
Jz, J3—Phono jack

53-Dual 40-µf. 450-volt electrolytic (Mallory TCD-78

Fig. 2—Details of the coil construction. Each one is made from B & W 3016 Miniductor stock, which is wound 32 t.p.i. and 1-inch diameter. The separation between coils in L_1 is 7 turns; the separation between coils in L_2 is 1 turn. It is important that the coils be connected as indicated.

The Miniductor stock can be cut into the required lengths by pushing in a turn, cutting it inside the coil and then pushing the newly-cut ends through to outside the coil. Once outside, it is easy to peel away the wire with the help of long-nose pliers. When sufficient turns have been removed, the support bars can be cut with a fine saw.

ANT GND GRID



tween it and the antenna, will handle 15 meters like 80.

Selectivity at the i.f. is obtained through the use of a single crystal. Although not as sharp as the usual 455-kc, crystal filter, it is sharp enough to provide a fair degree of single-signal e.w. reception and yet broad enough for good copy of an s.s.b. phone signal.

In the detector stage, the pentode section of a 6U8A is used as a grid-leak detector, and the triode section serves as the b.f.o. Stray coupling at the socket and in the tube provides adequate injection. Audio amplification is obtained from the two triode sections of a 6CG7. The primary of a small output transformer, T_L, serves as the coupling for high-impedance headphone output, and a small loudspeaker or low-impedance headphones can be connected at the output winding of the transformer. Although the audio power output is less than a watt, it is sufficient to drive a loudspeaker adequately in a small quiet room.

The power supply uses a large choke and two 40- μ f. capacitors, and the very slight hum that can be detected in the headphones with the volume full on is stray a.c. picked up by the detector grid; it doesn't come from inadequate filtering of the power supply. (The hum can only be heard with no antenna on; under normal operation the incoming noise will mask the slight hum.)

A switch at the input of the receiver is included so that the receiver can be used to listen to one's own transmitter without too severe blocking. Using the b.f.o. switch to cut in the WWV padder looks stupid, but it was done this way (instead of by the more logical S_1) to keep the input short-circuiting leads short.

Construction


An $8 \times 12 \times 3$ -inch aluminum chassis takes all of the parts without crowding, and the location of the components can be seen in the photographs. The $7\frac{1}{4} \times 13$ -inch aluminum panel (%-inch thick) is held to the chassis by the b.f.o. capacitor mounting screws, the phone jack, the


Top view of the SimpleX Super. The tube between the two variable capacitors is the mixer-oscillator 6U8A; the 6CG7 audio amplifier is at the far right. The flexible insulated coupling between main tuning dial and the tuning capacitor is a Millen 39016.

dial drive and the two rotary switches. The tuning capacitor C_2 is mounted on a small aluminum bracket made from an extra strip of the panel material; before the bracket is finally fastened to the chassis the capacitor and bracket should be used to locate the dial hole on the panel. When drilling the hole for the dial drive, measure the dimension instead of using the template provided with the National K dial. It pays to take care in mounting the tuning capacitor and the dial, since a smooth tuning drive is an essential in any receiver. To facilitate tuning, a National HRT knob was used instead of the puny knob furnished with the K dial. The other knobs are gray National HR and HR-4.

The points were used liberally throughout the receiver, as junctions for components and interconnecting wires. The coils L_1 and L_2 were mounted on the points, using short leads. If the leads from L_2 are too long, the coil will be "floppy" and the receiver may be unstable. Fig. 2 shows how coils L_1 and L_2 are constructed and connected. The leads from C_1 and C_2 are brought through the chassis in insulating grommets. The 3- to 30- $\mu\mu$ f, mica compression trimmer across L_2 is soldered to the the points that support the coil.

The receiver was wired with shielded wire for many of the leads, in an effort to minimize hum in the audio and feedthrough around the crystal filter. The shielded leads are marked in Fig. 1 where feasible; the simple rule to follow is to shield all B+ leads along with those shown shielded in Fig. 1. For ease of wiring, these shielded leads should be installed first or at least early in the construction. As the wiring progresses, a neat-looking unit can be obtained by





Shielded wire, used for most of the d.c. and 60-cycle leads, lends to the clean appearance underneath the chassis. The switch at the left shorts the input of the receiver, and the adjacent switch handles the b.f.o. and the padding capacitor for WWV.

Phono jack at the top left is for the antenna; the other phono jack is for low-impedance audio output. The head-phone jack (lower right) is for high-impedance audio output.

dressing the leads and components in parallel lines or at right angles, D.e. and a.e. leads can be tucked out of the way along the edges of the chassis, while r.f. leads should be as direct as is reasonable.

If this is your first receiver or construction job, there are several pitfalls to be avoided. When installing a tube socket, first give a little thought to where the grid and plate leads will run, and orient the socket so that these leads will be direct and not cross over the socket. Believe it or not, we have seen i.f. amplifiers where each grid and plate lead had to cross over the socket to get to its respective transformer. The builder couldn't understand why the amplifier "took off" the instant the gain was advanced slightly.

Another thing to look out for is the wellmeaning store clerk who sells you stranded wire for making the connections throughout the receiver. The only stranded wire in this receiver is in the leads from the transformers, filter capacitor and filter choke, and in the shielded wire, and all this only because there was no choice. Where stranded wire is used, be very careful to avoid wild strands that stray over to an adjacent socket terminal and short-circuit a part of the circuit without your knowing it. No. 20 or 22 insulated solid tinned copper wire should be used for connections wherever no shielding is used. Long bare leads from resistors or capacitors should be covered with insulating tubing unless they go to chassis grounds.

The final bugaboo is, of course, a poorly-soldered connection. If this is your first venture, by all means practice soldering before you start to wire this receiver. Read an article or two on how to solder,³ or get a friend to show you how and to criticize your first attempts. A good soldering iron is an essential; we have seen instances of a first venture having been "soldered" with an iron that would just barely melt the solder; the iron was incapable of heating the solder and work to the point where the solder would flow properly.

There is no need to worry about the dial scale

³ McCoy, "How To Solder," QST, Sept., 1958.

when the receiver is first built, because the receiver has to be checked. The scale is a sheet of white paper held in place by red or black Scotch tape. The pointer on the dial is a slice of the same tape.

Adjustment


When the wiring has been completed and checked once more against the circuit diagram, plug in the tubes and the line cord and turn on the receiver through S_3 . The tube heaters and rectifier filament should light up and nothing should start to smoke or get hot. If you have a voltmeter you should measure about 250 volts on the B+ line.

With headphones plugged in the receiver, you should be able to hear a little hum when the volume control is advanced all the way. If you can't hear any hum, touching a screwdriver to Pin 2 should produce hum and a loud click. This shows that the detector and audio amplifier are working.

The next step is to tune L_3 , L_4 and L_5 to 1700 ke., the crystal frequency. If you have or can borrow a signal generator, all you have to do is to put 1700-kc, r.f. in at the grid of the 6U8A mixer and peak L_3 and L_4 . Lacking a signal generator, you may be lucky enough to find a strong signal by tuning around with C_2 , but it isn't likely. Your best bet is to tune a broadcast receiver to around 1245 kc.; if the receiver has a 455-ke, i.f. the oscillator will then be on 1700 kc. Don't depend upon the calibration of the broadcast receiver; make your own by checking known stations. The oscillator of the broadcast receiver will furnish a steady (possibly hummodulated) carrier that can be picked up by running a wire temporarily from the grid of the 6U8A mixer to a point near the chassis of the b.c. receiver. Adjust L_5 until you get a beat with the 1700-kc, signal, and then peak L_3 and L_4 . If the signal gets too loud, reduce the signal by moving the wire away from the b.c. receiver. Now slowly swing the signal frequency back and

(Continued on page 198)

14 OST for



The Novice 50 Watter

A FEW YEARS AGO the author described a one-tube high-power (Novice-style high power!) transmitter¹ that many Novices built and used with considerable success. Since then, several hams have written asking how to use a pi-network tank circuit in the rig. The transmitter shown in the photographs and Fig. 1 is such a rig. As in the earlier version, a 6146 is used in the oscillator and can be operated at approximately 50 watts input, crystal-controlled, on either 80 or 40 meters.

Circuit Details

The oscillator is of the Colpitts variety with the output taken from the plate of the 6146. A

80 and 40 Meters With a Single 6146

BY LEWIS G. McCOY,* WIICP

Sweet and simple. That's an apt description of the transmitter shown here. If you are interested in building your first rig, this unit should fill the bill. It is easy to build, packs a solid punch, and provides plenty of watts per dollar.

Photo above: This view of the 50 watter shows the panel arrangement and layout of the components above chassis. The crystal is between the 6146 and dial-light grommet. Behind the 6146 is the power transformer and to its right is the rectifier tube.

2-volt, 60-ma, dial lamp is connected in series with the crystal, and the lamp serves as an indicator of crystal current, and doubles as a fuse in the event the crystal current becomes excessive. In the tank circuit, the coil L_1 is used in its entirety for 80-meter operation; a portion is shorted out when the transmitter is adjusted for 40 meters. On 80, S_1 is used to switch in C_3 , a 680-μμf, mica capacitor. This capacitor is connected in parallel with C_4 which is a dual 365- $\mu\mu$ f. variable. The stators of C_4 are connected together and, with C_3 , provide a maximum capacitance of approximately 1400 $\mu\mu$ f. This is adequate on 80 meters for working into 50-ohm loads. On 40, S_1 shorts out a portion of L_1 and removes C_3 from the circuit.

The power supply has a capacitor-input filter circuit and gives approximately 400 volts d.c. under a load of 125 ma.

Building the Transmitter

Study the photographs and Fig. 1 before starting construction. There is nothing critical about the layout of the components but it is a good idea to build your rig along the same lines as the unit shown. Before going into details of construction there are a few points that should be mentioned to make the job easier for the beginner.

^{*} Technical Assistant, QST.

McCoy, "One Tube — 80 and 40 Meters — 75 Watts," QST, Aug., 1955.

If this is your first wiring job we suggest you read an article on soldering that appeared in a recent issue of QST. Briefly, be sure to use resin core solder (not acid core). Also, use a soldering iron that will deliver plenty of heat. Make sure that all wires and connections to be soldered are clean before soldering.

If you look at the bottom view you'll notice that all the components—resistors, coils and so forth—are mounted parallel to the chassis sides. If you remember to mount the components parallel to the sides you'll end up with a piece of equipment that you can be proud of.

The rig shown here was built on a $3 \times 7 \times 11$ -inch aluminum chassis. Look at the top and bottom views of the rig and note that the power-supply components are mounted along the back of the chassis. The transformer and rectifier tube are mounted above chassis while the remaining supply components are below deck. At one end of the chassis, below deck, the filter choke is mounted against the side wall. The electrolytic

capacitors are installed on the back wall. Remember to observe correct polarity when wiring in the electrolytics. You'll find a "+" mark at one end of the capacitor and the leads from this end must be connected to the filter choke side of the B-plus line. The other ends, or "-" leads, should be connected to chassis ground.

Install a half-inch-diameter rubber grommet at one end of the chassis top. This grommet is used to hold the dial lamp I_1 . The crystal socket should be installed between the grommet and the 6146 socket. The pi-network components, C_2 , L_1 and C_4 are mounted at the opposite end of the chassis. C_2 , the variable tank capacitor, is mounted closest to the 6146 socket. The tank coil L_1 mounts between C_2 and C_4 , supported by its leads. Also between the two variables is S_1 , which is mounted on the chassis front. An RCA type phono jack is used for the output terminal J_2 . It is mounted on the rear of the chassis, directly behind L_1 .

Wiring

² McCoy, "How To Solder," QST, Sept., 1958.

Fig. 1 — Circuit diagram of the Novice 50 watter. Unless otherwise specified, capacitances are in $\mu\mu$ f. Capacitors marked with polarity are electrolytic. Capacitors not otherwise identified are disk ceramic.

 C_1 —470- $\mu\mu$ f. mica capacitor.

 C_2 —250- $\mu\mu$ f, variable capacitor (Hammarlund MC-250M).

 C_3 —680- $\mu\mu$ f. mica capacitor.

C₄—365-μμf.-per-section dual variable capacitor, broadcast-replacement type, sections connected in parallel (Allied Radio 60H725).

1,-Dial lamp, 2 volts, 60 ma., No. 48 or 49.

J₁—Key jack, open-circuit.

J₂—RCA type phono jack.

L₁-35 turns of No. 18, 11/4-inch diam., 16 turns per inch,

tapped 15 turns from the C₄ end (B & W No-3019).

Although there is no rule about what should be

L2-9-hy. 125-ma. filter choke (Triad C-10X or equiv.).

R₁—11,000 ohms 3 watts. (See text.)

R2-50,000 ohms, 2 watts. (See text.)

RFC₁, RFC₂—1-mh. r.f. choke (National R-50, Millen 34300–1000).

RFC₃, RFC₄-2.5-mh. r.f. choke (National R-100S).

S₁—1-pole 2-position switch (Centralab No. 1460).

S2—Single-pole single-throw toggle switch.

T₁—750 volts, c.t., 150 ma., 5 volts 3 amp., 6.3 volts, 4.5 amp. (Stancor PC-8411 or equiv.).

OSC, 1000 3.5 OR 7MC.

5146

5146

5146

5146

5146

5146

5146

5146

5146

5146

5146

5146

5146

5146

5146

5146

5146

5146

5146

5146

5146

5146

5146

5146

5146

5146

5146

5146

5146

5146

5146

5146

5146

5146

5146

5146

5146

5146

5146

5146

5146

5146

5146

5146

5146

5146

5146

5146

5146

5146

5146

5146

5146

5146

5146

5146

5146

5146

5146

5146

5146

5146

5146

5146

5146

5146

5146

5146

5146

5146

5146

5146

5146

5146

5146

5146

5146

5146

5146

5146

5146

5146

5146

5146

5146

5146

5146

5146

5146

5146

5146

5146

5146

5146

5146

5146

5146

5146

5146

5146

5146

5146

5146

5146

5146

5146

5146

5146

5146

5146

5146

5146

5146

5146

5146

5146

5146

5146

5146

5146

5146

5146

5146

5146

5146

5146

5146

5146

5146

5146

5146

5146

5146

5146

5146

5146

5146

5146

5146

5146

5146

5146

5146

5146

5146

5146

5146

5146

5146

5146

5146

5146

5146

5146

5146

5146

5146

5146

5146

5146

5146

5146

5146

5146

5146

5146

5146

5146

5146

5146

5146

5146

5146

5146

5146

5146

5146

5146

5146

5146

5146

5146

5146

5146

5146

5146

5146

5146

5146

5146

5146

5146

5146

5146

5146

5146

5146

5146

5146

5146

5146

5146

5146

5146

5146

5146

5146

5146

5146

5146

5146

5146

5146

5146

5146

5146

5146

5146

5146

5146

5146

5146

5146

5146

5146

5146

5146

5146

5146

5146

5146

5146

5146

5146

5146

5146

5146

5146

5146

5146

5146

5146

5146

5146

5146

5146

5146

5146

5146

5146

5146

5146

5146

5146

5146

5146

5146

5146

5146

5146

5146

5146

5146

5146

5146

5146

5146

5146

5146

5146

5146

5146

5146

5146

5146

5146

5146

5146

5146

5146

5146

5146

5146

5146

5146

5146

5146

5146

5146

5146

5146

5146

5146

5146

5146

5146

5146

5146

5146

5146

5146

5146

5146

5146

5146

5146

5146

5146

5146

5146

5146

5146

5146

5146

5146

5146

5146

5146

5146

5146

5146

5146

5146

5146

5146

5146

5146

5146

5146

5146

5146

5146

5146

5146


5146

5146

5146

5

This view shows the arrangement of the components below chassis. At the far right, mounted against the side of the chassis, is L₂, the power-supply choke. The filter capacitors are mounted along the back wall. At the lower left is C₄, the output capacitor. The other variable is C₂.



wired first, it is a good idea to complete the power-supply wiring before tackling the r.f. When you mount the transformer on the chassis and see all the leads that can get in your way, you'll quickly understand why it is a good idea to do the power wiring first.

The screen voltage-dropping resistor R_1 consists of three 33,000-ohm 1-watt resistors connected in parallel, and R_2 is two 100,000-ohm 1-watt resistors in parallel. If desired, 10,000-ohm and 50,000-ohm 10-watt resistors can be used. The 100,000-ohm bleeder resistance across the output of the power supply (shown on the diagram as 100K, 5 watts) is made up of three 33,000-ohm 2-watt resistors in series.

On the 6146 socket the three cathode pins, 1, 4, and 6, should be connected together and the leads from C_1 and RFC_2 should be soldered to any of the three pins.

On S_1 , the center terminal connects to the stators of C_4 . The 40-meter tap from L_1 goes to one outside terminal on S_1 , and the mica capacitor C_3 goes to the other terminal.

Operation

After completing the wiring, check all connections to make sure you haven't made a mistake. When you feel you are ready to try the transmitter, plug in the key, an 80-meter crystal, the line cord, and turn the power on. Leave the key open until the 6146 warms up. Oh yes, you probably won't be putting an antenna on the rig until you're sure it works, so you'll need a dummy load connected to the output terminals. A 40-watt light bulb makes a good load, the threaded portion connecting to the chassis ground and the base pin to the output lead.

Switch S_1 to the 80-meter position and set C_4 at maximum capacitance (plates fully meshed). Close the key and tune C_2 for a "dip" in meter reading. Once you've resonated the tank circuit by tuning C_2 to a dip, you may or may not find that the lamp lights. Also, the meter reading at the dip will probably be only 20 or 30 ma. By decreasing the capacitance of C_4 and redipping with C_2 you'll find that the lamp will get brighter and the loading heavier, as indicated

by an increasing meter reading at the dip point. Be careful not to hold the key down any longer than necessary with the 6146 out of resonance as the tube is easily damaged during such operation. Increase the loading until the meter reads 100 to 125 ma. at the dip. This will be an input of approximately 50 watts, and the dummy load should be fairly bright. Under these conditions you should have approximately 400 volts on the plate of the 6146 and roughly 150 volts on the screen. Use an 80-meter crystal for 80-meter operation and a 40-meter one for 40. It is possible to use an 80-meter crystal for 40-meter work, but the oscillator will be operating as a frequency doubler and the output is less than when operating straight through at the crystal frequency.

No matter what type of antenna you plan to use, it is very important to take precautions to prevent harmonic radiation. This is particularly true of the second harmonic from 3.7-Mc. operation. As it stands, the transmitter will not provide adequate suppression of the second harmonic to assure that the user will stay out of trouble with the FCC. (Don't think this rig is unique in this respect: all transmitters have the problem of harmonic radiation). The answer is simply to use an antenna coupler,³ preferably link-coupled, between the antenna and transmitter. Such a coupler will provide adequate second-harmonic attenuation and you won't be in danger of receiving a "QSL" from the FCC.

As far as TVI is concerned, there are only a few spots in the country where television interference would be a problem with the rig described here. While it is possible to have harmonic TVI from 80- to 40-meter operation, such cases of interference are rare. If you should experience such interference with the rig as described, it then would be necessary to put a shield over the 6146, install a bottom plate on the chassis, and use a low-pass filter. This should eliminate all chances of TVI from the transmitter.

³ Complete details for construction and use of antenna couplers are given in *The Hadio Amateur's Handbook*, Transmission Lines chapter.

⁴ See The Radio Amateur's Handbook, BCI-TVI chapter, for construction and use of low-pass tilters.

Wide-Band Moderate-Power Dummy Loads

Good High-Frequency Performance with Wire-Wound Resistors

BY DAVID T. GEISER,* WA2ANU

"Noninductive" wire-wound resistors are capable of handling more power than the composition types, but as a general rule are not sufficiently nonreactive to make predictable dummy loads at the higher frequencies. Here are some easily-built dummies using a simple method of reactance compensation, good for frequencies through the 144-Mc. band and transmitter power outputs up to 40-80 watts.

AMATEURS generally do not know how helpful a dummy load can be in the testing and adjustment of a transmitter. Commercial radio services use them for many purposes in ways that amateurs could imitate, and the purpose of this article is to discuss these uses and to show the construction of several adequate low-cost dummy antennas.

Several uses of the dummy antenna are tracing TVI, testing transmitters, testing s.w.r. bridges, and testing transmission lines. This makes a fairly complete list, but there are also other benefits, for familiarity with the effects that go into the design of a good dummy antenna makes the use of resistors at radio frequencies a much less frustrating affair. Limiting the discussion to resistors that will handle some power and that amateurs can afford simplifies the discussion and allows space for both construction and theory talk,

Wire-Wound Resistors

When power resistors are mentioned, the natural first thought is the wire-wound style that has been used so long for bleeder and voltage-drop-

* 202 Genesce, New Hartford, N. Y.

ping purposes. These resistors are available in a wide range of values, from a few ohms to thousands of ohms, in power ratings of a few watts to over 250 watts. Most of them are not satisfactory for easy r.f. use, being wound like an ordinary tuning coil, one turn beside the other, all in the same direction. There is, however, one type of resistor 1 made with a ceramic-insulated wire that permits winding layers on top of each other in opposed directions, without shorting turns. These relatively inexpensive resistors were used in the dummy antennas to be described because of their availability and fairly good frequency characteristics. While of a type called "non-inductive," these resistors (like any other component) will show capacitance and inductance as part of their impedance. Their use is usually limited to a few megacycles if neither inductance nor capacity effects are permissible.

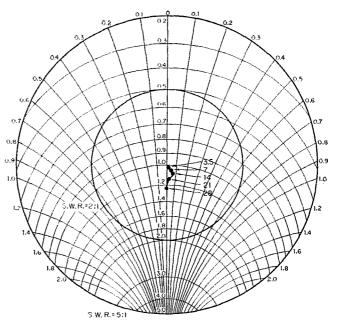
There are other types of resistors, some better and some worse for use at radio frequencies. The better resistors are usually of the film type (a metal film deposited on glass or some other insulator) but are more expensive and harder to obtain. Commercial dummy antennas use this form of resistor successfully to frequencies higher than 3000 megacycles, but the cost for power ratings as high as the units described here may be ten to twenty times greater.

Many other types of resistors have been used for dummies, the most common probably being the incandescent light bulb. While the light bulb certainly does change r.f. energy to heat, it shows drastic change of resistance with different power inputs. The ordinary light bulb, cold, has only 7 to 10 per cent of the resistance it has at normal operating temperature. Thus in the course of transmitter tune-up a 100-watt bulb might change from a value of 10 to 130 or more ohms. This is probably the most frustrating thing that can happen when it is desired to check changes in adjustments. (Something must stay constant to permit a comparison between two conditions.)

¹ Sprague Products Company NIT and NIS series.

Some of the wide-band dummy resistors developed in the course of the investigation. (Left to right, back row, 100 to 180 Mc., 0–80 Mc., 30–80 Mc.; center, composite 0–175 Mc.; front, 300-ohm 50-Mc. balanced, early 0–80 Mc., 100-ohm experimental.

Fig. 1-Impedance characteristics below 30 Mc. of the dummy shown in Fig. 2; capacitor dial set at 30 (100-division scale, with zero at minimum capacitance of the HF-50 capacitor used). This and the other charts in this article are presented in the form of Smith charts, with the actual impedance values normalized to the design value (50 ohms in the case above). Points in the area to the right of the vertical axis represent impedances having an inductive component; those in the lefthand area are capacitive.



A much better dummy was described by Grammer a few years ago using the heating element of a flatiron.2 The r.f. characteristics were fairly good, but the resistance was quite low and a matching network was required to bring it up to a desired level. This required major retuning for each band. Occasionally other dummies have been described or offered for sale, but there is usually high cost, little application data, or poor availability.

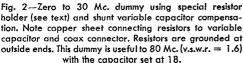
With these items in mind, an examination was made of the possibility of a home-assembled dummy antenna that had predictable characteristics. While working for Sprague, I had had many ham questions on the Sprague Noninductive Koolohms referred to me. Repeated measurements showed that the most constant r.f. values were obtained in the 200-ohm units in any wattage range. I do not know why this particular value is more predictable in the megacycle region; it merely is. The resistance is fairly close to the d.c. value, with little reactance, near 3.5 megacycles; but inductive effects and a rising resistance appear by the time 7 Mc, is reached.


² "Adjustable Dummy Antennas," QST, March, 1951.

Wide-Band Compensation of Inductance

The resistors were measured on a Boontoon RX Meter giving r.f. readings of parallel resistance and capacitance. (If an item was inductive, capacitance was added; if capacitive, capacitance was subtracted.) It was early observed that the necessary added capacitance stayed quite constant to 14 Mc. and only dropped moderately going to 30 Mc. Resistance rose somewhat, but not enough to be seriously objectionable in terms of s.w.r. A mathematical cause was found for this action (see Appendix) and it was found experimentally that a fixed parallel capacitor could do a fine job of compensation through 30 and perhaps 60 Mc., depending on the dummy requirements.

The rising resistance characteristics were also put to work. All experimental investigation was aimed at a 50-ohm dummy made from 200-ohm 10-watt noninductive Koolohms, so since the resistance rose approximately 50 per cent at 50 Mc., six resistors instead of four were paralleled, resulting in an effective dummy between 30 and 80 Mc.





December 1958

At this point, Sprague Products Company President Harry Kalker became interested in the project and had some special resistor-twinholders made for the resistors. The holder capacitance with one end of the resistor grounded was just sufficient to make the resistor bank of six become fairly well compensated from 30 to 80 megacycles. At lower frequencies, the bank of four was equally well compensated.

Cloing much above 70 Mc., the resistors began to look capacitive, so a series inductance in the form of a hairpin was added. This cancelled much or all of the capacitive effect and permitted use of a shunt capacitor at the terminals to cancel the inductive effect and step up the apparent resistance. Actually all that is being done in this form of the dummy and the other dummies is to find the effect of frequency on the resistor and then find some simple way of correcting for it. There's no magic involved — just a process of measuring, figuring, and trying. Fortunately, the results seem reproducible and the designs may be duplicated without further thinking.

Construction and Results

The first thought was that the dummy resistors had to be able to dissipate safely a reasonable amount of power. Power is generally an average effect over a brief period of time, for it takes time for any object to heat to the danger point. The Koolohm construction is good under overload and these resistors may be run for thirty-second periods at twice rated power without damage if they are allowed to cool to room temperature before further use. (It should be stated that

"Koolohm" is a trademark and that the resistors generate the same number of heat calories as any other resistor at the same power.) The power rating for each resistor, therefore, is ten watts continuous and twenty watts for thirty-second periods. Thus a bank of four would have a rating of 40 watts continuous and 80 watts for 30 seconds. Higher powers could probably be used for briefer periods, but there is no data on this. The metal resistor clamps are not believed able to increase power ratings, for what is gained in heat dissipation is considered lost by having other resistors close by.

Capacitors used in compensation are required to earry fairly high currents at the higher frequencies. While many excellent fixed capacitors are made, their "special order" nature and resulting high cost made use of a variable air capacitor desirable. The Hammarlund HF-50 was chosen as being generally available at reasonable cost.

To be widely useful, a dummy should be shielded. No really good shield boxes seem generally available, so the Bud 3006 Minibox was chosen as it had enough volume to permit easy layout and was small enough to be wrapped in aluminum foil when additional shielding was necessary. Extra screws were added to some of the dummics to improve shielding but were inadequate for really critical use such as TVI testing.

Last, but very important, is the type of wiring used. Generally, sheet copper was used to make connections because wide conductors have much less inductance than round wires. The sheet conductor has another useful characteristic: an amazing percentage of the resistor heat can leave by way of the leads, and if the resistors are

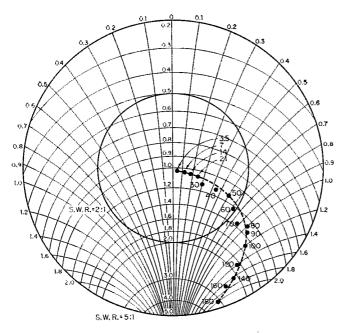


Fig. 3—Impedance characteristics of a Sprague 200-chm 10-watt noninductive resistor parallel with and ½ inch from a ground plane, with ¼-inch leads and one end grounded. Values normalized to 200 ohms.

³ It is not known at this time whether these will be sold, but they can be duplicated electrically by wrapping all but one end of each resistor in aluminum foil.


Fig. 4.—Thirty to 80 Mc. 50-ohm dummy resistor. Note the use of six paralleled 200-ohm (nominal value) resistors to obtain 50 ohms.

connected by very short leads to a large area of copper they operate much cooler.

The first dummy built was intended to cover the range from d.c. to 30 Mc., and the happy results obtained are plotted on the impedance chart of Fig. 1, where the results are expressed as fractions of the desired 50 ohms. Layout seems uncritical, for a later dummy (Fig. 2) with a different layout duplicated these results even to the readings of the compensation capacitor. Incidentally, each of the points under 30 Mc. may be perfectly compensated for reactance by resetting the compensation capacitor.

A fuller understanding of the characteristics of the resistor alone is necessary when aiming at higher frequencies. Measurements without a shield are presented in Fig. 3. This result was obtained with a single resistor tested with one end grounded and the body mounted about ½ inch from a grounded sheet of metal, lead length being about ¼ inch. Here it is apparent that the resistor appears inductive, with increasing resistance to the upper limit of measurement.

As earlier hinted, the easiest way to compensate for the rising resistance is to pretend that it is not there by paralleling larger numbers of the resistors. Thus, in the dummy of Fig. 4, six resistors are paralleled (instead of four) to give a "50"-ohm resistance in the vicinity of 50 Mc. The capacitance supplied by the resistor holders (or foil wraps if the holders are not available) does a quite acceptable job of reactance



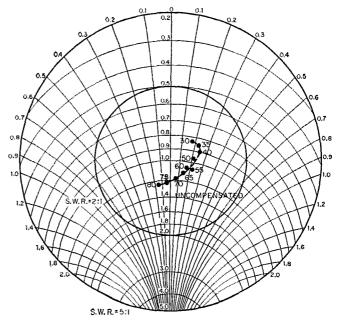
cancellation (Fig. 5), although if perfect reactance cancellation is required, the values shown in the table accompanying the figure may be used.


Aiming at still higher frequencies (100 to 180 megacycles), extremely high resistances must be transformed down to the vicinity of 50 ohms. While impedance matching networks may be used having lumped capacitors and inductors, an attempt was made to see whether good compensation could be obtained with just a piece of wire used as a transmission line (Fig. 6). The characteristics resulting are such that, without further compensation, an acceptable dummy is produced between 100 and 135 megacycles (Fig. 7). Added capacitive compensation will take care of frequencies to 170 megacycles.

The use of capacitive compensation may strike some readers as being either cumbersome or expensive. Actually, capacitors are probably the least expensive and most predictable adjustable energy storage devices. The use of shunt capacitive compensation as advocated in this article

Fig. 5—Impedance characteristic of the 30–80 Mc. 50-ohm dummy without further compensation. The shunt capacitance required for complete cancellation of the reactive component of the impedance is as follows:

Impedance	is as tollows:
Frequency, Mc.	Capacitance, μμί
30	27.9
35	26.5
40	21,1
50	13.8
55	10.8
60	6.4
65	5.3
70	2.7





permits use of a grounded-rotor capacitor such as the common variable, with attendant ease of mounting and freedom from hand-capacity effects. Small capacitors should be used, naturally, for large capacitors do have a tendency to look like transmission lines at high frequencies.

Composite Resistors

Composition resistors as well as wire-wound types were investigated in the search for a good dummy. The major drawbacks of the type commonly available are inability to handle high power and, particularly in the high-resistance ranges, decreasing resistance and an increasing capacitive reactance.

Plotting the radio-frequency characteristics of these resistors in the fashion of the dummies, it became apparent that over a very wide frequency range composition resistors exhibited almost exactly opposite variations to the noninductive wire-wound variety. The obvious step was to parallel composition and wire-wound resistors.

Fig. 6—Dummy for use between 110 and 170 megacycles. Note the "hairpin" of wire that provides impedance transformation of actual resistance to a value nearer 50 ohms.

This was initially done with a single 200-ohm 10-watt noninductive wire-wound resistor and five 1000-ohm 2-watt composition resistors to make a 100-ohm nominal 20-watt resistor. The composite resistor still exhibited a small amount of inductance at thirty megacycles, but this was easily compensated by the addition of 1.1 $\mu\mu$ f. in parallel in the form of two small series NP0 ceramic capacitors.

The final form of the composite dummy was a 50-ohm 40-watt unit (Fig. 8) constructed in the standard case selected for this series of dummies. Good characteristics resulted (Fig. 9) although it should be emphasized that composition resistors are sensitive to power overloads, so such a combination should not be run at more than half of the total wattage if close long-term stability is desired. If less than the best stability is satisfactory, full rated power may be run for fifteen seconds or so at frequencies under 30 megacycles.

Use of Dummy Resistors in the Ham Station

Most hams wrongly think of a dummy as a seldom-used device whose only purpose is to burn up unwanted power. Instead, dummy resistors, dollar for dollar, are probably among the most useful station accessories, next to a monitor and s.w.r. bridge.

Dummies should be used to check a transmitter before putting it on the air. This is commonly done by connecting to the transmitter a dummy whose impedance is near the actual antenna or

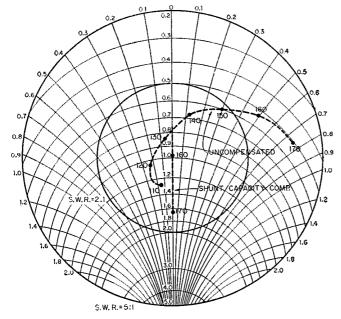


Fig. 7—Impedance characteristics of the 110–170 Mc. 50-ohm dummy, with and without capacitive compensation. Required values of compensating capacitances are as follows:

requency, Mc.	Capacitance, μμ
140	5.4
150	1 <i>4</i> .3
160	19.0
170	1 7. 1


22 QST for

Fig. 8—Composite 50-ohm dummy made up of two 200-ohm 10-watt noninductive wire-wound resistors and ten 1000-ohm 2-watt composition resistors. The tongue between the wire-wound resistors may be bent to furnish capacitive compensation. The coaxial connector is under the copper sheet.

transmission line input impedance. In the case of first-time operation of a transmitter, this is obviously necessary to prevent an unexpected load from resulting in damage to the equipment. The average amateur should use this dummy to peak up each transmitter stage at an operating frequency before attempting transmission, as well as for experimentation. Those with small children will also find it useful to reset disturbed dials correctly when curious fingers have "worked with radio like Daddy." In any case, the law requires (Section 12.151) that ". . . each amateur station shall be operated with good engineering and good amateur practice," and good engineering practice prohibits putting an unnecessary signal on the air.

TVI investigation requires the use of a dummy antenna that is well shielded, for harmonics leaking out of a poorly shielded dummy can cause TVI as easily as harmonics leaking out of a poorly shielded transmitter. Any of the dummies described in this article if well wrapped in aluminum foil are as tight to r.f. as the best transmitters can be expected to be. If such a dummy is used for the transmitter load and TVI persists, interference power is leaking through the transmitter case or coming out on key, mike, or power leads.

Coaxial cable is often suspected of breaks when used to feed an antenna that loads poorly. A dummy placed at the far end of the cable will show a low s.w.r. and normal loading on a good



piece of cable, while either open or shorted cable will have a high standing-wave ratio.

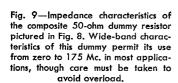
Antenna s.w.r. bridges are readily checked with dummy resistors. Frequently an antenna bridge (being a new and expensive piece of station equipment) is first suspected when an unusual loading condition is encountered. Use of a dummy load instead of an antenna rapidly answers the question, for a bridge showing a low s.w.r. on the dummy is good and the trouble is elsewhere.

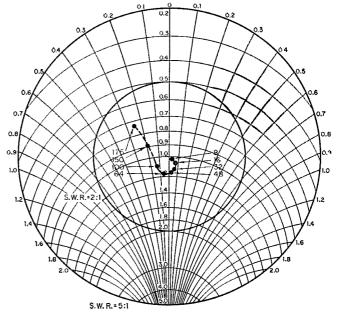
Summing up, a dummy will not necessarily produce a better or stronger signal, but it will make attaining a good strong signal a quick, easy and legal job.

Acknowledgments

This work was done while the writer was an employee of Sprague Electric Company and their assistance and that of Sprague Products Company is acknowledged and appreciated.

(Appendix on page 180)







An input of about 10 watts can be run to this compact mobile rig on 80 or 40 meters. Along the bottom of the panel are the resonance-indicator lamp, change-over switch, tune switch and microphone jack. Above are controls for the tank and loading capacitors.

Two-Tube Mobile Transmitter

Simple Job for 80 or 40

BY M. J. WESTREM, * WOHOB

Atthough this transmitter contains only two tubes, it is a complete mobile transmitter, including the modulator. Power input to the final runs about 10 watts. The transmitter is designed to use the B+ voltage from the car's receiver. It can be built with a minimum outlay of money, time, and effort. Its small size greatly simplifies installation problems. As for performance, reports received have been very complimentary, and gratifying. The stations worked report that audio quality is excellent.

Circuit

The circuit of the transmitter is shown in Fig. 1. One half of a 12AT7, V_{1A} , is used in a Pierce oscillator circuit. The plate of the oscillator uses a 15,000-ohm load resistor instead of the usual r.f. choke, as it was found that sufficient drive was obtained.

The oscillator is capacitively coupled to the 6CL6. The output tank circuit is of the pi-net type, to assure tight coupling to the antenna. With the type of modulation used in this transmitter, it is necessary that the transmitter be heavily loaded to maintain good audio quality.

The other half of the 12AT7 is used as a screen modulator. In this circuit, the plate is grounded *Garner, Iowa.

Here's a little mobile rig that you can operate from your car radio's power pack. It costs but a few dollars and can be put together over a week end.

for audio, but it is not a cathode follower since the input signal is applied from grid to cathode, not grid to ground. The carbon microphone obtains its voltage from the car battery. The battery and resistor R_1 are bypassed for audio by the 100- μ f. capacitor C_6 . The microphone is coupled through a microphone transformer to the grid of the 12AT7. The 330-ohm resistor in the cathode circuit is to obtain the required bias on the modulator, and apply the proper screen voltage to the 6CL6. (The modulator plate and the amplifier screen are in series for d.c. and the screen voltage depends upon the d.c. drop across the modulator tube.) This resistor is by-passed for audio by the 10-μf. capacitor. No modulation control is provided; if one is desired, a 250-ohm variable resistor could be substituted for R_1 .

One pole (S_{2A}) of a d.p.d.t. switch is wired so that in the tune position (switch closed) the normal operating voltage is applied to the screen of the 6CL6. The other pole (S_{2B}) couples the tuning indicating lamp I_1 into the circuit. A s.p.s.t. switch may be used, and the indicating lamp left wired in the circuit permanently. The tuning lamp was used in place of a milliammeter because when the transmitter is tightly coupled to the antenna, the dip at resonance becomes very slight and it is difficult to tell when the final is resonated. The tuning lamp gives a better indication of resonance, is much more economical, and requires less space on the front panel.

The relay K_1 switches the antenna from the transmitter to the receiver. It also switches the B+ voltage from the transmitter to the receiver. Fig. 1 shows filament connections for both 6- and 12-volt systems.

If your car is one of the newer ones that has a radio with no high-voltage supply, any power supply that is capable of delivering between 200 and 300 volts at 90 ma. will work.

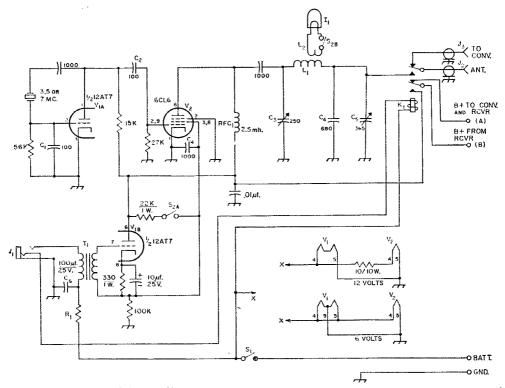


Fig. 1.—Circuit diagram of the two-tube mobile transmitter. Unless otherwise indicated, capacitances are in μμf., capacitors marked with polarity are electrolytic, C1, C2 and C1 should be mica or low temperature-coefficient ceramic; other fixed capacitors may be disk ceramic; resistors are ½ watt and resistances are in ohms.

C1, C2, C4-See above.

 C_3 —225- to 250- $\mu\mu$ f. variable (Bud Mc-1859 or equiv.).

 C_5 —Broadcast replacement variable.

C₆—Electrolytic—If battery positive is grounded, negative terminal of C₆ should go toward R₁; if battery negative is grounded, positive terminal of C₆ should go toward R₁.

I₁--60-ma. dial lamp.

 J_1 —Double-circuit microphone jack.

 J_2 , J_3 —B.c. antenna connector.

K₁—6- or 12-volt d.p.d.t. miniature relay, depending on battery voltage.

L₁—32 turns No. 20, 1-inch diam., 2 inches long (B & W 3015 Miniductor or Air Dux 816).

 L_2 —1 turn insulated wire around L_1 .

R₁—50 ohms 1 watt for 6-volt systems; 150 ohms 1 watt for 12-volt systems.

RFC₁—National R-100 or similar.

S₁—S.p.s.t. toggle switch.


S₂—D.p.s.t. toggle switch.


T₁—Single-button carbon microphone transformer.

Vt-12AT7.

V₂—6CL6.

The pi-network tank coil is suspended, by its leads, between the input and output capacitors, and above the antenna relay. At the rear of the chassis are the microphone transformer, 12AT7 and 6CL6. Connections to antenna, converter input, and power supply are made via the jacks on the rear apron of the chassis.





Bottom view showing control switches, resonance indicator lamp, and other small components.

Construction

Layout of the major components can be seen from the photos. The complete transmitter is housed in a $5 \times 6 \times 4$ -inch utility cabinet. The tuning-indicator lamp is mounted under the chassis, behind the panel, in such a position that it shines through the jewel mounted in the panel.

The parts mounted on top of the chassis are the relay, microphone transformer, tubes, final tank coil, and the tuning and loading capacitors.

Ordinary car-radio antenna connectors were used as input and output connectors. Short pieces of coax cable are used between the relay and these connectors.

A 6-prong tube socket is mounted on the back for making the necessary connections to the receiver, Only 4 of these pins were used, so a 4-pin socket could be substituted.

The power supply of the receiver will have to have some slight modification, as shown in Fig. 2. This consists of removing the B+ lead from its

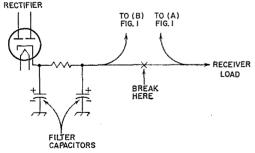


Fig. 2—Diagram showing alterations in car-receiver power-supply wiring.

load in the receiver, and bringing both the B+ lead and the load connections out.

Tuning

The coil data given here is for the 75-meter band; however, this transmitter can be used on 40 meters merely by using a 40-meter crystal, and changing the final tank circuit to 40 meters.

To place the transmitter in operation, insert a crystal of the desired frequency in the crystal socket, turn on the transmitter, and allow it to warm up. Turn the TUNE-OPERATE switch to the TUNE position. Adjust the loading capacitor to maximum capacitance (plates fully meshed). Next, key the transmitter with the push-to-talk switch on the microphone, and adjust the tuning capacitor until the tuning-indicator lamp lights the brightest. Open the loading capacitor a little at a time while continuing to keep the final resonated with the tuning capacitor. It will be noted that as the loading increases, the brilliance of the lamp diminishes. Continue to increase the loading until a point is reached where any further loading has no effect on the brilliance of the lamp. Once you become accustomed to loading a transmitter with this type of indicator, it is quite easy. Whenever you change frequency, be sure to reload the final because, as stated earlier, the audio quality will suffer if the transmitter is not properly loaded.

Although no attempt has been made to operate this transmitter on the higher-frequency bands, it is felt that this could be done easily by using oscillator circuits designed for harmonic operation, and changing the final tank circuit to the band desired. Information on these circuits can be found in *The Radio Amateur's Handbook*.

A Simple Quad Antenna Support

Available Materials and Bolt-On Construction

BY JACK G. HOLLENBECK.* W6JIC

The electrical design of a beam is important, of course, but if you want the beam to stand up over a period of time you have to give considerable thought to the mechanical details. In this article W6JIC describes a logical Quad support that can be constructed with a minimum of tools.

AFTER a lot of thought, reading, looking and planning, I decided to build a beam. It had to be strong, durable and inexpensive. It couldn't have the wing span of a full-sized 20-meter beam, but the prospect of one of the shortened beams left me dissatisfied. And, to top it off, I'm one of those fellows who wants a thing to work without too much fuss or continual adjustment.

With a list of requirements like that, and from rag chews and reading the mail, I decided upon a cubical Quad antenna. The only complaints I ran into about this type of antenna were not about the antenna proper but about the failure of the element supports to maintain alignment and to stand up under severe conditions.

Bamboo fishing poles, a commonly used support, just didn't appeal to me. In this area they cost more than other materials, and the sun and

*3166 Bryant St., Palo Alto, Calif.

Fig. 1—Details of the Quad antenna mount (one element). Two 4-foot lengths of 1 \times 1-inch angle are bolted on opposite sides of the 8 \times 8-inch plate. These angles each support two lengths of ½-inch EMT, and the final extensions (and antenna insulators) are lengths of %-inch varnished hardwood dowel.

5/8 - INCH DOWEL

10 - FOOT LENGTH 1/2 - INCH EMT

4 - FOOT LENGTH 1xix 1/2
ALUMINUM ANGLE

8×8×1/8 - INCH
ALUMINUM

10 - FOOT LENGTH
11/2 - INCH DOWEL

2×2×1/4
ANGLE

8000

weather will cause them to crack and collapse. Unless special precautions are taken, their natural tendency to bend over a period of time will cause a change in spacing and alignment.

The strongest (and cheapest) element support material I could find was electrical metallic tubing, known in the trade as thin-wall conduit or EMT. The only apparent drawback was the fact that it comes only in 10-foot lengths and, while this poses no problem on 10 and 15 meters, the diagonal for a 20-meter Quad runs about 25 feet. Some method had to be found to stretch the EMT a few feet. Telescoping was out of the question, since the various sizes of EMT do not telescope without using special bushings. I decided to "borrow" a little at the support and make up the rest by using hardwood dowels as extensions at the ends. By varnishing the dowels, they could double as insulators.

The final design, shown in Fig. 1, involves only sawing and drilling operations, and the usual "visit your local machine shop" instructions are not required. The entire assembly is bolted together, and just the ordinary wrenches and screw-drivers are needed for the assembly operations. If you're worried about fitting a ½-inch diameter dowel into a piece of ½-inch EMT, forget it; "½ inch EMT" has an i.d. of just under ½ inch. A length of dowel was used between each pair of EMT sections to keep the EMT from collapsing when the bolts were tightened. The end dowel sections are held in place by several cadmium-plated ¾-inch No. 4 sheet metal screws.

Although the galvanized finish on EMT is very good, I used a coat of red oxide primer and two coats of good aluminum paint to protect against rust at the points where the EMT had been

drilled and wherever steel hardware had been used.

The boom can be made of large (1½ or 2-inch EMT), provided a section is welded to it to give the proper length for 20 meters. EMT is readily available at most hardware and electrical wholesale houses, and it is very easy to handle. The usual hand tools found in most workshops will more than do the job.

(Dope on Quad dimensions and other particulars not discussed here can be found in the following QST references: "Technical Correspondence," June, 1958; "Technical Correspondence," April, 1958; Hall, July, 1957; Leslie, January, 1955.—Ed.)

Working Ionospheric Scatter on 50 Mc.

DX When the Band Is Dead

BY JOE TAYLOR, JR.,* K2ITP

CAY, just how does one work that ionospheric scatter?" In past months the writer has been asked this question often, Many v.h.f. hams have read something about ionospheric scatter, and developed an interest in it, but have never really given it a try. They wonder if one must have a kilowatt to get into the game, or if a hundred watts will work. They wonder if one can use medium speed c.w., or even phone, or if scatter is strictly a 35-w.p.m. e.w. man's game. This article was written to answer some of these questions, and to try to get more v.h.f. men active in this intriguing phase of 50-Mc, communication. Picking up a new state or two, gathering a few extra section multipliers in a QSO Party to beat out the local competition, or just the thrill of working DX under normal conditions — these should be enough to give many v.h.f. men the urge to try scatter work on 6.

It might be well to begin with a few definitions. The terms meteor scatter and ionospheric scatter, often used interchangeably, do not mean the same thing. Meteor propagation is the bursttype of communication which avid two-meter men use to work new states during meteor showers. This type of signal is reflected from one specific spot in the ionosphere for each "burst," i.e., the ionized meteor trail. (See Fig. 1.) This phenomenon is similar to sporadic-E reflection, except that the reflecting medium is rapidly appearing and disappearing meteor trails, instead of a more permanent ionized cloud. If the meteor trail is ionized sufficiently to reflect the signal at the required angle, the received signal, in all likelihood, will not be very weak. It may not last too long, but even with less than 100 watts, the signals often reach S9 on 50 Mc., and 144-Mc. pings and bursts may be many decibels above the receiver noise.1

On the other hand, true ionospheric scatter signals are not reflected from any specific spot—they are truly scattered. (See Fig. 2.) Multiple reception paths exist frequently, causing signal levels to vary tremendously, with fast, fluttery

QSB. These are the signals that are there when high power and good antennas are used, regardless of weather, solar, or meteor-shower conditions.

What Kind of Equipment?

You can work meteor skip on 50 Me. with 50 watts — and don't let anyone tell you otherwise! The writer has had many meteor QSOs using approximately this power, especially during the better showers. The more power you can put on, the more consistent your scatter QSOs will be. It is unlikely that powers under several hundred watts will produce the "background signal" of true ionospheric scatter, but if you rely on meteor propagation only (i.e., signal audible only on bursts), much lower power may be used.

In any event, the signal should be clean. This means no drift, no chirp, and no frequency modulation. Don't settle for anything less than a true T9X! Be sure to check your keying for clicks; bad key clicks can be as hard on your neighbors as overmodulation splatter. But don't make the keying too soft, either. The received signal will sound soft, anyway, because of the flutter. And remember, the lower your e.r.p., the more attention you must pay to these details, It is surprising what you can do with a clean 100 watts of r.f.

Reception of weak signals on 50 Mc. does not require a converter with an extremely low noise figure. Man-made noise is the limiting factor in urban areas most of the time. Even if a location is free of man-made noise, random "antenna noise" will be audible without going lower than about 5 or 6 db. in noise figure. There is only one way to make sure that your converter is good enough for your location: at a quiet time of day, disconnect the antenna from the converter and replace it with a carbon resistor equal to the line impedance. If the noise level is noticeably higher with the antenna than with the dummy load, then your converter passes the test. At the writer's location, which is not a particularly noisy one, 2 to 3 db, of antenna noise can be heard with a single 6AK5 r.f. stage in the converter. Lower noise figure would not help, and more gain would only make it easier to overload the mixer.

The receiver following the converter does not have to be in the 75A-1 class. It should have

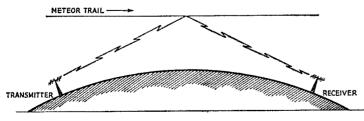


Fig. 1—Meteor burst signals are similar to sporadic-E skip in propagation path, but they last only as long as the trail is sufficiently ionized, usually not more than 20 seconds or so. Even low power may produce readable signals at the peak of the reflection.

^{*} Taylor Lane, Riverton, New Jersey.

¹ For a detailed description of meteor propagation, and a calendar of Meteor Shower Data, see Bain, "V.H.F. Meteor Scatter Propagation," QST, April, 1957. Ionospheric scatter fundamentals were discussed by Moynahan in QST for March, 1956.

good stability, and have a crystal filter, Q multiplier, or other means of obtaining fairly good selectivity. Restriction of the audio bandwidth is also helpful.²

The answer to the question of antenna size is similar to that of power level—the larger, the better—but you can get away with using something less than the best. From the writer's experience and correspondence it appears that long Yagis and stacked arrays with similar forward gains yield similar results on scatter. We don't want to start any arguments; you can believe this or not, as you wish. Just remember, you can't make them too big.

Remember, too, that although you don't need a full kilowatt, and you don't need the world's best receiver, and you don't need to have stacked long Yagis, if you compromise in too many places simultaneously you may compromise yourself right out of the scatter picture!

How To Communicate?

The actual method of exchanging information with the other station depends largely upon the power used and upon personal preference. As implied earlier, you won't get much of a true scatter background signal with powers under 300 watts or so. Therefore, if you run less than this, you should make your plans so as to make the best use of meteor bursts. This means that you want to get as much information as possible across in a short time. Consequently, mediumor high-speed c.w. will certainly help.

Low Power — You won't get much in the way of results by firing up your 100 watts and 4-element beam and calling CQ DX when the band is dead. Your best bet is to write to a 50-Mc. man in the area you want to work into, who you know is active on c.w. Set up a definite schedule with him, and use timed transmissions of one minute each way, or whatever you prefer. Be sure that you can spot each other's frequencies closely, for you won't want to waste any time tuning around. To make the best of short bursts, use keying speeds of 15-25 w.p.m., if you can. You will have to repeat plenty. Something like "WØXXX de K2ITP SNJ SNJ" repeated over and over has worked wonderfully for the author in QSO Parties. Even with low power, sooner or later (usually within 10-20 minutes) there will be a

Fig. 2—If enough power is used a signal of readable strength is scattered from the ionosphere. Multiple reception paths are frequently apparent, causing rapid fading. Since the irregularities in the ionosphere that cause the scattering are always present, a consistent though weak signal is always available.

good burst, and your message will be copied. Repeat the process to get your "R's" across, and you've got a new section multiplier, or state, etc. It won't be the quickest QSO in the contest, but if it puts you one section multiplier up on the local competition it will be worth the time spent.

High Power — Suppose, on the other hand, that you're running upwards of a half gallon, and have stacked antennas or a long Yagi. Then you should have a bit of that consistent, fluttery background signal. Keying speeds will not be so important. At times 10 w.p.m. may be more copiable than 25 or 30, for it may not be "chopped up" as badly by the fast QSB. This, however, depends a great deal upon individual operators.

Timed transmissions will still be helpful, although if you find that your signals are audible most of the time, you can be much more lenient about the timing. The other guy will know when you sign, anyway.

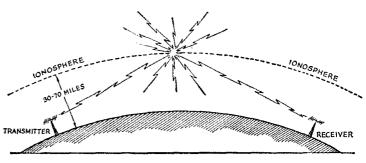
You'll still need to repeat a good bit, unless you're better than the writer at copying fluttery signals. But now you have the satisfaction of knowing that you have set up a really consistent path for QSOs, regardless of band conditions for other types of propagation!

Voice and Scatter — It's a lot harder than using c.w., but you can use voice on 50 Mc. scatter. Quite a few phone QSOs have been made during the better meteor showers between stations running fairly high power. One good system is to repeat each sentence three times; with a little luck, fairly solid contacts may be made.

Getting rid of the carrier and one of the side bands helps a great deal. The writer recently made a series of weekly s.s.b. tests with W4IKK and W4RMU, in addition to our regular c.w. schedules. These tests were made in non-shower periods, when the band was dead. Power was 500 watts indicated d.c. input on s.s.b., and 700 watts on c.w. The s.s.b. was not copiable for the percentage of the time that the c.w. was, but plenty of calls, signal reports, "Good mornings," etc., were copied on s.s.b.

Conclusion

So, let's get out the key, write some letters, and give this 50-Mc. ionospheric scatter a try. Even if you aren't a contest man, and already have all the states within 1200 miles, it can be a lot of fun. This business of working 600-1200 miles without waiting for the band to open bears looking into, and you can do it!



 $^{^2}$ O'Hern, "Simple Low-Pass Filter Design," QST, October, 1957.

New Thresholds in V.H.F. and U.H.F. Reception The World Below KTB

BY ROSS BATEMAN*, W4AO AND WALTER F. BAIN **, W4LTU

First coherer, we have been trying to improve our receivers. Now, with the coming of the maser and reactance amplifier, there appears to be a possibility of an improvement, and in an area where it will do the most good: the frequencies above 100 Mc. In a later article, we will discuss the details of these devices, but now let us back up a bit and consider just what limitations exist in the detection of weak signals and what these devices will buy us. Some of the factors involved are not readily apparent.

Most of us are familiar with the idea of noise figure, as simply a measure of how much worse our receiver is than the ideal receiver. The ideal receiver, in turn, is a device which adds no noise to that fed into it by the autenna.

Noise figure as measured on a noise generator has usually been a criterion of receiving performance, so let's start with it. Such a measurement has just been made and found to be quite good. We are now ready to go on the air so the receiver is connected to the antenna. If everything is matched, there is no reason to believe that the receiver noise figure is now any different, and it isn't. Now assume that the antenna is putting out vast amounts of noise which add to the receiver noise. Obviously, our ability to receive weak signals has suffered, but the noise figure remains the same. What, then, is the paradox? There is none. Noise figure, as considered above, is a measure of the receiver alone.

Apparently, then, noise figure as normally measured does not tell the whole story. To know where we stand, include the effects of the antenna and think in terms of an over-all or effective noise figure. Taking the liberty of one little equation, the relation of a new over-all noise figure, Fo, to

* 5720 El Nido Road, McLean, Virginia. ** Route 1, Box 27M, Springfield, Virginia.

30

Most amateurs are aware that spectacular advances are being made in r.f. amplifier design that promise markedly improved reception throughout the v.h.f. and u.h.f. portions of the spectrum. Here two well-known v.h.f. men who have been active in the development of the reactance amplifier show why the lower noise figures now being achieved are of such importance. A future article will deal with the practical aspects of the new amplifier techniques.

the easily measured receiver noise figure, F_{R} , is readily seen:

$$F_{O} = (F_{R} - 1) + N_{A}$$
due to due to system antenna

Note that the contribution from the receiver now appears as receiver noise figure minus 1. This unit of 1 was subtracted because it is not part of the actual receiver contribution, but simply the standard of comparison by which the receiver was gauged. It happens to be the thermal noise of the terminating resistor in the noise generator. The equation may be developed by starting with the receiver connected to the noise generator and measuring $F_{\mathbf{R}}$. With the noise generator termination, the effective noise figure, $F_{\rm O}$, is simply $F_{\rm R}$. Now switch the receiver from the generator to the antenna, losing the one unit of noise caused by the termination and adding in its place antenna noise, $N_{\rm A}$. Hence, $F_{\rm O}$ is now equal to $(F_R - 1) + N_A$. Note that in the above equation if the antenna noise is equal to one, we are back where we started and the over-all noise figure is equal to receiver noise figure.

However, in the more likely event that N_A is different than one, the over-all noise figure can be either greater than or less than the receiver noise figure. In fact, the over-all noise figure can even be less than one (negative db.'s), something not possible for receiver noise figure, which by definition includes one rather arbitrary unit of room temperature thermal noise. Thus, if antenna noise is much larger than the receiver noise, obviously we are stuck with it and little over-all improvement can be had by improving the receiver noise figure. For example, with a decent antenna, at 3.5 Mc., it doesn't matter much if the receiver has a 3-db, noise figure or a 6-db, noise figure. Atmospheric noise is so great that doubling the noise generated in the receiver is like adding two watts of additional power to a 500-watt transmitter instead of adding one watt. Your DX contact will never know the difference.

On the other hand, as will be seen, if antenna noise is much less than receiver noise, we really have something to gain by improvements in the front end. A 3-db. improvement in front-end noise figure can result in more than a 3-db. overall improvement. Suppose that you have a receiver with a noise figure, $F_{\rm R}$, of 2.5 (4 db.), and that antenna noise, $N_{\rm A}$, is equal to 0.25. The over-all or effective noise figure is 2.5 - 1 + 0.25 = 1.75 (2.4 db.). If the receiver noise figure is now reduced by 3 db. to 1.25 (1 db.), the effective noise figure becomes 0.5 (-3 db.), a net improvement of 5.4 db. This all seems to prove that sometimes a db. is not a db.

QST for

Since antenna noise is a vital factor in the problem, it is worthwhile to take a look at what causes it and what control, if any, we have over it. Antenna noise may be visualized to be thermal noise in a resistance, the radiation resistance of the antenna in question. Its magnitude is dependent not on the temperature of the physical structure of the antenna, but rather on the effective temperature of whatever the antenna is looking at. (Effective temperature is the prodnet of the actual temperature and a radiation coupling factor.) Thus, the antenna may be considered to be nothing more than a thermometer whose output (noise) is proportional to its "temperature." When such an antenna looks at the open sky above 20 Mc.; we find that it registers an output corresponding to considerable temperature, depending on the direction and frequency in use. This is known as cosmic noise 1 and is the basis of radio astronomy. Fairly complete maps, plotted as power or temperature, have been made of this radiation from the sky, and it is of interest to note that they bear little relation to what we see in the sky visibly.

How intense is this radiation, and how does it vary with frequency? Fig. 1 shows a plot against frequency of the average cosmic noise level (average of all directions) and it can be seen that it is quite high in the h.f. region, has dropped to be equal to room temperature thermal (KTB) at about 175 Mc., and drops to quite low values at u.h.f. For convenience, figures are given in decibels, while the equation was in terms of power ratios.

It is of interest also to see how this noise varies across different portions of the sky at a given frequency. Fig. 2 shows a plot of the received noise that would be obtained at 144 Mc. with an antenna of 18° beamwidth scanning across the sky at a declination of —30°. (Declination is simply celestial latitude.) This particular sector gives a higher average than the entire sky, but was

¹ Below about 20 Mc., antenna noise does not consist exclusively of cosmic noise, but is largely caused by such unexotic sources as atmospherics, neon signs, electrical appliances, etc.

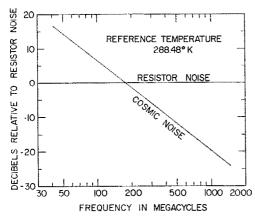


Fig. 1—Average cosmic noise variations with frequency.

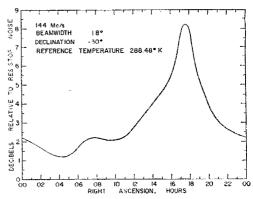


Fig. 2—Example of cosmic noise variation across the southern sky.

chosen to show that large variations in level are possible. It would not be necessary to rotate the antenna to obtain this curve, but rather the antenna could be fixed and readings taken over 24 hours while the earth rotates. This curve points up the importance of pointing toward the cold portions of the sky on frequencies where cosmic

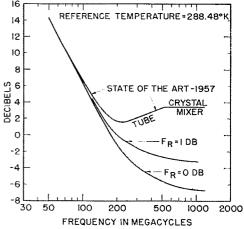


Fig. 3—Over-all effective noise figure for an antenna pointing at the horizon and average cosmic noise.

noise is the limitation, or of waiting until a cold portion is in the direction we wish to work.

We have now seen that overall sensitivity is strongly affected by antenna noise. We have also seen how this antenna noise varies with frequency and antenna direction. Now let us plug in some numbers and see what it all adds up to.

Fig. 3 is a plot of over-all effective noise figure $(F_{\rm O})$ versus frequency and includes the effect of both the receiver noise figure $(F_{\rm R})$ and the cosmic noise level (antenna noise), $N_{\rm A}$. Three curves are shown, the top one assuming the best available tube noise figures below 500 Mc. (416B), and best crystal noise figures above 500 Mc. The middle curve indicates what may be expected with a 1-db, noise figure across the frequency range, and the lower curve gives the

(Continued on page 216)

• Technical Topics—

Input Impedance and Fed-Through Power in Grounded-Grid Amplifiers

Interest in the grounded-grid power amplifier has been high because the circuit offers one way to make use of otherwise-excessive power output from a driver. Another feature is low input impedance and the accompanying possibility of eliminating a tuned driver-coupling circuit. Simple methods of calculating the fed-through power and input impedance are discussed here.

The operation of the grounded-grid amplifier circuit shown in Fig. 1A can be understood without much difficulty by making use of a simple equivalent circuit. The circuit at A is intended merely to be representative (even the d.c. feed arrangements have been omitted); any suitable coupling circuits could be substituted for the tuned circuit, L_1C_1 , by means of which the driving power is applied to the grid-cathode circuit of the tube, and for the parallel-tuned output tank, L_2C_2 . Also, it will be taken for granted in the following discussion that the plate-to-cathode capacitance of the amplifier

tube is so low that no appreciable amount of r.f. energy can be fed through it either from the input side to the output side or in the opposite direction.

In the equivalent circuit at B the driver and coupling circuit L_1C_1 have been replaced by an r.f. generator, G_1 , having an internal resistance R_1 , and developing a voltage E_1 at its output terminals. E_1 is the r.f. voltage applied between grid and cathode in the actual amplifier. The resistance R_G is present to account for the grid losses in the amplifier under the chosen operating conditions—in other words, with E_1 applied to R_G the power lost in R_G is equal to the driving power (W_G) that would be needed if the tube were being operated in the familiar grounded-cathode circuit.

An equivalent generator, G_2 , having an internal resistance R_2 and generating an r.f. output voltage E_2 , also replaces the amplifier tube of Fig. 1A. E_2 is the r.f. voltage that appears between cathode and plate under the assumed operating conditions. In the third section of the equivalent circuit, $R_{\rm L}$, replaces the tuned tank circuit. $R_{\rm L}$ is the load resistance as seen by the amplifier circuit—the transformed (by the tank) value of the actual load resistance. The actual load may be a

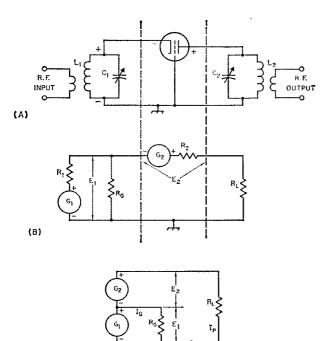


Fig. I — Equivalent circuit of the groundedgrid amplifier. As shown in the simplified equivalent at C, the driver and amplifier may be considered as two generators in series with the power-consuming load resistance. The voltages of these two generators are in phase, as indicated by the instantaneous polarity signs on the circuits,

(C)

transmission line or any of the devices that commonly absorb or transfer power from transmitting circuits.

 E_1 and E_2 are the terminal voltages, rather than the generated voltages, of G_1 and G_2 , respectively. Under a given set of operating conditions they may be considered to be constant. When this is so the generator internal resistances R_1 and R_2 can be ignored. Thus the equivalent circuit can be simplified still further to the one shown at C in Fig. 1.

Equivalent-Circuit Operation

With this equivalent circuit it is readily possible to calculate both the total power required from the driver and the impedance of the amplifier input circuit as seen from the driver. Fig. 1C is obviously a rather simple Ohm's Law circuit. The power in $R_{\rm L}$ is supplied by $G_{\rm I}$ and $G_{\rm 2}$ acting in series, thus the total r.f. voltage across $R_{\rm L}$ is the sum of $E_{\rm I}$ and $E_{\rm 2}$. Since $G_{\rm I}$ and $G_{\rm 2}$ are in series with $R_{\rm L}$, the same r.f. current flows through all three. This current, which we will designate $I_{\rm D}$, can be found from the known power output of the amplifier tube:

$$I_{\rm p} = \frac{W_{\rm p}}{E_2}$$

 $I_{\rm p}$ is the effective value of the fundamental-frequency r.f. current that flows through $R_{\rm L}$ (not to be confused with d.c. plate current), and $W_{\rm p}$ is the rated output of the amplifier tube.

The power contributed by the driver to $R_{\rm L}$ (fed-through power) is

Fed-through power = E_1I_p

The resistance seen by the driver—that is, the input impedance of the amplifier—is simply the driver voltage divided by the total r.m.s. driver current. The total driver current can be found easily, knowing the total driver power and the voltage E_1 . The total driver power is the sum of the fed-through power and the grid losses in the amplifier (the "normal" driving power). Thus the total driver current is

$$I_{\rm p} + I_{\rm G} = \frac{\text{Total driver power}}{E_{\rm 1}}$$

The input impedance of the amplifier is then

$$\frac{E_1}{I_p + I_G}$$
 ohms

In most cases, W_G will be fairly small compared with E_1I_p ; that is, considerably more power is fed through to the output circuit than is consumed in the grid circuit of the amplifier tube. For a given set of operating conditions, no more power is actually lost in the grid with grounded-grid operation than with grounded-cathode operation.

Fed-Through Power

The amount of fed-through power is controlled by the relationship between the grid-cathode driving voltage, E_1 , and the tube output voltage, E_2 . The larger the ratio of E_1 to E_2 , the larger the proportion of the total output power that is supplied by the driver.

It follows that a tube requiring a relatively large driving voltage as compared with output voltage — that is, a low- μ tube, in the case of a triode — will have greater fed-through power than one (high- μ) that takes relatively little driving voltage. This assumes that both types operate at the same plate voltage and develop the same output power at the same plate current. It does not mean that the low- μ tube is "harder to drive" than the other, since both may have the same, or approximately the same, actual loss in the grid.

Also, for a given tube operating at a specified plate voltage, a choice of operating conditions that requires a larger driving voltage will result in a greater amount of fed-through power. If there is no limitation on grid bias the fed-through power can be increased simply by increasing the negative bias and increasing the driving voltage to give the same amplifier plate current. In general, this can be done only in Class C operation since the bias cannot be set beyond cut-off in the Class B amplifier.

In any given setup the amount of fed-through power depends on the actual plate loading as represented by the load resistance $R_{\rm L}$. Within the normal limits of operating conditions as determined by, for example, desirable values of amplifier plate efficiency, increasing the loading (by reducing $R_{\rm L}$) will result in more power being fed through, since heavier loading will mean increased I_p . The converse also applies. The relationship is not linear, however, since the amplifier tube does not generate a constant terminal voltage with varying load resistance; also, the optimum driving voltage depends on the loading so the driving voltage, too, should be changed when the load resistance is changed. Hence calculations are usefully accurate only when a specific set of operating conditions is selected.

Input Impedance

To a first approximation (neglecting the effect of grid losses) the amplifier input impedance is equal to E_1/I_0 . Thus it will be larger if E_1 is increased while I_p is held constant, or will be smaller if I_p is increased while E_1 is held constant. In a general way, this means that if the plate current of a given amplifier tube is held constant while the grid bias and driving voltage are varied (assuming no marked changed in plate efficiency), high bias and high driving voltage will result in a relatively high input impedance, while small bias and low driving voltage will give a relatively low input impedance.

From this we can conclude that low- μ triodes and Class C operation will result in higher input impedance than high- μ triodes and Class B operation, other things being equal. It is apparent, too, that a low value of input impedance

will, in general, be associated with relatively low values of fed-through power.

These generalizations have to be bedged with the "relatively" and "other things being equal" qualifications, since much depends on the actual operating conditions and the characteristics of the amplifier tube used. They are good, however, for comparing amplifiers operating at the same plate voltage, plate current, and plate efficiency.

The grid loss, W_G , is not the major factor in determining the input impedance, but this does not mean that it is always — or even usually — negligible. Neither is it a constant element in the total driving power, since it will depend on the grid bias, driving voltage, loading, and the amplifier tube. It causes the input impedance to be lower than calculations based on fedthrough power alone would indicate, since the r.f. grid current is added to the driver's contribution to the r.f. output current to make up the total driver current.

The input impedance, like the fed-through power, depends on the plate loading. Lighter loading means smaller $I_{\rm p}$ and hence higher input impedance, and vice versa. If a grounded-grid amplifier is used with the object of providing a reasonably good match for a coaxial line without a tuned input circuit, the operating conditions must be chosen appropriately and adhered to strictly.

Linear Amplifiers

So far, the discussion has been based on the assumption that E_1 and E_2 have fixed values determined by the choice of operating conditions. When the amplifier is a "linear"—i.e, one capable of amplifying a modulated signal without introducing appreciable distortion—both E_1 and E_2 can vary from zero to some predetermined peak-envelope value. (However, most other operating conditions, such as plate voltage, bias, tuning and loading, are held constant in linear operation.)

By definition, a linear amplifier is one in which the ratio between the output voltage and driving voltage is constant regardless of the amplitude of the driving voltage. That is, $E_2 = NE_1$, where N is a fixed number for any value of E_1 from zero to some maximum value determined by the permissible distortion at peak output. In the linear amplifier case E_1 is a modulated voltage, and because of the fixed ratio between E_2 and E_2 , E_3 is modulated identically. The total output voltage, which is the sum of the two, is also modulated identically. Linear operation is accomplished by appropriate choice of operating conditions for the tube, these conditions being basically the same as with a grounded-eathode circuit.

In other words, the equivalent circuit is also valid in the linear amplifier case. The principal difference in the approach to finding numerical values is that the variability of $R_{\rm G}$ with driving voltage has to be included if a complete picture of the input impedance over a modulation cycle is wanted. However, the major advantage of the grounded-grid circuit as a linear amplifier lies in

the fact that it has built-in "swamping" because of the fed-through power. Variations in input impedance tend to be minimized, as compared with grounded-cathode operation, because the percentage variation in the load on the driver is held to a relatively low value. It will usually suffice to base calculations on peak-envelope conditions. At lower levels of excitation the input impedance will rise, with most tubes, since the grid loss will decrease more rapidly than the fedthrough power as E_1 is progressively reduced from the peak-envelope value. In any case, the maximum possible variation in input impedance can be found from the figure calculated from peak-envelope conditions with the grid loss included, as compared with a figure calculated by neglecting grid loss entirely and using only the fed-through power.

Practical Calculations

Most of the quantities used in the simple calculations outlined above can be found in data furnished by the tube manufacturers. Usually there is one conspicuous exception: the r.f. output voltage of the tube, designated E_2 in this discussion. An acceptable approximation to it can be found by the following method:

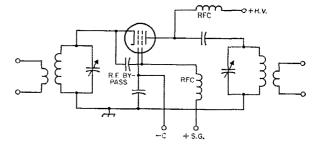
- 1) Find the d.c. plate voltage, grid bias voltage, and peak grid signal voltage from the selected set of published typical operating conditions.
- 2) Subtract the grid bias voltage from the peak grid signal voltage. The result is approximately the minimum instantaneous plate voltage, since recommended operating conditions usually will be based on equal values of peak positive grid voltage and minimum instantaneous plate voltage.
- Subtract the result found in (2) from the d.c. plate voltage. The difference is the peak plate voltage swing.
- 4) Multiply the result of (3) by 0.707 to obtain the r.m.s. value. This is the figure to be used for E_2 .

 E_1 is of course the r.m.s. value of the grid signal voltage; that is, 0.707 times the peak grid

Published Operating	811	-A	811-A	812-A
Conditions	('last	8 B* - (lass C (Class C
Plate Voltage	1250	1500	1500	1500
Grid Bias, volts	0	-45	70	-120
Peak Grid Voltage	87.5	85	175	240
Plate Current, ma	175	156	173	173
Driving Power, watts	3.0	2.2	7.1	6.5
Power Output, watts	155	170	200	190
Calculated				
E ₁ , volts	62	60	124	170
E2, volts	825	1020	985	975
Ip, amp.	0.188	0.166	0.203	0.195
Fed-through Power, watts	11.6	10	25.2	33
Total Power from Driver, wa	tts 14.6	12.2	32.3	39.8
$I_{\rm p} + I_{\rm g}$, amp.	0.236	0.204	0 260	0.232
Input Impedance, ohms	252	284	177	733
Total Output, watts	167	180	225	223
		_		

* Values given are for one tube, taken from audio data.

Fig. 2—Grounded-grid circuit in which the screen grid acts as an accelerator of electrons but does not otherwise take part in the amplification process. This corresponds to the part played by the screen in normal grounded-cathode operation, but when connected in this way the No. 2 grid does not act as a shield between the input and output circuits.



voltage usually given in the published data.

An 811-A operated as a Class C amplifier will serve as an example. Typical operating conditions as given by the tube manufacturer include the following:

Plate voltage	1500 volts
Grid bias	-70 volts
Peak r.f. grid voltage	175 volts
Plate current	173 ma.
Driving power (W _G)	7.1 watts
Power output (II's)	200 watts

Using the above method of estimating, the minimum plate voltage is 175-70=105 volts, and the peak plate-voltage swing is 1500-105=1395 volts. Then

From E₂ = 1395 × 0.707 = 985 volts
E₁ = 175 × 0.707 = 124 volts

$$I_p = \frac{W_p}{E_2} = \frac{200}{985} = 0.203 \text{ amp.}$$

Fed-through power = E_1I_p = 124 \times 0.203 = 25.2 watts

Total power from driver = 25.2 + 7.1 = 32.3 watts

$$I_{\rm p} + I_{\rm g} = \frac{\text{Driver power}}{E_1} = \frac{32.3}{124} = 0.26 \text{ amp.}$$

Input impedance =
$$\frac{E_1}{I_p + I_g} = \frac{124}{0.26} = 477$$
 ohms

Notice that no use is made of the d.c. plate current in these computations. It was included in the list simply as a reminder that the loading must be adjusted to give this value of d.c. plate current in order that the calculated values of fed-through power and input impedance may be realized.

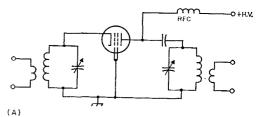
Table I shows the results of calculations of the same type on three sets of operating conditions for the 811-A and one set for the 812-A. Experimental measurements on setups using these tubes have verified the calculated values of fedthrough power and input impedance.

When tubes are used in parallel the values (for one tube) of plate current, grid driving power, fed-through power, and power output should be multiplied by the number of tubes. The figure for the input impedance should be divided by the number of tubes,

Screen-Grid Tubes

The methods described above can be applied to published operating data for screen-grid tubes

in similar fashion, provided the r.f. screen return is made to cathode rather than to ground, as in Fig. 2. However, this type of circuit has had little or no use in amateur transmitters, principally because it destroys the cathode-to-plate shielding that is essential for grounded-grid operation without neutralization. In the more commonly used circuit arrangements, shown in Fig. 3, the screen either is connected directly to the control grid, making the tube into a high- μ triode, or is operated with more-or-less normal positive d.c. screen potential but with the screen and control grid at the same r.f. potential. The latter arrangement is essentially low- μ triode operation.



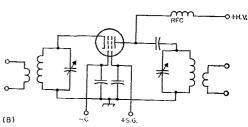



Fig. 3—Triode operation of screen-grid tubes in grounded grid circuits. In A the control and screen grids are connected together to operate as a high- μ control grid. In B, both grids are driven (with respect to cathode) by the same r.f. voltage but are operated with their normal d.c. bias voltages.

The same principles can be used in either case, but no operating characteristics are available from the tube manufacturers covering either type of connection. This is unfortunate, since there are more varieties of tetrodes than triodes in common use today. A tetrode in the circuit of Fig. 3B will allow feeding through comparatively large amounts of power from the driver, if that is a desirable consideration, as compared with the high- μ connection, and usually with less grid

(Continued on page 184)



The sun-powered station uses completely transistorized equipment. The receiver, at left, has a Regency converter with a Regency broadcast receiver as an i.f. amplifier. Transmitter has two home-built units, the modulator (center) and r.f. section (right). Solar cell batteries for the receiver are mounted on the tops of the two units. The rack at the rear has the solar cells for the transmitter. Ordinary dry batteries can be used instead, of course.

Ten-Meter Transistorized Phone Transmitter

New Terrestrial DX Records on Solar Power

BY MAJOR GILBERT,* K6LMW

The transmitter described in this article is part of a completely transistorized solar-powered amateur station. Two 2000-mile contacts, to Illinois, were made with the transmitter on September 13, 1958, on the 10-meter phone band, with signal reports of RS 57 and 59. On Sunday, September 21, stations in Texas, Missouri, and Minnesota were contacted with reports of 59, 55 and 59, respectively. These contacts were not pre-arranged and others have been made since. The operating frequencies are 28.82 Mc., 28.96 Mc., and 29.06 Mc.

EVER started out on Field Day and complained about the amount of equipment you had to haul to that mountain top? Here is a little rig that you can almost hold in the palm of your hand. It will operate from solar cells during the day and rechargeable or dry cells at night. It will give you plenty of good contacts. The frequency can be changed to your favorite band by using coils appropriate for the frequency. Power output will increase on the lower bands because the efficiency increases.

(Future plans call for a new transmitter, utilizing band switching, to be built covering 10 meters through 80 meters.)

The complete solar-powered amateur station is shown in one of the photographs. The receiver is a Regency TR-1A and the converter is a Regency ATC-1. Both units have been converted to solar power and they cover all amateur bands from 80 through 10 meters.

The Transmitter

The transmitter uses RCA 2N384 v.h.f. drift transistors throughout.

In the photograph of the r.f. chassis of the transmitter, the crystal oscillator section is at the

*Senior Electronic Engineer, Hoffman Laboratories Division, Hoffman Electronics Corporation, Los Angeles, Calif.

The r.f. section of the transmitter. Oscillator-buffer-final run from right to left in this view, as described in the text.

right end with the forward-bias control protruding through the top of the chassis. The transistor to the left of the oscillator is the buffer-doubler, and the two side by side are the push-pull power amplifier.

The tuning controls for the oscillator and the buffer-doubler are located alongside the crystal at the rear of the chassis. The tuning control for the final can be seen protruding through the top of the chassis to the left of the final-amplifier transistors. The r.f. output BNC connector is at the extreme left on top of the chassis. The power-input plug is on the front panel at bottom left. The plug above it supplies collector voltage to the modulator unit and also delivers the d.c. to the modulated d.c. to the collectors of the push-pull final

The switch next to the power plugs controls the voltage to all collectors of both the transmitter and modulator. The three pairs of jacks with the jumpers inserted are for monitoring collector current of the three stages and are, left to right, for the final, buffer-doubler and oscillator stages. The switch at the right side controls the forward-bias voltage for the oscillator.


In the below-chassis view of the r.f. section the oscillator is at the extreme right end, the buffer-doubler is in left center, and the push-pull final is at the left end.

Construction Details

The transmitter is built on a $21/2 \times 3 \times 8$ -inch LMB chassis box. The component placement was not found to be critical, nor was neutralization of the final found to be necessary.

The oscillator uses the Butler circuit, which is a very good transistor oscillator circuit at high frequencies. Although the oscillator is quite stable, the tap on L_1 may have to be moved for crystals of different activity. Too much feedback will cause the crystal to lose control. The crystals used were 43-Mc. 3rd-overtone surplus units operated on their fundamental frequencies. If the crystal is replaced by a capacitor the oscillator will operate self-controlled on the frequency to which it is tuned.

The axis of the coils for the oscillator, bufferdoubler and final are at right angles to each other to prevent inductive coupling between stages.



Inductive coupling is used between all stages and the final has an adjustable swinging link. The buffer-doubler and final stages use the grounded-emitter arrangement and bias stabilization was not necessary since none of the stages showed any tendency toward thermal runaway. The forward-bias potentiometer is 50,000 ohms.

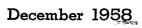
Modulator


The modulator circuit, also given in Fig. 1, is a straightforward audio amplifier utilizing standard Triad transformers, available from most parts houses, T_1 is a Triad TY-59X with the windings reversed; that is, the winding that is normally the secondary is connected to the microphone (crystal or dynamic) to obtain a high input impedance, and the winding that is ordinarily the primary is connected to the modulator gain control, T_2 , a Triad TY-52X, is connected conventionally. The modulation transformer, T_3 , is a Triad T-41X turned around; the low-impedance winding is connected to the push-pull collectors of the output stage and the high-impedance winding is connected between the r.f. final coil center tap and the d.c. supply for the final r.f. stage collectors.

The modulator is constructed on a $2 \times 3 \times 6$ -inch LMB chassis box. In the front view, the input transformer is at the left and the gain control is just in front of it. The driver transformer is in the center and the modulation transformer is at the extreme right. The microphone jack, a subminiature type, is mounted near the left edge of the front panel.

In the bottom view of the modulator unit the speech amplifier is at the left, the driver is in the center, and the push-pull output stage is at the right. The jack on the rear panel (lower edge, in this view) is the modulation test jack. Highimpedance (4000 ohms) headphones may be plugged into this jack and 12 volts applied to the

Except for size, the three-stage transistor transmitter looks much like a corresponding low-power tube job underneath the chassis. Oscillator section is at the right in this picture.





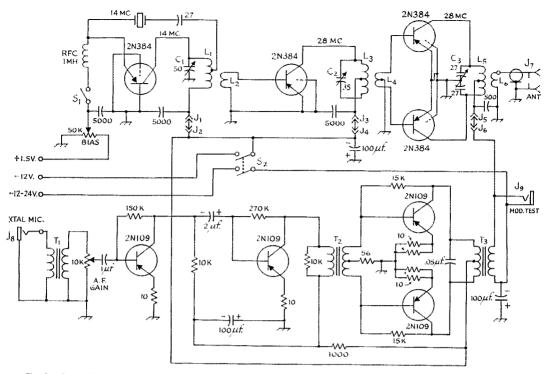


Fig. 1—Circuit diagram of the complete 10-meter transistor transmitter. Unless otherwise indicated, capacitances are in $\mu\mu$ f., resistances are in ohms, resistors are $\frac{1}{2}$ watt. Fixed capacitors should be 25-volt or larger d.c.w.v. rating; units with polarities marked are electrolytic.

 C_1 —50- $\mu\mu$ f. air trimmer.

C2-35-µµf. air trimmer.

C₃—27 $\mu\mu$ f. per section butterfly (Hammarlund BFC-25). J₁-J₆, inc.—Pin jacks.

J--Coaxial chassis connector, type BNC.

J₈—Open-circuit jack, miniature type.

Jo-Open-circuit jack.

L₁—9 turns No. 18, %-inch diam., % inch long, tapped 4½ turns from cold end. Adjust to resonate at 14 Mc., adding fixed capacitance across C₁ if necessary. Experiment with tap position if crystal does not lock in.

L₂—1 turn No. 20, ¾-inch diam.; insert between 4th and

The modulator layout is straightforward. Plug and cable in the foreground goes to the r.f. unit for interconnections. This connection system is not shown in the composite circuit given in Fig. 1, and may be modified to suit the builder's taste.



L₃—10 turns No. 20, c.t., ¾-inch diam., ¾ inch long. Resonate to 28 Mc.

L:—1 turn No. 20, ¾-inch diam., center-tapped. Insert in center of L3.

L₅—Two sections 4 turns each, 1-inch diam., 16 t.p.i., 3/8 inch between sections (Air Dux 816).

L6-4 turns same as L5.

S₁-S.p.s.t. slide switch.

S2-D.p.s.t. slide switch.

T₁-50,000 to 5000 ohm audio; see text (Triad TY-59X).


 T_2 -20,000 to 2000 ohm audio driver (Triad TY-52X).

T₃—200 to 1000 ohm audio driver; see text (Triad T-41X).


modulator to check modulation. With a 4000- to 3.2-ohm transformer plugged into this jack and a speaker connected to the 3.2-ohm winding, the modulator makes an excellent audio amplifier capable of delivering approximately 200 milliwatts of audio.

Tuning Procedure

To tune up the transmitter, first remove all of the jumper bars from jacks J_1 – I_2 , J_3 – J_4 , and J_5 – J_6 . Connect a 0–10-milliammeter between J_1 and J_2 . Before putting the transistor in the oscillator socket check the forward-bias control and make sure it increases the forward bias in a clockwise direction. Set the control in the extreme counterclockwise position. Plug in all the transistors and apply collector voltage. The meter in J_1 – J_2 should read very little, but may have a slight upward movement. Advance the forward-



Simplicity is the keynote in the modulator wiring. Jack at bottom is to permit using the unit as an audio amplifier for other purposes than modulating the transmitter.



bias control in the clockwise direction and the meter will start to read up scale, and when the reading jumps up sharply the oscillator is functioning properly.

Next, return the forward-bias control to the counterclockwise position and plug a 0-10 milliammeter in J_3 - J_4 , and 0-20 milliammeter in J_5 - J_6 . Place a 52-ohm 12-watt resistor across the output r.f. connector, J_7 , or use a low-power r.f. wattmeter or r.f. indicator if either is available. Advance the forward-bias control, while watching the meters, until the buffer-doubler current is approximately 6 ma. Tune the oscillator tuning condenser for maximum buffer current. (Caution: Do not exceed 10 ma, as it will damage the trausistor.) If the buffer current exceeds 8 ma., reduce the forward bias to the oscillator and continue tuning the oscillator to resonance. When the buffer current is peaked adjust the forwardbias control so that the buffer current is approximately 6 ma. Now, adjust the buffer tuning control for maximum drive to the final. Do not exceed 20 ma, final collector current. The forward bias on the oscillator may have to be further reduced to keep the final collector current under 20 ma.; however, it was not found to be necessary in this transmitter.

Typical currents are listed below:

Oscillator

1-2 ma.

Buffer

6-8 ma.

Final

4-6 ma.

Strays 🖏

W2TOX, 15 years old, wonders if he is the youngest ham on radioteletype.

More gear stolen. A Morrow MB560 transmitter and a Morrow MBR5 converter were stolen from K6BZX during September. (No serial numbers given.)

W1BTI ("Neat and Clean," page 69, October

Modulator Total Drain

Idle

4 ma.

Average Current Voice Peaks

15 ma. 40 ma.

Tune the final for maximum output, then adjust the swinging link for maximum output as indicated by the r.f. indicator and you are ready to go on the air. Recheck tuning of all stages and adjust the forward bias so that all collector currents are approximately as shown in the table. If an r.f. indicator is not available, connect a piece of wire to the antenna terminal of your receiver, tune to your operating frequency and adjust the final tuning and link for maximum S-meter reading. Do not try to tune the oscillator and buffer this way.

Power output is approximately as follows:

12 volts on all stages — 30 milliwatts

12 volts on oscillator and buffer, 24 volts on final — 60 milliwatts

12 volts on oscillator and buffer, 28 volts on final — 75 milliwatts

Power Supply

The solar-cell power supply for the transmitter is composed of 72 Hoffman Type 2A silicon solar cells, manufactured by the Semiconductor Division, Hoffman Electronic Corporation, Evanston, Illinois. The forward-bias cell is five Hoffman 120C solar cells.

QST) says that a number of fellows have asked him about the conelrad system he is using. It

was adapted from Hints and Kinks in the January, 1957, issue of QST, page 49. More aids for those who wish to build up neat

operating positions but who aren't very handy with hammer and saw. Bulletin 4458 by Bud Radio describes a new line of console assemblies.

• Recent Equipment -

Globe Sidebander DSB-100

LTHOUGH the name would indicate that the A DSB-100 is strictly a phone transmitter, such is not the case. The DSB-100 is a combination job that runs 50 watts input on c.w., 40 watts on a.m. and 100 watts p.e.p. input on d.s.b. (double sideband, no carrier). If you're wondering why d.s.b. and not s.s.b. (single sideband), read on. A d.s.b. signal is very easy to produce, and this means that a d.s.b. transmitter will be much less expensive than one that generates but one sideband. A d.s.b. signal has little or no carrier, so it creates no heterodyne interference on the band. Furthermore, the available power goes into sidebands, where it does some good at the receiving end, instead of into a carrier that does little more than set an S meter. A d.s.b. signal can walk into a group of single sidebanders and join them just as though it was an s.s.b. signal, since most of the receivers these days have enough selectivity to make an s.s.b. signal out of a d.s.b. one.

Perhaps this last point needs some elaboration. An s.s.b. signal is received with the receiver b.f.o. on, to furnish the "local carrier" for demodulation of the signal. If the signal is mistuned with respect to this local carrier, the signal becomes high-pitched or low-pitched, and unintelligible if the mistuning is too great. However, there is a mistuning region of 50 to 100 cycles or so in which the intelligibility is adequate (even if the fidelity is not) for communication. This is not true of a d.s.b. signal. With a d.s.b. signal there is little or no room for a tuning error; the carrier must be reinserted in the proper frequency and, worse yet, proper phase. These requirements are impossible to meet with the normal a.m. or s.s.b. receiver, and by now you must be wondering how in blue blazes Globe expects to peddle any

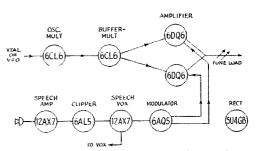



Fig. 1—Block diagram of the DSB-100 phone and c.w. transmitter. Clipper in the audio amplifier holds the modulation at a high level without exceeding the limits of linearity in the output stage.


d.s.b. rigs if no one can copy the signals!

The answer is very simple. Most receivers have enough selectivity to lop off one sideband of a double-sideband signal, so all that is necessary to copy a d.s.b. signal is to tune it in like s.s.b. on a selective receiver. The signal is made s.s.b. before it reaches the detector. If there is one disadvantage to d.s.b. it is that you may occasionally run into a fellow who doesn't have enough receiver selectivity to copy you well. In that case you can swing over to a.m. But the majority of the time you will be working the s.s.b. gang, and enjoying the advantages of s.s.b., including voicecontrolled break-in. Yes, d.s.b. when used intelligently can be very effective. If you have any doubts, ask the old timers in the s.s.b. gang about Wayne Cooper, YN1WC (and several other calls). He worked d.s.b. for some time before more than a few of the s.s.b. boys realized he had a pair of sidebands.

The Sidebander DSB-100 was apparently de-

The DSB-100 is a compact (8 by 8 by 14 inches) self-contained transmitter. Crystal-controlled operation requires that a crystal be plugged in the right-hand octal socket on the rear apron; for v.f.o. operation the v.f.o. signal is introduced at the same socket. The dull coating on the meter (upper left) is a copper flash used to shield the meter.





QST for

signed to get the most effective d.s.b. rig possible consistent with operating convenience and low cost. Referring to the block diagram, Fig. 1, it starts out with a 6CL6 crystal-oscillator stage that operates on 80 or 40 meters, depending upon the band in use. This crystal-oscillator stage is used as a buffer or multiplier if an external v.f.o. is used. A second 6CL6 is used as buffer or multiplier, again depending upon the band in use, but its output circuit is such that push-pull excitation is available for the output stage. But the plates of the output tubes are connected in parallel to a pi network, and you probably wonder "What's all this jazz about push-pull drive and parallel output?" Simple. One form of "balanced-modulator" circuit uses push-pull drive, parallel output and push-pull audio, and that is exactly what this pair of 6DQ6s does. A balanced modulator is a device that generates sidebands with little or no carrier, and that's what we have here. For c.w. or a.m. operation, the d.c. cathode circuit of one 6DQ6 is opened, leaving the remaining tube to act as an amplifier neutralized by the inactive tube. Panel controls are available for grid and plate tuning and loading of the final; the coupling between 6CL6s is fixed-tuned, peaked for the required frequency band. A milliammeter can be switched to read final grid or cathode current.

In the audio department, both triodes of a 12AX7 serve as the speech amplifier to build up the microphone signals. The input triode can be switched to serve as an audio oscillator for tune-up and test; a nice touch there is the use of a printed-circuit assembly for the feed-back network. Using these constants, the frequency runs around 700

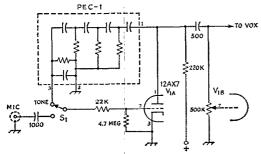



Fig. 2.—Test-oscillator circuit used in the DSB-100. Capacitances are in $\mu\mu$ f. PEC-1, surrounded by dashed lines, is a Centralab printed electronic circuit, designated 1109–003 in the DSB-100 instruction book. (We were unable to find the values of its components.) One could be bought from Globe as a replacement part.



The VOX-10 (right) and the plug-in QT-10.

cycles. The circuit is given in Fig. 2, for anyone who might want to add this feature to his present transmitter.

Following the 12AX7 there is a 6AL5 diode clipper that holds down the signal to a level determined by the fixed bias on the diode. Since clipping generates harmonics, the clipper is followed by a low-pass filter that minimizes these high-frequency components. The clipped signal is amplified again and the 6AQ5 modulates the screens of the 6DQ6s. There is no need to worry about bias and audio levels and other adjustments when switching from a.m. to d.s.b. and back; once the initial adjustments have been made the mode switching takes care of everything.

The VOX mentioned earlier and indicated in Fig. 1 is not built into the DSB-100, VOX operation is obtained through the use of the Globe VOX-10, a self-contained unit measuring 4½ by 6 by 5 inches that makes up to the DSB-100 through a cable and a socket on the rear apron of the DSB-100. The VOX-10 has a 12AX7 in it, one triode serving as a diode rectifier and the other as a relay control tube. The hold-in time is adjustable at the rear of the unit, while the VOX sensitivity is a panel control. A plug-in unit, the QT-10, provides VOX operation with a loud-speaker. The QT-10 also uses a 12AX7, one triode as amplifier and the other as diode rectifier. Rectified audio output from the receiver biases the rectifier in the VOX circuit so that loud-speaker signals cannot operate the VOX via the microphone.

The DSB-100 and VOX-10 are available wired or in kit form.

— B. G.

The Heath Mohawk Receiver Kit

TRANSMITTERS for all modes and power levels in kit form have been with us for some time, but until recently no serious ventures had been attempted into the more difficult field of communications receivers. The Mohawk represents one of the first efforts to compete with some of the

better-grade factory-built receivers. It is no short-wave receiver with bandspread thrown in as an afterthought. Both mechanically and electrically, its design follows principles that set a "communications-type" receiver apart from the "all-wave" tuner.

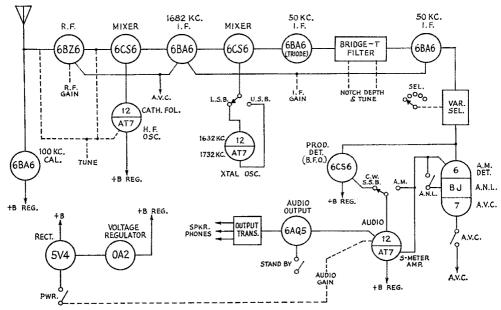


Fig. 1—Block diagram of the Heath Mohawk receiver showing tube line-up and controls.


Essentially it is a ham-bands-only dual-conversion superhet with a tunable front end, covering all bands, 160 through 10 meters. There is also a dial calibration for 6 and 2 meters to be used when feeding converters into the receiver. There are 15 tubes, including the power rectifier and a VR tube. Four of these are multipurpose.

Circuit

A block diagram of the receiver tube line-up is shown in Fig. 1. In brief, a single r.f. stage feeds a mixer converting signal frequency to 1682 kc. A single amplifier stage at 1682 kc. feeds a second mixer converting to 50 kc. Two stages at 50 kc. then feed either a diode detector for a.m. or a


product detector for c.w. and s.s.b. The line-up ends with an audio amplifier and a power-output stage. Auxiliaries are a sideband selector, automatic series noise limiter, a.v.c. rectifier, S-meter amplifier, bridged-T filter, i.f. selectivity control and a 100-kc. crystal calibrator.

The r.f. stage uses a 6BZ6. This stage has a separate gain control that will help to contain the ham in the next block as well as that commercial outside the low end of 20. The input coupling coils are tapped for either balanced (150–300 ohms) or unbalanced (50–72 ohms) input. A standard coax connector at the rear makes the latter connection convenient. An antenna trimmer has a control on the front panel.



The Mohawk is made up of three subassemblies which mount on an open chassis frame. The section in the foreground at the left is the preassembled and wired front end. Extension shafts operate the antenna-trimmer and dial-calibration capacitors. The strip close to the panel at the left contains the 1682-kc. first i.f. circuits. Lowfrequency i.f., audio and power circuits are in the large section to the right. Double panel construction and panel bracing assure good mechanical stability.

The r.f. oscillator and mixer sections of the preassembled front end are separated by shielding partitions. The band switch and all coil forms are ceramic. Near the upper righthand corner, a clamp holds the twin crystals of the selectable sideband system in their sockets. The gang switch in the left-hand compartment controls the i.f. selectivity. All control knobs on the panel are of cast aluminum.



"Pulling" effects are minimized by coupling the high-frequency oscillator to the No. 3 grid (used here as the injection grid) of the 6CS6 first mixer through a cathode follower. A 12AT7 dual triode performs the functions of oscillator and follower. The first mixer feeds a single amplifier (6BA6) at 1682 kc.

The two triode units of another 12AT7 in twin crystal-controlled oscillators, one 50 kc. above and the other 50 kc. below the 1682-kc. i.f., feed the 6CS6 second mixer. A switch selects one or the other of the oscillators depending on whether the upper or lower sideband is wanted.

In the two-stage 50-kc, i.f. amplifier which follows the second mixer, double-tuned circuits, with the tubes tapped down on both input and output coils to maintain high Q, are used between the mixer and the first i.f. stage (6BA6, triodeconnected), and between the second i.f. stage (6BA6) and the detector. These circuits are coupled capacitively, and loaded with resistance when a wider pass band is wanted. Five degrees of selectivity, from 5 kc. to 0.5 kc., are provided by a switch that varies the coupling and the loading simultaneously. Coupling between the two i.f. stages is simple capacitive except when a switch is thrown to insert the bridged-T filter for attenuating an interfering heterodyne. The position of the notch in the pass band and its depth (up to 50 or 60 db.) are independently adjustable. Only the 1682-kc. amplifier and the second 50-kc. amplifier are on the manual i.f. gain control.

One of the three diode sections of a 6BJ7 is used as the a.m. detector. Of the two remaining diodes, one is the a.v.c. rectifier and the other a series noise limiter. A.v.c. (delayed) is applied only to the r.f. stage and the 1682-kc. amplifier. The a.m.-s.s.b./c.w. switch substitutes a 6CS6 product detector for the diode.

One triode section of a 12AT7 is used in the first audio amplifier where audio gain is controlled. The other section is an S-meter amplifier.

This amplifier takes a signal from the a.m. detector through an RC network. The S meter is in the cathode circuit. The meter is calibrated for an S9 reading with a 100- μ v. signal on 10 meters. Headphone output, of which there is plenty for either high- or low-impedance headsets, is taken from a 500-ohm tap on the output-transformer secondary. The speaker (not included) is automatically shorted out when the headphones are plugged in. The stand-by switch kills the audio output by inserting a high resistance in the cathode of the output tube. The remaining tubes in the receiver remain in normal operating condition to minimize temperature variations.

The receiver includes a 100-kc, crystal calibrator operated by a push button on the panel, A trimmer in the h.f. oscillator circuit can be adjusted from the panel to bring the dial calibration into alignment.

Plate voltage for the first h.f. oscillator and cathode follower, the product detector (b.f.o.) and the S-meter amplifier is regulated at 150 volts by an 0A2. With the use of converters for the 6- and 2-meter bands in mind, plate voltage, filament voltage, a.v.c. voltage and a remote connection for the stand-by switch are available at an accessory socket at the rear of the receiver.

Assembly

The producers of the Mohawk kit have taken most of the headaches (for themselves as well as the customer, we imagine) out of the assembly and alignment by furnishing the front end (bandswitching r.f., h.f. oscillator and mixer stages) completely assembled, wired and aligned as a unit that mounts in the main chassis with a few screws. The only wiring necessary is to make the connections to the antenna terminals. Power-supply and signal-output connections are made by means of cables and plugs already assembled. Also, most of the power and control wiring is in

Continued on page 186)

• Technical Correspondence

THE SLOT ANTENNA

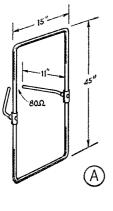
147-17 Charter Road Jamaica 35, New York

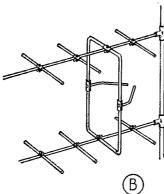
Technical Editor, QST:

While in England this summer, I had the opportunity to talk over 2-meter activities with Mr. John A. Rouse, Cl2AIIL, of the Radio Society of Great Britain. He told me about an antenna type which has become very popular—almost standard—for 2-meter work, called the "skeleton slot" or simply the "slot antenna."

The antenna is derived from the aircraft slot antenna, in which a resonant slot in a metal panel (the skin of an aircraft, for example) is driven. The slot is the antenna, not the metal panel. Mr. B. Sykes, G2HCG, who did much of the original work on skeleton slots, was interested in discovering just how much of the paneling might be cut away and still retain the characteristics of the slot antenna. He finally wound up with a thin (1/2-inch or so) metal rod enclosing the slot.

In diagram A (which gives the dimensions generally used on 2 meters) the slot antenna looks at first glance to be something like a quad, but it behaves quite differently.





The slot antenna has been described as two horizontally-polarized (bent) dipoles — the shaded part of the diagram — with high-impedance open-wire "feeders" joining the ends together. For optimum performance it seems that the impedance of these "feeders" should be 500–600 ohms. The point at which the dipoles end and the feeders begin is thus not clearly defined, and it is believed that this results in the broadband properties of the antenna as compared with a resonant dipole.

Feed is accomplished by means of a delta match connected equidistant from the two dipoles along the open-wire "feeders," This transforms the impedance down to 80 ohms or other line impedance as required. The slot antenna, considering that it might be looked at as a collinear arrangement, does not show impressive gain over a dipole. However, gain is not the case in point. A most attractive feature of the slot antenna is that the match to the feeders seems to be constant over a wide range of conditions. One possible explanation is that the dipoles are "self-adjusting" for the reason already given; as the frequency or other condition changes, the length of metal which behaves like a radiator changes also.

This simplifies the use of the slot antenna as the radiating element in a number of practical arrays. It is frequently used as the driven element in stacked Yagi beams such as the "5 over 5" shown in "B." In this case, the impedance of the antenna (with the delta match) remains at 80 ohms; the drop in impedance we would expect as elements are added does not occur. A recent article in the RSGB Bulletin described two slots, one-eighth wavelength apart, driven 45 degrees out of phase, to give increased gain and some front-to-back ratio advantage. Another article showed how to make a turnstile slot to get horizontally-polarized omnidirectional radiation.

British amateurs seem to have taken to the slot antenna because of this factor and because of its physical ruggedness and ease of construction. The centers of the dipoles are theoretically at ground potential, making the antenna easy to mount.

Commercially-manufactured arrays using the slot are available in Great Britain for the 2-meter and 70-cm. bands, using up to 15 elements, with claimed gains up to 15 db. It might be interesting to do some experimenting with the slot antenna, especially at the frequencies above 144 Mc.

— Julian N. Jablin, W2QPQ

AMATEUR SATELLITE RECEPTION AND RECORDING

Geophysics Research Directorate Air Force Cambridge Research Center Air Research and Development Command Laurence G. Hanscom Field Bedford, Massachusetts

Technical Editor, QST:

The response of amateurs and others to the request for measurements of the U. S. satellite signals has been gratifying and, as was expected, has provided valuable information. I would like to review very briefly the two major fields of measurements that may be undertaken by independent investigators such as amateurs and s.w.l.'s.

The first field is that of doppler measurement which requires the use of receiving equipment of a high degree of frequency stability. It must not be subject to either local or beat oscillator drift nor a.g.c. frequency-pulling effects. These measurements, then, require the use of a crystal controlled heterodyne oscillator at the carrier frequency, or a subharmonic thereof, or a receiver whose internal construction provides a comparable stability. These measurements can and are being made by various amateurs and the data obtained will be of value in many cases.

The second major contribution is the direct recording of telemetry signals from the satellite transmitters. We have had occasion to request the loan of quite a few amateur tape recordings of satellite telemetry signals which were recorded at what was considered to be critical periods. It has been noted that in all cases they suffer from one particular defect—the use of a heterodyne oscillator either at the carrier or intermediate frequency. It is likely in most cases the heterodyne oscillator was used for doppler measurement purposes.

Simultaneous doppler measurements and telemetry reception by the same receiver tend to be incompatible. Assuming an amplitude modulated transmission, two reasons may be advanced to support this statement:

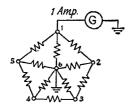
- 1. A beat oscillator produces its strongest output signal by heterodyning against the carrier frequency itself. The fact that this frequency varies because of receiver instability and/or doppler shift makes it exceedingly difficult to remove with a filter. If the heterodyne falls within a desired telemetry channel and close to the telemetered frequency, the data becomes almost impossible to read. This is generally true at least part of the time.
 - 2. The beat oscillator also heterodynes against the side-(Continued on page 180)

Quist Quiz

Feeling that the v.h.f. men have been neglected by this department, Sam Goldish, W5TVG of Tulsa, sends us the following puzzler:

A 6-meter man has a 14-wave vertical antenna made of solid aluminum rod 34 inches in diameter and 1.7 yards long. He wishes to take it with him on a train, but the conductor won't allow it in the coach and the baggage man won't accept any article whose greatest dimension exceeds 1 yard. The resourceful v.h.f. man figured out a way to take his antenna on the train, Can you?

The key to last month's problem was the symmetry of the circuits. If the circuit is drawn for the generator delivering 1 ampere, it looks like this:



Obviously the voltages at points 3 and 4 are the same, and there is no current flow through R_{34} from the generator delivering 1 ampere. Similarly, from the other generator there is no current through R_{15} .

Finding resultant values of resistors and using the laws of Kirchoff, the currents from the generator delivering 1 ampere are

$$i_{15} = i_{12} = 3/11$$
 amp. $i_{16} = 5/11$ amp. $i_{26} = i_{56} = 2/11$ amp. $i_{23} = i_{36} = i_{54} = i_{46} = 1/11$

The currents from the generator delivering 2 amperes are

$$i_{32} = i_{34} = 6/11$$
 amp. $i_{36} = 10/11$ amp. $i_{26} = i_{46} = 4/11$ amp. $i_{21} = i_{16} = i_{45} = i_{56} = 2/11$

Summing the results,

$$I_{13} = (i_{12})_1 + (i_{12})_2 = (i_{12})_1 - (i_{21})_2 = 3/11 - 2/11 = 1/11$$
 amp.

Similarly,

$$I_{15} = 3/11$$
 $I_{16} = 7/11$ $I_{26} = 6/11$ $I_{32} = 5/11$ $I_{34} = 6/11$ $I_{36} = 1$ $I_{45} = 1/11$ $I_{46} = 5/11$ $I_{56} = 4/11$

FEEDBACK

In the circuit diagram of "Pygmy Powerhouse II" on page 12 of the October issue, the length of the v.f.o. coil, L_1 , should be 15% inches instead of 5% inch.

December 1958

Silent Keps

It is with deep regret that we record the passing of these amateurs:

W2ASG, Luther Mkitarian, Haddonfield, N. J. W2JYG, Charles F. Polsten, Sayville, N. Y. K2ZYT, Ralph W. Scott, Westmont, N. J. W3DGB, William E. Heiser, Shamokin, Pa. W3IQN, John B. Thomas, York, Pa. W5VIW, John V. Harwood, Jr., Andrews, Texas W6QYQ, Raymond J. Heringer, Clarksburg, Calif. W7RPL, Orvil J. Hansen, Richfield, Utah K3BDW, Harold J. Kell, Lansing, Mich. W9IQC, W. Gordon Currie, LaSalle, Ill. W9CJS, Marion J. Junkins, Watertown, S. Dak, KøFYI, Leslie B. Vennard, Burlington, Iowa W9ZT, Burton S. Waldron, Minneapolis, Minn.




December 1933

- ... For the technical man there was info on preselection and image rejection in shortwave superhets, a phone and c.w. transmitter using the new type 800 tubes, dope on the sins of overmodulation, an amplifier using an RK-18 tube, and a couple of pages of hints and kinks for the experimenter.
- ... For the man interested in operating matters, there were reminiscences of the ten-years ago (now 35 years ago) exploits of working across the Atlantic for the first time, dope on 56-Me. tests from an MIT airplane and on a simple break-in system for the phone operator, and Byrd Expedition news.
- ... Also, this issue carried announcement of the Fourth All-Section Sweepstakes contest, which was to run for nine days during the middle of December.

Strays

K2GC/4 tells us that this is how they service antennas at K4WMA. This thing is known as a cherry picker, and will go as high as 60'. Its auxiliary function is to service Corporal missiles.







Because only a contest-type iron man can perform capably for a 24-hour stretch, teams usually are scheduled to go on and off duty at regular intervals. These two Nineland groups believe operator efficiency is increased when shut-eye time is provided. At left, K9AXO pounds bug and KN9MXW logs while K9IZI snoozes at K9WBT, 9. But all good things must come to an end, and in the Chicago Tribune pic on the right, K9CYS rouses K9JAU to take early morning trick on transmitter for Chiburban Radio Mobileers' K9ATM, 9.

Record 11,316 Hams on 1958 Field Day!

Sideband and V.H.F. Activity Zooms but Many Scores Plummet as Aurora Rips Bands

BY PHIL SIMMONS,* WIZDP

NONDITIONS were the worst experienced during any Field Day since 1946. Things started off with one-way skip. Incoming signals were S9 but no replies were received regardless of antennas tried. The evening produced one of the most breath-taking aurora displays ever witnessed. This resulted, however, in a nearly 100 per cent black-out on all bands below 28 Mc. For almost four hours, neither of our two stations made a single QSO. While it is tempting to sleep at such times, the chance was not taken for fear of a sudden band opening." — VE2CB/2... "Pretty northern lights and pretty dead bands. Contacts were so far apart we never needed loggers to help our operators." — K9GUY/9. . . . "We could hear other parts of the country work each other during the fade-out but we were dead often as long as two hours. Tough on the score!" — WODKI/O "The best location, equipment and antennas available for the grand attempt to beat the top W8 contact total came to naught when aurora folded the bands early Saturday. 16 QSOs with a full wave on 80. Horrible!" - W8DJN/8. . . . "Highest noise level in six years of FD." — VE3SCD/3. . . . "Let's try to arrange a week end free from aurora disturbances." — K9DVF/9. . . . "Never saw such rotten conditions. Almost a complete black-out.

46 QST for

Very discouraging." — VE2CO/2. . . . "At East Aurora, N. Y., we were in the right spot for the flutter. Reception was absolutely impossible at times." — W2PET/2. . . . "The bright aurora June 28 completely wiped out all bands below 14 Mc." — W7SSF/7... "When the northern lights took over, we watched 'Gunsmoke' on a portable TV." — W3CYU/3, . . . "Although we had an ideal QTH with antennas pointed at U. S. A., we don't remember having seen the bands poorer. Guess all VE2s were in the same boat." -- VE2JB/2. . . . "Never have conditions been so awful. Saturday night produced some beautiful aurora but we had no 50-Mc. gear. The flutter was evident all evening on 20 and 40, and 15 and 10 were useless." — $W\emptyset IO/\emptyset$ "Our hilltop location gave the night shift a beautiful view of the northern lights but for some reason the display was not appreciated." — W9AML/9. . . . "How could you have chosen such a date for this wonderful event? Or should I say, 'Who stole 80 meters?' Imagine making 15 contacts on a band that last year netted ten times that amount." - VE3FT/3. . . . "WWV said the bands would be useless to very poor, a prediction which turned out to be correct. All in all it was a poor FD for Alaska." -KL7COJ/KL7... "The brilliant display, visible in the sky for hours, gummed up signals so they sounded as if they were originating from the

^{*}Asst. Communications Manager, C.W., ARRL.

depths of Tibet. The watery, hollow, fluttery characteristic kept up for hours, with contact averages dropping far below the normal anticipated." — W9PCS/9. . . . "The aurora brought about our lowest score yet, and v.h.f. beat out the Lf. bands for the first time." — VE3JJ/3. . . . "Please make aurora borealis illegal during the FD period." — W7ROY/7.

Yes, the theme was unquestionably auroral Those remarks are characteristic of plenty more that appear later in the "quotes" in this summary. The disturbance itself was a lovely phenomenon to behold. The reason for the grousing, naturally, was the effect on QSO-perhour totals and resulting lower scores. The overall club leader last year scored 24,327 points to the 1958 leader's 23,553. The top ten clubs in 1957 averaged 16,400 points to this year's 15,600. Last year's three top-ranking Class-B entries averaged 6600 points to 1958's 4200. The northeastern, midwestern and northwestern states, Canada and Alaska were especially hard hit.

Yet every cloud has its silver lining. Those well-equipped for 50- and 144-Mc. work, e.w. particularly, actually enjoyed the longest, most potent aurora session ever to occur in 22 Field Day holdings. Similarly, the long skip and north-south propagation dominating the low-frequency bands were a break for stations in the southern latitudes, where some Fours, Fives, Sixes and Caribbean entrants registered record-busting tallies for their areas.

For those in the aurora belt who were bitterly disappointed in their results, there's this redeeming feature. It should be a breeze to improve in 1959. Just wait till next year!

Anyone laboring under the delusion that the 1958 Field Day was a flop should examine these statistics:

Number A field	1957	1958	1 mprovement
Hams participating	10,264	11,316	up 10.2%
Portables & mobiles	963	1086	up 12.8%
Separate xmtr-revr			
combinations	2394	2629	up 9.8%

And so the picnic-type funfest chugs along attracting roughly five times the amateurs in the 1957 Sweepstakes, seven times as many as the 1958 DX Competition, and ten times as many as the 1958 V.H.F. SS, thus maintaining its position as ARRL's most popular spot activity, bar none.


Moving up a notch, Garden State Amateur Radio Association's W2GSA/2 netted 23,553 points and 2590 contacts, both tops for the 1958 Field Day. The 43 ops counted on 11 transmitters, all using 829 or 6146 final amplifiers at 30 watts. Maximum use of bands and modes played a major part in GSARA's success. Of the 2590, 985 QSOs were c.w. and 1605 phone. Best band was 20-meter A3 worth 386 while v.h.f. paid off handsomely at 363. S.s.b. accounted for 14 per cent of all phone work.

Another New Jersey outfit, the Tri-County Radio Association of Plainfield, was next with 18,711 points and 2064 contacts. Using 12 v.f.o.-controlled rigs, a humming 6-kw. generator, and lots of code on v.h.f., the gang also found s.s.b. a valuable score-booster. Hottest spectrum portion proved to be 21-Me. phone, good for 258 QSOs. The menu included steak and beans Saturday evening, soup and snacks at midnight, bacon and eggs for breakfast and a lush roast beef dinner Sunday. Obviously the commissary committee kept the 56 tummies at W2LI/2 well filled and merits plenty of credit for Tri-County's high standing.

Third among club portables was Fordham Radio Club's W2JIO/2 with 17,793 points and

Left: Members of Irvington Radio Amateur Club, W2ODP/2, cluster 'round genny in wee hours to solve eternal Field Day riddle: "Why did the darn thing conk out?" Those shown include W2WDZ with instruction book and saddened Chief Op W2ZMH, now QRT, holding up tree. Right: Greenery abounds for (from left) K6UVK, K6EQT (eclipsed), K6QWB and K6ZYY of Aerojet Amateur Radio Club's W6JJK/6. The Jackson City site is near spot where gold was first discovered to precipitate California gold rush of late 1840's. AARC scored 4731 in 3A.







The Garden State Amateur Radio Association gang faces the camera happily after racking up the top score and contact total of the 1958 Field Day, Text has details on W2GSA/2.

1952 stations worked, a superb showing for just eight transmitters, as W5SC/5 of San Antonio Radio Club landed fourth position courtesy of 16,050 points and 2099 valid contacts.

Here are the other 14 setups that broke 10,000: W10C/1 14,904, K6DTA/6 14,796, K2AA/2 13,401, W6UF/6 12,786, W2VDJ/2 12,537, K6EA/6 11,859, K6BAG/6 11,823, K6BF/6 11,124, W2OYH/2 11,061, W2GTD/2 10,818, W3RCN/3 10,584, W7HZ/7 10,467, W2OR/2 10,212, W9RK/9 10,134.

Inasmuch as competition for Field Day honors under the rules is betwixt stations employing like numbers of simultaneously-operated rigs, it is fitting that ARRL send kudos to these 13 clubs, all winners in their respective classes, and identify them in large type for all to see:

Class	Call	Club Name	Score
1A	W5EKK/5	Manzano Soc.	6534
2A	K2FC/2	Order of Boiled Owls	6525
3A	W4FU/8	Ohio Valley AR Assn.	9954
4A.	W2OYH/2	Morris RC	11,061
5A	K6BAG/6	Pacific RC	11,823
6A	K2AA/2	South Jersey R Assn.	13,401
7A	W2VDJ/2	Lakeland AR Assn.	12,537
8A	W2JIO/2	Fordham RC	17,793
9A	W1OC/1	Concord Brasspounders	14,904
10A	WØGM/Ø	Cedar Valley ARC	2640
11A	W2GSA/2	Garden State AR Assn.	23,553
12A	W2LI/2	Tri-County R Assn.	18.711
13A	W6UF/6	Eimae Gang RC	12,786

For geographical comparisons, study these call area leaders:

W10C/1 W2GSA/2 W3RCN/3 W4NVU/4 W5SC/5	14,904 23,553 10,584 5904 16,050	KL7AA/KL7 KP4WV/KP4 KZ5AF/KZ5 VE1AEP/1 VE2CB/2	1290 5472 9078 2250 2205
K6DTA/6 W7HZ/7	14,796 $10,467$	VE3NAR/3 VE5MA/5	$\frac{4740}{240}$
W4FU/8	9954	VE6NQ/6	1278
W9RK/9 WøRFU/ø	$10,134 \\ 4272$	VE7ARV/7 W2ZRX/VO1	$\frac{3375}{942}$
KH6RS/KH6	5517		

Sixes monopolized Class 1B, paced by battery-juiced K6GOI/6 and his buddy W6AWP with 4725 points, 323 QSOs, after which came K6QIK/6 and K6QHZ and their score of 3969. Third-high tally among all unit-individuals and leading one-man station was W3MSR/8 who got 3842 points and the top Class-B QSO total of 402. Other outstanding scores: W2JBQ/2 3416, W6DUS/6 3096, K4KUZ/4 2448, K5DRC/5 2403, W6INK/6 2400, top Novice KN2LFK/2 2309, W8MZA/8 2232, Over in 2B K5DCO/5 and K5DGI went great guns for 370 contacts and 3330 points. Also in there were K6HGF/6 2880, VE2NI/2 2646, K4DTI/4 2529.

Cleveland's Westpark Radiops received and relayed hundreds of FD messages to continue their mastery of the club mobile aggregate listings for the sixth straight time. With 32 mobile units active, their 71,717 aggregate was down a hair from previous years but still good enough to command first place in a walk. Member W8PVC/8 led Class 1C in contacts and score with 280 and 5036 respectively. Then came K6EPC/6 and second op W6HBF with 213 stations worked and 3213 points, although the pair found out 15 minutes before zero hour that "some dope in the service station had charged our battery backwards!" Thirty of the next 31 mobiles in the onerig listing are Westpark people. A crew of nine used the call K2TOM/2 aboard the Yacht Blue Lady, cruising in the Atlantic off Sandy Hook, N. J., to take Class 2C honors with 4361 points and 298 contacts.


This is QST's lengthiest Field Day report. More scores, more photos, more scapbox, more everything. We hope every reader enjoys the info, and we extend our sincere thanks to every amateur who helped make the 1958 Field Day the greatest emergency exercise of all time!

Quotes

"It always seems that 101 things come up that you don't count on. We had a site not far from our homes, our fourth year there, so that we could get spares in a hurry. We spent two week ends beating down the brush and wetting down the ground so stakes for tents and guys would hold. We laid out a fire hose on account of high grass all around

48 OST for

It all began in early June when Texans W5FDB and W5GMV got a modest emergency-powered station going in a sort of FD warm-up. Situated at a boy scout encampment on Lake Houston, they handled much traffic. Then W5FDB recalled he had to return home for business reasons and disaster struck. As he drove away, the coax of the 50-Mc.



beam caught on the rear bumper of his truck and dragged down the beam. Not stopping there, he hauled all the equipment out of the tent and the whole caboodle went bumping along the road behind him. W5GMV chased him yelling "stop" to no avail. That's how W5FDB went mobile in a most crude and destructive manner.

The multitransmitter boys with their tons of paraphernalia have long wondered how to complete the post-FD tear-down and get home as soon as possible. Obviously W5FDB and W5GMV have solved the problem!

and, sure enough, one genny caught fire! G.I. field phones were strung between positions, which were separated as far as the rules allowed; these kept us in constant touch and hourly reporting of scores helped along competition between stations. Also, a p.a. system was available to announce chow, etc. A special plea for help in tearing down and clearing out brought additional members to the site to lend a hand when the rest of us were dog-tired. We did better than ever before but can still improve. For instance, there were points to be made on 160, and 220, 28 and 21 Mc. were not milked dry. Interlocking transmitters should he tried too. We're anxious to compare logs with other groups but some won't share their special FD secrets. Guess we wouldn't either, if we had any!"—Rio Hondo RC. K6ACF/6... "Too many complications, too many gizmos. Besides the headaches of set up and equipment familiarity, we were QRT 45 minutes with a faulty t.r. switch we finally got wise to."—Manzano Mt. Moonshine & Rhombic Soc., W5EKK/5.... "Excellent cooperation from the Red Cross and a fine site at the Minnesota State Fairgrounds with a Red Cross donated Bloodmobile which has its own 7.5-kw. generator." - WODKI/O. . . . "We had good luck with W3LYP's t.r. switch ("An Electronic Transmitter-Receiver Antenna Switch," October 1957 (NST) on break-in c.w."—Baushore RC, W50IJ/5....
"Ultra-modulation proved very effective."—W6QWK/6. ... "Conditions lousy most of the night, especially on 80, and our score is far below last year. Lots of fun anyhow.' Brass Pounders ARC, WSFWQ/8. . . . "Location on high bench below summits of mountains (near Boulder, Colo.) seemed to eliminate lightning hazard as storms passed higher or lower. Suggest home stations use more care in keeping cheek to avoid duplicating QSOs with portables. Fixed stations usually have more convenient operating positions for this. All our dupes were made after a change of shifts; remarkably enough, no single shift duplicated a contact." - Boulder ARC, WOIA/O. . . "Conditions were much worse than last year, resulting in fewer contacts even with improved equipment and antennas."—Old Dominion ARC, K4VLW/4...."Our kw. generator ran 24 hours without letup but breakdowns slowed us down. Glad to see so much activity on 6 meters." - Des Moines Tech High ARC, WOGHZ/Ø. . . . "The generator ran out of gas once and refused to start twice. A bearing froze in the final tank of the rig and we were off until we oiled it. Our score is down but a good time was had by all."—Muskingum AR Assn., WSINS/8...."The gear ran perfeetly for the first time. Although we had some close competition from W7ZLC/7, 100 yards away on the same hill, ' --- Benson Polyvery little interference was experienced.' technic School ARC, W7YK/7. . . . "At a U. S. Forest Service tower, Fort Braden, Fla., we had to haul the Viking, two HQs and other gear up an 85-foot stairway. Must have gone up and down those steps a thousand times. W4DKT had to spend the next two days in bed. Weather perfect but nearby high-tension line made 40-meter daylight work n.g. The single-wire Windom really got out. Plenty of coffee and pop, fried chicken, few mosquitoes. A young visitor who got his toy gun tangled up in the generator governor caused an anxious minute." — W4DKT/4. . . . "When the 120-foot tower collapsed shortly before the

start, most antennas (and interest) were lost." - Willimantic RC, W1CQO/1. . . . "The best one yet!" - Harrison Emergency Communications Assn., KODGL/5. . . . "Enjoyed my first FD but almost broke my neck using pole-climbers to erect trap antenna. We'll be out to win next year." — K2SOL/2.... "Conditions poor but 20-meter vertical worked nicely and we expect to use more verticals in the future." - Blossomland AR Assn., WSMAI/8. . . . "To reduce Viking II input to 30 watts, 110 v. primary of h.v. transformer was lifted and hooked to a 5-amp Variac to control output voltage to 300 v, at 100 ma. Screen grid and bias on modulator tubes were then adjusted at this voltage to provide proper modulation." — K9DVF/9. "First dry FD in years but out bugs were a fright and breakdowns held score down. Got the sunburn of my life.' $-K\theta DEX/\theta$ "Our transmitter was 'manned' by mother, son and friend, a real family FD," $-K\theta GBB/\theta$. . . "A homebuilt s.s.b. final worked fine until it blew up. The antenna was an 80-meter doublet cut at the proper places with insulators which could be shorted for various bands. Naturally, it was strung on a rope and pulley. Power came from a 1½-kw. gas generator supplied courtesy of MARS, Lockbourne AFB." — Military and ARC of Ohio State Univ., W8LT/8. . . . "Wonder what kind of multi-

Houston Amateur Radio Club crew erects two-element 21 Mc. beam, which was on the air moments later. W5DPA/5 got 5979 points in 8A.



December 1958

pliers the mosquitoes get. They had more fun than we did." — W9DFV/9... "With a water tower as mast for our 8-element 50-Mc, beam, we found we couldn't transmit east until the tower got wet." - K9LFO/9. . . location was 2450 feet high and though the road up was bad, you can't stop that old ham spirit. Weather excellent for a change. When genny troubles stumped us, we contacted W3RCI in Wilkes-Barre and he got us a replacement, after which everything went FB." - Wyoming Valley ARC. arter which everything went FB.—" nonang Yatery ARC, WSGH/8..." Despite the flutter, conditions seemed fair. There was certainly plenty of QRM."—Carroll County AREC, K4SGI/4..." The full club membership voted not to take part so a few of us entered for fun. Gear was borrowed and dragged to the farm of K2CTX's father. With wood ticks prevalent, aurora overhead (all N. Y. C. b.c. stations were knocked out) and the generator having fits, we still enjoyed ourselves. Hope we didn't show too badly." — Somerset Hills RC, K2ESU/2. . . . "When we got to the site early Saturday we had every intention of using multiple transmitters and making many points. One misfortune followed another, however, and we ended up with one flea-powered rig. When the equipment was fired up our 21/2-kw. genny threw a rod. Luckily we had a PE-108 backup. Then the 6146 in one rig blew after three QSOs and no spare. Another fellow who tried to make a contact with his factory xmtr promptly burned out a modulator tube socket. All this before FD had even begun! All we had left by this time was the 20A s.s.b. exciter which functioned efficiently on 20 c.w. the entire 24 hours." — Alamogordo ARC, KöLRW/5. . . . "A fine affair for the whole group. The feed line on the Windom loosened at 0300 but we had it down and back up in eight minutes. Used tent for operating and camp trailer for kitchen and sleeping, but who sleeps on FD?"—W6MTW/6.... "Transmitter broke down, generator had small tank which needed refilling every two hours, and gnats were thicker than hair on a hound. Then aurora hit us at midnight. Despite lowest score ever, we had a swell time and are already planning for 1959." - Sioux

Electric lift makes short work of W6UF, 6 antenna upping. Here W6MUC makes last-minute adjustments to the 10-meter rotary. Eimac Gang got the second-largest Field Day contact total of 2449 with 13 rigs.





At W2GSJ 2, smiling W2SEI adjusts link on coupler as W2GSJ peaks the receiver and W2WS prepares to log on behalf of Radio Amateurs of Greater Syracuse.

Falls ARC, WØZWY/Ø. . . . "Our site was near a favorite necking nook but we scared off the prospectors. One op zero beated and called an image for an hour — nuts to the gear!" — Ruston RC, K5NBD/5. . . . "We had an HT-32 on s.s.b. for the fellows to enjoy between shifts on the Viking. Made 90 s.s.b. QSOs too."—Cenois AR Assn., K9HGX/9...."Three commercial rigs conked out and we pushed a stuck auto for 45 minutes before discovering the emergency brake was on. Despite inexperienced ops, poor antennas and malfunctioning equipment we at least made a showing. To quote an old saying, 'Wait till next year.'' — Mumford High School ARC, WSGMP/S.... "Many members had never been out before so we should do better in 1959. We expect to begin earlier because activity seemed to drop near the end." - Society of Radio Operators, W9NGI/9. . . . "Re the rules, please don't change a thing! We like everything as is. Had the time of our lives until 40 went dead." - Richmond AR Assn., W9PSD/9. . . . "Uncontrollable generator output made receiving difficult. Future antennas will be cut to band and fed with nonresonant feed lines." — Meriden ARC, W18BF/1... "Doing the Monday morning quarterbacking, we are at a loss to detect the reason for the poor score. Band conditions weren't good, one rig which works perfectly at home wouldn't function properly, and another did less satisfactorily than expected. All in all the weather, generators, tents and other physical facilities were good. Conelrad requirements were met by use of a b.r. set and a portable RACES transmitter-receiver unit." - W9QAB/9. ... "Despite hostile natives, ignition noise and a W8 kw. three miles away, we had a ball!" - Fremont AR Communication Engineers, KSBXD/8... "Magneto failure on power plant cut us off early." — WORRP/0... "Scoring system for FD is excellent but the system for ARRL v.h.f. contests is rotten," - Lumbard 6 Meter Emergency Radio Corps, K9BDI/9. . . . "Poor conditions, amtr and antenna trouble, and confused hams accounted for our dismal score. The local YMCA let us use a cabin with eight bunks and one bed, also their shower and freezer. This was our third year and we wouldn't miss FD for the world!" --Albert Lea Area Spider Web AR Assn., WOVEM/O. . . . "Would like to see the Americans look over our frequencies more, because our low power doesn't cut the mustard in the W/K phone bands." - Moose Jaw ARC, VE5MA/5.... "The new Novices were amazed at the difference between copying code from a machine and on the air. Their earlier training included copying W1AW evenings but the FD QRM was something else again. Certainly a great chance for our Novice youngsters to get in there and work with the best of them." — Hillerest YMCA Junior RC, WSSZF/8.
... "Wx perfect, condx punko." — Order of Boiled Owls, K2FC/2.... "Please don't tamper with the FD rules. Let's leave them as they are." — Elizabethtown Area Gang,

W3MFW/3... "The full June moon lent a romantic atmosphere atop the Santa Monica Mountains and kept the ops going strong all night. The ever-increasing number of participating stations is most gratifying," Bay Emergency Net, K6LDA/6. . . . "Good operators. good equipment, good weather, horrible conditions. What a revolting development!" - W3ISE/3. . . . "The generator worked perfectly throughout and was economical in gas consumption, using less than 15 gallons in over 24 hours. It furnished power for transmitters, receivers, the coffee pot and lighting. No equipment breakdowns but plenty of operator breakdowns." — WA6AHM/6. . . . "Weather perfect with not a drop of rain for a change. Lots of FB operating but the aurora made contacts hard to come by." - Suburban Colonels, W4CVI/4. . . . "Three stations were set up but an interlock system kept the number simultaneously operated at two. We used 6.3 volt pilot lights and the auxiliary contacts on antenna relays to show the 20-meter op when 80 was active, while the 40snow the zo-meter of when or not active village Teenage RC, WOW WA/O... "Believe it or not, no rain!"—Friendly AR Transmitters Soc., W3QJJ/3... "We had a contest with the Jefferson City club, the loser paying the bill at a banquet honoring both groups. We received good coverage in the local paper." - Daniel Boone RC, KOJAD/O. . . "Although we had trouble with both cars in the 100-mile jaunt to our Vermont site and although it rained all day Thursday as we put up tents and although we got out like a ton of bricks until FD started and although conditions were awful during the night and although three ops fell asleep at the rigs at 0400, we still improved last year's score, Royal Order of Left-Handed Chicken Pluckers, W1DZV/t. . . . "Our 7-Mc. c.w. rig was handled by new Generals on their first FD as operators. Last year they ran errands and gassed the genny." - Kokomo ARC, W9DKR/9. . . . "Conelrad monitor provided musical entertainment at the cooking-eating area. One fellow, returning from sleeping in his car at 0400 and greeted by a version of "The Purple People-Eater," commented that it sounded like a rock-androll session was on."—Raritan Bay RA, K20ML/2....
"We'll never use separate receiving antennas again."— Woodlawn RC, K2VTL/2. . . . "For a change the weather was ideal but evening operations were hampered by the brilliant aurora. As usual FD was lots of fun and well worth the effort. Publicity included a broadcast from the site by the local station." - Kalamazoo ARC, W8RY1/8. . . "All equipment functioned perfectly and once more all those thousands of great operators were out in force. FD is the super ARRL activity!" — W5CCH/5. . . . "Most unusual: the generator ran perfectly for 24 hours. We drove by a local club right before FD and sent some nasty words in c.w. on the horn, whereupon some ham on the tower waved his fist to return the 'good luck and best wishes.' Condx nothing special but the weather was beautiful and we doubled our 1957 score."—Cut-Throats RC, K2KFJ/2. . . . "We feel that the multiplier gained by using 30 watts is not worth the extra effort. Had we sacrificed it and used 150-watt rigs, we believe we could have made up the score in more QSOs. The key clicks and phone interference encountered between our two stations seem to indicate that one rig on all bands and modes with plenty of operators might have been better." - Martinsville ARC, W9ZSK/9. "Six meters terrific with contacts in W2/3/7/8/9/9 and VE1 and VE3 for ten states and two provinces. Excellent QTH in Pokagon State Park, one of northern Indiana's highest points. The low-band boys said conditions and antenna troubles killed them, but during the 'red aurora' 50-Me, phone signals had almost local quality. Received publicity in form of movies taken at site and personal appearance of members afterwards on Fort Wayne's WANE-TV." — Indiana, Michigan and Ohio V.H.F. Club & Northeastern Indiana RC, W9QWI/9. "From the standpoint of score, this was our poorest FD in recent years. But the laughs made up for it and we look toward the next one with this strong resolution; no more trap antennas."—Keystone ARC, W3PSH/3... "Never heard conditions so bad in past ten years."—Walton Ham Group, W2THO/2... "A bang-up time, especially because this was the first year that we, the hams of Lincoln, Illinois, attempted such a project. The cooperation received from civic and c.d. officials and news and radio organs was marvelous. But without the aid of the mayor, whose son is a ham, we would never have made it. So here is our score in spite of lousy bands, poor planning, one generator mishap in which oil was added instead of gas, and a lot of tired ops

who set up three days ahead. We hope to be able to take part again. I am sure that it has spurred enough local interest to get a club and some c.d. radio emergency organization. Already a meeting has been called to discuss these matters." — W9P8L/9. . . "Very gratifying to see our Novices battle out the totally new problems of FD operation, an experience they will never forget. In spite of their low score, I rate them tops because of their persistence and hard work." - K8AJD for KN8HAS/8. . . . "Cut for the low end of the c.w. band, the 80-meter dipole wouldn't load properly in the A3 band so next year we will use two dipoles with snaps for easy, quick changing in the dark. Much fun but we are disappointed at the score. Aurora knocked us out for four hours." - Short Skip RC, W3DVB/3. . . . "Antenna trouble on low freqs, per usual, K2QLE brought his homemade telescoping 30-foot tower with halyard which made working on the long wire a cinch. Next time same deal but up 60 feet." -K2KIR/2... "80 and 40 poor but quad did FB job on 20, although we need better system to eliminate repeats." - Greene ARC, W2QH/2. . . . "In view of the fact that we were in a cow pasture, we don't recommend that antenna installations be changed in the midnight darkness as we did. Hi!" -K9NRN/9.... "No shelter but mesquite bushes and the mosquitoes and chiggers were a fright. Learned a lot in our first FD attempt." - Women Ham Operators of Texas, K5QHI/5. "As the years go by and the number of Field Days pile up, things seem to be getting smoother all the time. This year everything went together like a jigsaw puzzle done for the hundredth time. By using sound engineering principles for tower construction and adhering to strict safety practices, setting up the antennas was simple and the energy saved was available for contest work, catching flies, chopping wood and waking up the next relief shifts. We found the following made for a more efficient operation: all power equipment packed in wooden cases properly identified, and similar packaging of antenna equipment for easy access: floodlights for night rigging of tents, unloading of cars and trailers, and preliminary station and antenna layout; time spent prior to FD in setting up relay control and antenna-matching units paid off; each station responsible for setting up own control systems and antennas, with everyone working together on main jobs where extra effort required; excellent cooking facilities to keep the 'inner man'

"Have we worked him before or not?" wonders K5AEX, as he thumbs through the 75-meter phone log of the Kilocycle Club of Fort Worth. W5CF/5's 5658 points ranked fourth in 7A.



December 1958



Novice position at Central Illinois Radio Club, W9AML 9, attracted its quota of kibitzers.

well fed." -- VE2CB/2. . . . "Our thanks to ARRL for making FD possible. A suggestion for club secretaries: get an alphabet and numerical sample of handwriting from each operator to expedite preparation of an accurate log for submission." - Hialeah ARC, K4AA/4. . . . "Bands poor compared to last year when we made a fair score as W1ZKE/1 from the same location. Best band seemed to be 6 meters. Unusual extended ground wave conditions on 10 meters lasted from 10 P.M. to 2 A.M." - WIHGE/1. . . . 'Although Murphy's Law (p. 60, December 1956 QST) struck early with loss of one car and all tents, Field Day turned out well and was most enjoyable here." — Albany Park ARC, K9CDI/9. . . . "Our small, 15-man club has consistently done well in Class 1A and in 1957 moved up to win in the two-transmitter category. This time we tried 3A and found ourselves plagued by mutual interference and Murphy's Law, and undeniably outclassed by larger groups. Next year, back to one rig where we belong!" — Connecticut Wireless Assn., W1EIA/1, . . . "We had 5000 feet of Wireless Assn., WIEIA/1. . . . twisted-pair which we unwound into two 5000-foot sections to cut for skywires, a job that took about five hours. First FD for our club which was started about a year ago. Everyone enjoyed himself — no YLs along, darn it!" — Orford Circle RC, K3AGX/3.... "Never thought we'd make more QSOs on 2 than 75." — Wethersfield High School ARC, W1FYF/1... "Stress importance of doing as much work on antennas and facilities at the site as far in advance of FD as possible." — Putnam County AR Assn., K2ZOG/2. "We found the best way to keep the bugs from frying on hot resistors in the equipment was to unscrew the pilot lights attracting them. Whenever any kids got in the way we sent them home for a skyhook," -K9GUY/9... "Although the score wasn't high, we proved that an emergency could be simulated and communications established under adverse conditions. Cedarville Forest, Md., consists of very dense timber which distorted our radiation patterns considerably. We anticipate a larger score in 1959 but feel that this is secondary to the main idea of being prepared for an emergency." — District Heights RC, W3CVE/3. . . . "Rig burnt up due to removal of load from generator but we had a good picnic, an excellent new cook (VE3EIJ) and a great time." - Kingston ARC, VE3BEO/3. . . . "Trap antenna north-south and long wire east-west functioned nicely. Surprised to work KG1BB and KG1DT in warm-up period with only 20 watts."—Shoshone County ARC, W7UAK/7.... "The halo constructed by the members worked well, being easily mounted and nondirectional. All men in the club are c.d. personnel and equipment employed would be used in time of disaster. The opportunity to try out our methods and gear was welcomed although it appeared that high-powered home stations had a definite advantage in pushing through to acquiring much higher scores." - Windhams RC, K1DJH/1 (Sorry, it ain't true. Home entries running over 150 watts must make nine times as many QSOs as a portable 30-watter to earn an equivalent tally, a feat nearly impossible in practice. - WIZDP). . . . "Createst troubles: generator refusing to start, and nine hours wasted trying to make a contact on a Windom with a broken feeder near the flat-top connection. Biggest goof: not sending our FD message. Publicity included plugs over

KDEC (Decorah, Iowa) six times and presence of photogs for local papers. Worst condx ever experienced but the gang was talking about next year before we had even secured the rigs."— Tube & Shutter Club, WOCVJ/0.... "Our first try and we selected an awful location amidst lots of trees and antennas proved far too low. Not enough fellows volunteered either. See you next year with better setup," Naft ARC, K9NBK/9. . . . "FB generator and FB conditions weather and radiowise but we had crummy antennas and rotten equipment. The ops didn't amount to much either. Of course, we learned a lot and, as everyone always says, 'Wait till next year.'" — Owen County ARC, K9EOH/9. . . . "Balloon antenna worked well on 75 but collapsed after five hours. Next time we'll try cloth instead of plastic balloon." - Northeast RC, W3TYU'/3. . . . "First time in club history that FD was a complete success. Decided to gamble everything on low power and a good location at south tip of Miami Beach practically surrounded by salt water, Three DX-40s, one 310B and one Ranger assured continuous operation of three rigs. Generator was backed up by two spares which were never needed. S.w.r. meters on all antennas helped keep power into place it would do most good. Usual Florida rain came only after all antennas up and rigs operating. XYLs alternated between operating, logging and serving chow. One sad item: no one remembered to bring a camera," - Dade RC, W4NVU/4. .. "Great weather added to the enjoyment of all, although the aurora caused trouble to the boys trying to pull in that extra contact. A fine workout of our club-owned emergency equipment." - Livingston ARC, W2MO/2.... "Our site at Bull Run Mountain is near the place where the Civil War battle of the same name was fought." - ARC of Falls Church, W4PAY/4. . . . "Our new club call, which belonged to the late Cy Read, attracted much attention. OMs who couldn't believe their ears said 'W9AA???'" — Hamjesters RC, W9AA/9, . . "All three stations were getting out like crazy until early morning when the bands went out. Generator purred like a kitten and the weather was fine. Improved last year's score by 300 per cent." Mike & Key Club, K4GDL/4. . . . "We cussed something awful when two gas generators went out until we stopped to consider what Field Day is for, to put pressure on the weak spots. Spent ten hours getting a ten-meter beam 180 feet high and not one single contact. The band never opened up here." - Old Natchez ARC, W5KHB/5. . . . "The entire exercise was a great success, especially because of the many s.s.b. contacts made. No interruptions, not even a blown fuse. Good planning paid off. If only the bands could have been open." - Naval Air ARC, W4NEK/4... "No malfunction during the 24-hour period. Excellent coverage received in the local newspapers." - Lynchburg ARC, K4HEX/4. . . . "One FD Hink & Hink learned was to keep the gas can away from the starting battery's terminals. While filling the generator at 0200 we had the metal nozzle of the can resting on the filler pipe of the generator's gas tank. While setting the can down it accidentally touched the anode of the battery and shorted through the can nozzle to the generator, Sparks flew! Whew! The batteries were moved," — Chiburban Radio Mobileers, K9ATM/9. . . . "Suggest that scoring consideration, given on basis of

QST for

setup-time required, would help emphasize emergency aspect of FD." -- R Assn. of Western New York, W2PPY/2. "Best ever, absolutely no trouble of any kind. Began pitching tents, antennas, etc. a full week before, and tested all gear Friday and again Saturday, Tri-band quad was especially built for FD and tower used was a trailer-type erank-up TV outfit. Swell turnout, lots of food for 75 guests at two pienic meals. Planning paid off and we are better prepared for any emergency that might arise.' gomery County AREC, W9VWJ/9. . . . "Boy, did they all come back to our YL operators! We did very well under the new call and even doubled last year's score." - South Side RC, K2LAK/2. . . . "Very poor, Bad aurora wiped out phone completely and six out of seven available transmitters failed in one way or another." - Chicago ARC, W9CAF/9... "Low power of 50 watts or so will not compete in the lower bands any more - much different from 12 years ago. We received publicity in our local newspaper and TV coverage on Channels 4 and 9 in Oklahoma. - Enid ARC, W5HTK/5. . . . "Greatly aided by the cloudless night and near full moon when fueling the generator, also overhauling it at 0300 when it decided not to - K2SWI/2. . . . "First FD for us, all between 13 and 15 years of age. A scoutmaster lent us a tent and we had saved our money for food, gas, cokes, etc. Not much sleep but heavy on the eating and operating. Within 30 minutes after end of FD, everything was cleaned up and packed and we were on our way for a shower and some sleep." — Delaware Township High School RC, WZMBC/z... "Although our total was considerably less than previous ones, this year was one of training for the many young operators who almost wholly staffed our positions. Our club always uses FD as a chance for emergency practice inasmuch as we are the emergency communications group for the San Fernando Valley chapter of the American Red Cross. Our entire operations were recorded in 16-mm. sound motion pictures by a member who is a professional cameraman. San Fernando Valley RC, W68D/6. . . . "Most of our participants were newcomers to ham radio. We made many mistakes but nevertheless had a good time and profited considerably from the experience. Our location was unique; we were in an underground naval gun emplacement which has been abandoned since World War II. Our 15-meter a.m. position was 60 feet underground."—Air Force ROTC ARC, KP4FAE/KP4.... "HARC took along the Halifax e.d. 40-foot trailer, 10-kw. gas plant, and 60-foot portable tower, as well as club gear, for a full workout. This was a 100 per cent trailer operation, quite a change from the cosy cabins and cottages of former years!" - Halifax ARC, VE1FO/1. . . . "Push-to-talk or voice control very important, also comfortable headphones of the proper impedance." — Boot Hill ARC, WOPMW/0.... "Too much emphasis on liquid refreshment and not enough on ham radio at our setup, and wonder if other clubs keep as lousy a system of logs as we do." — Pioneer RC, WOBGG/O. . . . "For first time all rigs were checked out ahead and the rain was holding off. Everything seemed levely but when starting time came propagation went to pot (WWV was sending W-2) and every contact was a fight. It ate the heart right out of us for it's the second time this has happened in four years. We ate very well, probably the only factor that kept our morale up." - Detroit Metropolitan RC, W8WXN/8. . . "Importance of receipting for required FD information should be stressed. Some of the stations we worked did not wait, which caused loss of a few contacts due to missing information." — W1BY/1.... "We had trouble climbing a very high oak tree but after we got the 75-meter dipole up it worked fine. We didn't think the Windom would do well but we hooked Hawaii on it. Our army surplus generator. following two days of hard work on the motor, ran without a skip the whole period." — K4JGQ/4... "The aurora knocked out 14 Mc. for Stateside QSOs for nearly six hours during the night, 3.5 Mc, was hit somewhat and 7 Mc. seemed least affected but antenna feed problems held us down. Once these were licked the boys worked everything they heard, but it was too late to help our meager score to any sizable extent." - Mount Vernon ARC, KSEEN/8. . . . "Last year we had thunderstorms, year before band went dead, this year aurora. Maybe next year nature will cooperate." — South West Iowa AR Assn., KOGPV/0. . . . "Weather perfect, our Kohler ran like a watch and mosquitoes nil, but next year we'll check for high line noise before we select a site. Thanks to increased interest and cooperation our score was 50 per cent higher." — Wheaton Community RA, K9APM/9... The February 1958

QST ("A Three-Band Ground-Plane Antenna") job with 10-11-15-20 wire elements worked very well, even loaded on 40 meters. Please, phone stations announce your calls clearly so someone can understand them. Shades of T. O. M.!" - Grays Harbor ARC, W7TZ/7, . . . "Gang had a great time despite conditions. Ate up lots of groceries and drank lots of coffee and pop. Weather beautiful." - Green Bay Mike & Key Club, W91KY/9. . . . "A 'Helite' camping trailer was used for the shack with excellent results. The shelf makes a good operating table with plenty of room for equipment in the storage compartment. We find that when the generator is put in a hole in the ground or in a ravine the noise decreases very much." — WANE Television Gang, K9JKL/9. . . . "We had enough spare juice even to run the Mixmaster for the sourdough pancakes." - Electric City RC, W7ECA/7. . . . "Side-by-side operation is certainly difficult unless all cross-modulation and key clicks are eliminated." - Royue Valley ARC, W70EK/7. . "Lack of advance work on antennas forced too fast setting up so had some QRM from our own harmonics." - Terry County ARC, W5HPI/5. . . . "Fine fun. We combined a picnic with an easy-going FD for a change!" - Northern New Jersey R Assn., W2DAY/2. . . . "A poor showing due to the aurora and noisy bands. Also troubled with high s.w.r. on trap antennas on c.w. end of bands, causing fuses to blow and knocking out our rig. Went after a BC548-ARC5 to fill in but when it arrived the power supply was out of commission due to jolting around. Much time lost repairing same." — Elkhart ARC, K9HDH/9...."A 3-element beam for 15 sure paid off but the bands just weren't up to par." - Walnut Hill ARC, K4IMA/4. . . . "It is generally felt that, in spite of technical difficulties, more stations were worked than we can furnish proof of. We suspect that some log sheets were lost during several strong wind squalls that occurred."—Baltimore ARC, W3FT/3, . . . "Aurora caused negative results on all bands but 50 Mc. where we heard W4/5/6."—Marathon ARC, KžVKZ/2...."All gear was homebrew with exception of the BC669 and HQ120X. Some difficulty from motor-generator ignition on 6 meters but a good time was

Old Dominion Amateur Radio Club maintenance man heroically strives to tidy haywire maze behind W4VLW /4's 1A setup. His call, appropriately enough, is W4TV!!





Picturesque night scene at W3ISE 3 two-rig installation features (left to right) SWL, W3BFJ, W3JEJ, W3GYL and W3DJD.

had on our first FD." - W5ICE/4. . . . "Nice weather, temperature 75°, many visitors. Poor conditions but interesting demonstration for c.d. people interested in communications."— $RC\ de\ Quebee,\ VE2CQ/2.$..."Ops were prone to forget to log contacts properly, probably because they're away from their home environment. Never put up a tent broadside to the wind; manufacturer's claims don't hold when stacked against strong gusts."—St. Paul Mobile RC. WOREA/O. . . . "Equipment was set up and operated Friday night, all day Saturday up to beginning time, then throughout the entire 24 hours without a single breakdown. A 55-gaflon gas-drum-fed generator was never shut off. Hear from the generator was used to warm another 55-gallon drum of fresh water for hot showers." - Pompton Valley RC, W2OR/2. . . . "Following unsuccessful attempts to raise large mast sections, it was found to be easy and quick to raise one section at a time vertically while several hams steadied the guys. This doesn't require much foresight of course, but still might save a few shiny new beams next FD." - Staten Island AR Assn., W2CWW/2. . "Some of our old timers have decided to admit that 2 meters has finally arrived." - Manchester RC, W1KKS/1. . . . "6 and 2 paid off when the low-freq bands were poor." - Newport County RC, W1SYE/1. . . . "Please arrange to have the 10-meter band open next year." - Lake AR Assn., W4YKY/4. . . . "We don't have a brain in the club that can come up with a single suggestion to improve the event or the rules."—St. Louis ARC, KØLIR/Ø.... "Our four tents were set up in a treeless field and we used TV and push-up masts for antennas. Site ideal for picnics, fishing and swimming as well as FD. Generator started throwing oil after two hours but W3UGX came through with another to save the day."—Harrisburg RAC, W3ZEK/3. . . . "Aurora cut score in half." - Edison R.A. Assn., W8AW/8. . . . "Freak conditions resulted in more QSOs on 50 Mc. than on any other band. A fine pot-luck dinner was served by the XYLs noon Sunday." - Grand Rapids AR Assn., WSDC/8. . . . "We found t.r.-switches were useless for break-in — real good interference generators. S.w.r. bridges with diodes also can cause noise. Plans are being made for better antennas and layouts next year." Bloomington ARC, W9ARA/9, . . . "How about a multiplier of 100 for all transistor rigs? Low power and good antennas are the key to success."— KžODT/2.... good FD with no one hurt, lost, hungry or thirsty."— Gorgonio Pass ARC, K6QYF/6. . . . "Six-meter beam made for \$1.00 on the spot paid off well for our crystalcontrolled 6-meter boys. Be sure to disconnect electric fences within a 5-mile radius. They are real QRM-makers. - Shelby County RC, K9GVL/9. . . . "With three spare units on hand, for the first time no power failures were experienced."—North Penn ARC, W3BTN/3.... "Mobiles are valuable in c.d. work since they are completely independently-powered stations. To encourage more such activity, how about counting 1.5 points for each mobile worked?" - Fullerton RC, W6ULI/6 (Mobile activity is highly desirable, the more the better. But how could our checkers tell a mobile from a portable in a given log? -WIZDP). . . . "Fine publicity in the newspapers, Forty visitors signed our register and there were many others, including a group of city officials. All seemed impressed by

tent which housed two stations, cots and charcoal grills." Paterson C. D. Emergency Group, K2MKV/2. . . . "Score terrific considering conditions and fact that the 6 and 2 meter ops were unprepared for the aurora; no power, no c.w. men and no receivers to do much." — $Bedford\ RC$, KtGAY/t. . . . "As usual, the rain and lightning kept us from making many contacts. Our first try at s.s.b. was successful but c.w. reigned supreme as in the past with operators making more contacts per minute than on s.s.b. or a.m. We will lick mutual interference next year by using 500placement between positions," - Wheat Bell RC. KOBVX/O. . . . "Be sure the unterna is connected to the receiver when on 'receive'; our 20-phone position had no receiving antenna for the first four hours! Another pointer: don't overfeed the help - they get sleepy." - Valley ARC. W7HZ/7. . . . "For 400 and 80 c.w. we have 30-watt transmitters and receivers of minimum size and good efficiency copecially made for FD. Plate circuit efficiencies on the order of 70 per cent have been achieved. We hope to have more of this specialized gear available in the future." Watching Valley RC, W2KOJ/2, . . . "Four 40-foot crank-up towers were loaned to us by the local highway department. We strung 108-foot doublets between them fed with 450-ohm open-wire through Matchboxes. We are sure this gave us maximum effectiveness from our 30-watt power level, since our s.w.r. measured 1:1 on all bands! Our food committee served 16 of us a 12-lb, ham (pork, not amateur), two gallons of potato salad, an enormous quantity of eggs, bread, buns, baked beans, and uncountable amounts of pop, milk and coffee. A wonderful FD!" - Marietta ARC, K8HIL/8. . . . "Formerly we had difficulty with interference because the stations were so close together, so this year we took advantage of that 1000-foot rule to spread out. We still had QRM but much, much less. It was worthwhile stringing all that power cable, - Seneca RC, WSID/8. . . . "Big grass fire, seorched tent, fire department showed up, plenty excitement." North Peninsula Electronics Club, W6PMK/6. . . . "During aurora on 144 Mc. we heard WIAJR, WIFZJ, W2AMJ, W8MVN/8, W9KLR, WØSMJ. What a time for our 2-meter xmtr to be on the blink!" - Greeneville ARC, K4EWE/4. . . . "In addition to signal report and ARRL Section, how about exchanging calls of operators on key or microphone?" Houston ARC, W5DPA/5, . . . "The Modesto Naval Reserve Electronics Facility made available a 71/2-kw, generator, which was pulled to the site by a CAP jeep based at Castle AFB, Merced, Cal. The California State Forestry Service through its resident ranger reserved an area for our club. A Shell Oil distributor sold 50 gallons of gas to us at cost. A 50-cup electric automatic coffee maker was in constant use."— Turlock ARC, W6BXN/6.... "Weather stant use." balloon for 3.8-A3 was new kink. Brilliant aurora blanked out l.f. but helped 2, 6 and 10 meters." - Pioneer Valley RC, W1AEW/1. . . . "Erection and checkout of antennas the week before was a big factor in operational efficiency. 20-c.w. almost had a 50-foot tower to put the beam on but it buckled while going up. Fog that rolled in late Saturday raised beck with keys, shorting them out and causing some to be 'hot.' The XYLs did such a swell job on the chow that the cook tent was a very popular place." - West Valley

the extensive setup, and especially by the large graveyard

RC, K6DTA/6. . . . "More sideband used with moderate success. Weather excellent." — Tri-County Radio Assn., W2LI/2. . . . "Better antennas than last year but bands not good. Didn't get one wink of sleep but even so could not equal my 1957 Class-B score." — W3MSR/8. . . . "Operating techniques seem to be improving but one gripe: portables that don't sign portable as required." - W6DUS/6. "Usual problems were met and conquered. Generator broke down, bugs attempted to eat the ops, terrific QRM, ran out of people to work, repeat QSOs, etc., but this only added to the fun." -K5DRC/5..." A word to the wise: never try a Vee beam on FD. It may work well but the trouble and heartaches aren't worth it." - KzUTV/2. . . "FD has been my favorite activity since about 1935. Would a multiplier linked with time required to set up a portable station be in line with what we are trying to accomplish with FD? Might not this encourage us to have our gear ready to go in an emergency in a minimum of time? Say, one hour or less, complete installation; X 3; from one to four hours: \times 1½ or 2; over 4 hours: \times 1. Don't believe any change should be made without considerable thought, however, and above suggestion is no exception." — W7NQP/7..." Our 5763-5763-6146 rig at 25 watts was built especially for FD, takes five seconds to change bands. The 20-meter discone performed well enough to get 589 in KB6, and worked on 15 meters too. The 80-40 vertical raised no one until we found the coax shorted internally. The PE-75 power plant was a dog to start but just wouldn't quit once it got going. Watch out for next year's score without any breakdowns, I hope and pray!" year's score without any oreascowing, I nope and pray:—

K4LDR/4... "Temperature 31° and not prepared for the cool night. Brrrr."— W7GZN/7... "Crummy generator blew up at 0300 Sunday morning."— K\$AZJ/\$... "Now I know why a generator gives a multiplier of 3. The feller who promised us one withdrew his offer and we "Even though I am a Novice I like to build gear and that's why I had only two contacts in eleven months. But I decided to work FD. I rigged up storage batteries and vibrator supplies and a 7-Mc. peanut-whistle and also fixed up my receiver for external power. I put up a tent under a tree not too far from the house and with the help of my kid brother, set up the gear, I was planning to use a balloon or kite but I couldn't get helium and the kite wouldn't go up. Used two 6V6s straight through on 7.175 Me. for 10 watts into a pi-net. Glad to get my FD message off to SCM W2! UK." — W.Y2TNP/2. "Weather perfect but our spirits were dampened by the 'aurorific' signals. Wait till next year!" — R.A of Eric County, W2CO U/z. ... "Items in short supply were cube-taps for power

take-off, pencils, scratch paper, tent poles, can opener, matches, swim trunks, fly spray, ground rods, and large gas cans. Future need: precut center-fed dipoles for all bands." -- KØEUD/9. . . . We demand the following multipliers: (1) 2 for having to go into an unauthorized army area to steal a light bulb at midnight; (2) 1.5 because K6SAF swiped the light undetected; (3) 10 when our trusty generator, after giving us 140 volts all evening, went up over 180 v. and blew transformers, resistors, filaments, etc. According to ARRL's incorrect method of tabulating, our score comes out 444. According to our carrected method we made 13,320 points!"—K6SAF/6...."Bet I'm not in the cellar even with three QSOs, That FD message sure helps." - KöGEM/5, . . . "While FDing, I noticed a boat on Lake Martin, Ala., sending code with its running lights. Using a spotlight, a contact was made with K4UDI. Does this blinker QSO count in the score?"—W4HKK (Ha!—W1ZDP)...."Only complaints were that no one would take our message and there were not enough Novices active." — KN5QFL/5. . . . "For three years 1 have been on FD with 20 watts or less, this time with 15. Up to 3 P.M. Saturday everything went find! but then the high-powered boys got going. You hear a nice signal 'CQ FD,' zero your v.f.o., then a 250-watter slaps down on you and that's the end of that. The main purpose of the drill is not to see how much power one can run but to test out portable independently-powered equipment in the field. I request that ARRL make a rule that not more than 50 watts is the allowed input for all transmitters." — W6IAH/6. . . . "How about a multiplier for homebrew equipment?" - KN8HVV/8. . . . "All gear is homebrew, including the unmatched, unbalanced 4-element beam." --- K3AKR/3. . . . "Watched the wrestling on TV while the bands were dead." - VE4J W/4. . . . "Generally speaking the affair was enjoyable, weather was plosh and mosquitoes light." VE2NI/2. . . "Bands were terrible, Our two ops worked 24 straight hours and then collapsed." — K4DTI/4. . . . "After hiring a week-end baby sitter, this XYL-OM combination went to town on FD, and our first effort in W6-land was a revelation. No storms, no bugs, warm all day and cool all night, and local stations by the bucketful. The comic relief was provided by a stable nearby. Horses were running by every few minutes and getting tangled in our ground-wire counterpoise system. By Sunday P.M. we were one exhausted family!" -K6QIK/6... "Operating from the city dumps had its disadvantages and we had equipment failures, extremely heavy rains and a seven-hour drizzle, but a good time was had by all." — Miami Springs RC, K40SQ/4. . . . "We rolled out of the sack at 5 A.M. Saturday eager to call 'CQ FD.' Assembling at K6BRZ,

Right: The 50-Mc. position at K9WBT, '9, Ft. Sheridan (III).

Amateur Radio Club, was in this helicopter. (U. S. Army photo)


Below: Fresno Amateur Radio Club's two stations were in an emergency trailer and a surplus bus owned by W6DVL. Joining in W6TO/6 generator conference are (from left) W6DVL, K6ZMW, W6JPS, WV6AFW and K6VLG.





we piled into a station wagon and Buick and started the long trek to South Hawkins Peak, 7782 feet up in the Angeles National Forest. The monotony of the drive was broken by continuous 2-meter operation between the two vehicles. After five stops to retill boiling radiators on the road up we arrived at the top of the world and began erecting antennas, pitching tents and getting as comfortable as possible. The generator started all right but the output fluctuated from 90 to 125 volts. After the carburetor was cleaned, the darned thing ran like a charm for the full period. At 2:00 P.M. bedlam broke loose and our receivers on 2, 6 and 15 meters sounded like every ham in the U.S. was calling CQ. We made contacts feverishly, one extra man always ready to aid in logging when a band was hot. Finally at 2:00 P.M. peace again came to South Hawkins Peak. (The generator had run out of gas at precisely the right time.) We painfully dismantled the stuff and loaded up the ears for the long drive home. Needless to say, there was little mobile work on the trip back." - Collins Radio Co. ARC, K6BRZ/6, . . . "We were testing the gear two hours before starting when the generator quit after running five minutes, but W5YLP found that beach sand made good grinding compound for the valves and had it going fast. It ran 24 hours without further difficulty too. Brazoria County ARC, K5GOI/5. . . . "Excellent luck with weather, rigs and power. Only troubles were 20 closing down and a zooming s.w.r. on one skywire. Nevertheless we'll be back with bells on in 1959," — $K\bar{s}GHP/\delta$, . "Only advance preparation was the erecting of a 2-element 15-meter beam. We left town at 3:15 P.M. Saturday and got on the air at 4:45 after quite a tussle with the generator, a true approximation of emergency conditions. ARC, W7TRU/7. . . . "Preparations began in March and a lot of 'wind' went into the next few meetings. April 20 having been chosen as a date for a trial, committees were appointed to see to antennas, power supplies and other gear. April 20 dawned with a torrential downpour unexpected and unwanted but the hardiest members proceeded to the site and by evening had become thoroughly soaked by the elements and the FD spirit. Only one rig was operated but this small start was enough to point up to the need for future preparation, and the ragehews from a portable station were a new experience. The first trial was hashed over and a new date of May 18 set for a second attempt, with the object of smoothing out the rough spots. May 18 was beautiful, serving not only to gather operating

Radiomen at Albrook Air Force Base's KZ5AF KZ5 wound up second in the three-transmitter class with 9078 points, biggest score ever made in Canal Zone. (U.S.A.F. photo)



especience but as a picnic affair for the XYLs and Joes. A third total June 15 gave us additional familiarity with the equipment, but now the big day was at hand. The evening of June 27 we set up camp and got the wires up, and were fully ready when the first gear arrived at 0900 Saturday. By midmorning the tent was up, the genny placed and the power leads strung. One rig was on by noon and contacts were made to see that things were functioning. We entered the FD QRM making regular QSOs and as more fellows arrived with additional gear, the second xmtr became active, this allowing one rig to be on while the second stood by. All ops worked both phone and c.w., giving each an opportunity to learn where he could do the best. The hours ticked by with appalling swiftness until we reluctantly pulled the switches to finish our first real FD. A log check indicated an average of one contact each five minutes, short of the goal but long in experience gained. All felt the score could be substantially increased in a rerun. Although we had to take things down in a pouring rain, Field Day had proved our ability to set up and operate a station under emergency conditions. See you all next year!" — Beaverton Mike & Key Club, W7ZLC/7. . . . "Our station, licensed at the Des Moines County Civil Defense Training and Control Center, has access to city-owned c.d. equipment so our phone position employed their Valiant and SX-100 while c.w. used privately-owned gear. Most members are signed up for RACES and our plan is now being approved. A recently-acquired surplus USAF communications van served for our phone position with equipment temporarily installed. We intend to fix it up inside by installing operating tables, electrical wiring, antenna connections, etc. We also had a c.d. pick-up truck and a c.d. sedan at our disposal. The aurora display at 2300 ruined radio conditions and our score, but we bettered our 1957 effort by 75 contacts and got nice write-ups in the Burlington Hawk-eye Gazette." — lowa-Illinois ARC, KOLDN'O. . . . Each rig was in a separate 15-foot trailer house, and the entire area was lighted with three 150-watt spotlights from the beam mast. A tent was available for sleeping. Gulf of Mexico provided swimming and bathing, and fish were caught two at a time from trailer door while operating. French and American coffee was served. One op got wet when the air mattress on which he was sleeping was washed into the Gulf at high tide at 4:20 A.M."—Magic Valley R.4, W5LKJ/5... "Good time, good wx, good beer, no luck!"—Seymour ARC, W9DES/9. .. "This year I was to bring only 80, 40 and 20 meter folded dipoles and nothing else. At 1300 Saturday we arrived at the location near Hamilton, Ontario, and by 1400 were ready to hook up the skywires. Imagine my consternation when I realized I had left them home, 70 miles away. There was a bug, coax, gasoline, chairs, clothes, rubber boats, sleeping bag, blankets, food - everything but the antennas. Well, you have never seen a '54 Chevy move so fast. In 3% hours I was back with them. As an anticlimax they fell down twice before being successfully hung, so we didn't get going until 1800 hours. For this classic boner the gang bestowed on me the much despised 'Order of the Canary Brain.' VE3FT/3 for Blackheath Cold Beer & Hot Bun Soc. . . . "Most unusual experience was that there were no unusual experiences. Everything functioned smoothly for a change. First year we have used dipoles instead of long wires with amazing results. A 21-hour FD with just two ops is insane but we did it anyway." - W3EMD/3. . . . "Remember to take along a first-aid kit, pillows, bug repellent or spray, plenty of liquid refreshment, and enough gas to last the night. Gas stations, we discovered, and by 'Skyoo A.M.'' — W8SLR/8. . . . "What is meant by 'Skyoo Foolby'?" — K7.1.4 W. . . . "Brother, what QRM! By the way, how about a special multiplier for the 2500 sandwiches and 32,000 cups of coffee W4CFA made? Must be some kind of record."—Orlando RC. W4PLB/4.


-SCORES-

CLASS A

Class A stations are clubs and groups in the field. Scores are tabulated according to the number of transmitters operated simultaneously at each station. The ligures and letters following each call indicate the number of valid contacts, the power inputs used, the number of participants


at each station and the final score. The "power classification" used in computing the score is indicated by the letters A, B or C after the number of QSOs shown. A indicates power up to and including 30 watts (multiplier of 31; B indicates power over 30, up to and including 150 watts (multiplier of 2); C indicates over 150 watts (multiplier of 1).


	One Transmitter			
W5EKK/5	Manzano Mt. Moon-			
KH6RS/KH6 WØDKI,Ø	Shine & Rhombic Soc. Maui ARC American Red Cross of	685- 588-	A- 8- A-20-	6534 5517
	American Red Cross of St. Paul San Gabriel Valley RC.	409- 320-	A- 6- A-30- AB-24- B- 7-	$\frac{3906}{3105}$
W6QFK/6 W7OTV/7 K5GO1/5	Brazoria County ARC.	421- 464-	AB-24- B- 7-	3027 2940
	Hanny Hawaiians.	326-	A-10-	2934 2871
KH6LM/KH6 W5OIJ/5 W8DJN/8	(nonclub group) Bayshore RC	294- 317- 289-	A- 6- A-12-	2871 2853 2826
WØDEP Ø W4SUD 4	(nonclub group) (nonclub group) Owensboro ARC Lafayette ARC	268- 436-	A- 6- A- 4- B-31-	2637 2616
	Lafayette ARC	404- 245-	B-11-	2574
W6BLY.6 W7LHM/7 WØANV/Ø W6QWK.6 W3RVC/3	Lafayette ARC. Whittier Radio 50 Club (nonclub group) (nonclub group)	398-	A-10- B-10-	2430 2388 2331
WBQWK 6	(nonclub group)	259- 258-	A- 4- A- 6-	2322
W3RVC/3	Assn	357-	B-17-	2292
W4AC'A/4 W90NB/9 W9NWX, 9 W8FWQ/8 W7LRA.7 W8NCE/8 W4DLL.4 W7YEV/7 K8APE/8 W91/IT/9 W4EM/4 KH6AQL/KH6	Brevard RC	375- 225- 225-	B- 3- A- 4-	$\frac{2250}{2250}$
WØNWX.Ø W8FWO/8	nonclub group) Newton RC Brass Pounders ARC. Ittah ARC Tusco RC. (nonclub group)	213-	A-12- A- 6- A- 6-	$\frac{2250}{2142}$
W7LRA/7 W8NCE/8	Utah ARC	211- 210-	A- 6- A-18-	2124
W4DIJ.4	Kor Wort ARC	209- 208-	A- 4- A-10-	$\frac{2106}{2097}$
W7YEY/7	(nonclub group). Massillon ARC. Boulder ARC. (nonclub group)	208- 231-	A- 4- A-11- B-18-	2097 2079
WOIA Ø	Boulder ARC	318-	B-18-	2058 2040
W4EM/4	Mid-South AR Assn Hilo ARC Old Dominion ARC	315- 312- 199-	B- 3- B-21- A-35-	2022 2016
KH6AQL/KH6 K4VLW 4 W5USN/5 WØRT Ø W61FZ/6	Old Dominion ARC	310-	B-13-	2010
W5USN/5 WØRT/Ø	(nonclub group)	303- 280-	B- 9- AB- 6- B- 3-	1968 1953
W61FZ/6 WØGHZ/Ø	(nonelub group) (nonelub group) Richmond RC Des Moines Tech High	297-		1932
	RC. Albany ARC (nonclub group) Tupelo ARC Muskingum AR Assn Canton ARC Niagara Frontier DX Assn	292- 286-	B-13- B-21-	1926 1866
K4ICW/4 K6IUM/6 K5PEO/5	(nonclub group) Tupelo ARC	181- 278-	A- 4- B-17-	1854 1818
WRINS/8 WSRTR/8	Muskingum AR Assn., Canton ARC	300- 173-	B- 6- A-29-	1800 1782
K2FQ/2	Niagara Frontier DX	295~		1770
W7YK/7 W9NZ/9	Benson Polytechnic ARC	260- 190-	B- 7- B- 6- A-10-	1770 1710 1710
VESFT/3	Blackheath Cold Beer & Hot Bun Propagation			
METOLINE AT	Soc	161- 156-	A- 4- A- 5-	$\frac{1674}{1629}$
W5PIM/5 W7ZLC/7	(nonclub group) Beaverton Mike & Key	271-		1626
K9DVF/9	Club	154- 179-	B-12- A-11-	1811 1587
K9DVF/9 W4VOZ/4 W7JKB/7	(nonclub group)	239-	AB- 8- B- 7- AB- 3-	1584 1581
W2NLQ/2 W4DKT/4	(nonclub group)	205- 261-	B- 5-	1566 1566
W7JKB/7 W2NLQ/2 W4DKT/4 W6KSW/6 W1CQO/1 W4M1/4 VE2EE/2 K7AIA/7 W9EPT/9 K6DGL/5	Willimantic RC	235- 237-	AB-12-	1551
W4M1/4 VE2EE/2	Canadair Ltd. ARC	232- 144- 230-	B- 5- A- 5- B- 8-	$\frac{1542}{1539}$
K7AIA/7 W9EPT/9	Santiam RC	230- 144-	B- 8- A-13-	$\frac{1530}{1521}$
KØDGL/5	Harrison Emergency Communications Assn	225-	AB- 7-	1515
W2QW/2 K2SOL/2	Communications Assn Raritan Valley RC (nonclub group)	142- 248-	A- 4- AB- 5- A- 4-	1503 1497
K2SOL/2 W5OVX/5 W4AB/4 W8VQI/8	(nonclub group) Broward ARC	138- 218-	A- 4- B-20-	1467 1458
W8VQ1/8	(nonclub group) (nonclub group) (nonclub group) Broward ARC Buckeye Shortwave Ra- dio Assn Student Engineers RC Blossomland A RASSn	243-	B- 6- AB- 7-	1458
W6YR/6. W8MAI/8	Student Engineers RC. Blossomland AR Assn.	183- 213-	AB- 7- B-10-	1455 1434
KSBTP/8 W5NNI/5	Quaker Radio Assn Sabine Valley ARC	231- 229-		$\frac{1386}{1374}$
K5GHP/5 W4DPD/4 W2APH/2	(nonclub group) Lake Wales ARC	152- 199-	B- 8- A- 4- B-19-	1368 1344
W2APH 2		148-	A = 4-	1332
W2GSJ/2 W7VPA/7 W9CDO/9 W8SGT/8	Richland ARC	175- 219-	AB- 4- B- 8- BC-12-	1314 1314 1311
W8SGT/8	RA of Greater Syracuse Richland ARC Electron Club Central Buckeye AR			
Wølik,ø	Winone 196	135- 216-	C-11- B-12-	1305 1296
WØ11K/Ø K8CKU/8 W71XH/7 W9JMN/9	(nonclub group) Scottsdale ARC Oconto County AR	143- 179-	A- 6- B- 5-	$\frac{1287}{1224}$
	ASSR	177-	B- 6-	1212 1170
W2TIO/2 KØDEX/Ø	(nonclub group)	130- 192-	A- 9- B- 6-	1152
W2TIO/2 KØDEX/Ø W7TRU/7 W4WQT/4	(nonclub group) Harlo RC Tenn-Tucky ARC Cheraw RA League Wantagh RC	162- 161-	B- 8- AB- 8-	1134 1122
K4KGR/4 K2BCI/2	Cheraw RA League Wantagh RC	161- 99-	B-10- A-10-	1122
KSDXF/8 K9GBB/9		186-	B-12- A- 3-	1116 1116 1116
W8LT/8	(nonclub group) Military & ARC of Ohio State Univ	160-	AB- 7-	1113
W5DSZ/5	Caravan Club of Louisi-	159-	B-10-	1104
W7WUC/7	Catalina RC	157- 157-	B- 6- B- 5-	1092 1092
W9DFV/9	(nonclub group)	107-	11- 9-	11192




Plenty of swimming, sunning and sailing between QSOs at W1BB, 1, situated on the pier at the Winthrop (Mass.)
Yacht Club.

K9LFO/9 W8SYX/8 W2PET/2 W78O/7 K7AUO/7	(nonclub group) Six Meter Nomads (nonclub group) Albany ARC Tektronix Employees	95- 179- 132- 176-	A- 3- B-10- AB- 4- B- 7-	108 0 1074 1068 1056
K/AUO// W9MAK/9 W788F/7 KØITZ/Ø	(nonclub group) Butte ARC	174- 149- 147-	R- 9- R- 7- B-15-	1044 1044 1032
W4UHC/4 W1OP/1 W3GH/3 VEIDN/1 W4BOW/4	Nodaway Valley R Assn Auctent City ARC. Providence R Assn Wyoming Valley ARC Durtmouth ARC. Lakeland AR Soc. Sigar Peer Valley ARC Line Ridge ARC Firestone Band-Jammers RC Somers Hills RC.	147- 145- 113- 88- 98-	B- 7- B- 9- A- * A- 8- A- 6-	1032 1020 1017 1017 1017
W4BOW/4 KØMMA/Ø K4SGI/4 W4NYK/4 W6GED/6	Lakeland AR Soc	241- 167- 138- 162-	B-10- B- 7- B- 4- B-	1014 1002 978 972
159155111 (0)	mers RC Somerset Hills RC Rolla AR Assn Campus RC	133- 81- 157- 125- 125-	B- 4- A- 4- B- 4- AB- 5-	960 954 942 936
WØEDA/Ø WØYT/Ø VE2JB/2 KSJTC/8 W3PGA/3 WØYVY/Ø	Rolla AR Assn Campus RC (nonclub group) North Canton ARC Aero ARC. RC of Leavenworth Senior High School	100- 149- 148-	AB- 5- B- 3- A- 7- B	912 900 894 888
KØGDW/Ø K8INN/8 K5LRW/5	Acro Acc. Acro Acc. RC of Leavenworth Senior High School. Kaw Blue RC. Oshtemo Amat. Six Meter Club. Alamogordo ARC. (conclub ground)	122- 94- 94-	3-18- 1-3- 18-6-	846 846
K5LRW/5 W6MTW/6 W6IO/6 W6ZWY/6	State Univ of Inwa	140- 140- 140-	B- 9- B-16-	840 840 840
WØZWY/Ø K5NBD/5 K9HGX/9 W9ZTN/9 W7ROX/7 W4OWY/4	ARC Sioux Falis ARC Ruston RC Cenois AR Assu Allison ARC Gallatin ARC (nonclub group)	137- 137- 134- 129-	B- 8- B-20- B-15- B- 9-	822 822 804 774 768
W4OWV/4 W8GMP/8 WØBMM/Ø W3KYR/3	(nonclub group) Mumford High School ARC O.B.P. #1 ARC Boys' Club of St. Marys	101- 128- 127-	B- 4- B- 4-	768 768 762
W3KYR/3 VE2CO/2	AR Soc	81-	A- 4-	729
K2QD1/2 W9NG1/9 W8VHY/8 W8YKV/8 W8ODJ/8	(Froup. (nonclub group) Soriety R Operators (nonclub group) (nonclub group) Buckeye Shortwave R	56- 120- 220- 119- 119-	A- 3- B- 5- AC-15- B- 3- B- 8-	729 720 720 714 714
W7RQQ/7 K7AUV/7 W9PSD/9 W8SLR/8 W9TBY/9 KØEMR/Ø W3CDL/3	Assn. (nonclub) group. (nonclub group). Richmond AR Assn. (nonclub group). Neenuh Menasha ARC	113- 107- 107- 107- 209- 104-	B-15- B- 4- B- 4- B- 4- C- 7- B-10- B- 9-	678 642 642 642 624 624
W3CDL/3 WØZSJ/Ø W9LVC/9 W3EXW/3		79- 103- 77- 101- 98-	B- 5- B- 5- B- 6- B-11-	618 612 606
WIFKJ/I WSTQK/8 KØGVG/Ø	Builtimore Polytechnic Institute RC Mitchell RAC TVI RC Etns RC Crete ARC (nonclub group) Barry AR Assn Clinton ARC Midway RC Fremont AR Communication Engineers (nonclub group)	96- 70- 91- 157- 54- 53-	B- 4- B- 8- B C-14- A-14-	588 576 570 546 546 486 477
W9QAB/9 K8BXD/8 W6NAD/6 K9CUI/9	Midway RC. Fremont AR Communication Engineers. (nonclub group)	53- 51- 74-	A- 4- B- 4- C- 3-	459 444
K9CUI/9 WIFCE/1 K6VWF/6 W9LIT/9 WØRRP/Ø WØVLF/Ø	(nonelub group) (nonelub group) (nonelub group) Tri-State AR Soc. (nonelub group) Story County AREC.	69- 49- 65- 65-	C- 3- AB- 8- AB- 4- B- 5- B-10- AB-10-	426 414 393 390 390
wyvlr,y	story County AREC	37-	AB-10-	390






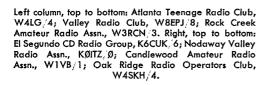


Left column, top to bottom: Hampton Roads Radio Club, K4UYT, 4; Seneca Radio Club, W8ID 8; Johnson County Radio Amateur Club, WØLPA Mobile; Cathay Amateur Radio Club, W6MFI, 6. Right, top to bottom: W7JKB 7; W5YFN 5; Muskingum Amateur Radio Assn., W8INS 8.








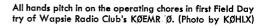
















				W5UAO/5	Pittsburg County ARC.	419-	B-11- 2514
		// .	illiant.	W5KGJ/5 W5LKJ/5	Fort Smith ARC	418- 412-	B- 8- 2508
				W3B1P/3	Magic Valley RA The DX Club Ford AR League	407-	B 2442
A. Carrier				W8ING/8 W9DKR/9		405- 308-	B-22- 2430 AB-20- 2412
A				K6TVQ/6 K2OML/2	(nonelub group)	238-	A- 6- 2367
				K2VTL/2	Raritan Bay RA Woodlawn RC Arizona ARC Kalamazoo ARC	259-	AB-12- 2340 A- 4- 2331
				W7IO/7 W8RYI/8	Arizona ARC	381-	R-12- 2304
				WØSIN/Ø	(nonclub group)	223- 373-	B- 6- 2238
				VÉ2CB/2 K2BBR/2	Oceanside AR Soc.	218- 215-	A-13- 2205 A- 8- 2160
			encus#	W9VT/9 W3QVW/3	(nonclub group) Oceanside AR Soc. Tri-Town ARC Friendship ARC (nonclub group) (nonclub group) (nonclub group)	435-	AB-31- 2157
				W5EMF/5	(nonclub group)	249- 226-	AB-25- 2154 AB- 6- 2130
annum in a said and a said				W5CCH/5 W3GAG/3	(nonclub group) Philadelphia Wireless	352-	B- 4- 2112
					Assn	207-	A-10- 2097
K8GJW/8 W7FIO/7	Cleveland VHF RC	64- B- 8- 63- B- 5-	384 378	K2KFJ/2 K5DLO/5	(nonclub group)	207- 322-	A- 5- 2088 B-10- 2082
K9BDI/9	Dallas ARC Lombard Six Meter	0a- D- 0-	910	K2CQG/2	Slide Mountain VHF		
	Emergency Radio Corps.	42- A- 6-	378	W9HRM/9	Slide Mountain VHE Club Milwaukee RAC	230- 244-	A- 5- 2070 AB-15- 2019
WØVEM/Ø	Corps. Albert Lea Area Spider			K6BUJ/6 K0APS/0	(nonclub group)	313-	AB 2016
WØWER/Ø	Newton ARC	27- AB- 8- 39- A-12-	$\frac{360}{351}$	W4PLB/4 W4OIX/4	Orlando RC	325-	BC-10- 1997 B- 9- 1950
W2UMI/2 W8EQ/8	Oswego County AR Assn	58- B- 6- 58- B-10-	$\frac{348}{348}$	KØDLE/Ø	Orlando RC Kinston AR Soc. Jayhawk AR Soc. Martinsville ARC	318- 308-	B- 9- 1908 AB-20- 1857
W7MRW/7	Lima Area ARC Newberg ARC Lower Yakima Valley	56- B- 8-	336	W9Z8K/9	Martinsville ARC	181-	A-15- 1854
W7BCZ/7		53- B	318	W4KEK/4 W9QWI/9	Ind. Mich. and Ohio	281-	B-25- 1848
K5BYA/5	(Donoluh group)	52- B- 7-	312		Peninsula ARC. Ind. Mich. and Ohio VHF Club & North- eastern Ind. RC.	283-	B-22- 1848
WØNQK.Ø W6QXF.6	Fairmont RC. Porterville ARC. Southern Alberta ARC.	50- B	312 300	W1LAS/1	Waternary ARC	381-	AC-18- 1833
VE6PF/6 K9CAH/9	Southern Alberta ARC,	48- B-10- 42- B	288 252	W3PSH/3 W2THO/2	Keystone ARC Walton Ham Group	208- 203-	AB- 6- 1830
VE5MA/5	(nonclub group)	40- B	240	W3FQR/3 K6KGK/6	Dit Happy Dash Hounds	304-	A- 6- 1827 B-10- 1824
VE3DBT/3 VE1IZ/1	(nonclub group)	25- A- 3- 66- B-10-	225 222	W9PSL/9	Pleasant Valley ARC (nonclub groups)	278- 271-	B- 7- 1818 B- 8- 1776
W8SZF/8 W4GQK/4	(nonclub group) Hillcrest YMCA Jr. RC : Cartersville ARC	200- B-12-	200	W8DPG/8 W5DNE/5	Forest City RC	259-	B- 8- 1776 AB-12- 1767
W9TGM/9	North Central Indiana	33- B- 3-	198		(nonclub groups). Forest City RC. Channel Communications Club.	291-	B-14- 1746
KØKYD/Ø		85- B-10- 24- B- 3-	$^{170}_{136}$	WØMOU/Ø K5GRG/5		263- 264-	B-14- 1746 B- 8- 1740 B- 3- 1734
WISAD/I	(nonclub group) Sullivan County RAC.	14- A- 4-	126 123	W3DVB/3	Lake Charles High School Short Skip RC Rappahannock Valley	285-	B-10- 1716
K9DXB/9 KN8ITD/8	(nonclub group)	41- () 19- B	114	W4KX/4	RC'(nonclub group)	255-	B-10- 1710
KN1DAI/1	Hampden County RA	13- AB- 3-	111	W4DXI/4 W4UN/4	(nonclub group)	259- 197-	B- 3- 1704 AB-20- 1701
K8BFF/8	St. Joseph High RC	12- A- 4-	108	W4UN/4 W3QZF/3	Anckson RC. Horseshoe RC. (nonclub group) Mercer County R Assn. Greene ARC. (nonclub group)	282-	B-18- 1692
K9EEC/9 KN8HAB/8	(nonclub group)	15- A- 5- 9- A- 7-	90 87	K2KIR/2 W8OAJ/3 W2QH/2	Mercer County R Assn.	254- 161-	B- 5- 1868 A-25- 1674
K4JEZ/4 KN6RQM/6	(nonclub group) Porterville ARC Novices	38- B- 3-	87 76 72	W2QH/2 K9NRN/9	Greene ARC	278- 159-	B- 6- 1668
KN5MHU/5	(nonelub group)	S- A- I- 25- B- 3-	50	K4FEF/4	(nonclub group) MacDill MARS Club Milford ARC	516-	A- 3- 1656 C-30- 1623
WICOL/I KIHDZ/I	(nonclub group) Witch City RC	4- A- 3- 4- A	36 36	W1WFB/1 W6BDE/6	Y LS OF SAB Francisco.	269- 211-	B-14- 1614 AB- 7- 1572
	ransmitters Operated Simult			KSAXF/8 WØUNT/Ø	Butler County VHF Assn Lawrence ARC	147-	A-14- 1566
K2FC/2		700- A-12-	6525	WHKG/l		172	AB-11- 1551 AB- 3- 1542
W3MFW/3	Elizabethtown Area Gang	593- A-11-		W5BTU/5 W4CN/4	Andrews County ARC AR Transmitting Soc.	232- 229-	B- 7- 1542 B-25- 1524
KP4WV/KP4		583- A-18-	5472 5418	W2JC/2		169-	A- 8- 1521
K2KGB/2 K6LDA/6	Night Owl Net Crescent Bay Emer- gency Net	577- A-11-	5418	W6HDO/6 W8VTD/8	Raysan RC. Warren AR Assn. Door County ARC. Sarasota AR Assn.	160- 248- 222-	AB-11- 1491 B- 8- 1488
W3ISE/3	gency Net	541- A-21- 507- A-10-	5094	W9A1Q/9 W41E/4	Door County ARC.	222- 221-	B- 7- 1482
W21Q/2 W6JVA/6	(nonclub group)	500- A-10-	4788 4725	W7YN/7		242-	B-11- 1476 B-13- 1452
W6JVA/6 WØRFU/Ø	(nonclub group)	138- A- 8-	4635 4272	K5QHI/5	Women Ham Operators of Texas	215-	B- 9- 1440
W9ERU/9	(nonclub group)	435- A- 6-	4140	W9VTI/9 W3GUR/3		159- 236-	A- 3- 1431
W4MN/4	Palmetto RAC	814- B-16-	40 77 3834	W6ASV/6	Pottstown AR Assn. Tulare County ARC	236-	B 1416 B-10- 1416
W2ODP/2 K4UYT/4	Hampton Roads RC	107- A-32-	3663 3576	W4KC/4 W3ZWZ/3	Fort Myers ARC North Pittsburgh Brass	206-	B- 6- 1392
W1VB/I	Candlewood AR Assn	568- B-16-	3558	.,, -	Poundars & Cum	163-	. T. F. 1070
W2COU/2 WA6AHM/6	RA of Erie County	3×7- A- 6-	3528 3483	K4AA/4	Beaters	198	AB- 5- 1353 AB-12- 1353
K4BMC/4 K6KDE/6	(nonclub group) &	576- B-16-	3456 3444	W4BFB/4 W4HHO/4	Mecklenburg AR Soc Charleston ARC	224- 196-	B 1334 B- 7- 1326
W4CVI/4	Suburban Colonels 5	568- B- 7- :	3408	W8VPV/8	Cuyahoga Falls RC	221-	B-18- 1326
W4ZV/4 WØWWA/Ø	Prairie Village Techage		3402	K5LZW/5	Women Ham Operators of Tarrant County	194-	B- 7- 1320
W3QJJ/3	RC Friendly AR Transmit-	413- AB- 9-	3375	W8LTZ/8	Gratiot County AR	194-	B-20- 1314
	ters Soc.	560- B-10-	3360	W3NAV/3	Assn. Coke Center RC Mobile Sixers RC	191-	B- 5- 1298
K4PFN/4 K4OSQ/4	Daytona Beach AR Assn & Miami Springs RC &	534- B-12- 522- B-15-	3354 3989	W9UDU/9	Racine Megacycle Club	180- ± 190-	AB-15- 1293 B-25- 1290
K5U8A/5	MARS Group	546- B- 4-	3282 3276	W9UDU/9 VE3CKV/3 WIECV/1	Algoma ARC	188-	B- 8- 1278
W6TO/6 WØLGG/Ø	Central Iowa ARC 5	315- A-10	3078 3069	WIHGE/I	Southington AR Assn (nonclub group) Albany Park ARC	196 136-	AB-12- 1227 A-14- 1224
W9REG/9 W5NS/5	Tippecanoe AR Assn	164- AB-12	2994 2988	W1HGE/1 K9CDI/9 K7CCH/7	Albany Park ARC Coos County RC	172- 171-	B- 6- 1182 B-12- 1176
W6SF. 6	Stockton ARC	169- B-12-	2964	W90U8/9	Kankakee Area R Soc Jasper High School RC.	195-	B- 9- 1170
KØJAD/Ø W2ODV/2	Bayonne CD ARC	185- B-15-	2940 2910	K5JGN/5 W3DJL/3	(nonclub group)	129- 166-	A- 8- 1161 AB- 4- 1152
KZ5JW/KZ5	Canal Zone AR Assn., . 4	ten 0.11	9010	K5PXP/5 W5KMK/5	Arkansas Valley ARC	166- 187-	B- 8- 1146
W5FQ/5 W3MKA/3	West Phila, R Assn		2874 2826	VE7SE/7	Galveston County ARC The Thirteen ARC	162-	B- 9- 1122
W7VE/7 W1DZV/1	Royal Order of Left-	133- B- 6-	2754	W6CU8/6 K6ER/6	East Bay ARC Sacramento ARC	98- 96-	A- 6- 1107 A-11- 1101
	Handed Chicken Pluck-	inen e o	1377114	W8NZ/S	Calhoiin Area RC		BC-25- 1101
K41VI/4	North Augusta-Belve-	279- A- 3-		W8ZHO/8	Muskegon Area AR Council	367-	C-30- 1101
KØLDN/Ø	dere RC	275- A-14- 450- B-22-	2700 2700 2682	KØBPR/Ø	Fairfield High School	182-	B-18- 1092
W9AB/9	Michigang ARC 2	298- A-11-	2682	K3AGN/3	Oxford Circle RC	153-	B-10- 1080
W3YIW/3 K8KLI/8	(nonclub group)	382- AB- 8-	2562 2520	K518Y/5 VE7A8M/7	Centa ARC Fraser Valley ARC	178- 130- 3	B- 3- 1068 AB-10- 1062

W9OYR/9 K3CSF/3 K9CAS/9	Mancorad RC	149- 174-	B- 7- B- 8-	1056 1044
	Glenbrook High School Electronics Club (nonclub group)	90- 147-	A- 7- B- 5-	$\frac{1035}{1032}$
K3AAF/3 WØUOX/Ø W5ABF/5 W99V/9	Electronies Club. (nonclub group). Redwood Falls ARC. Mineral Wells ARC. Sunrise RC. Metuchen Y RC. Rochester ARC. (nonclub group)	147- 314- 144- 123-	C-20- A-12-	$\frac{1020}{1014}$
W5ABI/5 W28V/2 W28V/2 W61QW/6 V61IM/1 W2ZRX/V01 V53HCD/3 K4DXZ/4 W51YN/5 K5JZZ/5 W9CFS/9 K4JRU/4	Metuchen Y RC Rochester ARC	39- 137-	AB-14- AB-10- B-28-	993 991 984
VEHM/I W2ZRX/VOI	(nonclub group) Pepperrell ARC	134-	B- 9- B-15-	954 942 942
K4DXZ/4 W5IYN/5	(nonclub group). Pepperrell ARC. Sarnia Clvil Defense. Valley ARC. Tyler ARC. (nonclub group). Point BA	157- 76- 126-	B- 5- A- 4- B-20-	909 90 6
K5JZZ/5 W9CFS/9	(nonclub group) Point RA.	151- 112- 141-	B- 5- AB-15- B- 7-	906 855 846
W3VV/3 W8KS/8	(noncius group) Point RA. Warner Robins ARC. McKean County RC. (nonclub group). Wethersfield High	140- 92-	B-12- A- 4-	840 828
W1FYF/1 K40FZ/4	Wethersfield High School ARC Edisto ARC	110- 135-	AB- 3- B- 5-	822 810
K2YKV/2 K6QEZ/6 VE2APX/2	Sensor ARC Edisto ARC Melody Hill ARC Sequoia ARC St. Johns RC Mt. Pleasant ARC	89- 107-	A- 5- B- 9-	801 792
W8PHU/8 K8ASM/8	Mt. Pleasant ARC (nonclub group)	84- 98- 56-	A- B-11- A- 5-	756 738 729 714
K2BJP/2 K5NCP/5	USNR Electronics	118-	A- 5- B- 5-	
K2ZOG/2	Facility	180- 116-	BC B- 6-	714 696
W3ZRB/3 WØERH/Ø W3CYU/3	Assn	113- 86-	B- 5- AB-10-	$\frac{678}{672}$
	gency R Assn, & Corry RC	111-	B-12-	666
W9AML/9 VE3SCD/3 W1EH/1	Central Illinois RC. Stratford ARC. South Lyme Beer, Chow-	197- 87-	B-12- BC-27- AB- 8-	657 657
	ger & Propagation	624-	C- 9- BC-13-	649
W9TWM/9 K9GUY/9 K2DUR/2	Kishwaukee RC. (nonelub group). Fulton ARC. Grant County RC.	194- 77- 66-	BC-13- B- 4- A- 7-	624 612
K9EAI/9 W7GJQ/7 W3CVE/3	Grant County RC (nonclub group)	54- 124- 54-	AB- 4- A- 4-	594 576 450
W3CVE/3 K2V8R/2 W8NC/8 K8DAA/8	District Heights RC Troy High ARC Sandusky Valley ARC	54- 51- 69-	AB- 9- AB- 3- B	441 426 414
K8DAA/8 VE6QE/6	(nonclub group). District Heights RC. Troy High ARC. Sandusky Valley ARC. Holland Area RC. Central Alberta Radio	44-	B-12-	414
K2ESM/2 VE3BEO/3 W8ZJJ/8	League	69- 66- 49-	B B- 5- AB-15-	$\frac{414}{396} \\ 327$
	(nonclub group) Kingston ARC Richmond ARC Shoshone County ARC Homesteader RC Windhams RC	42- 35-	B- 5- AB-15- AB- 6- A- 6-	$\frac{321}{315}$
KOCIU/O KIDJH/I W4NUN/4	Windhams RC Tarmetto ARC	50- 31- 135-	A- 5- B- 4-	300 279 270
W4NUN/4 YE6TP/6 K4YHB/4 W2WNA/2 K3CEZ/3 W2ZJ/2 W6CVJ/6 W1WQM/1 W8DVA/8 K9NBK/9 K9EOH/9	(nonclub group) Naples ARC	43- 152- 35-	AB- 3- BC- 7- B- 3-	267 252 210
K3CEZ/3 W2ZJ/2	Greenbelt AR Assn Elmira AR Assn	34~ 92-	B- 5- A-18-	204 184
WØCVJ/Ø WIWQM/I W8DVA/8	Tube & Shutter Club Port City ARC	26- 21- 16- 10-	B-10- AB-12-	156 147 144
24023,722,0	Homesteader RC. Windhams RC. Tarmetto ARC. (nonetub group). Naples ARC. Petham Bay RC. Greenbelt AR Assn. Elmira AR Assn. Tube & Shutter Club Port City ARC. Geneva AR Assn. Nafi ARC. Owen County ARC.	1-	A- 5- B- 3- B- 4-	60
Three W4FU/8	Obio Vellav AR Agen	ultanea 1081- 121 5-	usly A-15- AB-18-	9954
W4FU/8 KZ5AF/KZ5 W6MHM/6 W1EIA/1	(nonelub group) Bell Gardens AR Assn Connecticut Wireless	1215- 810-	AB-18- A-16-	9078 7515
	Assn Palomar RC	843- 775- 999-	AB-18- A- AB-21-	7506 6975 6849
W6NWG/6 W3TYU/3 W8CZM/8 W3NKF/3	Assu. Palomar RC. Northeast RC. West Park Radiops. Naval Research Lab. ARC.	999- 966-	AB-21- AB-39-	$6849 \\ 6645$
	ARCDade RC	707- 627-	A-11- A-20- A-27-	$6588 \\ 5904$
W4NVU/4 W6JU/6 W2MO/2 W6KA/6 W3OK/3	Dade RC. Crescenta Valley RC. Livingston ARC. Pasadena RC.	619- 717- 610-	AB-15-	5805 5766 5715
K6QEH/6	Delaware-Lehigh ARC. Delaware-Lehigh ARC. Hughes ARC. Aerojet RAC. Baton Rouge RAC. Mid-Island RC.	624- 594-	A- A-18-	5616 5571
K6CIZ/6 W5KC/5 W2UBW/2	Baton Rouge RAC Mid-Island RC York Road RC	668- 575- 543-	A-14- A-15- A-20-	5250 5175 5130
W3RDM/3 W48KH/4 W5IJO/5	Oak Ridge R Ops. Club.	539- 824-	A-20- B-40- AB- 8-	507B
W6IJK/6 W6IJK/6 W4PAY/4 W9AA/9 W3ATR/3 W1DMI/1	Oak Ridge R Ops. Club. (nonclub group). Aerojet ARC. ARC of Falls Church. Hamfesters RC.	527-	AB- 8- AB-16- AB-20- AB-12-	4944 4731 4731 4629
W9AA/9 W3ATR/3 W1DMI/1	Degeon tea	624- 703- 533-	AB-12- AB-11- AB-12-	4509 4446 4359
WACINEZA	Niagara RC Greensboro RC	451- 711-	A-20-	4322 4266
WIDDD/1 W5GU/5 K6CXI/6	Oklahoma City ARC Alexander Hamilton	553- 643-	AB-20-	4182 4164
K4GDL/4 W7REP/7 K6YJL/6	El Ray ARC. Niagara RC Greensboro RC. Blackstone Valley ARC Oklahoma City ARC. Alexander Hamilton High School RC. Mike & Key Club. Skapit ARC. RA Mobile Soc. Lockport AR Assn.	459- 600- 433-	A-14- AB-J0- A- 8-	$\frac{4131}{4128}$ $\frac{4128}{4122}$
K6YJL/6 K2KCE/2	RA Mobile Soc Lockport AR Assn	433- 630- 449-	A- 8- B-19- AB-30-	$\frac{4110}{4053}$
K2KCE/2 W4CVY/4 W4TRC/4 W5KHB/5	Kingsport ARC	650- 624- 591-	AB-30- B-31- B-29- AB-15-	4050 3900 3870
W41RC/4 W5KHB/5 W5MUZ/5 K4JVA/4 W4NEK/4 W5YM/5	South Mismi DC	400- 602-	A-15- B-22- AB-12-	3825 3792 3765
W5YM/5	Naval Air ARC	601- 627-	B-15-	3762

K6BRZ/6	Collins ARC	385-	A- 4-	3762
W2GLQ/2 W2GLO/2	Nutley ARC	385- 377-	A- 4- A-20- AB-23-	$\frac{3762}{3618}$
W2GLO/2 W6SNK/6	Levittown ARC	543-	AB-23-	3603
WODINE, O	ta Monica City Col-			
TTO CID TZ (O		373-	A-15-	3582
W2GBY/2 K5BJU/5	(nonclub group) Gulf Area YL AR Klub.	368- 559-	A- 5- B-10-	$\frac{3537}{3504}$
K4HEX/4	Lynchburg ARC	583-	B-36-	3498
W4MEG/4	Kyana RC.	551-	B-35-	3456
K4HEX/4 W4MEG/4 W8MAX/8 VE7ARV/7	Vancouver ARC	514- 478-	AB-15- AB-13-	$\frac{3402}{3375}$
W5PDO/5 W9STW/9 W5TSV/5 W6DWG/6	Los Alamos ARC	457-	AB-12- AB- 7- AB-15-	3366
W9STW/9	(nonelub group)	391-	AB- 7-	3360
W6DWG/6	Sylvania ARC	481- 342-	AB-10-	$\frac{3303}{3303}$
W7NTQ/7	Lewis County ARC		A-20- A-15-	3285
W5PAA/5	Lynchburg ARC Kyana RC Lorain County AR Assn Vancouver ARC Los Alamos ARC (nonclub group) Pampa ARC Sylvania ARC Lewis County ARC Aeronautical Center ARC	489-	AB-40-	3222
K9ATM/9 W5TAK/5 W6LZ/6 K7AAH/7 W2PPY/2	Chiburban R Mobileers	519-	AB- 4-	3222
W5TAK/5	Jackson ARC	412-	AB-18-	3159
W 01.22/0 K 7 Å A H /7	McChord ARC	467-	AB-19- AB-10-	3063 3063
W2PPY/2	R Assn. of Western N.Y.	442- 474-	AB-25-	3060
WØERG/Ø	Sioux City ARC	176-	AB-14-	3060
WØERG/Ø W3WJD/3 W8NCM/8 W4CB/4	Springfield ARC	489- 286-	B- 6-	$\frac{2934}{2817}$
W4CB/4	Danville ARC	377-	A-22- AB-10-	2763
W3VPR/3 W5CBW/5 W5FC/5	Anne Arundel RC	388- 364-	AB- 9-	2706
W5FC/5	Dailas ARC	401-	AB-13- B-30-	$\frac{2637}{2562}$
K6JDL/6	Mojave Desert ARC	259-	A- 9-	2556
K6JDL/6 K9WBT/9 W1JFK/1	Ft. Sheridan ARC	336-	AB-45-	$2523 \\ 2451$
K4JIY/4 W6UJ/6	Aiken ARC	366- 317-	AB- 8- AB-16-	2433
W6UJ/6	(nonclub group)	284-	AB- 4-	2403
W9VWJ/9	AREC! County	374-	B_ 6_	9261
K4WBG/4 W9M8G/9	(nonclub group)	369- 233-	B- 6-	$2394 \\ 2376 \\ 2322$
W9MSG/9 K5ISK/5	Chicago R Traffic Assn.	233-	A- 9-	2322
V910IV/9	Lewis Country ARC. Aeronautical Center ARC. Chiburban R Mobileers Jackson ARC. Poinsettla RC. McChord ARC. R Assn, of Western N.Y. Sloux City ARC. Delee ARC. Springfield ARC. Danville ARC. Arc. Arc. Arc. Arc. Arc. Arc. Arc. Arc	356-	B- 3-	2310
W6CBH/6	AR Assn BB Brain RC Quinebaug Valley RC	356- 254-	B- 3- A-12-	2286 2259
WIBRF/I	Quinebaug Valley RC	328- 297-	AB-12-	$\frac{2259}{2247}$
W15RF/1 W3NA/3 K2LAK/2 K2ADS/2 W9CAF/9 W5HTK/5	Quinebaug valley RC. (nonclub group) South Side RC. Rockaway Valley RC. Chicago ARC. Enid ARC. St. Petersburg ARC. Cranston AR Assn. (nonclub group)	303-	AB- 5- AB-15-	2232
K2AD8/2	Rockaway Valley RC	293-	AB-42-	$\frac{2214}{2157}$
W5HTK/5	Enid ARC	249- 358-	AB-15- B-16-	2157 2148
W4GAC/4 WIVXL/1 K1COV/1 K2TAZ/2	St. Petersburg ARC	356-	B-40-	2136 2115
WIVXL/1	Cranston AR Assn	260-	AB-18-	2115
K2TAZ/2	Morthorn Mosson A DC	229- 288-	A- AB-15-	$\frac{2061}{2046}$
K28W1/2	(nonclub group)	260-	AB- 5- AB-10-	2031
K2SW1/2 K8E1J/8 W1JT/1	(nonclub group) Wayne County ARC East Providence AR	246-	AB~10~	2013
VV 10 1 / 1.	Assn	302-	B-10-	2010
K2LSA/2	State Line RC	222-	A-15-	1998
W8MMI/8 W2MAU/2	Syracuse VHE Club	329- 288-	B-14- AB- 7-	1974 1944
WIEHEZI	ASSII, State Line RC, Niles ARC, Syracuse VHF Club, Pinhead Net, Pensacola ARC,	314-	D-11.	1884
K4ALI/4	Pensacola ARC,	314- 238-	B-15-	1884
K4ALI/4 K6EMN/6 W3RSC/3 W6MIX/6	Allband R Klub	266-	B-15- AB- 9- AB- 7-	1872 1845
W6MIX/6	El Dorado County ARC	279-	AB-12-	1845
W6MLK/6	Pinhead Net. Pensacola ARC. Pensacola ARC. Aliband R Klub. El Dorado County ARC High Frequency Amateur Mobile Soc. Vermillon County AR	290-	AB- 7-	1836
W9MJL/9	Vermillon County AR	302-	B-20-	1812
W2MBC/2	Delaware Township High School RC	229-	AB- 9-	1812 1809
W2MBC/2 W8RLT/8	Delaware Township High School RC Livonia RC. Livingston High School		B-20- AB- 9- AB-30-	
W2MBC/2 W8RLT/8 K2RKO/2	Delaware Township High School RC Livonia RC. Livingston High School	229-	AB- 9-	1809
W2MBC/2 W8RLT/8 K2RKO/2 W8AM/8	Delaware Township High School RC Livonia RC. Livingston High School RC. Coffee Dunkers of De-	229- 258- 199- 272-	AB- 9- AB-30- A	1809 1803 1791
W2MBC/2 W8RLT/8 K2RKO/2 W8AM/8 K5LRU/5 W7NBB/7	Delaware Township High School RC Livonia RC. Livingston High School RC. Coffee Dunkers of De-	229- 258- 199- 272- 564- 266-	AB- 9- AB-30- A B-10- BC-28- B-17-	1809 1803 1791
W2MBC/2 W8RLT/8 K2RKO/2 W8AM/8 K5LRU/5 W7NBR/7 W6SD/6	Delaware Township High School RC Livonia RC. Livingston High School RC. Coffee Dunkers of De-	229- 258- 199- 272- 564- 266- 241-	AB- 9- AB-30- A B-10- BC-28- B-17- AB-20-	1809 1803 1791 1782 1766 1746 1743
W2MBC/2 W8RLT/8 K2RKO/2 W8AM/8 K5LRU/5 W7NBR/7 W6SD/6	Delaware Township High School RC. Livonia RC Livingston High School RC. Coffee Dunkers of De- troft. Muskogee ARC Spokane RA. San Fernando Valley RC Hooster Hills Ham Club	229- 258- 199- 272- 564- 266- 241- 246-	AB- 9- AB-30- A B-10- BC-28- B-17- AB-20- AB-18-	1809 1803 1791 1782 1766 1746 1743 1740
W2MBC/2 W8RLT/8 K2RKO/2 W8AM/8 K5LRU/5 W7NBB/7	Delaware Township High School RC Livonia RC. Livingston High School RC. Coffee Dunkers of De-	229- 258- 199- 272- 564- 266- 241-	AB- 9- AB-30- A B-10- BC-28- B-17- AB-20-	1809 1803 1791 1782 1766 1746 1743

Halifax Amateur Radio Club, VE1FO/1 (VE1IF keying)





Chicago Suburban Radio Assn., W9SW/9

Cnicago	Suburban Kadio Assn.,	44 A2 A4 ' A
W2BVL/2 W8CRR/8 WØFLN/9	Nassau RC Scioto Valley ARC St. Louis University	246- AB- 8- 1722 260- B-20- 1710
	St. Louis University ARC. Kerrville RC. Genessee County RC. Alerrimack Valley ARC. Air Force ROTU ARC. Halitax ARC. Black Hills ARC. Middlesex ARC. Abliene ARC. Boot Hill ARC. Ploneer RC. Watnut Hills High School RC. Rock Hills ARC. noneulus group).	259- B- 7- 1704 279- AB-12- 1701
W5IU/5 W8ACW/8 W1NBN/1 KP4FAE/KP4	Genesee County RC	279- AB-12- 1701 283- B 1698
WINBN/1	Merrimack Valley ARC	212 AR - 1644
KP4FAE/KP4	Air Force ROTC ARC.	266- B-16- 1596
VEIFO/I WØIWE/Ø WIHEB/I	Black Hills ARC	150- A-14- 1593 150- A-22- 1575
WIHEB/1	Middlesex ARC	217- AB-11- 1566
WSQA/5 WOPMW/0	Root Hill ARC	260- B-21- 1560 230- B-15- 1530
WØBGG Ø	Pioneer RC	194- AB-18- 1518
W5QA/5 W5QA/5 W6PMW/6 W6BGG/6 W7SUI/7 W8QIH/8	(nonclub group)	
	School RC	179- AC- 4- 1482 202- A 1461 137- A- 3- 1458 226- AB-18- 1446
K4YTZ/4 K6HS/6 W1LAM/1	Rock Hills ARC	202- A 1461
WILAM/1	Bristol County R. Assu	137- A- 3- 1458 226- AB-18- 1446
K2GRE/2 W8WXN/8	(nonclub group). Bristol County R Assn Glen Cove RC Detroit Metropolitan	160- A-12- 1440
	Detroit Metropolitan	198- AB-10- 1437
W7ETO/7	Apple City RC.	214- B-12- 1434
WIBY/I	(nonclub group)	229- AB- 4- 1419 220- AC-11- 1410
W7ETO/7 W1BY/I W3FZC/3 W1RB/I	RC	
	Net	165- AB-20- 1383 230- B-20- 1380 212- AB-20- 1374
KØCTT/Ø W9GFD/9	Prairie ARC	230- B-20- 1380 212- AB-20- 1374 206- B-16- 1236
VE3DC/3	Hamilton ARC	206- B-16- 1236
W9GFD/9 VE3DC/3 W5ABB/5 W2SEX/2	Net Net Assn Air Capitol AR Assn Prairie ARC Hamilton ARC Del Rio ARC AR Assn. of the Tona-	201- B- 8- 1356
	wandas Walpole AR Assn Rahway High School RC Mid-Hudson RC	200- 13-20- 1350
W1YFA/1 K2MYY/2 W2H1P/2	Walpole AR Assn.	122- A- 3- 1323 169- AB-15- 1305 166- AB- 7- 1299 215- B- 3- 1290
W2H1P/2	Mid-Hudson RC	166- AB- 7- 1299
K4JGQ/4	(nonelub group)	215- B- 3- 1290 213- B 1278
KØDLS/Ø VE3SRC/3	Searhorough ARC	215- B- 3- 1290 213- B 1278 166- AB-11- 1269
KSEEN/S	Mt. Vernon ARC	210- B- 5- 1260
VE3YJ/3 W7HMK/7	Central Oregon PA	133- AB-10- 1242 171- AB-11- 1224
KSEEN/S VE3YJ/3 W7HMK/7 KØGPV/Ø	(nonclub group) (nonclub group) (nonclub group) Scarborough ARC Mt. Vernon ARC London ARC Central Oregon RA Southwest Iowa AR	
THE STATE OF		175- B-16- 1200 172- B-15- 1182
W6KJF/6	Far West RC	171- B- 8- 1176 182- AB-16- 1173
W6KJF/6 K2KED/2 W6BML/6	Burlington County RC.	182- AB-16- 1173
K9APM/9	Central Indiana Mobile RC Far West RC Burlington County RC Mt. Shasta ARC Wheaton Community RA	194- B-12- 1164
YYY 1 (1 Y) 1 1	Tidewater Mobile RC	168- B-11- 1158 297-ABC-16- 1146 168- AB-12- 1143
ATEGATON 29	South Shore ARC.	297-ABC-16- 1146 168AB-12- 1143
K3CSG/3	Abington ARC	120- A 1080
W71Z/7 W91KY/9	Grays Harbor ARC	154- De 16- 1074
	_Club.	167- AB-17- 1059
VE7BQ/7	(nonelub group)	152- AB- 4- 1044 114- A- 4- 1026
VETBQ/T KØHLA/Ø W2EB/2 W4BKT/4 W9EJC/9 WØUAN/Ø K3DBE/3 WØDRC/Ø K1HOA/1 K9JKL/9 W7ECA/7 W3ZIC/3	Club. Totem ARC. (nonclub group) Squaw Island ARC. Tri-County ARC. Miami County RC. (nonclub group)	113- A-10- 1017
W4BKT/4	Tri-County ARC	167- B- 9- 1002
WØUAN Ø	(nonclub group)	109≈ A-4- 981
K3DBE/3	Aliquippa Area RA Assn	154- B-12- 924
WODRC/O KIHOA/I	Reading & Wohurn RC	151- B- 9- 906 100- A- 7- 900
K9JKL/9	WANE Television Gang	173- AB- 4- 846
W7ECA/7	Flectric City RC	279- C-12- 837
	Miami County RC. (nonclub group). Aliquippa Area RA Assn Tri-State R Soc. Reading & Woburn RC. WANE Television Gang Electric City RC. Fort Venango Mike & Key Club. Valley RC. Van Wert ARC. Rogue Valley ARC. (nonclub group).	136- B-15- 816 111- AB- 6- 807
WSEPJ/8	Valley RC	111- AB- 6- 807 128- B 768 101- AB- 8- 762 83- A- 6- 747
W7ÔEK/7	Rogue Valley ARC	101- AB- 8- 762
W8EPJ/8 W8FY/8 W7OEK/7 W2IQT/2 W9BOM/9		83- A- 6- 747
	cations Soc	124- 8-12- 744
KØITK/Ø VE7WO/7	Three Rivers ARC	122- B-12- 732 97- B- 7- 732
W5HPI/5	Terry County ARC	124- B-12- 744 122- B-12- 732 97- B-7- 732 121- B-16- 726
K2YOU/2	Ulster County Mike &	
W1SGZ/1	cations Soc. Three Rivers ARC Point Grey ARC Terry County ARC Uister County Mike & Key Club Norwalk AREC.	85- AB-20- 675 112-ABC- 6- 669
• •		

KIBOS/I	Southwick CD Radio Group Northern New Jersey	74- A- 5- 666
W2DAY/2	Northern New Jersey Radio Assn. Elkhart ARC. Walnut Hill ARC. Avenel RC. MePherson ARC. Northwest St. Louis	47- A-10- 648 83-ABC-11- 630
K9HDH/9 K4IMA/4 K2IRC/2	Walnut Hill ARC	83-ABC-11- 630 230- AB- 4- 627 101- B- 6- 606
K41MA/4 K21BC/2 WØTWU/Ø KØAXU/Ø	McPherson ARC Northwest St. Louis	101- B- 6- 606 138-ABC- 3- 558
	Tehama County ARC.	88- B- 9- 528
K6KHZ/6 W3FT/3 W1ZLH/1	Middlehury Mike &	
WØZOU/Ø K8DDD/8	Key Club Blue Valley RC Detroit Mike & Key	121- AB 519 86- B- 7- 516
WIVTJ/I	Club (nonclub group)	82- B-15- 492 73- AB- 7- 483 76- B- 5- 456
K1AET/I K2VKZ/2	(nonclub group) Marathon ARC	76- B-5- 456 26- AB-15- 456
Walce/4	Kent County ARC	50- B- 6- 450 132- BC-14- 441 218- B-13- 436 110- A-14- 405
VE2CQ/2 WØEGG/Ø	RC of Quebec	218- B-13- 436 110- A-14- 405 41- B-6- 396
W1VTJ/1 K1AFT//1 K2VKZ/2 W51CE/4 W3HZW '3 W9DE8/9 VE2CQ/2 WØEGG/Ø WØWFD/Ø W3DUL/3 W2CWR/2	Coffeyville ARC Hazleton ARC	41- B- 6- 396 66- B-10- 396 49- AB-10- 369
W2CWR/2	Amateur VHF Institute	151- AB-10- 345
KØHND, Ø W2BMW/3 KN9IZK/9 WN6UKT/6 K9ELE/9	Windom AR Soc Tu-Boro RC	151- AB-10- 345 54- B-14- 324 82- A-15- 321 23- B-6- 288
WN6UKT/6	Tuolumne AR Soc	23- B- 6- 288 36- AB- 4- 258 92- B- 5- 234
K9ELE/9 VE2OB/2	St. Maurice Valley AR	39- B-12- 234
WA2AHY/2 WØREA/Ø	St. Paul Mobile RC	28- AB- 6- 195
	(nonclub group) Transmitters () perated Simi	
W2OYH/2	Morris RC	1100 1 21 11 001
W2OYH/2 W2OR/2 W9PC8/9	Pompton Valley RC York RC	
W6JBT/6 K6ACF/6	Citrus Belt ARC	922- A-10- 8523 931- A-15- 8379 777- AB-22- 6411 744- AB-15- 6372
W9PC8/9 W6JBT/6 K6ACF/6 W2CWW/2 W6LRT/6 W3NEW/3 W2OIC/2 K6LTA/6 W7AW/7 K2PQL/2 WSTO/8	York RC. Citrus Belt ARC. Rio Hondo RC. Staten Island AR Assn. North Bay AR Assn. Capitol Suburban RC. Larkfield ARC. Beachwood AR Klub	744- AB-15- 6372 804- AB-14- 5997
W3NEW/3 W2OIC/2	Capitol Suburban RC., Larkfield ARC.,,,,	901- B-15- 5556 776- AB-25- 5412 556- A- 6- 5229
K6LTA/6 W7AW/7	Reachwood AR Klub. West Seattle ARC	776- AB-25- 5412 556- A- 6- 5229 744- B-20- 4638 665- AB-20- 4485
K2PQL/2 W8TO/8	Rethpage ARC Columbus AR Assn	665- AB-20- 4485 632- AB-29- 4017
W4THM/4 W3JNQ/3	Bristol ARC	665- AB-29- 4485 632- AB-29- 4017 591- AB- 7- 4008 1063- BC-17- 3978 440- A-32- 3960 544- AB-28- 3792 599- B-17- 3744
W6AEX/6 K6SIR/6	Ramona RC	440- A-32- 3960 544- AB-28- 3792 599- B-17- 3744
W4HCB/4 W1KK8/1	Manchester RC	599- B-17- 3744 382- AB-42- 3507 549- AB-15- 3480
K2PQL/2 WXTO/8 W4THM/4 W3JNQ/3 W6AEX/6 K6SIR/6 W4HCB/4 W1KK8/1 W4HFH/4 K6CUK/8	Capitol Suburban RC. Larkfield ARC. Reachwood AR Kiub West Seattle ARC. Refhpage ARC. Columbus AR Assn. Bristol AR. Sec. of ARC. Refhpage ARC. Londing ARC. Reflect ARC. Refle	549- AB-15- 3480
W3KOU /3 W1SYE/1	(nonclub group) Newport County RC	475- AB-15- 3459 382- AB-25- 3339 534- B-22- 3204
W1SYE/1 W5MS/5 W4YKY/4	Group. (nonclub group). Newport County RC. Corpus Christi ARC. Lake AR Assn. Lancaster R Transmitting Soc.	382- AB-25- 3339 534- B-22- 3204 412-ABC-18- 3135 397- AB-38- 3069
W3AD/3	Lake AR ASSI. Lahcaster R Transmitting Soc. North Kitsup ARC Cathay ARC Cathay ARC Southern California VHF RC Outhern California VHF RC Outhing ARC Pitrstield RC Pitrstield RC Five Towns RC Atlanta Teenage RC St. Louis ARC Harrisburk RAC Atlanta Teenage RC St. Louis ARC St. Louis ARC Cathart ARC Stonoma County RAC Denver RC Edison RA Assin Quinte ARC Chicagoland Mobile RC Petersburk ARC Peters	329- AB-30- 3066
W7RGL/7 W6MFL/6 KØOKL/Ø K6HV/6	North Kitsap ARC	329- AB-30- 3066 365- AB-10- 3021 393- AB 2910 484- B-25- 2904
K6IIV/6	Southern California	484- B-25- 2904
W9DUP/9	DuPage RC	297- A- 8- 2898 286- A-12- 23018 279- A-16- 2736 443- B-20- 2652 406- AB-17- 2955 47- AB-17- 2955 487- AB-17- 2935 339- AB-14- 2418 334- AB-16- 2277 225- A-10- 2250 249- A-10- 2213 307- AB-10- 2193 319- AB-12- 2124
WIOSA/I	Pittsfield RC	443- B-20- 2652 406- AB-17- 2625
V E3A18/3 W108A/1 K9AVO/9 K2MQW/2 W41.G/4	Five Towns RC	286- A-12- 2808 279- A-15- 2736 443- B-20- 2652 410- AB-17- 2592 527- BC-35- 2505 389- AB-17- 2433 402- B-17- 2433
KØLTR. Ø	St. Louis ARC	527- BC-35- 2505 389- AB-17- 2433 403- B-44- 2418
W4MQN/4 VELAEP/I	Atlanta RC	403- B-44- 2418 334- AB-16- 2277 225- A-12- 2250
WELFJ/6 WOOTLØ	Sonoma County RAC	249- A-10- 2241 307- AB-10- 2193
W8AW/8 VE3BSO/3	Edison RA Assn	319- AB-12- 2124 329- AB-18- 2109
W9LCA/9 W4EFR/4	Chicagoland Mobile RC Petersburg ARC	292- AB- 8- 2085 313- B-20- 2028
W8TZO/8	Petersburg ARC Paducah ARC Class City VHF Club. Eastern Connecticut AR	313- B-20- 2028 314- AB-25- 1950 296- AB- 9- 1935
,	Assn. 20/9 RC.	305- AB-12- 1896
W88ZN/8 W8DC/8 W9ARA/9	20/9 RC Grand Rapids AR Assn, Bloomington ARC Monterey Bay RC RA Megacycle Soc. Pocono AR Klub Kennehoochee ARC	266- B- 8- 1746 284- B 1704 262- B-23- 1572
W6UC8/6	Monterey Bay RC	301- AB-10- 1556
W9ARA/9 W6UC8/6 K9CJU/9 W3LLR/3 W4BTI/4 W4HBB/4	Pocono AR Klub	
W4HBB/4	Pocono AR Klub Kennehoochee ARC Savannah ARC Nittany Valley ARC Decatur ARC Tuolumne AR Soc	246-ABC-11- 1386 218- B-15- 1308 212- AB-10- 1284
W4LEN/4 W6ALL/6	Decatur ARC Tuolumne AR Soc	187- B-20- 1272 208- B-18- 1248 189- AB- 9- 1245
W4HBB/4 W3SAY/3 W4LEN/4 W6ALL/6 K2ODT/2 K6QYF/6 W1MB/1	(nonclub group)	189- AB- 9- 1245 151- AB-15- 1239
W1MB/I W4MIK/4	Tuolumne AR Soc (nonelub group). San Gorgonio Pass ARC Satuit ARC Prince William County AREC. Ogran ARC Podun ARC Cogna RC Cod & Gorgonia RC ARASSA	159- AB-14- 1233
	Fort Wayne RC	254- BC- 6- 1221 199- B-12- 1194 172- B-37- 1182
W9UC/9 W7LAB/7 W1CLO/1 W1HQH/1	Podunk ARC	172- B-37- 1182 181- AB-15- 1158
	AR Assn	174- AB-21- 1149
VE1PF/1 K9ENM/9 W8FO/8	AR Assn St. Croix Vailey RC Pontine RC Toledo RC	94- A-10- 1134 132- AB-26- 1086 180- B-40- 1080
2-3-1		
		OST for

K6ENK/6 K9GVL/9 K8DAC/8	Camella Capital Chirps Shelby County RC Saginaw Valley AR	168- B- 7- 1008 166- B-15- 996
KIWAS/I	Northeastern liniv	163- B-10- 978
W6RHC/6 W2SZ/2	MARS Club. Golden Empire AR Soc. RPI RC.	146-ABC- 7- 924 103- AB-10- 912
WØZRT Ø	RPI RC. Central Dakota R Assn. Thumb ARC.	185-ABC-16- 858 143- B-13- 858
WSNAE/8 K2BKO/2 K2DVW/2	(nonclub group) Cowanesque Canisteo	127- B-10- 762 118- B- 9- 708
K2DIE/2 W88DW/8	AR Assn Wood County ARC Alamo Cleights ARC	93- AB-11- 645 90- B- 8- 540
K5PPZ/5 WØIBB/Ø W3CTG/3	Alamo Heights ARC (nonclub group)	90- B- 8- 540 74- A-10- 444 81- BC- 7- 399
W3CTG/3	Morristown High School	62- B- 8- 372
Fitte 2	Pransmitters Operated Simu	ltaneously
K6BAG/6 K6BF/6	Pacifico RC	1298- AB-10-11,823 1211- A-19-11,124
W6PMI/6	United RAC	1153- AB-20- 8754
W6PMI/6 W2YKQ/2 W3BTN/3 W6CX/6	North Penn ARU	892- AB-30- 5769
KSAIR/S	santa Barbara ARC United RAC. Lake Success RC. North Penn ARC. Mt. Diablo ARC. Wright-Patter on Communicators Club. Newport AR 1 oc.	
K611./6	Newport AR i oc.	555- A-52- 5220
K9AVE/9 W6ULL/6	Newport AR 1 oc	542- A-20- 5130 659- AB-12- 5106
WISKT/I	Radio Operators	624- AB-35- 4767
K6CVF/6 W5ABD/5 K2MKV/2	Radio Operators Bandspanners ARC Westside ARC Paterson CD Emergency	648- AB-14- 4593 705- B-16- 4380
	Group	DSO= D=10= 41/D
KIGAY/I	Bedford RC	669- B-10- 4164 565- AB-15- 3906 491- AB-20- 3834
W7YYE/7 K1GAY/1 K6FAV/6 K5AXA/5	Bedford RC	491- AB-20- 3834 526- AB-20- 3822
W2ZQ/2	Delaware valley R	554- AB-32- 3789 576- AB-19- 3756
K6OWL/6 VE3JJ/3	Assn. North Hills RC West Side RC of To-	
W6DGQ/6	Imperial Beach RC Montrose County ARC Confederate Signal Corps	375- A-18- 3600 538- AB- 6- 3525
KØHT Ø W4VTA/4	Montrose County ARC Confederate Signal Corps	538- AB- 6- 3525 350- A-17- 3150 485- B-10- 3072
W18EA/1 W3RQZ/3	Wilmington CD RC Philmont Mobile RC	419-ABC-14- 3051 431- AB-25- 2988
W311C/3 K5QHD/5	Cumberland Valley ARC Garland ARC	390- AB- 5- 2961 453- B-15- 2868
W6DGO/6 KØHT Ø W4VTA/4 W18EA/1 W3RQZ/3 W3HC/3 K5QHD/5 W1TKA/2 K5OCT/5 VE7EZ/7	Wilmington CD RC. Philmont Mobile RC. Cumberland Valley ARC Garland ARC. Stamford ARC. Stanford Short Wave	428- AB-21- 2865 389- B-11- 2484
VE7EZ/7	Victoria Short Wave	384- B-32- 2454
K6CKQ/6 W7DP:7 W1AQ/1	Club. Mt. View ARC. Walla Walla Valley RAC Assn. RA of Southern New England. Washington RC	232- A-10- 2313 342- B-16- 2202
	Assn. RA of Southern New England	303- AB-20- 2190
W3CAB/3 K6EAG/6	Washington RC	281- AB- 8- 2053 272- AB-12- 2040
WORZT O	Mississippi Valley RC.	310- B-16- 1860 261- AB-10- 1782
WIGES/I	North Shore R Assn	234- AB-14- 1689
KØBVX/Ø	Wheat Belt RC	240- A-15- 1551 237- B-24- 1422 200- AB-11- 1386
KBEAG/6 WØRZT/Ø WØPML/6 WIGES/1 WORS/1 KØBVX/Ø W4NPT/4 KL7AA/KL7 W3UEN/3	New England. Washington RC. Hayward RC. Mississippi Valley RC. Santa Maria RC. North Shore R Assn. Stratford ARC. Wheat Belt RC. Factulant ARC. Anchorage ARC. Washington County ARC.	190- B-10- 1290
		215-ABC 1245 202- B-16- 1212
WØEQU/Ø W8EMG/8 WIVPU/I	Blennerhassett ARC Shelton Emergency R	175- AB 1077
W1BIM/1	Central Massachusetts	140- AB-16- 915
KSATI/8	AR Assn Tri-County AR Assn	136-ABC- 9- 843 109- AB-14- 666
	ransmitters Operated Simu	ltaneously
K2AA/2	South Jersey R Assn	1474- A-80-13,401 1163- A-41-10,467
K2AA/2 W7HZ/7 W2KOJ/2 W9SW/9	South Jersey R Assn Valley ARC Watchung Valley RC Chicago Suburban R	1163- A-41-10,467 969- A-42- 8946
	Assn.	736- A-45- 6849
W9SWQ/9 K6AGF/6	Assn. Four Lakes ARC. Tri-County AR Assn. Honolulu ARC.	607- A-50- 5688 602- A-35- 5418
KH6WO/KП6 W2DB/1	Westchester AR Assn.	797- B-23- 4944 709- B-29- 4254
W2DB/1 W8OLO/8 W2U8/2	Tri-County AR Assn., Honolulu ARC., Westchester AR Assn., Gentile MARS Group., Suffolk County RC., Hartford County AR Assn.	648- AB-42- 4137 620- B-21- 3720
WINEM/I	Assn.	355- A- 6- 3420 391- AB-20- 3309
WIMHL/I KSHIL/S	Assn. Waltham AR Assn. Marietta ARC. Seneca RC. Guelph ARC.	344- A-16- 3096
WSID/8 VE3ZM/3		162- AB-25- 2976 315- AB-22- 2739 446- B-35- 2676
W8RNF/8 W8OCK/8 K1BC1/1	Lake-Geauga ARC Central Michigan ARC	446- B-35- 2676 439- B-20- 2634
KIBCI/I W3PIQ/3	Central Michigan ARC CQ RC South Hills Brass Pound-	378- AB-39- 2559
K4GVV/4	Panama City ARC	337- AH-25- 2409
K4GVV/4 W3BN/3 W3CTC/3		361- B-20- 2166
W8WNK/8 W9DUA/9	Sangamon Valley RC.,	304- B-21- 1974 305- AB-30- 1857 351- BC-33- 1761
W9BA/9 K4VLY/4	Morganton ARC	
W9BA/9 W9BA/9 K4VLY/4 VE6NQ/6 W7KYC/7 W7GUX/7	Calgary AR Assn Portland ARC Sheridan RA League	181- AB- 9- 1278 203- AB-25- 1221
	Sheridan RA League Transmitters Operated Simi	20- B- 8- 120
W2VDJ/2	Lakeland AR Assn	1368- A-18-12,537
W2GTD/2	Ridgewood RC	1177- A-14-10,818



Wright-Patterson Communicators Club, K8AIR/8

W7DK/7	RC of Tacoma	930-	A-41- 8595
W5CF/5	Kilocycle Club	914-	B-19- 5658
K6BTR/6	Mountain View ARC	724 - 358-	AB-14- 5352
W6PW/6	San Francisco RC	358-	AB-31- 5343
W1ECO/1	Sub Sig ARC	533-	A-43- 5022
W6OTX/6	Palo Alto AR Assn,	601-	AB-20- 4944
WIGLA/I	Framingham RC	535-	A 4815
W4EOH/4	Jefferson County AREC	576-	AB-28- 4680
W6PMK/6	North Peninsula Elec-	200	1 10 1574
W6WWJ/6	South County AR Soc.	506- 617	A=13- 4554 AB-25- 4397
W6LMN/6	San Mateo RC	551-	AB-30- 4149
W3CWD/3	Antietam R Assn	424-	AB-15- 4026
W4MOE/4	Asheville ARC	526-	B-17- 3306
W8DZK/8	Ft. Hamilton AR Assn.	650-	A-13- 1950
K6DB8/6	Convair RAC	349-	BC-12- 1863
K4EWE/4	Greeneville ARC	252-	AB-13- 1524
W3LDV/3	Anthracite Wireless		
	Assu	237-	C- 7- 786
Eight '	Transmitters Operated Sim	ultaneo	ustu
W2J1O/2		1952-	
W6UW/6	Fordbam RC Santa Clara County AR	189%-	A-52~17,793
WOO W/O	Agen Cara County Art	1186-	AB-30- 8682
W5DPA/5	Assn Houston ARC	853-	AB-35- 5979
K6QZJ/6	Riverside County AR	(3.10-	AD-00- 0010
	Assn	470-	A-26- 4455
W6BXN/6	Turlock ARC	662-	AB-25- 4119
W1AEW/1	Pioneer Valley RC	435-	AB-35- 3285
Nine '	Transmitters () per uted Sim	ultanen	มงไท
WIOC/I	Concord Brasspounders	1656-	
W6TOI/6	Downey ARC	1166-	A-25-14,904 AB-26- 8607
W7NCW/7	Lower Columbia AD	1100-	W13-50- 0001
	Assn	807-	AB-27- 5943
W9UVI/9	Peorla Area ARC	329-	A-28- 2961
	ransmitters Operated Simu		
and the second second			
WØGM/Ø	Cedar Valley ARC	396-	AB-40- 2640
Eleren	Transmitters Operated Sim	ultaneo	usty
W2G8A/2	Garden State AR Assn.	2590-	A-43-23,553
W58C/5	San Antonio RC	2099-	AB-35-16,050
K6DTA/6	San Antonio RC West Valley RC	1629-	A-42-14,796
W3RCN/3	Rock Creek AR Assn	1143-	A-75-10,584
W9RK/9	Northwest ARC	1101-	A-33-10, 134
VE3NAR/3	Nortown ARC	733-	AB-42- 4740
W3GV/3	R Assn, of Erie	381-	AB-35- 3126
Twelre	Transmitters Operated Sin	ultane	oustu
W2L1/2	Tri-County P Agen	2064-	A-56-18.711
K6EA/6	Tri-County R Assn Associated RA of Long	#00x-	2-(n)-10,111
	Beach	1690-	AB-62-11.859
Thdutaan	Transmitters Operated Si		
W6UF/6	Eimae Gang RC	2449-2	ABC-65-12,786

CLASS B

Grouped in this listing are the scores of portable stations manned by one or two operators. Where two persons participated, the call of the other operator (if known) is given below that of the amateur whose call was used. Figures following the calls indicate number of contacts, power and final score.

One Transmitter W61NK/6 \400- B-2	2400
KOGOTO	540 0
W6AWP323- A-4725 KN2LFK/2 .142- A-2	one
K6Q1K/6 (294- A-3969 K2TXD) 142- A-2	300
	2-22-2
W3MSR/8402- A-3843 W8EOP223- A-2	2204
W2JBQ/2 (228- A-3416 W5YFN/5)369- B-2	991.4
W2FBA K7ANM K7ANM	4 1 1
W6DU8/6)319- A-3096 W9YYG/9)220- A-9	2005
W7KSE (W9UBI (220 A 2	1200
K4KUZ/4 (383- B-2448 W5NXE/5) 218- A-2	107
K4OHG W5RMH) 218- A-2	101
K5DRC/5 242- A-2403 K9IBB/91238- A-2	2142
K5ATD W3TLN/4153- A-2	



Lakeland Amateur Radio Assn., W2VDJ/2

K2UTY/2)204- A-2061	W7UNV/7 }133- B- 798
WV2AKK } 204- A-2061 W7CAF/72 331- B-1986	WTTAZ)
W7NQP/72170- A-1755	W10JR/134- A- 797 W3FIM/3259- A- 797
	W8EWT/82131- B- 792
K5BFE279- B-1674	WEIVNIA)
K5KBS/5182- A-1638	K6MZZ (87- B- 756
W5VC/5 1269- B-1614	K9AXD/9127- B- 762
K5EMA	
K4LDR/4 \171- A-1539	K6ALJ/955- A- 738 W10EO/1217- B- 702
W4WHK / R-1000	W10EO/12117- B- 702 K6VDG/651- A- 689
W31VW 1.248- B-1488	KØIBW/Ø288- B- 672
W3JYW / 81- A-1431	W90MT/92, 112- B- 678
W90HU81- A-1431	K9HAA/9 \ 100 411 670
W8SKU/8 1156- A-1404	
KSCCV	K4KAK/42111- B- 666
K2DRN/2 1 152-AB-1380	W7GVV/7 W7PIK110- B- 660
K2RUU (
	VEITV/I \109- B- 654
KØAQO }213- B-1278	
W3EEB/3 140- A-1260	W8JXU/8 72- A- 648
W3DQZ	K2SOW/2 \46- B- 639
WØKRD/Ø2184- B-1254	W2TGR
K2MBU/2 \66- A-1229	W1UWU/1 }70- A- 630
W6MBN/6 \ 107-AB-1101	WIEDUT J
W6MVQ193-AB-1191	K2RDJ/2 \46- A- 621
K2SF8/22107- B-1188	K5MIA/52,102- B- 612
W5VVF/5130- A-1170	Traccity in 1
K2PGC/2165- B-1140	K6EDE \62- A- 558
K2PSR	W7VCB/792- B- 552
W2TXU/2126- A-1134 W80EQ/8 ³ 155- B-1080	K4DVM/491- B- 546
APADD (A)	WISMO/1,,60- A- 540
WØTKX \95- A-1080	K8DKU/889- B- 534
W6NKR/6 173- B-1038	37T20T2/337 /0 1
ROZPE	VE3CIR13- A- 513
WØWIE/Ø250- A-1026	K2AZJ/2)56- A- 504
W5ECS 170- B-1020	K2VXA
1.7013 TEXT /Q)	W8FNI/82153-AB- 503
K6JLR 113- A-1017	W7AGE/736- A- 486
W7GU8/787- A-1008	K4EIE/454- B- 471
WIDIW	W9TRF/9250- B- 450
W9KZM/9) 131- B- 942	K6MID/633- A- 446
Wall	W2CGK/24148- A- 444
VE2AKX/2 VE2AVF130- B- 930	KRSAT/R 1
	WA6ADL 74- B- 444
K7AWP \76- A- 909	W7FTD/7)
W8HUP/867- A- 905	W7FSP \69- B- 414
K2KGJ/2100- A- 900	KØEKA/Ø)44- A- 396
K28Y8/2119-AB- 900	KØDVO 14+- A- 396
K2HVI (150- B- 900	W3YNC/342- A- 378
W7GRA150- B- 900	W4FLX/463- B- 378
K6YEA/62,98- A- 882	W6EUH/7185- B- 370
W4RWM/435- A- 810	WN2TNP/21-A-351
W7UPS/7 \ 269- C- 807	W9CHD/9 57- B- 342
W7VIU }Zoo	K9DSE 3/- B- 342

CLUB AGGREGATE MOBILE SCORES

Westpark Radiops
Radio Amateur Mobile Society of Sacramento14,278 Associated Radio Amateurs of Long Beach12,424
Phil-Mont Mobile Radio Club (Penna.)
Norwalk Amateur Radio Club (Calif.)
Mobile Amateur Radio Club of South Bend1634 Denver Radio Club
Atlanta Radio Club
Connecticut Wireless Assn
Coffee Dunkers of Detroit
Central Queens Radio Club
Shelby County Radio Club (Ind.)

W6CIS/6134-	8- 318	WIEZM/I)	
WOANE 02 102-	C= 306	WILCI 30-	B- 60
KØMZN/Ø }33-	4 207	K6ZWB/6 1	
KØIFC /33-	A- 297	W6YND6-	
KL7COJ/KL7 1 to		K7BAH/7214-	A- 42
		WN2RZK/24-	B- 36
W2UJ8/230-		W8Q1W/85-	
W10AK/113-		KN8IPL/810-	A- 30 C- 18
K5GFM/5 K5LTO3-	A = 252	W5CIN/56-	C- 18
K2UVL/2283-	A = 930	Two Transmitte	re
WN6NOK/6241-		WEDGO /E \	
W9FCC/92 38-		K5DGT (370-	A - 3330
W11WK/1275-		K6HGF/6) ont_	A-2880
KN5QFL/5)	1 005	MOUNT	A***200U
KN5QJR25~		VE2N1/2 1 269-	1-2616
K6DXA/636-		VEZBN (
K5HWY/5,141-	C- 166	K4DTI/42256-	
K2VAB/270-	B- 140	W3EAN/32251-	B-1506
THE PART A TT 10 S		K2TJM/2 \91-	A-1044
W6EA10-	A- 135		
KN8HVV/8215-		K4JXL/4si-	B- 486
W5QNT/520-		WØBYC/Ø68-	B- 408
K6TIP/638-			
K3AKR/346-		VE3DSA/352-	A- 158
VE4JW/42,13-		WSELE/8)15-	
K2UUT/222~	A= 66	K8AQP (15-	A- 45

CLASS C

Grouped in this tabulation are the scores of entrants in the mobile class. Figures following the call indicate number of contacts, power and final score.

of contacts, power and final s	core.
One Transmitter	1/0/147 /07 102 LD e02
W8PVC/8280- A-5036	K9CAZ/97103-AB- 693 W3HAU/324- A- 675
	K6YMT/650- A- 675
W8GMK/894- A-2525	K6HYC/623- A- 618
W8OHA/894- A-2525	W3BBB/322- A- 635
W8QAV/8S0- A-2336	W6ENR/647- A- 635 K6MQO/622- A- 635
WSGMK/8 94 A-3225 WSGMK/8 94 A-2525 WSGMK/8 94 A-2525 WSQAV/8 S0 A-2336 WSGMV/8 50 A-2336 WSGMW/8 75 A-2268 WSGMW/8 75 A-2268 WSGMW/8 74 A-2255 WSGMW/8 74 A-2251 WSGMW/8 66 A-2 47 WSGMW/8 66 A-2 47 WSGMW/8 66 A-2 47 WSGMW/8 66 A-2 43 WGMP/8 66 A-2 43 WGMP/8 66 A-2 23 WGMP/8 66 A-2 23 WSGMW/8 64 A-2 120	W3QQH/321- A- 621
W8OXG/8 74- A-2255	W3UZF/320- A- 608
W8NYX/870- A-2201	W3UZF/320- A- 608 W6QPX/620- A- 608
W8PVA/868- A-2174	K6BJU/620- A- 608
W80X1/866- A-2147	W7HOE/710- B- 585
MODAE O 85 A 3122	W3HQJ/318- A- 581 K4AJI/443- A- 581
W8WZ8/8 65- 4-2133	W3MHR/317- A- 587
WØLPA Ø 221-AB-2124	W6IQF/6, 42- A- 567
W8AGA/864- A-2120	K6JNV/613- A- 567
W8BDZ/864- A-2120	W4188/437- B- 558
W8BUQ/864- A-2120	W6VHT/615- A- 540 W9TWA/940- A- 540
W8CZM/8 64- A-2120	W3FDJ/314- A- 527
W8FKB/864- A-2120	K6SWZ, 614- A- 527
W8GHO/864- A-2120	W3DSG/313- A- 513
W8NGY/864- A-2120	W9TIL/938- A- 513
W8NMA/864- A-2120	W91NF/9584- B- 504 W6ZVD/636- A- 486
W8NOX/864- A-2120 W8DIU/864- A-2120	W3ILD/327- B- 468
W8PZR/861- A-2120	W314K1/37- A- 432
W8QY8/864- A-2120 W8UZJ/864- A-2120	W1IGG/16- A- 419
W8UZJ/864- A-2120	W1BDI/15- A- 405
W8VUI/8	W3IVD/34- A- 392 W3SAA/34- A- 392
W8ZJQ/8i- A-2120	K6MWV/64- A- 392
KSCLH/861- A-2120	K6MWV 64- A- 392 W0PB 62 A- 365
W3VXN/3107- A-1782	W3GOQ/31- A- 351 W3GOV/31- A- 351
W3CNO/398- A-1661 W6GTG/6x1- A-1431	W3GOV/31- A- 351
W8NZI/865- B-1422	W3JX1/31- A- 351 W3JX8/31- A- 351
W6GGW/673- A-1324	W3ZHE/31- A- 351
K6EWH 667- A-1242	K3DBP/31- A- 351
W6OPY/666- A-1229	W6KT8/625- A- 338
K6VUZ 6 60- A-1148	WØKAI Ø 7- B- 288
K6OOP./684- A-1134 W3HA8/352- A-1040	KN6SES/620- A- 270 W5FIX/527- B- 243
W6BRT/621- A- 972	KN6LFO/617- A- 230
W6QHP/647- A- 972	W4FYH/415- A- 203
WØFUH, Ø8 80- B- 945	K6ZGI/615- A- 203
W6GAU/612- A- 864 W6BTP/663- A- 851	W6GEB/612~ A- 162 W9AYU/912~ A- 162
W6KQI/611- A- 851	W9AYU/912- A- 162 W9MYI/912- A- 162
W6GKM/69- A- 824	W9MY1/912- A- 162 W1WUR/117- B- 153
W3YFV/335- A- 810	W9BRM/911- A- 149
W6MRU/6,8- A- 810	WØZNM/Ø9- A- 119
W8NOW/KH689- B- 810	W8CBM Ø10- A- 135 WØUCF/Ø12- B- 126
W6VNC/6. 34- A- 797 K2DGE/3. 34- A- 797 W3PXY/3. 33- A- 783 W6YQH/6. 6- A- 783 K6DJE/6. 33- A- 783	WØUCF/Ø12- B- 126 K6KDK-68- A- 108
W3PXY/333- A- 783	K9EUJ/98- A- 108
W6YQH/66- A- 783	W1NJM/110- B- 99
K6DJE/633- A- 783	W0LJO/04- B- 36
K6KNP/66- A- 783	K9GCU/0 4- B- 36
W6UG/65- A- 770 K6CPX/65- A- 770	W2IUX/22- A- 27 K2DZA/22- A- 27
K6KNP/6 6- A- 783 W6UG/6 5- A- 770 K6CPX/6 5- A- 770 K6PFM/6 5- A- 770 W3GOW/3 31- A- 756	K2TWZ/22- A- 27 W1HDQ/11- A- 14
W3GOW/331- A- 756	W1HDQ/11- A- 14
W6QPB/64- A- 756	"REYNTL" 6. 30 - A - 675 K6HYC 76. 20 - A - 675 K6HYC 76. 22 - A - 635 K6MQ1 78. 22 - A - 635 K6MQ1 78. 21 - A - 635 K6MQ1 78. 21 - A - 621 W3UZF 78. 20 - A - 608 W3QQH 78. 20 - A - 608 W6QPX 76. 20 - A - 608 W7HOE 77. 10 - B - 855 W3HOJ 78. 10 - A - 581 K4AJI 74. 3 - A - 581 W3MHR 78. 17 - A - 587 W6HQF 76. 12 - A - 567 K6JNY 76. 13 - A - 567 K6JNY 76. 13 - A - 567 K6JNY 76. 13 - A - 567 W6HQF 76. 14 - A - 567 W4HSS 74. 37 - B - 558 W6WHT 76. 15 - A - 567 W9HWA 79. 40 - A - 540 W3FDJ 78. 14 - A - 527 K6SWZ 76. 14 - A - 527 W3DSG 78. 18 - A - 581 W9HNF 98. 84 - W8 W3LKI 38 - A - 518 W9HNF 98. 84 - 851 W8HDD 78. 4 - A - 302 WHOD 78. 4 - A - 302 WSAWY 78. 4 - A - 351 W3JNN 78. 1 - A - 351 W3JNN 78. 1 - A - 351 W3JNN 78. 1 - A - 351 W3JNS 78. 1 - A - 351 W3HD 79. 1 - A - 162 W9AYU 98. 12 - A - 162 W9AYU 98. 14 - A - 36 W6LOD 98. 18 - A - 36 W6LOD 9
W05HN/65- A- 756 W8DOZ/8	Then Transmitters
W3AJO/3 30- A- 743	K2TOM/29298- A-4361
W6SHN/6 5- A-756 K6PQZ/6 4- A-756 W3AJO/3 30- A-743 K6IFU/6 3- A-743	W2GBX/210, 123- A-1998
W3VV8/328= A= 716	K2TOM/2 ⁹ , 298- A-4361 W2GBX/2 ¹⁶ , 123- A-1998 K6fC8/6 ⁷ , 57-AB-591 W2KOO/2 ¹⁰ , 27- B- 468 W9SWD/9 ¹² , 26- A- 351
W3AHX/327- A- 702 K6IXU/627- A- 702	W2KOO/21127- B- 468
100.x0/0zi= A= 102	11 00 11 D/0" NO" N. 001

CLASS D

Grouped in this tabulation are the scores of home stations operated from emergency power.

K3CJT 18 470, W5RIN 14 221, W3OI 15 212, K9KCQ 13.

(Continued on page 188)

I.A.R.U. News

QSL BUREAUS OF THE WORLD

For delivery of your QSLs to foreign amateurs, simply mail cards direct to the bureau of the proper country, as listed below. Cards for territories and possessions not listed separately can be mailed to the bureau in the parent country; e.g., cards for French Cameroons (FE8) go to REF in France; cards for VP8s go to RSGB in England. W, K, VE and VO stations only may send foreign cards for which no bureau is listed to ARRL.

For service on incoming foreign cards, see list of domestic bureaus in most *QSTs* under "ARRL OSL Bureau."

Algeria: G. Deville, FA9RW, Box 21, Maison-Carree, Alger Angola: L.A.R.A., P.O. Box 484, Luanda Argentina: R.C.A., Carlos Calvo 1424, Buenos Aires Australia: W.I.A., Box 2611 W, G.P.O., Melbourne Austria: Oe. V.S.V. P.O. Box 15, Klosterneuberg, 2 Azores: Via Portugal

Bahamas: C. N. Albury, Telecommunications Dept., Nassau Barbados: Arthur St.C. Farmer, Storms Gift, Brandons, Deacons Road, St. Michael

Belgian Congo: OQ5FH P.O., Box 614, Jadotville Belgium: U.B.A., Postbox 634, Brussels Bermula: R.S.B., P.O. Box 275, Hamilton Bolivia: R.C.B., Casilla 2111, La Paz

Brazil: L.A.B.R.E., Caixa Postal 2353, Rio de Janeiro British Guiana: D. E. Yong, VP3YG, Box 325, Georgetown British Honduras: L. H. Alpuche, VP1HA, P.O. Box 1, El Cavo

Bulgaria: Box 830, Sofia

Burma: Flt. I.t. Aung Myint, XZ2OM, BAF/1064, % Dept. of V.C.S., D.S. (Air), Ministry of Defense, Rangoon, Union of Burma, Asia

Canton Island: II. B. Johnson, KB6BA, U.S.P.O. 06-50000,

Canton Island, South Pacific

Ceylon: P.O. Box 907, Colombo

Chile: Radio Club de Chile, Casilla 761, Santiago China: M. T. Young, P.O. Box 16, Taichung, Formosa Colombia: L.C.R.A., P.O. Box 581, Bogotá

Colombia: L.C.R.A., P.O. Box 584, Bogotá Cook Islands: Ray Holloway, P.O. Box 65, Rarotonga Costa Rica: Radio Club of Costa Rica, Box 2412, San Jose Cuba: Radio Club de Cuba, QSL Bureau, Ayestaran 629, Altos Cerro, Habana

Cyprus: Mrs. E. Barrett, P.O. Box 219, Limassol Czechoslorakia: C.A.V., P.O. Box 69, Prague I Denmark: OZZNU, Borge Petersen, P.O. Box 335, Aalborg Dominica: VP2DA, Box 64 Roseau, Dominica, Windward Islands

Dominican Republic; Calle Duarte #76, C. Trujillo East Africa: (VQ1, VQ3, VQ4, VQ5): P.O. Box 1313, Nairobi, Kenya Colony

Ecuador: Guayaquil Radio Club, Casilla 784, Guayaquil Eire: I.R.T.S. QSL Bureau, 39 Booterstown Ave., Blackrock, Dublin, Ireland

Ethiopia: Telecommunications Amateur Radio Club, P.O. Box 1047, Addis Ababa

Fiji: S. H. Mayne, VS, R2A Victoria Paraed, Suva Finland: SRAL, Box 306, Helsinki

Formosa: Hq MAAG, APO 63, San Francisco, California France: R.E.F., BP 26, Versailles (S & O).

France: (F7 only): F7 QSL Bureau, MARS, Headquarters U. S. European Command, APO 128, New York, N. Y. Germany (DL2 calls only): G. E. Verrill, G3IEC, 10 Sea-

horse St., Gosport, Hants, England Germany (DL4 calls only): DL4 QSL Bureau, 604th Comm, APO 12, N. Y., N. Y.

Germany (DL5 calls only): Via France

Germany (other than above): D.A.R.C., Box 99, Munich 27 Gibraltar: E. D. Wills, ZB21, 9 Naval Hospital Road

Ghana: 9GIAB, John Burton, Telecommunication School, Post & Telecommunication Dept., ACCRA Great Britain (and British Empire): A. Milne, 29 Kechill Gardens, Hayes, Bromley, Kent

Greece: George Zarifis, P.O. Box 564, Athens Greece (Unlisted SV9s only): USASG, APO 206, New York, N. Y.

Greenland: Commander 8th Air Force, Westover AFB, Mass.

Grenada: VP2GE, St. Georges

Chuam: M.A.R.C., Box 145, Agana, Guam, Marianas Islands Guantanamo Bay: Guantanamo Amateur Radio Club, Box 55, NAS, Navy 115, F.P.O., New York, N. Y.

Guatemala; C.R.A.G., P.O. Box 115, Guatemala City

Haiti: Radio Club d'Haiti, Box 943, Port-au-Prince Honduras: O. A. Trochez, P.O. Box 244, Tegucigalpa, D. C. Hong Kong: Hong Kong Amateur Radio Transmitting Society, P.O. Box 541, Hong Kong Hungary: H.S.R.L., Postbox 185, Budapest 4

Iceland: Islenzkir Radio Amatorar, Box 1058, Reykjavik India: P.O. Box 534, New Delhi Indonesia: P.A.R.I., P.O. Box 222, Surabaja, Java Israel: I.A.R.C., P.O. Box 4099, Tel-Aviv

Jamaica: Ruel Samuels, VP5RS, 34 Port Royal Street,

Japan (JA); J.A.R.L., Box 377, Tokyo Japan (KA); F.E.A.R.L., P.O. Box 111, APO 500, % Post-

master, San Francisco, Calif.
Kenga: East Africa QSL Bureau, Box 1313, Nairobi
Korea: Mr. In Kwan Lee, Chief Engineer, Radio Supervisory
Bureau, O.P.I.R.O.K. Scoul (HL2AM via ARRI)
Kuwait: William N. Burgess, MP4KAC, % Kuwait Oil

Co., Kuwait, Persian Gulf

Lebanon: R.A.L. B.P. 3245, Beyrouth Liberia: (ELis only) HARC, P.O. Box 32, HARBEL Libya: 5A2TZ, Box 372, Tripoli

Liechtenstein: via Switzerland

Lucentensiem: via Switzerland Luxembourg: R. Schott, rue Brouch 35, Esch/Alzette Macao: Via Hong Kong

Madagascar: P.O. Box 587, Tannarive Madeira Island: P.O. Box 257, Funchal

Malaya: QSL Manager, Box 777, Kuala Lumpur Malta: R. F. Galea, ZB1E, "Casa Galea", Railway Road,

Birkirkara
Maurifius: V. de Robillard, Box 155, Port Louis
Mexico: L.M.R.E., Apartado Postal 907, Mexico, D.F.
Montserrat: VP2M Y, Plymouth

Montserrat: VP2MY, Plymouth Morocco: A.A.E.M., P.O. Box 2060, Casablanca Morocco: (Tangier International Zone only): Box 150,

Tangier

Mozambique: Liga dos Radio-Emissores, P.O. Box 812,

Mozambique: Liga dos Radio-Emissores, P.O. Box 8
Lourenco Marques

Netherlands: V.E.R.O.N., Postbox 400, Rotterdam Netherland Antilles (Aruba): Verona, Postbox 392, San Nicolas, Aruba

Netherlands Antilles (Curacao): Verona, Postbox 383, Willemstad, Curacao

New Guinea: Via Papua

New Zealand: N.Z.A.R.T., P.O. Box 489, Wellington C1 Nicaragua: YNIRA, Apartado Postal 555, Managua Northern Rhodesia: N.R.A.R.S., P.O. Box 332, Kitwe Norway: N.R.B.L., P.O. Box 888, Oslo

Norway: N.R.R.L., P.O. Box 898, Oslo Okinara: O.A.R.C., P.O. Box 739, APO 331, % Postmaster San Francisco, Calif.

Pakistan: Box 4074, Karachi

Panama, Republic of: L.P.R.A., P.O. Box 1622, Panama Paraguay: R.C.P., P.O. Box 512, Ansuncion Papua: VK9 QSL Officer, P.O. Box 204, Port Moresby Peru: R.C.P., Box 538, Lima

(Continued on page 190)

12th V.H.F. Sweepstakes, Jan. 10 and 11

Certificates to ARRL Section, Novice, Technician Winners; Gavel to Top-Scoring Club

AL amateurs who can work 50 Me. or higher are invited to get into the Twelfth ARRL V.H.F. Sweepstakes to work new states and make new v.h.f. acquaintances. The contest starts at 2:00 P.M. your local time Saturday, January 10, and continues until midnight Sunday, January 11.

Just call "CQ Sweepstakes" or "CQ SS" to get in touch with other contestants, then exchange SS information as shown in this announcement. This dope is similar to a message preamble, with the ARRL section (see page six of this QST) substituted for the city and state, and the signal report replacing the "check." You can rework a station for credit on each v.h.f. band, so ability to work 50, 144, 220, etc., pays off in additional score points.

The rules are unchanged except in one particular. While the contest still starts at 2:00 r.m. (1400) your local standard time, contacts between stations in different time zones can be counted only when the contest period is in progress in both of the zones concerned. The change was made because of the confusion resulting from a widespread 50-Mc. F_2 opening early January 4, 1958, at a time when the contest had begun for eastern competitors but not for westerners. For

purposes of explanation, let's assume that Northern New Jersey's W2PRF, on EST of course, gets going right at the beginning of the 1959 contest. During the first hour, W2PRF can work only stations in the eastern time belt or other stations for whom the contest period is on — VE1s on Atlantic time, say. During his second hour, he can exchange SS preambles with W9s and others on CST because the contest has now begun there. By his fourth hour of operation, W2PRF can work as far west as W6-land and other amateurs on PST.

The scoring system adopted in the last V.H.F. SS continues in force, the multiplier consisting of the number of sections worked *plus ten*. Should W6NLZ make 100 contacts in 17 different ARRL Sections, his score would be computed as follows:

100 QSOs ×2 (if all SS data exchanged in both directions) 200 (QSO points) ×27 (17 sections plus 10) 5400 (claimed score)

Certificate awards will go to top-scorers in each of the 73 ARRL sections from which entries are forthcoming. In addition, a certificate will be given to the top Novice and Technician in each

	Stat	St.				-		.f. swe		TAKES EXC	CHANGE			
		SENT								(1 point)			Number of Each Different	
Freq. Band (Mc.)	NR	Stn.	CK- RST	Section	Time ST	Date (Jan.)	NR	Stn.	CK- RST	Section	Time	Date (Jan.)	New Sec- tion as Worked	
50 50 50 144 144 50 420 144 144 144 50 50	1 2 3 4 5 6 7 8 9 10	W1AW W1AW	57 13 58 49 57 54 58 57 34 479 589	Conn.	4:15 p.m. 4:35 p.m. 9:09 p.m. 9:30 p.m. 9:50 p.m. 11:35 p.m. 11:35 p.m. 11:45 p.m. 8:50 a.m. 9:18 a.m.	10 10 10 10 10 10 10 10 10	3 7 6 32 15 11 30 21 18 7 12 20	WIPHR WIQAK, 1 WIKCS WIOOP KNIDDO K21EJ/2 WIPHR W3CGV W9WOK W1RFU W6AJF VE3AIB	47 59 359 58 58 48 57 59 449 59 379x 569	Conn. Conn. R. f. E. Mass. Conn. N. Y. Cl., f. Conn. MdDelD. C. Ill. W. Mass. S.F. Ontario	4:18 p.m. 4:40 p.m. 9:11 p.m. 9:36 p.m. 9:46 p.m. 11:35 p.m. 11:35 p.m. 11:35 p.m. 12:34 a.m. 6:20 a.m. 10:35 p.m.	10 10 10 10 10 10 10 10 11 11	1 2 3 4 5 6 7 8	2 2 2 2 2 2 2 1 2 2 2
Claimed score: 23 points × 19 (9 + 10) = 437. Bands Used: 50, 144 and 420 Mc. 9 sections worked Names and calls of operators having a share in above work														

66 QST for

EXPLANATION OF V.H.F. SS CONTEST EXCHANGES										
Send Like Standard NR Msg. Preamble		Call	CK	Place	Time	Date				
Exchanges	Contest numbers 1, 2, 3, etc., a new NR for each station worked	Send your own call (Readability and strength o RST of station worked)		Your ARRL section	Send time of transmitting this NR	Send date of QSO				
Purpose (example)	QSO NR tells how you are doing (NR1)	Identification (W1AW)	RS or RST report (589)	See page six for section list (Conn.)	Time and date must fall i contest period (6:55 P.A. Jan. 10)					

section where at least three such licensees submit valid logs. Clubs are invited to get their members on the air from their individual stations to complete for the certificate issued to the leading operator in each club. The club whose members pile up the top aggregate score will also receive a handsome cocobolo gavel with a sterling-silver band engraved with the name of the winner.

Contest reporting forms are now available from the ARRL Communications Department on request. If you don't use these log sheets, please follow the log arrangement shown. ARRL welcomes all contest reports to assist in the checking and to make complete results in *QST* possible. *Novices and Technicians*: be sure to report your totals, large or small, so that the license-class leader in your section can qualify for a certificate.

The last V.H.F. Sweepstakes was history's hugest v.h.f. contest, with nearly 1200 amateurs joining in the fun. Why not look over the results of that one in April, 1958, QST for an idea of your local competition. Then stand by to give the gear a real workout January 10 and 11!

Rules

- 1) Eligibility: Amateur operators in any ARRL section (see page 6) operating at home, or mobile or portable under one call on or above 50 Mc. are invited to take part.
- Object: Participants will attempt to contact as many other stations in as many ARRL sections as possible.
- 3) Contest Periods: The contest starts at 2:00 r.m. your local time, Saturday, Jan. 10. 1959, and ends at midnight, Sunday, Jan. 11. 1959. Contacts between stations in different time zones can be counted only when the contest period is in progress in both of the zones concerned.
- Exchanges: Contest exchanges, including all data shown in the sample, must be transmitted and receipted for as a basis for each scored point.
- 5) Scoring: (a) Contacts count one point when the required exchange information has been received and acknowledged, a second point when exchange has been completed in both directions.

- (b) Final score is obtained by multiplying total contact points by the sum of different ARRL sections worked (the number in each of which at least one SS point has been credited) plus 10.
- 6) Conditions for Valid Contact Credit: (a) Repeat contacts on other bands confirmed by completed exchanges of up to two points per band may be counted for each different station worked. (Example: W1HDQ works W1RFU on 50 and 144 Me. for complete exchanges of 2 points on each band; 2 + 2 gives 4 points but only one section multiplier.)
 - (b) Cross-band work shall not count.
- (c) Portable or mobile station operation under one call, from one location only, is permitted.
- (d) A transmitter used to contact one or more stations may not be used subsequently under more than one other call during the contest period.
- (e) Contacts with aircraft mobiles cannot be counted for section multipliers.
- 7) Awards: Entries will be classified as single- or multioperator, a single-operator station being defined as one manned by an amateur who neither receives nor gives assistance to any person during the contest period. Certificates will be awarded in each ARRL section to the top-scoring amateur in the single-operator classification. In addition, a certificate will be awarded to the top Novice and Technician in each ARRL section where at least three such licensees submit valid contest logs. Multioperator work will be grouped separately in the official report of results in QST.

When three or more individual club members compete and submit logs naming the club with which they are identified, an ARRL certificate will be issued to the leading club member. When less than three individual logs are received there will be no club award or club mention.

- A gavel with an engraved sterling-silver band will be offered the club whose secretary submits the greatest aggregate score, provided such scores are confirmed by receipt at ARRL of the individual contest logs from such members. Only the score of a bona fide club member, operating a station in local club territory, may be included in club entries. Claims from federations, radio club councils, or other combinations of radio clubs, will not be accepted, nor can special memberships granted for contest purposes be recognized.
- 8) Conditions of Entry: Each entrant agrees to be bound by the provisions of this announcement, the regulations of his licensing authority, and the decisions of the ARRL Award Committee.
- Reporting: Reports must be postmarked no later than Jan. 28, 1959, to be considered for awards.

Strays

The Air Force MARS Eastern Technical Net (Sundays 1400–1600 EST on 3295, 7540 and 15,715 kc.) will offer the following during December:

- Dec. 7 Navigation by Electronics
- Dec. 14 New Concepts in Communication Systems
- Dec. 21 Uni-Directional Antennas
- Dec. 28 Impact of Solid State Physics in Electronics.

Each program will feature a speaker from the Rome, N. Y., Air Development Center,

Check your Call Book — you'll find that K5LNV is a real Texas call.



Hints and Kinks

For the Experimenter

TWO-METER GROUND PLANE

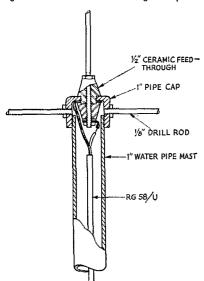
The two-meter ground plane antenna described here is not only inexpensive but also has good appearance qualities generally nonexistent in ham-band antennas.

Construction is simplicity itself. A standard one-inch pipe end cap available at any bardware store makes up the base. A hole large enough to receive a ½-inch ceramic feed-through insulator is cut in the top of the cap and four equal-spaced ½-32 tapped holes are made in the flange. These holes should be at least ½ inch from the edge of the flange to avoid thread damage when the mast is screwed into place. The holes should be drilled with a press if possible to assure perfect alignment.

Next, five pieces of ½-inch drill rod are cut to length. We used the formula from the *Handbook* to determine the required length. Four of the rods are threaded for ½ inch and the fifth is threaded approximately 1½ inches.

Prepare the coax feed line as shown in the sketch. We used a solder lug with ½-inch inside diameter for the shield and a ½-inch solder lug for the center conductor. Assemble the vertical, the rod with the long thread, as follows: First, a self-locking nut goes on, then the top half of the insulator. Slip this into the top of the pipe end from the outside, followed by the shield conductor lug, making sure the surface of the inside of the cap and the lug make good contact. Install the other half of the insulator, followed by a

Fig. 1—Details of the two-meter ground plane.



washer, the center conductor terminal and a nut. Tighten the assembly with the self-locking nut on the outside to avoid twisting the conductor.

Now run a self-locking nut on each of the four remaining rods. Serew the rods into the holes around the flange and tighten up on the nuts. We use a piece of one-inch water pipe 25 feet long fastened to the side of the house at the bottom and at a point six feet from the bottom. No guy wires are needed and no feed lines are visible.

No electrical measurements of the performance of the antenna have been made here, but from an operating standpoint its performance is outstanding.

- Dale Westfall, KOGNP/4

TUNING THE HELIWHIP TO FREQUENCY

Many of us would like to tune the "Heliwhips" to frequency but don't like the idea of unwinding turns to raise the frequency of resonance. Tuning can be done very easily by winding a sleeve of aluminum foil so that it covers a few turns at the bottom of the tightly wound portion of the whip. After the correct number of turns have been covered, wind plastic tape over the foil for protection.

If the desired frequency is lower than the natural resonant frequency, tape containing ferrous material, such as audio recording tape, might be tried.

- Milford W. Noe, W6IMW

DON'T CLEAN CERAMIC MATERIAL!

Kepping equipment clean plays an important role in routine equipment maintenance. However, care should be exercised when using solvents such as alcohol, carbon tet, or other wax dissolving substances around ceramic material such as steatite, isolantite, etc.

Most ceramic material used in switches, tubesockets and the like are impregnated at the factory with a waxy substance. This prevents moisture from collecting in the small pores of the material. When this substance is removed by the cleaning solvent, the voltage breakdown point of the material is decreased, leakage may develop, and general insulating quality, especially at high frequencies, will suffer.

Q MULTIPLIER FOR BC-312 OR BC-342

Here is a hint for users of the BC-312 or BC-342 who wish to use these receivers with the Heathkit Model QF-1 Q Multiplier. The QF-1 will not tune to the BC-312 i.f. of 470 kc. To make the conversion refer to the QF-1 schematic and you will see a 3300-μμf. silver-mica

QST for

capacitor in the tank circuit. Replace this capacitor with one with a value between 2800 and 3000 $\mu\mu$ f., and retune the inductor to 470 kc. by adjusting the tuning slug.

Using a 2800- $\mu\mu\hat{l}$, ceramic capacitor, the circuit came to resonance with the slug almost all the way in; so, if normal tolerances will not permit tuning to resonance at 470 kc., try a capacitor of 3000 $\mu\mu\hat{l}$. Although I used an available ceramic capacitor which works very well, it is possible that the recommended silver-mica unit would improve the selectivity and Q. As it is, with the BC-312 series having such broad selectivity, the Q multiplier is a welcome addition when the going gets rough.

- Harry K. Long, W7CQK

SQUELCH CIRCUIT FOR HALLICRAFTERS S-85

An increasingly useful feature of some communications receivers is a circuit used for silencing the receiver when no signal is being received. However, many recent receivers do not incorporate this feature. The schematic (Fig. 2) shows a squelch circuit which can be used with the Hallicrafters S-85, simply by plugging the unit into the socket provided for the 6H6 a.v.c., a.n.l. and detector tube. The circuit, which requires no modification of the receiver whatsoever, is simple and quite effective.

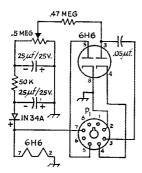


Fig. 2—Squelch circuit for the S-85. All resistors are 1/2 watt.

A variable negative bias voltage is obtained by rectifying filament voltage. This is accomplished by feeding the filament voltage to the cathode side of a 1N34A and applying the negative voltage to a filter circuit. Note that the positive end of the electrolytic capacitors is grounded. The load resistor for the bias supply is a 500K pot which allows the bias voltage for the 6H6 to be varied.

A blocking capacitor in the plate of the noise limiter section of the 6H6 (which serves as the squelch tube) isolates the a.v.c. bus from the plate, thus allowing external negative bias to be applied without biasing the r.f. and i.f. tubes to cutoff. The audio input to the circuit is taken from this capacitor.

The cathode of the a.n.l. section of the 6H6 is connected just as it is normally in the receiver. This connection applies a.v.c. voltage to the cath-

ode in the presence of a signal, and also serves as an audio output for the circuit.

The circuit then operates as follows: The variable negative bias obtained from the bias supply is applied through an isolation resistor to the plate of the a.n.l. section of the 6H6, making the plate negative with respect to the cathode. In this condition, the diode does not conduct and no audio is heard from the receiver. When a signal is present, the a.v.c. voltage applied to the cathode makes the cathode more negative than the plate and the diode conducts, passing audio. Since the plate bias voltage is variable, the signal strength required to operate the squelch circuit can be adjusted. Running the squelch control about one-third open will squelch the receiver noise in most cases.

The entire unit can be built into a small Minibox. An octal socket is mounted on one end of the box with an octal plug, P_1 , on the other. The squelch control is mounted in the center of the box. In operation, the entire unit is plugged into the 6H6 socket in the receiver and the 6H6 is then plugged into the top of the box.

Once the unit has been plugged into the receiver, it is only necessary to throw the a.n.l. switch to its on position to place the squelch in operation. Squelch level is determined by the setting of the squelch control on the unit. If it is desired to operate the a.n.l. circuit as intended without the use of squelch, the squelch control is set at minimum. This removes all bias from the plate of the a.n.l. circuit and allows it to function normally. To remove squelch or a.n.l. functions from the receiver, simply turn the a.n.l. switch to its off position.

- Bruce L. Mackey

KEEP IT CLEAN

USERS of forced air-cooled tubes such as the 4X150, 4CX250B, PL172, etc., should pay attention to the small print on the tube data sheet which says, "Clean the air system periodically." The blower blades in particular will pick up quite a bit of dust and lint which becomes packed between the blades, with the result that the output of air and the life of expensive tubes are reduced considerably. A pipe cleaner moistened in water is ideal for cleaning both the blower blades and the cooling fins of the tube. Cleaning should be done every two months.

— Melvin Leibowitz, W3KET

A TRANSISTORIZED TUNABLE CONVERTER

While it is perhaps cheaper to build a converter using tubes, it is very interesting to try the same project using transistors. The transistorized version can be used with a transistor car receiver with no power problems, and is small in size. The converter described here is designed for fifteen meters, mainly because ten meters is still hard to hit with inexpensive transistors, and the lower frequency bands have quite a bit of QRM. There is no reason, of course, why the converter could

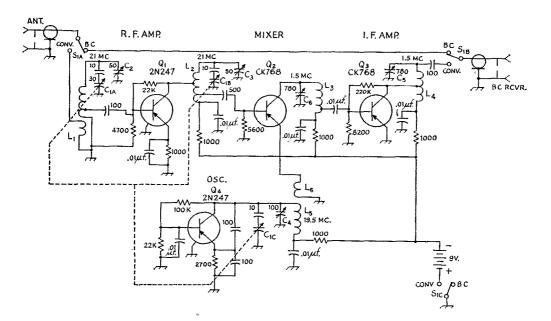


Fig. 3—Circuit of the Transistorized Tunable Converter. Unless otherwise indicated, capacitances are in $\mu\mu f$. resistances are in ohms, resistors are 1/2 watt.

C₁-30-µµf. 3-section variable capacitor (three-ganged Cardwell type PL-6003 trim-air midgets).

 C_2 , C_3 —50- $\mu\mu$ f. air trimmers.

C4-100-uuf. air trimmer.

C₅, C₆—780- $\mu\mu$ f. mica trimmers.

 L_1 -9 turns No. 22 enam., $\frac{1}{4}$ inch long, $\frac{3}{4}$ -inch diam.,

tapped 3 turns from cold end. Link is one turn No. 22 enam. wound near cold end of above coil. L₂—12 turns No. 22 enam., ¾ inch long, ½-inch diam., tapped at 2nd and 7th turn from cold end.

L₃, L₄—No. 32 enam. close-wound, ½-inch diam., 1 inch

long, tapped 20 turns from cold end. L₅-7 turns No. 22 enam., ½-inch diam., ¼ inch long.

-4 turns No. 22 enam., close-wound 1/4 inch above top of Ls.

S₁-3-pole 2-position rotary switch (Centralab PA-2007).

not be built for the other bands just by changing

The converter is of the tunable type with a fixed output frequency somewhere in the broadcast band (in this case, 1500 kc.). The ultimate performance obtainable from this type of converter is higher than from the fixed-frequency type because the front end need not be broadbanded. The converter is powered by a small 9volt battery mounted inside the case, and since the total current drain is less than 3 ma., the battery should last for quite a while.

No particular constructional details are needed; the layout can be left up to the individual constructor.

The circuit used for the oscillator is a Colpitts. Stability was hard to come by when using a transistor at 19.5 Mc., but after many circuit modifications, the oscillator drift was cut down to about 5 kc. in a half hour from a cold start. It was found necessary to use a high-C circuit in the oscillator to get any usable stability at all, and the size of the base bias and emitter stabilizing resistors radically affected the performance of the oscillator, while changes in the base loading resistor did not have too much effect. One peculiar thing observed about the oscillator was its extreme sensitivity to temperature changes; heat from a quick touch of a soldering iron would send it

drifting many kc. It was found that the oscillator could be made to drift noticeably by simply blowing on it. In the finished converter, every effort was made to keep the temperature stable.

The mixer operated best with absolutely no bias at all, which is not too surprising since that must be its most nonlinear condition. By vacuum tube standards, a lot of local oscillator injection was required. Several methods of injecting the signal were tried, but the method shown here reduced the "pulling" of the local oscillator when tuning the mixer to a minimum.

The r.f. amplifier is straightforward, with the size of the bias resistor being the most critical item. The base had to be coupled near the bottom of the coil before the base tuned circuit would have any selectivity at all. This tuned circuit was very easily loaded by the antenna, and one turn in the primary seemed to give maximum signal transfer and front-end selectivity.

The i.f. stage was thrown in as an afterthought, since an old automobile broadcast set was used. However, the converter had gain to spare, so there was probably no real need for this stage. The method of coupling this stage to the car receiver was determined purely by experimentation, and may require a little modification with other types of receivers.

- H. A. Ross-Clunis, jr., W6GRZ

PUSH-TO-TALK FOR THE COMMUNICATOR I AND II

MOBILE operation using the Communicator I and II can be made much safer and more convenient by adding a push-to-talk circuit. All that is required is a solenoid, a spring, and a couple of screws. Drill holes in the send-receive knob and in the bottom of the Communicator cabinet. Connect the spring (an old dial spring will do) to the send-receive knob and to the screw that holds the tuning eye shield to the cabinet. (see Fig. 4). Mount the solenoid (which can be obtained from an old pinball machine.) on a bracket and screw it to the bottom of the cabinet. The solenoid can be keyed by the push-to-talk switch in the microphone.

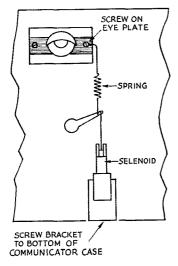


Fig. 4—Sketch showing details of Communicator I and II push-to-talk feature.

When you decide that it's time to trade in the Communicator, remove the spring and solenoid and all you have is a scarcely-visible screw hole in the cabinet bottom.

- E. V. Blaize, jr., W5TVW

SERIES OR PARALLEL TUNING WITH THE HEATH AC-1

One of the shortcomings of the Heath AC-1 antenna coupler is that it is parallel tuned only. This sometimes makes it difficult to feed certain antennas.

However, the coupler in use at KN3BZI was very easily modified for both series and parallel tuning with a minimum of extra components. All that was used was a d.p.d.t. toggle switch and some Scotch electrical tape.

Disregarding the built-in low-pass filter switch and output indicator, which are not affected by the modification, the effective circuit of the AC-1 is shown in Fig. 5.

In this circuit, the inductance L_1 and the transmitter link L_2 are in series. The combined in-

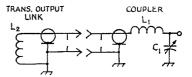
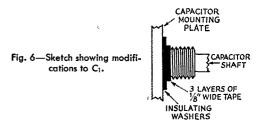


Fig. 5—Basic diagram of the AC-1 antenna coupler. C_1L_1 —Original AC-1 capacitor and inductance.

ductances are then a parallel-tuned circuit with respect to capacitor C_1 . All that is needed is insulation of rotor C_1 from the chassis and provision for a method of switching the circuit to insert C_1 in series or in parallel with L_1 as desired.

To insulate the capacitor, the coupler is removed from its case and C_1 is removed from its mounting hole in the front panel. The bushing for the rotor is insulated by making several washers of electrical tape or other thin insulating material. The washers are cut so that the center hole is a snug fit over the bushing. They are then slid over the bushing to the front mounting plate on the capacitor. After the washers are in place two or three wraps of tape are made around the bushing. The tape should be slightly wider than the thickness of the front panel. This is shown in Fig. 6.



The mounting hole is then enlarged sufficiently to allow the tape to go through, and the capacitor is replaced in the panel. Several more of the washers are then placed over the bushing and pushed against the panel. These should be large enough to prevent contact between the panel and the lock nut of the capacitor.

After the capacitor is completely insulated from the cabinet, the leads from the coil to the capacitor are removed from the capacitor and the lead from the neon bulb is removed from the coil. A d.p.d.t. switch is mounted where convenient (at KN3BZI the output indicator was moved from the panel to the back of the cabinet and the switch mounted in its place). The switch is then wired as in Fig. 7.

(Continued on page 188)

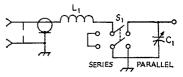



Fig. 7—Circuit of the antenna coupler with series-parallel tuning feature added.

 C_1L_1 —Original AC-1 capacitor and inductance. S_1 —D.p.d.t. switch.





Left: In the background the Yasme II, in the right foreground the "shack" (which seems to be aptly named in this case), and to the left is the dinghy and kicker! And everywhere, birds. Right: Aves Island (the English equivalent of which is Bird Island) is a bird sanctuary. As you can see from this picture, there are many, many birds present. Danny says that when gazing at the stars it is a good idea to keep your mouth closed.

YASME II to Aves Island

BY DANNY WEIL,* VP2VB, YV9AB

The suggestion that I go to Aves Island and operate wasn't greeted with very much enthusiasm when I found out a few things about the island.

Even the fact that I would be accompanied by three other hams (Jules, KP4AIO, Julio, YV3BS, and Falke, YV5GO, were my companions and assistants both on the voyage and operations ashore) made little difference in my attitude. It was also brought to my attention, forcibly, that this was the hurricane season (July to October) . . . well!

I went over and visited retired Air Force Colonel Henry, KV4BZ, who lives aboard his converted sub-chaser at Yacht Haven, St. Thomas, and who has sailed extensively in these waters. I listened to his opinions and we looked at the charts. At first he had difficulty finding a chart with Aves on it but finally he found a large one with an inset of Aves. I felt even worse about the deal!

I have had the job of finding tiny islands, but never anything like this. It is 1500 feet long and 150 feet wide, maybe. Its height was a moot point, but somehow I couldn't get the colonel to raise it much more than six feet above sea level.

The colonel had been to Aves the year before. He had been attracted by a column of smoke and, upon going ashore, discovered two natives and a white man who had been there 42 days and who were almost dead. Apparently a fishing schooner had set them ashore for turtle hunting, a gale had come up and the schooner had to get out fast. The schooner either got sunk or just forgot about the men—no one seems to know—but that was the last the men saw of it. The poor blighters were on the last of their water and

must have had a heck of a time with nothing to keep them company other than birds, turtles and crabs. No water is available on Aves nor are there any trees.

Dick, KV4AA, had spent several days con-

Dick, KV4AA, had spent several days constructing a cabinet that would house the HT-32, HT-33 and SN-101 so that it was completely self-contained and could be bolted to a prepared spot on Yasme and then unbolted and taken ashore. It was built like a battleship, and weighed like one too, but we both knew it would stand all the bashing I could give it without falling apart and so was good protection for the equipment.

Food was another problem. I have only had myself to cater for in the past, and to please three others was a problem. After all, maybe they wouldn't like my homemade bread which needed a hacksaw to cut it, and perhaps canned Spam with a fine rich kerosene flavor wouldn't be to their taste. Anyway, with the aid of Dick's XYL, I finally got a load of chow which should have satisfied anyone.

Stowing it was the next problem. Every cupboard was full of hardware, etc., but as eggs and bread weather none too well on deck, I had to move my ropes and wire to other places. We had found a refrigerator to stick aboard and that helped considerably. At least, we did have fresh meat daily and the butter was in one piece instead of being a gooey mess. A supply of cokes filled the refrigerator to capacity.

I was a bit worried about water. My tank only holds 30 gallons, so a general round-up was made here for spare bottles to augment the supply. My main tank also is a little rusty inside and every cup of water is flavored with ½ cup of rust. I didn't mind it, but the other guys complained — some people are never satisfied!

KV4BZ had fixed me up with all the charts required for the trip. Many were never used, but I

 $^{^*}e/o$ Richard C. Spenceley, KV4AA, Box 403, Charlotte Amalie, St. Thomas, Virgin Islands

thought it might be a good idea to have others in the event of my missing the island altogether which, incidentally, I thought I would.

Seemed to me we had everything except good weather, but I'm getting so used to bad weather now that to have a really fine day for sailing would startle me! The usual customs and immigration formalities being taken care of we shoved off from St. Thomas at 3 P.M. on July 3.

I had a final check on all the gear as we stooged around in St. Thomas harbor. Two Onan generators, two SX-101, two HT-32, HT33, stacks of tubes etc. and countless feet of wire of assorted sizes. Everything seemed to be there and I chased the lads around to make sure they had lashed everything down. They just didn't know what was coming, and neither did 1!

Clearing the harbor, I laid course for St. Croix, forty miles to the south. Severe cross seas and a 30-knot beam wind made the trip to St. Croix fast and rough.

Fredericksted, St. Croix, was flat calm and very quiet when we arrived at midnight. A soft glow came from the lights ashore and, apart from the rattle of the anchor chain as we dropped the hook, nothing broke the silence. We just couldn't believe that only 15 minutes ago we had been in ten-foot seas with a howling wind and all their attendant discomforts.

Early the next morning (I guess it must have been around 7 a.m.,) I stuck my neck out and looked around. As per the night before, everything was serene and calm and I really thought we should have a pleasant voyage.

With breakfast out of the way, we spent a while picking up assorted bits of gear, clothing, etc. which had fallen in odd spots during our short passage. Never did I realize that so many things could hide in so many obscure places. By 10 A.M. we were underway, out into a half-gale and heavy seas.

Right through the day and night Yasme plunged on, the auto pilot holding her to a course which none of us could have maintained for any length of time. Sea sickness had taken its toll from each and everyone of us and, to put it nicely, we all wished the boat would sink and put us out of our misery. Julio and Falke slept through the worst of it, Boy! they must have had cast-iron stomachs!

Another day dawned and we checked the log trailing astern. The sun was hidden by heavy overcast while we listened to our weather net friends, at 7 a.m., telling us the weather was wonderful. 10 A.M. came along, as usual, and with it a hazy sun poked its way through the murk to shine on 20-foot seas, Somehow I wedged myself on the cabin top and took sights. Jules stayed in the shelter of the doghouse, noting down times and angles as I called them out, I guess I must have taken about eight sights before the sun decided to quit again, I knew these sights would only give me a position line but even that would be welcome. I never did get any sights at noon but, with those already taken, I figured Aves was still about 70 miles away.

After a night's close watch on the depth finder

the morning dawned dry but windy with sens breaking over the boat and giving us our usual ducking via the leaks in the hatches. Somehow we managed to keep the rigs dry. At 8 a.m. with a fairly clear sky Jules stood by while I took repeated shots of the sun. Further sights taken at 10 a.m. gave me a position 12 miles off course. A final check at noon would finalize my latitude.


Old Sol climbed to his highest perch and then climbed down again but I grabbed his angle before the clouds finally crowded in. I rushed below and within ten minutes had our first set of sights worked out. Not satisfied with this, I worked out another, and yet another. All of them tallied within a half mile and gave us an exact position. I told the lads my new course, set it and then said, with tongue in cheek, "Aves will come up, dead ahead, two hours from now."

The first hour went by with maddening slowness and the log read five miles more. Aves should be visible now, only four miles off, but it wasn't. I lugged out the binoculars and strained my eyes but no Aves. Each of the boys had grouped themselves by the bow and on the cabin roof but still no Aves.

There was nothing to do now but to climb the mast and make absolutely sure. It had to be there!

At first I wasn't sure. I called down to the lads "Either that is Aves dead ahead or I'm crazy." It was Aves. A!l that could be seen was a faint

This is the main operating position aboard the Yasme II, showing the equipment cabinet which is unbolted and taken ashore at most stops. The operator sits on the diesel engine housing.





Jules, KP4AIO, knocks off the contacts as Danny watches. Canvas shack, Hallicrafters gear in the background, beaucoup sand underfoot.

sandy smudge on the horizon which would appear and disappear as the *Yasme* rose and fell in the high seas.

With the depth finder flat out we crept in as close as possible to the beach and away went the anchor. Directly the way was off the boat she started to roll. It gradually built up so that the bubble in the inclinometer hit the side of the tube at 45 degrees.

From what we could see of the island it consisted of a low sandy strip with rocks on the lea shore and a steeply sloping sandy beach on the windward. Big breakers crashed over the rocks on the far side, but here on the so-called lea of the island, a cross sea built up as the waves swept around each side of the island and met directly at the point of our anchorage.

There was a native schooner anchored nearby, which had come from St. Lucia on a turtle hunt. It had already been there ten days with little luck, having only nabbed four turtles. The skipper came aboard the *Yasme* and advised friends in St. Lucia, via VP2LB, of his whereabouts. As it was getting late in the afternoon I decided I would reconnoiter in the morning and prayed for a calm.

At 7 A.M. we were all up and put the dinghy over the side. Ignoring the three fenders I had put there, it immediately scored the topside paint and started bashing itself to pieces. I managed to jump into it and shove it clear of Yasme. I then rowed over to the schooner and, with the help of three of its crew, managed to get abourd without wrecking the dinghy or drowning myself.

The schooner's skipper was a typical Frenchman and told me of the hazards of the place. I didn't need much convincing. He said that the weather had been bad all the time and it was with great difficulty that he had been able to get his turtles aboard, even with six strong men to handle his boat. It was then that I realized it wasn't going to be an easy matter to get our equipment ashore without losing or damaging it.

I then invited him over to the *Yasme* and after a cold beer (several, in fact) he offered to help us with the gear using his own dinghy and crew.

I won't go into details about the agonies of extracting the equipment from the interior of the Yasme and getting it on deck. Nor the trouble of lowering it over the side into his boat. Can anyone imagine loading stuff in a dinghy when at one

moment it is level with the deck and the next second ten feet below it!

The SN-101 and HT-32 were man-handled into the boat but the Onan 1500-watt generator was too much and I decided to use the winch and my dinghy davit to lower it. Directly that thing left the deck and became suspended in mid-air it turned itself from a harmless generator into a 200-pound lethal weapon. Four of us struggled on the heaving deck to control it. With attempts to keep from falling overboard plus trying to avoid being smacked with the swinging generator, or letting it hit the boat, we finally got it into the dinghy. Now came the business of getting it aslore.

Those St. Lucia boys really knew their business though. We waited just outside the line of surf for the opportune moment and then they really bent their oars and went full out for the beach. Within fifteen feet of the shore line two of them jumped out into waist-high water and grabbed the boat, and as the next sea swept in, the rest of the crew jumped out and manhandled the boat up on the beach using each successive surf to assist them.

I helped carry the gear above the water line and we all shoved off back to the boat for the next load. Within three hours we had all the gear ashore except the HT-33 amplifier and I decided that the risk involved was too much to even attempt lowering it over the side let alone getting it ashore. Hovering in the back of my mind was the thought that all this gear eventually would have to be brought back to the Yasne without their help. I was glad of my decision later.

Up to this point I have made little mention of the island other than its general appearance physically. The first thing that struck us were the birds. Never in my life have I seen so many birds in one place. The island was literally blanketed with them and one had to step carefully to avoid either stepping on the grown birds, the chicks or the eggs.

As we moved our equipment to a reasonably clear spot, the birds would scare into the air screaming vengeance, and one would have to wave his arms to prevent them from attacking. We could stand over one of the birds, as it protected its eggs, and it would do nothing but scream and plunge its sharp long beak at us.

Jules set up the couple of pup-tents he had brought along and while they gave good protection from the rain and wind they were hardly suitable for holding all the rigs and still give room to operate. However we were mighty anxious to put YVØAA/YVØAB on the air and very soon we had the HT-32 ready to go.

During the 1958 Aves expedition a new 40-foot metal mast had been erected with a large metal Venezuelan flag mounted at its peak. This was to be our antenna mast. Aboard we had a selec-

(Continued on page 198)

74 QST for

If you're not careful these days on 6 meters, you're likely to run across a QSO that sounds something like this:

1st Lid: Hey, man, you get a real strong signal here — I'd say 'bout 20 db. over S-9 — but boy, your modulation is a *mess!* Sounds like you must have some kinda trouble over there. You better check that, wot say? Break break break.

2nd Lid: Break break break. Ain't nothing wrong with my audio. You just ain't got me tuned in right. I'm using phrase modulation. You gotta tune me in off at one side. Howsit sound now? Break break break.

1st Lid: Break break break. Oh, I gotcha now. Fine business. Well, I got one of them new Globe Scout 680's and they use hydrogen modulation. But I don't use that just by itself — I got me a WRL lineal amplifier the other day. Howsit sound over there? Break break break.



2nd Lid: Break break break. Oh, man, you got a real fine business signal over here. I don't have an S-meter here but I'd say your signal was about 60 db. over S-9. I'm using a Gonset barefooted, and they don't have S-meters. Say, I thought about getting one of them lineal amplifiers but they tell me they get pretty hot and I couldn't figger out how to mount one of them fans to take care of the heat participation. Whatchou using for a receiver over there? Break break break.

1st Lid: Break break break. Receiver here is one of them war surplus Commando sets. It ain't got a S-meter on it either but you're a good S-9 (He just found out that Gonset is barefoot, so he's revising his signal report — ED.). Yeah, you got a good solid signal here. Whatchou using for an antenna over there? Break break break.

2nd Lid: Break break break, I got one of them three-element tellerex beams with a grammar

The Perils of Six Meters

BY ROBERT SEALS *, K9AHK

match. By the way, your signal seemed to drop off on that last transmission (*He's burning over that S-9 report*—ED.). What kinda antenna you using over there? Break break break.

1st Lid: Break break break. I'm using one of them all-band wisdom antennas and it seems to be doing a pretty job for me here. Well, old man, your signal was pretty far down in the mud on that last transmission, too. I guess the ground wave ain't working too good tonight (They're a half a mile apart—ED.). So I guess I better say the very best of 73s and it's been a real fine business QSO. So the very best of 73s and hope to work you on the band again in the very near future, 73s, old man.

2nd Lid: Fine business, old man, and the very best of 73s to you, too. It's been real fine working you and hope to see you around the band in the very near future. So the very best of 73s and lots of good luck. 73.



1st Lid: Fine business, old man. 73s and I'll be seeing you. 73.

2nd Lid: O.K., ole buddy. 73 and I'll be seeing you. 73.

(ED. NOTE: If you aren't completely numb by this time, you reach over and turn the dial as the 73s go ping-ponging back and forth far, far into the night.)

* 1922 Sedgwick Street, Chicago, Illinois.

*Strays


K9KIM suggests that we'd all be interested in an inexpensive stamp dispenser for coiled stamps, now available for about a nickel from the Post Office Department. It holds a coil of 100 stamps, which feed out through a slot in the side. Real handy for those who QSL.

Originating Message Traffic

Some Ideas on Traffic Sources

SomeBody has to originate traffic, else we shall all report QRU: "I have nothing for you." As it is now, far too many of us reporting into the section nets, night after night, come empty handed. Fortunately for those who bring no traffic, there are relaying and delivery assignments to engage a few, but not all. The services of these men are needed and most welcome. But it saddens the net control station to hold any man idle on a dull evening and finally dismiss him with nothing to show for his time.

The purpose of this article is to encourage the fullest possible participation in your ARRL section's net sessions. A good way to begin is to bring a message. One message originated by each reporting station would be healthier for the net and more fun for everyone than a big load from just one station.



You may think that message origination is not for you. You live in an isolated rural district. Your work is of a solitary sort and you are denied daily contacts with a variety of people in offices and in cities. Or perhaps you feel that you can't originate anything important enough. That touches the delicate matter of message content. What is this stuff we handle? Is it worth doing? The answer is a solid yes. It is not for us alone to decide the worth of a message. To be sure, the thrill of handling priority traffic - especially emergency traffic — is something to remember, but it is the large, steady volume of routine messages which creates the vehicle that makes a network efficient in emergencies. That volume becomes the "carrier wave" on which emergency traffic may ride. And when emergencies to arise, it will be the regular traffic nets that will be most ready and able to handle them.

Well then, how may we begin? Let us list some general types of messages. There are the "occasional" greetings: Christmas, Easter, Mother's Day, Thanksgiving Day, Valentine's Day. There are personal greetings for birthdays, anniversaries,

birth announcements and messages to convalescents: congratulatory messages to nieces for making the honor roll, to kid cousins for getting their Wolf badges in Cub Scouts; to winners of contests and competitions; and to those elected to membership or to offices in business, social and civic organizations. There are acknowledgements of receipt of letters, packages, gifts and there are inquiries concerning the receipt of these, too. There are inquiries and notifications about safe arrivals and planned departures of travelers. There are notices of moves to new addresses. There are replies or acknowledgements indicated by the texts of the messages which we have just delivered locally. And within the framework of ham radio itself there are messages of proposed schedules for time and frequency for QSOs and of confirmation of the same. Surely, with all these kinds of messages and more, let no one admit that he can't originate traffic.

With all these kinds of messages in mind, who then will become the sources and the senders? I suggest we start at home, in our own households; next with those friends who have shown some sympathetic interest or curiosity in our hobby and with any neighbors whom we have not irrevocably alienated by TVI. Indeed, through message soliciting I have converted one neighbor who suffered from aggravated TVI into a fair traffic client. And, finally, there are the larger groups we meet in school, at the office, and in the myriad other activities we have. Even my barber (I am his captive and he is mine for twenty minutes on Saturdays) is a message client.

So it appears that the only practical limits to our sources for traffic are the degree of enthusiasm and alertness we bring to the task and the amount of time we give to it.

How shall we go about asking for a message? Tell your prospect simply and enthusiastically what we do in our hobby. It is a hobby of service. Tell him how it works. He may have read about

*7818 Stratford Road, Bethesda, Md.



the marvels of radio contact with Antarctica, but he has no concept of nets and the National Traffic System. Tell him that, even if we might contact a "ham" in Salt Lake City, Utah, or Bennington, Vt., who would accept and deliver his message directly, we can make a more dependable delivery and a more orderly one through the net structure, because this is a vast cooperative enterprise of hundreds of devoted amateurs.

Explain, too, the breadth of our coverage; all of the United States, Canada, Alaska, Hawaii, Canal Zone, Puerto Rico, and military personnel in certain overseas places. Also, for the local and regional net, point out that we can frequently make a quick delivery into towns that we know are regularly represented on the nets.

Make clear to him the probable delivery time in order that he won't expect the improbable and in order to plan far enough ahead on holiday traffic. Suggest the general types of messages we handle; perhaps one of the types listed above may move him to try us out. Demonstrate by your own discretion in not disclosing the content of other people's messages that he can trust you

When necessary, explain to him that there are some kinds of messages we seek to avoid: debt dunning, fund raising, excessive statements of affection, and critical fault finding. However justified such messages may be, they do not belong on the air. They put the amateur at the delivery end in a very uncomfortable position. In that same connection we should be very chary in originating traffic ourselves, or in accepting from others, for origination by us, messages for fund solicitation, mass appeals for legislative or organized action, or for commercial purposes. None of us wants to be "used." Consideration for our fellow traffic man who has to relay or deliver such material should be our guide.

Let us suppose then that our prospective sender agrees to try us out. More often than you'd expect, he will say: "All right, but what shall I say?" Here you can offer good help in message drafting. Tell him this is a message, not a letter. Keep the text as brief as full understanding will allow. Because the message will usually be telephoned at the delivery end, the phone number should be included if known. Urge the use of simple straight-forward language; avoid veiled allusions and those private expressions that may carry great significance betwixt lovers or within the bosom of a family group, but which become open invitations for garbling in retransmission over a net. Encourage the use of



ARRL stock messages for holiday greetings for brevity's sake.

And now that you have a client, treat him right. Follow up. After an appropriate interval of time, make it your practice to inquire about the fate of the message. Was it received? This is important. For on the outcome of it depends whether or not you can convert a casual firsttime message sender into a steady client. So you see how important prompt, careful delivery becomes to the originating station. Perhaps you yourself have followed up only to have him say: "I don't know. He didn't mention it in his letter." And that is where the value of written confirmations of deliveries comes in.

Promptness and accuracy in delivery are not the only things important to the originating station. The very fact of delivery itself is all-essential. If the message is undeliverable, for the love of ham radio send a service message back to the originating station and report. There's no quicker way of killing amateur traffic than not completing deliveries. For thus are dashed to earth the splendid hopes of sender and originating station alike. Even in such instances as non-deliveries you can sometimes win the sender back into the fold by asking him if he will let you send a follow-up inquiry about the first one, requesting an answer.

Finally, after a while you will have built up a list of fairly dependable sources for traffic. Contact them frequently. Your very re-appearance itself will suggest to them some message they could send. Also, look over last year's originations for the corresponding month (you probably will be cleaning them out of your files next month anyway). From these you may seek repeat birthday and anniversary greetings.

Here then is the point and conclusion: you too can originate messages. The suggestions above have worked for me. You will find still other ways and other sources. So come on in and when you can, bring a message with you.

Editor's Note: Another article by W3TN on delivering traffic will appear in a subsequent issue.

Strays **

The December schedule for the Army MARS sideband technical net is as follows:

Dec. 3 — International Radio Communication

Dec. 10 — F. M. Multiplex Stereo System.

Dec. 17 — V.H.F. Radio Propagation. Dec. 24/31 — No net sessions.

Correcting a previous report (see p. 184, Nov. QST), these 2100 sessions and the fundamentals lectures will be on 4030 kc. sideband.

From Pole to Pole on 40 Watts

BY REV. DANIEL LINEHAN, S. J.,* WIHWK

Most of the articles that have appeared during the past year or so on the IGY and the U. S. Navy bases in Antarctica have mentioned the activity of amateur radio on that continent. Most of the installations operate 1-kw, sets suitable for maintaining fairly constant contact with the United States and permitting the men in Antarctica to talk with their families and friends. The one exception to this power rating in the past year was KC4USC which transmitted on 50 watts c.w. and about 40 watts a.m. phone.

KC4USC was not at an IGY base, but during *319 Concord Rd., Weston, Mass.



The author, WIHWK, at the home station, Weston, Mass.

The shack at KC4USC and operator W1HWK.



The Reverend Daniel Linehan, S.J., is director of Weston Observatory, Weston, Mass., and is also chairman of the Department of Geophysics at Boston College.

Father Dan's field work has taken him to many parts of the world. In 1951-52 he operated geophysical surveys thirty feet beneath the Basilica of St. Peter's in Rome to determine how much of this was natural earth and how much had been placed there by man some twenty centuries ago. This study was to assist the archaeologists in locating the Tomb of Saint Peter.

In 1954 he went to the North Polar area and made some of the first measurements on the ground to locate the new position of the North Magnetic Pole. During this trip, he travelled some 8000 miles on a 70-foot vessel, doubling in brass as radio operator.

He has made three trips to the Antarctic as a consulting geophysicist for the U. S. Navy. His work in Antarctica included measuring the thickness of the ice at possible camp sites, and also measuring the thickness of the ice at the South Pole. His work at KCAUSC was of a geophysical nature; to determine the amount of weathered rock that could be removed by bulldozers and how much had to be blasted.

He built his first receiving set in 1916 using the ubiquitous Quaker Oats boxes for the loose couplers. World War I closed him down, and subsequent duties ruled out ham activies for many years. Only in recent years has he managed to get back on the air.

the winter of 1957–58 the U. S. Navy maintained a complement of 21 members of the Construction Battalion Reconnaissance Unit (Sea Bees) and six civilians who were engaged in special studies at a site at McMurdo Sound, Antarctica. Due to the mobility of this group, no heavy amateur radio equipment was provided for, so the writer brought along personal mobile gear normally mounted in a station wagon. There was doubt in the minds of many as to whether or not this power would get very far from Antarctica. We were in for a surprise!

Our first contact was W4VEI/KC4. At first Bob really doubted if we existed, especially an a.m. station in Antarctica. He was about 900 miles from us at the time. A couple of hours later, W7SXP, Don, from Mesa, Arizona, copied us moderately well. At that moment we felt like Marconi must have felt when his first signal came through, but soon we became disappointed by the lack of response to our CQs and the "no acceptance" when we answered someone else. Then came the dawn (excuse me, "Don"!)

One of the more geometrically minded members of our party, Don Ball, began cutting out

pieces of paper to form great circle bearings; weather balloons were borrowed from the aerologist and covered with crayon marks; formulae from every book that could be found were appealed to; and finally we were convinced that the bearing of our beam could not have been worse if we had pointed it straight into the ground and covered it with damp earth. When we finally changed our bearing from 11° to something in the order of 120°, we heard more American stations and fewer Chinese. We went to work about the second week in January.

During the last three weeks of January, 1958, that we operated with this new bearing, we completed over 115 phone contacts; we transmitted some 50 messages and received 30 or more. We were able to copy traffic for KC4USV which was down at the time, and the messages could be delivered by helicopter pilots who flew to us now and then from that base about 50 miles away. Because of camp activities we were limited to about three operating hours a day.

One night the big thrill came when we heard a CQ from KL7FLA, an Ice Survey Station 312 miles from the North Pole. I looked at Marion Smith, our radio man 1st class, and said, "Shall we give him a try?" Smitty's doubtful and shrugging response was "What can we lose?" When Vern came back with the statement that we were "coming in loud and clear", we sat back for a nice QSO from Pole to Pole on 40 watts. Vern even conducted some third party traffic with a mutual friend, Father Cunningham, S.J., a veteran missionary in Alaska. After a contact like that, one sits back and complacently realizes that there are no more worlds to conquer.

Our radio equipment consisted of a Gonset G-66B receiver and a G-77 transmitter. The receiver worked from the 115 volts supplied by the camp generator, and the transmitter was fed by a 12-volt battery. We kept this latter at peak voltage with a power supply built by W1DTA before we left the States. The main asset, however, in utilizing all of the available power was the beam. Telrex of Asbury Park, New Jersey, built a two-element beam for us which was tuned for 14.25 Me. It was a full sized 2-element Yagi with a gain of 5.5, db. The coaxial feedline ran through the main boom, which not only kept it away from the driver, but gave us a mechanical means for turning the beam when required — the way a farmer steers a cow.

Our camp location was one of the few places within 800 miles of the South Pole that is free of ice and snow during the Antarctic summer. There is the floating pack of ice of McMurdo Sound to the east and a few hundred yards to the west is the Wilson Piedmont Glacier. Beneath our feet was weathered rock and glacial deposits. Our first "tower" was built from scraps of wood salvaged from packing crates and we attained the magnificent height of 14 feet off the ground. However, this structure went over in the first 30-knot gust that came along. The beam was



20-meter beam at KC4USC, Marble Point, Antarctica.

bent a little in the fall, and although its symmetrical beauty was marred, its transmission properties were undamaged. The next support consisted of odds and ends of iron pipe and aluminum tubing inserted in an old packing crate and guyed with stray pieces of rope and twine. The beam was twenty feet high! It was not a thing of beauty, but withstood winds up to 40 knots, and while it swung crazily like a weather vane, it stood erect, or nearly so. We tried a folded dipole on 15 meters and another on 10 meters, but the results were not as gratifying.

Most of our reception was on s.s.b. while all of the transmission was on a.m. The G-66B afforded an excellent s.s.b. reception, although we had to keep retuning during a contact. This was not because of the receiver, but to the vagrancies of the generator. On battery operation, it would hold a station, but we did not have enough batteries for this type of supply.

Many are responsible for the success of our station operation, too many to thank by name. Jerry Kelliher, W1DTA, prepared the power supply and tested the gear before it left the States; Mike Ercolino, W2BDS, of Telrex built and donated the 20 meter beam; Don Ball, the engineer, who finally convinced us we were looking in the wrong direction (but who could imagine that Boston was southeast of Antarctica!); and the many Sea Bees who did everything but hold the beam in the air with their bare hands that we might keep going. Stateside, we are grateful to the many hams from the east coast to the west coast who listened to our a.m. signal whining on their s.s.b. sets. Many labored to catch us when they might have been listening to a nice crisp signal belted out from a 1-kw. rig.

(Continued on page 204)



CONDUCTED BY ELEANOR WILSON,* WIQON

ONE HAM'S NIGHT BEFORE CHRISTMAS

(With apologies to Clement C. Moore)

'Twas the night before Christmas when all through the house

Not a creature was stirring, not even a mouse. The rig was tuned up with the greatest of care In hopes that the station I sought would be there. My hubby was nestled all snug in his bed But visions of rare DX danced through my head. When out of the speaker there came such a splatter I sprang to the dial to see what was the matter,

Away to the Collins I flew like a flash And threw in the filter to cut down the hash. With both gains turned back as far as they'd go, I waited to see if his call I would know. When what to my wondering ear should appear But "MC2U, Mobile", solid and clear. What a jolly old signal! I zeroed him quick, But I felt in my heart that it must be a trick.

In the many long years I had been in the game I had ne'er worked a station with such an odd name. I had contacted Danzig and Paris - Bombay And some little village in Paraguay, The QSL cards fairly covered the wall, But MC2U would be rarest of all. At last he stopped calling, 'twas time to let fly. If I messed this one up, I was sure I would die. With quivering lips and shaking knees too. I reached out my hand and the plate switch I threw.

And then, in a twinkling, I heard overhead A racket, enough to awaken the dead. My plate current jumped and the meters swung round, And down the chimney St. Nicholas came with a bound. He was dressed all in fur from his head to his foot And his clothes were all covered with tarnish and soot. A stump of a pipe he held tight in his teeth And something encircled his head like a wreath,



It circled his chest and 'is little round belly Like a meat-ball surrounded by vermicelli.

It seemed rather strange, this peculiar attire. Oh no! Could it be? My antenna wire!!! He held up a feeder, the jolly old elf, And we laughed till we cried, old St. Nick and myself, Then, laying a finger aside of his nose And giving a nod, up the chimney he rose, As I watched from the window, he went straight to work, And, in no time at all, he turned with a jerk. And there on the roof, standing sturdy and tall Was a beautiful beam, with rotator and all!

As my eyes filled with tears that longed to be shed, He peeked in the window and waggled his head. "Don't thank me, my sweet, it's the least I can do 'Cause you see, dear YL, I'm an amateur too!' Then he sprang to his sleigh, to his team gave a whistle, And away they all flew like the down of a thistle, And then, from the speaker, his voice, loud and clear, "Do you know what my call letters stand for, my dear?" His voice became dim as he faded from sight. "M for Merry — C, Christmas, and 2 U a good-night!"





WHOOT members at the Dallas Women's Open Professional Golf Tournament: standing by at one of the tournament scoreboards are K5MTF, W5sBDB, SYL, KEC, and K5GMI. A high light of the activity for the YLs was the meeting of a number of national champion golfers.





Left: For fifteen-year-old KN1GUS, Phylli Zlotnick, and her twenty-year-old brother Sigh, W1NQL, ham radio is a means of traveling around while seated in their wheel chairs, for both have muscular dystrophy. Phyllis operates novice frequencies daily from her Portland, Connecticut, QTH. Right: At the National Convention in Washington last August, W1HAQ unexpectedly found herself operating K4NAA/3, the convention station, with a room full of old-timers kibitzing about her. Sixteen-year-old Marsha McCoy took it all in stride—maybe partly because she's the daughter of W1ICP of ARRL headquarters. Home at Granby, Conn., Marsha QSOs primarily on 10 meters.

A NEW COMBINATION

Ham radio "linked" to golf? Pardon the pun, but the Women Ham Operators of Texas provided the tie-in when they volunteered communications services for the annual Dallas Women's Open Professional Golf Tournament September 5-9th. Eleven WHOOT members, set-up at three locations on the Dallas Glen Lakes Country Club fairways, used two-meter Communicators to relay to golfers and spectators a hole-to-hole report on the score of competitors as they rounded the 18-hole course. Communications were organized by Eddie Aymond, W5UHV, a member of the Civitan Club of Dallas, sponsor of the

tournament, which is played for the benefit of mentally retarded and deaf children in the area. OM W5UHV and YLs K5s GBX, GMI, IPE, KDY, MTF; W5s BDB, KEC, SPV, SYL, YKE; and KN5PSK were commended for their services in what proved to be a very successful communications project.

YL CLUB FD SCORES

Our thanks to W1YYM, Ellen, of headquarters for supplying the following tabulation of YL Club 1958 Field Day logs and scores (class A — field station). See page 46 in this issue for complete schedule of FD results and the

Phone			
Freq. Kc	Day	Time	NCS
3890	Monday	3:00 p.m. PST	W7HHH, alt. W7NJS
3970	"	10:00 A.M. CST	WØUDU, aits. WØBFW-WØPIK
3885	"	2:00 p.m. PST	W6KER, Southland YL Net
7225	**	9:00 a.m. EST	Floridora YLs (4th dist.)
7235	**	10:00 A.M. MST	WøTYB, Loaded Clothes Line
3838	Tues.	9:00 A.M. EST	WØKJZ, Pi-Net
3900	**	8:30 a.m. EST	K4CZP, Blue Ridge Net
29,000	**	1:00 P.M. EST	Hair Pin Net (No NCS*)
28,900	(Ist Tues.)	9:00 p.m. EST	QRMary Round Table (each month
3900	Wed.	8:30 a.m. EST	W1TRE, Yankee Lassies
3900	**	9:30 A.M. EST	W8ATB, Welcome Net
3915	**	9:00 a.m. PST	W6GQZ, Ironing Board Net
7280	**	2:00 p.m. CST	Acara Yls, Kansas (10th dist)
146.1 Mc.	**	7:00 P.M. PST	W6LBO, 2 meter YL Net
3880	Thurs.	8:00 a.m. CST	Texas YL Round Up Net
3985	**	9:00 A.M. EST	Georgia Peaches (4th dist.)
7235	"	10:00 a.m. CST	Texas YL Round Up Net
7215	**	9:00 a.m. EST	W3UUG, Friendly Forty
14,240	"	2:00 P.M. EST	Tangle Net (No NCS*)
7250	Friday	10:00 A.M. PST	W6QGX, YL Round Table
21,390	"	2:30 p.m. EST	KZ5VR, Cross Country

Please address inquiries regarding the above schedule of nets and round tables, which have been registered with the YLRL for the 1958-59 term, directly to YLRL Vice President Kay Anderson, W4BLR, 5210 Raleigh Road, Richmond, Virginia.

September YL column for general summary of YL participation in the June 1958 FD.

Information as listed; call used, name of group, YL who submitted data, nr. of QSOs, power input (A under 30 watts, B 30 to 150 watts), nr. of participants, final score. K5BJU/5 Gulf Area YL ARKlub (Gaylarks), Harriett, K5BJU, 559-B-10-3504

W6BDE/6 San Francisco YLRC, Esther, W6BDE, 211-AB-7-1572

K5QHI/5 Women Ham Operators of Texas (WHOOT), Bea, K5BNH, 215-B-9-1440

K5L7W/5 Women Ham Operators of Tarrant County, Inc. (WHO), Betty, W5ETH, 194-B-7-1320.

DXCC ADDITIONS

W1WPO of headquarters reports that since August the following YLs have been issued DXCC certificates: W38KQ, W5EGID, KH6AUJ, KL7BHE (c.w. and phone) and W3GEN (phone only). KØACC should have been included in our annual listing of DXCC YLs, which appeared in the May 1958 column. Lola's certificate \$1119 was dated 2,5558, with all contacts on phone.

KEEPING UP WITH THE GIRLS

CLUBS:

N. Y. C. YLRL — welcomes all YLs in the N. Y. C. area to join with them for monthly meetings. Contact Lillian Byrne, K2JYZ, for details. At the September meeting Madeline, W2EEO, and Ruth, W2OWL, showed pictures taken at the last ARRL National Convention.

Los Angeles YLRC — At the first Fall meeting Martha.

Los Angeles YLRC — At the first Fall meeting Martha, W6QYL, and her OM W6RDQ, showed slides and talked about their three-year stay in Beirut, Lobanon, where Martha operated as OD5CH.

Washington Area YLRC — met at the National Museum in September and elected the following officers: Pres. W3CDQ; V.P. W3RXJ; Seey. W3UTR; and Treas. W3UXU. K4LMB was appointed delegate to the Washington Foundation of Radio Clubs.

MISCELLANY:

OM WIHHR reports that the latest winner of the Willimantic Jaycees Worked All Connecticut award is W1YPH. Leona is the second YL winner in Massachusetts and the first YL to win the award using c.w. The W-Conn award is issued by the Willimantic Jr. Chamber of Commerce and is available to amateurs for contact with Connecticut's eight counties. Awards are presented at a formal meeting of the Jr. Chamber of Commerce chapter nearest to the applicant's city. . . . Mary, W6QPG, will operate from Wake Island in the YLRL A.P. and the Yl-OM contest using her OM's call, KW6CQ, on 10, 15, 20 c.w. and 10 phone. . . . OM K8GHG reports that in addition to SP5YL, SP3SQ is an active Polish YL (on 15 meters). Bob has worked YU1OE, Mica, of Yugoslavia, several times



A junior at Hollywood High School, 15-year-old KN6RFV, Margo Glasser, has her own DX 40 and HQ110. Dad KN6RFU has his own rig too, but apart from hamming they both share musical interests. KN6RFU has scored the music for hundreds of motion pictures, television and radio shows.

Little Miss Kris Abney, KN4ZTX, of Falls Church, Virginia, operates 7169 kc., using a Globe Chief and an S53A. Kris' uncle, W6KNM, who submitted her photo, became W2BZB in 1929 at the age of twelve. Kris is all of eleven at the moment.



on 15 c.w. . . . Vada, W6CEE, Jean, K6OQD, and Pat, K6PFY, operated ham gear at the Los Angeles County Fair. . . . Meta, WV6BNS, keeps track of her seven grandchildren by daily skeds with her daughter Mary, W6MWU. . . Dot, W4UF/W4ZKD, of Englewood and Gainesville, Florida, presented a paper on her research (blood parasites) at the Sixth International Congress of Tropical Medicine and Malaria in Lisbon, Portugal, in September, . . . For Ruth, W4BWR, and her OM installing mobile gear in their new 1958 Mercury was no labor at all - winning the car in a raffle made the work both Muriel, W1KDY, and Louise, W3WRE, have the last name of Moreau, but are not related. Muriel lives on Russell Street in Winooski, Vt. Louise lives on Russell Avenue in Johnstown, Pa. . . During her stay at a Birmingham hospital K4TWN used a six-meter Communicator for many hours of pleasant QSOs, including skeds with her OM, who operated mobile. Ethel's doctors and nurses warned visitors that her illness was harmless but that the ham radio bug might be contagious.

Strays "

Rules for the 4th WAE DX Contest have just been received from DL7AA, DX Manager of DARC. They are much the same as usual except that the phone portion has been dropped due to the small number of such entries in the first three holdings of the contest. Details on the c.w. section, coming up from 2100 GMT January 9 through 2100 GMT January 91, will appear in "How's DX?" next month. A self-addressed envelope sent to the DARC DX Bureau, Fuchsienweg 51, Berlin-Rudow, Germany, together with one IRC (airmail five IRCs) will bring score and summary sheets.

A whole raft of equipment was stolen during October from Bil Harrison's Jamaica store. Items and serial numbers are as follows: 32V-1 (283), 32V-3 (661), 32V-3 (297), HT-33 (158280), Viking II (5770), Pacemaker (16181), S-53A (56729), S-94 (172579), S-102 (95628), NC-300 (1926). Also taken was a quantity of hi-fi gear. A reward is being offered — contact Harrison Radio, 225 Greenwich St., New York 7. Telephone BArclay 7-7777.

ZS3JW says he has five hams in his family, and wonders if that is any sort of record.

If it's results you are after, call on QST—the stolen Communicator mentioned on page 10 in November has already been recovered. (The local hams did some excellent detective work.)

CONDUCTED BY ROD NEWKIRK.* W9BRD

Whoa:

The searing sun sank low behind him, alkali haze settled like a shroud over the thirsty plains and Pecos Pete turned his imported cayuse toward the home corral where Sagging V wranglers gathered after a hard day's punchin'. Pete had a date tonight with Nepal Sal, a cute little number just in from the East, so he spurred on his nag at a gallop.

Git along, git along, Git along little dogic . . .

After a splash of cool water and a pan of hot grub Pecos saddled up and headed for the Old 20 bar. He inspected his gun's loading near the door and swaggered in toward the low end where Nepal Sal already was singing sweet songs to the boys. Elbowing through the mob, he gave Sal a quick call and glared meanly around him. 'Pokes scattered to either side, a couple of dudes from New York almost swallowed their cigars, and a hush fell over the house. The admirers around Nepal Sal melted away. All except one — rough and tough young Howlin' Sam of the Double Diamond range. Sam hitched up his belt, whistled at Nepal Sal and returned the snarls of Pecos Pete, But Sal played hard to git.

It's all yore misfortune
And none o' my own . . .

Pecos Pete spat viciously, tossed off one more and then really lit out after Nepal Sal. But Howlin' Sam blocked his way. Old Sol behind the bar pleaded, "Now we don't want no trouble, boys," and hit the floor. Bystanders scrambled under tables or hightailed it out of range. The air was electric in the Old 20 now. Many a grizzled OT went plumb loco and bit off his pipe on the spot. Nepal Sal commenced another tantalizing tune with Pete and Sam all ripe to draw.

Mah patience is shot And mah necres are a-janglin' . . .

Sal cut off her song with a chirpy scream as Pecos Pete and Howlin' Sam grabbed for steel. Two blasts rang out together in the deepening dusk. Somebody laughed. Then somebody sobbed — the lights went out for Pecos Pete. Fickle Sal sashayed away to listen for Howlin' Sam's phone. Poor Pete crawled out of the shack and went downstairs to change fuses, bitterly knowing he was no longer top smoke in the West.

What:

And tomorrow the junkbox will be nore new home. . . . Well, Pecos Pete can always reach for more copper and try a comeback. Say, lots of DXcitement in the slots over the past few weeks. In the following band-samplings frequencies (in number of kilocycles above the lower band-limit) appear within parentheses. E.g., (9) = 14,009 kc, if the paragraph


*4822 West Berteau Avenue, Chicago 41, Ill.

treats 20-meter work. Times are GMT using the nearest whole-hour figure such as 7 for 0720, 0 for 2349. Thus in the ten-meter phone paragraph "HZIAB (652) 15" indicates that HZIAB has been observed using 28,652 ke, around 1500 GMT. Let's commence the conspectus. . . .

side-band stylists.

O.w. rolls out its red ionospheric carpet for all and sundry. "The band has been hotter than a ZD2 at noon," according to WIMEL, Agreement is registered by K2s AYC MHY, W3GYP, K3AMH/4 (80/57), W5KLB, K6GHC, W7QNI, W8s BMX, CSK, NOH, K8HTI, K9s ELT (67), GDQ ISP JIN and V23BUR because of GE1AD (82) 17, GR6CK (22) 16, GX2BT, DM2ACN, DU7SV 100), E72VB (20) 20, FASAN, GB2SM just England,) HA5DD (38) 17, ITIZDA (63) 18, KB6BJ, KG4AZ, KP6AN, KZ5S DE IF, LAS 1WF 2KD 90D, LX2GH, OESKI (75) 16, SP5 6FZ 7HX (110), SV98 WP (40) 20, WR (42) 11, TF3SF, UAS 1BE 2KAW (80), 4FF 6KOB, UB5UW, UF6FB (82) 16, UO2BA (150) 15-16, VK9DB, VP7BT, V05EK, VU2RM 0, XES 1AX 1YF ØNHD, ZC4HK, ZD2JM (60) 2, ZES IJV 7JY (41) 15, 4X4s IK IO and IV.

15 phone is flippin', too, Reporters W1MEL, K1CCA (103/65), K2s INP (129), MHY, W4ZSH, K4OAQ, W5KLB, W6s KG OJW ZZ*, W7VCB, W8s NOH Y1N*, K9s GSC JIN, K6LEQ and VE3EIL give the word on CE3RC, GNSS AA EH EU, GPs 1AM 5EC, GX1BY, EL2N Z, FS7RT* GC2AAO, HG1RY, H12MC, HK4AQ 3, HL9KS, HP1s LB VA, HR2RH 2-3, IT1CDS 3, YL KA2HA, KG4s USR* USV*, KG4s AU AZ*, KX6BQ*, KZ5s AG KD, MP4BCC 12, OE1DH 20, PJ2s CE MC*,



SVØWT, TF2WDD (403) 23, TGs 7AB 22, 9RY 9US, TI2s galore, UF6FB, UQ2AN (216) 12, UR2AO, VE1ADE of P.E.I., VESS HV MO SO TE, VPs IEE 3, 2DJ 5AR 0, 5ER 6JC 6ZX 7BX 19, 9BN 9DM, VU2CT (205) 18, XEIs in number, XW8AH (15) 17, YS1s JM (409) 12, MM, ZB1s DC US USA, ZSs 5DW* 6AQQ* 15 and various 4X4s,

ZBIs DC US USA, ZSs 5DW* 6AQQ* 15 and various 4X4s.

15 c.w.'s full DX potential is being realized by WIs EQ KGH MEL (31/3), KIs CBR CCA, W2s ETU HMJ, E2s AYC IXP MHY UPD, W3LAX, W4s USM YOK, K4s IGD OAQ OTG PHY, W5KLB, K5KGF, W6s KG OJW ZZ, K6s QHC THZ, W7s DJU QNI VCB, W8s CSK NOH, K8HTI, W9s FNX (85/71), LNQ (125/115), K9s ELT GDQ GSG ISP JIN, KØs HGB JPL LEQ LFY, 11ER and VE3EIL who account for CE1AD, CN2s AQ BK (40), CN8s CC DJ FM GH MK, CR6s AI CK (50), CTIID, CXs 2BT (60), 5CO (62), DM2AEB, EA6AM, ELIK, ET2s KY US (30), FA9RW, FF8BF, FO8AJ, GC3LXK, GD3FXN, HAs 5AM 5DH 5KBR 8WS, HC8GI (35), HPISB, HVICN, ISIS CXF MM, ITIS AA AGA ZDA (77), JAs 3IS 3TT 3UI 60K 7AD, JTIYL, K6IGP/KP6 (37), KA2KS, KB6BJ, KM6BL, KR6JF, far-south LUs IZS (20), 22S (100), LZIAH, OEs in concert, OA4s AGI FT, OYIR, PJ2s AL CJ ME (40), dozen SPs, SL7BC just Sweden, ST2AR, SVØs WR WY, TF3s KG SF, TG7AB, TT2s LA WR, UAS 1AU 1AS 2KAW 3BF 3CC 3II 3KBR 6FQ 6KTB 6UF 9CM 9KQA 9OI 6CN, UB5s CK FG IO KCE KIA UW, UC2s AX BB CB KAB KAR, UF6FB, UN1AE, UO5AA, UO2s AB AR AS BU, UR2KAE, VESTO, VK0TC, VPs 7BT 7NA 8CR 9BO, curious VP9AB (40), 1GZ (21, VOS 4EZ (20)) 20, 5EK, VR2DG, VSS 1GL (40), 1GZ (21, VS AEZ (20), ZZ, IK RP (20), ZDs 1FG (30), 78A (45), ZES 1JN 1JY 3JO, ZL5AC (40) of New Zealand's Antarctic, 4X4s CJ CK JT JU and 9GICR.

15 Novice doings supply stuff like CE1AD, DU7SV, H46BJ, OKSKOT, PY4OD.

15 Novice doings supply stuff like CE1AD, DU7SV, SP91A, T1ELA, VKs 3TF 3VJ 6EJ, WG6AHS, WH6s CNK COK, ZLs 1MT and 2AOV to the eager logs of KN1IMP, KN2HIY, KN3BUZ, KN6s EBL (one more continent to go for WAC), EBX and W76BVR. The latter also managed KP4AOO on 40-meter code.

continent to go for WAC), EBX and WV6BVR. The latter also managed KP4AOO on 40-meter code.

20 c.w., harassed by mountainous QRM as the result of phenomenally short skip, performed willingly for W1s KGH (150/126), MEL, K1s CBR CCA, W2s HMJ JBL, K2s AYC MHY UPD UYG, W3s GYP LOS (75/53), W4s FFF USM (113/80), ZSH, K4s IEX IGD OAQ PHY RPD, K5KGF, W6s FZH JQB KG ZZ (195), K6s CQF (121/67), ICS QHC SHJ, W7s DJU QNI VCB, W8s BMX CSK NOH YGR (125), K8ERU, W9FNX, K9s ELT JIN, K6s HGB JPL LFY (112/63), CE3AG, I1ER, VE3EGG (40) and VSIFJ, Delectables detectable include AC4AX (100) 12-14, AP2C (50) 3, BV1US, CES 9AK (62) 5, \$AC (100) 20, CN2BK (37) 0, CN8s BF FV GD LC, CRs 6BX 6CK 7BC (60), CT2s AI BO, DMs 2ADB 2AQH 2AVN 3KCK 3KIB 3KKJ, DU7SV, EAS 6AM 8BK 8CP (40) 7, ELIX, ETZKY, FASAN, FB8ZZ, FF8s AC/GN of the new state of Guinea, CC, FK8AS (10) 12, FP8AP, FQ8s AJ (44) 6, AP (85) 5, HA, FUSAE (80) 10, FY7YE (60), GCs 2FZC 3AAE 3HFE, GD3FBS, HAs in number, HCs 1HL 4IM, HKs 4JC (8) 3, 5CR 5SG (73), HL9KR (30). HPIVA, HRS 2PG \$AA (14), HVICN (50) 21 as guest-operated, ISIZUI (44) 1, IT1s AE AGA AQ ZDA (45), JT1AA, JZ9DA (20) 11, scads of JAs in all call areas, K2ILQ/KG6, K6IGP/KP6 (42), K6IZJ/KG6, KA2s KS RS, K86BJ, KC4USV, KGs 1CJ (37) 1, 1DL (38) 2, 4AP, KM6s BK (15) 8-11, BL (48), KR6s EO QW RP, KSs 4AY 4AZ 6AG (75) 11, KV4s AA (80) 22-2, BO (20), KW6CU, KX6s BT (40), CJ CW (72), LZs 1DX 1KPC

2KDO 2KLR (81) 0, 2KSH, LUS 1ZE 1ZS 2ZS of the Argentine's antarctic proximity, MP4DAA, strange MT4TG (31) 2-3, OD5LX (25) 4, ON48 BQ and CK in Luxembourg, OQ5s EH PE (64) 22, Belgian antarctic-outposter OR4s OR VN (98) 3, OX3UD OY7ML (52) 19, PY7AN/6 on Fernando de Noronha, PZ1s AG AM (45), AO AR, RAEM of Moscow, SL5s AX DE of the Swedish military, SV9WR, T12s PZ WD WR, YL UA3RU, UA1KAE/3 of Russia's antarctic endeavor, UA2s KAR KAW, UA9s CM DN KCA KCC (58), KKC, UA6s FF FS IJ JB KAD KAR KDA KIA KJV KKD KQB KUV KZA (85) 12, OM RK, UB5s en masse, UC2s AR BB CB (30), KAR, UD6s BG FA (70) 1, UF6s AF FB (4) 0, UI8AK, UL7IB, UN1s AE (50) 5, KAB (1) 3, UO5PK (60) 5, UP2NM (28) 23, UO2s AB AJ AO AN AS BM KAV (53), UR2s AO (30) 4, AT (5) 20, BU (5) 22, VESS AB PB TO, VKs 9KX (35) 10, 6KT (40) 11-12, VPs 3AD (55) 2, 5AR 5BL 5LI 7NA 8BI (31) 0-1, 8CR (10) 6, 8CY (85) 0, 9DM 9EP 9Y, VOs 2EW 2GW (38) 0, 3CF (85) 21, VR2s DA (86) 10, DG DK, VSs 1CZ 1FJ 1GB 1HU 1HX 1JF 6AE (55), 6CO 6DS 9AC (49), 9AT (51) 23, VU2RA, Ws 2EPS/KJ6 3ZJU/KP6 9HYM/KG6, XW8AI (38) 15, XZZTH, a dozen YOs, YV5GO, ZBs 1NB (43) 21, 2A 2I (40) 4, 2R, ZCS 3AC (82) 12, 4CB (40) 15, ZDS 1FG (85) 4, 2DCP (55), 2JM (88), 78A (50), 8JP, ZEIJV, ZK1BS, Chatham's ZL3DA, ZP5s AP AY (56) 2, 4X4s FN GB GY (52) 22, 10 JU, 9G1CR, 9K2s AN AT (12) 3 and AU.

9GICR, 9K2s AN AT (12) 3 and AU.

2O phone satisfied KICCA, W4USM, W6ZZ*, K6ICS, W8YIN*, K8CFU, VEIPQ* (4± on s.s.b.) and VSIFJ with the likes of BVIUS, CN8MM*, EL4A (310) 21, GD3GMH* (308) 19, HC1AG* (303) 1, HL9KR, HVICN (283), HZ1AB* (310) 0, KA2YA* (302) 10, KC4USA*, KG1s AJ* (293), FD*, KR6CP* (315) 9, KX6BP*, KZ5CN* (306), MP4BBW* (308) 2, OA4GB*, OH9NC* (305) 18, OK1MB* (305), PJs 2AA* 3AE (315) 4, TG9AD, VPs 1SD* (310), 5ER* (310) 23, VOs 4ERR* 5FS* (300) 19, VSs 2FJ (195) 14, 5AT 9MA*, VIZRM* (310), W3ZA/3W* (324) 14, YS1MM (302) 1, YV5EC, ZLs 1ABZ (315) of the Kermadecs, 3DA* (314) of Chatham, ZS3E* and 5A1TB* (308) 19. The little stars blink for s.s.b.crs.

5A1TB* (308) 19. The little stars blink for s.s.b.ers.

4O c.w. gains momentum after a slow start this season. KZGJS declares, "Never thought 40 much good for anything but rag-chewing, QRM and QRN. But things are happening!" And WIVEZ remarks, "Hearing quite a few DX stations calling CQ without W/K replies. More of our gang should avail themselves of 7-Mc. possibilities." Those thoughts are shared by K2AYC, W3LAX, W4FFF, K4RWH, K5LZD, K6QHC, W7s DJU VCB, K8EEG, K8HGB and KP4AOO who hit the 7-Mc. bull's-eye for DM2XLO. ELIK, FASEC, HC2ME, HP1TC, HR6AA, JAS 1BC 1BVS 2BP 21W 3AMM/2 SIA, KA9PW, KC4USB, KX6BP, OE6KD, PJ2MF, PYs 6BQ 6CB of Fernando, SP9KAG (105) 3, UA6FS, UB5AZ, UC2KAB, VK9XK, VPs 2SH 5BL (3) 2, 7BT 9AB (again!), WH6S CKL COK, XE2BF, YO3FD, YUs 2IJ 2LP 3OS and break-of-dawn ZL/VKS......Forty phone's rag-chewers' monopoly was broken by KP4AOO in snagging H18BE and PJ2MC. Say, who's working DX on eighty?

160 c.w. welcomes the 1958-59 season's organized DX efforts as announced by W1BB, principal promulgator and protagonist: "The Transatlantic and World-Wide 160-Meter DX Tests will take place at 0500-0730 GMT on these Sunday mornings — December 7th and 21st, January 4th and 18th, February 8th and 15th, During those periods special efforts will be made to contact European, Asian, African and other 160-meter amateurs throughout the world. Working DX on 'top band' is challenging and extremely interesting. Interference by atmospherics, BC harmonics, loran, etc., calls for extreme patience, perseverance, a top-notch s ation and keen operating techniques.

Hams are where you find them, an ecological truism, and these landscapes are striking studies in DX environment. Left to right, this page and next: (1) A cleanly mounted cubical quad certainly does something for the Burgos villa of EA1GH. (2) That's ZD6JL's three-element beam and Blantyre back yard. (3) Polar bears get under foot at the Dickson Island diggings of UAØKAR and this one seems to be on the trail of a discarded pizza pie. (4) Lastly, we chance upon LA2JE/P enjoying his morning Hope Island, Svalbard, constitutional accompanied by some of Jack London's old cronies. (Photos via Ws 61TH, 6NXP, 9WHM and 11CP)





An active group of British and other overseas amateurs, in cooperation with U. S. operators, are behind this effort, a yearly DX activity since 1932. All amateurs throughout the world of 160 are invited and urged to participate. There still are new 1.8-M.c. countries to work and 'first' to be made. Most W/K/VEs will operate in the 1800-1825-kc. segment while those in the West will use 1975-2000 kc. DX mainly will be found in the 1800-1875-kc. region, particularly 1800-1835 kc., but don't neglect 2000-kc. DX possibilities." W1BB recommends that W/K/VE stations call CQ DX TEST during the first five minutes of each hour, listen during the second 5-minute period, call for five more minutes, etc., until the DX ball starts rolling. Send reports of results and observations to W1BB and/or Jeeves & Co. — good luck and fine fishin'! An active group of British and other overseas amateurs, in

Where:

Asia — Concerning HZ1AB verifications we hear from W31DU: "Anyone who did not receive a deserved HZ1AB card for the period February through April, 1958, can obtain one by forwarding a QSL or note with contact details. All cards so far received have been answered but, due to mail restrictions, malfunctions and other reasons, I feet that many cards destined for me were not received. All applicants will be answered promptly and 100 per cent." More on the same subject from K2SGO: "As of this November I am handling all QSLs for HZIAB. Those desiring direct realises must submit stamped self-addressed envelopes. direct replies must submit stamped self-addressed envelopes. Others will go via bureaus in answer to cards as received. I receive logs from HZ1AB monthly." Bob's offer is good off the air." reports the man himself, W3BKO. "Fortunately my departure from Lebanon took place under relatively peaceful conditions and I was able to ship my gear as well as all logs and a few excess QSLs. I believe I have forwarded a card to every station with whom I had complete two-way contact. However, if anyone has failed to receive a confirmation I will be glad to forward a duplicate from my home address." Now Bob sims to get W8BKO back in action on the shorter end of the DX stick. ____ The XW8AH address that follows is most applicable to the North American grow W EGO suggests that overses DX EVER use: Swdney S. gang. W1EQ suggests that overseas DXers use: Sydney S. Wagoner, jr., c/o U. S. Embassy, Vientiane, Laos......
"I invite all amateurs who QSOd VS1HQ and who have not with privileges to guard is the best possible precaution

that can be taken against such illegalities. Self-policing is

the term.

Africa—"If any of the gang have not received my VE3BQL/SU QSL, deserving parties can apply to my Ontario address [which follows]. Also petition anyone who still owes me a QSL to PSE! My successor in the Middle East is VE3EGD who will maintain phone schedules with Canada. Bob is not a DXer but could develop into one if the business of QSLing 100 per cent and what a job, I appreciate the time and savings in sending s.a.s.e. but I do wish more hams would use the self-seal envelopes or each place a

In contact with W4YOK, UA2KAW stresses Europe Europe — In contact with W4YOK, UA2KAW stresses the desirability of including operator serial numbers on Q8Ls to U.S.S.R. stations where this is possible, especially when club-collective "K" calls are involved....... W8CSK mentions a DM Q8L bureau at Box 37, Strausberg 1, D.D.R., but the Box 666, Halle/Salle, route still is valid K2UYG ran into one LMRF "somewhere near the Azores" which would seem to be a ship in the Norwegian block. We might caution here that FCC-licensed amateurs are authorized to work only other amateurs as indicated by interpositionally serectly non-bam-type prefix-plus-numeral









UR2AR (left) and UA1FE are well-worked soviet DXers. The former frequently is encountered on 15-meter c.w. and phone running up to 200 watts. UA1FE is the son of UA1DG whose picture appears in your June 1958 column. Albert prefers 20 c.w. and a younger brother monitors DX proceedings as s.w.l. UA1-604. (Photos via W9s WHM and UFV)

for a deserving rare overseas op in real need......The boys at KG1CJ guarantee that "QSLs will be sent to all stations worked as soon as stock arrives from the printer. We hope it will be soon because contacts are really pilling up. KG1s on 20 c.w. seem to strike the boys as reasonably rare."... Despite much furious spurious evidence to the contrary, WØAGO assures W1s AZW BDI VG and others that there was no legitimate 14-Mc. operation by HCSAGO.......W10HA reasonably holds that any amateur who has no intention of confirming OSOs with OSLs ought to has no intention of confirming QSOs with QSLs ought to here we go. .

CE1AGI, 146 Bueras, Apt. 6, Santiago, Chile CN2AK, T. Ramon, L'Juana de Arco, Tangier, Tangier Zone CN2BL, P. E. Oxild, 117 Blvd. de Paris, Tangier, Tangier Zone

Zone
GO2US, G. Mestre, P. O. Box 63, Marianao, Cuba
GP1AX, C. Greene (K2DGD), Instituto Linguistico,
Cusilla 64, Riberalta, Beni, Bolivia
FK8AT (via W2CTN)
F1.8AC, G. Malosse, P. O. Box 121, Djibouti, Fr. Somaliland
FO8AF, G. Crauet, P. O. Box 218, Brazzaville, Fr. Equatorial Action

rusar, G. Crauer, P. O. Box 218, Brazzaville, Fr. Equatorial Africa
FUSAE, L. Chaumont, Port Vila, New Hebrides
HA5KFR, P. O. Box 185, Budapest 4, Hungary
HII2ID, L. Decarrel, P. O. Box 596, Port-au-Prince, Haiti
HI1BE (via HI8RM)

HIBE (via HIBRAI)

HK4AO, G. Olarte, P. O. Box 2161, Medellin, Colombia
HL9KS, W. B. Carman (WIBJI), Hq. USA Advisory Gp.,
APO 102, San Francisco, Calif.
HRILH (to W3WTE)
HVICV (via ARI)
HZIAB (see preceding text)
JZ6HA (via W2CTN)
K6IGP/KF6 (to K6IGP)
K90OF/VO1 (to K90OF)
F9RDL/VO1, H. D. Benson, Box 88, APO 864, New York,
N. Y.

KA2RS, T/Sgt. R. W. Stevens, 1954th AACS Sqdn., APO 994, San Francisco, Calif. ex-KA9AA-KR6AA-W4VE-W5MY, Col. F. B. Wester-

ex-KA9AA-KR6AA-W4VE-W5MY, Col. F. B. Westervelt, USMC, Croix Chapeau Medical Installation, APO 219, New York, N. Y. KA9PW (to W7UYO) KC6AO, U. S. Weather Bureau, Koror, Western Carolines KG1AH, Lt. Col. John Wolfe, APO 23, New York, N. Y. KGICJ, L. E. Patience, 1983rd AACS Sodn., APO 23, New York, N. Y. ex-KGICK (to WØUBT)

KL7CUR (to W7WPR)
KR6BF, American Consular Unit, Naha, Okinawa, or via APO 235, San Francisco. Calif.
KW6CU, Box 112, Wake Island
KZ5CM, Box 615, Curundu, Canal Zone
KZ5RR (to W3WTE)
KZ5US, R. Orbach (WA2ABH), Box 399, Albrook AFB, Canal Zone
MP4DAA, P. O. Box 330, Bahrein, Persian Gulf
MT4TC, Box 29, Mogadiscio, Somalia
OA4DE, M. R. Rusca S., P. O. Box 538, Lima, Peru
OA4GR (via OA4DE)
ex-OD5BZ (to W8BKO)
OE3RW/p (to OE1RW)
OE4FF/p (to OE1FF)
OQ0PB, Box 110, Astrida, Ruanda-Urundi, Belgian Congo
OR4OR (via UBA)
PY4OR, Rua Uba 475, Belo Horizonte, M.G., Brazil
SP1TN (to SP1KHA)
SP3SO, Barbara Jarzembek, Box 412, Poznan, Poland KL7CUR (to W7WPR)

PY4OR, Rua Uba 475, Belo Horizonte, M.G., Brazil SPITN (to SPIKHA)
SP3SO, Barbara Jarzombek, Box 412, Poznan, Poland SP8CP, M. Bartuik, Box 336, Lublin, Poland TG9RB (to W3WTE)
TIZUSA (to W3WTE)
TIZUSA (to W3WTE)
UPZKBC, Box 224, Kaunas, Lithuanian S.S.R. ex-VE3BQL/SU, E. C. Veale, VE3BQL, 439 East 42nd St., Hamilton, Ontario, Canada
VK2AOO, A. O'Donnell (ex-ZC5-L1), 207 Buccaneer Bay Rd., Caringbah, N.S.W., Australia
VP2LS, L. Ellis, P. O. Box 171, Castries, St. Lucia, W. I. VP2MX (via KV4AA)
VP9EF, 1604th FMS, APO 856, New York, N. Y. VOIERR (to VQ-4ERR)
VOIPBD (to VQ3PBD)
VSIBB/ZC5 (to VSIBB)
VSIGB, 16 Woodsville Flats, Woodsville Rd., Singapore 13 ex-VSIHO, D. Shepherd, G3LCS, 35 The Crescent, Haversham Estate, Wolverton, Bucks, England
VU2AJ, B. Dutt, Overseas Communications, Service Janjati, New Delhi, India
WZEPS/KJ6 (to W2EPS)
W3VEX/KM6, L. Moorhead, Box 19, Navy 3080, FPO, San Francisco, Calif.
W3ZJU/KP6 (to W3ZJU)

San Francisco, Cain.
W3ZJU/KP6 (to W3ZJU)
W5EMB/V01, J. Whitten, 1933-1 AACS Det., Harmon
AFB, Stephenville, Nild., Canada
W8ZVL/KL7 (to W8ZVL)
W9PBW/ZK1 (to W9PBW)
XE1JP, J. L. Alvarado, P. O. Box 60, Puebla, Puebla,
Morizo

Mexico
XE2MS, P. O. Box 182, Torreon, Coaluila, Mexico
XW8AH, Syd Wagoner (W8UTQ), Box L, Navy 150,
FPO, San Francisco, Calif. (and see preceding text)
XZ2TH (via W2CTN)
YNITF (to W3WTE)
YSIMM, M. Molina V., Box 517, San Salvador, El Salvador
YSITT (to W3WTE)
ZA1s AA KB, Box 42, Tirana, Albania
ZB1DG, A. Farrugia, 16 Castle Hill, Victoria, Gozo, Malta
ZB1TC, A. Cefai, 102 St. George's St., Victoria, Gozo,
Malta

Malta
ZBIUSA, Navy 240, FPO, New York, N. Y.
ZC5GN (via G3JFC)
ZD2GWS, W. Slinger, c/o GPO, Yola, Nigeria
ZD2WCP, W. C. Pitman, c/o West Africa Airways, Ikeja
Airport, Lagos, Nigeria
ex-ZD9AE, B. Brokensha, ZS6AJY, 2 Constellation Bldg.,
Rhodeslield, Kempton Park, Transvaat, So. Africa
3A2CF (to G3ZY)
4S7FM, RAF Ekala, c/o Katunayake, Ceylon
ex-4S7MA, R. Andrec, Com. EL(R) Officer, R. Cy. N.
Royal Navy Barracks, Devonport, Devonshire, England

Whence:

Asia — Word from the Maldives front via W1WPO and ex-4S7DT: "VS9M1 has been using an old army pack set with a vintage R107 receiver so the kilowart boys shouldn't be too discouraged by 449 reports. Also we learn that G3FUB or another G will fire up in the Maldives. This place may soon be cluttered up with r.f.! The rig at VS9MA still is a DX-35 with AR-88 receiver, and the antennas include a long-wire and Lazy II. A beam, probably a quad, is contemplated but a tower must go up first. Our operating quarters may truly be described as a 'shack'. VS9MA's log now shows about 100 countries worked. Our condolences go out to the Yank Sives and Sevens for there are only short evening periods when we can pull them through WLEQ found Svd peaking nicely around 1700 GMT ... __ From ex-VS1HQ: "I've been back at G3LCS since summer and am finally active once more with 45 watts on 20 and 15. A quad is in the works." __ Hilda of KA2HA tells WTVCB she believes herself to be the only currently workable KA YL. __ K3CUI indicates that UALGR-UAØ closed his 3.5- and 7-Mc. Tanu Tuva activation in October after many juicy QSOs from Saryg-Sep near Kysyl. __ VSIGL confirms through W2HMJ the apparent impossibility of Andamans & Nicobars DXpeditionary liceusing at this time . __ JAHBAL writes W7DJI!: "A new class of license will exist in Japan next year. It will authorize JAs to operate c.w. on all bands except 20 and 15 meters and will be much easier to obtain than the present First Class ticket." __ W6BRF and K9ACH write from Turkey where ham radio is just something to read about. The latter is stationed some 95 miles south of Istanbul and enjoys s.w.ling on 10 phone where exceptionally good signals from Ws 1HGZ 1MK 4BLG 4QAA 7MYG, K4ZAJ and other stations pour forth from his 8P-600. W6BRF writes, "As of this date amateur radio, AFRS, and MARS operation is not allowed here although efforts continue for procuring a change in law to permit such operation. Ham operation took place initially in Torkey after WW-II apparently with the tacit approval of authorities. However, such operation was stopped in early 1953 due, it is claimed, to the interception of transmissions in which amateur operators were outspoken and critical of personalities, attitudes, politics, methods, and so early 1953 due, it is claimed, to the interception of transmissions in which amateur operators were outspoken and critical of personalities, attitudes, politics, methods, and so forth,"..., WSYIN perceives W3DL1J performing as W3ZA/3W's second op on 20 side band..., VS9AT's new DX-20 exhaler does well on 14,052-ke, e.w. according to W2HMJ..., Oriental items courtesy WGDXC, OVARA, WVDXC and International Short Wave League organs; FCC-TTU Ban Listes 3WSFM claims Hanoi as QTH and gives the Czech bureau as a QSL route, W3ZA/3W has been scheduling W2JXH daily between 1030 and 1130 GMT near 14,298 kc, ... GM31QZ now enjoys much DX sport as V86EE while near-by club station VS6CT fattens its communal log with a homebrew 35-

only and hold that health and the station VS6CT fattens its communal log with a homebrew 35-watter, AR-88, HRO, Vee beam, ground-plane and dipoles, ..., QSO output by Das Islander MP4DAA has our 14-Mc, school agog.

Africa — Our kalcidoscopic DN scene reflects the new autonomy of French Guinea where FF8AC has been holding forth on 20 c.w., ____, VE3BQL/SU closed down his Rafah activity on the Gaza Strip and returned to Canada by way of Greece and Gibraltar where transcoffee QSOs with SVs and ZB2s ensued. "Ten opened to the U.S. A. a few weeks before QRT time so I had a real blitz giving out SU credits. Fifteen meters didn't open too often to W/K-land but we knocked off plenty of Asians, Pacifics and Far Easterners on that band, Nothing especially startling so far as 20 was concerned, just the usual traffic skeds with VDs." Elyin fought hard for WAS but Idaho, Nevada, N. Alex., Utah, Vt. and Wyo, held out, "Home in Hamilton I hope to be active on all bands as before, 75- and 80-meter net activities included." ______ ET2TO left Eritrea last month but expects to return to Asmara in March or April, "Tom will be busy in Morocco during January and February ______ ES6ALH tells K6DDO of his hunger for Idaho, Me., Mont., Nev., the Dakotas, Utah and Vt., around 21,330 and 28,490 kc. ______ FQ8AF frequents ham bands once again from Brazzaville after six months on the Continent, W1KRS finds him interested in receiving unneeded electronics literature, technical reviews and the like _____ W2BL collided with W1YLY behind the 4-Me. key of CNSGD ______ W8VIN hears that



CONTROL A PROPERTY CONTACT OAK FOR TO SEE HIS THE FOR THE TOTAL TOTAL TOTAL SEE THE CZCHOSLOVAKIA!

ULAN BATOR-MONGOLIAN PEOPLE'S REPUBLIC-ZONE 23

The world's rarest YL dispenses a fetching QSL.

ZS6AQQ may try a little more ZS9ing this month. Meanwhile he has interested ZS9s A and P in the possibilities of single side band. Mickey also notes that the XYL of 15-meter specialist ZS5DW now signs ZS5KQ...... KSERU learns that ET2KY resolutely maintains a black list of DX piggies whose uncouth tactics disqualify them from entry in his log..... Club African data via SCDXC, ISWL and WGDXC: VQIs ERR (September) and PBD (October) were effectively actuated by VQs +ERR and 3PBD... C3JKO now is said to be in the Sudan with operational inclinations... FBSBC expresses his opinion that FBSCD may well be back in the Comoros this month.

Oceania — VS1FJ's voluminous DX notebook deserves another peek: Frank finds that VS1BB'ZC's had a fall ball in North Borneo with W6UOU's s.k.b.-generating sputnik.

... VS5AT is intermittently radio-active on 14-Mc, voice when other activities permit. ZC3AC keeps oozing Christmas spirit on 14,052, 14,082 or 14,109 kc, daily around noon GMT ... K6IGI'PKP6's month on Palmyra passed fast thanks to 300 watts and a phased array on 20 phone, OVARA tags him as an Air Force man Palmyra passed fast thanks to 300 watts and a phased array on 20 phone, OVARA tags him as an Air Force man ... VK2AOO (ex-ZC3AL) tells W6KG that future United Nations assignments may take him to additional rarish locales ... W6ZZ observes ZL2GX maintaining order in 20-meter Kermadees queues seeking consultations with ZL1ABZ. Mike hangs ont around 14,315 kc, and his aversion to c.w. calls many a dusty rusty modulator into play ... K8ERU was particularly delighted to work VR2DK. "Imagine being anybody's first Ohio Q8O!" ... Seekers after WAIL (worked all island locations) credentials may be interested in lines from W3VEX/KM6. "The Midways consist of two main islands. Sand and sparsely populated Eastern. The latter finds use as a remote-receiver communications post and heretofore has based no ham station." Larry hints that somebody soon will take care of that, however KH6AIG and W6PBW completed solar celipse observations and an astronomical quantity of 10- and 15-meter contacts from the Danger

VS1FJ's homespun 25-watter claims a QRO-type DX record: 210/175. The receiver is an Eddystone 888; antennas include a ground-plane for 14 Mc. and an 86-foot wire center fed with open line for 40, 15 and 10 meters. You may recall Frank's equally potent QRP DX work under previous VS9GT and MP4BAB colors. A photo of VS1FJ's Somerset home station, G3IDC, appears in March 1954 QST DX pages.



Islands in October. We second W8YIN's motion for more

Islands in October. We second W8YIN's motion for more eclipses and eclipse expeditions......WVDXC and WGDXC dispatches from the Pacific: ZL3DA's first thousand Chatham QSOs included some 900 with W/K aficianados... VR3A sustained a fractured leg in a Fanning accident and recuperates in Sydney.... VK2AIR of VR2AYY/LH fame still strives mightily for VR5 and/or ZM7 DXpeditionary authorization.

Europe — W2SHC relates interesting PX DXcursional plans of CNSIU: "If all goes according to plan Pitt will be operating 10, 15 and 20 meters, a.m. and probably s.s.b., from the 14th to 20th of this month. He is also applying for a 3A2 call." CNSIU is in process of transferring to Germany and will motor northward through Spain and France, wintry weather and all.....W2HMJ has it that LAs 4DD and 6CF revise estimates of carliest Jan Mayen activity forward to 1960.....Well-known W5MY, erstwhile ex-W4VE-KA9AA-KR6AA, now serves with the Marine Corps near La Rochelle, France, and awaits his F7 suffix. "This is my first tour in Europe," writes Fred, "and probably the last tour for me anywhere before retirement. I have my Navigator and 75A-3 all set up and I'm impatient to get on the sir from this excellent incertion. surpassing his home station's countries-worked tally

South America — CE3AG, assiduously cooking up Juan Fernandez furor tentatively scheduled for next month, redefines the Chilean prefix pattern as follows: CE1-CE8, contnental Chile; CE9AA-CE9AM, Grahamland, Antaretica; CE9AN-CE9AS, Deception Island, South Shetlands; CE9A, Easter Island; and CEØZ, Juan Fernandez. The latter consists of three islands of some 70 square miles total area, these discovered by a Portuguese pilot serving Spain way back in 1574. This gentleman, one Joao Fernandes, had true DX spirit and was granted the islands by the Spanish crown. He stocked the place well with pigs and goats but must have run out of QSLs and 807s, for he soon abandoned residence. Not much more was heard from Juan abandoned residence. South America - CE3AG, assiduously cooking up



When DX men think of the Azores they usually think in terms of CT2BO. This isn't surprising because Gil has logged over 13,000 QSOs on DX bands since 1936. He runs about 40 watts and does fine with that S-40A receiver. (Photo via W7PHO)

(TI9) developments.

of QSLs. . . . VP2GJ of Whitewards Despendency subsction turns out to be none other than ex-ARR staff man VE3QV Pix of Gf6TK, VU2FS and HC2KJ appear — and there is evidence that our fearless factorum, J. J. Jecves, is beginning to enjoy ramifications of TVI.

CONDUCTED BY EDWARD P. TILTON,* WIHDQ

Most of our leading 2-meter operators around the country have worked distances in excess of 1000 miles at one time or another. Some of these long-haul contacts were made by capitalizing on meteor showers or auroral conditions, but a vast majority of all the 144-Mc. DX on record is tropospheric in nature. This predominance of weather-induced DX is even more marked if we include all the work done over greater than normal distances.

Yet how many 2-meter men have worked all the states within a 1000-mile radius? Relatively few have turned the trick, and most of these have done it only recently. Why the lag? The answer is found in the geographical distribution of activity.

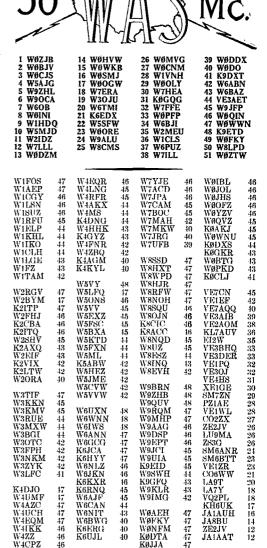
V.h.f. interest developed first in areas of high population density. It took many years to convince amateurs in other sections that operation on a v.h.f. band is worth the effort, but now we have well-equipped stations and alert operators in almost every corner of the country. As a result, 2-meter men less often find their range under favorable conditions limited by an "activity barrier."

For years we have dreamed of working the length of the Atlantic Seaboard on 144 Mc. Someday a Maine-to-Florida contact will be made on 2 meters, and the only real stumbling block in the way is the lack of well-equipped stations all along the line, with their owners knowing when to try. The same can almost certainly be said for a Seattle-to-San Diego QSO. Neither of these events has yet come off, but the Atlantic Seaboard was all but spanned during the tropospheric propagation of early October.

This was no ordinary coastal inversion. The opening first manifested itself far inland during the evening of Oct. 7. Hurricane Janice was churning her way up from the Caribbean, the far western fringes of her skirts hurling Gulf of Mexico weather up over New England, bringing that delightful condition known variously as "Indian Summer" and "World Series Weather." Tropospheric propagation was good on all the v.h.f. bands, around the clock, for days and nights on end. It is often that way during the hurricane season.

Around 2030 EST on Oct. 7, W4EQM, Langdale, Ala., began to hear weak phone signals from the northeast. At 2050, Carey identified W1JDF, Methuen, Mass., raised him on a c.w. call, and the most extensive tropospheric opening on record for the eastern seaboard was under way. W4EQM was busy until 0130 the following morn-

ing, working W1AZK, Chichester, N. H., W2BLV, Haddonfield, N. J., W2ESX, Moorestown, N. J., W1JSM, Waltham, Mass., W2AZL,



W7DYD

W7INX

W4FLW

47

WØDGE

WØEDM

December 1958

^{*} V.H.F. Editor, QST.



Certificates are a dime a dozen these days, but here is one that has real significance. Offered by the Raritan Bay Radio Amateurs of South Amboy, N. J., it sets up a 1000-mile club for 144-Mc. men who have done two-way work over distances in excess of 1000 miles. Proof of such contact should be submitted to W2TTM, Secretary.

Plainfield, N. J., K1CRQ, Bethlehem, Conn., W3TDF, Langhorne, Pa., W2BV, Minotola, N. J., W2AMJ, Bergenfield, N. J., W1AJR, Middletown, R. I., W4FJ, Richmond, Va., K2QJY, Farmingdale, N. J., K2IEJ, Oceanside, N. Y., W1RJA, Milford, Conn., K4EUS, Chester, Va., W1RFU, Wilbraham, Mass., W1RFZ, Fairfield, Conn., and W1KCS, Providence, R. I. Most of these meant a new state for the stations involved, and all were tropospheric firsts.

Several of the fellows listed above reported hearing QRM on W4EQM, eventually finding this to be caused by W4FWH, Doraville, Ga. He and W4LNG, Atlanta, got in plenty of contacts, though we do not have complete lists for them at this writing. W4LNG was alerted by telephone by W2BLV. Ruddy had his final stage dismantled, but got on with his 5894 exciter and did right well.

The following evening the center of action swung slightly to the east, and the long-awaited opening to Florida developed. W4RMU, Oceanway, Fla., near Jacksonville, was the hero of this occasion. Allen had been keeping nightly schedules beaming north at 2100 for some time, and this paid off on the 8th. Having access to weather information, he was not too greatly surprised when W4LTU, Falls Church, Va., called him on c.w. after his 10-minute schedule transmission. While this QSO was going on, W4RMU's telephone rang, and W2BLV reported that he was \$3 in Haddonfield, N. J.

W4LTU swung his beam around to the northeast to spread the word and another DX session was rolling. Allen was going strong until 0200 EST on the 9th, working, in this order, W2CXY, Chatham, N. J., W2PAU, Westmont, N. J., W4DBY, Rome, Ga., W3PYW, Silver Spring, Md., W2BV, W3TUZ, Wheaton, Md., W2AZL, W2AMJ, W1REZ, K4TNB, Arlington, Va., K2QJY, K2GQI, Keyport, N. J., W4UMF, Falls Church, Va., W3TDF, and W3UJG, Rockville, Md.

W4RMU sent us upper air soundings taken over Charleston, S. C., at 1900 EST on the 8th and 0700 on the 9th. Janice was centered out in the Atlantic, east of Myrtle Beach, S. C., during this period, and an elongated high-pressure area extended down the Atlantic Scaboard. The 0700 temperature curve for Charleston shows an 18-degree inversion at 4000 feet, with temperatures higher than the surface reading all the way up to 15,000 feet. Dewpoint readings show very marked layers of dry air between 3000 and 6000 feet and 14,000 to 15,000 feet.

Allen reports that conditions did not seem to be entirely reciprocal. At no time did he hear more than 3 or 4 stations, and the band was dead for periods of ten minutes or more, yet stations all the way from Georgia to New England were hearing and calling him. W4TKE, Gainesville, Fla., came on at 2345 EST, but managed to work only W2AMJ. W4MBR was on in Vero Beach and heard W4RMU working W1REZ, but neither he nor W4TKE heard any W1s. The W1s, on the other hand, heard W4RMU as far north as W1AZK, Chichester, N. H., who reported Allen S3 at 2237 EST.

To answer the many "Where were you?" queries we received, W1HDQ was on 220 Mc. both nights. There we still have an activity barrier. Signals from the southwest were simply tremendous — what there were of them. W3UJG, Rockville, Md., was S9-plus for hours on the night of the 7th, and we managed a QSO with W4UBY, Annandale, Va., who was running only a 6360 and an indoor beam. He was the end of the line. Who knows what might have been done, had some 220-Mc. stations been active in the Carolinas or farther south, with a reasonable

RECORDS

Two-Way Work 50 Mc.: LU3EX - JA6FR 12,000 Miles — March 21, 1956 144 Mc.: W6NLZ — KH6UK 2510 Miles - July 8, 1957 220 Mc.: W9EQC - W2DWJ 740 Miles — September 17, 1957 420 Me.: G3HAZ — DL3YBA 500 Miles — June 19, 1957 1215 Mc.: W6MMU/6 - K6AXN/6 270 Miles — Sept. 21, 1958 2300 Mc.: W6IFE/6 - W6ET/6 150 Miles — October 5, 1917 *3300 Mc.: W6IFE/6 -- W6VIX/6 190 Miles - June 9, 1956 5650 Mc.: W6VIX/6 - K6MBL 34 Miles — October 12, 1957 10,000 Mc.: W6VIX/6 - W6BGK/6 124 Miles - June 23, 1957 **21.000 Mc.: W1NVL/2 -- W9SAD/2 800 Feet - May 18, 1916 *Band now 3500-3700 Mc. **Band now 22,000 to 23,000 Mc.

amount of power and big antennas? The events on 144 Me, these evenings give some clue.

50-Mc. DX News

If there ever was any doubt that Cycle 19 (sunspot number records date back to 1750) is the hottest ever, it should be dispelled by our 50-Mc, experience this fall. In the previous cycle there was only one year (1947) in which an appreciable number of 50-Mc, contacts could be made across the Atlantic. We have already had two record fall seasons, 1957-8 having offered 50-Mc. DX almost daily from late October to February. How will it go this year?

The transatlantic F_2 DX season began Oct. 14, at least a week ahead of schedule, with reception of European TV signals up to about 50.6 Mc. in midmorning. The first cross-band contacts with British 10-meter stations were made two days later, and the band was open between the East and West Coasts the same day. The first transcontinental contact we have record of was made by K6SRC, San Bruno, Cal., and W4CQP, Hollywood, Fla., at 0731 PST, Oct. 16.

The automatic c.w. of CTICO, Lisbon, Portugal, was first heard by the writer and WISUZ on Oct. 18. Manuel came through progressively earlier the next two days, his signal appearing out of the background noise at 0700 EST on the 20th. It should be a relief to 6-meter men on the West Coast to know that CTICO may now be found on 50.008 Mc., instead of his former 50.1, probably the worst possible spot for weak-signal DX work. Thus far we have heard him only on automatic. Though the keying sequence has been changed he still sends "CQ de CTICO." Long dashes are interspersed, to show that this is in the nature of a test transmission.

E12W, near Dublin, Ireland, worked his first 50-Mc. DX of the fall season Oct. 19. Harry was on voice, using the same frequency as last year, 50.016 Mc., though he may move up higher in the first 100 kc. soon.

KL7AUV, Anchorage, Alaska, heard his first signs of 50-Me. DX Oct. 15. At noon on the 17th JAs started coming through, weakly and with deep fading, Jack and wife Margie, KL7BLL, worked three of them, the opening lasting about an hour. Signals were better on the 18th, and 13 contacts were made with 10 different JAs, between noon and 1408 Anchorage time. The Alaska 6-meter fraternity has lost KL7AZI, KL7MS and KL7CDG, all of whom are now in the States, but Jack hopes that more recruits will come in to fill the gap left by these stalwarts. Anchorage stations are working above 50.1 Me. this year, to keep down local QRM at the low edge.

A path never before covered on 50 Mc. was worked on Oct. 8, when CT3AE, Madeira Islands, worked JA3CE and KA2AS around 2400 GMT. Signals were of moderate strength, with much fading, José reports that his beam peaked southwest for best signal strength. Was this long-way-around transequatorial seatter? CT3AE found the band open to Japan again on the 11th, working JA3CE and

JA2AEQ. Transequatorial scatter to Argentina and Brazil was very good, the band being open for this mode 7 out of the first 12 days of October.

One ham who hit the *TE* season right on the nose, without knowing what he was getting into, is KZ5CN, Howard Air Force Base, Canal Zone. At the urging of friends in Caracas, Skip got on 6 Sept. 30. He finished hooking up his 6-meter converter at 2030 on that date, and two minutes later he heard LU1ABF calling CQ 6. Contact was made, and at once KZ5CN found himself swamped with calls from Argentina. Up to Oct. 10, KZ5CN had heard only LU and CE, but he and KZ5LP will be watching the band in other directions.

An interesting prospect for 50-Mc. DX is VU2CQ, Bombay, India. Mickey was on 6 during the previous solar cycle, and is an old hand at all kinds of DX work, W1YPK and others tell us that he is on 28.25 Mc. looking for v.h.f. men in the States who can work on 10.

Transequatorial work, some of it apparently not of the TB scatter variety, is reported by W5LFM, San Antonio, Texas. Cal worked LU3EX, LU41FN, XE1PFE and XE1NI. Sept. 20, the latter two presumably by sporadic E. CESAE, CVJ. OA3AAF and many LUs were heard, in an evening session lasting from 1850 to 2235 CST. On Sept. 28 the IGY stations were heard at 0840 CST, by normal F_2 -layer propagation. They stayed in all morning, with varying strengths, reaching the strongest on record around noon. CESAE remained audible until about 1615, but in all that time no 50-Mc amateur signals were heard.

We strongly suspect that most South American 50-Me. operators are so surfeited with TB-type work in the evening hours that they do not monitor the band extensively in daylight. Early in the morning of Oct. 16 we heard many Spanish-speaking f.m. telephone signals near the low edge of the band, and the IGY stations were in for a short time around 0900 EST. Back-scatter signals from W2 and 3 could be heard at W1HIDQ at this time, but not a sign of a South American amateur signal could be found.

Something new in 50-Me. DX broke at midday Oct. 23, with the appearance of XEIGE in northeastern U.S.A. Not that Jeff is any newcomer on 6 anywhere in the country, but to have him boom in with an S9-plus F2-type signal is new. We've worked XEIGE by every weak-signal mode known to man, and for many years, but by all reports there was nothing weak about the signal he poured into W1 and 2 during the Oct. 23 noon hour. It's less than 2200 miles from Southern New England to Mexico City, so this is on the near edge for normal F2. Your conductor missed this one, so we will have to wait to check the reports in greater detail, before classifying it as to propagation mode, but it was different from anything heard from XEIGE in these parts heretofore.

We write this material with the feeling that all that has happened thus far (up to the last week of October) is but a prelude to one of the most interesting seasons 6-meter men have ever experienced, and that what we report here will

Don Goshay, W6MMU, tests out his 1296-Mc. station in preparation for an onslaught on the DX record. W6MMU, 6 has broken the record twice, the most recent expedition being described herewith. Equipment is crystal-controlled for both transmitting and receiving, and c.w. only is used on 1296 Mc. Communicator is employed in liaison work. Details of the W6MMU 1296-Mc. converter will appear shortly in QST.



read like ancient history by the time it appears in print. One thing seems certain, however: even if we are over the peak of this solar cycle, its declining phase should spring plenty of surprises.

Best guesses now are that paths in the northern hemisphere will show m.u.f. about the same as last year, but that there will be more disturbances. Aurora should be more frequent, and more violent. North-south openings, usually associated with disturbed periods, should be more frequent than during the rising phase of this cycle. African countries may come through, even if the m.u.f. on east-west paths above the equator falls below last year. Watch the frequencies just below the band for commercial signals, and be sure you check in all directions. Don't give up on 6 just because the Europen TV signals stop coming through!

the next night. There was just a slight trace of fuzz on some 6-meter signals when your conductor checked at 2230 EST, and it disappeared soon after, so we quit. A look at 0630 on the 24th showed some faint buzz on near-local signals, but no DX. At 0715 things picked up, instead of fading out, and W1, 2, 3, 8 and 9 signals came through for more than an hour thereafter. We heard our last aurora signals at 0830, which is the latest we can recall hearing an aurora hang on into the morning.

Activity on 220 Mc. in the Los Angeles area has reached the point where net operation is being started, K6GKX writes that the Inter-County Net convenes on 221.5 Me. each Monday, Wednesday and Friday at 2000 PST. The first session had 15 participants and it is expected to at

Here and There on the V.H.F. Bands

The annual Midwinter V.H.F. Conference will be held Dec. 6 at Western Michigan University, Kalamazoo, according to word from W8NOH. Chairman will be W8CVQ. Reservations may be made through him or W8JUU.

A preamplifier for 50 Mc, can be had the easy way by using a TV booster tuned to Channel 2. Jim Robinson, call not known, uses a Mallory MTB-13X to hop up reception on his S-106.

Some of the contact totals now being run up on 6 are all but unbelievable to those of us who lived though the sparse activity of the early '50s. As an example, K5OQN, Houston, Texas, has 457 QSLs for contacts made between March 15 and Oct. 1 of this year. Most of these were made with a Communicator, while his 250-watt rig sits idly by.

The SCM for South Texas, who passed along the above info, also tells us that W5TKP is working out with a transistor rig on 6, putting some 16 milliwatts into the autenna.

Having gotten up to 42 states on 6, W7MAH, Reno. Nev., is putting a big signal on 144 Mc. as well. John has a 4X250B, a long Yagi and a 417A converter ready for DX schedules. He will continue on 6 during the F₂ season, too, in hope of catching Delaware, South Carolina, Kentucky, Wisconsin, West Virginia and North Dakota. Nevada going begging on 6? Times have changed!

From Down Under, VK3ZDG passes along the details of the Australian limited license. It involves a technical examination of somewhat stiffer nature than our General Class. Privileges are the same as for the regular ticket, except that operation is confined to the frequencies above 50 Mc., and the holder may not use c.w. May be that would be a good idea here — make it a privilege to use the code! Holders are identified by three-letter Z calls. Aussies may soon lose 50 Mc. to television, though they are trying hard to retain it for the present, at least.

Tropospheric scatter schedules are still being maintained by WølC and W5VWU, as reported last month. Signals are heard regularly both ways over this mountainous path, but generally the copy is poor. Not enough experience has been accumulated over circuits of this kind to know what to expect, and opinions differ considerably. On a path where tropospheric bending is likely to occur there almost certainly would be stronger signals in the warm months. Over rough and irregular mountain terrain there is likely to be almost constant turbulence, with conditions favorable to scattering, but not to bending, with the result that conditions should vary little around the year.

Here's some utusual mobile DX on 144 Mc. WØZJB, returning from the National Convention, caught a tropospheric opening while driving across Ohio and Indiana. W4HJQ, Glendale, Ky., was raised when WØZJB/8 was 20 miles east of Columbus, Ohio, a distance of about 240 miles. Contact was maintained to Richmond, Ind., W8SQU, Cleveland, was picked up about 50 miles west of Columbus, and held into Indianapolis, about 250 miles. All this was without the usual mobile flutter. The W3MSR/9 mobile work with W9TQ and WØYPT, reported last month, was on 144 Mc., not 50 as stated in November QST.

This sunspot cycle being what it is, we should not place too much dependence on past experience in looking for DX on the v.h.f. bands. Auroras, for example, may be showing up at all hours, rather than just the late afternoon or early evening. Take the period beginning Oct. 22, for example, There was a fairly good aurora the night of the 22nd, early in the evening, but fellows who hung on for a late-evening recurrence waited in vain. There was a milder aurora early

92

2-METER STANDINGS

Figures are states, U.S. call areas, and mileage to most distant station worked.

The state of the total in or metal.	
WIREZ29 8 1175	STECTION IN P. 1100
WIREZ29 8 1175	W5CVW11 5 1180
WIAZK24 7 1205	W5NDE11 5 625
WIREZ. 29 8 1175 WIAZK. 24 7 1205 WIKCS. 23 7 1150 WIRFU 23 7 1150 WIAJR. 22 7 1130 WIAJR. 22 7 1130 WIHDQ. 20 6 1020 WIMMN 20 6 900 WIZY 19 6 875 WIAFO. 17 6 860 WIZJQ. 17 6 860 WICLH. 17 5 450 KIABR. 16 6 8140 WIBCN. 16 5 650 WIKHL. 16 5 570	W5CVW11 5 1180 W5NDE11 5 625 W5VY10 3 1200 W5ONS9 3 950 W5FEK8 2 560
W1RFU23 7 1120 W1AJR22 7 1130	W50NS 9 3 950 W5FEK 8 2 560
W1A.TR. 22 7 1130	W5FEK 8 2 560
W1HDQ20 6 1020	
WILLDO, 20 0 1020	W6NLZ. 12 4 2540 W6W8Q. 10 5 1390 W6DNG. 9 5 1040 W6AJF 6 3 800 W6ZL. 5 3 1400 W6MMU. 3 2 950
W1MMN20 6 900	W6W8Q10 5 1390
WIIZY19 6 875	W6W8Q10 5 1390
W1AFO17 6 920	W6DNG 9 5 1040
WIZJQ17 6 860	W6AJF 6 3 800
W 123 W 17 0 000	W6W8Q10 5 1390 W6DNG 9 5 1040 W6AJF 6 3 800 W6ZL 5 3 1400 W6MMU 3 2 950
WICLH17 5 450	W6ZL 5 3 1400
K1ABR16 6 810	W6MMU 3 2 950
W1PHR16 6 780	
KIABR. 16 6 810 W1PHR. 16 6 780 W1BCN. 16 5 650 W1KHL 16 5 570	W7VMP. 11 5 1280 W7JRG. 8 4 1040 W7LHL. 4 2 1050 W7JIP. 4 2 900 W7JU. 4 2 353
W11770 18 5 570	W7JRG 8 4 1040
WIETH10 9 910	W7JRG8 4 1040 W7LHL 4 2 1050
	W7LHL 4 2 1050
W2CXY37 8 1360	W7JIP 4 2 900 W7JU 4 2 353
W2ORI36 8 1250	W7JU 4 2 353
W2NLY36 8 1390	
F2COI 20 6 1900	W8KAY38 8 1020
K2GQL30 8 1200 W2AZL29 8 1050	WOMEN TO SEE TO
W2AZL29 8 1050	W8WXV35 8 1200
W2BLV27 8 1020	W8LOF33 8 1060
W2BLV27 8 1020 K21EJ25 7 1060	W8PT32 8 985
W2AMJ25 6 960	W88VI30 8 1080
W2DWJ23 6 860	WV91471 30 6 1000
WAD WILL AS D 500	W88FG 30 8 1000
K2HOD23 7 950	W8LPD29 8 850
W2SMX22 6 940 W2PAU21 6 724	W8EHW28 8 860
W2PAU21 6 724	W8WRN28 8 680
W2CNY 37 8 1360 W2CNLY 36 8 1250 W2CNLY 36 8 1250 W2CNLY 36 8 1250 W2CNLY 36 8 1250 W2CNLY 36 8 1050 W2ALZ 39 8 1050 W2ALZ 39 8 1050 W2ALZ 39 8 1050 W2ALZ 35 6 960 W2DWJ 25 6 960 W2DWJ 25 6 960 W2BLW 25 6 940 W2PAU 21 6 724 K2CEH 21 8 910 W2LWI 21 6 700 W2LWI 31 9 6 700 W2LWI 31 9 6 700 W2LWI 19 6 700 W2LWI 19 6 700 W2LWI 19 6 700 W2LWI 18 7 1040 W2ESK 18 5 550 K2RLG 17 6 980	W75U \$2 353 W8KAY \$38 8 1020 W8LOF \$33 8 1060 W8LOF \$33 8 1060 W8PT \$2 985 W8SFG \$30 8 1080 W8LPD \$29 8 850 W8EHW \$28 8 850 W8EHW \$28 8 850 W8EHW \$28 8 850 W8EHW \$26 8 720 W8JX \$26 8 720 W8JX \$26 8 720 W8JYV \$25 8 940 W8JYW \$25 8 940 W8JFW \$25 8 940 WSJFW \$25
Wat Mil at 200	WOTA
W244W421 0 400	MODAL 20 8 120
W2LWI21 6 700 W2RXG20 6 700	W8ILC25 8 800
W2UTH19 7 880	W8JWV25 8 940
W2UTH19 7 880 W2RGV19 6 720	W8GFN23 8 540 W8NOH21 8 975
W2WZR18 7 1040	W8NOH 91 C 075
TITO TOCHTE IN A COO	WSLCY21 7 610
W2ESK18 5 850 K2RLG17 6 980	WOLCI 21 7 010
K2RLG17 6 980	W8BLN21 7 610
	W8GTK, 18 7 550
W3RUE30 8 975	
W3GKP29 8 1020	W9KLR40 9 1160
WOCKI 29 6 1020	W9WOK. 40 9 1150 W9GAB. 33 9 1075 W9REM. 31 8 850
W3KCA28 8 1110	W9WOK 40 9 1150
W3TDF28 8 915 W3SGA26 7 700	W9GAB33 9 1075
W3SGA26 7 700	W9REM31 8 850
W3FPH22 8 J000	W9AAG 20 V 1050
W3RUE. 30 8 975 W3GKP 29 8 1020 W3KCA 28 8 1110 W3TDF 28 8 915 W3SGA 26 7 700 W3FPH 22 8 1000 W3NKM 20 7 730 W3LNA 20 7 730 W3LNA 20 7 750 W3LZD 20 7 650	W9ALM 31 8 850 W9ALM 30 8 1050 W9ZIH 30 8 830 W9LVC 27 8 950 W9EQC 26 8 820 W9ZHL 25 8 700 W9ZHL 25 7 700 W9BPV 25 7 1030 W9ALM 35 7 1000
M974 WW. 130 (130	W. 22111
W3LNA20 7 720	W9LVC27 8 950
W3LZD20 7 650	W9EQC, 26 8 820
	W9ZHL 25 x 700
W4HJQ38 8 1150	WORDY 98 % 1030
11-11-11-11-11-11-11-11-11-11-11-11-11-	K9AQP21 7 900
W4HHK35 9 1280	Western
W4ZXI34 8 950	W9PBP23 8 820
W4AO	W9LF22 7 825
W4MKJ 28 8 850	W9KPS, 22 7 690
WATINE 28 8 1110	W9PMN19 6 800
W4VLA26 8 1000	WOATH 15 7 GOO
W + V LA 20 8 1000	WOLLD 10 / 600
W4ZXI. 34 8 950 W4AO, 30 8 1120 W4MKJ 28 8 850 W4UMF 28 8 1110 W4VLA 26 8 1000 W4FQM 25 8 1040 W4WNH 24 8 850 W4JCJ. 23 6 725 K4EUS. 22 6 765	W9KLR. 40 9 1150 W9WOK. 40 9 1150 W9WOK. 40 9 1150 W9GAB. 33 9 1075 W9REM. 31 8 850 W9AAG. 30 8 1050 W9ZIII. 30 8 830 W9LVC. 27 8 950 W9EQC. 26 8 820 W9ZIIL 25 8 700 W9EQC. 26 8 820 W9ZIIL 25 8 700 W9EQC. 27 7 1030 K9AQP. 21 7 900 W9BPP. 22 7 825 W9KPP. 22 7 825 W9KPP. 22 7 830 W9LF. 22 7 830 W9LF. 22 7 830 W9KPP. 22 7 830 W9KPP. 22 7 830 W9KPP. 22 7 830 W9KPP. 22 7 830 W9KPF. 22 7 830 W9KF. 22 7 830
W4WNH,24 8 850	W9LEE 16 6 780
W4JCJ23 6 725	W9DDG16 6 700
KARUS 99 6 765	W9DSP15 6 720
WIVVE 91 8 790	
W4VVE21 6 720 W4IKZ20 6 720	W08MT 00 0 1075
W4100 1 720	WØSMJ29 9 1075 KØEMQ29 7 1110
W+FQM .25 8 H000 W+FQM .25 8 1040 W+WNH .24 8 850 W+JCJ .22 6 765 K+EUS .22 6 775 W+IVE .20 6 720 W+IKZ .20 6 720 W+OLK .20 5 720	WASHIO 58 7 1110
W4AIB19 7 840	WØIHD27 7 890
W4CPZ18 6 650	WØBFB 27 8 1060
W4TLV 18 7 1000	WØGUD25 7 1065
W4TLV. 18 7 1000 W4RFR. 18 7 820 W4MDA 17 6 650 K4YUX. 16 8 830 W4CLY. 15 5 720	WØRUF. 23 7 900
11 TELEFACTOR 1 0 000	WØINL 21 6 830
W + MIDA 17 6 650	Truck 21 0 820
K4YUZ16 8 830	WØUOP21 7 900
W4CLY15 5 720	WOTGC 21 7 875 WOZJB 18 7 1180
W4LNG13 5 800	WØZJB18 7 1180
W+OLK. 20 5 720 W+A1B. 19 7 840 W+CPZ. 18 6 650 W+TLV. 18 7 1000 W+RFR. 18 7 820 W+MDA 17 6 650 K+YUX. 16 8 830 W+CUY. 15 5 720 W+LNG. 13 5 800 W+RFM. 13 6 920 W+RCQ. 10 4 860 W+GUS. 9 2 335	WØRYG17 6 925
WIRCO in a sen	Waltes in a 1100
W4GIS 9 2 335	Wartis 19 2 700
W4GID 9 2 845	W98MJ 29 9 1075 K9EMO 29 7 1110 W01HD 27 7 890 W6BFB 27 8 1060 W6GUD 25 7 1065 W6RUF 23 7 900 W6UNL 21 6 830 W6UOP 21 7 875 W6ZJB 18 7 180 W6RYG 17 6 925 W6IFS 16 6 100 W6JHS 13 5 700 W6IC 12 6 124
W3LZD20 7 650 W4HJQ38 8 1150 W4HJHK .35 9 1280 W4ZXI .34 8 950 W4ZXI .34 8 950 W4ACO .30 8 1120 W4MKJ .28 8 850 W4UMF .28 8 1110 W4VLA .26 8 1000 W4FQM .25 8 1040 W4FQM .25 8 6 725 W4JCL .23 6 725 W4VVE .21 6 720 W4JCL .20 6 720 W4OLK .20 5 720 W4OLK .20 5 720 W4OLK .20 5 720 W4OLK .20 6 720 W4OLK .20 6 720 W4OLK .30 6 800 W4CPZ .18 6 650 W4TLV .18 7 1000 W4FTR .18 7 850 W4FTR .18 7 850 W4HDX .16 8 830 W4LNG .13 5 800 W4LNG .13 6 920 W4LNG .13 6 920 W4RCQ .10 4 860	WOIC12 6 1240
W5RCI33 9 1215 W5DFU25 9 1300	WØSMJ. 29 9 1075 KØEMG. 29 7 1110 WØ1HD. 27 7 890 WØBFB 27 8 1060 WØGUD 25 7 1065 WØRUF. 23 7 900 WØ1NI. 21 6 830 WØUOP. 21 7 875 WØTGC 21 7 875 WØTGC 21 7 875 WØTGG 17 6 925 WØ1FS. 16 6 1100 WØJFS. 16 6 1100 WØJFS. 16 6 1100 WØJIS. 12 6 1240 WØJGC. 12 6 1240
W5DFU25 9 1300	VE3D1R. 28 8 1100 VE3AIB. 26 8 910 VE3BQN. 19 7 790 VE3AQG. 17 7 800 VE3DER. 16 7 820 VE2AOK. 13 5 550 VE3BPB. 14 6 715
W5AJG22 8 1280	VE3AIB26 8 910 VE3BQN19 7 790
W5KTD 22 8 1900	VESBON 19 7 790
W5KTD22 8 1200 W5JWL21 7 1150	VEST OCT 17 5 800
W 90 W 10 Z1 (1180	Y ESANG 11 4 250
Martici 178 @ 1000	A FRADER 10 4 846
W5VKH15 5 720	VE2AOK13 5 590
W5AJG 22 8 1280 W5KTD 22 8 1200 W5JWL 21 7 1150 W5LPG 19 6 1000 W5VKH 15 5 720 W5ML 15 5 770	VE3BPB14 6 715
W5PZ14 6 1255	VE3BQN. 19 7 7 800 VE3DER. 16 7 820 VE2AOK. 13 5 550 VE2BPB. 14 6 715 VE7FJ. 2 1 365
W5F8C 12 5 1390	
W5RCI. 33 9 1215 W5DFU. 25 9 1300 W5AJG. 22 8 1200 W5KTD. 22 8 1200 W5LPG. 21 7 1000 W5LPG. 19 6 1000 W5VKH 15 5 720 W5ML. 15 5 720 W5PZ. 14 6 1255 W5FSC. 12 5 1390 W5HEZ. 12 5 1250	KH6UK 1 2 2540

least double this when it gets rolling. Traffic and emergency operation are emphasized.

The World Above 1000 Mc.

Here are more details of the 270-mile record set during the September V.H.F. Party week end by W6MMU/6 and K6AXN/6. Don, W6MMU, set up on 8831-foot Mt. Pinos. Mike, K6AXN, with the help of W6V8V, was in business on Mt. Diablo, a 3849-foot elevation east of Oakland. Contact attempts were started around noon Sept. 20, and continued, without success, until 2300, when the boys decided to call it a day.

A 2-meter liaison circuit had been provided, but this failed when W6MMU's 2-meter linear amplifier developed a short, blowing the rectifiers and power transformer in the high-voltage supply. The Communicator alone was not of sufficient power to maintain consistent communication direct, but part-time liaison was available through W6BUT at Taft.

W6MMU/6 started up at 0730 the next morning, not knowing if K6AXN/6 was in operation or not. Don heard Mike's 1296-Mc. signal first at 0802, but two-way communication was not established for another 15 minutes. Signals were weak most of the time, fading into the noise on occasion, so the entire operation was carried out on c.w. After the first hour or so of work tests were continued with automatic keying, until about 1015, when signals disappeared for good.

The contact began on vertical polarization. In the course of arranging to change to horizontal they inadvertently worked for some time with cross polarization, without realizing it. When this was discovered, signals had faded deeply, but satisfactory communication was restored when both stations were horizontal. This proves nothing about polarization, except that it was shifting—and that polarization diversity systems might well give considerably improved results over long u.h.f. paths such as this.

There were also some direction peculiarities observed over this obstructed circuit of 270 miles. One way the 144-Mc. signal was best on a direct line between the two paths, while the 1296-Mc. signal peaked 10 degrees to the east. In the opposite direction these conditions were reversed as to band! This anomaly was checked out on both vertical and horizontal polarization.

More activity by members of the San Bernardino Microwave Society is reported by W60YJ. On Sept. 28 W6SDE/6, Corona, Cal., worked K6MBL at Pomona on 3500 Me. This is some 16 miles, with the Chico hills intervening. The Corona site was a small knoll, but the path to Pomona is not line of sight. W60YJ/6, set up at the same site, also worked K6MBL. The two stations then moved to the home of W6SDE, and set up on the roof. At that point, some 200 feet lower than the first spot, no signal could be heard from K6MBL, though contact was maintained on a 144-Mc. liaison circuit. W6SDE then swung his 21-inch parabola around toward W6VIX in Ontario, whereupon two-way communication was established over the 14-mile distance.

This is a line-of-sight circuit, but it is a 3500-Mc. "first" in that it was two-way work between home stations. Equipment used was the polaplexer system described in June QST by W6BGK. Parabolas used by W6VIX and W6SDE were 21 inches in diameter. W6OYJ used a 29-inch dish and K6MBL a 40-inch one.

Putting the DX-35 on 50 Mc.

Seems everyone wants 6-meter conversions for commercial transmitters these days. Such conversions are not worked out at ARRL Headquarters, and unless someone does the job and sends us his step-by-step procedure we cannot supply conversion information. We've run 6-meter conversions for the Viking I (Dec. 1952), the AT-1 (May, 1957), the Adventurer (Sept. 1958), and the DX-40 (Aug. 1958, page 146). A Ranger conversion article is in the works.

Here is a simple step-by-step routine for putting the DX-35 on 6, sent in by K2VIN. Changes are made by cutting out the 10-meter band, but replacement of it at a later date should not be difficult. The 10-meter coil has 4 turns; cut it down to 2. Make a new grid coil for the 6146, using 9 turns ¼-inch diameter, same length as the original. Bypass the low end of the 6146 grid resistor. Tune the oscillator plate circuit to twice the frequency of the crystal, which should be in the 8.4-Mc. range.

The second 12BY7 triples to 50 Mc., driving the 6146

straight through. Tuning is similar to that on lower bands, but the operator should be sure that he has the right harmonic at each tuned circuit.

V.H.F. Sweepstakes - Jan. 10-11

The major contest event of the v.h.f. man's year is the V.H.F. Sweepstakes. Normally held the first week end in January, it was moved to the second this year to space it out a bit from the holiday week end. One change in the rules is made for the 1959 contest. A major inequity that came to light for the first time last year has been removed. Contacts can be made between different time zones only when the contest is under way for both zones. If we get an F_2 opening Saturday afternoon the East Coast will not be able to clean up at the expense of the West. Details elsewhere in this issue. Reserve that second week end in 1959 right now!

OES Notes

W1EUJ, Tyngsboro, Mass. — A 50-kw. station is about to go on the air on 49.6 Mc. in Waltham, Mass. What will this do to the 50-Mc. band in the area?

WIEXZ, Danville, Vt. — Working into Maine daily on 50 Mc., presumably due to obstacle gain over the White Mountains. Worked K1CXX, Auburn, Me., nightly while he was rebuilding his regular home rig and was using only 7½ watts. WIQIG, Standish, Me., also worked over the Presidential Range when he was using 8 watts. These are 100-mile paths.

W1LGE, Windsor Locks, Conn. — First 50-Mc. opening across Atlantic Oct. 14, more than a week ahead of previous record. European video signals up to about 50.6 Mc. that day.

W2LWI, Wappingers Falls, N. Y.— Hearing video signals from East (Africa?) on 50.4, 50.8 and 51.8 Mc.

W3GKP, Spencerville, Md, — Earth potential measurements continue. Highest thus far recorded ranged from minus 3.9 to plus 4.0 volts, July 8.

K4KYL, Knoxville, Tenn. — Stations now active within reliable range number close to 200. Activity in prospect on 220 Me. also.

W60YM, Sherman Oaks, Cal.—Continuing mountain peak reflection and refraction experiments reported last month. It has been found that maximum refraction signal over a ridge or peak occurs when the two stations are approximately the same distance either side of the mountain. Installation of a half-wave rod at the top of the obstruction makes it possible to vary the distance of the communicating stations from the mountain considerably without appreciable loss of signal strength, so long as both are in line of sight to the reradiating antenna.

W6PBC, Belmont, Cal. — Oscillator-amplifier with resonant cavities tuning 400 to 1300 Me. built and in use, K6AXN, W6VSV and K6ONM all working regularly on 1396 Me.

K9GAJ, Fond du lac, Wis. — Put s.s.b. on 50 Mc. with 6360 mixer and 10B. Managed to work East Coast stations during sporadic-E opening with this very low output.

Please Write Your Postal Zone Number

• By including your correct zone number each time you write your address you can speed delivery of your own mail and help cut Post Office costs. The Post Office must do extra work to deliver each letter, parcel and magazine that does not show the correct postal zone number in the address. It will help you — it will help the Post Office — and it will help us. Thanks.



Correspondence From Members-

The publishers of QST assume no responsibility for statements made herein by correspondents.

C.W.

327 Grant Street Cadiz, Ohio

Editor, QST:

My OM and I are both Novices, and we are working for our Generals. In October QST there is a letter (from a Novice, of all things!) saying c.w. is a primitive and obsolete method of communication. We must disagree with that wholeheartedly! C.w. goes further, the equipment is cheaper to build, and it is universally understood. There is also quite a feeling of satisfaction to mastering the skill of a "good fist".

——1nn O. Warren, Ky8LG4

829 E. Mitchell Avenue Cincinnati 29, Obio

Editor, QST:

I was once a Novice like KN6LXA, and like him, I hated being on code all the time and counted the days until I would get my General. I got it; and got on phone. I found out then that a phone signal takes much more bandwidth than c.w. signals. Where phone couldn't get through the QRM, c.w. could. After many hopeless months on phone i have returned to the lower portion of the bands and have a better time ragchewing with a Novice or another ham in Ohio on c.w. than trying to break the fone QRM.

- Charles H. Benet, K8DNH

868 E. 7th Street Brooklyn 30, New York

Editor, QST:

KN6LXA probably thinks that because he is having no end of trouble with the mastery of the code it is unnecessary for the amateur license exams. I, too, am having considerable trouble with the code but I recognize its importance, even though I wish I didn't have to know it. If code was an obsolescent mode of communication I am sure the FCC would have eliminated it from amateur exams a long time ago. If he is so dissatisfied with c.w. I suggest that he just give up operating on code on the Novice bands and go on 2 meters until his license expires and then he will be rid of c.w. once and for all. Then he will have nothing to complain about.

— Kim Boriskin, KN2MGS

7504 Mt. Carmel Road Pittsburgh 6, Pa.

Editor, OST:

You are to be commended for your equity in printing the snarling attack on c.w. by KNGLXA. One might wonder where a Novice gained the experience and knowledge to make the ridiculous statement that c.w. is obsolescent.

> 9 Bennett Street Canisteo, N. Y.

Editor, QST:

... In my job I am talking all day and it is good to be able to communicate with others and yet keep my mouth shut.

-- Duane II. Harris, K2PFC

Athens, Ohio

Editor, QST:

I like c.w. but I wouldn't want to see you rascals thrown out just because you won't pull for strictly c.w. and no phone. Where would the hams be today without what the rascals at ARRL have done and are doing today for all hams?

— E. J. Greer, K8CKW

20 Orchard Road Maplewood, New Jersey

Editor, QST:

If ARRL had been pampering c.w., I am sure that ham-

dom would have risen long ago to throw you "rascals" out. It says on my 20 w.p.m. Code Proficiency certificate: "... in the basic art of the true amateur, reception by ear of the international morse or continental code ..." I don't think truer words have ever been spoken. Thousands of amateurs are struggling to obtain such certificates...

And better watch out whom you call rascals, If it weren't for the League, our hobby could not exist.

- Paul Gili, W20PB

TECHNICIANS

Phoenix, Arizona

Editor, QST:

I have run across quite a few General Class hams on the low bands who are constantly complaining about the Technician class of license and they seem to think the FCC should require a faster code test, a barder written examination, etc. You can usually find the majority of the Technicians on 6-meter phone, ragehewing and having a good time. It seems silly to require a 13 w.p.m. code test of these boys because I doubt seriously if many of them would use c.w. to any great extent. It seems so many of the General Class hams have absolutely no love for the Technician regardless of who he is. Yet, how many of these Generals have ever tuned 6 meters? I have found these 6-meter boys to be pretty decent fellows. These guys on six are enjoying themselves. Why don't we leave it that way? Let's live and let live. - Rac A. Echols, Jr., W7FFF

> 6341-A Maple Street University City, Missouri

Editor, QST:

I'm not acquainted with v.h.f. operation in New York so am speaking only of the Grenter St. Louis area: the Technician has put 6 meters on the map. Six meters here in St. Louis was dead until it was turned over for use by the Technicians. The Air Force Ground Observer Corps in St. Louis is supplied with radio communication by the amateurs on six meters by 44 mobile and fixed stations of which 90% or more are "Video Rangers". As far as experimenting is concerned we wonder how much more experimenting is done by the generals? Here in St. Louis the technicians are Joing the following: TV on 420, two-way on 220, RTTY on 50 Mc., etc. I have always been under the impression that the Generals and Technician Class exams were identical except for the code.

— John F. Steffen, KOBVL

39 Victoria Avenue Buffalo 14, New York

Editor, QST:

I am more than a little tired of the treatment we Technicians seem to have to take from the General class, Just where do they think they fit? I wish to remind these lads that we Technicians have taken the same exam they did with the exception that we didn't pound the brass as fast as they did once upon a time. Radio operators exams have become increasingly difficult since most of these lads took theirs. I wonder how many of them are sharp enough to sit down right now and pass the new exams now, even without the code test, I'd be willing to bet, with all their loud boasts, that over 50° of them couldn't re-pass that 13 words a minute if we slipped in on them and gave them a test today.

- Robert E. Kleasen, KöQQA, WA2BYZ

7103 Oak Park Fort Worth 18, Texas

Editor, QST:

I don't know what the Technicians pull in "Yankee Land" but I can sure speak for Texas and that is we have (Continued on page 190)



Operating



GEORGE HART, WINJM, Natl. Emerg. Coordinator ROBERT L. WHITE, WIWPO, DXCC Awards PHIL SIMMONS, WIZDP, Asst. Comm. Mgr., C.W.

F. E. HANDY, WIBDI, Communications Mgr.
merg. Coordinator LILLIAN M. SALTER, WIZJE, Administrative Aide RONALD GANN, WIFGF, Club Training Aids ELLEN WHITE, WIYYM, Asst. Comm. Mgr., Phone

Alaska Also to Remain Valid for DXCC, In this department of September QST we announced that Alaska would be a 49th state for WAS when we can announce the legal date by which it officially becomes administratively part of the Union. This is expected to be sometime after the November general election. Stateside and internationally too, Alaska has been sought eagerly for many years in view of its having "country status" in the ARRL Countries List as do other territories at very considerable geographical distances. This DX qualification will remain valid too when Alaska achieves statchood.

Since some may wonder about the basis for examining areas for eligibility to the ARRL Countries List, let us review the considerations customarily weighed by the staff committee in such eases. It has been over three years since we publicized the criteria (page 68, May '55 QST) on which the ARRL Countries List is based. After consulting the topmost political and geographical authorities for facts, the points examined are (1) degree of political-administrative independence, (2) geographical separation, and (3) does the area have "foreign lands between." Note that making Alaska a state makes no change in the latter two criteria. The consideration of remoteness (and Canada between) gives heavy geographical country-implications for Alaska. It should be noted that statehood likewise will increase the weight of political autonomy so that its list-status is thus also strengthened rather than weakened. This is to report that Alaska passed the review of the advisory staff on countrystatus for DX (operating aid 7) with flying colors, so will not lose this status for DXCC.

For the February-March '59 ARRL DX Contest. Invitations to amateurs in other nations are now being mailed. This competition's rules have to be printed before the results of Alaska's November vote to put statehood legally in effect can be known. This would be too late to make contest changes in Alaska's status even if there were good reasons. It clarifies matters to say that in any DX activity, such as the ARRL Feb.-March DX Test, Alaska is considered in her capacity as "an ARRL Country" and not as a state. Deviation from the familiar DX contest pattern would result in overseas misunderstandings and operating confusion. Looked at globally, any change to shift more stations from the DX side to the domestic side would accentuate an existing imbalance, make worse pile ups and a

less happy contest operating condition for the majority who take part. Alaska, Hawaii, etc. are authentic listings for a DXCC or the ARRL DX Contest count. So this is just a reminder that Operating Aid No. 7 will be followed; W's and VE's should count Alaska as a countries-multiplier in the coming DX test. Here's where in this coming contest you may get a country and a new state at the same time!

Call for Official Observers. A standing League policy requires maintenance and extension of the Observer service. The primary work of OOs is to help keep you and me and other amateurs clear of citable FCC difficulties in connection with our signals and operation. Activity in mailing the standing observer-type forms, to alert active amateurs, wherever necessary, to look into their difficulties, and accept the responsibilities imposed by FCC regs is required to be an OO. SCMs having completed their fall overhauling of appointments to show activity, are currently looking for experienced amateurs to replace some who have been dropped from the lists.

Observer appointment is not for newcomers. An SCM may give it only to a General Class or Conditional Class (or above) operator who is regarded as having requisite experience and equipment with know-how in checking for images, transmitter stability and the like.

We'll gladly send more information on the Official Observer duties, policy, and sample forms in answer to radiograms or other inquiries. The four kinds of Observer specialties include two grades of frequency precision observers as well as the field-of-activity for c.w. (and RTTY) and the phone signal observing. The League's Board of Directors in recent annual meetings have commended active OOs on their results. W1JNV, W2BLP, W3BJI, W4MGT, W5BKH, W6ADB, W7SFK, W8GFE, W9GFL and KØDEX were reported favorably to the Board at the time of the last annual meeting, as the leaders for their licensing areas in this cooperative program.

In addition to the assistance rendered brother amateurs (and a file of honestly thankful letters attests to the popularity of the service), the OO program helps make our operation a self-menitoring and well behaved service such as in keeping with our high traditions. That this is so is attested by a very recent quotation coming from the FCC itself. "On behalf of the Field Engineering and Monitoring Bureau, I am pleased to

December 1958 95 acknowledge the fine work that the Official Observers are doing in the interest of self-regulation within the Amateur Service." — Geo. S. Turner, Chief, Field Engineering and Monitoring Bureau.

If you can devote some regular time to OO work, it can help the newcomers and maintain a high level self-service for all amateurs. Standing Information is made available to OOs on receiving appointment from one's Section Manager. For those in a position to make application: Your SCM's full address will be found among those on page 6, this issue of *QST*.

Phone Operation Out-of-Sub-Band Draws FCC Suspension. Starting with July QST we have felt obliged to report in these columns the FCC Amateur Operator License suspensions of more than a dozen different amateurs for various serious infractions of the Amateur Service regulations. The license suspensions were of varying length, from about two months to three and one half years. The six month suspensions for running in excess of one kilowatt input power (included in the list) were the first recorded in QST for some three years. We present briefs of pertinent FCC orders not only as news but to indicate ethical and regulatory practices that other amateurs should take great care to avoid. We're obliged to add to the list this month. The several different causes for recent FCC license suspensions might first be carefully noted, however: (1) For helping another to get a license by fraudulent means. (2) Operating in excess of the legal 1,000 watts input to the final amplifier. (3) For setting an illegal station in operation. (4) For operating at a fixed station location other than authorized by one's license. (5) For using a self-assigned call and work by voice (by Technician or Novice) in the 3.8 or 7.2 Mc. phone bands. (6) For operating after the Novice License expired. (7) For failing to keep a proper log. (8) For failing to post license, and (Novice) using the calls of other stations on the 50-54 Mc. as well as the 144-148 Mc. band.

FCC ordered (August 8, 1958) that the General Class amateur operator license of Jerry A. Spies, Columbus, Ohio BE SUSPENDED for the remainder of the license term which expires May 7, 1959 (about 9 mo.), and that the license be turned in to FCC, it appearing that the licensee by operating his amateur radio station W8QDH with A-3 emission on the frequency 21243.78 kc. which was not available for A-3 emission violated Sec. 12.111(e) of Part 12, FCC Rules, and that he violated Sec. 12.155 of the same rule part in failing to respond to official notices of the foregoing violation.

The Holiday Traffic. We have spot activities for almost every season. However, it is the appeal of exchanging greetings of various sorts, using the message handling side of our amateur radio that is intriguing and a challenge and an opportunity as Thanksgiving and Christmas arrive on the scene. Newer amateurs can well use this season to demonstrate to themselves and others that their stations are truly capable of sending off some messages, for themselves and their families and others. To any experienced amateur worthy of the name, the process of setting down a message in

the form it should be transmitted and getting it on its way from his station should be purely routine. However, to some with little general amateur experience, and no traffic know-how at all, let us offer a few suggestions to help you get in on this Christmas traffic.

Within the United States and Canada we amateurs are fortunate to be able freely to relay and deliver messages, holiday or other, so long as there is no form of compensation, or direct or indirect benefits from our station's work (FCC Sec. 12.102). This is one of the privileges not generally permitted amateurs in most other countries, where radio communications are run as a government monopoly. Those who draw up regulations in other countries probably never stopped to think that the essential difference between a voluntarily handled message and the commercial one is that in the latter the carrier has to quarantee delivery and a good grade of service. It should be said (to ourselves) just in passing, that the appreciation of those who receive any messages, in any service, amateur or otherwise, depends on the accuracy and speed and reliability in delivery. So without being able to offer guarantees on behalf of the reliability of the "other" thousands of amateurs, we all do want to be one with that outstanding group of amateur communicators who have made accuracy and sure delivery the tradition, though depending entirely on selfdeveloped know-how and voluntary means.

We must leave the soliciting of your private messages for yourselves and others to you. The message form, if you don't already know it, can be copied right from page 11 of Operating an Amateur Radio Station or set up by putting the various radiogram parts down on one of the official ARRL message blanks. This will automatically place the elements in the right order to send. Our purpose here is to outline the steps you may take to get your message to another part of the country efficiently by amateur radio.

The Ways and Means. We must recognize (alas) that in a body as large as ours, not all amateurs are equally skilled communicators; some just have interest in technical hobby aspects or are technicians with limited station range and frequencies. (1) The first thought is usually to

NATIONAL CALLING AND EMERGENCY FREQUENCIES (Kc.)

3550	3875	7100	7250
14,050	14,225	21,050	21,400
28,100	29,640	50.550	145.350

During periods of communications emergency these channels will be monitored for emergency traffic. At other times, these frequencies can be used as general calling frequencies to expedite general traffic movement between amateur stations. Emergency traffic has precedence. After contact has been made the frequency should be racated immediately to accommodate other callers.

The following are the National Calling and Emergency Frequencies for Canada: c.w. — 3535, 7050, 14,060; phone — 3765, 14,160, 28,250 kc.

handle the message direct. If you have or can make a schedule with the point of destination with a dependable outlet there, you have it made. To find a reliable operator at the place of destination you may want to look in QST's Station Activities for the calls of traffic stations in the area, or you can listen for "actives" and look up the likely prospects in your call book. (2) An easier solution is to file your amateur radiogram with a local amateur who is an ORS or OPS and has long specialized in sending and receiving messages and knows the ropes. (3) But it's easiest and usually most reliable to start our message on the local ARRL Section Net - one which connects daily through liaison stations with regional and area nets of the National Traffic System. This net frequency and time of operation will be shown in your own section's Station Activities report in many cases; also look it up if necessary in the Net Directory issued annually by the League in printed form. Get on the net, call the NCS indicating you have traffic (and where for), and stand by until the net control station (NCS) tells you what station to give it to. When this station receipts to you for your traffic it is well on its way! (4) A possible variation of this system is to consult the net directory for the time and frequency of a net in or near the place of destination, and to report directly to its NCS. The conditions and limited distances under which casual reporters can successfully break into nets not their own make us suggest that while this is possible, it is ordinarily not the best practice. The main principle to insure the best speed and accuracy on your traffic is to so handle it along the above lines that it will be relayed and delivered by those amateurs who day after day find their fun and enthusiasm in this part of our hobby. Your amateur station can easily be part of this group, and thus part of NTS. The capable instrument of our ready-made traffic net will see your traffic through; by joining it (it takes just a little time each week) one can hardly help becoming a more capable communicator as well as a member of a fine fraternal group.

Numbered Texts and the ARL Check. To assist amateurs along the traffic networks in doing the biggest job with the shortest transmission time, especially in holiday seasons, a list of fixed or standardized texts has been devised. Every League logbook contains in the back a complete list of the ARRL Numbered-Text Messages. These are suited especially to emergency work use and holiday needs, when a peak load of amateur traffic bears seasonal greetings, as always at Thanksgiving and Christmas time. For anyone who doesn't have a log that includes such a list of standard messages from which a selection can be made by the sender, you are welcome to one gratis, with the compliments of ARRL, if requested by radio. We'll be glad to send this list, CD Form 3, printed on the back of a numbersheet (for the next year's consecutive numbering of any messages you start) if you will but send us an amateur radiogram, via NTS or other net, asking for same. Directions and necessary precautions in using them are given with the list of fixed texts. As an identifier that such a message is coming an ARL appears in both the check and in the text preceding its identifying numeral. We recommend spelling out these and other numerals, always, so that the so-easy-to-make errors will not be made. For Christmas and New Year the 50-70 block of texts is available for your selections. Putting the ARL indicator directly ahead of each number in a text prevents running numbers together if more than one text is transmitted. When one gets a numbered-text message for delivery it is his responsibility as receiving operator always to expand the message and spell it out, since the numbers are merely the system designators, within amateur radio, for those meanings. The numbered-text principle is to facilitate general communication, not to obscure meanings, so the list is in keeping with what is permitted under FCC's Sec. 12.105. While we always prefer the individually-worded message, the ARL-system has helped amateur radio do a bigger seasonal job of handling greetings and emergency messages year after year. So refer to your ARRL log-book list as necessary or ask us to send one for seasonal use at your amateur station. Make it a traffic-Christmas by sending and receiving a few -F, E, H. well placed amateur radiograms!



A preliminary evaluation of the recent Simulated Emergency Test indicates a considerable increase in activity over last year. Reports are just starting to come in at this writing; we are keeping our fingers crossed and hoping that results will bear out our expectations. Which reminds us to remind you: have you sent in your SET report? About 1200 messages have been received from AREC members so far, and there are still more to come.

We want to say something here about "publicity." The SET has two principal objects: first, a test and evaluation of our AREC facilities in cooperation with the agencies we serve, be they Red Cross, civil defense, police, or whatever. The reason for this is to uncover imperfections in our setups and thus be able to take steps to correct them—and in that connection a critique after the test is called for. Now a critique is not a back-slapping or medal-awarding session, and it is not a vehicle for ballyhoo publicity. It is an honest effort to determine how to correct whatever is wrong; and no organization is perfect.

The second objective is to demonstrate our services to the public. We list this second because it is second in importance — which isn't the same thing as saying it is unimportant. On the contrary, publicity is very important, but let's put first things first, and the first thing we must accomplish is to render a service, the best possible, most efficient service of which we are capable, whether anyone knows about it or appreciates it or not. Then and only then can we seek publicity, praise, flowers and other rewards, tangible and intangible, for our efforts. Most efficient AREC organizations will find that efforts to obtain publicity are unnecessary. It comes spontaneously with service rendered. We have no brochures on "how to obtain publicity for your AREC group." All we have is information on how best to render an efficient service.

On numerous occasions we have received requests (sometimes demands) for "publicity in QST." Information accompanying such a request is sometimes usable, sometimes not. The decision is usually an editorial one—that is,

NATIONAL RTTY CALLING AND WORKING FREQUENCIES

3620 kc.

7140 kc.

These frequencies are employed throughout the United States by amateurs using radioteletype.

whether or not the subject is considered to be of enough interest to enough QST readers, based on subject matter, illustrations, style, and general readership. This kind of "publicity," if it appears in this column at all, usually rates a rather low priority, because this column is not a publicity column. It is a chronicle of amateur achievements in emergency communications. What publicity results is inherent in the account of services rendered — first, in an actual emergency, second, in a test, drill or public activity, and third, in plans and preparations for rendering an emergency communications service.

This is not to say that descriptions of AREC or RACES setups are automatically thrown out the window. Oh, not They are considered for "up front" publication in QST but as mentioned above, strictly on an editorial basis. Many such articles have been printed, and we are always on the lookout for more. If you have an organization of which you are proud (and we hope you have), write it up in some detail, send along some pictures (of amateurs and their equipments) and other illustrative material. We earnestly solicit such material and will be delighted to consider it for QST, but promises of publication we cannot make until we have seen it and studied it.

It seems that we no sooner set up our list of SECs for publication in October QST than a number of changes were made by SCMs. So please correct your October QST lists as follows: The Western Florida SEC is W4PQW (our apologies for this one — he was inadvertently left out); for Md.-Del.-D. C., change W3CXG to W3YYB; for Rhode Island, change W1PA to W1PAZ (this one was our fault too); for Idaho, change W7IWU to W7OCR; for West Virginia, change W8KXD to W8HZA; for Canal Zone, change KZ5RB to KZ5RV (had proofreading); for Northern Texas, change W5BNX to W5AEX; for Oklahoma, change W5LXH to K5KFS; for Indiana, change W9CMT to W9SNQ; for North Dakota, change W#CAQ to K##QJW; for Santa Barbara, delete K6CVR (no replacement as yet).

On Sept. 9, units of the Berrien County (Mich.) AREC were alerted at 2215 EST by the Red Cross, following news that a wind and rain storm had completely disrupted communications in the village of Hartford, Alich., 20 miles northeast of Benton Harbor. Two Berrien County Emergency Units were alerted immediately, one on 6 and the other on ten meters. At 2230, five mobile units were en route to the scene of the emergency. By 2255 communications and the other contents of the emergency of the communication of the emergency.

tions had been established in the stricken area and between Hartford and Benton Harbor. News releases were handled and traffic between the stricken area and Red Cross head-quarters in St. Joseph was handled by the two nets, one on 6 and one on 10 meters. The last mobile unit left the area at 0100 Sept. 10, when limited telephone service was established. Up to that time, the amateur mobiles had been the only means of communication with the stricken areas. The following mobile units took part: W8s QQO TWS, K8s BLL LAP ADS. Two additional mobiles were standing by but were not needed. — W8QQO, EC Berrica Co., Mich.

Orange County, Texas, experienced a rainy September, but the 4-inch deluge on Sept. 20 caused the Sabine river to overflow and create serious flooding conditions. EC K5BJB was called by the local club president at 0500 on Sept. 21 and told that Orange was under 2-4 feet of water. The Orange Amateur Radio Club went into action. W5NMV was used as net control, with W5ICL operating. Other stations were put on the air from Central Fire Station (K5PUD), from the Red Cross (K5RTR), from Stark High School (K5ROA and K5RJQ), from radio station KOGT (K5HMB and K5PIH), from the U.S. Naval Base (W5EXK) and from the National Guard Armory (K5OSX), K5EVE and K5RAE stood by in Orangefield, Club station W5ND was manned by K5PUH and K5OYJ. Mobiles in motion were Kös ROB SCU PUE and BJB. Relief operators were W5s OQG SOA and QLE.


Telephone service was overloaded or completely out in many places. Communications handled by the amateur group had to do with evacuations from flooded areas, arrangements for food and shelter, and delivery of messages to places which were without communication. One mobile took a doctor out to deliver a baby. All highways to Orange were closed until the following day. By 1600 on Sept. 21 things were getting back to normal so we all went home feeling satisfied that amateur radio had done another good job of emergency communication. — KöBJB, EC Orange County, Texas.

The Florida Midday Traffic net was interrupted on August 9 when K4SZC reported that W4HCG had been overcome by fumes from a chemical compound he had been using. The details of the efforts of the net members to ascertain just what had been in the poisonous compound and how it should be treated, involving doctors and hospitals as well as chemical distributors, are too long and involved to go into here. Suffice it to say that through the efforts of the net the necessary information was obtained and the stricken man properly treated. Twelve net members took part in the activity, along with a number of monitoring stations who broke in with helpful suggestions from time to time,— K44KQ, FMTN Manager.

Eight amateurs of the Warren County (N. Y.) AREC group assisted in providing communications for the 88-mile marathon boat race on Lake George, Aug. 17. Units were all operated mobile and were located at key spots on the lake, maintaining constant contact with the judges and radio



Members of the Los Angeles County Disaster Authority RACES group put on a public display of amateur radio at the Los Angeles County Fair, Pomona, Calif., Sept. 12 to 28. Operation was by phone, c.w. and RTTY, 1½ through 160 meters. Shown at the operating position are W6ONC, chief radio officer; K6OQD, radio officer San Dimas District; and K6AXC, deputy communications officer. Official photo, Los Angeles Co. Sheriff's Dept.



The Galveston County (Texas) Communications trailer is equipped for 2, 6 and 75 meter RACES operation, with a 5-kw. generator trailing. Shown posed in front of it are: W5QJD, alternate r.o.; Rusty Thomasson, communications head; W5WYK, alternate r.o.; W5JSU, r.o.; K5EHZ, alternate r.o.; and Col. J. T. Cain, county c.d. director.

station WIPS. — K2EED. EC Warren Co., N.Y.

Members of the Cascade County (Mont.) AREC, all of whom are also members of the Great Falls Radio Club, provided communications during the annual Junior Chamber of Commerce Trout Derby on Aug. 24 along a 12-mile stretch of the Missouri River. Mobile and hand-carried units patrolled the river to report fish catches, direct traffic and provide transportation for officials. W7WRK acted as control station, and EC W7ZUQ collected information on the activity and submitted it to radio stations and newspapers. Thirteen amateur stations participated.—W7KUH, SEC Montana.

Amateurs from Fort Walton Beach and nearby Eglin AFB, Fla., assisted the Fort Walton Police Dept. on Labor Day week end in handling communications during two parades, one on Aug. 30 and the other on Sept. 1. A portable station was set up next to the police dispatcher in City Hall, operating on 29,560 kc, by W4BPJ and K4JUA, Mobiles were positioned at various intersections, plus an additional mobile in the parade itself to report parade progress. The seven amateurs who took part are all members of the police auxiliary and will be called on for similar jobs in the future. — WARKH, SCM W. Fla.

The Arlington County (Va.) AREC just received a 3500-watt and three 2500-watt emergency power generators, with more on order along with some other equipment. The aim is to have two duplex RTTY stations, a central control station complete with towers, and a communications trailer. The RTTY equipment will be for handling traffic to out-of-county points. This equipment all belongs to Arlington County AREC! It is part of a preparedness plan for Arlington County AREC initiated and supplied by the amateurs themselves and spark-plugged by W9RKO/4 and EC K4MJZ. The AREC members are doing it themselves, supplying their own equipment and facilities. Last winter, Arlington County bad 100,000 homes without power and 10,000 without telephones during stormy and snowbound conditions. This year, the AREC will be prepared.

It isn't easy to work up an organization like this without subsidy by some government or commercial organization. Our hats are off to K4MJZ and his gang for showing that it can be done without help where the need is apparent and there is no other amateur facility organized.

We received twenty SEC reports on August activity, representing 6095 AREC members. This is 'way below the record-breaking 27 reports for 7009 AREC members we received in August of last year, but it beats August of 1956, if that's any consolation. Reports were received from the following sections: W. N. Y., New Mex., Conn., Minn., San

Joaquin Valley, Ga., Mont., E. Fla., Wis., East Bay, Santa Barbara, Colo., Ala., Santa Clara Valley, So. Texas, NYC-LI, Wash., E. Pa., Maritime, Ont.

A note to SECs: don't be so lazy. A report that is scrawled "same as last month" is not a report. Fill it in, will ya, huh? If you're not making any progress, at least fill in the numerical data so we don't have to go to our back-report file to find out how many AREC members you have. In the case of one section, we discovered that the SEC has been scribbling "same as last month" on his reporting form for a year and a half. This is a report?

RACES News

During the late lamented SET, we were glad to note a greatly increased participation on the part of OCDM, both at regional and national level. We think that, for the most



part, they received enough traffic to make the effort worth their while. Details of this and other participation in the SET in the subsequent QST writeup, but meanwhile we wanted to mention that OCDM Regions One, Three, Four, Six and Seven took active part in the SET on the National Calling and Emergency Frequencies, and we have already received rundowns from

the respective communications officers of some of those regions on their participation. National OCDM head-quarters at Battle Creek, Mich., was also represented during the week end. This demonstrates a high degree of RACES-AREC coordination at the federal level which we find most gratifying and which inevitably must result in a better all-around emergency communications service in the PICON. So, fellows, get your AREC and RACES programs together at your level, if they are not already in close accord. Parallel or competing services cannot possibly do the job as well as two services working as one.

During the three-day Labor Day week end the Burlington County RACES participated in a combined mobile drill and public service when, on August 29, ten amateurs assisted in patrolling the highways. The station at the county's RACES headquarters in Mt. Holly served as net control station, and liaison was maintained with sheriff's radio cars as well as with state and municipal police in the county. When two meter mobiles were out of range of the NCS, fixed relay stations were used to provide the contact, Amateurs in their mobiles had no authority except to report, but some carried police officers. Several alerts regarding stolen cars were made available to the RACES mobiles, and in one case an abandoned car was discovered and investigated. Eleven mobiles were active, while six operators manned the control station. Three amateurs served as relay stations, and five additional stations reported into the net. The activity was organized by W2WKI, radio coordinator for Burlington County C.D.

Washtenaw County (Mich.) Civil Defense held a mass evacuation of two townships on Sept. 7, in which RACES was assumed to be the only means of communications available. All seven zones of the c.d. setup were hooked up on 2 meters. Eighty-four messages were received from head-quarters, 97 were delivered at headquarters and sixteen were on the hook at the close of the drill. The c.d. bus was stationed on a hill in Ann Arbor, about 2 miles from the county building and handled all traffic emanating from the county building on two separate two-meter frequencies. A few mobiles were also working on ten meters. — W3JYJ, RO Washtenaw County, Mich.

Los Angeles County RACES had another large-scale operational test on Sept. 28, called "Operation Black Top II." Emphasis in this exercise was on controlling mobiles from other mobiles and portables representing c.d. head-quarters. RACES groups from the cities of Los Angeles, Beverly Hills, Burbank, Long Beach, Claremont, Covina and Pomona also participated, involving over 225 mobiles and over 500 individuals, piling up an aggregate mileage of over 1200 miles over an area approximately the size of the state of Connecticut, Operation commenced at 1200 when mobiles and portable units reported to their local disaster stations, From there they proceeded to seven staging areas, where the smaller units were joined into major convoys. These convoys then proceeded to the assembly point in the

San Gabriel mountains, maintaining intercommunications en route, also receiving instructions and reporting progress from "Operation Command." Despite long distances and varied terrain, contact was maintained at all times. Operation Black Top II was developed by W6QJW, deputy chief r.o. for Los Angeles County, and was implemented by W6ONC, chief r.o., and carried out by county staff radio officers W6AEJ, K6VJU, K6AZJ and K6AXC. W6KQ, director of communications for Los Angeles County, also participated.

With over 600 members and an average weekly check-in of over 400 units, the Los Angeles County RACES group claims to be the largest in the United States, and the success of Operation Black Top II was largely due to the work of its district communication and radio officers who deserve to be named here: W6s WYH ILW UTY ORM TLI MCV TTN QYY POP GWO MTI NTN GHJ PNN EVL LVX SVU QYW EAH SEE, K6s SSG EFU ICD OPD and ABN. W6LIP commanded operational area "A", including the cities of Los Angeles, Santa Monica and Beverly Hills. The Burbank unit was commanded by W6JYP. Operational area "1)", including Claremont, Covina and Pomona, was under W6PQH.— W6QJW, Deputy Chief R. O., Los Angeles Co. Disaster Authority.

A.R.R.L. AFFILIATED CLUB HONOR ROLL

This Honor Roll is published as a special recognition for all affiliated clubs whose entire membership consists of members of the League. We are here pleased to present the second Honor Roll listing for 1958. See page 96 of June QST for the earlier listing of those affiliates with 100 per cent ARRL membership. Our honor list is prepared each time on analysis of data received in connection with each club's returned early-58 Annual Report. This coming January or Pebruary a new survey form will be sent every active ARRL-affiliated radio club for the annual filings on which continued affiliation and our QST listings are based. These following Honor Roll clubs also now will receive our "100% ARRL Club" certifications following publication of this listing in QST:

Amateur Transmitters Association of Western Pennsylvania, Inc., Pittsburgh, Pa.

Bandhoppers Radio Club, Ferguson, Mo.

Blossomland Amateur Radio Association, Inc., St. Joseph, Mo.

Brawley Radio Amateur Club, Brawley, Calif. Central Alberta Radio League, Alberta, Canada The Central Illinois Radio Club, Inc., Bloomington, Ill. Central Texas Amateur Radio Club, Waco, Texas C'hisholm Trail Amateur Radio Club, Inc., Duncan, Okla. Coffee Dunkers, Detroit, Mich.

Coffee Dunkers, Detroit, Mich.
Concord Brasspounders, Concord, N. H.
Cranston Amateur Radio Association, Cranston, R. I.
Davenport Radio Amateur Club, Inc., Davenport, Iowa
Door County Amateur Radio Club, Sturgeon Bay, Wis.
Fountain City Radio Club, Fountain City, Tenn.
Illinois Valley Radio Association, La Salle, Ill.
Marshall Radio Club, Marshall, Minn.
Northeast Radio Club, Philadelphia, Pa.
Palmetto Amateur Radio Club, Inc., Columbia, S.C.
Queen City Emergency Net, Inc., Cincinnati, Ohio
Radio Amateur Club of Belleville, N. J.
Sandusky Valley Amateur Radio Club, Fremont, Ohio
Scott County Amateur Radio Club, Scott City, Kansas
Sunrise Radio Club, Inc., Cambria Heights, N. Y.


The Thirteen Amateur Radio Club, Vancouver, B. C., Canada Treaty City Amateur Radio Assn., Greenville, Ohio Valley Radio Club, Eugene, Ore.

Vanderburgh Amateur Radio Emergency Service, Evansville, Ind.

Victor Valley Amateur Radio Club, Victorville, Calif. Wichita Amateur Radio Club, Wichita, Kansas York Road Radio Club, Philadelphia, Pa.

TRAFFIC TOPICS

A lot of traffic was handled by a lot of amateurs during the SET, and we regret to say that some of it was handled pretty sloppily. One thing we have noticed is the frequent use of the word "same" in handling messages which have identical parts. The only time that this word should be



Here is the station of G. W. Carson, W9LLZ, Asst. EC in Chicago, who runs a net on 147.5 Mc. in that area containing 35 members. The big relay rack contains the 2-meter gear using a commercial exciter and a home-brew final running 550 watts input. Equipment is also available for operation on 29,640 kc.

used is when it actually appears in the message. Otherwise, it can lead to confusion and is an open invitation to garbling and misrouting. If you have a batch of traffic in which some part is the same in each, use the "book" message form. If you don't want to do this, then send the whole message each time. Don't say "same."

Even some so-called "good" traffic men do this. But the receiving station, after the traffic is copied, must figure out what the "sames" are the same as, and if they take different routings, as they usually do, he must recopy texts, addresses, preambles, or whatever parts of the messages are identical, before he can pass them on and properly file them. It makes for general messiness, is always unnecessary and invites errors. The only reason it is used is because the sending station is lazy or doesn't know how to put the traffic in "book" form, or both.

The principles of book messages were explained in this column in July, 1957, QST. They are very simple: indicate that a "book" is coming (and state how many are in the book), then transmit all the parts common to all the messages in the book; after that, transmit the parts that are different to each message. See July 1957 QST for complete details.

We have had arguments that the reason amateurs send "same" instead of using the book form is that this way they get more message credits. In this they are erroneous. They may take more message credits, but they are doing so against the rules. To count in your ARRL traffic total, messages must be handled in "standard ARRL form." Use of the word "same" is not standard ARRL form. Standard procedure is to use the book or send each message separately and completely. There may be some traffic men who handle traffic just to run up a big score, but we don't recommend this as a sole reason for being in traffic work, any more than we urge amateurs to get ORS appointments just so they can take part in CD Parties. If you count traffic containing the word "same" in your traffic total, you are taking false credits.

So, you ask, what can you do when someone sends you traffic and uses this forbidden word? Well, if you want to be real nasty you can tell him to stand by while you recopy the whole thing; and you have good and sufficient justification for doing this, because you want to make sure you don't get mixed up in passing the messages along or delivering them. In order to keep your friends, however, you may want to clip all "sames" together carefully and recopy them after the contact has been completed, at your leisure. Then, in passing them on, you can rearrange them into books as indicated. If you do this, we'll allow you to count them in your traffic total. But the sending station in this case would be claiming traffic points he did not earn if he counts each of the messages he used "same" in as a separate relay.

The gist of this tirade is as follows: let's eliminate the use of the word "same" in our traffic handling unless it actually appears in the body of the message. It is one of those timesuvers that are efficiency-wasters. And if you catch someone

100 QST for

BRASS POUNDERS LEAGUE

Winners of BPL	Certifi	cates fo	r Septer	nber tr	affic:
Call	rig.	Recd.	Ret.	Det.	Total
W2KEB	238	1696	1392	258	3584
W3CUL	225	936	702	214	2077
WØSCA	36	788	775	4	1603
WØBDR,	51	785	675	13	1524
K48JH	147	647	549	11	1354
W7BA	15	599	573	24	1211
W8UPH	21	568	526	41	1156
K6HLR	63	534	463	48	1108
WITEQ	335	328	271	53	987
K5FHU	41	440	431	45	957
WØIA.,,	28	188	404	4	924
W9CXY		439	415	24	882
WØLGG	70	414	358	$\frac{34}{15}$	876 875
K6YBV	. 50	420 309	390		818
W9NZZ	200		376	309 10	792
WØPZO	14	$\frac{392}{380}$	363	17	787
W5RCF		368	333	54	574
W9DO	19	341	307	29	696
W7PGY	21	329	310	- 6	666
W9VAY		325	101	200	640
K6CPTW6GYH	101	243	195	35	634
W4PFC	101	299	281	29	630
KØDNM	42	293	288	- 5	628
K4EZL		241	189	31	623
K200K		199	164	14	577
K2SIL	32	275	256	Ď	568
K4ELG		283	222	37	568
KIAQB		254	250	4	528
K4QIX	50	247	178	66	520
WØČPI		257	247	Ĭõ	517
Late Report:		-01			
WØIA (Aug.)	29	460	370	3	862

More-Than-One-Operator Stations

cau	orig.	neca.	Ket.	Liet.	rout
K5WSP	210	403	321	80	1014
W6YDK	13	265	252	13	543
Late Report:					1011
K6MCA (Aug.).	29	889	877	16	1811

BPL for 100 or more originations-plus-deliveries

K6GZ	299	W4BZE	120	KIBCS 100
W2JGV	182	WØKJZ	120	K4KZP 102
K9GDQ	149	WAGFE	116	KØKYK 102
W48HJ	140	W9PCQ	109	Late Reports:
K5DUJ	138	KØIRL	106	K4DRO (Aug.) 123
K2PTS	131	W2ATC	104	W4PVE (Aug.) 123

More-Than-One-Operator Stations

WIAW K9CLU 443

BPL medallions (see Aug. 1954 QST, p. 64) have been awarded to the following amateurs since last month's listing: WICMH, K2DVT, K4DSD, K5FJA, K0IDV.

ISSING: WICKIR, K2DVI, K4DSD, K3JJA, KVIDVI.
The BPL is open to all amateurs in the United States.
Canada. Cuba, and U. S. possessions who report to their
SCM a message total of 500 or more, or 100 or more
originations plus deliveries for any calendar month, All
messages must be handled on amateur frequencies
within 48 hours of receipt, in standard ARRL form.

else doing it (who either doesn't read period, or who doesn't read this far into the fine print), refer him to this column, this issue, or to the July, 1957, issue.

Net Reports, Hudson Traffic Net held 27 sessions, had 155 QNIs and handled 102 messages. Transcontinental Phone Net reports: Ist Call Area, 1776; 2nd Call Area, 1791; 4th, 5th, 8th, 9th and 9th Call Areas, 476; total, 4043. Early Bird Transcontinental Not held 30 sessions, handled 727 messages. Interstate Single Sideband Net held 30 sessions, had 1283 check-ins, handled 612 messages in an average session time of 51 minutes.

National Traffic System. We are still getting traffic, presumably sent over the system, which is entirely too old. In every case in which this has been investigated the fault is found to lie, as it inevitably must, not in the system as set up but in its improper implementation. Somewhere along the line, someone goofed. A liaison was not made, a TCC schedule was not kept, net operating times did not coincide to effect an efficient transfer. In every case the system, had it been properly implemented, would have resulted in the message having made good time.

This puts us back on an old theme: net operating times in NTS were designed to effect the most efficient transfer of traffic from one net to another. If concessions to members' operating conveniences are made to change these times (as they often must be), there will usually be a flaw somewhere along the flow pattern. True, it is better to have a net operating at the wrong time than not to have a net operating at all, if it comes to that, but often we suspect that an NTS net operating at a time other than that specified in the NTS plan does so from force of habit, has a tendency to collect operators who can operate at that time rather than at the right time, and that no thought is given to the possibility of changing the net to its proper operating time and finding operators who can operate at that time. This makes for an anomolous situation in which the regular flow of traffic from section to region to area to TCC to area to region to section eannot be followed. Result: delays, reroutings (often misroutings), taking traffic off of NTS routes to be put on other routes which can (maybe) get it to its destination faster.

NTS is unique among traffic routes because its operation can be and is described in terms of functions, not individuals. The individual performs a certain function once, or maybe twice a week, but at other times the same function is performed by someone else. If we are to derive maximum benefits from such a setup, the convenience to the individual must be considered secondary to the function to be performed. This means that we must find the individual to perform the function, not to tailor the function to fit the individual's convenience. Where some flexibility is possible, the latter can sometimes be accommodated, at least to a limited extent. Mostly, we have to depend on finding traffic men who can fit into the schedule.

One of our greatest needs is for good c.w. traffic handlers. There are lots of excellent c.w. operators, contrary to popular belief that phone is gradually taking over ham radio traffic (as well as most other specialties). If you don't believe it, take a listen to some of the sharp operating in our "big three" contests - by amateurs that you and I never heard handle a message. Seems a terrific waste of talent to see all those good ops playing when they could be doing something useful. We should be able to entice some of them into NTS. You NTSers, if you have an opportunity, ought to work on them once in a while. One night a week would be enough. Appeal to their vanity and, if they have no sense of dedication, to their desire for individual glory (as a denizen of the BPL or holder of a net certificate or even a net manager's certificate). It might work on some of them. And some of them may decide that traffic handling is actually fun, and stay with it.

September Reports:

	Ses-			Aver-	Repre-
Net	sions	Traffic	Rate	age s	entation(%)
EAN	23	1027	.882	44,6	97.1
CAN	30	807	.658	26.9	100.0
PAN	30	1064	.536	35.5	93.3
IRN	25	318	.311	12.7	85.7^{1}
2RN	51	496	,342	9.7	97.6
3RN	44	383	.366	8.7	74.2
4RN	51	491	.263	9.6	62.2
RN5	52	437	.229	8.4	91.3
RN6	33	496	.330	15.0	83.3
8RN	4.1	156	.150	3,5	86.4
9RN	4.4	1197	,666	27.2	81.8
TEN	74	766	.285	10.4	62.7
ECN	22	64	.215	2.9	67.7^{1}
TWN	22	186	.166	8.5	70.9^{1}
Sections ²	897	6403		7.1	
TCC Flast	75^{3}	143			
TCC Central		650			
TCC Pacific.	107^{3}	777			
Summary	1442	15,861	EAN	9.9	CAN
Record	1142	12,369	.692	15.4	100.0

¹ Regional net representation based on one session per night; others are based on two or more.

2 Section nets reporting: AENT, AENP & AENB (Ala.); SCN (Calif.); QMN (Mich.); GSN & GAN (Ga.); CN & CPN (Conn.); HNN & CWXN (Colo.); MDD (Md.-Del.-D.C.); NJN (N. J.); SMN (Md.); TLCN (Iowa); Iowa 75 Phone; S. Dak, CW, S. Dak, 40 Phone & S. Dak, 75 Phone; WSN (Wash.); ILN (III.); SCN (S. C.); WVN (W. Va.); VN (Va.); KYN, KPN Morning & KPN (Ky.); FMTN, Gator & FN (Fla.); MSN, MSPN Noon & MSPN Evening (Minn.)

³ TCC functions reported, not counted as net sessions.

No doubt most of our nets have at one time or anothe had stations reporting in who are willing to undertake any assignment simply by making themselves available to the NCS for whatever needs to be done. They may be used for QNB purposes, to QNG if the NCS should have to rush off for any reason, to take a liaison to a higher echelon if the regular for that purpose doesn't show or is overloaded, or for any other of a number of uses. The Sixth Regional Net under its new manager, K6HLR, has adopted the practice of assigning a "utility" man to each session for just such purposes. It's a good assignment and it takes a good man to fill it, because he has to be ready for almost anything. He might find that the NCS doesn't show up (egad, does this happen?), in which case he's it. Or, if the regular station assigned to go to the area net doesn't show, there's another chore for him. On RN6 they have a rule that if net stations QNI with more than 15 for the area net, the utility station is called on to help out and take any excess to the area net. In addition, he is expected to monitor the area net, and if he finds that the traffic for RN6 is heavy he will QNI and help clear it, then take it back to RN6's late session.

Not a bad system, ch? Maybe all NTS nets ought to have, in addition to a NCS and a liaison station, a "utility" station on regular assignment to take up the slack when the going gets rough, as it often does especially on regional and area nets. Also, being assigned utility man will be sort of like being handed a surprise package — you won't know what's in it until you open it. These things keep life from being boring.

K6DYX, having been elected SCM, also elects to relinquish his PAN managership (chicken!); PAN certificates have been issued to K6SXA, W7s OCX QLH ZB VIU and W6WMK. First Regional Net certificates have been issued to the following: W1s FJJ GPV IIIN IIKA MTX WVV ZPB/I, K1s BYL BGC; 1RN is now conducting a Sunday session on trial. W3UE says that the unalman is still making BPL on deliveries to Pennsylvania and Delaware. K6ILLR starts his term as RN6 Manager with a fine bulletin to all regular participants, outlining policies and procedures in definitive terms; K6YBV is assistant manager.

Transcontinental Corps. The following have received TCC certificates for their work in Eastern Area TCC: W1s AW EMG NJM TYQ, W2s HDW VDT ZRC, W3s COK LXU, K4KNP, W9DO. Our October chart of Eastern Area TCC showed ten vacancies (out of 28 possible assignments). Anyone interested, contact W3WG. There are no vacancies (except as alternates) in Central Area, and three vacancies (all on the week end) in the Pacific Area. Good c.w. men with traffic savvy are needed.

October reports:

Area		46 Functions Successful - Traffic				
Eastern	75	89.3	1382	143		
Central	60	100.0	683	650		
Pacific	104	94.2	1518	777		
Summary	239	94.1	3583	1570		

The TCC roster: Eastern Area (W3WG, Dir.) — W18 EMG AW NJM, W28 HDW VDT, K2SIL, W38 COK LXU WG, K4KNP, W9DO, Central Area (W6BDR, Dir.) — W68 LCX SCA BDR LGG, W9CXY, Pacific Area (W6BPT, Dir.) — W5DWB, W68 ADB PLG BPT EOT VZT UTV HC ELQ ZRJ YHM, K68 DYX ORT EWY HLR GES GID, W78 VIU GMC ZB, W6KQD.

ELECTION NOTICE

(To all ARRL members residing in the Sections listed below.)
You are hereby notified that an election for Section Communications Manager is about to be held in your respective Section. The notice supersedes previous notices.

Nominating petitions are solicited. The signatures of five or more ARRL full members of the Section concerned, in good standing, are required on each petition. No member shall sign more than one petition.

Each candidate for Section Communications Manager must have been a licensed amateur for at least two years and similarly a full member of the League for at least one continuous year immediately prior to his nomination.

Petitions must be in West Hartford, Conn., on or before noon on the closing dates specified. In cases where no valid nominating petitions were received in response to previous notices, the closing dates are set ahead to the dates given herewith. The complete name, address, and station call of the candidate should be included with the petition. It is advisable that eight or ten full-member signatures be ob-

tained, since on checking names against Headquarters files, with no time to return invalid petitions for additions, a petition may be found invalid by reason of expiring memberships, individual signers uncertain or ignorant of their membership status, etc.

The following nomination form is suggested. (Signers will please add city and street addresses to facilitate checking membership.)

Communications Manager, ARRL. [place and date]
38 La Salle Road, West Hartford, Conn.
We, the undersigned full members of the......

Elections will take place immediately after the closing dates specified for receipt of nominating petitions. The ballots mailed from Headquarters to full members will list in alphabetical sequence the names of all eligible candidates.

You are urged to take the initiative and file nominating petitions immediately. This is your opportunity to put the man of your choice in office.

111111111111111111111111111111111111111	L CHOICO 111 O1	100.	
			Present
Section	Closing Date	SCM	Term Ends
Yukon*	Dec. 10, 1958	W. R. Williamson	Mar. 17, 1949
West Indies	Dec. 10, 1958	William Werner	Aug. 10, 1958
Idaho	Dec. 10, 1958	Rev. Francis A. Peterson	Oct. 10, 1958
Vermont	Dec. 10, 1958	Mrs. Ann L. Chandler	Oct. 10, 1958
Colorado	Dec. 10, 1958	B. Eugene Spoonemore	Feb. 11, 1959
Minnesota	Dec. 10, 1958	Robert M. Nelson	Feb. 17, 1959
Michigan	Dec. 10, 1958	Thomas G. Mitchell	Feb. 17, 1959
Eastern			
Florida	Dec. 10, 1958	John F. Porter	Feb. 21, 1959
Sacramento			
Valley	Dec. 10, 1958	LeVaughn Shipley	Feb. 25, 1959
Missouri	Dec. 10, 1958	James W. Hoover	Mar. 1, 1959
British			
Columbia*	Jan. 9, 1959	Peter M. McIntyre	Mar. 13, 1959
Maryland-		-	
Delaware-			
District of			
Columbia	Jan. 9, 1959	Louis T. Croneberger	Mar. 21, 1959
Hawaii	Feb. 10, 1959	Samuel H. Lewbel	Apr. 10, 1959
Nebraska	Feb. 10, 1959	Charles E. McNeel	Apr. 15, 1959
Los Angeles	Feb. 10, 1959	Albert F. Hill, jr.	Apr. 18, 1959
Wisconsin	Mar. 10, 1959	George Woida	May 12, 1959
Connecticut	Mar. 10, 1959	Victor L. Crawford	May 23, 1959
Oregon	Mar. 10, 1959	Hubert R. McNally	May 28, 1959
Mississippi	Mar. 10, 1959	John Adrian Houston, sr.	May 29, 1959

* In Canadian Sections nominating petitions for Section Managers must be addressed to Canadian Director Alex Reid, 169 Logan Ave., St. Lambert, Quebec. To be valid, petitions must be filed with him on or before closing dates named.

ELECTION RESULTS

Valid petitions nominating a single candidate as Section Manager were filed by members in the following Sections, completing their election in accordance with regular League policy, each term of office starting on the date given.

Northern New Jersey Edward Hart, jr., W2ZVW Oct. 10, 1958 Arkansas Ulmon M. Goings, W5ZZY Oct. 15, 1958 Santa Clara Valley William C. Smith, K6DYX Oct., 15, 1958 Mrs. June R. Burkett, W1VXC Oct. 15, 1958 Rhode Island New Hampshire Robert H. Wright, WIRMH Oct. 26, 1958 Western Massachusetts John F. Lindholm, W1DGL Nov. 10, 1958 Southern Texas Roy K. Eggleston, W5QEM Dec. 10, 1958

In the Kansas Section of the Midwest Division, Mr. Raymond E. Baker, W@FNS, and Mr. Roy T. Stromberg, W@MEF, were nominated. Mr. Baker received 208 votes and Mr. Stromberg received 195 votes. Mr. Baker's term of office began Oct. 29, 1958.

WIAW OPERATING NOTE

The complete W1AW operating schedule which became effective October 26 appeared on pp. 89–90 of last month's QST. See that issue for full details on when and where to look for the ARRL Headquarters Station.

Printed master schedules listing W1AW operation in EST, CST or PST are available on request. Also, a man showing how to get to W1AW from local highways will be sent to amateurs advising of their intention to visit the station.

A.R.R.L. ACTIVITIES CALENDAR

Dec. 3: CP Qualifying Run - W6OWP Dec. 23: CP Qualifying Run — WIAW Jan. 8: CP Qualifying Run — W60WP Jan. 10-11: V.H.F. Sweepstakes Jan. 17-18: CD QSO Party (c.w.) Jan. 21: CP Qualifying Run — W1AW Jan. 24-25: CD QSO Party (phone) Jan. 31-Feb. 15: Novice Roundup Feb. 4: CP Qualifying Run - W6OWP Feb. 6-8: DX Competition (phone) Feb. 13: Frequency Measuring Test Feb. 19: CP Qualifying Run - W1AW Feb. 20-22: DX Competition (c.w.) Mar. 5: CP Qualifying Run - W60WP Mar. 6-8: DX Competition (phone) Mar. 19: CP Qualifying Run - WIAW Mar. 20-22: DX Competition (c.w.) June 27-28: Field Day

OTHER ACTIVITIES

The following lists date, name, sponsor, and page reference of QST issue in which more details appear.

Nov. 22-23: 21/28 Mc. Telephony Contest, RSGB (p. 68, last month).

Dec. 6-7: West Virginia QSO Party, Kanawha Radio Club (p. 164, this issue).

Dec. 7: Wisconsin QSO Party, Milwaukee Radio Amateurs' Club (p. 136, this

Dec. 12-14: Vermont QSO Party, Tri-County Amateur Radio Club (p. 154, this issue).

Dec. 13-14: Massachusetts QSO Party, Merrimack Valley Amateur Radio Club (p. 150, this issue).

Jan. 9-11: WAE DX Contest (c.w.), DARC (next month).

CODE PROFICIENCY PROGRAM

Twice each month special transmissions are made to enable you to qualify for the ARRL Code Proficiency Certificate. The next qualifying run from W1AW will be made on Dec. 23 at 2130 Eastern Standard Time. Identical texts will be sent simultaneously by automatic transmitters on 3555, 7080, 14,100, 21,075, 28,080, 50,900 and 145,600 kc. The next qualifying run from W6OWP only will be transmitted on Dec. 3 at 2100 PST on 3590 and 7128 ke.

Any person can apply. Neither ARRL membership nor an amateur license is required. Send copies of all qualifying runs for ARRL for grading, stating the call of the station you copied. If you qualify at one of the six speeds transmitted, 10 through 35 w.p.m., you will receive a certificate. If your initial qualification is for a speed below 35 w.p.m. you may try later for endorsement stickers.

Code-practice transmissions are made from W1AW each evening at 2130 EST. Approximately 10 minutes' practice is given at each speed. Reference to texts used on several of the transmissions are given below. These make it possible to check your copy. For practice purposes, the order of words in each line of QST text sometimes is reversed. To improve your fist, hook up your own key and audio oscillator and attempt to send in step with W1AW.

Subject of Practice Text from October QST

Dec. 1: Remote Control of a Grid-Dip Meter, p. 15

Dec. 4: A Versutile 50-Mr. Transmitter, p. 16

Dec. 9: Simple Low-Pass Filter Design, p. 21

Dec. 12: An Att-Electronic Key and Keyer, p. 28 Dec. 16: How I Come to Be a Ham, p. 49

Dec. 18: June V.H.F. Party Summary, p. 88


Dec. 22: Official Results . . . DX Competition, p. 50

Dec. 30: Operation Alert, 1958, p. 70

MEET THE SCMs

Samuel H. Lewbel, KH6AED, SCM of Hawaii, originally was licensed in 1931 as W2BKR.

He has participated in ARRL Sweepstakes and Field Days and was elected "Ham of the Year" at the 1957 Territorial Amateur Radio Convention held in Honolulu. A member and past-president of the Honolulu Amateur Radio Club he also is active in the Territorial C.D. Agency and as a Radio Officer in RACES. He wrote and successfully pushed through the Bill to permit the use of ham call letter plates in Hawaii.



Besides the big kw. final with an 833, KH6AED has a pair of 826s on 2 meters with an eight-element antenna, works mobile on 10 and drives the big rig with a Viking Ranger using a 20-A for s.s.b. A Boehme keyer and Wheatstone perforator are available for his code practice sessions and a Model 14 is used for RTTY. For emergency use a 1.5-kw. gas generator is on hand. Receivers are an HRO-60 and a BC-639.

CONTEST NOTES

Last chance to get your 25th ARRL Sweepstakes log in! It has to be postmarked by December 3 to insure eligibility for awards and listing in the QST official results.

Certificates for all winners in the 24th ARRL International DX Competition (final results in October QST) were mailed November 5.

Four boo-boos in the summary of the June V.H.F. QSO Party (p. 88, October) have been brought to our attention. The tabulations for San Diego and Santa Barbara Sections, omitted from Southwestern Division, should have appeared as follows:

San Diego

W6ZOP/6...., ,4050-405-10-AB

Santa Barbara

W6PFE/6 (W6s GQB PFE KN6OOZ) 1904-238- 8-AB

The call of K2IXB, fifth in Western New York with 427 points, was erroneously shown as K2IXR.

To all concerned, we hasten to extend our apologies.

CLUB COUNCILS AND FEDERATIONS

Affiliated Council of Amateur Radio Clubs, Lyman Rinker, W7AZD, Secy., 3734 N.E. 66th Ave., Portland 13,

British Columbia Amateur Radio Association, George R. Kitson, VE7ALE, Secy., 389 E. St. James Rd., North Vancouver, B. C., Canada.

Indiana Radio Club Council, Inc., Fred Sawyer, W9FJI, Secy., 526 South Gibson St., Princeton, Ind.

Michigan Council of Clubs, Roland R. Beineman, W8QBA, Seey., 136 Guild St., N.E., Grand Rapids 5, Mich.

DX Century Club The following list contains the call letters and countries totals of all holders of the Postwar DX Century Club award as of September 30, 1958. The calls of new members as well as those receiving endorsement credit during the period September 1 through September 30, 1958, are included in this listing.

• 286 W1FH	• 266	W3ECR	K6ENX	JISM	W2NSZ	W6LN	ITITAI	WeSQP	• 192
W6AM ZL2GX	₩6TI • 265	W3EPV W3LOE W6CYV	W6HX W7AH	LA7Y	K2OEA W3DKT	W8VDJ WØPNQ	VK3YL	W6UQQ W7FAW	WIDEP
• 284	W5JUF Wøela	W6GPB W6LDD	W7KTN W8UPN WØNTA	• 229 W1BLF	W3PGB W5ENE	EA2CA G2M1	• 202 W21WC	W7RT W8DUS	W1OJR W1ZZK W4PN
KV4AA	• 264	W6UHA	G3DO	W3OCU W6ALQ	W5FNA W5OGS	G6B8 OZ7BG	W3JKO W4RBQ	W8DX W8TJM	K4PTL K6EC
• 282 W8HGW	WIJYH W2QHH	W7ENW W7GXA W8SYC	• 239 W2CTO	W6GRL W6QJII W6ZCY	W6AMA K6EVR	ZS2X	W5TIZ W7DL W7QGF	W9ABB W9BOE	W8HFE
PY2CK	W8NTR W8KML	W8WZ W9FJB	CE3DZ	W91II	Weld	• 210 WIBIL	W8CQ	W9MQK W9UIĞ	W9YNB DL6YK OZ3Y
• 281 W3GHD	4X4DK	WøY XO	• 237 W2CYS	ZS6OW	J1AÓF KP4KD	K2DLT W1LZE	W9KXK W9SFR	WØSYK CR6BX	• 191
- 280	• 263 W6SAI	G3HLS OEIER	W4MR W5BZT	• 228 W6YMD	ZL2HP	WITX W2AGO	CX1FY HB9MQ	DL3RK G5RV	WIAEW
W8JIN G3AAM	W8JBI W9FID	OK1MB	WØGKL	W7ADS W9WHM	• 219 W1VG	W2DSB W2EMW	PY1HX SM3AKM	GaQB GaKS	W4FVR K6EWL
• 279	G6ZO	• 249 W5ABY	• 236 W2QK8	VE2WW	W2BBS W2LAX	W2NUT W3MDE	• 201	HAIV HXK HZFD	W7GHB W8HMI
W2AGW W3JNN	• 262 Wibih	WØQVZ PAØUN	W6FOZ W9Y8X	• 227 W6KEV	W3GRF W5NW W6YK	W5DMR W5HDS	W1FFO W1RB	KH6PM	W9KA WØUQV
W5ASG W6SYG	W3JTC	• 248	• 235	W8DHC G3YF	PYIAJ	W5JC W5KBU	W2DKF W2SUC	ON4OF PAGGN	CN8MI EI9Y
W8BRA	• 261 W3EVW	W4LVV W4LZF	W3CPV W6OME	4X4RE	• 218 K2BU	W5KUJ W6GMF W6JK	W2TWC W3RNQ	SM5CO VE1PQ	F8PQ C3EMD
• 278 W2BXA	W4DQH W6SN	W4QCW W5MIS	• 234	• 226 W5LXY	W3MFW W5PZL	W6MJB W6WWQ	W3VOS W4BQY	VE3AAZ VE3DIF	IIKN KL7PI
W3KT W8NBK	W6VE VK2ACX	• 247	W2GT W4AAU	SM5ARP	HB9ET KP4CC	W7HIA W7HQC	W4BYU K4CTU W5DGV	VE6VK VV5AE	OQ5RA VE3AIU
G2PL	• 260 W1GKK	W4EPA SM5LL	W5ALA	• 225 W1KFV	• 217	W9EU G5VT	K6AYA K6ENL	ZL1BY ZS1BK	VOIDX
• 277 W6DZZ	WITW W6VFR	• 246	• 233 W2BRV	W8SDR	W1FZ W2CR	KZ5CP PY4IE	W6GMC W6LRU	• 199 WiBFT	• 190 WIBGA
• 276	W6YY CE3AG	W7AC	K2BZT W3JTK	• 224 W2RWE W4CYY	W2OKM CM9AA	VE3QD	W6PQT K6UYC	W1LOP W2IYO	WIJNY WIMB
W2HUQ W6CUQ W6MX	VK2DI	• 245 W1TYQ W2KUW	W6DI F8BS	W5MMK	ON4FQ	• 209 OK1HI	W7EJD W9FNR	W2LSX W3NKM	WINLM WIQNC W2CWK
W9NDA W9YFV	• 259 W6MEK	W4HA	• 232	W6KYG W8CED PY1GJ	• 216 W2AYJ	SM5W1 VE7HC	W7HKT W9GDI	W6EAY W6ULS	W2EOS
• 275	WØDAE	W8TMA FA8IH	W5CKY W5GEL		W3EYF W6EHV	• 208	Wødgi	W6ANN W8IRN	W2GŬM W2IOP W2OJM
W8BKP W8DMD	• 258 W2WZ	• 244 Wiadm	W6KZL W6VSS	• 223 W1MV	W6KSM G3FNN	W1ZL W4AIT	WØŬOX CN8JX CT3AN	WØDXE VK2NS	W2QJM W3HIX W3SOH
	• 256	W2LV W5KC	W8CLR W8QJR	K2GMO W3FGB	G8IG ON4PA	W7MGT	CT3AN DL1QT	• 198	W6BUO
• 274 W1CLX W3BES	K2GFQ W31YE W9ABA	W6BVM W8MPW	W9QLH WØÄZT C6VO	W5FXN W6WO	TI2TG	• 207 WHCP	G6XL KH6BA	W1EOB W3ALX	W6CG W6LTX W6OMC
W5ADZ W9RBI	• 255	WSUDR W9FDX	G6YQ OK1FF SM5KP	W7NKW W8PUD	• 215 W2YTH	W2AEB W2AQW	LA5YE PY4AO	W6BYB G8KP	W6UCX
G4CP ZL1HY	W5BGP WØAIW	• 243	• 231	WØANF KV4BB	W7AJS W7ASG	PYTAHL	SM7QY ZL1AH	• 197	W7AUS W7BGH W7IOI
• 273	• 254	WSLKH	W2DEC W2PRN	• 222 WHAS	DL7AP • 214	• 206 W1AB	• 200	W1CH W2JB PY4ZS	W7IQI W8AJW W8CVU
W1ME W4TM	W7PHO W9FKC	• 242 W1CWX	W2SAW	W2BOK W2BYP	W2HSZ W4CFD	W3GHS W4NNN	W1BLO W1WK	• 196	K9BVR W9DYG
W4TO W6ADP	WØNLY	W3CGS W3LMA	W3ADZ W3VKD W5UX	W2YW W3DPA	W5EB W6CAE	W9LNM W9GIJ	W2ALO W2AZS	W9TQL SM3BIZ	W9JIP CR6AI
W6ENV W6GFE	• 253 W2HMJ	W8KPL HB9EU	W6EFR	WACHV	PY1DH VE6NX	WØBCI VE1EP	W2FBS W2IRV	• 195	ET2AB JA6AO
W6TT W7AMX	W9AMU	HB9X KH6IJ	W6NGA W6PH W6QNA	W6PYH W8YIN CO2BL	• 213	• 205	W2MUM W2REF W2SSC	W2ZVS W3AXT	KH6CD OK1CX
• 271	• 252 W1AXA	• 241	W6QNA W6TXL W7HXG	DL7AH GM3EST	W4DHZ WøVBQ	DL1BO • 204	W2TQR W3FYS	W4TFB W5HJA	OZ3FL VO6EP
W6EBG W6TS	W6LW W7FZA	W2JVU W3DRD	WØNUC G4ZU	LU7CD ZS6FN	OH2RY	W2GFW W2HHF	W3NCF W3WU	W6MEL DL1KB	ZL4GA • 189
• 270	W8DAW W8EWS	W4BPD W4KFC	• 230	• 221	• 212 W2HZY	W5NMA	W4AZK W4BRB	SM5KX VE8AW	W4GRP W4VYP
W7GUV W8KIA	DL7AA HB9J	W4LYV W4OM	W1HA W2TQC W2TXB	W1ZW K4AIM	W2UFT W6MHB	W6NJU W9VIN LA3DB	W4IMI W4THZ	• 194 W1KXU	W6SUQ W8OGV
W9HUZ LU6DJX ZS6BW	VE7ZM • 251	W5FFW W6TZD	W2TXB W2ZGB W4GXB	W4FIJ W5EFC	W8BTI EA3CY	• 203	W5DML W5LGS	WILHZ W7PGS	JATAA PAØNU
• 268	*251 W1HX W2D8	W9GRV VE7GI	W5AFX	W6ZEN W8NGO	G3BKF	W2TE W3LMM	W6BIL W6BIL	HB9KB KH6LG	VS6AE
WBNNV W8UAS	W3KDP W5EGK	• 240 W2C'NT	W5BNO W5CEW W7FB	G3AAE 11AMU	• 211 W2BJ	W6SIA W6TPJ	W6BUD W6EPZ	• 193	• 188 W2CWE
• 267	G6RH ON4AU	W2CNT W3OP W4ML	WSEV	ON4NC	W2HQL W3ALB	W6LDJ W6NHA	W6GAL W6KEK	W5LGG W0RKP	W2CWE W9LOD WØBFB
W3GAU W7GBW	• 250	W5OLG W6BZE	W8GLK W9KOK W9UXO	• 220 WIENE	W3WGH K6CJQ	W8ACE W8CDT	W6MVQ W6PB	EA4CR F3FA VE7YR	WATEV
CN8MM	W2JT	WeCTL	WOODF	K2CPR W2GVZ	W6KBC	WøPG1 G3FXB	W6RBQ W6RLP	VE7YR ZS2AT	FASDA OZ7PH VQ2DT

• 187 W3ZAO	W8DLZ W9ROM	• 172 WilcW	I1AY	SM3EP SM5CCE	• 155 W6ITH	• 150 Wijoj	W5MY W6LV	GM5RH HB9MX	• 138 K5ALA
W5CFG W9AND F9RM	W9RQM WØEYR WØTKX CX1BZ DL1GU	W3JNM W4TP W8WFB WØAIH	• 167 HB9FU OZ888	YV5AK ZL3GU • 160	K6IYJ W8MFB W0CDP DL9TJ	W1AWI W2AXR W2BUY W2CGJ	W7VMP W8CKX W9PVA W9TGY	HB9UL 111Z 11UA PAØFAB	W6FSJ CX1CX G5CG HB9NL
G3DOG KR6AC VE7JB	F8EJ G2EC OK1JTI	DL4ZC G3ABG G3DCU	• 166 WIJJB WINHJ	W1JDE W1LQ W1PFA	G2AJF G6GN	W2FXA W2GUR W2GVP W2PJM	G6RB PY2BAU VE5JV	SM5AQW SM7AKG TA3GVU VE2WA	OH2OJ OZ5KQ ZL3AB ZL3LR
• 186 K4BVQ W5AWT W9WFS	ON4JW PAØVB VE3JZ VE7VC	HB9QU PY7LJ VE3IJ VK4FJ	W5CE W5QVZ W6PCS W7DJY	W1QMM W2ADP W2CKY W2ICO	• 154 W1ZD W2QCP W3EOB	W3AZG W3CPB W3EEB	• 145 W2BMK W2PXR W6KG	• 140 W1CKU	• 137 W1JTD
OH3RA • 185 W1RY	VE7VO YV5BZ • 179	• 171 W1HRI W1PKW	WØDMA G4TM ON4KT VS6CG	W2OGE W2OTC W3ARK W3KFQ	W3KJJ W3KVB W4AIX W4JAT	W3FMC W3GRS W3IXN W3LVJ	W7AQB CN8GU CR 5 SP	W1FVF W1JMT W1MIJ W1QXQ	W6OF W8AYS W8SDD GM3BCL
W1WY W8LAV WØBPA	W2CSO W2GWE W3KZQ	W1RAN W2ESO W2LJR	• 165 W3LBG	W4GHP W4NWW W4UKA	W8ZJM EA2CR G3BNC	W3MZE W3RBW W4FID W4FYI	F9DW G3BI G3GFG JA2KG	W1QXQ W1RWS W1VAN K2CF W2JVZ	PY3QX VE2YU • 136
CP5EK CT1JS F8CW OE3WB	W4GJŴ W6PZ WøYCR ZL4BO	W2PWP W2RGV W4AAW W4DKA	W5ACL W9ERU G2BXP G6VQ	W4WM W4ZD W5MCO W6KJR	G3CSL KP4JE OY7ML VP9G	K4GEZ W4HKJ W4PVD	PAØNOL PAØTAU • 144	W2OCI W2OMS W2PDB	W4IUO W4JZQ W5RX
ON4DM YU1AG • 184	• 178 W1AUR W2COK	W5TPC W6DUB W8FJN W8UMR	GM3CIX • 164 W1DX	W6LVN W6OUN W6QDE W6YMH	• 153 W1GDY W1OF	W4TAJ W4YK K5BGT W5CEC	W1FTJ W1OTX W2SHC W4VCB/3	W2VYX W2ZA W2ZY W3DYU	W9ZPT CR9AH G3AH G3RB
W1FTX W7FBD W7GUI	W6NIF/4 W5LHP G2WW	W9ROU W9UZS WØCPM	W2AOX W2HO W3ZQ	W7DET W8NJC W8WT	W1QF W2GTP W3RSR W6WTH	W5DA W5UUK W6CGQ W6DE	W6AGO DL1BS EA9AP	W3EQK W3ILA W3WPG W4CYR	KH6PY VE7AIH • 135
W9MXX JA1AG SM5WJ	VK3BZ • 177 W2RDK	GI4RY OH2QQ SM3AKW VE7SB	W8OČA W9BBU G5LP ON4AZ	W8YHO W9HQF W9NZZ W9QNO	W7KVU W8AJH W8WWU W9WKU	W6EAK W6GSL W6MJP	EI2T G4QD PY1ANR 3V8AB	W4IEH W4IWO W4IZR	W1AF W1BAV W1ELR
• 183 W2UVE W31MV K4LPW	W4CYU K4LNM W8BOJ C'T1FY	• 170 W1CUX W2BUI	VE1HG ZS1RM • 163	WØMLY F91L G2AJB G2FSR	WØLBB WØNGF WØQBA CE3AE CB7AF	W6PBI W6RAN W6VX W7KWO	• 143 WiJSS W3HEC	K4JOU K4JVE W4YGZ K5DGI	W3LXE W4DCW W6ZY WØCKC
W5GNG DL9PX 110J	JAICR KG4AF • 176	K2LWR W2NOY W2QKJ	WIORP W2BXY W2GDX W3JZY	G3CBN G6GH GM6MD HCJW	CR7AF DL1ZN DL7FW HB9NT	W7WH W8FPR W8JSU W8KZT	W4EEO W4EO W6ZMX W7BE	W5IGJ W5PM W5TTB W5VNL	F8SK G3FKH G5OO G6XA
KZ5WZ VE2NV • 182	W2AYU W3QJV W4ECI	W3AFU W3DBX W3EBG W3GEN	W3RPG K5ADQ W7CSW	KH6WW KP4YT OE1FF	OH2NB OZ5PA VE3ZW	W8PCS W8PXP W9CIA WØAGO	W9PQA W9PSR W9WHY WØDSP	W6CTO W6DQH W6FZL W7ACD	OH3RS PAØDA SM5BRO SM5PA
W1BGW W2DOD W2IWM W3SWV	W4JDR K5ABW W6BJU W6CYI	W3LVF W3MDO W3MJF K4EJO	WØERI WØVBK HB9MU ON4GU	OH2TM ON4GC OZ7SN PY4AJD	VE6KX • 152 W1APA	WØDST CR7BC EA4BH	WØYPQ DL1FI DL3SZ	W7HJC W7NRB W8CXN	• 134 W1APU
W3WDC W4NBV W4NNH W5MET	W8MWL W8VLK W9AEH CE3HL	W4JII W4SRT W4VE W6CIS	VE5RU ZL1AJU ZS1OU ZS6KK	SM5BCE SM6HU VK3XO	W1AW W1MUN W2GSN W2MYY	G2VD G3AKU G3ESY G6VC	EA3GF F3MS G3GIQ G3HCL	W8FJL W9PNE WØAJU WØBSK	W1YPK W3AOH W3HUS W3LNE
W6SRU HB9CX KH6AYG	PAØHP VK5RX	W6KUT K6LGF W6MUF	• 162 W2GTL	• 159 W3HER W3KDF	W3WSF W6FHR W6JZP W6LMZ	G8KU G8PL HK3CK I1BDV	HB9IM LU3DH NY4CM VE1NH	WØGKS WØOAQ WØOJW WØOUH	W3KBC W4CYC W5CPI W5DXW
• 181 W1TS W2MLO	• 175 W1ZDP K2PIC W3NA	W6TKX W6UOV W7WVE W8AE	W2OST K6EDE W6ETJ DL1LH	W4AIS W4JFE W6VOE WØDGH	W9EHW DL3BK DL7EN	IIFO KH6MI OH1ST	• 142 WINW W100S	DL1HA DL3TJ F8VK	W6FLT W9PIO KØDMY G5JU
W3KQF W3RUT W4UXI W6SWG	W3NOH W6BAM W9WYB DJ2AE	W8DEN K9AGB W9ALI W9FVU	EI5F G2AJ HB9AO JA1CJ	G6LX GW3ZV I1IR KT1EXO	EA5BD G4FN G8UG KP4WN	ON4HB OZ7EU SM5CXF SM5KV	W3ZAL W4HQN W5LVD W8IB	F9AH FQ8AP G2AKQ G5YV	G5VQ GI3IVJ OH1TQ
W6VDG W9LI DL1DX	G3AIM KH6QH LU5AQ	W9VP WØFNN WØRBA	KL7PIV PAØRLF VK6SA	OKIVW SM3ARE VQ2GW	LA2B ON4MS SM6ID SM7MS	SM6VY VE3IR VK4EL ZC4XP	W8LY W9AHP W9WJH	G8ON 11BLF 11VS KP4ADX	OH6RC OZ7KV PAØUT SM6ACO
DL3FM DL6MK GM3CSM LA6U	VQ4KRL • 174 W1ATE	DL1YA EA1BC G6RC HP1BR	ZL3CC ZS2AG 4X4BX	• 158 W7QON WØGDH	SM7TQ VE3ADV VK5QR	ZL3GQ • 149 W2UEI	W9ZRG WØIDI EI4Q G4JZ	PAØLR PAØVO VE1EX VE2YA	VU2JP ZE2JN ZS5YF ZS6JZ
PY1ADA PY7VG SM5ARL TG9AD	WIBOD WIDSF WINI W2FXE	IS1AHK KZ5DG PAØZL PY2NX	• 161 Wilke Wijel K288M	PY5UG • 157 W1QPN	• 151 W1KQF W2BBV	K4HXF W4OPM W6OBH	G8GB KZ5IP	VE5QZ ZL1QW ZL4ČK	ZS6LW • 133
984AX • 180	W2FXE W5RIO W8RDZ W9TJ	PAØZI. PY2NX PY7WS VE7MD ZS6A ZS6OV	W2PZI W2RA W3AFW W4CKB W6GHU	W1NS K2AAA W2ITD	W3FLH W4COC W5CGC	W8JLG W8JXY PAØIF ZL2QM	VE1EK VP5FR VR2BZ ZS5CU •141	ZS2CR ZS3K 4X4CJ	W1CJK W1KWD W1LQQ K2EDL
W1DQH W1JMI W1ODW W2ABM	DJ2BW EI4X F8LF KH6VP MF2AA	• 169 K2ERC		W4JXM W6NIG W8VTF W9PGW	W5VGR W8HUD W8UNA K9EAB W9OTS	487NX • 148 W1EIO W3BYI	W1AZY W1EFQ W2GNQ W2KMZ	• 139 W2EGG W3FUF W4PHJ	W2AW K2GNC W2MEL W4BFR
W2IMU K2JYH W3A8 W3LEZ	ON4FL • 173	W2FJH W2PUD W4AUL W9NN	WSEKK WSEYE WSTUO W9WIO EA1AB	WØTJ G31DC OH3NY PAØFX	Wanx	W3BYI W6CLS W8BWC W9BYN	W3MQC W4QT W5KTD	K6CU W8ZZU W9MZP	W5LCI K6QXF W7PEY W8ERA
W3LPF W3MLW W4HVQ W4HVW	W1WLW W2DEW W2MZB W4LON	WØGUV DL1EE DL7CW	EA2CB G2IO G2YS GM3AVA	PY4RJ	DU75V G2BVN GW3FSP HB9NU KP4WD OH2LA	FA9RW G8RC HB9CE	W6APH W7AYJ W7SFA W8ESR	DL1YQ EA3KB F3AT F8PM	W8LQA W9CYT W9CYU
W21MU K2JYH W3A8 W3LEZ W3LPF W3MLW W4HYQ W4HYW W4JBQ W5V1R W6EAE W6EYR W6PLK W6RM	W4LQN W6FUF W8PWH W9TKU	LA5Q VP7NM • 168	HB9DO HB9KU	W2SAI W4PDV W6BSY W6NZ W8PHZ WØLLN	OH2LA ON4TA PY2AJ SM5DZ	• 147 W1AH W8DFQ	W8ZCK K9CLO WØCU EA7CP	G3AJP G3AWP G5FA G6OX	W9MPX W9TGT W9ZTD WØEWH
W6EYR W6PLK W6RM W6ZVQ W7DAA	G3COJ HALU HIT JA6AD	W2OBX W2ROM W2UWD W3JYS	ISIFIC KV4AQ OK1LM OQ5LL PAGLOU	ON4TX	VE2BV VK3JE YV5FK	VE3HB • 146 W3RCQ	G2FYT G3LP G3VA	LASS OZ7CC PY7AN SP7HX	WØJFI CX4CZ F8WK G5SR
W7DAA	VE3PK	W6IPH	PAØRC	ZS6EU	ZL3BJ	W5LV	G5LH	131 (1177	MONTO

GM3CMB	K4HRG	W5RHW	ZL4JA	EZOTE/
KL7MF MP4BBE	W4IYT W4JUJ	W6MI	ZS6GI	K2E0 W2O
OD5LX	W4080	W6MI W6YX W9FKH	4X4DF	W2O. W2W W3A0
PAØHJK PY7VBG	W5CDP W5OEN	CR6AU EA6AF	• 122 Wilder	W3C] W3D W3M W3QI W4D] W4EJ W4GG K4HJ
. 132	$\mathbf{K}6\mathbf{G}\mathbf{X}\mathbf{G}$	G5PP	WIJLN	W3M
WIYNP	W6LER W6OBD	HBNU KV4BK	W1QV W1YZG	M3OI
WIYNP W2PBG W2TJF W3KHU	W60XS W6RZS W6WJX	ZU2AHA ZS1FD	• 122 WIDIT WIJLN WIQV WIYZG W2CC W2FBA W3QMG W6IFW W6WLY	W4EJ
W3KHU W4BWP	W6WJX	- 126	W3QMG	K4H)
W5RLA	W7RFE W8HEV		W6ULY	KHE
W5ZZR W6CEM W6QPM	WRYCP	W3MWC	W6WLY W7JYZ W9DSO	K4IE W4OM W4TF K5BC
W6QPM W6RRG	W9ESQ W9EXY	W5GZ	W9POB	W5UI
W7BA W7PZ	W9OAN W9ROK	Wache	DJIUR DL4TL	W5UI W5W W6YZ W6GI
Wajrg	WØJMB WØUYC	W1AZW W1BDS W3MWC W3WJD W5GZ W6CBE W6RDR W7AHX W0DJE 9 W0MKF W0PDN DL3TG E43C'K E13R	DLSET	W6GE
W8KAK G6UI	WØVIP	WØDJE 9 WØMKF	DL7CX F3CB	K60W W7YC W88W
GM2DBX HA4SA	DL4RI DL6GL	WØPDN DL3TG	HZ1HZ	WSTT
HB9KC	CN8DJ BA9AI	EA3CK EI3R	IIRC LU9CK	K9CU W9DC
KP4MV LA7Z	F3R4	FF8AG	YV5ABD	W9LS
OH2VZ PAØNIC	F9QU G2BQC G2FXB G3GNM	HB9DB HB9HZ	• 121	W9MI W9YF
SM5AOV	G2FXB G3GNM	VE3EU VP6CDI	WIHPI	Wadt
VK5KÖ VK5LC VU3AC	GSIFB G8FW	ZC1CL	WINTE	WØQĀ
	HROOA	ZE3JP • 125	WIHPI WIUWB WIWTF WIYQC W2AFU	WØQĀ W6WI WØZY
• 131 W1DEO	HLT HUB	• 125 W1AWE W1MTG W2BLS W2LPE	K2LGN W2OCF	CE4AI
WIRYJ	IIŽQ JASĀA	W2BLS	W3DGM	CN8A1 CO3Y1
W1ZDZ W2AFO	KH6ER	W2LPE W4SIB	W3YDF	DJ3JZ DL3TI
W2CDP W2DSU W2GND K2JGG W3BQA	KZ5KA OH2PK	W4SIB W4YHF W6BAG	W2AFU K2LGN W2QCF W3DGM W3EIS W3YDF W4BEY W4FFY W4FFY W4FFN W4IFN W4IKL	EA8B0 F3TP
W2GND	OH4NF SM5OW	WøIUB	W4GF	(19 H N
W3BQA	ST2AR VE3BHS	CN2AO DJ2KU	W4IKL W4KKG	G3BQ G3CCt G3TOR G3TK
W3BQA W3RBE W4DXI W4EFX W4EJN W4EV W4IKM	VE3DKY	G2FRL HA5KBA	W4PBH	G3TOR G3TK
W4EFX	VE3SR VE3TB	HBEY	W5GAI W5PYU	G6XX
W4EV	VP7NS VK3YD	JA3BB OKIWX	K6CEF	GM3E
moder	VQ2DH	PY1HQ VE5GF	W6KYV W6ZBY	HB9FF
W6AFI K6DNH	VQ8AD ZS6CZ	VK3PG	W7KWC W8NOH	HRMC KL7IT
W6JU	• 129	• 124 K2JFV	W9BRD W9GGO	KP4TF
W6MHH W6RLQ	W1ODU W1OJM	W3KQU W3RBF W4FNS W6CEO W6IDY W6KYT	W9ONB	LA4KI LA7X
W7GPP W8AAI	W2RQH	WIFNS	WØJSN WØMAF	LUSEB OH1PZ
W8MQR W80KB	W3RZL W4BGO	W6CEO W6IDY	CN8EJ DL1DA	OH1PZ OH1QE OK1AE
K9CAN	K4GIB W8RVU	W6KYT W8RSW	F8GB	OKIAV OKIJX
W9UNG WØMCX	W8ZMC W9WBL	CE7AA	F9DN G2HIO	OKIRV
ET3S F3CT	CO8DL	DJ3KR	G3JKF	ON4FP PAØCB
SM5VW	DL1KV DL3XS	G3GQS G3GSZ	HI8BE HK3PC	SM5AR
SM7VX VEIPA	DL4EA IICHJ OKISV	G3GSZ G5VU OKISK	HDCO	SM5KC SM5VN
VE5KG VP7NG	OKISV	OK2AG	KG6AI OE6RP	SM6D4 SM7AN
ZE3JO ZS2U	OZ5Z PAØSPR	PAØXE SM5AHK	OHISS OKIGL	SM7AN SVØWT VE3AG
•130	VQ4SGC ZL1MR	$\frac{\text{SM5WZ}}{\text{SM5XP}}$	ON4KR	VE3ES
WIBRX	ZS6AJQ	ZS6BJ	OQ5HP PAØCP	VK3NC YU3BC
W1CTW W1DHO	• 128 W2VRE	• 123 WiGKJ	PJ2AV PY2AJK	ZD2DC ZL1MB
W100A W2ABS	W4DRK	WIKKP	SM5FA UB5DW	ZS4AK
W2ATE	W5AUJ W5BQJ	W2NIN	YU3EU	• 119
W2BBK W2CZQ	W7BTH W8LOF	K2PKT W4ITR	ZD6RM ZS1FR	W2AWI K2MIO
K2DGT W2FLD	WOHKL	W5JBD W6UZX	4X4BR	K4G88
W2LTP	W91RH W9PZT	W6YC	• 120	W40G W5KLE
W2NIY W2PCJ	W9PZT W9QYW DL9SN	W8YPT W9GWK	W1ACB W1BDI	W5QN K6CW8
W2PZM W2RDD	G3HJJ	KØDQ1 DL3JV	WIBTE	W9OVF WØYZO
W2STJ W3BCY	G6BB G8VB	DL9GH	WIDBM	DL7AB
M3HXY	PAØJQ PY2DV VK4RF	G3DQO LA5HE	W3EVT-1 W1GET	G4QK G8DR
WRITED		OH1TI PAØMZ	W1HWH W1MRP	HB9P HB9RM
W3VRJ K4AL	• 127 W1RZD	PY6DU SM6AKC	WIPPN WIRLV	KG6AB
1111 1 1111	777-792017		** * ***** *	KG6DI

SM6AKC VE3KP

WILRK/

VO1

WIRLV W2AQN W2AWH

K2EDH

WITSL WICTI

W3MFJ

ZL4JA ZS6GI 4X4DF	K2EQD
ZS6GI	W2OXR
4X4DF	W2WPJ
400	M3400
•122 WIDIT WIJIN WIQV WIYZG W2CC W2FBAG W6FFW W6WLY W7JYZ W9DSO W9POB DJITTR DL6FT DL6FT DL6FT DL6FT IRC LUGCK YV5ABD	WaCDG
WIDIT	Wanno
WIGHT	Wantho
W1V7C	Hagan Tagan
W2CC	WIETH
W2FBA	WACOE
W3OMG	KAHES
WolfW	K4IEX
W6WLY	W40MW
W7JYZ	W4TFX
W9DSO	K5BGB
W9POB	W5URU
DHUR	W5W1
DLATL	W6YZU
DEPOY	WOUEB
DUICA. ESCR	ROUNG WEVAL
CSTV	WASHC
HZ1HZ	WATTN
IIRC	K9CUY
LU9CK	W9DGA
YV5ABD	W9LSV
	W9MUJ
• 121	W9YFD
WIHPI	WOBBS
N (UNB	WOOLE
# 1# TF C1VOO	WAUTT
N 1 1 QU	HONLE
Kalan	CETAD
W2OCF	CNSAF
W3DGM	COSYP
W3EIS	K2EQD W2OXR W3AOO W3CDG W3CDG W3CDG W3DDV W3MNO W4DPE K4HFS W4OMY W4DPE K4HFS W4OMY W4GGE K4HFS W4OMY W5WI W6GEB K60WQ W5WI W6GEB K60WQ W8YU W6GEB K60WQ W8YU W6GEB K60WQ W8YU W6GEB K60WQ W7YOA W8SWG W8TTN W9UGA W9LSV W9MUJ W10 W9MUJ W9MUJ W9MUJ W6WLY W6ZYB CE4AD CN8AF CO3YP DJ3JZ D
V3Y DF	DL3TP
V4BEY	EA8BC
N4FFV	F3TP
V4GF	G2HNO
N 111°N W (1127)	GSBQ
V + K KC	CSCON
C1DBH	COLOR
V5CAL	GSPO
V5PYTI	CISXX
K6CEF	GM3EOJ
V6KYV	HB9FE
V6ZBY	IINT
V7KWC	TIRMO
V8NOH	KL71T
ABRD	KPITE
Y9GGU Vocasio	LAIKD
ra isn	LUSEB
VØMAF	OHIPZ
N8EJ	OHIOE
*121 WITHPI WITHPI WITYF	OK1ÃEH
8GB	OK1AW
aDN	OKIJX
21110	OKIRW
19 DAN	DAGOD
HRRE	SAISADD
9DN 12HIO 13BXN 13JKF 118BE 1DCO	SM5KC
IDCO	SM5VN
G6AI	SM6DA
E6RP	SM7ANB
HISS	SVØWT
KIGL	VE3AGC
N4KR	VE3ES
Q5HP	VK3NC
AUCE 19AV	1 U3BC
JZAV Voate	ZD2DCP
IZAJA MSEA	ALIMB
MOLA Badiu	CONYP DIAJIZ DIATP EASBC F3TP C2HNO G3BQ G3CON G3IOR G3TK G5PQ G6XX GM3EOJ HB9FE HNT HRMO KL7IT KP4TF LA4KD LA7X LU3FB OH1PZ OH1QE OK1AEH OK1AEH OK1AEH OK1AW OK1RW OK1JX OK1RW OK1RW OK1AW OK1RW OK1AW OK1RW OK1AW OX1A
USEU	• 119
D6RM	W2AWF
SIFR	K2MIO
IDCO G6AI E6RP HISS KIGL N4KR Q5HP AØCP J2AV Y2AJK M5FA B5DW U3EU D6RM SIFR X4BR	K4G88
	W40G
120 1409	W5KLB
120 TACB TBDI	• 119 W2AWF K2MIO K4GSS W4OG W5KLB W5QN K6CWS
1001	TF()(, 14))

SM5VN	GI3DQE
SM6DA	KL7BHE
SM7ANB	OZ2PA
SVØWT	OZ9DX
	SM5BAF
VE3AGC	DMODAL
VE3ES	
VK3NC	• 115
YU3BC	WiQQV
ZD2DCP	W2BWC
ZLIMB	W2LWI
ZSIAK	W2NCI
MAD SELECT	WZNFR
• 119	W3POE
	11050
W2AWF	W4KL
K2MIO	W6NKR
K4GSS	W7MWR
W40G	W7TML
W5KLB	WTYGN
W5QN	WRIFC
K6CW8	W9CMC W9CQG
W9OVF	Wacoc
WøYZO	W9KMN
DLTAB	W9LNH
G4QK	W9YRO
G8DR	MAILO
HB9P	CSLET
	LU6AX
HB9RM	OHIPN
KG6AB1	VE2CK
KG6DI	VQ2RG
OH2PC	ZLIOA
SV1RX	ZS21W
VE7KC	ZS4MG

• 114 W1BBN W1IUU K2DSV K2HVN W4NKQ W6MPY W6NXP W6WYU K9ALP W9ELA W9LVR WØCDV WØDET WØLWG WØMVO CTIDJ DLIFE DL7BK HLD KH6RR LA4DD OH1PW PY6BN SP5KAB VE2BR VK4RC VU2RA ZE5JE ZS6HO • 113 WIPEG WIYXD K2OLS W2TUD W3HDZ W6CHL W6WPI W9QLD WØRZU CN8EG DL7CS F8TM G80J ON4SS OX3MG SM3AGD SM5ANY SP8CK TE3EA VEIDB VE2BK VESACS VQ3HJP ZBIBF ZE3JJ ZS5BS

SL5AX SM5LN TG9AZ

UR2AK VE3XY

VK5FM

ZE6JY

286WJ

1X4CR

• 111 WIAWX WICDX WILVQ

W2IVS

W2KTU W2KTU W2MA W2PTD W2UAT W3HHK W3HUV

W3MQY W3MSR

W3WUH W3ZN

W4BBR

K4GOZ W4HZZ

WALIM

K4LTA W4YHD

W5CRK

W6GBG

W7BDW W7Pso W8GFH

W8HRC

W8PNT W8UUS

WODUR

Kycos

W9DFV

WOHILV

W9TMU

WØBMM

WØCAW WØGTU

KØGXR

WØQPL WØSBE

DL7AQ

FBSM

ZS5AM

• 110

WIEKO

WIKGH

WIRGH WIWKW WIKQY WIYYM WIYYR W2GVU

W2HAZ W2MOF K2QXG K2SHZ

W2WDP W3CLP

W3GJY

13.31 bU

Wanoc W3TBP W3VXE W3VZD

W3VZD W4BIJ W4EXO K4IGS W4JCH W4KWC W4WGB W4ZKM W5FDL

W5GSE

W5JPC W5KWY

W5RDL

W5V88 W6AAO

W6AOD

W6AX K6BFC

W6DBT W6MUB W6NUQ

K60XU

KESED

W6SEO

W6UYX W6ZUI

W7DZO W7TMF W8CJ

W8FGX

WACE

W8FCQ W8SCU W8TTS W9FGX

W9HLR W9INN W9IOP

W9MXP W9PCF

W9QGR W9RHA

W9SWR

4X4DE

118 W9GFF W9VAG

WONWX

DL3GZ EA5AF

FK8AO

G3COL

KZ5BB

ZSIKK

• 117 W2GZZ

W2PQJ W3JNQ W3MOT

W4GOG W4TK

W6LS

W6SR

W7ITN W7UDG

W9NRB

DL3OC

F3DM F9DZ

G3JAF

KP4A10

OZ7SM

SM5WC SM7AVA

VE7ZZ VQ5EK ZS2EC

ZS6WS

4X4FQ

· 116

W1LQO W2AGU W2AUH

Watif W3TVB W4LCY

W4WOG W4YZC W5UCQ

W5WZQ

W6DIX

W6HJ

W7BD

W7LV1

W8ZWX

K9ATZ W9HTY

W9QWW W9UKG

DLIEAC

DL7EM F8OQ G2BFK

GI3DQE

G5UF

WOZVJ CR7IZ CTICF CTIGE DJIXW DL3AO DL3BL DL4UZ ZS5LA ZS6J EA3K! • 112 W1AJO W1MX **G2FFO** G2IM G3CEG G3FPK W2CJM K2QQQ W3BEN G4AR G4AU W3PBD W6AUT W6CEI HB9MC HPILA HBAF K6GLC W6JTB HPG JASBP WEKIG LA1K OH2KQ OH2VF W6OKD W6TCQ W7LVR OH4NT WSYGR CTINT PAØKE PAØRL PY2AK SM2OS DLICS DLIIA DLIHH SM5RC SM7AOO VE2APH VE3EHR DLIME DJ2LM EA5FC E19F VQ2AB F9KQ G2CDI G2CNW G3IMV VSTHU VS6CO YV5GY

GI6TK GM3CES

HB9IL HBVP

JA6FB

OHIRT

PY2WB

OKIKTW

W9SWR W9TJG W9WNB W9YKJ W0CXC W0GBJ WOLLU WØRIA WOSRX CO2WD CR7AD CR7LU DLIAO DJIDF DLIVU DL6HJ DL6XW DL8CM F3GL F9MS G2DPY G2HKU G3APN G3CCO G3CDG G3CMB/A G3CUG G3DNZ G3GNR G3HXZ G3KAA G5CW G5MN GSIL GSUS HA5B1 HB9AT HB9Ft HB9GJ HADW OH2NQ OH2UD ON4JD PAØAGR PAGUW PJ2AN

TXIEV • 109 W1RCQ W1ZFV W2RUJ K4KOR W4ZMC W7GJ W7MCT W7OCL WØRSZ WØMCF/C1 CORAT DL6IC E15C EA3F1 ET2US F3DA FRSW F9ER FA3JY FA8CF FA9VE G2DC G2DHR GSAMM G3GGS G8GF G8IH HB9BN HB9E1 нв9ко HZIAR KH6BLX LUSEN PAGEN PYIFT PYIRW VE4DB VETAHG VS1DZ YV5BS ZL2CU ZS1EB 487GE

VE5TK VV5FL

ZSIM

ZSSSC

108 WIEZ W1EZ W2BOT W2DKS W4GCW W4LHT W4RNP W5GAH W5TJ K6GJS W6LGD W6PUZ W6YET W7MQY W8IZQ W8MKY W8PYX W8WHQ W9BG8 W9TLT WØMJM WØRKL WØZKE CR6CZ DLILD DLIMN DJ2YL F7SHP FOFY F9IF FA9OW FF8AJ G3AGN G2BOZ G3FJH GSISV G4LX G5GK G6KS HCLW KZ5KS LA7XE LU7AS LZ1KPZ

KIAL W4AVY

KIBZI.

OH5PE OH2DD PAGOK	DI.1TM F81D DI.1TM F81D F91D F91D F91D F91D G32HF	W8AQ W8AQ W8AQ W8AQ W8AQ W8AQ W8AQ W8AQ	W4AWS W4AWS W4AWS W4CQI W4DNG W4DNQ W4IPR W4KYI W4KYI W4KYI W5JSB W5OFM W5CTO W6DYA W6KRI W5JVA W6KRI W7KRI W6KRI	*103 WIALK WILAF WIQXK WILAF WIQXK WILAF WIQXK WITKC WIUMC K2BJA W2GKE W2URH W2EPA W2EPA W2EPA W2EVE W3EIV W2EPA W2EVE W3EIV W2EVE W3EIV W2EVE W3EIV W2EVE W3EIV W3EVE W4VE W4VE W4VE W4VE W4VE W4VE W4VE W	HAFM HARA HICUC HARA HICUC HINU HIVY HARA HICUC HINU HIVY HARA HICUC HINU HIVY HARA HARA HICUC HINU HIVY HARA HARA HARA HARA HICUC HARA HARA HARA HARA HARA HARA HARA HAR	Watch Watch Watch Watch Watch Walke	OK2MA OK3AL OK3AC	WSITP WSQF WSAYZ K6DDO WSAYZ WSAYZ WSAYD W	GSEEBGSAFP GSGAFP GSGAF
DLIAV DLIME DLISC	W6MCY W7BAJ W7PGX	W3RXM W3ZKB W3ZKH	YV4AU ZL3HC ZS5U	HB9NO HB9OQ HB9TT	W6ONK W6PHN W6SIJ	OH5OP OH9NV OK2EL	W4VPD W4WSJ W4ZCB	G3CSE G3EBH	W2HYV W2HZN W2IP W2JJI

W2KGN	K4BAT	W5DRI	W6WLI	W8WOA	WØWHW	EI8S	G5JL	LA5R	VEIEA
W2KTF	K4BFN	W5EGD	W6ZTW	W8ZIY	CESAB	EI9Q	G5WC	MP4QAL	VEIGJ
W2LRW	K4CLT	W5FTP	W6ZZ	W9AMM	CN8BP	F311	G6AX	OA4AK	VEINE
K2MPB	W4CRI	W5LX	W7FMX	W9BEM	CO2BM	F3TX	G8JO	OFIGZ	VEIYB
W2OQO	K4DAS	W5JLU	W7IAA	W9CAS	CR9AF	F3ZU	G8JR	OEIKF	VE2AFC
K2PFC	W4GMR	W5KCR	W7IEE	K9DNR	CR7CI	F7BO	G8LG	OEITA	VE2KZ
W2PGU	W4IA	W5KJN	W7JUO	W9ESD	CT1FM	F7DB	G8UK	OE3AS	VE3ARS
W2SGK	W4KCQ	W5NTT	W7KEV	W9FBI	CT1PJ	F7ER	GC2AWT	OE3SE	VE3BMB
W2TJK	W4KIT	W5NXF	W7LYU	W9FYM	CT3AV	F8PI	GI3BKG	OE5LV	VE3OR
W2UA	W4KMS	W5QKZ	W7ONG	W91WX	DLtAG	F9OQ	GI4NU	OESKI	VE3QB
W2VCZ	W4KN	W5QLY	W7VIU	W9IZ	DJ1BZ	FG7XA	GM3EDU	OE8SH	VE5VL
W2ZQW	W4KRR	W5VAE	W7ZOH	W9JNB	DLIDC	G2AO	GM3EFS	OHITM	VE7AAD
W3AFM	W4LZW	W5ZSX	K8AEK	W9LNQ	DLtIP	G2AOW	GM8AT	OH2VN	VE7CN
W3EH_	K40BM	K6AQP_	W8AL	W9OMŽ	DL1VR	G2BJY	GW5FN	OH2WM	VE7EH
W3ETD	W4POF	W6BÛY	K8CFB	W9POC	DJIVS	G2GM	GW8UH	OH3SO	VE7ZK
W3EWR	W4PRO	W6CGP	W8FJR	W9PWM	DLIYY	G2NS	HA5AM	OKIGT	VK3RJ
W3FJU	W4RKB	K6CHR	W8HSW	W9QLW	DM2ACM	G2ZZ	HB9DH	OK1WF	VP2LU
W3HA	W4RTX	W6CUF	W8ICC	W9SZR	DJ2BC	G3AAG	HB9DK	ОКЗНМ	VQ4BU
W3HQU	W4SHJ	K6DSK	W8IQS	W9TPA	DL3CM	G3ACC	HB9EC	ON4CY	VQ4HJP
W3JAK	W4SNR	W6DUC	W8IV	W9UAZ	DL3KN	G3BDS	HB9TE	OZ4KX	VSIFK
W3JLJ	W4SOV	K6EIE	M.81Ci fi	W9VOD	DL3LB	G3BNE	HC2KJ	OZ4PA	VS6BA
W3KA	W4UDZ	WEEKC	W8JM	WØARH	DL3NX	G3CWW	HC7KD	PAØBK	YO2BU
W3KQD	W4UHC	W6GHM	W8LCN	WØBFY	DL3OO	G3CWZ	I1PL	PAØBX	Y810
W3OHC	W4WW	K6GSL	W8LFJ	WØBMQ	DL3RM	GSFPI	JT1ZGY	PAØHG	ZB1CR
W3ORU	W4YMG	K6HFB	W8LYP	WØDRG	DL4MW	G3GZJ	KHBAUJ	PAØUV	ZLIACO
W3SJK	W4YSD	W6KXG	W8MFW	WØFFV	DL6CL	G3HCV	KH6SO	PK4KS	ZL2AFZ
W3UVT	K5AHZ	K6OPI	W8NKU	WØFWW	DL6TW	G3HYM	KL7PJ	SM3ACP	ZL2F1
W3VQZ	W5BK	W6PYE	W8OPG	WØFXT	DL7DA	G3IAD	KL7UM	SM5BPJ	ZS6AJO
W3VTH	W5CD	K6TXA	W8QQH	WØLJW	EA2BL	G3KGV	KP4ABD	SM5IZ	ZS6DG
W3WBD	K5CAO	WenED	W8QVU	Wølbs	EA9DF	Gate	KZ5GF	SM7IA	ZS5KF
W3YZI	W5CTM	W6UYW	W8SSI				LAIRD	SPIJF	ZS6IH
WAAFS		W6VBY	W8VVD	WØTXW	FAØAB	C3AA	LA2MA	SP5AR	ZS6OW
W4AMC	K5DBK	W6VZG	W8VZ	WØUCG	EI3S	G5CR	LA5DB	TF3AR	4X4DR

---- RADIOTELEPHONE -

• 282 PY2CK	• 234 W1NWO	CT1PK • 215	• 202 W1PST W2APU	WØVSK DL31R F9HF	OD5AB ON4DH PY2JU	W2HTI W3HIX	F8PQ G5RV	CX3BH DL6VM	• 149 W8JXM
• 275 W8GZ	• 233 W1JCX WØAIW	K4AIM PY4CB	W2PUN W4ANE	YV5EC	PY4VX SM3BIZ	W4AAW W6QQG W7MBX	11CAR • 161	ON4RC VE2WW	E12W I1AIM TI2OE
• 272 W1FH	G3HLS • 230	XE1AC • 214	W4ESP W7PHO	• 189 W4JGO W7ADS	TG9AD • 179	W9HB WØHX WØNCG	WIENE W5GNG W5MMK	• 154 PY7YS SM 5 WJ	• 148 W2LV
VQ4ERR • 269	W8QJR W8UAS	W3KT W5EFC G3DO	• 200 W4NYN W9FDX	OT1CL • 188	W4NHF I1AOF	CN2WX F8LE G3AIZ	F3DJ F8XP G2ZB	• 153 W4VYP	• 147 W3BVL
ZS6BW • 268	11SM • 228	ZS6DW • 213	LA5YE PY1NC PY4TK	W4AZD W5TIZ	• 178 W3VKD ON4DM	HB9LA OZ7FG	HASM HBIC HYJ	W6ZEN WØBFB	W4DOU WØFUH
W3JNN	W2BXA W6DI W9WHM	CO2BK PY4KL	VE3QA ZL1KG	W7MGT W8CLR	• 177 W4TFB	• 169 W2AEB	• 160	G2MI I1AHW VP9G	• 146 W6FHR
• 267 W8HGW	• 227 W8DMD	• 212 W3ECR W6IBD	9K2AZ • 199	• 187 CX2AX G6BS	W8AJW G6RH	W5PQA W6AED W8NGO	W2FXE W4CFD W5ALB	• 152 WILSZ	11ZCT • 145
• 266 W8BF	• 226 W4HA	• 211 W8VDJ	HB9J YV5AB	• 186 G8IG	• 176 W1FFO	WØIEV ON4SZ TI2LA	W5KC W7EMP W8BGU	W2YYL W4CWV W5ERY	W1FPH W1LLF W1QGJ
• 261 W9RBI CN8MM	• 225 TI2RC	WØGKL HC1FG ZP5CF	• 198 W8JBI	TI2TG • 185	W9ROQ HC2JR • 175	• 168 WIAUR	W8MWL W8NXF W8WZ	W6SHW W8AJH W8HBI	W4GRP W6CLS W9JUV
• 260 W6AM	• 224 W3GHD	• 210 W2AFQ	• 197 W3BES W4TO	₩5HJA • 184	W2ZX W3GHS CE3DY	DL7BA • 167	WØEHF DL1LH DL4BY	W8WT HCQD PYIAGP	DL3EA G3BNC G8UG
CX2CO ZL1HY	₩6GVM • 223	W2PTĒ W5KBU	• 196 W1ADM	WIBLF W3UIP PAØNU	LU8CW OZ3Y	W3EVW WØCPM KZ5DG	GBAY LU4DD QN4PJ	PY3AGR	SM5ARL • 144
• 259 W8KML	VE3KF	W7HIA EA2CA	W4DCR W9JJF	PY4ZS	PK4DA • 174	ZS5JM • 166	ON4YI VE3BDB	• 151 W1HKK W1JXM	W2RGV W6TZD W8LAV
• 258 ZL2GX	• 222 W5JUF	• 208 W9YSX	SM5LL • 194	• 183 W6CHV W8ZOK	WIATE W3LOE WØJYW	W1FZ W5DMR W6OBH	• 159 WØGEK 11CTE	W2QF W6CHY W7HXG	G3COJ HB9NT HK4DF
• 257 W9NDA	• 221 SM5KP	• 207 W6KQY W7HTB	W2WZ PY4PI	W9YFV F8CW VQ2DT	CE3HL ZP5ET	• 165 W1MMV	• 158 W2CKY	W8EMZ W8NWO W8ZET	OK1MB
4X4DK • 253	• 220 W1MCW W6SYG	KV4BB PY2AHS ZS6FN	• 193 W40M	ZSÍĐO • 182	• 173 CR6BX CX3AA	₩8₽₩H • 164	WØKOK WØSYK	WØIOS VK2JZ ZS3G	• 143 W9BEK EA3KB
G2PL • 250	W9RNX G4ZU SM5ARP	• 206 W5ASG	• 192 W5ALA W5GXP	₩2JT • 181	• 172 W4EWY	W2AOX W2EOH KL7AFR	• 157 W4CYU	• 150 W2PBI	PY1FR • 142
W6YY • 242	• 219 CO2BL	₩6MBD • 204	PY1AQT	W9RRX VE3A1U	LA7Y	• 163	EA2CB G3FXB	W2VWN W3BET	WIBEQ WIGKK W3KVB
W8BKP	T12HP ZS6Q	W1CLX W9BVX	• 191 W3AEV W4MKB	• 180 W1EKU	• 171 W1LMB W3NA	W3IMV K4BVQ W8SDR	• 156 W1QPN W6TXL	W4GMA W7AUS W8MRC	W5KUJ W7HQC DL7AA
• 241 EA2CQ	• 217 I I AMU	W9QLH G5VT	W5NMA HB9ET	W1GOU W2JY W3FGB	G3B1D PY7VG V82DQ	W9HP G2BXP LU4MG	PY4RJ VE5RU	W8PUD W8TMA CT1MB	IIBDV PAØJA
• 240 KH6OR	LU4DMG VE7ZM	• 203 W4DQH W8EWB	• 190 W1MB W4EEE	W3MAC W4ADY W5VU	• 170 W1HX	ZP5EC • 162	• 155 K2AAA W3CGS	GM3AVA HB9NU I1RC	• 141 W2BYP W2UTH
• 239 W5BGP	• 216 W3DHM	W8JIN G3FNN	W5YLL W6SAI	CE3AB F9RM	W2BQM K2CJN	W2JIL W8IUA	W6ITH W8REU	PY4LP VE7AIH	W4FBH W4SKO

108

W5CEW W5JCY W5JWM W6TT	W7PEY W8END W9IOD ZS1KW	• 123 W2MF8 W8AUP W8100 W9DSP	W5JBD W7DAA W8CUO 11SGZ LU3DH	W2IUV W3UMU W4IYC W4KGR W4MRA	EA4DB EA6AR HB9CX HB9ID I1BNU	DJ2YI DL4KD F9QP FA8RJ G2MQ	OE5CK OH3PB PY6CN VQ4SC YS2AG	W4DEO W4GNT W4HB W4KZF W4LPT	W4EYG W4GLR W4LGG W4NQN W4NYX
W8CQL WØYMH WØZSZ CR5SP CX4CS	• 131 W2ZW W3NKM W4BWP W5MZP	W9TJ F9PH HB9JW KG6AGO	LUZPF PYŽVE VK3BZ VP5FR 5A1TA	W7EKA W9BVM DL6PC G4JZ J1PDN	11ZFF PAØOTC PY2AK TG9AZ ZS6Z	G3ESY 11CCO 11KRV OH1TX OH3RA	3A2BF 3V8BB • 102 W2CCO	W4NZM W5HWK W5JRF W5LFK W5ZS	W4PGZ W4RVL W4UKA W4UWC W4WW
G2AJF G8QX HBPW HGZ ON4AR	W9BAE W9UUN F8SK GM2DBX HB9FU	•122 W1HRI W3GEN W5HFQ	• 118 W1AUF W1RYJ	OQ5FH OZ5KP ZS8LW • 111	4X4FF • 108 W1BAV W3KTF	SM5RQ SU1HF VE1FQ VE7YR VP6GT	W2DSB W2DYR W2GBC W2GNQ K2QXG	W6BYB W6KPC W6PKI W7DND W7JNC	K5CAI W5GZ W5NW W5NXF W5SFT
• 140 W1JSS W2AKX W2BRV	• 130 W1PNR W1VAN W2DEC	W7KT WØJRY WØUYC EA31X G2ALN	W2VQM W2VYH W6YI WØTJ JA6HK	W1JYH W1LIB W2PRF W3OGR	W3MWP K4EJO W4LIM W7GJ W8RVU	ZD6RD ZE2JK ZS6WS • 104	K2LGS W2PBG W2QCP K2QXG W3AZD	W8HTP W8NML W9ICF W9LQ WØLIL	W5URU W6EHN W6GRV K6KJR K6LGF
W2GIC W2TQR W2WCY W3EQK W4HRR	W2NHZ W3BUX W3BYL W3DPS W4BA	G5LN HTBU HZV LU5DC OQ5LL	OD5AD • 117 W3JZY W3RUT	W3POG W5YKK W6BSY W7MBW W9CZC	W9DOR WØMVO F9EZ 11RLH OZ5BW	W1BFT W1BPH W2PFL W2PPS W2SNI	W3BYI W3FGN K4IOT W4KYB	WØMKF WØNWW WØQZ CN8GT DL2UZ	W6NGZ W6OZE W6UZX W6ZTW W6ZZC
W6LTY W8HUD W9EZD WØAGO WØPRZ	W4EFX W4IKM W5HWX W6NOT W6WNH	VE1NH VE7VO • 121 W2TEX	W4KAE W6WTH W6YX W9YOR DL4EA	W9JYU W9UZC DL1FI F8TP F8VU	VE3EHR YV5GY ZS5GU • 107	W4AHF W4EYH W4TWW W8ACP K8ADY	W4PRM W5NXE W6PWR W7YAM W8IWI	EA3HL ET2MZ F3PW F9AA	W7ADH W7TGG W8ALC W8BRA
WØQGI CE3AE EA4EP EA8AX G6LX	W8GAN W9BZB WØGPR WØPUE CN8BA	W3MDE W4BOC W4DWN W4HKJ W4JCK	EA4CM F8SC I1ASO Z82AT	I1BAF I1BT I1BWN PAØTV PY1ANU	W100S W2DC0 W2RUI W4LZM W7HLB	W8CQ W8KDJ W9EU W9FHZ W9LXQ W9ZNY	W8MWZ W8UUI W8UPN W9BUJ W9PWL W9WXT	G6WX HB9BR HK1DZ I1BEM IICSP I1KZ	W8CSN W8DXO W8FJX W8RDX W8TOZ
GC2RS 11UA 11VS KL7AON KP4ADX	DL1WP DL3NE DL3VZ EA7EM F8MY	W4WSJ W4YHC K6TXR W9ABA W9ICL	• 116 WIDBM WINBI K2JGG W3HYH	VE3AAZ VE3TW VE7MS VU2EH YK1AC	W9MKJ WØCXC DL7CX EA3FG G4MS	WØSFU WØUUE CE3AG	W9YRO WØMLY WØSQO WØSUG	11 NK 11 QQ 11 RB 11 WAL KA2AL	W8UMR W8VGQ W9CKP W9EVI W9GPI
OZ7TS PY4PQ SM5RY VP6SD • 139	G8KP HAXD HBXK SVØFR VE2GQ	W9IHN W9JI.H W9NLP CX1AK G4JW	W4QT KØACC F3WV G2HIO 11BSB	ZS21W • 110 W1HN W1UQW	G500 HB9JZ IT1AFS OA4AO OH5NW	CX2AY EA4CK EA7EU EI2L E13S	WØVBQ WØWSH CN2AK CO7GM CT1DU CT1ER	KL7ALZ KL7BHE KL7PIV KP4EZ KZ5DX	W9GZK W9HMG W9IGK W9JQQ W9QYH W9SD
K6LAS ZP5JP • 138 K2BZT	• 129 W2ZVS W4AQR W5DQK	I1BJC OH2SE PAØZD VE5GF VK5LC	LUSFP • 115 W1LHZ W1RLY	W1WQC W2CGP W2GX K2QQQ W3HUV	PY4APF PY6CO 4X4BL • 106 W21WC	E16X F3OX G2ALO G6TA G8QW	CT1FL CX7BA DJ2MM DL3DO DL3TM	LU5AR OA5G OD5AU OE1PO OH2OV	W9UJ W9VQG WØDIB WØDXE WØGSW
W5EB W8KPT WØANF VE7JB • 137	DL3DP PY7VBG VP6CJ ZL4BO ZS6FU	VK7RX VR2BC VS2DB YV5ABD ZP5CG	W2IHX W3AOH W3R1S W4BVX W4PYX	W3MJF W3MS W4IQG W4YQB W5ZUI	K2JFV W3AER W4BHI W4LRG W5BQJ	HSGA HTDJ HZJG KV4BI LU4ES	DL7AB DL9OV EL1H F9SH G2ACK	PAØCM SM5WS SM5XP VE1DR VE2AHE	WØHRY COSJK CR6AG CTIQF DL4SK
W8TJM • 136 W2PRN CP5EK	• 128 W3RPG W4EEO W8GLK HAIJ	• 120 W1KRS W1PMZ W1RZD	W4BVX W4PYX W6NJU W7GUV W8HRV W8KOE WØJFI WØMAF	W6DLN W6LHI W7LVR W7SFK W8BFQ W8DMJ	W5GAH W6ZWK W7AHX W7RSP W7TMF	LX1SI OE3ME PAØAGR PY5DP SM6SA	G2DP G3CCO G3HRO G3XC GC6FQ	VE3BQP VP6WR VP9L VS1AY YK1AA	EAIGH EI4L F3NG F7AX F8WE
EA3GI G2WW • 135 W1ARV	LU6DJY • 127 W9LTR WØGFO	W1UWB W1YZG W2SGX W2TXB W3DWA	HIZET HTITAL LUSEAQ OK2AG OZ3TH	W8EAP W8GUZ W8LJ W8OAD	W8KMY W8SDD W9DPI DL1FK DL7EX	VE2BR VE3VO ZD4AH 4X4FV • 103	GI6TK GM3CIX GW8BW HB9HM I1AUH	4X4AD • 100 W1BAN W1FQX	FS7RT G2HIF G2LS G2VJ GM3DZB
W2ZKG W3JNM W3LXL WØGUV EA9AR	F8SE VQ4KRL •126 W8CYL	W3NIG W3QMG W4VCB 3 K4CYF W4DCQ W41YM	SM3EP VE6NX 4X4CX •114	W8VQD W9HPS W9UMJ W9ZUL W0WMA W0WXJ	F8YE F9HE G8VB HK3PC HR1EZ	W1JYQ W1PDF W1YQC W2DPS W2ESG	HBFS HZZG JA6AK KL7ZG KP4ES	WIKTV WIMLM WIOHA WIREP WIVFK	HC2BH HPIGD HR1LW HBNC KP4HZ
HC2OT 11THZ LU8BS • 134 W4GIO	W9PQA WØMČX WØQVZ DL4QH SM5BBX	W4MB W4PBH W5HAD W5UBW	W2GLF W6IDY W8ZMC	WØWYV CTIDX CTINT EA2DJ EA5BD	HCWX HCXJ HZQ LU3MZ SM5BAF	W2IZS W2NQR W2QWS	LU9DM ON4LJ OZ2JF PAØMDW	W1WTF W2APF W2BTV W2BZN	LUSFAO LUSFAY LX1DC OE1FF OE5YL
K6EVR WØYVV DL3TJ G3DPJ ZEIJE	ZE2JE ZS5CU • 125 W1CJK	W61KQ W61KQ W6MJB W8BIQ W8HGA W8HOY W8MXS W8QNF W9ZSZ	ET2LV GM2UU PY4EM HCBZ T12EV ZS5NZ	EI4Q G2AFQ G3JHI G3YM HK4CO	TI2OA VE5JV VK3JE VQ5EK YN4CB	W4AYF K4CKZ W4SBX W6GPB W6NGA	PY2BUB PY6RZ TA3GVU TI2RAF VE3AUJ VE4RP VE6TF VE7HC VE7SB	W2CFT W2DSU K2EFB W2FZO W2GFH W2IXT	OH1PN PAØQJ PJ2AF PY1FT PY1RC
4X4RE • 133 W1YPK W2OFX	W1DCE W4NBV W5RHW W6BCQ W6MEL W8EKW	W8MXS W8QNE W9ZSZ WØIGL COLAF	• 113 WIMIA WIYXD W3MMH W4WM	HP1BR 11FLD LU3EB OD5BA OH5PE	ZL2ANZ ZL2JB 4X4BO • 105 K2GSO	W3FQB W3FQA W4AYF K4CKZ W4SBX W6GPB W6GPB W8NOH W9EWC K9EWL W9ZPT W9ZPT W9ZPT W9UQD F3DG D13RM	VE6TF VE7HC VE7SB VS9AH XZ2SY YO3VI	W2KSN W2MA W2OR W2PQJ W2SKE W2VCZ	SM 1BMX SM5FA SM6OE SP7HX SU1AS
W3DKT W6NIG W6VSS CE1AH EA4CX	CX5AF ON4MS OZ7OP PY4GC	WOIGL CO1AF CX2CN DL1SD FB8BC HB9DY HB9RS	W4WM W5JJA W7GBY W8CJ W8JXY WØVAF . G2FPL G5PP	OZ7SM VE3KT VV5BS ZS1GG	• 105 K2GSO W2JJI W2ONV W2OXR W3CUB W3JTK	DL4OR DL4UZ	ZDISW ZL3LR ZS5G	W3AM W3AZQ W3DZZ	VE3AOL VE3MR VP1EK VP5AR VQ5PBD
EA9BC 11KDB 11RM • 132 W1KJU	• 124 W10HJ W2QKJ W3BIW W4EBO	HB9RS JICHJ JIRGF OZ7BG VE1CR VE3DNQ	ZLIPA	• 109 W1KWD W1RIL W4NDE W5DJH	W3ZQ W4ZMC W5JUE W5RNG W6BJU	DL7CE G2AKR G8SU GW3CDT HB9KU	• 101 W1QWU W1RFE W1UMC W1YWU W2LSX	W3ELH W3OJW W3PA W3RVM W4CRI	XE2KW YN1RA YO3CV YU1AG
W2RTX W3DRD W3DYT K5BEU W6VFR	W4EBO WØEYR WØQFQ CR6AU EA7EV GM3BCL	VK2DI • 119 W1CUX W4BYU	5A1TB • 112 W1B1H K2IGO	K6CCY CO2OZ CT1PR DL4TL DL9GU	W6UYX W8GNY W8JWV W8RNB CX6BM	HK4FV 11KP 181AYN 1T1CD8 KG4AP	W2LSX K2PIC W2UAT W2WME W3SFK	W4DCW W4DSC W4DYM W4ECE W4ENH	YU2DB ZL4IG ZS1MQ ZS3AB

 All operating amateurs are invited to report to the SCM on the first of each month, covering station activities for the preceding month. Radio Club news is also desired by SCMs for inclusion in these columns. The addresses of all SCMs will be found on page 6.

ATLANTIC DIVISION

EASTERN PENNSYLVANIA-Mestrov, W3JNQ-SEC: DVB. RM: AXA, PAM: TEJ. The E. Pa. Net meets Mon. through Fri. at 1830 on 3610 The PFN meets Mon. through Fri. at 1800 on 3850 kc. RC. The FFN meets Mon. through FFL at 1800 on 5550 kc. PDJ resigned as RM because of business pressures, and AXA has returned as the new RM. Many thanks, Dick, for a job well done. The c.w. and phone nets both need outlets through the section, especially in the Philadelphia Area. It interested, contact the RM, PAM or SCM, BQA worked 10 near survived during Sentender using his IV. Area, II interested, contact the RM, PAM or SCM, BQA worked 10 new countries during September using his DX-100, bringing his total to 162, EAN has his Apache 2/3 finished, CMN is building an electronic key, BUR put on a c.d. demonstration for his borough, WHK is practically QRT because of school, DVX received WTPA (Worked Two Punxsutawney Amateurs) No. 5, KN3DTL is on, via the help of SOC, UXX needs only a Zone 23 card for WAZ, ZSX is chasing his WAPC Award, VZC has given up mobile and has a Valiant and an HQ-150, GTQ has noved to Bunghamton. FWL is now mobile, EFA has a np mobile and has a Valiant and an HQ-150. GTQ has moved to Binghamton. FWI is now mobile. EFA has a new three-element 10-meter beam, NWJ has a Valiant and a DX-100, K3ANS is QRL with school work. HNK now has 100 per cent modulation on his peannt whistle, built by HNK and JVY. FCI is preparing to enter Penn. State, CUL linds that e.w. still can handle traffic better than s.s.b, and is rebuilding her antenna system. OM VR again sneaks into the shack and handles his own traffic. DHJ is operating from ZA/3W on 14-Mc, s.s.b, K3ALD has worked 63 countries and was in the W/VE Test, EU is a "granpaw." The Lancaster RTS started code classes with 25 in attendance, VBI moved to Williamsport, EYV is a "granpaw." The Lancaster RTS started code classes with 25 in attendance, VBI moved to Williamsport, EYY is recuperating from surgery, OLV turned in his usual good score in the V.H.F. Contest, KJJ is DXing on 15 meters and now has worked 180, IVS's XYL passed her Novice Class exam (given by NIH) and is awaiting a call, FYR is building a preamplifier for his Viking II to improve the audio, NOH is putting up a new tower and 3-band beam, UQV is married, K3AUW dropped the "N." DVB is QRL studying, tenching and with AFMARS, New officers of the Mike Farad RC are LJA, pres.: 4DAB/3, vice-pres.; AHZ, seev.; YFF, treas. APMARS. New officers of the Mike Farad RC are LJA, pres.; 4DAB,3, vice-pres.; AHZ, seey.; YFF, treas. FPL, GCC, ERJ and ATB put on a 10-hr.-day demonstration at the Bloomsbury Fair. The Short Skip RC held its annual picnic Oct, 12. JNQ lost his appendix Oct, 11. Traffic: (Sept.) W3CUL 2077, VR 195. TEJ 169, WHK 142, IVS 140, BNR 91, MJM 90, AXA 76. U10 65, ZRQ 60, BFF 48, K3ANS 32, W3HNK 32, BUR 29, ZSX 24, AMC 22, K3ALD 21, W3FKE 21, NF 21, K3BKT 14, W3NOB 11, LHA 10, FCl 7, K3AFW 5, W3FVR 4, PVY 4, DUI 3, EPL 3, ID 2, (Aug.) W3WHK 318.

MARYLAND-DELAWARE-DISTRICT OF CO-LUMBIA—SCM, Louis T. Croneberger, W3UCR—AST, SCM, Delaware: Ray deCourcelle, 3DQZ, SEC: YYB, Section Nets: MDD, 3650 kc, M-S 1915, MEPN 3820 kc, MWF 1800, SS 1300; De1EN 3905 ks, Sat, 1830. New appointments: IWJ as OO, Your SCM had the pleasure of speaking to the BARC at its Sept, 15th meeting on "ARRL Appointments by the SCM." Mr. Art Miller, Disaster Service, Baltimore Red Cross, thanked

meeting on "ARRL Appointments by the SCM," Mr. Art Miller, Disaster Service, Baltimore Red Cross, thanked the club members (BARC) at the same meeting for assistance in its recent disaster drill, UCR had the opportunity to present the new SEC (YYB) with his certificate and to meet many of the BARC members, RCARA had "Tape Shorts of the National Convention Highlights" at its Sept. 12 meeting, On Sept. 26 KN3DZW spoke on "His Experiences in Korea," which was illustrated by color slides, The Greenbelt ARA elected FVO, pres.; GIO, vice-pres.; JSK, seev.; and IWJ, treas, The ARA held its Annual Hamfest at Cunningham Falls and had a nice turnout. The MEPN has adopted a revised

emergency plan. Copies may be obtained from JNX. The WMRC has adopted an emergency alerting plan. The HCARA (K3CJT) notes that the members are monitoring 145.68 as well as 29.500 Mc, OPO has assumed duties as NCS for the "going-home crowd" on 29.520 Mc, CWMRC net frequency). New MDD members earning net certificates are K3BUV, CQX and QCW. K3BCA is Acting Novice Coordinator of the ARA and reports the Antietam Novice Net will resume its full fall schedule on 21.150 Mc, EDA gave a talk on amateur radio to the Hagerstown Civitan Club, which resulted in good publicity in the Hagerstown newspapers, CVE reports publicity for PG Co, in the Oct. S.E.T. MCG and MSK are off again for Fort Churchill, Canada (VE4), for a couple of months, PQ will be Acting RM of MDD during Karl's absence, BKE reports a new Apache transmitter now is on the air, JZY reports receiving his WAZ and his antennas are back up for the winter season. New Novices are KNSS DUM using a DX-40 and a AR-3, GIT with a DX-40 and a Super-Pro, GJV on 2 meters with a Sonar rig, EFR and GMB, K3DEI is now General Class. G6VX was a recent visitor to the shack of MSR, YYB and JCL were co-chairmen of the sunateur radio station activity (RAPC)—WSET) held in Edwardian Will Edwardian Will in Wi ing 145.68 as well as 29.590 Mc. OPO has assumed duties Chiss. Gby X was a recent visitor to the shack of MSR. YYB and JCL were co-chairmen of the anateur radio station activity (BARC—W3FT) held in Edmondson Village Sept. 18 through Oct. 18. Much traffic has been handled by the station and many have been acquainted with amateur radio for the first time. Congratulations to the RARC concession of the property Company. the BARC on a very line project. Montgomery Co. RACES, in conjunction with the CAP and the Red Cross, conducted a special blood drop on Sept. 14, CKR and OMN coordinated the activity, with MLM, OBR and K3AUX participating, GKP reports good conditions on 2 meters the Labor Day week end, working 41B (South 2 meters the Labor Day week end, working 4AIB (South Carolma), 4EQM (Alabama) and many New England and W8 amateurs, UTR now has some autennas up through the efforts of K4LMB's group and some members of the RCARA. EDA has a nice trip to KP4-Land, visited KP4s AEQ, ABD, VJH and M8 and was met at the airport by AND, BCB has started a 2-year bitch in the Army. Sorry to report the passing of WN3JVM, the XYL of WN3JVO, Reports of station and club activities should be mailed to reach the SCM prior by the 5th of each month for the preceding month. Club secretaries are invited to send meeting notices, etc. with regular

of each month for the preceding month. Club secretaries are invited to send meeting notices, etc., with regular club mailings. This is your column, let's hear from you. A very Merry Christmas to all. Traffic: W3UIE 340. CVE 188, MCG 167, K3WBJ 154, W3BUD 133, TN 72, COK 68, QCW 60, CN 49, CQZ 6, BKE 4, FNM 4.

SOUTHERN NEW JERSEY—SCM, Herbert C. Brooks, K2BG—SEC: W2YRW, PAM: W2ZI, RMs: W2YRW, W2HDW and W2ZI, K2EFA, Millville, is the new EC for Cumberland Co. With regret I report the passing of W2ASG (an ex-SCM) and W2YT, K2OOK made BPL and again was top traffic-handler in the section, W2HDW, MJM manager, issued a fine bulletin and new EC for Cumberland Co. With regret i report the passing of W2ASG (an ex-SCM) and W2YT, K2OOK made BPL and again was top traffic-handler in the section. W2HDW, M3N manager, issued a fine bulletin and net roster. K2EVW. Margate, is a fine outlet for shore traffic. W2BZJ, Pennington, has increased power and added a new antenna, W2ZI is moving to a new QTH. Ed was speaker at the October meeting of the Southern Countres Club. K2SOX. Vincentown, is commuting to Margate daily, K2PPT, Burlington, won top section honors in the July CD Contest. W2DBP, W2WKI and K2BG are conducting training classes at the Burlington C.D. Headquarters, K2CPR, Pennsauken, reports his DX score is now 237/228. W3JSL, Hyattsville, Md., is attending school in Blackwood. The SJRA's pienic was a big success with over a thousand attending. W2ESX is SJRA's V.H.F. Contest chairman. K2HPJ. K2GSJ, K2MPV, K2MPV, K2MNZ and K2SJL have dropped the "N." The Burlington County Radio Club has a new QTH. Contact K2INQ, the club's secretary, for information, K2SOW, Princeton, is attending Phillips Exeter Academy. Pennsauken C.D. Headquarters is now fully equipped. K2PTJ is its Radio Officer. W2LS. Pleasantville, continues to do a fine job as Official Observer. All appointees are urged to report their activities the first of each month. Traffic: K2COK 577, W2HDW 149, K2JGU 100, W2ZI 27, K2PPT 9, K2SOX 9, W2BZJ 5, K2CPR 5, K2EWR 4.

WESTERN NEW YORK—SCM, Charles T. Hansen, K2HUK—SEC: W2PPY, RMs: W2RUF and W2ZRC. PAMs: W2PVI and W2ZRC. D. on 3925 kc, at 1800, KYS C.D. on 3970 kc, at 1800, Appointments: K2IXB as OC Class IV; K2MMI and K2IXB as (Continued on page 184)

One Thing is Crystal Clear-Your Signal



Exclusive HT-32 High Frequency Crystal Filter System a major, proven advance... cuts unwanted sideband at least 50 db.

Now Proven superior — vastly superior to any other type filter—is Hallicrafters' exclusive 5.0 mc. quartz crystal filter system.

Result of a three-year research program, the system makes possible, for the first time, high frequency filtering. Result: unprecedented rejection of unwanted sideband—50 db. or more—and the cleanest signal of all, bar none.

This and another major technical advance—Hallicrafters' exclusive Bridged-Tee Modulator—make the HT-32 the most wanted SSB transmitter in history.

Meets FCDA Specifications

Export Sales: International Division Raytheon Manufacturing Company Waltham, Massachusetts Compare these features

- 5.0 mc. quartz crystal filter cuts unwanted sideband 50 db. or more.
- Bridged-Tee modulator; temperature stabilized and compensated.
- SSB, AM or CW output on 80, 40, 20, 15, 11-10 meter bands.
- High stability, gear driven V.F.O.
- 144 watts peak power input.
- Distortion products down 30 db. or more.
- Complete band switching.

Proof of the HT-32's superiority is heard on ham bands night after night. Listen. You won't be satisfied with anything but the cleanest signal on the air. The HT-32 is available with convenient terms from your Radio Parts Distributor.

The new ideas in communications.

are born at . . .

In our 25th year of service





EDISON AWARD NOMINATION DEADLINE JAN. 5

The final postmark date for letters naming candidates for the 1958 Edison Award is January 5, 1959. Only a short time remains to send in your nomination of an amateur who has rendered an important public service.

The judges for the Award will consider only those persons who are named in letters from you and others. Accordingly, you will be serving the entire amateur group by choosing a candidate and writing to the Edison Award Committee about him.

Below are some of the many selfless activities that can make an OM or YL eligible for consideration. For terms and rules of the Edison Award, see the October issue of this magazine, or write to Edison Award Committee, General Electric Company, Electronic Components Division, Owensboro, Kentucky.

HERE ARE TYPICAL ACTIVITIES THAT CAN QUALIFY FOR THE AWARD:

Emergency communications work in a disaster, such as a flood, hurricane, tornado, or an explosion.

Helping amateurs and others with their specialized

Helping amateurs and others with their specialized problems, through professional knowledge and experience.

Publishing a book or other literature that contributes to general scientific knowledge or procedure.

Helping disabled or physically handicapped persons,

Relaying messages from remote points for the benefit of isolated servicemen and civilians. Designing and constructing radio equipment for use by persons in remote parts of the world, who do not have access to regular commercial communication channels.

Civil-defense organization work; weather reporting; radio assistance to state or local traffic and police authorities; cooperation in forest-fire prevention and control.

Teaching young people the elements of electronics.




new...

from Johnson..



A POWERFUL, COMPACT PHONE/CW RIG for 80 thru 6 METERS



"CHALLENGER"

70 watts phone input 80 thru 6 meters!
120 watts CW input 80 thru 10 meters
... 85 watts CW input on 6 meters!

The new Viking "Challenger" is ideal for fixed station, emergency, portable or field day use. A full size transmitter with three RF stages, the "Challenger" is designed for fast, easy tuning, excellent stability and plenty of reserve drive! A single 6DQ6A buffer drives two husky 6DQ6A bridge neutralized tetrodes in the final amplifier. Hi "Q" wide range pi-network output coupling ranging from 40 to 600 ohms will effectively tune out large amounts of capacitive or inductive reactance. Plate circuit capacitor switching provides the best combination of variable and padding capacity for easy tuning and proper loading. Straight through final amplifier operation even on 6 meters provides excellent efficiency and modulation characteristics-unit is designed for crystal control or external VFO.

Effectively TVI suppressed and filtered. With Johnson "LC" keying to provide true "shaped" CW waveform...no clicks, no chirps. For crystal or high impedance dynamic microphone. Complete with tubes and built-in power supply.

TUBE COMPLEMENT:

6AU6	Oscillator
6DQ6A	Buffer-Multiplier
6DQ6A (2)	Final Amplifier
12AX7	. Cascade Speech Amplifier
6AQ5Clan	per and Screen Modulator
5U4GB	

Cat. No. 240-182-1...Complete Kit...Amateur Net \$11475 240-182-2...Wired and Tested...Amateur Net \$154.75

For easy terms
see your
Johnson Distributor



E.F. Johnson Company

2841 SECOND AVENUE S. W. . WASECA, MINNESOTA





VIKING "PACEMAKER" TRANSMITTER/EXCITER

An outstanding power bargain when used as a transmitter or exciter! 90 watts SSB P.E.P. and CW input . . . 35 watts AM. Unique circuitry uses only 1 mixer for improved spurious signal rejection greater than 50 db. Balanced range audio, Highly stable built-in VFO gives complete coverage of bands without crystal switching or re-tuning. Instant bandswitching 80, 40, 20, 15 and 10 meters. VOX and anti-trip circuits. Wide range pi-network output. Effectively TVI suppressed. With tubes and crystals.

Cat. No. 240-301-2. . Wired........... Amajeur Net \$495.00

VIKING "THUNDERBOLT" AMPLIFIER

Rated at 2000 watts P.E.P. † input SSB; 1000 watts CW; 800 watts AM linear! Continuous coverage 3.5 to 30 mcs.

--instant bandswitching. May be driven by the Viking
"Ranger", "Pacemaker" or other unit of comparable output. Drive requirements: approx. 10 watts Class AB2 linear, 20 watts Class C continuous wave. Employs two 4-400A tetrodes in parallel, bridge neutralized—wide range pi-network output. With tubes.


240-353-2.. Wired......

NEW VIKING "MATCHBOXES"

Provides completely integrated antenna matching and switching systems for kilowatt or 275-watt transmitters. Units complete with built-in directional coupler and indicator. Bandswitching 80, 40, 20, 15, and 10 meters. Quickly and easily match transmitter to balanced or unbalanced lines over a wide range of antenna impedances will tune out large amounts of capacitive or inductive reactance. No "plug-in coils or "load-tapping" necessary.

275 WATT "MATCHBOX" Cat. No. 250-23-3 With built-in Directional Coupler & Indicator . . . \$86.50 250-23 Less built-in Directional Coupler & Indicator \$54.95 KILOWATT "MATCHBOX" Cat. No. Amateur Net 250-30-3 With built-in Directional Coupler & Indicator . . .\$149.50 250-30 Less built-in Directional Coupler & Indicator\$124.50

1st Choice Among the Nation's Amateurs... Viking Equipment!



For the strongest signal on the band!



Unequalled 100% broadcast-type high level amplitude modulation! Full 2000 watts SSB † input-1000 watts CW and AM!

VIKING "KILOWATT"

Brilliantly designed, and engineered specifically for high power operation, the Viking "Kilowatt" is the only power amplifier available which will deliver a signal with the authority of maximum legal power in all modes!

Class C final amplifier operation provides plate circuit efficiencies in excess of 70%. Final amplifier utilizes two 4-400A tetrodes in parallel, bridge neutralized — wide range pi-network output, Continuous coverage 3.5 to 30 megacycles.

For unsurpassed enjoyment with every contact an unforgettable experience . . . step up to the very finest . . . the thrilling Viking "Kilowatt"!

Cat. No. 240-1000...

Wired and tested with tubes Amateur Net....\$1595.00 Matching accessory desk top, back and three drawer pedestal. Cat. No. 251-101-1.......FOB Corry, Pa. \$132.00


†The F.C.C. permits a maximum of one kilowatt average power input for the amatuer service. In SSB operation under normal conditions this results in peak envelope power inputs of 2000 watts or more depending upon individual voice characteristics. This rating method suggested and approved by Technical Department ARRL.

For easy terms see your Johnson Distributor



E.F. Johnson Company

2842 SECOND AVENUE S.W. . WASECA, MINNESOTA



Viking Transmitters ___More Effective Watts per Dollar!

VIKING "NAVIGATOR" TRANSMITTER/EXCITER


More than a novice transmitter—also serves as a flexible VFO-Exciter delivering enough RF power to excite most high powered amplifiers on CW and AM! 40 watts CW input—6146 final amplifier tube—wide range pi-network output. Built-in VFO or crystal control—bandswitching 160 through 10 meters. Timed sequence keying. TVI suppressed and filtered. Complete with tubes, less crystals.

VIKING "ADVENTURER" TRANSMITTER

Perfect for the novice or experienced amateur! 50 watts CW input—instant bandswitching 80 through 10 meters. Crystal or external VFO control. Rugged 807 final amplifier tube-wide range pi-network output. Clean, crisp keying. TVI suppressed. Complete with tubes, less crystals.

VIKING "6N2" TRANSMITTER

This compact VHF transmitter punches your signal out with 150 watts CW and 100 watts phone input. Instant bandswitching 6 and 2 meters. Completely shielded and TVI suppressed, the "6N2" may be used with the Viking "Ranger," Viking I, Viking II, or similar power supply/modulator combinations. Operates by crystal control or external VFO with 8-9 output. With tubes.



VIKING "FIVE HUNDRED" TRANSMITTER

Rated 600 watts CW input . . . 500 watts phone and SSB (P.E.P. with auxiliary SSB exciter)—instant bandswitching 80 through 10 meters! Compact RF unit designed for desk-top operation—power supply modulator unit may be placed in any convenient location. All exciter stages ganged to unit may be piaced in any convenient location. All exciter stages ganged to VFO tuning. High gain push-to-talk audio system. Operates by crystal control or highly stable, built-in VFO. Class C 4-400A final amplifier provides plate circuit efficiencies in excess of 70% with unequalled broadcast-type high level amplitude modulation. Wide range pi-network output circuit with silver-plated final tank coil will load virtually any antenna system. Low level audio clipping-effectively TVI suppressed and filtered. With tubes.


.....\$749.50\$949.50

VIKING "COURIER" AMPLIFIER

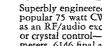
This power-packed Class B linear amplifier is rated 500 watts P.E.P. input with aux. SSB exciter—500 watts CW and 200 watts AM! Continuous coverage 3.5 to 30 mcs. May be driven by the Viking "Ranger", "Pacemaker" or other unit of comparable output. Drive requirements: 5 to 35 watts. Employs two 811A triodes in parallel—wide range pinetwork. TVI suppressed. With tubes.

Amateur Nef





For easy terms see your Johnson Distributor



VIKING "RANGER" TRANSMITTER/EXCITER

Superbly engineered . . . delivers solid audio punch! This popular 75 watt CW or 65 watt phone transmitter also serves as an RF/audio exciter for high power equipment. Built-in VFO-or crystal control—instant bandswitching 160 through 10 meters. 6146 final amplifier—wide range pi-network output. Timed sequence keying, TVI suppressed. With tubes, less crystals,

VIKING "VALIANT" TRANSMITTER

Here's effective power, wide flexibility, and many unique operating features combined in a compact desk-top transmitter! 275 watts input CW and SSB (P.E.P. with auxiliary SSB exciter) and 200 watts phone. Instant bandswitching 160 through 10 meters—built-in VFO or crystal control. Final amplifier utilizes three 6146 tubes in parallel—wide range pi-network output. Silver-plated final amplifier inductor—built-in low pass audio filter-low level audio clipping. With tubes, less crystals.



E.F. Johnson Company

2842 SECOND AVENUE S.W. . WASECA, MINNESOTA





















designed by hams, for hams!

All of these licensed radio amateurs make important contributions to the Heath line of fine ham kits. In a sense, they are your personal

representatives within the company, because their design ideas and performance preferences

experiences, but those of the amateur fraternity with which they are in constant contact.

reflect not only their own "on-the-air"

With this kind of representation in Benton Harbor, you can continue to rely on highperformance Heathkit amateur radio equipment



HEATH hams work to bring you



ROGER MACE (W8MWZ) SENIOR HAM ENGINEER **HEATH COMPANY**

HEATHKIT 50-WATT CW TRANSMITTER KIT

MODEL DX-20



If high efficiency at low cost in a CW transmitter interests you. you should be using a DX-201 It employs a single 6DQ6A tube in the final Amplifier stage for plate power input of 50 watts. The oscillator stage is a 6CL6, and the rectifier is a 5U4GB. Singleknob band-switching is featured to cover 80, 40, 20, 15, 11 and 10 meters, and a pi network output circuit matches antenna impedances between 50 and 1000 ohms to reduce harmonic output. Designed for the novice as well as the advanced class CW operator. The transmitter is actually fun to build, even for a beginner, with complete step-by-step instructions and pictorial diagrams. All the parts are top-quality and well rated for their application. "Potted" transformers, copper-plated chassis, and ceramic switch insulation are typical. Mechanical and electrical construction is such that TVI problems are minimized. If you desire a good clean CW signal, this is the transmitter for you! Shpg. Wt. 19 lbs.

HEATHKIT "APACHE" HAM TRANSMITTER KIT

- Newly Designed VFO-Provision For S.S.B. Adapter
- Modern Styling—Rotating Slide Rule Dial

MODEL TX-1 \$229⁵⁰

Shipped motor freight unless otherwise specified, \$50.00 deposit required on C.O.D. orders.

Fresh out of the Heath Company laboratories, the brand-new "Apache" model TX-1 Ham Transmitter features modern styling and is designed as a handsome companion to the also-new Heathkit "Mohawk" receiver. The "Apache" is a high quality transmitter operating with 150 watt phone input and 180 watt CW input. In addition to CW and phone operation, the "Apache" features built-in switch selected circuitry providing for single-sideband transmission through the use of a plug-in external single sideband adapter. These Heathkit adapters will be available in the near future. A compact, stable and completely redesigned VFO provides low drift frequency control necessary for single-sideband transmission. An easy-to-read slide rule type illuminated rotating VFO dial with vernier tuning provides ample bandspread and precise frequency setting. Simple band-switching control allows flip-of-the-wrist selection of the amateur bands on 80, 40, 20, 15 and 10 meters (11 M with crystal control). The "Apache" features adjustable low level speech clipping and a low distortion modulator stage employing two of the new 6CA7/EL-34 tubes in push-pull class AB operation. Time sequence keying is provided for "chirpless" break-in CW operation.



The final amplifier is completely enclosed in a perforated aluminum shielding for greater TVI protection and transmitter stability. Cabinet comes completely preassembled with top hatch for convenient access without taking chassis out of cabinet. Die-cast aluminum knobs and front panel escutcheons add to the attractive styling of the transmitter. Pi network output coupling matches antenna impedances between 50 and 72 ohms. Incorporates all the refinements necessary with many "plus" features for effective and dependable communications. Shpg. Wt. 115 lbs.

...top quality at lowest prices!

HEATHKIT "MOHAWK" HAM RECEIVER KIT

- All Critical Circuits Prewired and Aligned
- Crystal Controlled Oscillators for Drift-Free Reception

MODEL RX-1 **\$274**95

Shipped motor freight unless otherwise specified. \$50.00 deposit required on C.O.D. orders.

Outstanding results can be expected with the new "Mohawk" receiver which is designed to combine all the necessary functions required in a high quality communications receiver. A perfect companion for the Heathkit "Apache" transmitter, the "Mohawk" features the same wide-band slide rule type vernier tuning and covers all of the amateur bands from 160 through 10 meters on seven bands with an extra band calibrated to cover 6 and 2 meters using a converter. External receiver powered, accommodations are available for these converters which will be available in Heathkits soon. The "Mohawk" is specially designed for single-sideband reception with crystal controlled oscillators for upper and lower sideband selection. A completely preassembled, wired and aligned front end assures ease of assembly. All critical wiring is done for you insuring top performance. This 15tube receiver features double conversion with IF's at 1682 kc and 50 kc. Five selectivity positions from 5 kc to 500 CPS. A



bridged T-notch filter is employed for maximum heterodyne rejection. Complete accuracy is obtained with the use of a built-in 100 kc crystal calibrator and the set features 10 db signal-to-noise ratio at less than 1 microvolt input. S-meter and many other fine features built-in for top-notch signal reception. Shpg. Wt. 90 lbs.

HEATH COMPANY

A Subsidiary of Daystrom, Inc.

BENTON HARBOR 9, MICH.

HEATHKIT PHONE & CW TRANSMITTER KIT



MODEL DX-40

The DX-40 incorporates the same high quality and stability as the DX-100. but is a lower powered rig for crystal operation, or for use with an external VFO. Plate power input is 75 watts on CW, permitting the novice to utilize maximum power. An efficient, control-carrier modulator for phone operation peaks up to 60-watts, so that the rig has tremendous appeal to the general class operator also. Single-knob switching covers 80, 40, 20, 15, 11 and 10 meters. Pi network output coupling makes for easy antenna loading, and pi network interstage coupling between the buffer and final amplifier improves stability and attenuates harmonics. A line filter is incorporated for power line isolation. The efficient oscillator and buffer circuits provide adequate drive to the 6146 final amplifier from 80 to 10 meters, even with an 80-meter crystal, A drive control adjustment is provided, and the function switch incorporates an extra "tune" position so that the buffer stage can be pretuned before the final is switched on. A switch selects any of three crystals, or a jack for external VFO. High quality D'Arsonval meter for tuning. Shpg. Wt. 26 lbs.

HEATHKIT DX-100 PHONE & CW TRANSMITTER KIT

MODEL DX-100

Shipped motor freight unless otherwise specified, \$50.00 de-posit required on C.O.D. orders.

You get more for your transmitter dollar when you decide on a DX-100 for your ham shack! Recognized as a leader in its power class, the DX-100 offers such features as a built-in VFO, built-in modulator, TVI suppression, pi network output coupling to match a variety of antenna impedances from 50 to 600 ohms, pi network interstage coupling, and high quality materials throughout, Copper plated 16-gauge steel chassis, ceramic switch contacts, etc., are typical of the kind of parts you get, in assembling this fine rig. The DX-100 covers 160, 80, 40, 20, 15, 11 and 10 meters with a single bandswitch, and with VFO or crystal operation on all bands. RF output is in excess of 100 watts on phone and 120 watts on CW, with a pair of 6146 tubes in parallel for the final amplifier, modulated by a pair of 1625 tubes in parallel. VFO tuning dial and panel meter are both illuminated for easy reading, even under subdued lighting conditions. Attractive front panel and



case styling is completely functional, for operating convenience. Designed exclusively for easy step-by-step assembly. No other transmitter in this power class combines high quality and real economy so effectively. Here is a transmitter that you will be proud to own. Time payments are available! Shpg. Wt. 107 lbs.

more fine ham gear from the pioneer



HEATHKIT GRID DIP METER KIT

A Grid Dip Meter is basically an RF Oscillator used to determine the frequency of other Oscillators, or tuned circuits. Numerous other applications such as pretuning, neutralization, locating parasitics, correcting TVI, adjusting antennas, designing new coils, etc. Features continuous frequency coverage from 2 MC to 250 MC, with a complete set of prewound coils, and a 500 ua panel meter. Has sensitivity control and a phone jack for listening to the "Zero-Beat", It will also double as an absorption-type wave meter, Shpg. Wt. 4 lbs. MODEL GD-1B

Low frequency coil kit: two extra plug-in coils extend frequency coverage down to 350 KC.

HEATH COMPANY A Subsidiary

Shpg. Wt. 1 lb. No. 341-A \$3.00

BENTON HARBOR 9 MICHIGAN

HEATHKIT ALL-BAND COMMUNICATIONS-TYPE RECEIVER KIT

Ideal for the short wave listener or beginning amateur, this Receiver covers 550 KC through 30 MC in four bands. It provides good sensitivity and selectivity, combined with fine image rejection. Amateur bands are clearly marked on the illuminated dial scale. Features transformer type—power supply—electrical band spread—antenna trimmer—separate RF and AF gain controls—noise limiter—internal 5½" speaker—head phone jack and AGC. Has built-in BFO for CW reception. An accessory power socket is also provided for connecting the Heathkit model QF-1 Q Multiplier. Will supply 250 VDC at 15 ma MODEL AR-3 and 12.6 VAC at 300 ma. Shpg. Wt. 12 lbs.

Cabinet: Fabric covered cabinet with aluminum panel as shown part 91-15A. Shpg. Wt. 5 lbs. \$4.95

\$**29**95

HEATHKIT ELECTRONIC VOICE CONTROL KIT

Here is a new and exciting kit that will add greatly to your enjoyment in the ham shack. Allows you to switch from Receiver to Transmitter merely by talking into your microphone. Lets you operate "break-in" with an ordinary AM transmitter. A terminal strip is provided for Receiver and speaker connections and also for a 117 volt antenna relay. Unit is adjustable to all conditions by sensitivity and gain controls provided. Easy to build with complete instructions provided. Requires no transmitter or Receiver alterations to operate.

\$395.

HEATHKIT "Q" MULTIPLIER KIT

This fine Q Multiplier is a worthwhile addition to any communications, or Broadcast Receiver. It provides additional selectivity for separating signals, or will reject one signal and eliminate a hetrodyne. Functions with any AM Receiver having an IF frequency between 450 and 460 KC that is not AC-DC type. Operates from your Receiver power supply, and requires only 6.3 VAC at 300 ma (or 12.6 VAC at 150 ma), and 150 to 250 VDC at 2 ma. Simple to connect with cable and plugs supplied.

MODEL QF-1 Effective Q of approximately 4000 for sharp "peak" or "null". A tremendous help on crowded phone or CW bands, Shpg, Wt. 3 lbs.



ALL-BAND RECEIVER



ELECTRONIC VOICE CONTROL



"Q" MULTIPLIER

NOTE: \$10.65 WHEN ORDERED WITH AR-3 BECAUSE OF EXCISE TAX.

...in do-it-yourself electronics!

HEATHKIT "AUTOMATIC" CONELRAD ALARM KIT

Designed to give instant warning whenever a monitored station goes off the air, the CA-1 automatically cuts the AC power to your transmitter, and lights a red indicator. Works with any radio receiver; AC-DC—transformer operated—battery powered, so long as the receiver has AVC. A manual "reset" button is provided to reactivate the transmitter. Incorporates a heavy-duty 6-ampere relay, a thyratron tube, and its own built-in power supply. A neon lamp shows that the alarm is working. Simple to install and connect with complete instructions provided for assembly and operation. \$1395.



"AUTOMATIC"
CONELRAD ALARM

HEATHKIT VARIABLE FREQUENCY OSCILLATOR KIT


Enjoy the convenience and flexibility of VFO operation by obtaining this fine variable frequency oscillator. It covers 160-80-40-20-15-11 and 10 meters with three basic oscillator frequencies. Better than 10 volt average RF output on fundamentals. Requires 250 volts DC at 15 to 20 ma, and 6.3 VAC at 0.45 a, available on most transmitters. It features voltage regulation for frequency stability, and has illuminated frequency dial. VFO operation allows you to move out from under interference and select the portion of the band you want to use without having to be tied down to only 2 or 3 frequencies through the use of crystals. "Zero in" on the other fellows signal and return his CQ on his own frequencyl Shpg. Wt. 1950

HEATHKIT REFLECTED POWER METER KIT

A necessity in every well equipped ham shack, the model AM-2 lets you check the match of the antenna transmission system, by measuring the forward and reflected power or standing wave ratio. Handles up to one kilowatt of energy on all bands from 160 to 2 meters, and may be left in the antenna system feed line at all times. Input and output impedances for 50 or 75 ohm lines. No external power required for operation. Meter indicates percentage forward and reflected power, and standing wave ratio from 1:1 to 6:1. Shpg. Wt. 3 lbs.

HEATHKIT BALUN COIL KIT

This convenient transmitter accessory has the capability of matching unbalanced coax lines, used on most modern transmitters, to balanced lines of either 75 or 300 ohms impedance. Design of the bifilar wound Balun Coils will enable transmitters with unbalanced output to operate into balanced transmission line, such as used with dipoles, folded dipoles or any balanced antenna system. Can be used with transmitters and Receivers without adjustment over the frequency range of 80 through 10 meters. Will handle power inputs up to 200 watts. Shog. Wt. 4 lbs.



(I Line

save 1/2 or more . . . with HEATHKITS

HEATH COMPANY



FREE 1958 Catalog

Send for this Free informative catalog listing our entire line of kits, with complete schematics and specifications.

Rush Free 1958 catalog.


BENTON HARBOR 9, MICH.	a subsidiary of Daystrom, Inc.
name	
address	
city & state	

QUAN.	ITEM	MODEL NO.	PRICE

enclosed. Parcel post, include postage—express orders are sent shipping charges collect. All prices quoted are Net F.O.B. Banton Harbor, Mich. and apply to Continental U.S. and Possessions only. All prices and specifications subject to change without notice.




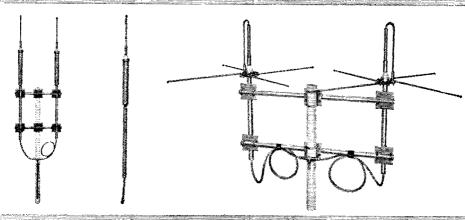
Communication Products Company, Inc.



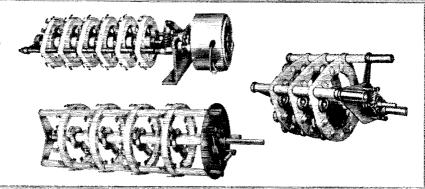
service to industry with these products for 25 years

- COMMUNICATION ANTENNA SYSTEMS
- RF AND POWER ROTARY SWITCHES
- COAXIAL CABLES AND CONNECTORS
- COMMUNICATION TYPE CABLE DEHYDRATORS
- Q-MAX SUPERFINE RF LACQUER






COMMUNICATION ANTENNAS



RF AND POWER ROTARY SWITCHES




COAXIAL CABLE
AND CONNECTORS


Simulty erschrif

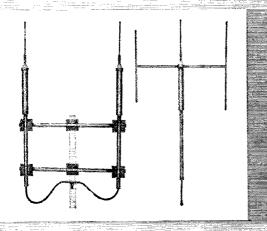















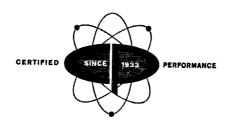




BEST ENGINEERED BEST MANUFACTURED

Singo

1933



Communication Products Company, Inc.

MAIN OFFICE AND PLANT

Mariboro, New Jersey Phone—Freehold, New Jersey—FR 8-1880 TWX—FREEHOLD, NJ 843

PACIFIC COAST BRANCH

3043 Rosslyn Street, Los Angeles 65, Cal. Phone—CHapman 5-1144 TWX—GLENDALE, CAL 2177

SOUTHEASTERN SALES OFFICE

1709 Prudential Building, Jacksonville ¬ Phone—EXbrook 8-8011 TWX—JK 46

- General coverage—540 KCS to 30.0 MCS in four bands. Electrical bandspread on all ham bands within frequency range of receiver.
 - Dual conversion from 10.0 to 30.0 MCS.
- Unique combination of adjustable 60 db slot filter and six-position selective crystal filter for endless tuning techniques.
 - 11-tube superheterodyne with improved automatic noise limiter.
- automatic noise minico.
 0.5 microvolt sensitivity on CW with 10:1 signal-to-noise ratio.
- Hammarlund quality design and construction throughout.
- Optional plug-in type 100 KCS crystal calibrator.



THIS IS THE NEW HO



GET CÓMPLETE DETAILS. WRITE FOR HQ-145 BROCHURE...

CONTROL OF THE COMPANY, INC. 460 West 34th Street, New York 1, New York

\$26900 Telechron Clock-timer, optional, \$10 extra

Plug-in 100 KCS crystal calibrator, \$15.95 extra.

Take a good long look at the features offered in this newest Hammarlund receiver. Never before has so much been offered in a general-coverage receiver at such a low price. The all-new HQ-145 is another winner in the ever-growing line of quality Hammarlund receivers—whatever your needs and budget, you'll find your best buy is a Hammarlund!

GOTHAM ON ANTENNAS · · · · · · some questions and answers

As one of the oldest antenna manufacturers consistently advertising in $\mathcal{B}ST$, we think it is a good idea to sum up our activities, comment on the antenna industry, and answer questions that arise year after year.

We have seen scores of antenna manufacturers come along with new designs, run an ad or two, perhaps linger longer, then disappear. Almost always the pattern ran: A new super antenna that could be made for pennies was advertised at fantastically high prices, accompanied by fantastic blurbs for its performance. A few antennas would be sold, and the manufacturer would sadly discover that only antennas that had stood the test of time could sell in sufficient quantities to cover all costs. As a result of these scores of failures, 'orphan' antennas still pop up plaintively in 'Used Equipment' bargain columns.

From the moment Gotham made its first antenna, there has always been continued acceptance of Gotham antennas as the standard of the amateur radio field. We are very proud of the fact that every one of our beams is a full half-wave in element size, justifying the hams' faith in our basic design.

To sum up our present plans, Gotham will continue to manufacture fifty ham antennas at low, low prices. Our only new venture for the foreseeable future is a new lowcost marine radio-telephone antenna, which will bring an added measure of safety to mariners, due to a new efficient design. Literature is available.

And now to answer some questions: Why is the Gotham price so very low? Doesn't the low price mean a lack of quality? Answer: The Gotham price is low because we sell in quantities and make only a fair profit on each antenna. We do not add on a tremendous overhead and engineering charge. As for quality, we have always used the best materials, and every antenna is doubly inspected before shipment. Thousands of Gotham antennas are in use the world over.

Why are all Gotham beams of the Yagi type, all metal, and grounded at the center? Answer: To get the maximum strength for the minimum weight, to get maximum efficiency, and to avoid the use of wood, tuning stubs, traps, or other substitute devices, all of which are undesirable and unnecessary. In addition, grounded beams are lightning-proof and protect your home.

How do Gotham beams gain compare with higher priced antennas? Answer: No beam, regardless of price, can give more gain, for a given boom size, than a Gotham beam. Obviously, the more elements, the more gain. Our gain figures are published in our literature, and are available, free, on request.

What matching systems are available in Gotham beams? Answer: We use both the Gamma match for 52 and 72 ohm coaxial feed, and the T match for 300 ohm feed. These are tried and true matching systems, proven by thousands of hams, and extremely simple. No electronic equipment or measuring devices are needed. Everything is furnished.

How difficult is it to put a Gotham beam together? Answer: It's easy, and it takes only a few moments. No special tools are required for assembly and installation. Full, simple instructions are given, and all machining and cutting is done at the factory. Thousands of novices have successfully assembled and installed our antennas.

What is the difference between the Standard and the DeLuxe beams? Answer: The Standard beams in the 6, 10, and 15 meter bands used $^{5}8''$ and $^{4}3''$ tubing elements; the DeLuxe models for these bands use $^{7}8''$ and 1" tubing. In the 20 meter beams, the Standard beams have a single boom, while the DeLuxe beams use twin booms. All 20 meter beams use full 12 foot booms. In the 20 meter beams and in the Twobanders and Tribanders, only $^{7}8''$ and 1" tubing are used.

Is the Gotham aluminum tubing corrosion-proof? Is is strong? Answer: Yes, our aluminum has an 'aluminized' finish, both on the inside and outside surfaces, and is

corrosion-proof. As for strength, our 6963 T832 alloy has a yield strength of 40,000 lbs sq. in.

Is it advantageous to use a Gotham Twobander or Tribander beam? Answer: Hundreds of these beams are in daily use. They are compromise beams, but by having each element a full half-wave, their gain figures are more than reasonably good. Of course a single three element beam on a single band will outperform a Tribander on that band, but the Tribander permits beam operation on three bands.

Are Gotham beams complete? Answer: Yes, we furnish everything — all tubing, fittings, castings where required, instructions — nothing extra to buy. We do not price an antenna piecemeal.

Do any Gotham antennas require guying? Answer: No. Our antennas have been designed to be self-supporting, due to the combination of tremendous strength and light weight. Whereas thin-walled or trapped verticals must be guyed, our 23 foot vertical antenna has come through hurricane winds without damage.

Do the Gotham verticals perform well on all bands? Answer: Yes, thousands of ham users attest to their efficiency on all bands from 6 to 160 meters. Reports of tremendous DX on low power are common.

Are mounts supplied with the vertical antenna? Answer: Yes, four mounting straps for side mounting are furnished with each vertical.

Are radials needed with a Gotham vertical? Answer: No, except in a few rare locations, 99% of the installations are done without radials.

Must a vertical antenna be mounted at any particular height? Answer: No, any convenient height will do. The higher, the better.

How do you change bands on a Gotham vertical? Answer: For 20, 15, 10, and 6 meters, the loading coil is not used. For 40, 80, and 160 meters, the proper portion of the loading coil is used.

Do you need a separate loading coil for each band? Answer: No, a V160 loading coil will cover 160, 80, 40, 20, 15, 10 and 6; a V80 loading coil will cover 80, 40, 20, 15, 10, and 6; a V40 loading coil will cover 40, 20, 15, 10, and 6 meters.

How much power can be used with a Gotham vertical? Answer: Anything up to the legal limit.

Is much space required for installing a vertical? Answer: No, only a few square inches are needed.

Can you give details on the loading coil used in the Gotham verticals? Answer: Yes, it is made for us by Barker and Williamson. It is $3^{\prime\prime}$ in diameter and exceptionally rugged. No other loading coil in the antenna industry has a higher Q.

Which do you recommend buying, a vertical or a beam? Answer: A beam is always preferable for use on any particular band. The beam cuts down QRM and amplifies the transmitted and received signal. The vertical has the advantages of small space, low cost, no rotator required, and multi-band coverage.

Why does Gotham make so many different antennas? Answer: To meet the needs of hams everywhere for a wide variety of antennas, on all bands.

What antennas are best for a novice? Answer: The V80 vertical and the S153N beam are the most popular choices.

Why should a ham buy a Gotham antenna? Answer: The tremendous progress of the amateur radio art makes it imperative that hams graduate from the antiquated antennas of years past to a modern antenna system. We will be glad to send, free of charge, our technical literature on our 50 antennas, or you can order for immediate shipment.

73, GÖTHAM

10% PRICE SLASH!

TAKE 10% OFF WHEN ORDERING

Airmail Order Today — We Ship Tomorrow

GOTHAM Dept. QST

1805 PURDY AVE., MIAMI BEACH, FLA.

Enclosed find check or money-order for:

TWO BANDER BEAMS

A full half-wave element is used on each band. No colls, traps, baluns, or stubs are used. No calculations or machining required. Everything comes ready for easy

assembly and use. Prove	n Gotham V alue!
6-10 TWO BANDER.	329.95
10-15 TWO BANDER.	
10-20 TWO BANDER.	36.95
15-20 TWO BANDER.	38.95

TRIBANDED

Do not confuse these full-size Tribander beams with socalled midgets. The Tribander has individually fed (52 or 72 ohm coax) elements and is not frequency sensitive, nor does it have baluns, coils, traps, or other devices intended to take the place of aluminum tubing. The way to work multi-band and get gain is to use a Gotham Tribander Beam.

☐ 6-10-15 \$39.95 ☐ 10-15-20 \$4	9.95
----------------------------------	------

2 METER BEAMS

Gotham makes only two different two meter beams, a six-element job and a twelve-element job. They are both Yagi beams, with all the elements in line on a twelve foot

[7	Deluxe 6-Element	9.95	12-EI	16.

6 METER BEAMS

New records are being made every day with Gotham six-meter beams. Give your rig a chance to show what it can do, with a Gotham six-meter beam.

Std. 3-El Gamma match	12.95	T match 14.95
Deluxe 3-El Gamma match	21.95	T match 24.95
Std. 4-El Gamma match	16.95	T match 19.95
Deluxe 4-El Gamma match	25,95	T match 28.95

10 METER BEAMS

Ten meter addicts claim that ten meters can't be beaten for all-around performance. Plenty of DX and skip contacts when the band is open, and 30-50 miles consistent ground wave when the band is shut down. Thousands of

	cham ten meter beams na		
	rking wonders for their ov		
su	perior design and value of a	. Gotham	beam.
	Std. 2-El Gamma match	11.95	T match 14.95
	Deluxe 2-El Gamma match	18.95	T match 21.95
	Std. 3-El Gamma match	16.95	T match 18.95
	Deluxe 3-El Gamma match	22.95	T match 25.95
	Std. 4-El Gamma match	21.95	T match 24.95

T match 30.95

New! Ruggedized Hi-Gain 6, 10, 15 METER BEAMS

Deluxe 4-El Gamma match 27.95

Each has a TWIN boom, extra heavy beam mount castings, extra hardware and everything needed. Guaranteed high gain, simple installation and all-weather resistant. For 52, 72 or 300 ohm transmission line. Specify which

transmission line you will use.	
Beam #R6 (6 Meters, 4-El) \$38.95	-#
Beam #R10 (10 Meters, 4-El) 40.95	
Beam #R15 (15 Meters, 3-El) 49.95	- 1

15 METER BEAMS

Fifteen meters is the "sleeper" band. Don't be surprised if you put out a quick, quiet CQ and get a contact half-way around the world. Working the world with low power is a common occurrence on fifteen meters when you have a Gotham beam.

15 METER BEAMS

Std. 2-El Gamma match	19.95	T match 22.95
Deluxe 2-El Gamma match	29.95	T match 32,95
Std. 3-El Gamma match	26,95	T match 29.95
Deluxe 3-El Gamma match	36,95	T match 39.95

20 METER BEAMS

A beam is a necessity on twenty meters, to battle the QRM and to give your signal the added punch it needs

to over-ride the high power dreds of twenty meter beam prove that there is no better v meter beam.	s, worki	ing year after year,
Std. 2-El Gamma match	21,95	T match 24.95
Deluxe 2-El Gamma match	31,95	T match 34.95
Std. 3-El Gamma match	34.95	T match 37.95
Deluxe 3-El Gamma match	46.95	T match 49.95
(Note: Gamma-match bear	ns use 5	2 or 72 ohm coax.

ALL-BAND VERTICAL ANTENNAS

T-match beams use 300 ohm line.)

You could work the whole world, and get fantastic reports, with a Gotham vertical and only 55 watts, like VP1SD.

You could work tremendous skip and DX, and be surprised at the way your Gotham vertical brings them in, as R. E. C. of Washington, D. C., found out.

You could have a simple, easy-to-install-and-operate vertical antenna, and switch from band to band, as thousands of Gotham customers have done.

V40	vertical	for	40,	20,	15,	10,	meters. \$14.95
							\$14.95

V80 vertical f			
meters	• • • • • •	 \$	16.95

V160	vertical for	160, 80	75, 40), 20, 15,
10,	6 meters			\$18.95

HOW TO ORDER. Send check or money order directly to Gotham or visit your local distributor. Immediate shipment by Railway Express, charges collect. Foreign orders accepted.



人	
Name	
Address	
City	ZoneStafe

Gonset's feature-packed equipment...

Two wonderful Christmas "packages"

The man who takes the wrapping off either of these two handsome fixed station packages Christmas morning is going to be happy indeed. Either "package" offers the sure, inexpensive means for putting a signal with real authority on its respective band. Bear in mind, everything's in one compact cabinet: 50 watt transmitter

with pi net-work and calibrated VFO (or optional crystal) ... sensitive, selective communications receiver ... AC power supply. All elements are completely integrated, operate perfectly together. "Packaging" eliminates extra cost of several individual units, gives excellent performance ... exceptional value.



6 METER FIXED-STATION COMMUNICATOR

- Coverage, 50-54 megacycles
- Complete 6 meter station...50 watts input...
 - Type 6146 tube with pi network output...
 - Stable, calibrated VFO with spotting switch to aid tuning. Optional xtal control...
 - Highly selective, sensitive receiver...
 - Adjustable squelch...noise limiter...
 "S" meter, panel mounted speaker...
 - Heavy-duty 115V AC power supply built-in
 - Case is attractive Alpine White with knobs in Gunmetal Blue.

No. 3221 319.50



10 METER FIXED-STATION COMMUNICATOR

- Coverage 28-29.7 megacycles.
- Complete 10 meter station...50 watts input...
- Type 6146 tube with pi network output...
- Stable, calibrated VFO with spotting switch to aid tuning. Optional xtal control...
- Highly selective, sensitive receiver...
- Adjustable squelch...noise limiter...
 "S" meter, panel mounted speaker...
- Built-in heavy duty 115V AC power supply
- Case is attractive Alpine White with knobs in Gunmetal Blue.

No. 3204 299.50

"THIN-PACK" 12V DC POWER SUPPLY FOR G-66A RECEIVER

"Thin pack" power supplies for G-66A receivers offer considerable monetary savings over the standard 3-way supply. Saves space too. Plugs into rear of G-66B and when so arranged, extends the overall case length by only 22". Speaker is not included. 12V DC only.

See special "Thin-pack/G-66A" offer on next page.



GONSET

BURBANK, CALIF.


DIVISION OF YOUNG SPRING & WIRE CORPORATION

for a more memorable Christmas

Mobile "must" for anyone's Christmas list!

Peek over any mobile man's shoulder at the list of things he would like most for Christmas. Chances are excellent that the list will include one or more items of the featurepacked Gonset line of mobile and fixed communications equipment. This can be the Christmas you join other

happy owners of Gonset's "Twin Sparklers", G-66B receiver and the G-77A transmitter, the ideal combination for mobile. Now is indeed the time . . . because a special Gonset Holiday Offer gives extra stretch to those Christmas dollars. (See details at bottom of page.)



G-66B RECEIVER

6-BANDS: 540-2000 kcs. 3500-4000 kcs. 7000-7300 kcs. 14,000-14,350 kcs. 21,000-21,450 kcs. 28,000-29,700 kcs.

AM, CW, SSB RECEPTION: Highly stabilized HF and BF oscillators and crystal controlled second conversion oscillator.

STEEP SKIRT SELECTIVITY: 265 kc 2nd I-F. 8-high Q tuned circuits. 3.5 kc 1-F bandwidth at 6 db down.

BOUBLE CONVERSION ALL BANDS: 2050 kc 1st I-F. Double input tuning. (3 tuned circuits) on high bands for high image rejection.

AVC — Noise limiter — Panel S meter — antenna trimmer — BFO Pitch — Audio/RF gain control — slide rule dial — 3 watts audio.



G-77A TRANSMITTER

FREQUENCY RANGE: 80-40-20-15-10 meters. VFO or xtal, switchable. Highly stable VFO, each band spread over most of slide rule dial.

FULL BANDSWITCHING: Exciter ganged with VFO. Pi network output.

POWER INPUT: 50-60 watts, modulated. CW provisions. 6146 tube in output. New modulator has integral speech clipping. High gain speech permits PA-type dynamic, reluctance or crystal mikes.

POWER SUPPLY: Heavy-duty vibrator, 6Y/12V DC. Also 115V AC, Output voltage 500-600V full load. Selenium rectifier. Low drain on standby and transmit. Power supply/modulator is separate unit.

Special Holiday Offer

G-66B receiver, less power supply and speaker #3046 209.50 "Thin-pack" 12 V DC power supply for G-66A #3098

G-77A transmitter with universal power supply for

6/12 volts DC and 115 volts AC #3203

Total...Regular price 538.00

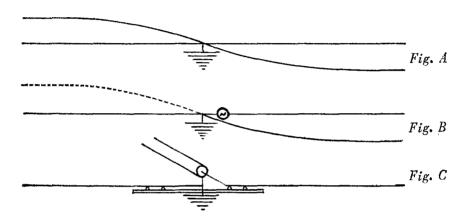
SPECIAL

HOLIDAY 49900

DIVISION OF YOUNG SPRING & WIRE CORPORATION

Among those Hams interested in beam antennas, many are concerned with the feed systems employed. It is for these Hams that we shall attempt to explain the wonderfully simple—yet highly efficient—feed system used in both the *Trap Master* and the *Power Master* series of MOSLEY beam antennas.

The beliefs that a balanced radiator element cannot be fed with an unbalanced line and that the impedance at the center of the element is not of a suitable value to permit direct connection of a 52 ohm coax line are not always correct. We will show, with authoritative references, that antennas can be designed to take advantage of the simplicity of such a system and still provide low VSWR over a broad bandwidth and a symmetrical radiation pattern. Page numbers will refer to the ARRL Antenna Book, seventh edition.




The voltage distribution over a half-wave radiator is shown in Fig. A. Since voltage is zero at the center, a ground may be placed at this point. (Page 26)

There are a variety of methods for introducing energy into the antenna. A balanced line may be connected directly to suitable points at each side of the grounded element center—a method commonly called the *delta* match or, with slight modification, T match. To connect an unbalanced line to a grounded un-split element, the *gamma* match from grounded center to a suitable point at one side of center may be used.

However, the element may be split at the center and fed with either a balanced line without a ground at the center or an unbalanced line with or without a ground at at the center. With an unbalanced line and ground on both the outer conductor (coax braid) and antenna center, a voltage introduced just off center in the position of the power source (Fig. B.) will introduce a voltage in this excited side, as shown. With the other half of the antenna element an integral part of the circuit, voltage will appear as indicated by the dotted line. Since the end of the feed line is fundamentally the same as a power source it may be replaced in the circuit, (Fig. C.), resulting in a balanced antenna fed with an unbalanced line. The ground at the center helps to minimize stray feed line currents to achieve the balanced pattern. (Further information on feeding balanced antennas with coax line can be found on pages 98-100) (See, also, page 224, Fig. 10-10).

Curves on page 169, Fig. 4-51, show how a three element beam, by correct tuning and element spacing, may present a feed point impedance of from 10 to 70 ohms. Of course, MOSLEY beams are tuned and spaced to present 52 ohms at suitable tuning points with low VSWR over the entire bands of operation and to achieve proper voltage distribution for a balanced radiation pattern.



Here's the full-size beam with full-size performance, for the ham who demands the best!

100% rust-proof . . . aluminum elements and boom . . . stainless steel hardware . . . high impact polystyrene insulators . . . all the finest . . . all built to last!

Each POWERMASTER is designed for a single band ... 10, 15 or 20 meters ... with low SWR over entire bandwidth.

For U.S.A. only

A-310 — 3 elements, 10M, rated 1KW.....\$37.50 A-315 — 3 elements, 15M, rated 1KW.....\$42.50 A-320 — 3 elements, 20M, rated 1KW.....\$77.25

If your dealer can't supply the POWERMASTER you want, write to

Vasley Electronics. Inc.

If You're a "Tribander,"

Be Sure and See the

Mosley TRAPMASTER Line

8622 St. Charles Rock Road St. Louis 14, Mo.

Win a free Prize!

Over \$1500 in prizes to be given away by TAPETONE, INC., Webster, Mass.

There has been a rapid growth of radio amateur 6 meter (50 mc band) activity. There are more TV stations with better antennas and operating with higher power. Other VHF communication services and man-made noise of various kinds has increased. All this has created serious problems of receiver overloading more so in city areas not considered in years gone by. Tapetone is vitally interested in this receiver design problem. To have more facts and information of these interference conditions and without regard to technical solution, Tapetone offers these prizes for:

The best description of interference conditions encountered in 50 mc reception. The judges will be guided by the most complete factual, accurate and informative entry describing these interference conditions.*

*Although technical solutions may be interesting and might later be published with proper credit to the writer, the judges will not give additional credit or be guided by these suggested technical solutions.

1ST PRIZE TAPETONE'S NEW "SKY SWEEP" 6 METER RECEIVER.

2ND PRIZE TAPETONE'S NEW "SKY HAWK" 6 METER TRANSMITTER.

TEN 3RD PRIZES YOUR CHOICE OF TAPETONE'S 11/4 METER, 2 METER OR 6 METER CONVERTERS.

100 HONORABLE MENTION GIFT CERTIFICATES VALUED AT \$5.00 EACH.

JUDGES:

A. A. FARRAR, WICLS, Asst. Vice Pres., Raytheon Mfg. Company

A. E. COE, W1RVQ, Radio Shack, Boston.

E. C. HARRINGTON, WIJEL, Pres. Harrington Electronics

T. W. LANMAN, Pres. Tapetone, Inc.

RULES:

- All entries must be mailed to TAPETONE, INC., 10 Ardlock Place, Webster, Massachusetts, complete with entrant's name, address and call letters clearly indicated.
- 2. All entries must be postmarked before January 15, 1959 and received before midnight January 29, 1959.
- 3. Each entry will be judged on the basis of clarity, facts, and completeness. The judges' decision will be final.
- Only one prize will be awarded to a person. All entries become the property of TAPETONE, INC., to use as it sees fit, and none will be returned.
- 5. This contest is subject to all Federal, State and local regulations.
- All winners will be notified by mail by February 28, 1959 and a list of winners will appear in April QST.



Due to the response we have received on this contest, we are extending the contest to January 15, 1959. All entries must be received before midnight January 29, 1959.

TRPETONE, INC. 10 ARDLOCK PLACE, WEBSTER, MASS.



Tapetone, specialists in frequency conversions, now brings to the air waves an amazing, new six-meter receiver that will give you consistent top performance.

• RECEIVER FEATURES:

- * Noise figure less than 3.6 db (0.5MV signal produces 10 db signal to noise).
- * Long linear slide rule dial with smooth inertia tuning.
- ★ Dial calibrated for 6, 2, 1¼ and ¾ meter bands.
- * Power available from receiver for future companion 2, 11/4 and 3/4 meter converters.
- ★ Cascode RF amplifier.
- * Linear detector for SSB and CW with AVC on or off.
- ★ Coverage 49.0 54.0 mc.

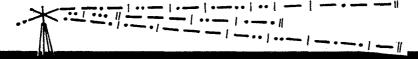
CRYSTAL LATTICE FILTER ACHIEVES THESE FEATURES:

- ★ Band width at 6 db: 3.5 KC.
- ★ Band width at 60 db: 12.5 KC.
- ★ Band pass flat to ±½ db for 3.0 KC. band width.
- * Image rejection 60 db down.
- ★ Rejection of all other spurious and unwanted signals 70 db down.

We are specialists in frequency converters.

We offer over 30 different models.

Write for descriptive literature on all units.



TAPETONE, INC. 10 ARDLOCK PLACE, WEBSTER, MASS.

Station Activities

(Continued from page 110)

(Continued from page 110)

OBSs; K2RTN, K2QDT and K2EE as OPSs; K2MES as ORS. Endorsements: W2MTA as OBS; W2CXM and W2COB as OPSs, K2QPC is building an 829B rig for 6 meters. K2HUK is building a G-G 304TL linear for s.s.b. NYSPTEN NCS stations are K2BWK, K2RTN, K2M1ES, K2KJZ, K2KQC, W2PGA and W2ZDL, W2PVI is going RTTY. Congrats to W2COB on being high phone scorer in W.N.Y. and 2nd in New York State in the last CD Party. K2RAA and W2CTA constructed 2-meter transceivers, K2JFV has a new Thunderbolt and 100 countries on s.s.b. K2YJN now has 50 countries on 15 meters. W2QQ has retired the old rig and now drives a Courier with a DX-40, K2CZJ worked 14 countries in 2 weeks with 30 watts and a new beam, K2RYH has been appointed Second Regional Net manager. K2RWV has a new Yaliant. K2IQH, from Sherbourne, is now signing pointed Second Regional Net manager, K2RWV has a new Valiant, K2lQH, from Sherbourne, is now signing KA2KS. Look for him on 10, 15 and 20 meters every day, K2PEY has used a transisterized rig on 6 meters with excellent results. The Syracuse V.H.F. Club put on the program at the Sept. RAGS meeting. Subject? V.H.F. Have you joined the AREC? In registering your station Have you joined the AREC? In registering your station facilities and your availability as an operator with the Amateur Radio Emergency Corps you are not obligating yourself financially or legally. You are merely indicating that your skill and station equipment are available to your community and country if needed, and that to this end you are willing to participate in organizational

eating that your skill and station equipment are available to your community and country if needed, and that to this end you are willing to participate in organizational preparedness as part of a local and national amateur group. Contact your EC, SEC or SCM for further details, K2IBS is mobile with the Gonset Twins. Other new mobilers include K2VCH, K2RQN and K2RDY. New officers of the Cornell ARC are K2OGG, pres.; K2CSD, vice-pres.; WN2TBF, seev.; KN2MIM, trens.; K2DEM, comm. mgr. Traffic: K2SIL 568, W2QDT 291, W2RLF 294, K2RYH 249, W2ATC 216, K2MES 156, K2IYP 132, K2GWN 130, K2KQC 96, W2YIY 62, K2AQQ 55, W2OF 51, W2PGA 49, K2UJJ 49, K2QHR 44, K2JBX 37, K2JDD 37, K2RWY 38, W2COB 32, W2PV1 32, W2TPV 28, W2FEB 21, K2RIT 15, K2HUK 12, W2RUT 12, K2BCL 11, K2TPB 11, W2GSJ 8, K2RTN 7, K2OBU 6, W2GBX 4, K2YJN 3, W2CXM 1, W2EMW 1.

WESTERN PENNSYLVANIA—SCM, Anthony J. Mroczka. W3UHN—SEC: OMA. RMs: GJY, GEG and NUG. PAMs: AER and TOC. The WA Traffic Net meets Mon. through Fri. at 1900 EST on 3885 kc. Certificate No. 2 for working all Pennsylvania counties (WAPC) goes to QHH. Congratulations, YOU and ZBY demonstrated ham radio to children at the D. T. Watson Home for Crippled Children, Leetsdale, BZR is attending school at Penn. State, ZKB has received D.U.F. certificate No. 3, CA now owns a Johnson Thunderbolt, K3AJB now has made WAS. LSS has a new Globe Champ. SIJ shows great prowess as a golfer, winning third place in the Dapper Dan Tourney, K3DEJ and K3BDI received Conditional Class licenses, UEM is convalescing from an illness, BJZ is overseas in England with the U. S. Air Force, GJY is the activities coordinator for the Baltimore and Ohio R. R. Amateur Radio Club, The AKARA, through QRV, reports that WGH has 220-Mc, DXCC now; the Westinghouse Research hams are forming a 6-meter net called Sparks; K3BWW gave an interesting talk on his elaborate TV camera and monitor set-up: SWV is looking forward to getting his AAA award. Up Erie way: BBO is stationed on a radar picket island in the Atlantic: STK and KNQ head up th officers are APN, pres.; ZPZ, vice-pres.; ZDW, trens.; JQJ, rec. secv.; MPK, corr. secv.; SVJ is stationed in Germany; NKM now has 100 countries confirmed on s.s.b. KSI has a Mosley Tribander, SXII has been appointed c.d. director at Donora, Traffic: W3LXU 298, UGV 32, LSS 24, GJY 22, BZR 18, WRE 9, LOD 2, KBZ 1, UHN 1,

CENTRAL DIVISION

ILLINOIS—SCM, Edmond A. Metzger, W9PRN—Asst, SCM: Grace V. Ryden, 9GMF, SEC: HOA, RM: PCQ, PAM: RYU, EC Cook County: HPG, Section net: ILN, 3515 kc. Mon. through Sat. at 1900 CST. K91XK made WAS. K9JIN is back on the air atter a sick spell and is sporting a new 80-meter antenna. WBE is back at his home QTH after a summer operating on the SS North America with the call WTBA, JJN has his narrowband lattice-sweeping equipment working real FB, K9ISP

scored high in the latest VE/W Contest. New calls heard in Chicagoland are K9s OED, PDT, KN9s OXW, OZM and KL7BUU/M9, K9ERH's favorite subject is now Russian after receiving all those U DX QSL cards, K9MHW's and K17BUU/M9. K9ERH's favorite subject is now Russian after receiving all those U DN QSL cards, K9MHW's winter project is the completion of a caystal-filter s.s.b. rig. MAK reports that the LN handled 184 messages in 28 sessions and CSW and his North Central Phone Net completed 464 pieces of traffic PCQ has now taken over the RM job and is giving MAK a much-deserved rest and more time for his studies. NIU enjoyed the APCO Convention in Baltimore, K9GUA has all the bugs out of his Apache and it is working 100 per cent with FB QSOs. The Peora Hantest was well attended and the gaug had many an eyeball QSO. DRN is keeping schedules in the Chicago Area on 432 Mc. with a new section added to his tower. New radio club officers in the Rock Island Area are RYU, prest; ICC, vice-prest, and K9EUF and DCV, secy, and treas; with AKE, OWN and K91DN, directors, EC VWJ is now mobile with a 147.3-Mc. f.m. rig. BON's new home-brew receiver for single sideband with a product detector is proving successful with DX signals. NN informs us that 86 DXCC members were present at the recent dinner in Chicago. SXL's XYL won a 6-meter converter as did LMS's XYL at the recent Pooria Area Radio Club's outing. IKR is now on 6 meters, GDI received his WAZ and also now has 200 countries continued. Hamfesters (Chicago) is again putting on a spree for s.s.b. building. A new OO appointee is K9HCP, Governor Stratton and Generals Homer and Woodward spoke at the opening of the new c.d. control center at Wheaton on Oct, 19, K9OSN has a new Vallant and is doing well with it. K9KWB finally received his Globe Chief transmitter. BA, EC of St. Clair County, has been transferred to a Biloxi AFB and will be missed by the Southern Illinois gang, espeinally received his Globe Chief transmitter, BA, EC of St. Clair County, has been transferred to a Biloxi AFB and will be missed by the Southern Illinois gang, especially those in the c.d. group which was spearheaded by him. Good luck, Tom. OHK. TCX. DIB and BAE were also in his group that left the area. K9AIIY has a much-improved 6-meter signal with his new 75-ff, tower and Long John with a motor-driven gamma match. EU returned from Colorado and maintained daily contacts with JID. He recently made WAZ. K9IXA is now a General with his head in the clouds. GME won an award at the National Convention for her novel skirt designed especially for the affair. TPA's new quad is getting fine results, PNV spoke at the Chicago Suburban Radio Assn. meeting on "Cubical Quad Antennas." ORH has added his Courier to his Pacemaker and is now going Asin, meeting on "Cubical Quad Antennas," ORH has added his Courier to his Pacemaker and is now going to town on all bands, Traffic: W9DO 774, K9GDO 435, W9PCQ 180, FAW 172, MAK 131, K9ERH 127, MHW 190, ISP 45, W9IDA 44, JJN 39, RYL 18, WBE 15, CSW 12, K9JJN 10, W9PHE 7, K9JXK_4, BIV 2, KWB 2, W9TZN 2

ISP 45. W91DA 44. JIN 39. RYL 18, WBE 15, CSW 12. K9JIN 10. W9PHE 7. K9IXK 4, BIV 2. KWB 2. W9TZN 2.

INDIANA—SCM, Arthur G. Evans, W9TQC—Asst. SCM: Seth Lew Baker, 9NTA. PAMs: BKJ. KOY, SWD and UXK. RMs: DGA and TT. The nets have changed to CST. IFN meets daily at 0800 and M-F at 1800 on 3910 kc. QIN meets daily at 1900 on 3656 kc. RFN meets Sun. at 0700 on 3656 kc. CMT and JOZ have resigned as SEC and RM, respectively, because of increased demands of their business, I want to thank both of these men for their help during the past year. SNQ, our new SEC, is active in the nets and has been doing a fine job as EC for Jay County. VAY, now RM for QIN, has been very active on the c.w. nets for several years. Both of these men are going to need your support to do the kind of a job they would like to. K9BSU has been appointed ORS. The new officers of the Naval Avionics ARC are Comm. John Cassidy, pres. John Meeks, vice-pres. and K9HPX, secv.-treas. BDG has moved to South Bend. K9ELE reports KRN and MRL as new Cond. Cl. licensees in Winslow. K9AYI has received his WAS certificate, K9CWG has moved to Kokomo, We need a new EC for Jefferson Co. as QOT is now K7ESS in Arizona. K9AUE is getting out well with a new 280-ft, long wire. RTH reports K9DZS as a new Tech. Cl. licensee at Seymour. RE has gone s.s.b. with a new HT-32. The S.S.B. Net should be well organized by the time this is printed. Check with KOY or MEK for details, SWD reports evening IFN traffic as 244 and morning 79 for a total of 323. QIN traffic reported by JOZ was 194. TT reports a traffic count of \$8 for RFN. Those making BPL were K9CLU. W9NZZ and VAY. Traffic: (Sept.) W9NZZ 188. VAY 666, K9CLU 433. GBB 273. W9JOZ 128, ETM 104, ZYK 98, TT 97, SWD 79, TOC 76, SNQ 75, SNAY 163, W9FHZ 59, RTH 47, ICOP 45, K9HGF 40, W9GJS 33, K9IXD 33, W9BKJ 26, EJW 26, WID 26, BUQ 25, FJR 25, K9JKK 19, W9DOK 18, CC 16, K9ELE 16, W9IXT 18, DDT 7, DZC 7, DGA 5, K9DWR 14, W9BDP 13, K9BGV 12, W9DWI 14, NOG 4, W9CONSIN—SCM. Georee Woida, W9KQB—SEC: YGH. PAM: NRP. RMs: SAA, K9JEQ



is active again with a new 60-ft tower and a Triband beam. K9AEQ received a well-earned A-1 Operator certificate and together with K9ELT keeps WIN operations running smoothly with a high level of activity. K9EVB work KR6LP to complete his WAC. IKY, now settled at the new QTH, stepped up his activity on both the phone and c.w. nets, RACES and managing the Brown County Emergency Net. QJW advises that K9CJN/9 operated from Rib Mt, during the V.H.F. Contest and had 13 contacts in 2 states with 100 watts and a two-element beam. Operators were K9CJN. K9-GSE, K9DOP, QJW and VE2DQB/9, Officers of the newly-formed Waupaca Amateur Radio Club are DPN, pres.; KN9MAS, vice-pres.; KXK, seev.-treas. K9JQV handles the club's activities. There are 16 members and meetings are held the 1st Wed, of each month, KXK received a certificate from the Wireless Institute of Australia for being winner of last year's VK/ZL DX Contest in the W9 Area. Paul now has a DX record of 216 worked and 208 confirmed. CIZ, DPN and VWX are on 2 meters and monitor the band every hour on the hour. OT here would be well-lead reconstruct. A new Wisconmeters and monitor the band every hour on the hour. OT meters and monitor the band every hour on the hour. OT has now moved to W6-Land permanently. A new Wisconsin club listing is now available from the SCM. The Rufus King High School Club, W9KQY, now is up to 37 countries confirmed and is waiting for an Idaho card for WAS. EPO is trustee and operators include K9s EEO, EEV, KBE and KN9s LWS, OVI and OZG.

WISCONSIN OSO PARTY

December 7

All Wisconsin amateurs are invited to take part in a QSO party, sponsored by the Mil-waukee Radio Amateurs' Club in order to promote friendship and operating ability within the

Rules: 1) The party will begin at 10:00 A.M. CST and end at 5.00 p.m. CST Sunday, December 7, 2) All types of emission and all bands may be used, but a station may be worked only once regardless of mode or band, C.w.-to-phone once regardless of mode or band. C.w.-to-phone operation is permitted but crossband work is not allowed. Stations are urged to work all bands from 2 through 160 meters to raise their scores. A station may compete on c.w. or phone or both, as desired, 3) The general call will be "CQ Wis." 4) Information to be exchanged during contact will consist of a QSO number, RS or RST report, county, operator's name and time of contact. 5) Logs should show times, station worked, signal reports sent and received, frequency, time emission, power input, QSO numbers sent and received, name, county. It is suggested that sheets from the ARRL Log Book be used for convenience and accuracy. Exchanges must be entered correctly. 6) Scoring: Count one point for such information sent and one point for such information received, for amaximum of two points per contact. Multiply the total contact points by the number of different Wisconsin counties worked for final score. Only contacts with other Wisconsin amateurs can be counted. 7) A traveling trophy will be awarded to the highest scorer, regardless of whether that score has been made completely on c.w., or phone, or is a composite of both. Awards will be issued to the first, second, and third place winners using c.w. and phone, phone only, c.w. only. Novice and mobile. Awards will operation is permitted but crossband work is not third place winners using c.w. and phone, phone only, c.w. only, Novice and mobile. Awards will only, c.w. only, Novice and mobile. Awards will be presented at a future MRAC meeting. 8) A self-addressed stamped envelope to K9CJK will bring contest forms. Send logs, posmarked not later than January 7, 1959, to im Buth, K9CJK, 2829 N. Weil St., Milwaukee 12, Wis, Judgments of the committee, consisting of W9s DYG QYW YZG and K9s ENB CJK, will be final. See how many Badgers you can work during the seven-hour contest period. Get on the air December 7 and meet the gang!

K6LWB/9 now is K9PKQ at Baraboo, OO K9HIZ has a new Triband quad on a 50-ft, stick, WSSN now has 13 regulars in 12 cities for good coverage, DYG now is up to 206 worked and 191 confirmed, K9CAN is on 2 meters that the product of the WAZ clarac with the Dead Confirmed. to 200 worked and 191 confirmed, K9CAN is on 2 meters with e.d. work and has WAZ along with his Dad, GHL. Traffic: (Sept.) W9CXY 882, SAA 180, DYG 139, KQB 114, K9ELT 69, AEQ 37, W9UFV 24, CBE 17, NRP 17, K9GDF 12, LMX 11, W9OT 11, K9GSC 10, W9QJW 10, MWQ 9, GFL 8, VHP 8, OVO 6, K9IQO 4, W9VIK 4, K9ALP 2, (Aug.) W9OT 6.

DAKOTA DIVISION

NORTH DAKOTA-SCM, Harold A. Wengel. WBHVA—SEC: KBJLW, PAM: YCL, RM: KBCNC, North Dakota 75-Meter Phone Net NCSs include YCL, KBCNC, GRM, AZX, LAB and JLW. Among the North Dakota hams who attended the Dakota Division Convention at Sioux Falls, So. Dak., were KBCNC, ESO, GRM, HDA, PZN, WBEOZ, DMJ, HVA, YCL and GWH, KBHDA came home with the second prize, and Eldico S.S.B. mobile transmitter, KBCNC took his Extra Class exam, and now holds an Extra Class amateur license. The North Dakota C.W. Net again is in session; meeting every Alon. Wed, and Fri, at 6:30 P.M. on 3670 kc. Don't torget to pass along your news items to me. I can't put them in QST unless I get them, Traffic: WBYCL 35, KBCNC 32, JLW 22, ADI 16, MHD 6, GRM

incesting every Mon. Wed, and Fri. at 6:30 r.m. on 3670 kc. Don't torget to pass along your news items to me, I can't put them in QST unless I get them. Traffic: WFYCL 35, K&CNC 32, JLW 22, AD1 16, MHD 6, GRM 5, WBIRN 3, K&CNC 32, JLW 22, AD1 16, MHD 6, GRM 5, WBIRN 3, K&CNC 32, JLW 22, AD1 16, MHD 6, GRM 5, WBIRN 3, K&CNC 32, JLW 22, AD1 16, MHD 6, GRM 5, WBIRN 3, K&CNC 32, JLW 22, AD1 16, MHD 6, GRM 5, SOUTH DAKOTA—SCM, Les Price, WBFLP—Asst. SCM: Gerald F. Lee, &YKY, SCM assistants: FKE and NEO, SECs: YOB and GDE, PAM: SCT, RM: GWS, SCM: Gerald F. Lee, &YKY, SCM assistants: FKE and NEO, SECs: YOB and GDE, PAM: SCT, RM: GWS, CRT, plus Sundays at 9:30 c.m. CST on 3870 kc. reports 33 sessions; QNI 795, high 34, low 7, average 24.09; QTC 74, high 5, low 0, average 2,24; informals 81, high 7, low 0, average 2,454. The nets need more outlets into Rapid City, Pierre, Yankton, Sioux Falls, Mitchell, Brookings, Huron and Redfield, The S, D, 40-Meter Noon Phone Net meets Mon, through Sat, at 12:15 CST on 7225 kc. and reports 24 sessions; QNI 350, high 23, low 9, average 14.58; QTC 109, high 17, low 1, average 4.54; intormals 27, high 3, low 0, average 1 plus. The S, D, C.W. Net meets Mon, Wed, and Fri. at 7:00 p.m. CST on 3645 kc, and reports 13 sessions; high 11, low 2, average 5.69; QTC 12, high 3, low 1, average about 1; informals 27, high 3, low 0, average 1 plus. The S, D, C.W. Net meets Mon, Wed, and Fri. at 7:00 p.m. CST on 3645 kc, and reports 13 sessions; high 11, low 2, average 5.69; QTC 12, high 3, low 1, average about 1; informals 4; sessions per station; AVD 6, K&BMQ 12. WTBHH 1, K&CWJ H, JBM 3, K&KLR 1, low 1, average about 1; informals 20, 0.240 and 50, 700 Mc, using a Globe Scott 680, a five-element beam 35 tt. high and an NC-98 with a FCV-1, K&CWJ H, JBM 13, K&GJX. Sioux Falls, is on 30,120, 50,240 and 50,700 Mc, using a Globe Scott Bob Schoening, &TKX, SEC: TUS, RMs; K&GJX, Sioux Falls, is on 50,120, 50,240 and 50,700 Mc, using a Globe Scott Bob Schoening, &TKX, SEC: TUS, RMs; K&GJA and K&GCN. PAMs:

as OBS and co-cellitor of the Minneapolis Radio Club paper. Two other anateurs just began their terms in the service. They are QDP, who left for San Francisco and duty with the Navy, and KøDNM, who left for Texus and his Air Force basic training. Before leaving, QDP completed his countries and sent in his QSL cards for the DXCC Award, MVH has returned to the Canal Zone. Look for him as KZ5CN, JVM was hospitalized for major surgery, QVQ and QVR have a new addition—a baby girl! KøKYK has a new NC-109 receiver, BWM has a double sideband rig on the air. KøLBC is operating 6 in Minneapolis and is enrolled at the University. KøGCN is attending McAllister College in St. Paul. KøGCS is attending college at Mankato, HKF has had an illustrated construction article published in Popular Electronics. KøJJE, from Medelia, got his General Class license and enjoys ragchewing on 75 meters. Three sta-Electronics. KØJJE, from Mcdelia, got his General Class license and enjoys ragchewing on 75 meters. Three stations made BPI, this month—KØDNM, KØKYK and KJZ. The St. Paul Radio Club got its new code class under way with 50 persons enrolled. Several amateurs from the Twin Cities and the Upper Midwest Trade Exposition, the first one held in this area. Traffic. (Sent.) KØDNM 628, IDV 294, WØKJZ 260, KØKYK 146, GCN 93, WØKLG 84, KØCYS 66, ORK 59, WØPET 57, KØJCF 48, WØKFN 47, KØEPT 40, WØCPX 36, KØMIJ 35, WØMIA 33, QVQ 25, UMX 21, QVR 18, OJG 17, KØMGT 16, WØALW 14, BEU 0 14, HEN 12, TCK 11, LST 10, DQL 9, EMZ 9, KØJZD 7, WØOJK 7, KØMNY 5, JJE 4, WØFGP 3, KØGKI 3, (June) WØKJZ 64.

DELTA DIVISION

ARKANSAS—SCM. Ulmon M. Goings, W5ZZY—SEC: K5CIR. PAM: DYL. RM: SZJ. The Osecola Amateur Club had a communications booth set up at the Mississippi County Fair and created a lot of interest through operating and traffic-handling. The portable emergency-nower generator and various gear was on display. The club at Fayetteville is very active and has code practice 5 days per week and theory one day. The Razorback Net meets nightly at 8:30 on 29.000 kc. The club at Paris is increasing in number. EC CEU (Continued on page 138)

HERE'S YOUR CHANCE

to get a



transmitter that:



B&W 5100-B TRANSMITTE CERTIFIED BY FCDA ITEM NO. T-32

- Covers All Bands from 80-10 Meters
- Permits VFO or Crystal Control on All Frequencies
- Provides Versatility for AM, CW and SSB with the 51SB-B
 - Features Built-in TVI Suppression
 - Has Components Conservatively Rated for Maximum Output
 - And . . . All at the Lowest Cost for Comparative Value



There isn't a transmitter on the market that gives you more versatility than the B&W 5100-B... regardless of price. In spite of superb performance, the 5100-B is as competitive in cost and often under many comparable units.

Designed for discriminating hams, the 5100-B is engineered to the highest degree by professionals. Layout and circuitry are skillfully designed to assure a minimum of harmonics and distortion.

As a basic for novice or oldtimer the 5100-B is perfect for future addition of SSB by plugging in a B&W 51SB-B. If you're ready for maximum power you can add the B&W L-1000-A Grounded

Grid Linear Amplifier. This addition will give you 1000 watts peak envelope SSB-875 watts CW and 375 watts linear AM phone.

Here's your chance to get on the air with a top-quality signal. Buy a B&W Model 5100-B transmitter today. If you want additional information, before you buy, see your favorite "ham" dealer or write the factory direct.

Complete assembly 5100-B, 51SB-B





Barker & Williamson, Inc.

Canal Street and Beaver Dam Road • Bristol, Penna.

OTHER B&W AMATEUR EQUIPMENT: Transmitters AM - CW - SSB • Single Sideband Generators • Single Sideband Receiving Adapters • Dip Meters • Match Masters • Frequency Multipliers • Low-Pass Filters • T-R Switches • R.F. Filament Chokes • Transmitting R.F. Plate Chokes • Audio Phase Shift Networks • Band Switching Pi-Networks • Cyclometer-type Counters • Antenna Co-axial Connectors • Baluns • Variable Capacitors • Fixed and Rotary Type Coils • Band Switching Turrets • Standard Inductor Materials • Miniductors • Complete line of Amateur Air-wound Plug-in Coils • Variable Plug-In Links • Faraday Shielded Links • Misc, Coil Mounting Assemblies • Misc, Frequency Marked Dial Plates • Misc, Knobs • Ceramic Jack and Plug Bars



Write us...get Henry's trade-in offer first . . . and save money!



Single Sideband at Its Very Best! Triple conversion HQ-170 • 20 monthly payment \$17.77. \$35.90 down. CASH PRICÉ \$359.00. Radio amateur's ideal for modern SSB reception in performance, tuning techniques, dependability. Clock timer \$10 extra.

HENRY HAS THESE HAMMARLUND ITEMS IN STOCK FOR IMMEDIATE SHIPMENT

HQ-110 RECEIVER .			\$249.00
HQ-160 RECEIVER .			379.00
HQ-100 RECEIVER .			189.00
MATCHING SPEAKER		٠	14.95
CLOCK TIMER		٠	10.00

Complete stock of all transmitters, receivers, antennas, rotators, towers, parts, accessories, equipment. Henry has ALL the new equipment first.

PRICES SUBJECT TO CHANGE TRADE — CASH — TERMS WRITE, WIRE, PHONE HENRY NOW

Send for FREE Catalog Butler 1, Missouri Phone 395

11240 West Olympic Los Angeles 64 GRanite 7-6701 reports 14 stations active in emergency drills, K5GRT has a new RME-4350 receiver. The club at Pine Bluff now meets at the AP&L Bldg, KGJ and K5VFX have appointed Asst. ECs for Sebastian Co. GUE is in college in Rolla, Mo. K5QYC is in college out of the State, ZZY built a new ham shack. We urge all Arkansas hams holding AREC appointments to check your certificates and send them in if endorsement is due, K5MAD and OYC (who are brothers) regently massed the Carlot and OYC (who are brothers) and OYC (who are brothers) and OYC (who and QYC (who are brothers) recently passed the General Class exam. Don't torget to support your local emergency and traffic nets. Traffic: W5BYJ 72, SZJ 62, K5HYD 43, W5CEU 23, ZZY 20, W7BED/5 7, W51AI 4, K5GRT 3, W5UED 3.

-SCM, Thomas J. Morgavi, W5FMO-LOUISIANA-LOUISIANA—SCM, Thomas J. Morgavi, W5FMO—K5ANN, of Crowley, has been selected to fill the position of EC in place of K5EAX, who passed away in August. K5ABD boasts a gas generator for emergency power. SPZ has been transferred back to New Orleans after a two-year tour of duty at Ft. Worth. A new radio club, the Ozone Belt Annateur Radio Club, has been formed at Slidell with 12 members and a 300-watt club transpitter acquired with supergraph and a 300-watt club transpitter acquired with supergraph and the complete with supergraph and the supergraph with the complete with supergraph and the supergraph with the complete with supergraph and the supergraph with the sty das been transferred facts to New Treatins after a two-year tour of duty at Ft. Worth. A new radio club, the Ozone Belt Amateur Radio Club, has been formed at Slidell with 12 members and a 300-watt club transmitter complete with emergency power. Officers are ANA, pres.; K5CVK, vice-pres.; FSA, secy,-treas. VSR reports that after two years in an apartment he is now in his own QTH and back on the air on 40-meter s.s.b. K5LVB put up a new beam and is working lots of DX. K5HIP now has a Viking H. MNQ, who retired in October after impleten years with NOPSI, is busy keeping skedis with LAN, RNS, Alars and any other net that will pass him traffic. K5LKC reports that a new club has been organized called the Ark-La-Tex Amateur Radio Club with K5LKC, pres.; K5EGD, vice-pres.; K5DZT secy.-treas.; K5PMD, act. chairman. New hams in Shreveport include K5SBF, who is running a Viking H; K5SFG, with an Elmae AF67; K5SJJ, running a very potent 2-watt mobile, and K5RKH with a Globe Scout. K6BBH is operating portable in Bossier City, K5EMJ is working on a portable rig. The Nitwit Net gathering was a huge success. CEZ is fighting grass and nets while working on converting a BC-625 for 6-meter use, A newsy letter was received from KTD. Martin has 22 states confirmed on 2 meters. His rig on 2 runs 250 watts. 4X150 final, 40-element beam (4 tenelement Yagis). The receiver is a 416B preamplifier to a 417-417A crystal converter. Traffic: W5CEZ 461, MXQ 94, K5LKC 24.

MISSISPIP—SOM, John Adrian Houston, sr., W5EHH—K5HVO, DLN and EEC displayed amateur radio enuipment at the Bolivar County Fair in September. K5HVO has been modulating with one 5514 burned out. He is changing over to 811a, K5QDJ, R8E, QDM and QXF recently dropped the "N" in their calls and are heard on 75- and 20-meter phone. GUU is State Army MARS director. He visits with A.F. MARS frequently on Mon. nights at Greenville A.F. B. EHH is in the process of building a new mobile in gand hopes to be working you fellows mobile soon. Traffic: W5TH 21, K5GCV 9, W5RIM 8.

**TENN

watt amplifier to be driven by his new DA.-40. Honorable mention goes to K4KYO for OEs reports and 5RCF for the BPL award, Traffic: W5RCF 787, W4PL 416, OGG 124, K4LLB 58, JNK 43, W4IGW 35, PFP 32, VJ 30, NHT 25, PAH 15, UIO 15, ZZ 15, K4KYO 13, W4VQE 12, DTI 10, RRV 10, CXY 8, K4KYO 4, W4IVJ 9 K4KYL 4, W4JVM 2.

GREAT LAKES DIVISION

KENTUCKY—SCM, Robert A. Thomason, W48UD—Asst. SCM: William C. Alcock, 4CDA. SEC: JSH. RM: K4AIS. PAMs: OGY and K4MMW. S.S.B. PAMs: NGN and K4HBF. V.H.F. PAM: K4LOA. Thanks to CDA, who has agreed to serve as Asst. SCM. Al will continue to publish the bulletin and act as my adviser. Everyone is certain to miss OGY who is leaving the State. He did an FB job on KPN. OGY reports NCS and linison stations are needed. BEI. W8LKA, K4QCR and SZA/4 are new members of the KPN. KSN has picked up with NGN, K4KYZ. EMR. HBF and BGP as NCS. K4LOA asks everyone to listen for KY6M Tue, and Thurs, at 1930 and Sun, at 0890 CST on 50,57 Me. Hanks says eastern v.h.f. activity is needed. Good luck to ELG, GTC and K4CSH, new ORSs. K4KIL, will be off the air for the (Continued on page 140)

Henry Guarantees You...

WORLD'S





on the NEW

EASIEST TERMS

90 days open account or 10% down, 20 months or more. We finance at a low 6%. Payment within 90 days cancels all interest. Compare terms and prove to yourself that you save money at Henry. Write today to start your 90-day open account.

PERSONAL SERVICE FAST DELIVERY

Your inquiries and orders handled same day. Write, phone or wire.

Big_ TRADE-IN

We want to trade and we trade big. Truly liberal allowances on your old equipment. Tell us what you want to trade. We also pay cash for used equipment.

A-1 Reconditioned Apparatus

Nearly all makes and models. Big savings! Ten day trial—90 day warranty. 90 day full trade back on new apparatus. Write for bulletin.

Collins 325-1 TRANSMITTER!



INTRODUCING COLLINS NEW S LINE

32S-1 Transmitter—3.5-29.7 mc. 175 watt PEP input on SSB; 160 watt on CW. Incorporates time-proved features of KWS-1, KWM-1 including Mechanical Filter-type sideband generation; stable, permeability-tuned VFO; crystal-controlled high frequency oscillator; RF inverse feedback for better linearity, and automatic load control for higher average talk power. 6%" H, 14½" W, 115%" D.

32S-1 Transmitter\$	590.00
516F-2 AC Power Supply	105.00
516E-1 12V DC Power Supply	262.00
75S-1 Receiver	495.00
312B-3 Speaker	27.50
312B-4 Speaker Console	185.00
75A-4 Receiver	695.00
KWM-1 Transceiver	820.00
KWS-1 Transmitter	2,095.00

Write, wire, phone or visit either store today.



READ THESE NEW HANDBOOKS!




The first and only complete handbook devoted to the very high frequency spectrum. 12 chapters . . 208 pages . . with brand new antenna facts. Moon reflection transmission data.

VHF HANDBOOK

by William I. Orr, W6\$AI and Herbert G. Johnson, W6QKI The VHF HANDBOOK covers in detail the generation, propagation, and reception of VHF signals. plus the construction and design of equipment and

Here it is! A radio handbook, written for the Novice and Technician radio ham! This book helps you with the code -helps you build your rigand gets you on the air!



NOVICE AND TECHNICIAN

HANDBOOK by William I. Orr, W6SAI Donald Stoner, W6TNS

The first radio text entirely devoted to the amateur newcomer! Covers transmitters, receivers, antennas in step-by-step, easy to follow instructions. Written so you can understand it! Get your copy!



Entirely devoted to the construction, adjustment and installation of rotary beam antennas! This book will make your antenna work! Eliminate guesswork in your new beam!

BEAM ANTENNA HANDBOOK

by William I. Orr, W6SAI

Complete and concise information about beam antennas. Dimensional charts, SWR data, and construction data on parasitic arrays for the 6, 10, 11, 15, 20 and 40 meter amateur bands! invaluable!

Now! This all new handbook covers the complete shortwave field for the SWL and ham!

BETTER SHORTWAVE RECEPTION



by William I. Orr, W6SAI

How to hunt DX! How to get verification cards! "Do-it-yourself" radio projects! How to buy a second hand receiver! DX tuning hints! Jam-packed with data! Order your now!

Please rush	HANDBOO copies of BOOK at copies of RECEPTION	VHF HAN per copy NOVICE A: K at \$2.85 BEAM A! \$2.70 per BETTER S N at \$2.85 (covers p	DBOOK ND TECHNICIAN 5 per copy NTENNA HAND- copy HORTWAVE i per copy acking, shipping
Name			Call
Street			
Clau			_State [] money order

winter, K4KIS has an SB-10 for his DX-100, K4BUB sent an FB OO report, K4KIN now is on s.s.b. MWX was the proud winner of the Drake receiver at the Lexington Hamfest, OGY is working on a mobile rig, SZL has entered Baptist Seminary at Louisville, Dan also is on s.s.b. K4QHZ made WAS in three months, K4OAH will be working for BPL in the coming months, JSH will be on 6 and 2 meters soon, KKG has a new HT-32 and a 75.4-4, K4HIQ has five new antennas, KKW's son Ralph has entered the Air Force and will be stationed in England, OES K4SPJ is building a 220 transceiver, Traffic: W4ZDB 284, K4AIS 123, W4GTC 93, SUD 87, OGY 77, K4CSH 69, OAH 69, W4RPF 68, K4MMIW 61, W4JCN 52, KKG 43, K4KIN 39, W4KRW 39, NGN 34, ELG 30, K4LHQ 24, HBF 20, KIS 18, W4MWX 17, CDA 13, K4KIL 10, W4YYT 10, K4BGP 7, W4HNI 7, JSH 7, K4KYZ 5, EMIR 4, HOE 3, W4SZB 3, SZL 3. winter, K4KIS has an SB-10 for his DX-100, K4BUB


KAKYZ 5, EMIR 4, HOE 3, W4SZB 3, SZL 3.

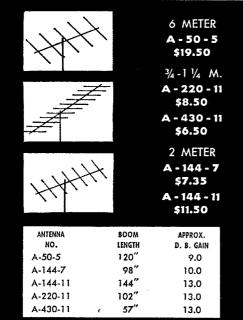
MICHIGAN—SCM, Thomas G. Mirchell, W8RAE—SEC: YAN, RMs: DAP, FWQ and OCC. New appointments during September included JXX as EC Macomb County; SLV as EC Livingston County, QQO managed to lead the pack with his traffic total despite being very active on a very busy TVI committee as well as heading up a growing AREC group. FX is working on 1920-vintage gear for the Ford and Michigan museums. That seems to explain why his car trunk was so loaded with antique components at the QMN pienic. SCS has a new Triband beam supported 60 feet in the air and has high plans for some winter operating now that the power company has cleaned up the noise from the high line constructed just after he bought the QTH. We have lost two good brothers who have moved to other parts of the country, Ex-SCM, DLZ, moved to the State of Washington and DJN moved to Florida. the State of Washington and DJN moved to Florida. Both of these fellows have contributed much to our Michigan activities and I'm sure that all of the gang join in wishing them both the best of luck at their new QTHs. The Motor City Radio Club has elected the following officers: QFM, pres.; SSO, vice-pres.; NBF, treas.; and CZP, secv. New officers of the Blossomland Amateur Radio Assn. are QQO, pres.; K9LAP, vice-pres.; QOT, secv.; L. Dettman, treas.; and IEV, act. mgr. The "Brass Pounders" (Pt. Huron) elected BDI, pres.; WMN, vice-pres.; AZC, secv.-treas.; and FWQ program chmn. BDWC visited the gang in Southwestern Michigan and gave a very interesting discourse on S.A.C. program chmn. BDWC visited the gang in Southwestern Michigan and gave a very interesting discourse on S.A.C. communications and operation. His comments were heard by two hundred hans from the Michiana Area at a meeting sponsored by the Heath Co. Radio Club. The Berrien County AREC units provided emergency communications in Hartford during a communications "blackout" resulting from a severe storm early in the month. Their mobile and fixed relay stations provided communications until commercial circuits were restored. Much was goined and preparedness paid of "Traffic." communications until commercial circuits were restored. Much was gained and preparedness paid off. Traffic: (Sept.) W8QQO 151, FWQ 146, OCC 111, FX 68, ILP 44, K8NAY 44, HVQ 26, W8YAN 24, DJN 23, JKX 20, WXO 16, AHV 15, VYG 13, K8CKD 12, W8NOH 11, K8ABW 8, W8FOV 8, SCW 7, AUD 2, EGI 2, HKT 2, (Aug.) W8SCW 10.

(Aug.) WSSCW 10.

OHIO—SCM, Wilson E. Weckel, WSAL—Asst. SCM:
J. C. Erickson, SDAE, SEC: UPB, RMs: DAE and
VTP, PAMs: HPP, HUX and HZJ, K8s HDO, KRD,
GVG, HSU and HRX received their General Class tickets, The Greater Cincinnati ARA's Stag Hamiest was
the largest yet with nearly 1100 amateurs attending,
KSECJ won the Central Electronics 100V and K4BQA
won the beam, tower and rotator, SPF, our Great Lakes
Division Director, and Carty, our SEC, were there,
Some of the Hamfest's highlights were a model aeroplane
show an antique suto show and the U.S. Marine Corns Some of the Hamfest's highlights were a model aeroplane show, an antique auto show and the U. S. Marine Corps Reserve Communications Unit demonstration of radiotele-type and field station vans, JDN went on the N.R.O.T.C. summer training cruise, K8CZJ is a freshman at Case Institute, The Ohio State Highway Patrol appealed to the Cuyahoga County AREC to turnish communications in Institute. The Ohio State Highway Patrol appealed to the Cuyahoga County AREC to furnish communications in the bunt for a lost child and AEU. LHX, QLB, QXG. TFW, K8, BVI, CDA, DHX, DJC, GJW and JHZ took part. Your SCM attended the Findlay Hamfest along with more than 250 amateurs and their families, CBT won the SC-401. The Springfield ARC's Q-5 tells us the members have a well-attended code class and furnished communications at a golf club fournament with BFP, DCJ, JRG, OKB and WXG taking part, CSA is now KIDXW. The Worthington High School Organization of Amateurs was formed with K8GUV, pres.; and ABM, RTF and TOO, advisors, and has a new DX-40 and an NC-483D in its club station. KNSs LAW, LBZ, LCQ, LEH, LEZ, KYO, MAF, MAG and MBC are new hams, The Kenton ARC had a weiner roast and has started a General code class, K8EKG is attending U, of Akron, Ohio Valley ARA's Ether Waves reports UOD is the proud papa of a baby girl, EZF has a new three-element Triband beam and plans are being made for another Dxpedition. Toledo's Shack Gossip names OTK as its "Ham of the Month," and reports that K8GIW vaca-(Continued on page 142)







Ask your Distributor for Cushcraft Products **621 Hayward Street** rat Manchester, N. H.

cloned in Mussachusetts, K8HL vacationed in Kansas and SDZ is in the Air Force, K8JMF is in a hospital and it would be nice if you would write to him at Box 672, Stow, Ohio, I know the "King Fish" would appreciate the letters or cards or get into the "King Fish Nets" on 7275 kg, at 1000 EST or 7085 kg, at 2200 EST, The on 7275 kg, at 1000 EST or 7085 kg, at 2200 EST. The Lake Geauga RC held a hidden transmitter hunt, Winnersweite RBC and UXB with IMH, SZU, HAE, GQO, SSI, CFX, SRU, RCG and QLJ taking part, K8COI received WAS (Worked All Sadlers) and POOS certificates, GFE has a new quad, UPH is on s.s.b. with an HT-32, IBX received the DUF-1 award, Clermont County ARC held its Annual Picnic, IGE has a new Viking Ranger, YGR worked KX6, UC2 and UA9, FDR and AL received the WConn Award and shore the honor of being the rein its Annual Picnic, IGE has a new Viking Ranger. YGR worked KX6, UC2 and UA9, FDR and AL received the W-Conn. Award and share the honor of being the first W88 to receive it, GFE and UPH made BPL in September. New appointments in September are OPA, K8DHJ and K8DKW as OOs and K8BIJT as OES, IMW has a kawn-mower mobile on 6 meters. AQ vacationed touring the West, BUM vacationed a month in W6- and W7-Land, GUP has a new Johnson 300, K8BYC has a new 10-meter beam, OHP was married and is mobile, WNM is back on 2 meters. The Canton ARC and the Massillon ARC held a joint picnic with 42 anateurs and their families attending, K8DHJ won a JT30 mike, K8EJN also won a mike and OJW won a Conelrad receiver. Traffic: (Sept.) W8UPH 1156, AMH 241, (FFE 183, DAE 118, VTP 118, HXB 88, OPU 81, LT 71, QLJ 64, AL 48, K8ELJ 48, W8IBX 31, RO 27, K8HDJ 24, W8AAU 17, WE 12, K8DIZ 10, W8HPP'8 10, UCW 10, K8HDO 9, W8HZJ 9, YGR 8, BEW 7, QCU 5, K8DY 4, HEJ 4, HYJ 4, W8IMB 4, QIE 4, WYS 4, HYJ 3, STR 3, WTO 3, BLS 2, WAB 1, (Aug.) W8QLJ 195.

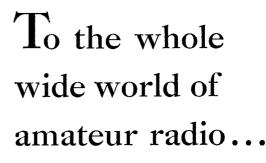
HUDSON DIVISION

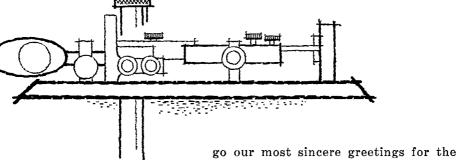
HUDSON DIVISION

EASTERN NEW YORK—SCAI, George W. Tracy, W2EFU—SEC: W2KGC. RM: W2PHX, PAMs: W2IJG and W2NOC. Section nets: NYS on 3615 kc. at 1900, NYSPTEN on 3925 kc. at 1800, 1PN on 3980 kc, at 1530, ESS on 3590 kc, at 1800, ENY (emerg.) on 29,490 and 145,35 Mc. Fri, at 2100, MHT (Novice) on 3716 kc. Sai, rt 1300. Congrats to W2PHX wno was married Sept. 27. Dick has moved from Yonkers to New City with plenty of antenna room. New appointments: K2CVG and K2ZLX as OESs, Endorsed: W2NGC as SEC. The Pelham H.S. Club, K2OXR, is on the air with 50 watts and a Super-Pro with long wire. The Albany Club held Old Timers Nite Sept. 26, WV2AKK will be more active with the new HQ-110, homework permitting, K2EDII worked for the Bureau of Standards in Colorado during the summer, Jon is now attending Swarthmore College, K2YFI says the new cubical quad has exceeted his expectations. A new Novice in Westmere is WV2AZP, Net certificates for NYSPTEN were issued to W2FVP, K2-YZI and K2ZAU. The RPI Club, W2SZ, is active with traffic-handling and RACES Command Net activities, His many friends in E.N.Y. mourned the passing of W2SJV, former SCAI of W.N.Y. Schneetady Co, EC W2WWK retires from G.E. this fall, Frank says Florida in winter and Scota summers will keep him busy. W2GTI looked up hams while in Dallas early in September. The Schenectady Club held a very successful auction at its Oct, 6 meeting. We wonder if the newer clubs are not overlooking the promotional possibilities offered by a simple news sheet. It's relatively inexpensive and keeps overlooking the promotional possibilities offered by a simple news sheet. It's relatively inexpensive and keeps

overlooking the promotional possibilities offered by a simple news sheet. It's relatively inexpensive and keeps your members informed and interested in your club. Try it. Traffic: (Sept.) K2UTV 275, K2VTD 191, K2-YZI 147, K2VTW 61, W2EFU 52, K2UYK 52, W2ATA 46, K2QJL 31, W2SZ 23, WV2AKK 22, K2LKI 11, K2RKY 10, W2FVP 9, K2CKG 6, K2HJX 4, K2ZAU 3, (Aug.) W2PHX 95, K2QJL 34, K2RKY 11, NEW YORK CITY AND LONG ISLAND—SCM, Harry J. Dannals, W2TUK—SEC: W2ADO, RM: W2-WFL, PAM: W2OBW, V.H.F. PAM: K2EQH, Section nets: NLI, 3630 kc, nightly at 1930 EST and Sat, and Sun, at 1915 EST, NYC-LIPN, 2008 kc, Mon, through Sat, from 1730 to 1830 EST, NYC-LI AREC, 3008 kc, Sun, at 1730 EST, V.H.F. Traffic Net, 145.8 Mc, Mon, through month by W2KEB, W2JGY and K2PTS, the latter two on originations plus deliveries. Congratulations to K2-PTS, who joined the BPL ranks for the first time with his fine effort, K2QBW received his WAC and WBE certificates, K2LCM earned a CP-20 certificate, W2IVA, W2PF's son, returned to M.I.T. for his senior year. The U.H.F. Club of Jamaica, working as W2DYM/2 from Staten Island, contacted W3VIR on 432 Mc, A new son has joined the family at K2RJO, K2AAW increased his mobile power to 25 watts and is enjoying better contacts, K2QZS completed a new 2-meter receiver. A new "J" antenna is in use at W2FHA, W2IGH is on the air with a DN-100 and an SX-101, W2JCA vacationed in VELand. W2MDM added panoramic equipment to the shack, K2OEG needs only North Dakota to complete (Continued on page 144)







W2NRE K6KII K9KGI W5ZNM W6HV W9CXL W9IDI W6MEG W6VNG W9JMD W8MTZ W9NTI W8NPO W9PXL W9BAQ W9OYX

K9CLH

W9URS

W2LAL

W9BBC

holiday season and our very best wishes for a wonderful year. Good QSO's... Good DX...and Good Fellowship to all.

... from the Mallory Ham Shack—and the entire staff of P. R. Mallory & Co. Inc.

P. R. MALLORY & CO. Inc.
P. O. Box 1558
INDIANAPOLIS 6, INDIANA





Your favorite ham and his favorite magazine can be kept together through a Gift Subscription.

QST is always informative, and always welcome. A membership-subscription will remind him, twelve times each year, of your thoughtfulness.



QST and ARRL Membership \$4 \$4.25 in Canada, \$5 elsewhere

THE AMERICAN RADIO RELAY LEAGUE, INC. West Hartford 7, Connecticut his WAS, W2AEE is using a 6N2 with Tecraft converters, K2KJV is handling traffic on 40-meter phone with a Globe Scout. W2LYH has built crystal-controlled converters for 10, 15 and 20 meters. W2RQG is moving to Orlando, Fla. New officers of the Chammade HSRC are K2TIM, pres.; K2DTJ, vice-pres.; P. Conway, seey.; and KN2EXG, treas. The club station, W2JTZ, uses a 75A-4 and a 300-watt rig with separate rigs tor Novices and Technicians, K2SVY is active on 6 meters with a TBS-50 and an 8-38E with a Tecraft converter. K2QGA dropped the "N." The Levittown ARC visited W1AW and League Headquarters in mobile caravan style. A new member of the club is WY2AQE, known professionally as Jackie Jay, a TV and club concedian, K2YIG is on the air from his new QTH m stony Brook, W2PRU is trying s.s.b. New officers of the Stuyvesant HSRC, W2CLE, are K2RDP, pres.; K2UMT, vice-pres.; and KN2KVL, seey. The club returned to the air with an HT-9 and an NC-98. New officers of the Long Island 6-Meter Emergency Net ace K2VIX, net control, with K2HBS and K2IKL as alternates; K2RMA, act, mgr.; K2YBW, asst. act. mgr. K2DZA is the net's bulletin station and W2ACH acts as technical advisor. W2OBU is on the air with a new DX-100B. The W-Conn Award has been earned by K2RNV on c.w. and K2MHY on phone. W2TUK and W5ZRA/2 added a 75A-4 and a kw. linear to their shack. With the ice and snow once again with us, all mobileers are urged to use extra conton in driving. If your news item or traffic total has not appeared in this column, it will be included next month. tion in driving. If your news item or traffic total has not tion in divining. If your news item or traine total has not appeared in this column, it will be included next month. Your SCM was called to Norfolk Va., on business for six weeks and this column was written on a week-end flight home. Traffic: (Sept.) W2KEB 3584, W2JGV 357, K2QBW 331, K2PTS 186, W2VDT 163, K2DEM 129, K2-KJV 92, W2DUS 72, K2LCM 23, W2EC 10, W2OBU 10, W2FF 10, K2RKL 9, K2RJO 7, K2AAW 6, K2TSE 6, W2HU 5, K2MEM 4, K2QZS 4, (Aug.) W2AEE 47, (July) W2AEE 32, (June) W2AEE 90.

MIDWEST DIVISION

IOWA—SCM, Russell B, Marquis, WøBDR—The Des Moines Amateur Radio Assa. was host at the Midwest Division Convention Oct. 4 & 5, Mr. Dosland, ARRL President, and Mr. Huntoon, ARRL Asst. General Manager, were featured speakers. NWX, Midwest Division Director, sponsored the program for the Central Iowa Club meeting. General A. Najera, XEHH, was featured speaker, KøMMZ received an ORS appointment. Renewals: BLH and BQJ as ORSs and JDV as OBS. The Cedar Rapids Club held a hamiest Sept. 7 with 568 registered guests. The Bedford Club held a picnic Sept. 14 with 56 hams registered, The Creston Club and the Great Lakes Club also held their picnics the same day. UJC vacationed in the New England States. KøHC visited the State of Washington, KøKQD and his OM, of Alamosa. Colo., visited several lowa hams, including BDR. The Northeast Iowa Radio Club had a station set up at the Dairy Cattle Congress in Waterloo under the call DVL and made BPL. KøELY, formerly W9FJR and Iowa SOM, has joined Silent Keys. KøBPR has a new SX-101. MYJ is slated to join the armed services. KNB-RHI and RHH are new Novices in Belle Plaine. QVZ passed the General Class exam. Traffic: (Sept.) WøSCA 1603. BDR 1524. I.GG 876, PZO 702, KøCLS 364. WØGXQ 270. DVL 185, NYX 131, QVA 113, KØMMZ 94, WØGXQ 270, DVL 185, NYX 131, QVA 113, KØMMZ 94, WØGXQ 270, DVL 185, NYX 131, QVA 113, KØMMZ 94, WØGXQ 18, KØGXM 33, WØWBK 31. VWF 18, BLH 14, UTD 14, KØBXB 12, KMO 19, WØGXBUJ, 910, KØGQQ 9, GXP 96, WØFDM 8, LSF 8, MEL 8, KØGU 7, WØPTL 7, KØDPT 6, HRD 6, JMA 6, LKE 6, WØHHO 6, VDV 6, EEG 5, UIZ 5, RBT 4, EDQ 4, FMZ 4, KØHTQ 4, HIC 4, WØHH 4, KØJGM 3, MFX 3, WØPHT 3, CYL 2, COD 1. (Aug.) WØNGS 261.

KANSAS—SCM, Earl N. Johnston. WØICV—SEC: PAH, RM: QGG, PAM: LEW, V.H.F. PAM: ZJB. The Wheat Belt Radio Club's Annual Picnic held in September was attended by over 100 persons, 39 of whom were icensed, Some mighty nice prizes were given, such as a Vibroplex bug, won by UOL; a Q Multiplier, by SYZ and a Reflectometer, by KDW. KøELU won the "Worked Most Club Members" award

Now "Top-of-the-Hill" Performance with the only



Radio amateurs designed and built this versatile VHF converter. Specifically designed to extend the range of any communications receiver through the 6, 2 and 1½ meter amateur bands.

The VHF 126 is an independent receiver

with its own power supply utilizing the low-frequency IF stages and audio of your present receiver. Simple to install, it requires no circuit modification to select either VHF or standard communication ranges.

Here's Why You get "Top-of-the-Hill" Performance

- Extends effective usefulness of any receiver to 225 megacycles
- Performance equals that of costly astronomy receivers
- Dual Conversion eliminates images
- Dual-speed tuning: 1 to 1,75 to 1
- Heavy, steel cabinet
- Complete shielding reduces spurious radiation below FCC requirements

Range: 48.4 to 54.2 MC; 143.4 to 149.2 MC; 219.4 to 225.2 MC.
Noise Figure: 50 MC—2.5 db; 144 MC—4.0 db; 220 MC

Noise Figure: 50 MC—2.5 db; 144 MC—4.0 db; 220 MC—6.0 db.
Calibration: Direct, MC subdivided in 100 KC divisions.

Panel Controls: Antenna changeover switch, band selector, tuning control, line switch.

Dimensions: 161/2" wide, 10" deep, 10" high. Weight: 32 pounds.

YOURS NOW FOR THE FINEST VHF RECEPTION. \$239, Amateur Net!

GET THE FACTS about RME equipment—built by Hams, for Hams. Write Dept. Q812 for Bulletin 244. See your RME-Electro-Voice Dealer.



RADIO MANUFACTURING ENGINEERS, Inc.

Division of Electro-Voice, Inc., Buchanan, Michigan

A NEW CONCEPT- Hi-Power VHF LINEARS for 6 or 2 meters

Watts DC Input: 600 on SSB-CW-FM; 250 on AM-PM

 New BROADBAND untuned input circuit uses 6-watt drive for 600-watt input; for 50-70 ohms. . New output circuit gives approximately 20 db more harmonic suppression than any other in common use while

matching antenna impedances between 25 and 300 ohms. • New built-in TR switch uses gain and selectivity of output tuned circuit; has approximately 10 db gain, with one 12BH7A tube.



Excellent stability; No parasitics; TVI suppressed. Bypassed RF final in shielded compartment. Designed to work with 600A, 200A, Gonset Communicators, etc.

· Built-in heavy-duty power supply furnishes 700 watts; excellent static and dynamic regulation. . Forced-air cooled PL4D21A in class AB2; up to 60% efficient. • 6 db switchable attenuator for AM-PM (tune for max, input and output...just switch in attenuator). • 3-position meter reads: (1) RF drive voltage input (tune exciter for max, input); (2) Final plate current (shows do input to final); (3) instantaneous RF amps output (tune for max. output into antenna).

Special frequencies available on request.

Choice of grey table model (141/x101/x83/4 in.) or grey of black rack models, Ship. wt. 50 lbs.

L600M or L200M ... tentative amateur net \$289.95

Six Meter Transmitting Converter



A new heterodyne unit ideal for any low powered 14 to 18mc transmitter or exciter such as 20A, 10B, DX20, DX35, etc. Uses a 6U8 operating as 36mc crystal controlled oscillator amplifier and has an OA2 voltage regulator. A 6360 linear mixer amplifier in the output is tunable between 49 and 55 mc. Low impedance input of

approximately 60 ohms; delivers up to 10 watts RMS output into any low impedance load between 25 and 100 ohms. Powered by separate power supply or in some cases by transmitter or exciter such as 20A or 10B. Requires 300 volts at 100 ma dc, 150 volts negative bias and 6.3 volts at 1.5 amp filament. Size only 5x7x7 inches.

Model 600A Complete, less Power Supply......\$49.95 Model PR 600A Power Supply for above 39.95 Model 600A-PR Complete with Power Supply 87.50

LA-400 Series Linears-75 thru 10 meters LA-400-C Kit, complete for assembly.....only \$149.95 LA-400-B, same unit wired and tested....... 199.95

·V-F-O-MATIC Frequency Control 8020 for 75A-2, -3, -4 Collins receivers.......\$129.95 8010 for KWS-1 75 thru 15 179.95

High Power RF Choke-Model 160-6 Max. rating of 5000 volts dc at 2.5 amps. Inductance 162 uh at 1 kc. Operates on all amateur bands, 160 thru 6 meters. Each\$3.50

Also chokes custom designed to your requirements.

See your distributor or write:

P & H ELECTRONICS, INC.

424 Columbia, Lafayette, Ind.

BLI 473, FNS 292, QGG 128, IFR 118, K6IRL 114, W6FHT 62, ABJ 54, UOL 49, K6KMZ 44, W6SAF 37, K6BIX 36, W6SYZ 33, K6EFL 27, W6UTO 23, LEW 19, TTG 17, ORB 15, K6OCU 12, W6FDJ 10, VUI 9, LOW 1. MISSOURI—SCM, James W. Hooker, W6EP—Net reports: (Aug.) MEN; 9 sessions reported; QNI 314, QTC 82; NCSs, OVY 2, VPQ 1, IZN 1, OHC 4, OMM 1, (Sept.) MEN; 12 sessions: QNI 379, QTC 98; NCSs, BUL 2, OMM 3, OHC 4, VPQ 3, MON; 52 sessions: QNI 234, QTC 167; NCSs, OUD 40, GBJ 5, RTW 4, PME 2, K6ONK 1, CPL enjoyed a three-week vacation on the Gulf of Mexico. UXT has a Communicator on 2 meters with a 54-tt, tower and 5-over-5 beam, K6HHG has a new 10-meter beam. Three new Novices in West Plains are KN6S QKJ, QKK and QKM, K6KOB has a new WRL 755-A v.f.o. KN6RIN received an OES appointment, K6HPH bought an SX-28 after receiving his General Class license in August, KA made good use of interior contractors. new WRL 755-A v.f.o. KNØRIN received an OES appointment. KØLPH bought an SX-28 after receiving his Geteral Class license in August. KA made good use of his sideswiper with GEP's mobile on 80-meter c.w. while traveling to the Midwest Division Convention. KØONK is manager of the Handycaper Net, which meets on 7280 kc. at 0800 Mon., Wed. and Fri. and 0900 on Sat. HARC News states that 35.5 per cent of the hams in the Greater Kansas City Area have K calls. There are 23 sets of "twin calls" in the area. PME was the reporting representative of MON at the Midwest Division Convention. Your SCM was pleased to renew acquaintance with PME, SBY, SQB, GXP, NNM, KA, OIV, MNW, PMU, IGU and TBI at the convention. To the others of the Missouri gang, please excuse my memory and lax bookkeeping in not being able to list your calls. Traffic: (Sept.). WØCPF 517, KØONK 192, WØUXT 182, ARO 162, OUD 127, VPQ 104, KØIHIG 92, KBD 90, WØKIK ST, BVL 53, RTW 52, GBJ 38, BUL 13, KØIHY 12, CFY 6, WØKA 2, WAP 2, GEP 1, KØKOB 1, (Aug.) NEBRASKA—SCM, Charles E. MeNeel, WØEXP—

12 CFY 6, W6KA 2, WAP 2, GEP 1, K6KOB 1. (Aug.) K6CFY 3.

KEBRASKA—SCM, Charles E. Mencel, W6EXP—Your SCM attended the very fine Midwest Division Convention at Des Moines. The boys in Eastern Nebraska are doing a fine job on 10 meters, both mobile and fixed, for emergency work and c.d. The Western Nebraska Net report for September is QNI 576, QTC 76. This net operates on 3850 kc, daily at 0700 and all who can are mitted to take part, NIK is NC. The Nebraska 75-Meter Emergency Net, on 3933 kc, daily at 1230 CST, reports QNI 477, QTC 40. As of Sept. 1 there were 31 stations on roll call. The Nebraska SS Net started off to a good start with 11 members and QNI 196, QTC 69. The Nebraska C.W. Net, on 3525 kc, daily at 1900 CST, reports QNI 255, QTC 75. The Nebraska Morning Phone Net, on 3980 kc, at 1730 daily with K6DGW as NC, reports QNI 614, QTC 168. The North Platte Pienic was held Sept. 21 with a good attendance and a good time reported by all. The Wheat Belt Club and the North Platte Club held a joint meeting in McCook on Sept. 12. Trailic: W6MLAO 150, K6JW 100, BDF 66, MQC 66, W6ZJF 58, ZWG 57, NIK 50, KUA 43, OKO 41, FTQ 36, BOQ 23, KDW 23, ZOUI 21, OCU 17, K6HKI 16, W6EGQ 10, SPK 8, URC 8, QKR 7, HOP 6, K6KOK 6, W6PUT 6, VZJ 6, MTI 5, VEA 5, VGH 5, KLB 4, ZWF 3, AFG 2, K6ELU 2, KJP 1.

NEW ENGLAND DIVISION

CONNECTICUT—SCM, Victor L, Crawford, W1TYQ—SEC: EOR. RM: KYQ. H.F. PAM: YBH. V.H.F. PAM: FHP. Trailie nets: CPN. Mon.-Sat. 1800, Sun. 1000 on 3880 kc.; CN, Mon.-Sat. 1800 and 2130 on 3640 kc.; CVN. Mon., Wed. and Fri. 2030 on 145.98 Mc.: CTN. Sun. 0900 on 3640 kc. KYQ advises that CN handled 325 messages, including 62 on the second session during 26 sessions in September, KIBML's stacked "halos" attracted a lot of attention at the Providence Convention. KICKZ has 16 states on 6 meters using a Communicator III and a three-element beam. YBH reports that CPN handled 215 messages during 30 sessions with an average daily attendance of 27. High QNI goes to KIBEN, KIAQB, WIFHP, WIDAV, KIACC, WIVIY, WIMWB and KIAQE. FEA is busy with school work, LIG and PTS handled an emergency call from a KT to New Haven. OAX has moved to New Mexico. YOL has a new tower. FHP reports that CVN handled 20 messages during 12 sessions with an average of 7 stations per session. MIHF and KIBWJ appeared on HIHR's "Ham Shack" program over WILL RWS has moved to New Jersey. WHL advises that the Monday 6-Meter Net handled 20 messages during 5 sessions with an average of 18 stations per session. OPB is DXing on 15 meters. SFH entered the armed services, TYQ made 1031 QSOs while operating HV1CN. ZTT is an announcer at WPOP. Twenty members of the CQ ARC attended the Provincence Convention. KICRQ received the first W-Conn Award using only 6 and 2 meters, Nearly 100 hams attended a hamfest in Bethlehem Sept. 28. KIEEW won the 2-meter transmitter hunt and K1AOX won on 10 meters. KLK was presented with the W-Conn Award by the Meriden Jaycees Sept. 22. OBR has a new home-

Telrex "Beamed-Power" Arrays-World renowned for performance, excellence and value! The end result of constant striving for perfection, in the little things as well as the big.

Teirex "Beamed-Power" Arraysthe choice of discriminating communication engineers . . . those who require outstanding performance. material and workmanshipspecify Telrex Antennas.

Truly—America's finest low-cost communication antenna systems!

TELREX LABS

M.D. Excolino

President and Chief Engineer

W 2 B D S



I-BAND" ARRAY

The Standard of Comparison

3 Element, 7 db on 10 Meters; 2 Element, 5.5 db on 15 Meters; 2 Element, 5.5 db on 20 Meters; Capacity, 3 KW, 100% AM

By actual on the air comparisons, has out-performed so-called 3 element tribanders! NO-COMPROMISE, full size "Tri-Band" array precision tuned and matched to provide hi-performance, clean uni-directional pattern on 10, 15 and 20 meters.

Easy to follow fool-proof calibration chart supplied. Antenna easily assembled (approx. 1 hour) to the frequency of your choice for outstanding "Tri-Band" performance, without fuss, bother or formulas!

SPECIFICATIONS:

- Exclusive Telrex full size, full performance, 10, 15 and 20 meter "Tri-Band" dipole. Gain 5.5 db on 15 and 20 meter; 7 db on 10 meters.

- 7 Spars of the state of the sta
- 2" OD x 14 ft., 2 piece heavy wall, 2 piece alum. boom, precision drilled.
- Large diameter (.058 wall) special alloy, taperswaged elements, for minimum wind drag and excep-tional strength to weight ratio.
- Stainless steel electrical hardware.
- "Cycolac" element Heavy-duty insulators.
- Universal heavy-duty steel gusset plate with wide strap mounting —no flimsy U-bolt affair.

Fifty-three pounds of educated aluminum, with no coils, condensers or coaxial couplings to break down or deteriorate!


Communication Systems from \$5.95 to \$12,000. Write for catalog.



"Originators and Manufacturers of the World's Finest Communication Antennas''

ASBURY PARK 42, NEW JERSEY • Telephone: PRospect 5-7252

HAM FAMILY



All licensed . . . All League Members!

WHAT? Sixteen bucks yearly dues, and three unneeded copies of QST kicking around?

NOT AT ALL! Dad pays the regular \$4 rate, and a copy of QST comes to him each month. The rest of his ham family pay only \$1 a year each, have full League privileges, can run for office and vote in League elections, but they don't have to pay for extra copies of QST.

IF YOU are part of a ham family, why not slip in an extra dollar for each other ham in your clan next time you renew your League membership?

QST and ARRL Membership \$4 (additional Family Members, \$1)* \$4.25 in Canada, \$5 Elsewhere

THE AMERICAN
RADIO RELAY LEAGUE
WEST HARTFORD 7, CONNECTICUT

* U.S. or Canadian licensees at same address

made mobile transmitter and converter on 10 meters, 31FA is attending Taft school in Watertown, KIBHM passed the General Class exam. KIBEB is pleased with his new VR keying system on the DX-100, NVB and EWK work at WICC. New appointments: KLK as OBS; CDM and KHJF as OOS. APA renewed his ORS and OPS appointments. Reports received: OES from KIBML, KICKZ, FVV, GTG, HQM, KLK, LGE, MWB and VWP; OO from KIAAE, KIAJJ, KIBEB, CDM, GIX, MBX and MWB, Traffic; (Sept.) KIAQB 528, BEN 356, WIYBH 284, KYQ 230, AW 220, ULY 116, TYQ 88, OfM 72, EFW 68, NJM 66, FYF 61, GVK 57, FHP 47, KLK 45, LV 37, MWB 36, RFJ 36, KIAQE 29, WIOBR 29, VIY 29, MDB 23, DHP 22, BDI 18, CUH 17, KIACC 16, WIGIX 16, AVS 12, CUH 12, KIBEB 9, WIEJH 9, KIBML 6, CKZ 5, AAE 4, WIHAT 4, ORP 4, YBI 4, KIAJJ 1, (Aug.) WIEFW 90.

MAINE—Acting SCM, Charles F. Landor, W1QJA—SEC: QJA. PAM: VYA. V.H.F. PAM: JMN, RM: EFR. Tradic nets: The Sea Guil Net meets on 3940 kc, Mon.—Sat. at 1700, the Pine Tree Net on 3596 kc, Mon.—Fri. at 1900, the Barnyard Net on 3506 kc, Mon.—Fri. at 1900, the Barnyard Net on 3506 kc, Mon.—Fri. at 1900, the Barnyard Net on 3506 kc, Mon.—Fri. at 1900, the Barnyard Net on 3506 kc, Mon.—Fri. at 1900, the Barnyard Net on 3506 kc, Mon.—Fri. at 1900, the Barnyard Net on 3506 kc, Mon.—Fri. at 1900, the Barnyard Net on 3506 kc, Mon.—Fri. at 1900, the Barnyard Net on 1900, 12K is using a Viking Valiant and an NC-173 receiver in his new set-up. QHII has a new Apache transmitter, HHC is constructing his new studio "Z." The Hoss Traders Net is back in full swing Sun, at 1700 with K1AKO at the controls, Any who desire AREC information or forms, give a call or drop a line to QJA, RSC is back on 75 meters and is keeping Bar Harbor on the nirvaves again. VYA, our PAM, is back on the mend, C.d. activity is increasing with the cooler weather. It is with the deepest and succerst regret that we announce losing our capable and honored SCM, John Fearon, to W6-Land. The mantle of gloom shared by old-timers and Novices alike is only lifted by the complimentary messages on the nets and in QSOs that are being paid LKP for the quiet and masterful way in which he carried out his assignments, John was always there in a pinch and it was a rare occasion when he failed to be on the nets to handle the lion's share of traffic. We hope Glendale, Calif., appreciates and profits by his presence as much as the Maine section has, Send John a card and we may hear him on with a W6 annex. All NCSs will lave his address, Best luck, John, Traffic: W1GPY 122, LKP 104, QJA 60, CEV 52, UDD 51, FV 50, K1DPM 20, DWQ 14, W1ZK 13, BX 12, K1BX1 10, W1HYD 8, K1BYE 6, W1OTQ 5, K1BAY 3.

Traffic: WIGPY 122. LKP 104. QJA 60. CEV 52. UDD 51. FV 50. K1DPM 20. DWQ 14. WILX 13. BN 12. KIBXI 10. WIHYD 8, KIBYE 6. WIOTQ 5, KIBAY 3.

EASTERN MASSACHUSETTS—SCM, Frank L. Baker, jr., WIALP—New appointments: KICXN as OPS. EUJ as OES. BL. our State Radio Officer, has moved to Sudbury. Eastern Mass. was well represented at the Convention at Providence. The Merrimac Valley ARC is sponsoring a Mass. State QSO Party on Dec. 13-14. MUD has over 1000 QSOs on 2 meters. QKC is on 75 meters, KIHFQ is in Lynn. KIEKE is on 10 meters. JQA, K1GQZ, WTF and NMU are on 2 meters. Newcomers are welcome to check into our nets: Eastern Mass. C.W. Net on 3660 kc, at 1700 each day. The Federation of Eastern Mass. Clubs met at JQ's QTH. The South Shore Club held a tweeting. RGW has 198 countries and worked 2KH on RTTY. Don Wilson, 72 years young, is awaiting his KN1 call. The QRA had Mr. Roberts, of National Co., give a talk on receivers. DGN's son is KN1IRB on 7 Mc. KN1IHRN is new in Posboro. KICEH is on 80-40-meter c.w. ETH has a 15-meter vertical. NTK has a Valiant and is working DX. DBY, LDT, UBC, KIBNA and KZB helped out in a hunt for a lost plane. KIBUR has a 65-ft. tower and a Triband beam. BW is all antennas and quad crazy. IGH moved to Milton, K1BBU is hot on 10-meter DX, UKO has a new dipole for 75 meters and a Heath-kit power and s.w.r. bridge. ADR. EC and RO, has a large active group for c.d. GYAI is his Asst. RO, KiBYL has a new 50-watt rig. New calls in the New Bedford Area: KNILQD has a Globe Scout on 80. KNIHID has General on 40 meters. WU has the masts up and is putting up a Sterba curtain. KIAH is portable in Providence. KYC got his HR-5 fixed for 10-15 meters. NJL joined the Waltham ARA. The 6-Meter Crosshand Net is going fine. says AWA, KNIINZ is new in Quincy. AJU/6 was here for a visit, KNIHQP is no 80 meters in Newton. DEL is in the Navy and across the pond. ORV now is in Arlington. ERN has his General Class in the Newton. DEL is in the Framingham Club had a talk by WV on DX. The T-9 Club met at GGV's QTH,

Twas the night after an ELDICO Christmas. . .

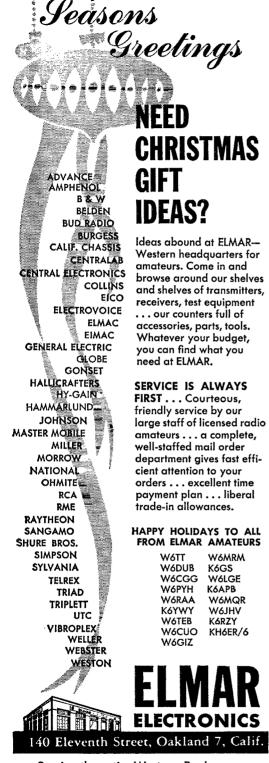


For further information see your dealer, or write ELDICO direct.



29-01 BORDEN AVENUE, LONG ISLAND CITY, NEW YORK

A Division of Radio Engineering Laboratories, Inc.



Serving the entire Western Region...
Alaska.., and the Pacific Area

the Barnstable Oscillator was received. Sector 2-D's new 2-meter frequency is 147,325 kc. This is the old Sector 1-B with headquarters at Stoughton. NVV and ZXZ are heard on 2 meters. NF got his Sputnik No. 1 QSL card. EUJ is building a crystal converter for 432 Mc. KBN will be on 220 and 432 Mc. LMU's OBS and OES appointments were endorsed. CGU is working on a new house. PIW has TBS on 10 meters. GEF is working on his 1 kw. LUW moved to Boxboro. UG is going to New Orleans in his boat, UH has a new ground plane on 10 meters. LMU is trying s.g modulation 10 meters. AHE/1 was at York Beach, Me., in the V.H.E. Contest. Traffic: (Sept.) WIEMG 431, UKO 381, AWA 261, EAE 121, KIDGI 54, DIO 53, WIAUQ 47, MIX 35, KBN 31, KIDGG 8, WITY 8, WU 8, KIAHI 6, DEY 6, WIKYG 6, UE 6, NJL 5, AHP 4, EUJ 4, ALP 2, DTB 2, SMIO 1. (Aug.) WIAWA 342, HGN 96, KIDGI 41, WIEPE 16, ATX 12, JBD 9, UE 8, AHP 6, DTB 2, SMO 2.

MASSACHUSETTS OSO PARTY

December 13 and 14

The Merrimack Valley Amateur Radio Club announces a Massachusetts QSO party in which all amateurs are invited to participate. Details follow.

1) The contest begins at 6 P.M. EST December 13 and ends at 11:59 P.M. EST December 14. 2) Suggested congregating frequencies are 3660, 3870, 7080, 7260 and 14:100 kc. 3) The same station may be worked for additional credit on more than one band. Phone and c.w. are considered separate contests. Stations may enter both but must submit separate entries. 4) General calls: "CQ MASS." Massachusetts c.w. stations identify themselves by signing "de MASS (call) K." Phones say "Massachusetts calling," 5) Contact information: Mass. stations send QSO number, RS or RST and county. Others send number of QSO, RS or RST and state, province or country. 6) Scoring: Each completed contact counts five points. Non-Mass. amateurs will multiply by the number of Mass. counties worked; Mass. stations will multiply by total number of states, provinces and countries worked, Multiply this total by 1.5 if input power remains under 150 watts at all times. 7) Certificates will be issued to the two highest-scoring stations in each state, province, country and county in Massachusetts. 8) Logs must show the date, time, emission, and power input as well as the required contact information. 9) Contest logs should be submitted to Contest Chairman W1HKA, c/o MVARC, Box 21, Lawrence, Mass. postmarked not later than December 31, 1958.

21, Lawrence, Mass. postmarked not later than December 31, 1958.

The Worked All Massachusetts Counties certificate (p. 62, September QST) will be issued to those who succeed in working all 14 counties during the contest, regardless of the type of emission used.

WESTERN MASSACHUSETTS—SCMI, Osborne R. McKeraghan, WiHRV—RM: BVR. PAM: MNG. Net times are West Mass, C.W. Net at 1900 EST and the Mass, Phone Net at 1800 EST on 3870 kc. ORS appointments have been endorsed for EOB, DGL, DZV, FZY and KGJ. The Hampden County Assn. held an auction at its September meeting and had a swell turnout with a lot of fine gear changing hands. The Radio Club at the University of Mass. now has over 15 members and is growing. The station is well set up with a 75A-1 receiver, a Collins exciter with push-pull 813s final running 300 watts and a 6-meter rig and beam antenna. DGA reports a new high-voltage power supply completed and ready to run a 8-meter rig but school work at Lowell Tech. keeps him pretty busy. ZPB has been awarded a net certificate for IRN and reports a very active radio club at Mount Hermon School with 25 members and regular code and theory classes. EOB has upped his countries-worked total to 212 and has a new three-element beam. The Podunk Radio Club had a bangup time at the Providence Convention, going as a group dressed as farmers. RFU reports inaking 18 contacts in 11 sections on 220 Mc., during the September V.H.F. Contest, Your SCM, HRV, will complete his current term in November. I wish to thank all the section members for their fine cooperation and assistance. I have fully enjoyed the many fine contacts and friends made during the past four years, I am sure that your cooperation with our new SCM, DGL, will be greatly appreciated, (Continued on page 152)



ANY CITIZEN CAN SECURE A LICENSE

without examination or code test by filling out form 505 (packed with each transceiver) and forwarding to the F.C.C.

MEETS ALL F.C.C. REQUIREMENTS . . .

MAXIMUM FINAL INPUT 5 WATTS. FULL AM MODULATION. .005% CRYSTAL TOLERANCE. CRYSTAL CONTROLLED TRANSMITTER ON ANY ONE CHANNEL.

PLUS . . .

DOUBLE CONVERSION SUPERHET RECEIVER. 115V AC OPERATION, ALSO AVAILABLE FOR 6 OR 12V DC OPERATION. FULL 2 WATT LOW DISTORTION AUDIO OUTPUT, COVERS ALL CHANNELS.

COMPLETE . . .

International Crystal Mfg. Co. INC.

18:N. LEE . OKLAHOMA CITY, OKLA.



THE ONLY CONVERTER FOR AMATEUR RECEPTION ON NEW 12 VOLT AUTO RADIOS ===

because Model ATC-1 is self-powered (3 penlight batteries, shelf life expectancy) and does not require a power supply. Its own power supply guarantees frequency stability-voltage fluctuations in car's electrical system will not affect it.

Simple to connect—one connection to antenna, other to receiver antenna input; only $4\frac{3}{4}$ " x $3\frac{1}{4}$ " x $4\frac{1}{6}$ " — 30 ounces—small and light enough to be carried easily, mounted in any convenient spot in car; adaptable to any receiver-receives AM, CW and SSB on the 80, 40, 20, 15 and 10 meter amateur bands; the answer to mobile SSB listening—built in BFO plus a high degree of stability make the tuning of SSB, DSB, or CW signals a pleasure; provided with outstanding selectivity on AM phone by the modified "Q" multiplier circuit. Model ATC-1, \$79.50

> See your Electric Parts Distributor for full information on Transistor complement, Diode clamp protection, Controls, Sensitivity, etc., or write Button Browne Advertising



7900 Pendleton Pike, Indianapolis 26, Ind.

Traffic: W1UEQ 987. KGJ 150, DGL 119, DZV 72, BVR 65, EOB 40, CAU 38, TAY 26, ZPB 24, AGM 13, OSK 10, DGA 9, DAJ 7, FZY 6.

65, EOB 40, CAU 38, TAY 26, ZPB 21, AGM 13, OSK 10, DGA 9, DAJ 7, FZY 6,

NEW HAMPSHIRE—SCM, John A. Knapp, W1ALJ—SEC: BXU. RMs: COC and KIBCS. PAM: CDX. V.H.F. PAM: TA. The GSPN Pienic held Sept, 28 at KVG's QTH, Mirror Lake, was a most enjoyable event with approximately 80 m attendance. The Concord Brasspounders, OC, held an outing at Sunapee State Park Sept. 14. Approximately 85. including members and their families, attended, FTZ was selected MARS operator of the month for July, tor which be received a certificate in recognition of outstanding contribution in the 1st Army MARS program. JNC and ALJ attended the Hudson Division Convention at Albany Oct. 11 and 12. K1BCS was guest steaker at the Franklin Rotary Club Sept, 16. His subject: "What Amateur Radio Means To Your Community." EVN reports interesting experiments with aluminum drainpipe antennas, Your SCM attended the New England Division Convention at Providence. Congrats to your new SCM, RMH, Good luck, Bob. My heartiest thanks to all for your splendid cooperation and assistance during my term as SCM, Season's Greetings to one and all. Traffic: (Sept.) K1BCS 295, C1F 88, W1HKA 80, QGU 67, MOI 35, KVG 24, EVN 15, ALJ 12, ENM 6, (Aug.) W1HKA 58.

RHODE ISLAND—SCM, Mrs. June R. Burkett, WIVYC SECA. BMR, PMM, EVCS CMC, CROSS.

295. CIF 88, WIHKA 80, QGU 67, MOI 35, KVG 24, EVN 15, AIJ 12, ENM 6, (Aug.) WIHKA 58.

RHODE ISLAND—SCM, Mrs. June R. Burkett, WIVXC—SEC: PAZ. PAMs: KCS and YRC. RMs: BBN and BTV. GZA has been appointed EC for Warwick KIABR and KICRN are new OESs. Congratulations to UHE, who recently had successful contacts with Virginia and Pennsylvania on 432 Mc. The East Providence Amateur Radio Assu. (EPARA) held its annual election Oct. 10. Officers are OLO, pres.; PPN. vice-pres.; LCP, secy.; HLY treas.; and KIBDN, act. mgr. The BVARC sponsored a Fox Hunt on 10 and 6 meters on Oct. 5 and the trophy awards went to DOR and KHCS. KIGGF passed his General Class exam in September. KIINS is active on 40 meters. You can earn a "Worked PRA certificate" by presenting a log showing contact with 25 PRA members to YLB or CJT. This award became effective for all contacts after Oct. 7, 1958, DDD has a new cubical quad for 20 meters and is running 850 watts on a.m. The Johnny Cake Net (Wed., 2030 on 50.7 Mc., LSP mgr.) averaged about 15 stations per session in September. CMII has received his 30-wp.m. Code Proficiency certificate and is waiting for his 35. The RIN (1900 on 3540 kc.) is in full session and welcomes new members. Traffic: WIYAP 88, YRC 50, TGD 25, CMII 23, LSP 20, WED 10.

bers, Traffic: WIYAP 88, YRC 50, TGD 25, CMII 23, LSP 20, WED 10.

VERMONT—SCM, Mrs, Ann L. Chandler, WIOAK—SEC: EIB, RM: KIBGC, PAM: ZYZ, KIBOL is a new OPS, Following are GMN's net controls Mon, through Sat., respectively: KIBCS, ZYZ, ZEW, VSA, HRG and EIB, EXZ is enjoying a BC-312N receiver on 59 Mc, BXT, net manager of the 7-Mc, Mike Farad Net, reported traffic of 323 for September. A civil defense RACES meeting was held Oct. 5 at Montpelier to devise ways and means to better the RACES network. Keep an eye out for marine radio operator TLP/MM, who is operating on 21 Mc, from somewhere in the Pacific, ZEW has a new GPR-90, Congrats to KIBVH on the new YL harmonic! KIAUE now possesses both General and 1st-class commercial radiotelephone heenses, KNHCB is enjoying his new Q-multiplier, KNHKI is attending St. John's Seminary in Brighton, Mass, New BARC officers are TBG, pres.; WPI, trens.; KNHCZ, clerk; VSA, QQN and NLO, trustees, KNIGKL got married, KICRF is being hospitalized at the Vet's Hospital in St. Johnsbury, KICCR is mobile with a Gonset Triband. The following members of the Mike and Key Club of Middlebury are going v.h.f. on 144 Mc.; EIB, EIC, HFS and TFB, A statewide v.h.f. emergency network is much needed, K6KVY (ex-MLJ from Barre) operates 14 through 28 Mc, Traffice, WIOAK 202, BXT 130, ZEW 90, KRV 61, K1BGC 25, W1AD 23, HRG 19, UWS 19, TXY 11, K1BOL 7, See page 154 for announcement of the 7th Vermont QSO Party.

NORTHWESTERN DIVISION

ALASKA—SCM, Eugene N. Berato, KLTDZ—BMZ was very active on phone in September. AWR also was active with 243 contacts. 23 s.s.b. CDF reports 10 meters opened up north of the Arctic Circle on Sept. 10 with CMI and CDF active. CMI, CDF and CQL now have phone relaying arrangements to the different dew line sites. CQL will move to KP4-Land soon, BLL, AUV, COT and CAT are hot on RTTY, AMV is joining the 6-meter boys this winter. CDG has moved outside. The Eskimo Amateur Radio Society (EARS) has elected CNW, pres.; CTE, admn. vice-


Froehliche Weihnachten

BUONE FESTE NATALIZIE

KALA HRESTUCIENA

All Over the World . . . they're DX-ing MERRY CHRISTMAS with

OSMOPHONE



THE FIRST DUAL CHANNEL BILATERAL TRANSCEIVER

 Operates on 10, 11, 15, 20, 40 and 80 meter

Felix Navidåd

Cledelia Jul

- Transmits or receives SSB (upper or lower), single sideband with carrier (AM) or C.W.
- Peak-Null "Q" Multiplier. Ameteur Net Frice \$79950
- Receiver Sensitivity: 1 Micro-volt @ 6 db S/N ratio.
- Single 6146 output. Built-in VOX and QT.
- 40 db suppression.

Power Supply #P35

\$13950

- Meter Indication for R.F. output, final Grid or Plate current and receiver signal strength.
- Dimensions 17" wide x 12" high x 15" deep.
- 3.1 kc mechanical filter for transmission and reception.
- Dual speed tuning knobs with ratios of 20:1 and 100:1 over a 600 kc band spread.

See the COSMOPHONE 35 at your distributor For additional information and dealer nearest you, write Dept. Q12

COSMOS IN RIES, INC.

31-28 QUEENS BOULEVARD, LONG ISLAND CITY, N.Y.



- Perfect for portable, fixed or mobile operation
- Operates on 115V. A.C., 6 or 12V. D.C.
- Features transistorized, built-in power supply

TRANSMITTER

- Crystal controlled
- Up to 4 crystals can be switch selected
- Fifth switch position permits external VFO operation

RECEIVER

- Double conversion superheterodyne with quartz crystal controlled second oscillator
- Offers outstanding selectivity and high image rejection



- Gives extra output for bigger signals
- Complete coverage of 80, 40, 20, 15, 11, 10 meter bands
- Rated conservatively at maximum legal input.

5795

SEND FOR FREE HALLICRAFTERS FOLDER

DeMombro

RADIO SUPPLY COMPANY, INC.
1095 Commonwealth Avenue, Boston 15, Mass.
Warcester, Mass. Providence, R. I. Manchester, N. H. Brockton, Mass. Lawrence, Mass. Keene, N. H. All with TELETYPE CONNECTION to MAIN STORE BETTER STILL, COME IN - PLENTY OF PARKING SPACE

SEVENTH VERMONT OSO PARTY

December 12-14

The Tri-County Amateur Radio Club of Brat-tleboro, Vermont, announces the 7th Vermont QSO Party and invites all radio amateurs to par-ticipate. Vermonters are urged to work as many

ticipate. Vermonters are urged to work as many out-of-state stations as possible, so that interested amateurs can earn credit toward WAS, WANE and W-VT awards. Here are the details:
(1) Time: 48-hour week-end period from 6 P.M. EST Friday, December 12, to 6 P.M. EST Sunday, December 14.
(2) No time limit and no power restrictions.
(3) Scoring: Vermont stations: one point per contact and multiply total by the number of states, U. S. Possessions. Canadian provinces and foreign countries worked. Outside stations: five points for each Vermont station worked and multiply total by the number of counties in Vermont worked.

multiply total by the number of counties in Vermont worked.

(4) Credit for contacts with the same station on another band will be given in order to promote more activity on the higher bands.

(5) A certificate will be awarded to the highest-scoring station in each state, U. S. Possesion, Canadian province and foreign country, and to the highest-scoring station in each Vermont county. In addition, a W-VT certificate will be sent to any station working 13 of Vermont's 14 counties, provided the station has not previously been issued this award. Party logs showing required data will be accepted in lieu of QSLs.

(6) Approximate frequencies: 3520, 3855.

(6) Approximate frequencies: 3520, 3855, 7050, 7240, 14,100, 14,240, 28,100, 28,550 kc. and the 50 and 144 Mc. bands. Use as many bands

and 144 Mc. bands. Use as many bands as possible.

(7) General call: "CQ VT." Vermont c.w. amateurs should identify themselves by signing "de VT (call) K." Phones say, "Vermont calling."

(8) Contact information required: Vermont stations send number of QSO, RST or RS and county. All others send number of QSO, RST or RS report, and state, possession, province or country.

(9) Logs and scores must be postmarked not later than February 1, 1959, and sent to Tri-County Amateur Radio Club, c/o Harold Bover, WIDAQ, 10 Stewart Place, Brattleboro, Ver-

Vermont Novices are urged to get into the fray. Also, amateurs in Bennington, Essex, Lamoille and Grand Isle Counties, please plan to be active. Everyone interested, mark your calendars now so you won't forget. Good luck!


pres.; BRU, tech. vice-pres.; CRB, secy.; CQZ, treas. The EARS is on Fort Richardson. BHE and PIV have moved outside and plan to take on a foreign assignment. W4RCM/KL7 is a new ORS in the Fairbanks Area. CUQ is on s.s.b. The Anchorage Amateur Radio Club had a successful equipment auction with a good turnout although the weather was bad, Traffic: (Sept.) KL7BJD 138, AWR 28, CDF 23, BMZ 17, BLL 5, CRE 3, CEJ 2. (Aug.) KGIDT 583.

IDAHO—SCM, Rev. Francis A. Peterson, W7RKI—Congratulations to JHY on being elected NCS and Net Manager for the FARM Net. Thanks to the fine job done by past officers. Reports were quite scarce this month. Did YOU send one in for your area? ZRC has moved to Weiser. VQC is working a lot of DX as well as handling the University traffic. The Pocatello Club got a bunch of surplus receivers from RACES and is hooking them up. CDA's XYL is now K7GCE. The Pocatello GGV Net handles traffic on 75 meters each morning at 8:15. While on vacation GCO crossed the corners of Nevada. Utah, and Arizona in contact with K4GLF and sent him three QSLs for his WAS. Director CPY visited the Pocatello Club meeting in October. WBK has moved to Rexburg. Check your neighboring hams to see if they belong to RACES and ARRL Traffic: W7VQC 33, EEQ 27.

MONTANA—SCM, Vernon L, Phillips, W7NPV/WXI ... SEC: KUH. PAM: EOI. RM: KGJ. The Montana Phone Net meets Mon.-Wed.-Fri. at 1800 MST on 3910 kc, OHH has a new baby boy. K7CCZ has a new baby girl. ED travelled in Europe and attended the World's Fair in Brussels. FDH/LWR is in Beirut, Lebanon, as field engineer for RCA. K7EWZ, ex-8ARO, is a new call at Plains. UZN is going to school at Tucson, Ariz. K7BFF moved from Plentywood to (Continued on page 156)

"HAM-M" BY CDR

America's most popular ham antenna rotor



Preferred because:

EXTRA HEAVY-DUTY

Holds heaviest commercial arrays — ice-proof, wind-proof, moisture-proof!

WON'T DRIFT

Provides 3500 in.-Ib. resistance to lateral thrust.

EASIEST TO INSTALL

It's complete! Mounts on shaft or flat on plate in 30-minutes.

control cabinet: Pin-point calibrated in 5° units. Needle operates without activating rotor. Built for 8-wire cable.

ROTOR MECHANISM streamlined to resist moisture, "icelock." Actually stronger than your antenna itself. 98 ball bearings for smooth action. Positive brake ends drift.



YOU CAN'T AFFORD LESS! WHY PAY MORE? In only a few months the new CDR "Ham-M" Rotor has become the "pet" of hams from Coast to Coast. Costs less than rotors that won't give you any better performance, won't hold heavier antennae, won't give you any more resistance to the elements. It's the complete rotational system—no extras to buy. At your distributor's: only \$119.50!



EXCLUSIVE OFFER: CDR "CALL-LETTERS" JEWELRY FREE! Handsome rhodium-finish tiebar and key chain, both with your call-letters engraved FREE with your purchase of the "HAM-M". Both bear amateur radio emblem. Just examine the "HAM-M" and get both for only \$3.60 (tax included) a \$7.20 value for half price. See your CDR distributor for details.





RADIO, INC.

1759 E. COLORADO PASADENA, CALIFORNIA

Mor Complete Line of Ham Gear"

Rock Springs, Wyo. FTO built a new ham shack and is back on the air from his home station after an absence of 3½ years, ENO has a new SX-101, YLZ has a new 75A-4 and a KWS-1, KTBND and K7CZQ have a new Apache, ZCO has a new Apache, K7AZH got two deer with a bow and arrow, New officers of the Central Montana Radio Club are HFZ, pres.; FTO and WSE, vice-pres.; QYA, seey.-tress.; and NXZ, training officer, New officers of the Harlo Radio Club are K7AZH, pres.; YTG, vice-pres.; TGM, seey.-treas.; and NPV, act. mgr. Traffic: K7BYC 61, EWZ 31, W7SFK 17, EKB 11, DEO 9, K7BYO 5, BON 3, W7CQC 3, NPV 3, K7DVZ 2, W7EWR 1.

31. WYSFK 17. EKB 11. DEO 9. K7BVO 5, BON 3, WTCQC 3, NPV 3, K7DVZ 2, WTEWR 1.

OREGON—SCM. Hubert R. McNally, W7JDX—Things are picking up on OSN with three new members, BDI¹, ZB and K7AZB, OSN is looking for a liaison station on OEN, someone who can work c.w. and contact OSN for traffic K7ABX is quite active in the Tillamook Area with a nice station layout. PQJ is back at the old stand as OO with a fine report, YKT finally come up for air, Hope you will become active again. Dave, WNV has a new 55-tt, vertical for all bands and should be making a lot of noise soon. GWB still is very active on 6 meters with AREC and RACES. RACES has been issuing some new gear around Portland for c.d. work and several of the gang have new mobile outlits, including GLZ. The C.D. Net meets regularly each Sun, at 1900. The Council of Radio Clubs in Portland is making plans for a National Convention in 1962 which will contorm to the building of the new ER Center in Portland; also plans are being worked on for a meeting place for all ham clubs. The Columbia River V.H.F. Society has been formed with RGS as pres, and GLZ as secy. This is a 6-meter club with quite a few members and is showing a good form of activity. A good score was made from the top of Mt. Scott in the V.H.F. Contest, Your SCM would like news from phone members as nothing was received for the month of September, Traffic: W.T.LT 87, Z.F.H 56, AJN 29, BDU 28, BVH 28, OMO 24, ALG 19.

WASHINGTON—SCM, Robert B, Thurston, W7FGY-New officers of the Casacile Radio Club of Everett.

northing was received for the month of September, Traifie: WTLT 87, ZFH 56, AJN 29, BDU 28, BVH 28, OMO 24, ALG 19.

WASHINGTON—SCAI, Robert B. Thurston, WYPGY New officers of the Cascade Radio Club of Everett are DKV, pres.; PTX, vice-pres.; BLS, treas.; PRY, seey.; BLX, EIK, PSY, CSK and PZC, trustees, KNTGCK is a new Novice from the Seattle Area. The Washington Amateur Radio Traffic System's (WARTS) new net time is 1800 PST Mon, through Sat. (3970 kc.). Ex-W7CJO now is signing KL7CVI. NMF is building mobile for a new car. HDT is mighty happy with the new HRO-60. ETD is planning a new cubicle quad for 15 meters. HLC now is located near Medical Lake. LVB is basek from vacation and sporting a new Rauger, BXH lost his antenna in a wind storm. CWN is thinking of going on 6 meters and also hopes to get mobile in the car for 10 meters. FIX reports his activity is mostly with MARS and PANN with lots of listening. GSP is working on an all-band transmitter. EQU reports five drills were held in the Spokane Area during the month. JEY is very QRL teaching. AIB says his new tower, beam and rotator are already for assembly when he comes back from vacation. WNTEML now is General Class. K7FAL turned in his Technician's ticket on General Class. K7DEK has a new Viking Ranger. WTLHIL is on 2-meter s,s.b. ETX joined the ranks of Silent Keys Sept. 4. FD now is working for the Seattle Radio Supply. BA is slacking off on traffic. New or renewed appointments went to AVM as EC. GSP and JWE as OPSs, FQD as ORS. YFO holds skeds with his son, who is KR6IO on Okinawa. WNTBFI has a new 40-fit tower. NNF has a new Johnson 500. HNT. ex-MARS operator from K7FAE, now is stationed in Spain and planning on a DX-pedition. The North Seattle Amateur Radio Club now meets in new quarters at Shearwater Community Hall. ROH is moving to Centralia AMC. VKZ and ZEQ joined the Navy, HLMI moved to Utah. PN has a new receiver. PGY is building a new converter with AFSK for 2-meter RTTY. Olicers of the Lower Yakima Valley Radio Amateurs. Inc., are ACA, pres.:

PACIFIC DIVISION


NEVADA—SCM, C. A. Rhines, W7VIU—SEC: W7JU, Glad to be your new SCM and hope to meet many of you in person and on the air. I want to get a Nevada State Net going and would like to hear from all interested with suggestions. The latest (Continued on page 158) NEVADA-SCM,



SINGLE SIDEBAND MINIATURIZED 50 WATT TRANSMITTER

TRANSMITTER
41/8"×11-1/8"×71/4"

Mode | SBT-for fixed or Mobile Use



Coverage: 3.8-4.0, 7.1-7.3, 14.1-14.3, 21.200-21.400, 28.5-28.7 MC.

Calibration: VFO Calibrated, 0-200 Kc (add to frequency shown on band switch).

Filter: Uses a Mechanical Filter for Long Term Maximum Suppression of Unwanted Sideband.

Emission: Upper or Lower Sideband. CW-AM (SSB with Carrier Added).

STREAMLINE DESIGN PROVES MONTHS OF MORROW RESEARCH Mike ž ž input ĭ 29.7 29.7 Pi net 9.2 9,2 9 MC Pre-Bal. Mech. Mixer-Final output 1F Àmp. Mixer Mixer Filter 455KC Driver 12BY7 circuit 50-70 Amp. 6AU6 Mod. Amp. 6146 2 ٥ ٥ 6BE6 Diodes 12ÂU7 AHAA Ohms (3045 KC) (3955 KC) Upper (10 M 19% MC) (15 M 12.25 MC) (20 M 23.3 MC) (40 M 16.3 MC) (75 M 13.0 MC) VFO Hetero 455KC VOX Lower side-Antidyne Xtal Xtal Amp. Trip 12AT7 Cathode 1/2 12AU7 Osc band Osc's followe 6C4 Xtal Revr 4 ⊸ To VOX Relαy

- Change bands, set drive and peak final, null carrier in about 30 seconds.
- Excellent voice-operated control system (VOX). Anti-trip of new, improved design, plus push-to-talk.
- Semi-automatic loading when changing bands
 —designed for 50-70 ohms.
- Antenna (VOX) relay built in.

- By changing plugs in the universal power supply unit, the SBT operates as an exciter at about 10 watts output, or as a barefoot transmitter at about 50 watts output.
- Controls grouped for ease of operation.
- Same cabinet dimensions as MB6 and MB565: 41/8" x 117/8" x 71/4".
- Plug-in connections for easy removal from car.

NEW

12-Volt DC, 115-Volt AC, Universal Power Supply Unit designed especially for the SBT Transmitter includes complete set of power cables for either home or mobile use.

AVAILABLE IN FEBRUARY, 1959.....NET

,^{\$}349⁵⁰


FOR FURTHER INFORMATION on the SBT Transmitter, see your dealer or write to:

MORROW

radio manufacturing company

P. O. Box 1627

Salem, Oregon





32S-1 TRANSMITTER

175 Watts PEP Input • 80 through 10 meters 175 Watts PEP Input • 80 Inrough to meters
10 db RF Feedback
Automatic Load Control • Upper and Lower SSB, CW
6%" H, 141/2" W, 12" D



75S-1 RECEIVER

Sensitivity — 1 uv for 10 db S/N Upper and Lower SSB, AM, CW Broad Position for AM Crystal Calibrator
2.1 (furnished) and .5 kc Mechanical Filter
67%" H, 141/2" W, 115%" D

Net Price..... \$495.00



30S-1 LINEAR AMPLIFIER

(Coming Soon) Maximum legal power on SSB 1 kw input on CW ALC voltage fed back to 32S-1 or KWM-1 RF feedback for excellent

Self contained unit, with power supply in lower part of floor mounted cabinet.

Complete line of all Collins equipment and accessories. Trade-ins, time payment plan. Place your order now for early delivery.

GENESEE RADIO & PARTS CO., INC. 2550 Delaware Ave. — Phone DE 9661 144 Genesee St. — Phone CL 1970 BUFFALO, N. Y.

NIAGARA RADIO & PARTS CO. 1412 Main St., NIAGARA FALLS, N. Y.

Call Book shows 377 licensees in Nevada. How many are ARRL? We have 28 AREC members and could use more. We need ECs. Write if interested, Address me at Box 1025, Elko, JU still is holding weekly 144-Mc, skeds with the Coast. KOI has a new vertical. UPS may be transferred to Wendover, PEW transferred to Reno. VIU received the W-Conn Award, is awaiting DXCC, is back on RN6 and is on TCC handling traffic. K7ARV is having antenna troubles. AHA joined the ARRL and has an all-band trap doublet. EBJ moved from Reno to Elko and soon will be married. Get your reports in by the 4th so I can be married. Get your reports in by the 4th so 1 can have some news for this column. Look me up at 810 Front St. in Elko. Traffic: W7VIU 121.

have some news for this column. Look me up at \$10 Front St. in Elko. Traffic: WTVIU 121.

SANTA CLARA VALLEY—SCM, G. Donald Eberlein, W6YHM—Asst. SCM: Roy E. Pinkham, W6BPT. SEC: W6NVO. PAM: W6ZLO. RM: K6PQH. Your SCM would like to thank all of you who have been so good about reporting regularly. His special thanks go to W6BPT, who so capably prepared this column each month as Asst. SCM and kept things going during our numerous periods of absence; to W6NVO, who so faithfully carried the SEC load with a perfect report record to Headquarters; and to outgoing RM W6QMIO, whose unselfish efforts brought new life to NCN and have made it one of the outstanding NTS section nets in the West. It has been a real privilege and pleasure to work and serve with you all. With an eye to the future, here's a doff of the lat to your new SCM, K6DYX, and every good wish to him for a successful term. Anyone interested in high-speed traffic skeds will find K6GZ, K6DYX and K6GES on 3750 kc, nightly at 1930 PST. W6QMO reports a successful campaign to raise a Braille mill for K6YBV. K6VII is constructing a flying spot scanner and holding traffic skeds with KG6AAY, K6TNM is back on 6 meters with an 829-B transmitter and a Filter King converter. K6LEE and K6MPN are sporting SX-101s, EC W6DEF reports c.d. base stations W6WWJ and K6GEWY. New appointments: K6PQH as RM; K6OSX as OPS; K6PQG as ORS, Renewals K6ALH as OO; W6QIE as EC. ARRL Asst. Gen. Mgr. John Hunton discussed the coming Geneva Conference at the Oct. 13 SCCARA meeting. Traffic: (Sept.) K6DYX 443, K6GZ 404, W6PLG 225, W6QMO 226, W6BPT 153, K6HCV6 129, W6FFF 84, K6PQH 82, K6PQG 76, W6FON 73, W6YBV 59, W6DEF 39, W6YHM 39, W6AIT 30, W6OII 18, K6CYJ 17, W6ZLO 6, (Aug.) W6OII 53, K6CHY 37.

W6FON 73, W6YBV 59, W6DEF 39, W6YHM 39, W6AIT 30, W6OII 18, K6VJI 17, W6ZLO 6, (Aug.) W6OII 53, K6CHY 37.

EAST BAY—SCM, B. W. Southwell, W6OJW—Asst, SCM: Mary E. Lorenz, W6PIR, SEC: W6CAN, ECs: W6LGW, W6ZZF, W6IUZ, K6EDN, K6JNW and K6QZG, K6TKL is the new Assistant EC of the Hayward Area. W6ASJ is busy with RTTY bulletins, K6IGN, the Richmond High School club station, has 5 operators. K6IDMW has a new Central Electronics 10B and is on NCN and RN6, W6AKB is back from vacation and working DX. W6OJW is getting close to DXCC. K6GK is building a power pack and an antenna for the 2-meter rig. K6DMI is checking in on MARS, K6QHC scored 68,930 in the W/VE Test and now has a DX score of 128/64, W6BKR has 30 states out of 40 contacts. W6FAR skeds his brother W3CU once a week for family news. WV6AFF received his General Class ticket. W6VCG gave an illustrated lecture on diodes and transistors to the E. Bay RC. K6ZWD made the General Class exam, K6PQH is the new manager of NCN. W6SWP has been discharged from Oak Knoll Hospital. W6PIR is newly married. WA6CAM is a new General Class licensee. K6RPZ has a new KWS-1, K6JAY is mobiling. K6KWX is selling the station and moving to Idaho. K6IRB has a new S-53 and a ground plane. K6AQ has his modified BC-1068 perking on 2 meters. W6IEH bought a 6-meter converter at the MDARC auction. W6OHR won September's MDARC hidden transmitter hunt. K6KYT is operating at ON4UB, Worlds Fair Station in Brussels. K6LES, K6LLM and K6TNA are back at Cal. Poly School. W6CMG now has 94 for DXCC. K6JPR has worked KH6, ZL, KR6 and VK on RTTY. K6OGT is building a new rig. W6IIF talked on the HARC about Secopes. W6SWY has a new Triband beam. The XYL of K6YAF is recovering nicely from a nato accident. W6KEK now has a DX score of 215/205. K6RZR is NCS on the Silverado Six Shooters Net. W6WLW is on s.s.b. on 20 meters with a kw. and skeds C6OFF nightly. I wish to take this opportunity to wish you all a Merry Christmas and a Happy New Year. Good hunting! Traffic: (Sept.) K6GK 240, K6DMI 40, K6DMW 47.

(Contin



TWO-WAY RADIO

communications equipment

VHF-FM FOR:

MOBILE AIRCRAFT MARINE MOTORCYCLE PORTABLE RASE

VHF-AM FOR:

AIRPORT VEHICLES GROUND STATIONS POINT-TO-POINT

VHF

ANTENNAS
REMOTE CONTROLS
ACCESSORIES



COMCO'S ALL NEW

"580 FLEETCOM"

VHF-FM MOBILE RADIO

FEATURES

★ HIGH PERFORMANCE... meets "split channel" technical requirements, all FCC and FCDA requirements.

★ FULL POWER OUTPUT . . . 35 Watts in 25-50 Mcs. 25 Watts in 144-174 Mcs.

★ BUILT-IN RELIABILITY...Preproduction Models field tested in 5 states and 3 foreign countries before starting production.

★ SMALL AND LIGHT WEIGHT...Chassis in case 13"x9%"x5½". Control-power Supply-Speaker case 5"x5"x3%". Complete Mobile installations 24 lbs.

*EASY TO INSTALL . . . "Two-unit" package so small most installations are under dash.

★ LOW COST...Complete mobile package


\$398 f.o.b. factory

★ EFFICIENT... Transistor power supply gives high efficiency. Total standby drain 5.25 amp.

★INTÉRCHANGEABLE CHASSIS
. . . Mobile transmitter-receiver chassis instantly interchangeable with base stations in simplex systems.

The new "580" is compact, light weight, has high performance, and features an original concept in Mobile equipment packaging by combining the control head, speaker, and transistorized power supply in one small easily mounted case assem-

bly.



ATTENTION DEALERS!
Write for available territories.

DESIGNERS AND MANUFACTURERS OF

RADIO COMMUNICATIONS EQUIPMENT

CORAL GARLES MIAMI 34. FLORIDA

FOUNDED 1938



SIDEBANDER DSB-100

BANDSWITCHING ID BOM: TOOW PEP DE INPUT, SUP-PRESED CARRIER: 40W AM PHONE: 50W, CW



mitter will mainteur Then add VOX

Model 10
For voice operated donivols, with extra contacts for auxiliary circuits. Plug in socket at rear of DSB Amur. Adaptable for other auxiliary auxiliar

W/T: \$24.95 Kit: \$19.95

QT-10:
Accessory for VOX.
Wired:

\$9.95

Send for Free Brochure on Complete Line of Globe Electronics Products

FREE 1959 CATALOG

lust Off the Press!

Get your free cutalog today, showing and describing hundreds of items in the fields of amateur radio, high-fi, experimentation and servicing. Hurry!



() Free Catalog () Info on Sidebander () Other Products Q-12
NAME:	
ADDRESS:	
CITY & STATE	:
WORLD'S MOST F	PERSONALIZED RADIO SUPPLY HOUSE
	Vorld Radio
	LABORATORIES
ELECTRONIE.	
MEADQUARTERS	WOALD TANK MACAULTIN
	WAY, CO. BLUFFS, IA., Phone 2-0277

SAN FRANCISCO—SCM, Fred H. Laubscher, W60PL—I want to take this opportunity to wish each and every one of you a poyous holiday season and express my thanks to all for the many kindnesses rendered this office during the year. Our section is growing as the months go by. We have some new appointments: W6FEA is your new SEC; K60HJ is OU and OPS; W6YOM is ORS; K68RZ is ORS; W6WJF has taken on the duties of PAM. W6JJF, W6GQA and W6JOX were active in the Sept. V.H.F. OSO Party. Between other activities, W6GQA now checks into three MARS nets. W6GQA enclosed a newspaper clipping of K6AID, showing him pictured with his bicycle on which he vacationed 990 miles to Seattle. The past month found W6YC receiving the following four awards: WAP, WAZI., WAMC and WACC. Gene says DX seems to be improving. The sonoma radio amateurs have joined in organizing a new defense and disaster network. The new set-up, operating on 75 meters, will give direct contact with San Francisco's new Disaster Center on Twin Peaks, W6GWQ, club president and Santa Rosa. C.D. Communications Chief, reported enthusiastic response from his group on recent tests. This section is looking for c.w. operators who would enjoy traffic handling. The following areas in the north need covering: Ukiah, Ft. Bragg, Eureka, Areata, Crescent City. The Northern California Net (NCN) is part of the National Traffic System (NTS) and welcomes old-timers and newconners alike. It is on 3635 kc, at 1900 PST daily, Alon.-Sat. Phone operators will enjoy traffic to and from your section by checking in with the Mission Trail Net, 3844 kc, 1900 PST daily, or with the American Legion Net, 3975 kc, 1900 PST daily, Have fun in traffic and be of service to your community by checking into one of these fine nets. W6AWT is busy as usual working the "rare ones." We need more tellows like Moli to help keep the signals clean on the air from clicks and chirps. Even your SCM has finally passed the AWT key-click test. Hil W6URA is recovering from an operation. The Tamalpais RC is planning some amus

SACRAMENTO VALLEY—SCM, LeVaughn Shipley, K6CFF—The TVI Committee of Sacramento has had quite a struggle for the past few months but we are happy to announce its survival, K6CRT reports that his son Tom is now KN6LVN, W6LTM and his XYL W6LTG are off to England for 3 years, W8USB/6, industrial arts professor at the Chico State College, and K6YOE "ham it up" almost every eyening on 75 meters, K6AYYL is on the active list again. Sacramento welcomes W6ZNU, who comes to us from Chico. W6FOD has just returned from Santa Cruz and reports that receiving conditions are very poor in that area. Hi! K6HDE is the new EC for Marysville, We'll miss hearing K6LGU while he is attending the University of California at Davis, W6PYE sent in confirmation for bis DXCC. Congratulations to K6JJQ, who has a new liceuse and is on phone for the first time. The new officers of the Tehama County Amateur Radio Club are K6RFT, pres.; K6RFD, vice-pres.; and K6SKG sery, K6YBV is a new asst, mgr. of RN6. W6QYX is having so much fun with 10 watts that he can't figure out what high power is for, W6ZF, our Vice-Director, transmits the Pacific Division Bulletins on the 2nd and 4th Mon, at 8 p.m. on 3540 kc, Traffic: K6YBV 875, W6ZF 11.

SAN JOAQUIN VALLEY—SCM, Ralph Sarovan, WeJPU—I would like to apologize to the Bakersfield Area, I do have a fan down there, KSSWR. Many thanks for the news, WeGFZ has moved to Visalia from Arvin, WeNXT has a new mobile rig and is having a ball. The Bakersfield Radio Club meets the 2nd and 3rd Fri, of each mouth in the Bakersfield Police Building, WePCZ has moved to Fresno, WeEUII is back in college in Modesto, WeAJE is getting his gear back into shape for the winter, WePPO's new QTH is 1015 W. Mannos, Fresno, WeTXT got married in September, Congratulations, WeJXY has an HRO-60 receiver, WeNTV, in Turlock, is looking for contacts on 432 Me, WePRU has a Gonset Communicator III and is mobile on 6 meters, The Fresno Radio Amateur Radio Club code class is going along very (Continued on page 182)

Transistor Power Supplies* and Components

D SERIES (Standard)

Continuous operation at 30 watts. Selective taps at 200, 250 and 300 volts; intermediate voltage at 1/2 selective taps. Both voltages can be drawn simultaneously if total power does not exceed continuous ratings. Positive or negative ground operation. Input and output filtering included except for intermediate top.

Size: 41/2" x 31/4" x 11/2" Wt.: 10 oz. 6- or 12-V Input: \$39.95 24-V Input: \$61.95

Continuous operation at 45 watts. 450 volts and 225 volts simultaneous if total power does not exceed continuous ratings, intermittent duty to 90 watts, 450 volts at 150 MA; 225 volts at 100 MA (5 min. on, 20 min. off). Positive or negative ground operation. Input (primary voltage) filtering; partial high voltage filtering provided.

Size: 43/4" x 31/4" x 11/4" Wt.: 14 oz

12-V Input: \$57.50 24-V Input: \$79.50



* Complete Units

Toroid Transformers for Transistor Power Supply Application

H SERIES

H-6-450-1

Input: 6-VDC. Output: 450-VAC center tapped...450 and 225 VDC from

bridge rectifier . . . 45 watts.

H-14-450-12 Input: 12/14-VDC, Output: 450-VAC center tapped...450 and 225-VDC from bridge rectifier...55 watts.

H-28-450-15 Input: 24/28-VDC, Output: 450-VAC center tapped...450 and 225-VDC

from bridge rectifier...65 watts. H-6-100-Input: 6-VDC, Output: Voltage doubler configuration, Secondary tapped for

either 100, 125 or 150-VAC. DC Output: 200, 250 or 300-V at 100 MA. 125-150-D H-12-100-Input: 12/14-VDC, Output: Voltage doubler configuration. Secondary tapped 125-150-D for either 100, 125 or 150-VAC. DC Output: 200, 250 or 300-V at 125 MA.

H-24-100-Input: 24/28-VDC. Output: Voltage doubler configuration. Secondary tapped 125-150-D for either 100, 125 or 150-VAC. DC Output: 200, 250 or 300-V at 150 MA.

Without Encapsulation (2 ozs.). 1-10 units: \$16.00 ea.

With Encapsulation (3 ozs.), 1-10 units: \$18.50 ea.

HD SERIES - 2000 CPS

HD-14-225- Input: 12/14-VDC. Output: Voltage doubler configuration. Secondary tapped for either 225 or 300-VAC. 300-2-D DC Output: 450 or 600-V at 200 MA.

HD-28-225- Input: 24/28-VDC. Output: Voltage doubler configura-

300-2-D tion. Secondary tapped for either 225 or 300-VAC. DC Output: 450 or 600-V at 200 MA

Without Encapsulation (31/2 ozs.), 1-10 units: \$18.50 ea. With Encapsulation (41/2 ozs.), 1-10 units: \$21.50 ea.

HDS SERIES - 2000 CPS

HDS-14-225 Input: 12/14-VDC. Output: Voltage doubler configuration. Secondary tapped for either 225 or 300-VAC. DC Output: 450 or 600-V at 300 MA.

HDS-28-225 input: 24/28-VDC. Output: Voltage doubler configuration. Secondary tapped for either 225 or 300-VAC. DC Output: 450 or 600-V at 300 MA.

Without Encapsulation (31/2 ozs.). 1-10 units: \$21.50 ea. With Encapsulation (41/2 ozs.). 1-10 units: \$24.50 ea.

400 CYCLE SERIES

14-115-1.5-400 Input: 12/14-VDC. Output: 115-V at 1.5 amp.

24-115-1.5-400 Input: 24/28-VDC, Output: 115-V at 1.5 amp.

Dim: 3" dia. x 1" thick. Without Encapsulation (12 ozs.). With Encapsulation (16 ozs.). Per Unit: \$76.00.

Matched Pair HD Transistors: 12/14-V operation-\$11.00 per pr. 24/28-V operation-\$21.00 per pr.

OEM Prices on Request

All fully performance tested, 100% guaranteed. Manufactured by makers of world-famous SUNAIR H.F. Aviation Transceivers.

SUNAIR ELECTRONICS, INC.

Broward County International Airport Fort Lauderdale, Florida, U.S.A.





BETTER STILL, COME IN - PLENTY OF PARKING SPACE

nicely with about 20 students wanting their tickets. W6PSQ and K6BKZ are in charge, W6NTV has a 100-ft. tower with an antenna on 432 Mc. W6DUD and K60GX went up to Mt. Punos during the V.H.F. Sweepstakes and made lots of contacts. W6NAS has a Triband beam on a telescoping tower. W6PXP has a Gonset receiver for his mobile rig. W6NKZ got the bugs out of his powerful 10 watts on 75-meter mobile. K6VWF is heard on 75-meter mobile, K6QOK is building a new final using an 813 on 40 meters. Anyone interested in an ORS appiontment? Traffic: (Sept.) W6ADB 82, K6RLX 6, W6ARE 4, K6SNA 3. (Aug.) K6SNA 2.

ROANOKE DIVISION

NORTH CAROLINA—SCM, B. Riley Fowler, WARRH—SEC: HULL PAM: DRC. V.H.F. PAM: ACY. The NCN has been reactivated, thanks to BAW. Space limits these section reports, so please be patient. The Tay Heel Emergency Net met the challenge of "Helene." The net was activated at 1930 Sept. 26 on a "watch" basis. LCV, CVU, WSS and RRH copied the Miami Weather Station on RTTY and passed information along to the various nets, At 6658 Sept. 27 a state of emergency was declared in Area No. 3, (3885 kc.) TJA established an Information Net on 3855 kc. Both nets were closed at 2318 Sept. 28. The following operators handled the nets: K4DHV, EYZ, K4CAU, TJA. ZKE, K4DWX, K4LWL, AWH, K4IEV, WSS, HUW, HUL, and DCQ. BAW reports that he logged 250 stations and handled 63 formal messages and 68 informal messages. At spent 38 hours on duty with 1½ hours on emergency power. LXH, of Alamance County, reports his AREC-RACES group was set up and ready to go. There may have been other AREC-RACES groups but no other reports have been received, MARS was activated with K4WDF acting as liaison station to handle traffic to the Red Cross, Third U.S. Army and to states outside North Carolina. Amateurs who are also MARS members and who acted as NCSs on 5760 kc.: AAH6CBF, A4AMY and A4RRH. All communications services were used. RACES joined with the Tar Heel Net. CAP and the highway facilities were used.

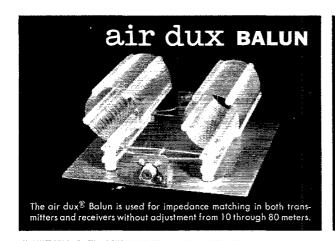
SOUTH CAROLINA—SCM, Dr. J. O. Dunlap, W4COV—SEC: K4PLE RM AKC PAM * VOS Flux.

services were used. KACES joined with the Tar Heel Net. CAP and the highway facilities were used.

SOUTH CAROLINA—SCM, Dr. J. O. Dunlap, W4GQV—SEC: K4FJE, RM: AKC. PAM: YOS. Hurricana Helene and the S.E.T. gave members of all three nets a good workout. The participation by net members and the discipline were gratifying. The panel discussions by net members and net managers on Oct. 11 will do much to coordinate the nets to the advantage of each. K4HQK is a new ORS. K4LEI has completed a 6-meter rig. K4LML has moved to Florida. K4DFR and K4QZA are in Clemson, along with K4BMV, K4CXJ'S OM, W2KGO, can be heard on s.s.b. on 14,306 kc. as KA2LT. K4ADD monitors 3930 kc. regularly from Arlington, Va. The chief operator of K4FAI (Burt, K4TMS) departed Nov. 1 for KX6-Land. K4AXV was interviewed on "The Teenage Roundup" during "Helene" on WIS-TV. GCB, HAP, K4AYG and K4GIE are on the air at Clemson with a Collins 75A-2 and a 32V-3. The Aiken Club made a tour of the ham shacks of AIB, KYN and CAL on Sept. 17. following which an auction was held for the benefit of the club. Traffic: K4WCZ 200, W4AKC 103, K4AVU 103, BYX 75, W4PED 63, DAW 48, K4BIF 43, W4CHD 32, CJD 32, K4GAT 28, W4BHR 24, K4HE 23, K6RUO/4 14, K4PKI 10.

32, C3D 32, R4GAT 28, W4BHR 24, R4HE 23, K6RUO/4 14, K4PIK 10.

VIRGINIA—SCM, John Carl Morgan, W4KX—VN and VFN were both alerted and ready during Hurricane Helene, which fortunately avoided Virginia, K4MJZ reports fine official cooperation with the AREC by the Arlington Red Cross and Police, with several hams being lurnished emergency generators. K4QIX's XYL is now KN4AJL; C'HK's dad and sister are KN4SAB and SAF, who await Conditional class tickets; KN4AJJ, new in Winchester, is the son of the late NLT. Collegiates: VQZ at MLT; K4MBL and K4BYS at U. of Va.; TVI and K4HJZ at N.C. State; CXQ, K5BUI and K4HQ at V.P.I.; UHG at Hampden-Sydney; YZC at Wake Forest; PVA slaving nights at G.W.U. The SVARC again assisted with the Winchester Lions Broom Sale, OOL says 2-meter activity is booming in the Valley Area; as also is the case in the Tidewater Area, according to ZPE, K4KWW and SYW operated Danville ARC's CB during the V.H.F. Party. The Hampton Roads ARC is sponsoring a Half-DXCC Award for Novices, with certificates No. 1 going to KN5LZO. PRO reports a ham demonstration at Langley AFB by 3IWN/4, K4KTR and KN4SRK, K4PAO reports a 75-meter morning net of radio-TV servicemen every week day at 0700 on 3805 kc. Sixty-nine logs of "Ya, Free For All" participants were received by the SCM by the deadline. Winners will receive certificates and results will be sent QNC on VN. VFN and VSN, (Continued on mage 164)



SPIRAL WRAP,



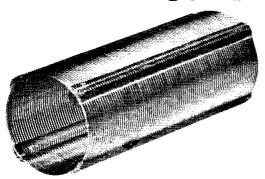
Spirally cut polyethylene tubing for easy cable harnessing and a multitude of other uses, Available in various lengths in ¼" and ¾" O.D. both expandable up to 2". Four different colors for color coding. Spiral Wrap is available in other materials for hi-heat applications. Inexpensive and easy to use.

products by illumitronic engineering



sunnyvale, california

airdux




a complete and versatile line of air wound coils for the amateur. For use in pi networks, interstage, oscillator, and LC tank circuits, Manufactured from the finest materials, and crafted with expert workmanship. Available in a wide range of diameters from ½ inch to 3 inches, and lengths from 2 inches to 10 inches.

PLASTICS FOR ELECTRONICS

The widest selection of plastics for electronics use. Sheets, rods, and tubing in acrylic, polystyrene, polyethylene, phenolic, Teflon, Nylon, and Kel-F; all in a large choice of sizes. Easy to cut and fabricate for an endless number of uses.

SILVER U-LINE®




1/2" spaced open-wire transmission line. Solid copper wire with pure silver sheath and FORMVAR coated. Exclusive OUTFIELD spacer cuts losses by keeping dirt and moisture out of maximum field. The ideal LADDER LINE® for all RF frequencies. Other types of LADDER LINE® are also available... Price 6.3 cents per foot.

ALLIED SAVES YOU 7000

ON FAMOUS DOUBLE CONVERSION

larveu-WELLS R-9A Receiver!



SPECIAL FACTORY CLOSEOUT PURCHASE YOU SAVE ALMOST HALF!

Regularly \$159.50 SPECIAL ALLIED SALE PRICE ONLY . .

Quantities Limited . . . Order Now!

Today's Lowest-Priced Double Conversion Ham Receiver

- ★ 5 bands; double conversion on all 5
- ★ Use it mobile or fixed
- ★ IF frequencies 1600 and 260 Kc
- ★ 3 tuned circuits on each band, RF section
- * All coils slug-tuned, providing high "O" circuits
- ★ With built-in 110 v. AC power supply. Requires 275 v., 90 ma. from a 6 or 12 v. vibrator power supply for mobile use
- ★ 3.2 ohms output impedance to speaker
- \star 6\% x 12\% x 10\%". Shpg. wt., 18 lbs.

STOCK No. 99SUO42

Regularly \$159.50. Sale Price...\$8950

EASY TERMS: Only \$8.95 Down

5" Speaker Kit for above. No. 775752, only...\$4.95

ORDER FROM

ALLIED RADIO

100 N. Western Ave., Chicago 80, III.

All Virginians are urged to participate in any or all of these nets: VN, 1900 EST daily and VSN 1830 M-F, both on 3680 kc. and VFN, 1900 daily on 3835 kc. No special invitation is required and all are welcome. Traffic: (Sept.) W4PFC 630, K4EZL 623, ELG 568, QLX 520, W4QDV 333, K4KNP 254, W4SH) 234, K4JKK 191, QES 171. W4BZE 135, K4DSD 78, W4RHA 57, EMH 37, CVO 30, KX 30, UHG 19, K4QER 18, EIG 14, W4LW 10, K4ILP 8, KDJ 8, W4SNH 8, CXQ 7, QOL 7, K4LEF 4, MJZ 4, (Aug.) W4PVA 134.

WEST VIRGINIA—SCM, Albert H. Hix, W8PQQ—SEC: HZA, PAM: GAD, RMs: GBF, FNI, PBO and VYR, V.H.F. PAM: K8IYQ, The W. Va, Worked All County and Worked W. Va, Awards are creating much interest both in and out of the State. The fellows who County and Worked W. Va. Awards are creating much interest both in and out of the State. The fellows who are spending a lot of their time operating mobile in the rare counties are certainly to be complimented. The SEC is interested in increasing the AREC membership and EC appointments in counties which are not presently signed up. If interested, please apply to HZA. GWE has a new Ranger and is in a new QTH at Clendenin. Ex-UEN is now K2PDA. SSA is very QRL. VAN is on s.s.b. in Charleston. CRMI is now at Alderson-Broaddus College. KLI is mobile. CSG is getting ready for 10-meter tall activity. K8HAI, KN8LGU and the XYL of K8BIT (awaiting her General Class ticket) appeared on a 15-minute TV program in Charleston and discussed ham radion. K8IYU is the new V.H.F. PAM. The slow-speed net on 3570 kc. daily at 1800 EST has very good participation. HRO, DFO, KNC and FNI participated in the last V.H.F. Party. The Weather Net is doing a fine job. JNX, CAY, IYU and K8HRO attended the Cincinnati Hamfest. DDB has his receiver back from the factory after being repaired, HID is building a new 814 final. JUE is a new ORS. Tradfic: (Sept.) W8PBO 103, K8HID 77, W8VYR 63, HZA 45, BWK 34, K8CNB 28, W8DFC 14, PQQ 9, K8CSG 6, HRO 2, JFF 2, W8QWE 2, (Aug.) W8BWK 24, K8CRM 6.

WEST VIRGINIA OSO PARTY

December 6-7

To aid amateurs in their pursuit of the Worked West Virginia and Worked All Counties in West Virginia awards (p. 63, September QST), the Kanawha Radio Club is sponsoring a QSO party to be held December 6 and 7.

**Rules: 1) Stations outside W.Va. will work as many W.Va. amateurs as possible, using any and or mode. Outside stations will call "CQ WVA." West Virginia stations will sign "WVA" after their call. 2) Each contact will contain a QSO number, RS or RST report, and state or country. 3) Stations may be worked once on each band and may be worked on as many bands as desired. 4) Score one point for a complete QSO exchange per band. Incomplete contacts do not count. 5) Time of contest: 6 P.M. EST Dec. 6 to 6:00 P.M. EST Dec. 7, 6) Suggest frequencies: 3570, 3890, 7050 and 20 kc. inside each band and phone sub-band. V.h.f. stations should check 50.760 Mc. for 6-meter contacts. 7) Awards will be presented to the top scorer in each state or country. Amateurs in W.Va. will be given awards for first, second, and third place. each state or country. Amateurs in W.Va. will be given awards for first, second, and third place, 8) Logs should be submitted to Contest Committee, Kanawha Radio Club, Box 129, Spring Hill Station, South Charleston, W.Va. 9) Decisions of the judges will be final.

ROCKY MOUNTAIN DIVISION

COLORADO—SCM, B. Eugene Spoonemore, WøDML—SEC: NIT. PAMs: IJR and CXW. KQD visited in Iowa. The Montrose Club has an outstanding traffichandling group. KøLSL won the June V.H.F. Party technician award. The Denver Area group is very active technician award. The Denver Area group is very active on 6 meters; there are 40 members and plans are being made for transmitter hunts on this band. The group recently held a picnic with fifty present. KBJSR conducts theory classes each Fri. evening. The Western Slope Radio Club held its Annual Picnic Sept. 21. The Coffee Club gang held its Annual Hamboree at Poncha Springs Sept. 13 and 14. KBDXF. DDM and Ruth did the main pianning and there were 50 present from 15 different towns. KBHEH, CEZ. IYE, WBIA and RRV, the new publishers of the Bark. are looking for additional help. KBLZF is the new editor of the El Paso Radio Club (Continued on nage 166) (Continued on page 166)



"THE BOSS"...O.L. (Roy) Dewey, W1GWD. As Manager of Raytheon's Government Services Division, Roy Dewey is boss of the division's field engineers stationed around the globe. Here, in his well ordered shack, he relaxes as he talks to the Raytheon gang during a net session.

"THE SHIRT"... AI Robbins, KH6CBA. You'd be wearing something like this, too, as Raytheon's senior field engineer in old Hawaii. Al and many of the other hams in Raytheon's field engineering organization keep in touch with each other during weekly skeds on 20, 40 and 80 meters.

FIELD ENGINEERING WITH A FUTURE...

RAYTHEON HAMS ON THE WAY UP KEEP IN TOUCH WITH THE BOSS THRU DX SKEDS

Many of Raytheon's field engineers are hams. From division manager, Roy Dewey, W1GWD, in Greater Boston, across the country and the Pacific to Al Robbins, KH6CBA, senior engineer, you'll find them burning up the airwaves around the clock.

Ham radio electronic experience has helped many engineers advance within the company. You may qualify as a Raytheon field engineer if you have previous experience plus an E.E. degree or the equivalent in practical experience with guided missiles, fire control, ground and bombing radar, sonar or radar countermeasures.

Benefits include attractive salary, assistance in relocating, insurance, and the opportunity of participating in educational programs.

Excellence in Electronics



Please write R. E. Guittarr, address below, for details.


RAYTHEON MANUFACTURING COMPANY

Government Services Division

100 River Street, Waltham 54, Massachusetts



Conservative, highly efficient design plus stability, safety, and excellent parts quality. 80 thru 40, 20, 15, 11, 10 meters (popular operating bands) with one knob bandswitching. 6146 final amplifier for full "clean" 90 W input, protected by clamper tube. 6CL6 Colpitts oscillator, 6AQ5 clamper, 6AQ5 buffer-multiplier, GZ34 rectifier. "Novice limit" calibration on meter keeps novice inside FCC-required 75W limit. No shock hazard at key. Wide range, hiefficiency pi-network matches antennas 50-1000 ohms, minimizes harmonics. EXT plate mod. terminals for AM phone modulation with 65W input. Excellent as basic exciter to drive a power amplifier stage to max. allowable input of 1KW. Very effective TVI suppression. Ingenious new "low silhouette" design for complete shielding and "living room" attractiveness. Conservatively rated parts, copper-plated chassis, ceramic switch insulation. 5" H, 15" W, 9½" D.



NEW UNIVERSAL MODULATOR-DRIVER #730 KIT \$49.95 WIRED \$79.95 Cover E-5 \$4.50

Superb, truly versatile modulator at low cost. Can deliver 50 W of undistorted audio signal for phone operation, more than sufficient to modulate 100% EICO =720 CW Transmitter or any xmitter whose RF amplifier has plate input power of up to 100W, Multi-match output xmfr matches most loads between 500-10,000 ohms. Unique over-modulation indicator permits easy monitoring, no need for plate meter. Lo-level speech clipping & filtering with peak speech freq. range circuity, Low distortion feedback circuit, premium quality audio power pentodes, indicativ heated rectilier illament. Escellent deliver dever the proper class immodulation. ECGS 1/2AN7 speech ampl. 6AL3 speech clipper, 6AN8 ampl. driver, 2-EL34/6CA7 power output, EN86 over-mod. indicator, C234 rect. Finest quality, conservatively rated parts, cooper-plated chassis. 6" H, 14" W, 8" D.

NEW GRID DIP METER. KIT \$29.95 WIRED \$49.95 including complete set of coils for full band coverage.



Exceptionally versatile. Basically a VFO with micro-ammeter in grid- determines tree, of other osc, or to the control of the control of the control of the tree of the control of the control of the control of the meter. Ham uses prefuning a neutralizing smitters, power indication, locating parasitic osc, antenna adj., corrector IVI, de-bugging with smitter power off, determining C.L.O. Servicing uses: alignment of fitters, IF's, as sig. or marker gen. Easy to hold & thumb-tune with 1 hand. Continuous 400 kc-250 mc coverage in 7 ranges, pre-wound 0.5% accurate coils. 500 us meter movement. 6AF4(A) or 614 Colpitts osc, Xmit-operated sel. rect. 25/2" H, 25/2", W, 65/2". Satin deep-etched aluminum panel; grey wrinkle steel case.

Arrow Electro	onics, Inc.	65 Cortland	it St. Nev	York 7, N. Y.
Send FREE CATALOG	Please se		☐ Kit ☐ Kit ☐ Kit	\$check or M.O. enclosed.
Name Address_		7ona	Sta	

News-Letter. At the Annual Denver Hamfest there were five two-letter call members present—W\$\mathbb{S}\$ IA, IC, LO, PG and TX. WDM/mobile XE is attending school in Old Mexico, K\$\mathbb{P}\$SV has a new 15-meter beam, LO, PG, SIN, YHI, VDY, VSN and K\$\mathbb{O}\$HPF were annong those who participated in trying to locate the lost boy near Camp St, Malo, HXP and family vacationed in Illinois, PSX in Nebraska and OEV in Michigan and California, PSX in Nebraska and OEV in Michigan and California, PSX in Nebraska and OEV in Michigan and California, PSX in Nebraska and OEV in Michigan and California, PSX in Nebraska and OEV, MDQD 105, K\$\mathbb{E}\$DK 72. W\mathbb{W}\$ME 70, K\mathbb{D}\$CW 62, W\mathbb{G}\$QDT 54, K\mathbb{D}\$EVG 47, W\mathbb{T}\$TVI 47, NIT 34, K\mathbb{E}\$EDH 28, (Aug.) W\mathbb{H}\$IA 862. UTAH—SCM, Thomas H. Miller, W?QWH—Asst. SCM; John H. Sampson, 70CX, SEC; FSC, PAM; BBN, V.H.F. PAM; SP, RM; UTM, OCX is the new Vice-Director tor the Rocky Mountain Division effective Jan. 1, 1959, K7BHE reports that he has been passing out quite a few QSL cards for the gang on 10 meters who need Utah for WAS. TWN (formerly RMN) is now back on 3750 kc, after spending the summer on 40 meters.

1, 1999. A7BHE reports that he has been passing out quite a few QSL cards for the gang on 10 meters who need Utah for WAS. TWN (formerly RMN) is now back on 3750 kc, after spending the summer on 40 meters. FSC, QWH and VFY have erected new poles. CVE, who recently received his General Class ticket, is now on the air with a Viking Valiant and an FB signal. Applications for 1959 call letter license plates should be mailed on or before Dec. 1, 1958, KN7s ELE and GBJ are new Novices in American Fork. 6IQJ was guest speaker at the September UARC meeting. Traffic: W7-JBV 128, OCX 40, QWH 2.

NEW MEXICO—SCM. Allan S. Hargett, K5DAA—SEC: CIN. PAM: ZU, V.H.F. PAM: FPB. RM: DWB. The NMEPN meets on 3838 kc, sun, at 0730 MST and The. and Thurs. at 1800 MST. The Breakfast Club meets Mon, through Sat. on 3838 kc, at 0700. The RMN meets Mon, through Fri, on 3570 kc, at 1900 MST. Try to check in on as tany of these nets as you can. K7DVB and K3MAP have received RCC from station K5WSP. Albuquerque had a C.D. Alert on Sept. 11, also a drill with c.d. representatives at WNU. ZM, the club station at Roswell, is very active again and in the process of putting up a beam. Your SCM didn't get very much news this month, so how about sending in information on what you are doing. At present we have 12 very active ECs in the State. The ECs meet each Sun, on 3980 kc, at 1900 MST. Anyone wishing to listen or check is welcome to do so. The purpose of the net is for the ECs to get together with the SEC and SCM. Traffic: K5WSP 1014, FHU 937, LWN 17, MRP/5 17, W5GD 10, K5DAA 8, DAB 8, W5FHL 7, WNU 6, VC 5, CIN 4, K5GYZ 4, W5ZU 4, KN5PRR 2, K5IQL 1.

WYOMING—SCM, Lial D, Branson, W7AMU—The Pony Express Net meets every Sun. at 0830. The VO Net meets Wed, evenings on 3610 kc, AEC is a new grandpa. NVX has a new beam up and works lots of DX. DTD is on a vacation trip South, SZZ reinforced the beam and is working DX. K5DDC/7. of Laramie, here are also a serice of the second of the

YO Net meets Wed, evenings on 3610 kc, AEC is a new grandpa, NYX has a new beam up and works lots of DX. DTD is on a vacation trip South, SZZ reinforced the beam and is working DX. K5DDG/7, of Laramie, has a new call, K7DDG. There are a lot of our hams down at Wyoming University, Laramie, LVU, XYM and AMU are holding schedules on 2 meters. There seems to be prospects of more 2-meter rigs, QPP, Sheridan, reports progress is good in next year's hamfest arrangements. A new 40-meter net called the Jackalope Net is operating on 7255 kc, at noon, Traffic: WTYXM 5, DW 4, BKI 3, CQL 3, AEC 2, AMU 2, CSW 2, DTD 2, VHP/7 1.

SOUTHEASTERN DIVISION

ALABAMA—SCM, Clarke A. Simms, jr., W4HKK—SEC: EBD. PAMs: DGH and K4BTO. RM: RLG. Congratulations to K4GBO on being elected the outstanding NCS of AENP for the third quarter of this year. Welcome to another new EC, FDD, who will handle Chilton County. Another new one to help you make YLCC is K4ZXZ, in Tuscaloosa. The code and theory classes of the Tuscaloosa Club started Oct. 2. New appointees are K4PHH and KAK as OPSs and GZM as OES. EW continues active on 2 meters from Montgomery. K4SSB is active in most contests, K4PHH is building a new shack and with his XYL K4TDJ is working 10 and 20 meters with a new heam. New clubs have been formed in Troy and Greenville. Those interested in joining may receive details from the SCM. A group in the Huntsville Area are working on 1215 Mc. equipment and the Birmingham group has a TV project going. Please send news or articles and pictures for the section bulletin to Howard Kirkpatrick, WAZ, 1135 Jackson Highway, Florence, Ala, Traffic: W4RLG 401, PVG 46. DGH 34, K4BTO 32, JDA 19, W4CIU 18, K4POZ 17, W4MI 13, K4KBT 12, AOZ 10, JBW 9, SSB 9, PHH 8, HJM 5, KJD 5, W4WAZ 3, HKK 2, K4KAK 2.


EASTERN FLORIDA—SCM, John F. Porter, W4KCJ—SEC: IYT. RM: K4SJH. PAMs: TAS and RMU. Section nets: FPTN, 3945 kc. at 0700 Mon. through Sat.; FNTN, 7230 kc. 12 noon Mon. through Sat.; TPTN, 3945 kc. 130 con Mon. through Sat.; fast session 0900 to 1000 and slow session 1000 to 1130: FEPN, 3910 (Continued on page 168)

(Continued on page 168)




ммw-зае **ч** Engineered for Greater Performance The last word in modern design for strength and service in universal swivel bases. Easy and service in universal swivel bases. Easy installation, mounts watertight on any surface.

wistaliation, mounts waterings on any solidor.
With template. Positive locking, any position.
Ebony Finish \$6.95 Polished Finish \$7.95
Ebony Finish, S. S. Hardware. \$8.95
Polished Finish. S. S. Hardware. \$9.25



NEW MULTI-BAND ANTENNA COILS

New Plug-In type coils for the Ham, designed to operate with a standard 3' base section and standard 5' whip



Rigidly tested & engineered—found to have "Q" of 525 Handles 500 Watts input

Operates into a 52-ohm Positive contactnoisefree, troublefree

operation Weather sealed

Factory pre-tuned—no adjustments needed

YOUR CHOICE Amateur Net

10-15-20-40-75 METERS

Now! 2 New Coils , just plug in and presto / your coil is read for operation on the desired band! No switches, no stiding contacts no loose connections. But and pre-factory tested in Master Mobile's own laboratories.

from Master,

NEW HEAVY DUTY MOBILE SPRINGS



PROTECTS YOUR MOBILE ANTENNA

Heavy duty flexible mounting spring mounts on the base and holds the antenna. Special flexible "give" spring "give" spring prevents sharp impacts and breakage. Lockwashers included.

MMW-7SS

MMW-7 Cad. plated, black painted ends \$4.50

MMW-7HC Heavy Cad. plated— Extra Protection \$5.50 \$8.95 MMW-7SS Deluxe Stain, Steel....

No. 321 **BODY MOUNT**

Swivel base body mount, less spring. Specially constructed diagonal ball joint for maximum strongth. \$7.95 Amateur Net

NEW! SLIM-JIM ALL-BAND BASE LOADING ANTENNA COIL

900

FOR 10 96 WĂIP 11 12 15 SIZE 13/8"X 19" ZÓ 40 80 **METERS**

NO. B-1086

Positive action, just slide whip in or out to loading point and lock nut into position. \$1795

Leaders in the Design and Manufacturing of **Mobile Communication Equipment & Antennas**



Automatically tunes the entire band from the

MASTER MATCHER & FIELD STRENGTH METER 6 or 12 voit models \$24\95

BUMPER MOUNTS WITH/NEW X-HEAVY DUTY CHAINS





No.444 \$17.80 No.445 \$7.95

No.446 \$13.45


EMERGENCY • COMMERCIAL

AMATEURS



Master Mobile Mounts, Inc. 1306 BOND STREET · LOS ANGELES 15, CALIF.

AT LEADING RADIO JOBBERS **EVERYWHERE**



kc. 1830 Tue. only. K4SJH made BPL in September and K4RZQ and DRO made it in August. WUU has a new HQ-110 and a Lettine transmitter. K4ODS is the new asst. net manager for FMTN. YOX is the new net manager for GN. MBO is back on with a TBS-56D. K4COO has a new 3-band ground-plane for DX work. LDM and KZT have an all-hann famuly now with their two kids getting their tickets. BWR is now on 2 meters with a new Gonset III. 3EGJ, at Orlando, now has a new tower up and is maintaining regular skeds with De-Land and Daytona Beach on 6 meters. EHW is set up for emergency work with a new 2.5-kw. power unit. FFF says he can now hear them with his new 78-4 and work them too with that 4-400A in the final, Lake Wales now has 12 v.h.i. stations on 2 meters. DPD is the spark plug up that way. K4TCM is the new Asst. EC for E. Volusia County. The After School Net. ASN, meets Mon. Wed. and Sat. on 7105 kc. at 1700 EST. K4RZQ, in Citra, is net manager. All teenagers and other students are urged to check in. The Dade Radio Club was presented with the Florida Skip Field Day trophy Sept. 2 by 1YT, Skip editor. AHZ is the new c.d. director for Broward County. ZUT is the new EC for Monroe County. NGR is the new EC for Seminole County. Did you know "Homer" is home from Chattahootchee? Traffic: (Sept.) K4SJH 1354, GPI 405, LCF 212, W4TAS 108. DVR 98, YOX 90, K4BR 88, W41YT 88, K4RNS 85, COO 74, RZQ 72, AKQ 66, W4LDM 64, K4AHW 63, JCF 45, BLM 44, KDN 44, ILB 38, W4SGY 31, K4ODS 29, W4ZR 25, BWR 21, K4BNE 16, W4DDD 15, K4-SQQ 15, JJZ 12, W4FFF 11, K4YOQ 11, ANJ 8, IWT 7, W4SIZ 7, W3EGJ 6, W4BJI 5, FJE 5, K4MTP 4, W4-EHW 22, CAug.) K4DDA—SCM, Frank M, Butler, ir.

EHW 2. (Aug.) K4DRO 179, W4PJU 175, K4ANJ 5.

WESTERN FLORIDA—SCM, Frank M, Butler, ir., W4RKH—SEC: PQW. RMs: AXP and BVE. Pensacola: K4QQO moved to a new Q7H. K4RMO worked a DL4 with his 18-watt mobile. AXP continues active in LO Parties. K4ZJF has a new Mohawk and an Apache. K4PIQ has a very neat ham shack and FB antenna farm. HYL has a new Triband beam on a 60-ft. tower to go with the kw. PAA still is Mr. DX in town. KDC and family had a nice trip to Arizona. Panama City: K4OID has been appointed ORS. BVE. NCS of NWFN, has moved to a new Q7H in Ft. Walton. K4UBR got 60 contacts and 8 zones in the W-VE Contest. K4PVU reports the Tallahassee 2-Meter C.D. Net still is active. He also is working with the Leon High School Radio Club. K4RZM, Port St. Joe, has appointed K4RZF and K4LQQ as Asst. EC. KN4UPI is a new ham in St. Joe. Hams in Ft. Walton who assisted in parades the Labor Day week end were treated to a fish try by the Police Department in appreciation for their services. When it appeared that a hurricane was heading this way, Eglin AFB made available 10 emergency power units to members of the 10-meter emergency net. Traffic: K4UBR 336, W4BVE 135, SRK 74, K4OID 56, PVU 24.

SEORGIA—SCM, William F. Kennedy, W4CFJ—SEC; K4AUM. PAMs; LXE and ACH. RM; PIM. GCEN meets on 3995 kc, at 1830 EST Tue, and Thurs., 0800 Sun.; ATLCW on 7150 kc. at 2100 EST Sun.; GSN Mon. through Sat. at 1900 EST on 3595 kc, with PIM as NC; the 75-Meter Mobile Phone Net each Sun. at 1830 EST on 3995 kc, at 1800 EST on 3995 kc, with PIM as NC; the 75-Meter Mobile Phone Net each Sun. at 1830 EST on 2995 kc, with MV as NC; ATL Ten-Meter Phone Net each Sun. at 2300 EST on 2996 kc, with VHW as NC; GTAN Sat. at 1000 EST on 7290 kc.; the GPYL Net Thurs, on 7260 kc, at 0900 EST with K4CfV as NC; the Ga. Novice Net Thurs., Tue. and Sat. at 1800 EST on 7157 kc, with K4HMS as NC; the GAN on 7105 kc, at 1800 EST Mon. through Fri, with K4KZP as net mgr. The GAN Net is now a member of the National Traffic System. GSN still needs more operators. PIM is doing an FB job as NC. Let's check in more often with Jack, K4FBA has a new QTH in Warner Robins. K4KZP made BPL in September. K4OCT has an SX-28 now. K4LEM has a new QTH in Warner Robins. K4KZP made BPL in September. K4OCT has an SX-28 now. K4LEM has a new QTH in Warner Robins. K4KZP made BPL in September. K4OCT has an SX-28 now. K4LEM has a new Griph in Warner Robins. K4KZP made BPL in September. K4OCT has an SX-28 now. K4LEM has a new Knjiht kit to be used for portable operation also. HYW is doing an FB job as QSL Mgr. Keep him supplied with envelopes, FWH made a trip to Brasstown Bald to operate on 144 Mc. Bad weather conditions hindered operation. IMQ's son is now a Novice. K4AEK, K4AIQ is secv.-treas. for GPYL. The Thomasville, Ga., Radio Club now is reactivated with ZDP, pres.; VBF, vice-pres.; QBG, secv.-treas, KN4-ACT is a new ham in Thomasville, Check your ARRL appointments for renewal dates as they have to be renewed each year, Meke sure you are registered with your EC. Traffic: K4FBA 294, LVE 229, W4FIM 200, K4KZP

WEST INDIES—SCM, William Werner, KP4DJ—SEC: AAA. DJ now is using an antenna tuner and an SWR meter on all bands. DJ handled emergency traffic to Washington, D. C., on 40-meter c.w. with W3CDQ. AZ is using a rebuilt BC-610 on 40 meters, RD is on 3925 kc, using a KWS-1 with one sideband and carrier, KP4GN is operating mobile on 75, 40 and 10 meters. (Continued on page 170)

Secondary |

Volts

5.0 CT.

2.5 CT.

2.5 CT.

Secondary

Amperes

14

10

Test

Volts

10000

10000

7500

A SUBSIDIARY OF LITTON INDUSTRIES

Type

F-101

F-71U

F-72Z

NEW! **Do-It-Yourself EICO Ham Kits**

90-Watt CW Transmitter Model 720

The new EICO Model 720 is a very "clean" 90 watt CW, 80 through 10 meters bandswitching amateur transmitter. Some important design features are: one-knob band switching; tune and operate switch; final amplifier grid drive control without detuning oscillator; oscillator keying for break-in operation, a "novice limit" calibration (75 watts) on the meter. WIRED \$119.95 KIT \$79.95

SPECIFICATIONS — Power input: 90 watts CW (novice limit calibration on meter); 65 watts AM-phone with EXT plate modulation. Output impedance: 50-1000 ohms. Band Coverage: 80, 40, 20, 15, 11, 10 meters. Operation: XTAL, EXT. VFO. Cabinet Size: 15" wide x 5" high x 9" deep. Shipping Weight: 27 lbs.

62-6

meters

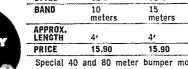
40



METER MODEL 710 — An exceptionally versatile, stable, rugged, compact design.

Basically a VFO with a microammeter in its grid circuit, it determines frequency of other oscillators or tuned circuits; has a sensitivity control and phone jack to facilitate "zero beat" listening. Also excellent as an absorption wave meter. Ham uses: pretuning and neutralizing transmitters, power indication, locating parasitic oscillations, antenna adjustment, correcting TV1, general de-bugging with transmitter power off, determining C, L, Q, etc. KIT \$29.95 WIRED \$49.95 including complete set of coils for full band coverage.

NEW! SHAKESPEARE --- WONDEROD NORMAL MODE HELICAL ANTENNAS. Now — an efficient distributed-load antenna built into a Shakespeare Wonderod! You can mount this shortened antenna on trunk or fender without a spring mount. Glass fibers run the entire length of the whip, with the coil wound inside the lower half fiberglass. The result is superior electrical characteristics and the appearance of a standard whip.



62-3

61 61 18.75 18.75 18.75 Special 40 and 80 meter bumper mount antennas in 8' lengths - \$21.00

62-4

CUSHCRAFT BLITZ BUG --A Coaxial Cable Lightning Arrester

62-5

meters

20

This all new Lightning Arrester, for standard co-axial cable, is designed to eliminate heavy static charge build-up — protecting valuable radio equip-ment. There is no insertion loss from Blitz Bug; it will not affect performance or S/W/R, to 150 MC. ONLY \$3.95



MAIL ORDERS SHIPPED SAME DAY AS RECEIVED

STYLE

ESTABLISHED 1927 D) (•)

103 WEST 43rd STREET, NEW YORK 36, N. Y. JUdson 2-1500

62-7

meters

80



Walter Ashe—Your complete **ONE-STOP RADIO SUPERMARKET**

specializes in supplying amateur needs -including all necessary parts to build or modify transmitters, receivers and other ham shack equipment!

Here at Walter Ashe we NEED your used equipment—and we're trading extra high to get it!
Tell us what brand new 1959 gear you'd like . . . and tell us what you have to trade. You probably won't believe your eyes when you see how much we'll offer! Walter Ashe stocks all the latest releases in home receivers and transmitters...plus everything you need in parts, test equipment and High-Fidelity. Select the equipment you want from the new Walter Ashe 1959 catalog. It's packed with everything in Ham Gear from leading manufacturers. Plenty of new SSB units to choose from, too! Buy on liberal payment plan if you wish.

FREE NEW 144 PAGE

The complete buyer's guide for hams, experimenters and schools. Offers the largest selections of new and replace-

ment equipment for all your needs. Rush coupon for your FREE copy today!

RADIO CO. 'Surprise'Allowance Coupon

1125 PINE SI SI. LOUIS I, MO.	
WALTER ASHE RADIO CO., Your One- Dept. Q-12-58 1125 Pine St., St. Louis 1, Mo.	Stop Supermarket In Our 37th Year
	III Out 37 til Feat
□ Rush New Catalog	
☐ Send latest lists of guaranteed Use	ed Equipment
Rush "Surprise Trade-in" offer on	
D reast parprise frade-in offer on	шу,,,,,,,,,,,,,,,,,,,,,,,,,,,,,,,,,,,,
For(Show make and model of new eq	uipment desired)
NAME	
ADDRESS.	
CITY Zone	STATE

AMG raised both 80- and 40-meter antennas and is rebuilding the 400-watt transmitter, KV4BA is accumulating a Lampkin frequency meter and other instruments for marine radio repairs at St. Thomas, KP4DV does marine work in P.R. ACQ, ADK and ADI are studying for 2nd-class radiotelegraph licenses at Vocational School with AQ as instructor, CU is installing v.h.f. relay stations for the power co. AMG has been acting as NCS of the P.R. Amateur Emergency Net on 3925 kc, every Wad, at 8 p.M. RIJ, has a 5-kw, engrency powers there. of the P.R. Amateur Emergency Net on 3925 kc. every Wed. at 8 p.M. RD has a 5-kw. emergency power plant. The following meet on the Antilles Weather Net on 7245 kc. at 7 A.M. and 5 p.M.: KP4USA, the NCS, and VP2s AB, DA, DJ, GV, Kil, LS, SH, KV4s AA, AY, BA, BZ, KP4s AEB, ALO, FAC, RE, WT, W4EXO/KP4, VP4KW and VP4MM, The Puerto Rico Emergency Net frequency is 7245 kc. to 6 p.M., 3925 kc. after 6 p.M. W4WIV, former NCS of the Kentucky Phone Net, operators at KP4USA 50/60 hours a week, KP4KD has a new Mosley Tribander beam. ADY is building an 813 transmitter to increase the power from the present four watts.

ators at KP40SA 50/60 hours a week. KP4KD has a new Mosley Tribander beam. ADY is building an 813 transmitter to increase the power from the present four watts. WT again is monitoring 3925 kc, 7 A.M.-10 P.M. daily. K5CEV now lives in Ponce. AJK is on 6 and 2 meters and joined the AREC. AJK uses a five-element beam on 6 meters, CK/CL soon will be on with 488-20A-600L. The PRARC has discontinued its WPR50 certificate award and replaced all above 25 with stickers. Traffic: KP4WT 99. D.J 2.

CANAL ZONE—SCM, P. A. White, KZ5WA—Correction to Station Activities in Oct. QST: It was WU who moved to Long Island in August with his "V" beam antenna and not WZ, who is now setting up a new Eddico S.S.B. kw. right here in the town of Diablo. The Crossroads Club gave a farewell party in conjunction with tellow employees in the Fire Department for UD, who has retired as fire chief and will live in New York State. BK has just finished a new code class on the Atlantic Side of the Isthmus. Your new SCM, Ralph Harvey, RV, will take over next month. The new SEC is RM. New ECs are HO and VR. New hams are MN, RL. BS, CE and I.P. New Novices are RN, EWN, FWN and LSN. Traffic: KZ5KA 49, HO 36, VR 28, RM 7, WA 5.

SOUTHWESTERN DIVISION

LOS ANGELES—SCM, Albert F. Hill, jr., W6JQB SEC: W6LIP, RMs: W6BHG, K6HLR, PAMIs: W6ORS, K6BWD. The following stations earned BPL for the month of September: K6HLR, K6CPT and W6GYH. Congrats, fellows! K6HLR has been appointed manager of RN6 and is looking for limson stations. A new reporter is WA6BAQ. Glad to have you, Gary! K6OQD put m a lot of time at the L.A. County Fair, K6OQP, K6TPL, K6COP, K6PLW and W6ORZ are feeling the pinch of schoolwork! W6BHG is taking a well-earned vacation. Have fun, Hank! W6BUK visited some of the MTN gang while on vacation. K6OZJ is getting lined up on RTTY. W6CIS has the CCDN meeting Wed, and Fri. for training and QSO sessions in addition to the vacation. Have fun, Hank! W6BUK visited some of the MTN gang while on vacation. K602J is getting lined up on RTTY. W6CIS has the CCDN meeting Wed, and Fri. for training and QSO sessions in addition to the regular Mon, might meetings, K6EA still is traveling around as reliet "Sparks" for Matson Lines! W6ORZ is organizing a club at St. Anthony's High School in Long Beach. K6GLS is putting up a trap doublet and getting a new RME operating desk! All you fellows interested in 220 Mc. are asked to contact K6GKX for membership in the Inter County Net, which meets Mon., Wed, and Fri. at 2000 PST on 221.5 Mc. K6SLM spent his vacation in Wyoming. W6MGB has a new four-element wide-spaded beam on 6 meters. Support your section nets—phone, the Social 6 Net at 1930 PST on 50.15 Mc.; c.w., the Southern California Net at 1930 PST on 50.15 Mc.; c.w., the Southern California Net at 1930 PST on 5600 kc. Traffic: (Sept.) K6HLR 1108. K6CPT 640. W6GYB 634, K6-OZJ 241. K6PQM 179. W6HJY 121. W6BHG 41. K6COP 32. K6OQD 30. K6TPL 30. W46BAQ 27. W6USY 18. W6CIS 13. K6EA 12. K6PLW 10. K6GGS 8. W6CMN 7, W6ORZ 7, K6IYJ 5, W6SRE 5, W6BUK 3. (Aug.) K6-MCA 1811, K6GGS 8.

ARIZONA—SCM. Cameron A. Allen. W70IF—SEC: YWF. PAM CSN: FMZ. The Annual Hamfest held at Ft. Hauchuca over the Labor Day week end was enived by all. There were lots of fine prizes and plenty of good food. NTK wanted to be thrown in the creek but the best he could do was get all wet in the rain. FMZ is now PAM for the Copper State Net. This net meets at 1930 MST on 3895 kc. For traffic and up-to-minute news around the State check in on this frequency. Everybody is welcome. IBK and K7DHL now take traffic from the 12th Regional Net for Arizona. GFQ is the new EC for the Turson Area. UVR has been having trouble in his mobile with a gassy 4-1000. He has a new McElroy tape keyer unit. The Arizona Amateur Club leld its September Picnic on the patio at TPG's QTH. It was followed by a 75-meter transmitter hunt won by UXZ, who also won the hunt at Ft. Hauchuca. The And Cohorn Rd. in Phoe

(Continued on page 172)

WALL R

65 WATT TRANSISTOR POWER PACK FOR MOBILE UNITS



THE MINIATURIZED TRANSISTOR POWER SUPPLY MODEL PS-6-12

6" h x 3" w x 1" h 1 lb. 2 oz. 6-7 v and 12-14 v 12 amps or 6 amps SIZE:
WEIGHT:
INPUT VOLTAGES:
INPUT CURRENTS:
AT NO LOAD:
OUTPUT VOLTAGES:
OUTPUT CURRENT: 1.5 amps or 0.8 amps 200 and 400 v

40 ma at 200 v; 135 ma at 400 v TOTAL OUTPUT RATING: 65 w nominal 65 w nominal TEMPERATURE RISE:

20° C above Ambient 30° C Full Load—85% EFFICIENCY:

UNITIZED **FOR** 6 AND 12 V **OPERATION**



This special designed POWER SUPPLY used with Transmitters rated to 65W. continuous duty, or 75W. intermittent duty; will also supply a receiver with 200 V. @ 40 MA, continuous duty. Highly recommended for use in all MOBILE TRANSMITTER-RECEIVERS, e.g. automended for use in all MODILE INCOMMENTAL Where power source is mobiles, boats, trucks, motorcycles, aircraft, where power source is \$49.50 6 or 12 V. Paralleling doubles ratings. --

MODEL PSK-6-12 KIT FORM

Identical to Model PS-6-12, except in Kit Form. Complete schematic and detailed assembly instructions included. Pre-tested quality assured components included, no other parts to be purchased. Simple to assemble in Heavy Aluminum Case . . . you save cost of labor. _____\$39.50

MODEL PST-6-12; POWER TRANSFORMER

INPUT VOLTAGES:
OUTPUT VOLTAGES:
CONSTANT LOAD:
DUTY CYCLE:
25% to 85 watts

CONSTANT LOAD: up to 65 W.
DUTY CYCLE: 25% to 85 watts
Toroid supplied with 6" leads, Teflon wrapped, epoxy resin coated, proven for salt water use. Unit designed for your own particular power supply.

NOTE: ALL ITEMS EIA GUARANTEED.

SUPPLIERS TO: Hughes Aircraft Co., Martin-Orlando, Patrick AFB, Phileo Corp., Chrysler Corp., R.C.A., etc.



P. O. BOX 1675 CASSELBERRY FLORIDA

TO					ronics, 1675, Cas	, INC. selberry, Fla.
Enc	lose	d please f	ind CHECI	ζ	MONEY	ORDER
TOT	AL	AMOUN	т	,	f	or the following
()	MODEL	PS-6-12	at	\$	each
()	MODEL	PSK-6-12	at	\$	each
()	MODEL	PST-6-12	at	\$	each
shi	PT	'O:				
AD	ORE	ss:				
CIT	Y:.				STA	TE:

HEART OF THE MISSILE COUNTRY



SAN DIEGO—SCM, Don Stansifer, W6LRU—W6GBG is back in San Diego after a tour of duty in Turkey. K6ITH is now active from KG4AO. W6GUP has moved to Blythe from Brawley. K6GJM received his General Class license and was promptly elected president of the Ryan Club. The Ryan Club is conducting code practice two nights a week on 40 meters, K6RZC is chief operator at W6YDK and the station continues to handle traffic. K6ZRC, in Fullerton, is now an OO. W6ELQ is back on the air handling traffic on PAN, CCDN and TCC. KN6TUP, in Pine Valley, has now worked 24 states. W6RCD has worked 97 countries on sideband since March, to bring his phone total to 162 worked. W6BLZ finally got long overdue cards and has applied for his DXCC certificate. W6NXP becomes the lith member of the San Diego DX Club to get his WAZ. K6BHAI was home on leave and attended the convention. Worked KL7MF recently and Hal asked his many San Diego friends to watch for him on 14 and 21 Mc., c.w. and phone. He is ex-W6MI/SIG. He became a grandfather this summer. The October meeting of the San Diego DX Club was held at the home of W6LRU. K6HQI is now EC for 10 meters, replacing W6WYA who resigned recently. K6TXR is net control, and the net is called at 7 p.m. Tue, on 29.5 Mc. K6JPI. K6BPI. K6HQI, W6KBT, W6EOT and W6PKZ participated in three different disaster alerts during September, aiding in two fires and one missing person hunt. Traffic: W6YDK 543, W6EOT 276, W6ELQ 92, W6SK 73, K6EQL 12. W6-

SANTA BARBARA—SCM, Robert A. Hemke, K6CVR—The Santa Barbara Radio Club had Woody Smith, from Gonset Company, give a talk on the Gonset GSB-100. The GSB-100 has some s.s.b. circuits worth looking into. W6BE recently received his Advance Class ticket, K6KPU sold his Viking mobile transmitter and got the Gonset Twins for his new mobile. It sure looks classy. K6DXW worked XEINL, Mexico City, from his mobile rig running only one watt. K6CRJ is back on 10-meter phone with a Viking Adventurer and screen modulator. K6HAV has his Apache transmitter finished now and has been heard on 40 meters. Two new 2-meter stations in the Oxnard Area are W7UVH/6 and K6CNP. Traffic: K6BVA 16, W6FVW 5, W6YCF 3.

WEST GULF DIVISION

NORTHERN TEXAS—SCAI, L. L. Harbin, W5BNG—Asst. SCAI, E. C. Pool, 5NFO. SEC: K5AEX. PAMs: BOO and IWQ. RM: ACK. One thing I like better than to receive an invitation to a hamiest is to be able to attend. The San Angelo Club held its second with approximately 200 in attendance. I was impressed with K5CNB, EC for the County, and the civil defense group. Doc tells me there is an average of 16 stations checking in on the weekly drill-nights. W5NFO went to Tahoka to assist in organizing the Caprock ARC. IEB was elected prex.; K5LIB, vice-pres. There are ten charter members and a code and theory class already has been started. EPO has returned to Ft. Worth after a two-year stay in Japan. VEZ has completed his station set-up with a new 75A-4. ILF/5 is now active in Levelland. HZF is building a sideband rig. After reading the reports from the OOs I think more time should be spent reading the Handbook and FCC regulations than operating. There is a reason but no excuse for harmonics, key clicks and off-frequency operation. Many operators show their appreciation for notices by replying, others seem to ignore them. Better heed the warnings or the FCC will get you. Ft. Worth has an FB 6-meter net going with more than 50 checking in each week. BOO reports 30 sessions for NTO Net for September with 917 checking in and handling 212 messages. Ham Day at the Dallas Pair was a big success with more than 800 present. ETA, our Director, gave a fine talk on "What the ARRL means to You." Traffic: W5SMK 243, BTH 140, BOO 92, K5PXV 55, JSN 44, JBQ 23, DNQ 17, JZK 15.

OKLAHOMA—SCM. Richard L. Hawkins. W5FEC—SEC: K5KFS. RM: JXM. PAMs: DRZ and MFX. Congratulations to BNU, K5BPV and VVQ on meeting the requirements for issuance of Sooner Traffic Net certificates. K5SIX and K50VF dropped the "N" from their calls. NS took the fatal step by adding the s.s.b. kit to his Apache. MRK received an IGY pin for his "Mooner DRZ has the Sooner-Nooner Net going full blast on 7 Mc. He reports 20 sessions, 444 check-ins and 146 messages handled. K5CAY handled over fifty messages from Okinawa to the States. Congrats to K5JCB on his top Okinawa to the States. Congrats to K5JCB on his top score for Oklahoma in the CD Contest. Your SCM attended the ham day at the Texas Fair. K5EGS/6 is being worked by the Lawton hams on 29 Mc. K5KTW is being transferred to Tulsa. Remember, all hams are invited to check into the Oklahoma phone and c.w. nets whether or not you are ARRL members. Oklahoma's Ham of the

FOR THAT PERFECT CHRISTMAS GIFT... CHECK WITH ARROW'S HAM DEPT.!



Globe Sidebander DSB-100

Bandswitching 10-80M; 100W P.E.P. DSB input, suppressed carrier; 40W AM phone; 50W CW.

Amateur Net (Kit)\$119.95 Amateur Net (Wired & tested)... \$139.95

VOX Model 10. For voice operated control, with extra contacts for auxiliary circuits. Plug in socket at rear of DSB Xmtr. Adaptable for other Xmtrs. Kit - \$19.95 Wired & tested - \$24.95 QT-10. Access, for VOX. Wired. \$9.95



Globe Scout 680A

shielded, bandswitching 6-80M, with built-in power supply. High level modulation. Pi-Net output on 10-80 M; link-coupled on 6 M. 65 w CW, 50 w AM, plate modulated. New type, wide view shielded meter. Kit completed with all parts, tubes, pre-punched chassis and detailed instructions.

Amateur Net (Kit)\$99.95 Amateur Net (Wired & tested)...\$119.95

lobe Code Oscillator Kit

Transistor and printed circuit assembly, Code Practice Oscillator, Screw terminal input for key; standard phone tip output jack. Kit complete with

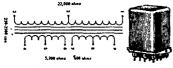
Amateur Net



Hv-Gain Rotobrake

Complete rotating assembly including rotator, brake and wall-map indicator. Built to rotate and hold like the "iron without damage to beam.

Amateur Net \$149.95



Versatile Miniature Transformer

Same as used in W2EWL SSB Rig -March '56 QST. 3 sets of CT windings for a combination of impedances: 600 ohms, 5200 ohms, 22,000 ohms. (By using the centertaps the impedances are quartered). The ideal-transformer for a SSB transmitter. Other uses: in-terstage, transistor, high impedance choke, line to grid or plate, etc. Size only 2" h. x %" w. x %" d. Brand new. Fully shielded.

Amateur Net, each.....\$1,39 3 for \$3,49 10 for \$10.75



Hallicrafters Model \$-38E

Broadcast band 540-1650 kg. 3 shortwave bands 1650 kc to 32 mc. Communications type controls for accurate tuning. Separate bandspread tuning control. Headphone tip jacks on rear. Built-in PM speaker. Oscillator for reception of code signals. Four tubes plus rectifier. 105-125 volts, 50-60 cycles AC-DC.

Amateur Net\$54.95



National NC-60 Special

First all-new, low-priced, shortwave receiver in over 10 years. Continuous coverage of AM Broadcast, Amateur & World-wide shortwave bands with full electrical bandspreads on all frequencies, 540kc-31mc in 4 bands, 15 lbs. Amateur Net\$59.95

Cush Craft Blitz Bug Coax Cable Lightning Arrester

All new lightning arrester for standard coaxial cable. Designed to eliminate heavy static charge build-up. Protects valuable radio equipment. No insertion will not affect performance or S/W/R, to 150 mc.

Amateur Net\$3.95



"Wonder Bar" 10 Meter Antenna

As featured in Nov. 1956 OST. Complete, with 3 & W 3013 Miniductor. Only 8 ft. long for 10 meters.





Twin Noise Squelch Can be installed in any car radio rapidly, Tubes: 6AK5 & 12AX7. DC power input: 150 V. DC to 225 V. DC. Filament: 6 or 12 V. Noise Level Attenuutor: S2. Size: 21/4" x 21/2" x 4".

Amateur Net \$12.95 Field Strength Meter. For both mobile or fixed station use \$11.95

Dampp-Chaser

Reduces frequency drift. Protects your TX, RX, electronic equipment against moisture damage. The safe, efficient Thermo-Electric Dehumidifier chases moisture before it strikes. Never needs attention-refills, baking out or emptying. Complete with clips and instruc tions. Order longest size that will fit inside chassis. 24" attached cord solders to power SW terminals. Original equipment in Hallicrafters SX-101. Model 1E 121/2" long, 8W. 117V. \$4.95 Model 3E 181/2" long, 12W. 117V. \$4.95

Sub-Miniature 0-200 Microampere Meter



A high quality instrument made to rigid U.S. Govt. Specs. by International Inst. Co. (Model 100). Only 1" in diameter. Ideal for limited space applications & transistorized circuits. A natural for the transistorized grid dip oscillator as described in June '58 QS Amateur Net \$3.95 ea. 2 for \$7.50

2" round 0-500 microamperes. Bakelite case. Made by G.E. and Dejur Amateur Net \$2.95 ea. 2 for \$5,50 Weston 2" 0-4 amp RF meter Model 507. A givegway at \$2.95 ea. 2 for \$5.50

A giveaway at \$2.95 ea. Weston 11/2" sq. (ruggedized) 0-100 μα. 2 for \$8.75 \$4.50 eg.

866 filament transformer 110V: primary

MAIL ORDERS PROMPTLY PROCESSED SAME DAY SHIPMENT FROM STOCK

TO SAVE C.O.D. CHARGES, PLEASE INCLUDE SUFFICIENT POST-AGE WITH YOUR ORDER, ANY EXTRA MONEY WILL BE RETURNED.

ALL PRICES F.O.B. N.Y.C.

Arrow's Export Dept. Ships To All Parts Of The World!

ARROW ELECTRONICS, INC.

65 Cortlandt St., New York 7, N. Y. Dlgby 9-3790 525 Jericho Turnpike, Mineola, N. Y. Ploneer 6-8686




Insu-Traps

These streamline hy-gain traps are small (3" diameter) and light weight. Capacitor dielectric and coil form molded high impact styron. Each designed to take 1 KW AM, 2000 watts P.E.P. Individually factory resonated for maximum frequency accuracy. Completely weather sealed, weather proof and airtight (do not breather for years of stable operation. Carbon activated polyethylene covers. Guaranteed for the life of the beam. Hi-Q coils well-removed from any metal mean highest efficiency of isolation action.

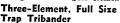
Smallest Total Wind Loading Area Possible in a Full Size Tribander

Triaxial Gamma Match

Triaxial Gamma Match system with coaxially formed reactance cancelling capacitor built-in, makes possible for first time perfect 1:1 SWR on a 3-band antenna. Factory pre-calibrated yet adjustable to compensate for site variations. Exceptional bandwith maintains low SWR over entire band. Permits tuning array for maximum gain with no compromise to facilitate matching.



Top full-size performance in limit-ed space with one transmission line on 10, 15 and 20M. Boom length 6'. Longest element 32'.



There are more 3-Element Trap Tribanders in use than all other 3-Band Beams combined. Boom length 18'. Longest element 32'. Boom





AND THE COMPLETE HY-GAIN ANTENNA LINE

KAIMUKI RADIO COMPANY, LTD.

3620 Waialae Ave. Honolulu 16, Territory of Hawaii Phone 709085

FAST SHIPMENT TO **ALL PACIFIC POINTS** Month: GOL for his many years of faithful participation and help in the traffic nets, Traffic: W5DRZ 223, K5CAY 180, W5ER1 145, K5DUJ 141, W5PNG 69, CCK 63, JXM 54, FEC 40, K5INC 39, W5KY 36, K5LGV 30, CBA 25, W5MFX 25, GOL 17, VLW 13, K5MBK 12, W5FKL 6, SWJ 5, EHC 2.

SOUTHERN TEXAS—SCM, Roy K, Eggleston, W5QEM—SEC: QKF, PAM: K5ZIN, RM: K5BSZ, MVL vacationed in New Mexico and attended the annual Carlbad Pignic He has no 8, Guisset, thirteen-element 2.

vacationed in New Mexico and attended the annual Carlbard Picnic. He has up a Gonset thirteen-element, 2-meter antenna and keeps regular skeds with Alamogordo. LWP has a new shack with rigs for 160 through 2 meters. ES has a new Triband beam. MVL, the OBS at El Paso, sends bulletins at 0900 and 1900 MIST on 3820 kc, and at 1915 MIST on 144,018 kc, Listen for him at these times. KNSQFL worked portable from the Big Bend National Park with some Evidence Scotts. 1915 MST on 144.018 kc. Listen for him at these times. KN5QFL worked portable from the Big Bend National Park with some Explorer Scouts. He handled traffic back to the parents in San Antonio, where KN5QJR was his contact. Congratulations to K5INT, new EC at Yoakum, for signing 7 members in 7 days there. He also has an agreement with the city and county governments for tie-ins with all their agencies. UXO is the new OBS at Village Mills, K5RYS is OPS at El Paso, New officers of the Galveston County Amateur Radio Club are DMM, pres.; K5OHA, vice-pres.; K5OHB, trens.; DJG, secy. K5OQN is the first station to get four 6-meter Century Club certificates. I believe this is a first for the nation, and all with only 6 watts, K5QLN has been mobiling up in Yankee-Land, TKP has been working 6 meters with a 16-milliwatt transistor rig. He has had several contacts with K5QQN over a four-mile path. Glad to hear FCX back on the air. The members of the Corpus Christi Amateur Radio Club would like to express their appreciation to all the stations, too numerous to mention, who were standing by during the Hurricane Ella Alert. There is a new met in Houston on 50.4 Mc. each Sun. at 9000, K5OQN is net control and only AREC members will be answered. This is supervised by AIR the EC at Houston, K5MNIV, Satsuma Valley ARC serv., says the club joined Hardin County folks in celebrating their 100th anniversary. Besides this call CQA/5 and K5HGZ/5 were in operation and K5LPE's circulars gave some 800 persons full data on Amateur Radio, Traffic: W5EGD 192, K5GA 97, KN5QFL 96, QIR 96, K5-MZS 65, W5HKE 64, BVP 51, URW 37, FCX 27.

CANADIAN DIVISION

CANADIAN DIVISION

MARITIME—SCM, D. E. Weeks, VEIWB—Asst. SCM: Aaron Solomon, 1OC. SEC: AEB. Visits to two very active clubs, the SONRA (Society of Newfoundland Radio Operators), St. John's, Newfoundland, and SARC (Sydney Amateur Radio Club), Sydney, N. S., were made by your SCM early in October. Sincere thanks to the executives and members of these clubs for their kind welcome. Vo News: The SONRA group has obtained a new club house and is running classes in code and theory for prospective amateurs. On-the-air meetings of the club are held the 3rd Sun. of every month on 7210 kc. at 10:10 AM. NST. New appointments include VOICZ, who has accepted an Official Observer post. Don't forget the WAVO Award, now available. Details in Sept. 1958 (9ST. Copies of the rules are available from P.O. Box 2125, St. John's, Newfoundland. In v.h.f. news, WIZVH has a Gonset Communicator for 2 meters while VOIAO and WZZRX now operate on 6 meters. Maritime amateurs were saddened by the passing of AO and RW. The Sydney Amateurs are progressing rapidly with their new club house. Piracy of amateur calls has shown a marked increase in recent weeks. Please be on the lookout for offenders and report any incident to this office. Tratfic: VEIADH 30. AEB 11, DB 9, OM 4.

ONTARIO—SCM, Richard W. Roberts, VE3NG—AQE was in to see AVS. RH and PD, along with 2PW, visited EH. WSOTK and WSWE were in to chat with AJR, 3DMX and 3FW also were expected. BUR is busy working 15-meter DX. BZB, mgr. of the OSN/PQN, reports that the net has a new name, the OQN. The Quinte group had an FB turnout in September. DPO is doing an FB job of editing and printing the GBARC club bulletin. The Ottawa ARC officers are WSDP/VE3, pres.; CMW, vice-pres.; EBG, secv.; CDS, treas. The St. Clair Valley Club reports that member WSDPI worked Kurt Carlsen, W2ZXM/MM, on the new Flying Enterprise II in the Arabian Sea. The Scarboro ARC has elected the following officers: EBN, pres.; ASE, vice-pres.; EBMX, seey; Sid Prior, treas, DFA and DFC have a new heam. CNA is on 40-meter c.w

SESSI 'S Gigartic Year End Sale

SPECIAL FACTORY PURCHASE OF BRAND NEW EQUIPMENT

SAVE \$105⁹⁹

over nationally advertised prices on Moradco MB-565 Transmitter and MB-6 Receiver Combination!



MORADCO MB-565 TRANSMITTER

Features turret-type, hooded, illuminated dial. Covers 80-40-20-15 and 10 meters, VFO or crystal controlled. 60 watts input. PI network final operates into 50 to 75 ohm antenna or antenna tuner. Size: 41/8"x11/8"x71/4". Ship, wt. 14 lbs.

SAVE \$5000

Sale Price \$199.50



MORADCO MB-6 RECEIVER

Matches MB-565 Transmitter. 13 tubes – 20-tube performance. 100 kc calibrator, "S" meter that converts to an F. S. meter for transmitter tune-up. 1 microvolt sensitivity. Noise limiter and very sensitive noise-balanced squelch. Size: $\frac{41}{8}$ "x11 $\frac{17}{8}$ "x7 $\frac{11}{4}$ ". Ship. wt. 12 lbs.

SAVE \$5500

Sale Price \$184.50

SALEM ELECTRONIC SALES CORP.

P. O. BOX 1537 • SALEM, OREGON
PHONE: EMpire 4-0721

MONEY-BACK GUARANTEE

15-Day Home Trial will convince you that you have really made a deal! You must be satisfied or your money back!

EASIEST TERMS

10% down on approved credit; up to 24 months on the balance. No carrying charge if paid in full within 90 days.

★ SAVE \$13650 ON COMPLETE MOBILE STATION

★ SAVE \$13365 ON COMPLETE HOME STATION



SALEM ELECTRONIC SALES CORP.

CM3 CONELRAD MONITOR
AND BROADCAST RECEIVER
Sale Price \$2995


90-DAY RMA WARRANTY · All Prices F.O.B. Salem, Oregon

FAST DELIVERY SERVICE-Your	inquiries
and orders handled same day	received.

Ship by Parcel Post (including postage with order).

Ship by Railway Express (will be shipped Express Collect).

☐ Check ☐ Money Order enclosed for sum of \$_☐ Send catalog and Easy Payment forms to fill out.



TENNALAB

BUILDS BETTER BEAMS

for

AMATEUR AND COMMERCIAL SERVICE!

Better Strength

Because our Plytubular Construction, a process of fabricating multi-ply aluminum booms and elements, permits smaller diameters for less ice loading, wind loading, vibration and torque. No struts or braces.

Better Match

Because our Tuneable RG and Coax-O-matic RGX gamma systems are constant, rain or shine. No coils, traps or

Better Price

Because we design for many years of service and guarantee against defective parts for a period of five years. The cost per year of a Tennalab Plytubular Beam is lower than any other, regardless of price.

Catalog No.	Bands	Elements	Amateur Net
9L-101520RG	10-15-20	3-3-3	\$217.50
6L-1015RG	10-15	3-3	105.00
6L-1020RG	10-20	3-3	157.50
6L-1520RG	15-20	3-3	165.00
13L-26RGX	2-6	8-5	65.00
2L-20RG	20	2	67.50
3L-20RG	20	3	107.50
5L-20RG	20	5	225.00
3L-15RG	15	3	65.00
5L-15RG	15	5	157.50
3L-TORG	10	3	55.00
5L-10RG	10	5	107.50
3L-6RG	6	3	37.50
5L-6RG	6	5	65.00
5L-6RGX	6	5	55.00
5L-2RGX	2	5	10.75
15L-2RGX	2	15	75.00
CR-2RGX	2	**	42.50
	er Reflector		42.50

SEE YOUR DISTRIBUTOR OR WRITE

TENNALAB

QUINCY, ILLINOIS

was disappointed when the National Air Show was all but cancelled. Under DSM they were to assist in the control (communications) of the Governor General's Cup Race. Bad weather prevailed. AJA was a visitor to kapauskasing. ELC is back in Toronto. ARF and DVM are back in Bowmanville for the winter. DUU has recovered from his hand injury. RH and TX are the new PAMs. Traffic: VE3BUR 77, NG 75, AUU 70, NO 67, DPO 65, EII 65, BZB 55, EBB 49, DTB 44, DEX 32, CHF 31, EIK 30, DUU 25, KM 24, AJR 23, AML 22, BH 20, BOY 20, ELC 16, DOC 11, CE 10, ELU 9, DSM 7.

QUEBEC—SCM, C. W. Skarstedt, VE2DR—OQN, the c.w. net, meets daily on 3535 kc, at 1900; the Quebec Fone Net daily on 3780 kc, at 1845. The MARC sponsored a successful "Raily." An outstanding attraction proved to be a hidden transmitter hunt. A young chap, Eric Lloyd, posed as a beautiful girl and carried a transmitter hidden in a handbag with a mike (a la Dick Tracy) strapped to his arm. He was accompanied by another court facily who took care at the rower strent. There

soried a successini thany. An outstanding attraction proved to be a hidden transmitter hunt. A young chap, Eric Lloyd, posed as a beautiful girl and carried a transmitter hidden in a handbag with a mike (a la Dick Tracy) strapped to his arm. He was accompanied by another smart lady who took care of the power supply. These two "ladies" received prominent space (plus pictures) in the local press. VE3UV won the 80-meter hunt while ASW copped the first part. MW did a good job as chairman, assisted by TA, H1, AZT and MB, DU was M.C. and W1BUD, from Headquarters, was guest speaker. VV deserves great praise for amassing such fine prizes. As usual Jean (Mrs. BB) worked hard. The rally was well attended by out-of-towners. General News: ACD received phone endorsement. AWK now is ready to apply for WAC. ARH works 144 Mc. VESAT attended the rally and passed on interesting information re VES-Land. K2QJL visited ATL. 70R, while on a 'round-the-world trip, visited XX. AKY now is GZ. IK was VE3AAS. WI, from Joliette, is on 20 meters. AWV is striking DX gold with a quad on 10, 15 and 20 meters. The St. Maurice Valley Club holds regular monthly meetings and is setting a good example by planning now for 1959 Field Day. Ham TV in the Montreal Area is supported by AZT. AKT. JF, AFM and LS. Traffic: VE2DR 133, EC 28.

BRITISH COLUMBIA—SCM, Peter M. McIntyre, VE7JT—SEC: KX. Thanks to EV for his Northern news. ADM is boning up on TV so they can modulate a milk bottle in Dawson Creek to keep the people happy when they get snowbound in the winter. XY has a new house and has chopped holes, etc., for antennas through the new woodwork but eventually he will be back on. AN also is house-building. AKS and EV still are active on some bands. MG is back in Alberta. AD is the new new modern the get snowbound in the winter. XY has a new house and has chopped holes, etc., for antennas through the new woodwork but eventually he will be back on. AN also is house-building. AKS and EV still are active on some bands. MG is back in Alberta. AD is the ne

New Year. 'Iraflic: VETTF 93, AAF 15, FS 14, AD 10, AC 4, AEC 4.

MANITOBA—SCM, James A. Elliott, VE4IE—High-lights of the month were a hidden transmitter hunt, a scavenger hunt and a weiner roast sponsored by the ARLM. Attendance was high and the gang had a fine time. A Smorgasboard is planned for November, which will be the windup for the year. A successful civil defense exercise was held Sept. 19 in which many of the local mobiles participated. Congratulations to TA on winning the No. 1 Worked All Winnipeg certificate. RO made a historic move! George put wheels under his shack and moved, equipment and all, down the main drag of Winnipeg and out to his new QTH at Birds Hill. The ham radio course at Tech. Voc. High is under way with 20 members enrolled. JW has been very busy selling tickets, handling traffic for the north and with Beausejour Radio Club activities, Keep up the good work. Bill. With the cold weather setting in considerable activity is expected from now on. 80 let's hear from you. Traffic. MM 3, HH 2, EN 1, KK 1, NW 1.

MEMBERSHIP CHANGES OF ADDRESS

Four weeks' notice is required to effect change of address. When notifying, please give old as well as new address. Advise promptly so that you will receive every issue of QST without interruption.

RADIO SHACK'S LARGE STOCKS GUARANTEE BEST DEAL AND "SAME DAY" DELIVERY!

WRITE TODAY for Radio Shack's trade-in allowance on your old rig — you'll get a can't-be-beat offer by return mail! And Radio Shack guarantees shipment the same day your order is received! For deals and service, there's no place in the country like the Shack!

NATIONAL'S
NEW NC-303
\$449
(Matching speaker, \$19.95)

CHECK THESE NEW NC-303 FEATURES

NEW front panel SSB selector with exclusive new "IF SHIFT" for instant sideband choice . . . New "Q" Multiplier (notch more than 60 db deep). Complete passband tuning. Separate notch frequency and notch depth controls. NEW 5-position IF selector provides sharp, SSB-1, SSB-2, medium and broad selectivity. .5 Kc, .2 Kc, 4 Kc and 8 Kc bandwidths provide optimum selectivity for SSB, CW, phone, phone net and VHF plus sideband selection. NEW dual noise limiters. Separate automatic noise limiters for AM. Separate double-ended manual limiter for CW and SSB. NEW exclusive WWV converter provision. Accessory calibrator provides one microvolt sensitivity on 10 mc WWV frequency. NEW fine tuning vernier dial drive provides super-precision for CW and SSB tuning. NEW "Fast attack, slow release" AGC.

PLUS ALL THESE

Dual conversion on all bands. Crystal controlled 2nd converter oscillator. Giant, slide-rule dial with ten dial scales covers 160 to 11/4 meters, easily readable to 2 kc without interpolation up to 21.5 mc. Exclusive converter provision for 6, 2 and 11/4 meters. Separate linear detector for SSB, will not block with RF gain full open. Giant "S" meter. Provision for external control of RF gain automatically during transmitting periods. Muting provision for CW break-in operation. Socket for plug-in crystal and WWV calibrator. Accessory socket for powering converters and future accessories. Fifteen tubes including rectifier. Less than 1 microvolt sensitivity with 70-ohm dummy ant. and 10 db sig/noise.

RADIO SHACK


730 Commonwealth Ave., Boston 17, Mass. 167 Washington St., Boston 8, Mass. 230-240 Crown St., New Haven 10, Conn.



FREE

\$9.95 SKILLMAN SPEED MASTER "BUG" WITH NC-303!

Semi-automatic! Silver contacts! \$19.95 Value!





Headphones

WITH THE ALL NEW LOW-PRICED NC-60

Ham 2,000-ohm magnetic headphone set—a \$6 value—free when you buy an NC-60 from the Shack! Four bands: 540-1600 kc, 1.6-4.5 mc, 4.2-12 mc, and 10.5-31 mc. Band spread knob can be used as a vernier on all frequencies. Includes built-in speaker and front panel

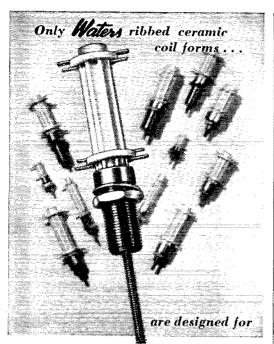
phone jack. Selectivity: 6 db @ 5 kc, 60 db @ 70 kc. Ant. input, 50-300 o hms. \$59.95 (only \$6 down).



FREE!

new 232-page 1959 catalog

	lio Shack Corp. • 730 Commonwealth Ave. ion 17, Mass. • Dept. 12D
	Please quote allowance on
NΑ	ME
AD	DRESS
CIT	YSTATE



TRIPLE-TIGHT SLUG TUNING!

1. NO LOOSE LEADS! Exclusive ribbed construction lets you bring leads under windings to lugs.

2. NO LOOSE LUGS! High-temperature-epoxy cemented lug retainer rings will not loosen when leads are soldered to lugs.

3. NO LOOSE PARTS! New permanent tension device holds parts firmly in place under extreme shock and vibration conditions.

COMPLETE LINE! Waters Ribbed Ceramic Slug-Tuned Coil Forms are available with standard bushings or retractable cores for single or double tuning . . . for frequency ranges from Audio to 250 M. C. and above.

Terminal lug rings are available in silverplated, beryllium copper or silicone-fiberglass rings with up to 4 contact lugs per ring.

WATERS COIL FORMS STOCKED BY:

Eastern Radio Corp., 312 Clifton Ave., Clifton, New Jersey • Electrical Supply Corp., 205 Alewife Brook Pkyway, Cambridge 38, Mass. • General Radio Supply Co., 600 Penn St., Camden, New Jersey • Newark Electric Co., 223 W. Madison St., Chicago 6, Ill. • Wholesale Radio Parts Co., Inc., 308-310 Redland St., Baltimore 1, Md. (Branches in York, Lancaster and Harrisburg, Pennsylvania • Electronic Supply Corp., 2085 East Foothill Blvd., Pasadena, Calif.

Contact your local distributor first . . . or write direct to Waters at Wayland



Waters

MANUFACTURING, INC.

BOSTON POST ROAD
WAYLAND, MASSACHUSETTS

"SimpleX Super" Receiver

(Continued from page 14)

forth with the b.f.o. turned off; you should find a spot where the noise rushes up quickly and then drops off. This is the crystal frequency, and L_3 and L_4 should be peaked again on this frequency if you were a little off the first time.

An antenna connected to the receiver should now permit the reception of signals. With C_1 nearly unmeshed, you will be in the region of the 7-Mc. band, and with C_1 almost completely meshed, you will be near 3.5 Mc. Do your tuning with the compression trimmer in the oscillator circuit, until you find a known frequency (it can be your own transmitter). Let's say your transmitter has a crystal at 3725 kc. Set C_2 at half capacitance and tune with C_6 until you hear your transmitter. You shouldn't need any antenna on the receiver for this test. Once you have the setting for the trimmer, put the antenna on the receiver and look around for other known signals. (CHU, the Canadian standard-frequency station at 7335 kc., is a good marker.) With luck you should just be able to cover the 80-meter band; if you can get one end but not the other, a minor readjustment of the trimmer is indicated.

Once you have acquainted yourself with the 80- and 40-meter bands, and appreciate that you have to peak up the input circuit (C_1) fairly often as you tune across the bands, you are ready to trim up the crystal filter. Run the volume fairly high, so that you can hear noise from the properly-peaked input circuit, and turn C_3 until the noise takes on a higher-pitched characteristic. (The b.f.o. stage is originally set up with C_3 at midcapacitance and L_5 adjusted for lowestpitched noise.) Now tune in a code signal with C2 and swing back and forth through it. "One side" of the signal should be louder than the other. Tune to the weak side with a beat note of around 800 cycles and then adjust C_4 for minimum signal. After a few attempts, juggling C_3 , C_4 , L_3 and L_4 , you should get a condition where the single-signal c.w. effect is quite apparent.

All that remains is to install the dial scale and calibrate it. A 100-ke. oscillator is ideal for this job; lacking one or the ability to borrow one, you will have to rely on other signals. If your crystal filter is 1700 kc. exactly, the 80- and 40-meter calibrations will coincide as they do on the receiver shown in the photographs; if not, the calibration marks will be offset on the two bands.

If you find that you can't get WWV at 5 Mc. with the 150- $\mu\mu$ f. capacitor switched in, it is no cause for alarm. Simply substitute a 130- $\mu\mu$ f. mica in parallel with a 30- $\mu\mu$ f. compression trimmer, and adjust the trimmer so that WWV falls on scale.

Performance

As you acquaint yourself with the operation of the receiver, you will notice that tuning C_1 will have a slight effect on the tuning of the signal.

(Continued on page 180)





GLOBE -HI-BANDE

60 Watts CW mont on both 6 and 2 meters

and all the Harrison Hams

73, Bil Harrison , N2AVA

Best Wishes to all for a Merry Thristmas

and a prosperous and Happy Aew Bear!

Complete Kita 11 2 5 M.:

Factory Wired_3 (48.96

MODERN IN '59! Pnd monologuest Enjoy trisk conversational type QSO's Don't clutter the band with a QRM pro-



Ham Headquarters, USA

YOUR HEADQUARTERS

A of 2-meter and the sum of the s

equipment!



Connect this Clobe NOX-10

ANTI-TRIP: UNIT - Plugs into VOX-10, and keeps it from being actuated by received loudspeaker signals. Model AT-10. Wired and tasted—\$9.95

PEECH BOOSTER

inserted between mike and transmitter; this Filte Choper-Limiter will greatly boost the "talk-power" of any M signal without any increase in input power to the final.

Gamplete Kit—\$15.95 Wired and tested—\$24.95

ALL ROADS LEAD TO HAM HEADQUARTERS, U.S.A.!

because here, in the World's largest trading center, you can get more for your money. Our tremendous you more gives you the benefit of truly lowest overhead young gives you the greatest values, the latest per transaction. You get the greatest values, the latest improved equipment, the lowest prices, the easiest per transaction helpful Service, all with the friend-terms, the "hottest" trade-in deals, all with the friend-liest personal and helpful Service. It really isn't Hurry on in! With the new highways, it really isn't hurry on in! With the new highways isn't hurry on in! With the new highways isn't hurry on in! With the new highway

ENJOY NOW! PAY LATER

Harrison makes easy terms to fit any budget!

"CHARGE IT!" and pay next month, or over

many months! Or, make installments up to

three years. For quickest action, send refer-

ences, 10 % deposit, and state the terms you

73, Bil Harrison, W2AVA

BE MODERN IN '59!

TRANSMITTING QRM

whistle-producing carrier! Put it all into the single or double sidebands, to give your signal more "talk-power" from the same wattage!

If you are not yet ready to go all the way into single sideband, then the new Globe DSB-100 double sidebander is a big step in the right direction—at a low price anyone can afford. Covers all frequencies 3 to 9 mc and 12 to 30 mc with ordinary crystals, or

Puts out a healthy wallop from these in-puts on all three modes:

You can join the swing to sideband. now, for only

\$119.95 Wired and tested \$139.95

SIDEBAND-100 Watts PEP • AM-40 Watts • CW-50 Watts

755A VFO - Ideal for the Sidebander, or any rig! Accurate calibration of all bands 10 thru 160, Complete Kit—\$49.95.
Wired and tested—\$59,95

Coming! The new HARRISON **AMATEUR EQUIPMENT** CATALOG

desire. DO IT NOW!

illustrating all the latest receivers, transmitters, antennas, towers, accossories, etc.

everything for the Haml ASK FOR YOUR FREE COPY

Ham Headquarters, USA'' . . . Since 1925

GREENWICH STREET NEW YORK 7, N. Y.

PHONE: BARCLAY 7-7777

[LONG ISLAND-144-24 HILLSIDE, JAMAICA]

The world-famous **HARRISON** TRADE-IN CENTER

is the greatest! Come, pick your choice from the hundreds of like-new tradeins, all money-saving bargain price tagged! Easy terms, trades.



In other words, tuning C_1 "pulls" the oscillator slightly. To remedy this would have made the receiver more complicated, and the simple solution is merely to first peak C_1 on noise and then tune with C_2 .

You will find this to be a practical receiver in every way for the c.w. (or s.s.b.) operator. The tuning rate is always the same on 80 or 40, or 15 with a converter and 21-Mc. s.s.b. signals tune as easily as those on 3.9 Mc. The warm-up drift is negligible, and the oscillator is surprisingly insensitive to voltage changes. Whether or not the oscillator is insensitive to shock and vibration will depend upon the care with which the components are anchored to their respective tie points.

(Yes, Virginia, there is a Santa Claus. But there is no known way to add an S meter, a.v.c., noise limiter or Q multiplier to the SimpleX Super without additional tubes or semiconductors.)

Wide-Band Dummy Loads

(Continued from page 23)

Appendix

The possibility of wide-band compensation of slightly inductive resistors with shunting capacitors is shown in the

1) Assume a resistance Rs in series with an inductive reactance X₈.

2) The parallel equivalent of Xs is

$$X_{\mathbf{p}} = \frac{R_{\mathbf{s}}^2 + X_{\mathbf{s}}^2}{X_{\mathbf{s}}}$$

3) If X_s is much less than R_s,

$$X_{\rm p} = {\rm approximately} \frac{R_{\rm s}^2}{X_{\rm s}} = \frac{R_{\rm s}^2}{2\pi f L_{\rm s}}$$

4) Where an inductance is paralleled with a capacitance, neither appears to be in the circuit when the capacitive reactance is equal to the inductive reactance. Thus the condition for cancellation of the inductive effect occurs when the parallel inductive reactance Xp equals some parallel

capacitive reactance $X_0 = \frac{1}{2\pi fC}$, which is another way of saving

$$\frac{R_s^2}{2\pi f L_0} = \frac{1}{2\pi f G}$$
 or
$$\frac{R_s^2}{L_0} = \frac{1}{C}$$

5) This last expression has no frequency term in it, showing that a small inductive reactance can be nearly eliminated at all frequencies by a single fixed capacitor.

Technical Correspondence

(Continued from page 44)

band components produced by the telemetry frequencies. As these frequencies are rather closely spaced to the carrier frequency and each other, the result is the generation of at least two complete sets of spurious frequencies plus the original beat frequency, all of which are continuously changing from doppler shift and/or receiver instability.

If, in addition to this, harmonic distortion is present within the receiver or tape recorder, then to add to the existing woes a second-order collection of intermodulation products appears in the output. The result is similar to the search for a needle in the haystack" with the needle being periodically moved.

Having rather thoroughly covered the dark side of the (Continued on page 182)

Meet the Miniature Mini-Tribanders

SMALL SIZE, 3-BAND BEAM (10, 15 & 20)

WITH SINGLE FEED LINE FOR MAXIMUM LEGAL POWER

Insutraps

These streamline hy-gain traps are small (3" diameter) and light weight. Capacitor dielectric and coil form molded high impact styron. Each designed to take 1 KW AM, 2000 watts P.E.P. (as much as higher priced tribanders; more than 3-times the power handling capabilities of others. No need to limit your present or future power to 300 watts!) Individually factory resonated for maximum frequency accuracy. Completely weather sealed, water proof and airtight (do not breathe) for years of stable operation. Carbon activated polyethylene covers. Guaranteed for the life of the beam. Hi-Q coils well-removed from any metal mean highest officiency of isolation action.

CONTRACTOR SERVICES

Boom is 1½" dia. by .065" wall thickness, hot dipped galvanized steel. Elements are 6061T6 high strength aluminum alloy. Telescoping sections of 1", 78", ¾" sizes are used. Heavily plated 10 Ga. steel channels attach all elements

to boom and boom/mast with positive grip. High quality, galvanized and iridite treated hardware used throughout.

Split Insulated Dipole

Split Insulated Dipole Feed with coaxial choke results in SWR of less than 1½:1 on all bands with exceptional bandwidth. No adjustments needed; simply attach 52 ohm feedline to dipole terminals. Heavy 12 Ga. hot dipped galvanized steel channel and polyethylene insulated U-bolts support hy-gain's driven element.

Gain & F/B Ratio:

1565

Hy-Gain's Mini-Tribanders have been carefully tuned for maximum gain and F/B Ratio possible in a reduced also array. Hy-Gain guarantees as much of more gain as any other two, and three element split dipole fed 3-Band Beams, regardless of price.

Two-Element Mini-Tribander

Practically a featherweight, the 2-Element Mini-Tribander weights in at only 38.8 lbs, and is easily one-man installed in the shortest possible time... and nearly anywhere, with its turning radius of only 12', 11''

\$49⁹⁵

Three-Element Mini-Tribander

The 3-Element, Mini-Tribander is extremely lightweight, only 33.8 lbs. With a turning radius of 13', 10", this space-saving beam may be installed almost anywhere, yet boasts most of the features of the hy-gain full-sized trap tribanders.

\$69⁹⁵

10% DOWN HIGH TRADES

Construction

UP TO
24 MONTHS
TO PAY



LECTRONIC SUPPLY

61 H.E. 9th STREET . MIAMI 32, Fla. . Phone FRanklin 7-2511

LECTRONIC SUPPLY

909 MORNINGSIDE DRIVE . MELBOURNE, FLA. . PARRWay 3-1441


LECTRONIC WHOLESALERS, INC.

2345 SHERMAN AVE., N.W. . WASHINGTON 1, D.C. . Phone Hudson 3-5200

-look for the spiral markings of genuine Shakespeare Wonderods.

better omni-directional radiation





New helical antennas

Now — an efficient distributed-load antenna built into a Shakespeare Wonderod! You can mount this shortened antenna on trunk or fender where radiation pattern is best. Superior Shakespeare fiberglass construction, using high grade dielectric materials to reduce power loss.

Style	62-1	62-2	62-3	62-4	62-5	62-6	62-7
Band	30-35 mo	35-42 mc	10 meters	15 meters	20 meters	40 meters	80 meters
Approx. Length	4'*	4′*	4′	4'	6'	6'	6'
Price	15.90			18.75			

Special 40 & 80 meter bumper mount antennas in 8' lengths — \$21.

Amateur net



COLUMBIA PRODUCTS CO. Box 5207, Columbia, S. C.

Subsidiary of the Shakespeare Co.

picture a few positive thoughts on the subject might be appropriate. A few suggestions are given to minimize the difficulties that have arisen from the existing recording procedures.

Receiver tuning procedures may be somewhat different depending upon the type of modulation used in the transmitter. If the transmitter is frequency modulated, the f.m. receiver should be centered on the carrier as in standard tuning procedures, either by using the telemetered signal for tuning or, preferably, a stable reference oscillator whose frequency calibration is known accurately.

In the case of the amplitude modulated transmission, two approaches are possible. First, the receiver may be adjusted so that its hand width is sufficient to receive both sets of sidebands with little attenuation. An alternate procedure would be to operate the receiver more or less as a single-sideband system with a band pass adequate to accept the carrier frequency plus one set of sidebands, with due allowance for doppler shift. In either case, crystal filter operation of the receiver is inadvisable unless the tilter rejection peak is well outside the carrier or highest sideband frequency.

If at all possible a crystal reference oscillator is advisable for tuning purposes. No adjustments whatsoever should be made to the receiving equipment during a satellite pass, with the possible exception of a quick tuning check during the maximum signal condition if a good reference oscillator is not available. One reason for this is that certain types of data-reading equipment—for instance, a wave analyzer—may be sensitive to changes in the noise spectrum as caused, for example, by receiver tuning.

In many cases telemetry signals which may not be at all audible may be translated quite readily. If the presence of the carrier is indicated by an increase in the receiver noise, valid telemetering information may be present and recording should be started at this time. Assuming the receiving system is properly adjusted to pass the carrier and sideband components, the audible signal-to-noise ratio is determined by these adjustments. However, this is not the signal-tonoise ratio as viewed from the standpoint of an individual telemetry channel, which is much more narrow than that of the receiving system as a whole. As a result, the signal-tonoise ratio of the individual telemetry channel is improved by a factor equal to the total receiver band width divided by the telemetry filter band width. This improvement factor in itself is adequate to make an apparently useless signal easily readable. In addition, it is not difficult to read at least 20 db. below the noise existing within the filter band width by employing a technique no more complex than an oscilloscope whose vertical input is the telemetered signal and whose horizontal input is an external audio oscillator. The technique, of course, is that of frequency measurement of the subcarrier oscillator by zero-beating the reference oscillator. The approach is both simple and reliable and has been used in reading many data tapes. This method may be satisfactorily employed even without the use of bandseparation filters for the various telemetry channels.

The final data interpretation from both amateur and professional tape recordings is highly dependent upon an accurate knowledge of the time at which the recordings were made. The signal strength at each receiving station varies greatly between various satellite passes as well as during a single pass. It is necessary, therefore, to analyze the data from several stations which may be receiving the signal approximately at the same time. If the recorded time is not known for each station, the data may be incomplete, confusing, or even worthless. In general, this requirement has been recognized by amateurs who have participated in this program.

Various methods of recording time have been used by amateurs. One amateur handled the problem by switching from telemetered data to WWV for the five-minute voice and code announcements and also for a few seconds' break for each one minute mark. This method, while excellent, generally requires the use of a second receiver. An alternate method that should be quite good would be the accurate setting of a clock or watch to WWV before the satellite pass, and voice recording the time for each minute and five minute period. A third possibility would be the recording of time in code by either an accurate 400-cycle oscillator or the 60-cycle are. line. In either case, the start of the minute would be indicated by a five- to ten-second dash following the code announcement. The use of either an accurate 400-cycle or 60-cycle frequency has the additional merit of providing a check on the exact speed of the recording and reproducing

(Continued on 184)

^{*}marked for intermediate frequencies.



INVEST IN PLEASURE WITH THAT XMAS CASH

Now's your chance to treat yourself to one of these gifts you've always wanted. Christmas-time or any time you'll find Terminal's the place to buy, because . . . "you can always depend on Terminal for your best deal." . . . 73.



AMECO HOME STUDY CODE COURSE:
Unbreakable discs, sample exams,
easy-to-use books. Novice Course:
(to 8 w.p.m.) 45rpm \$5.95, 33½rpm \$4.95, 78rpm
\$6.95. Advanced Course: (to 18 w.p.m.) for Gen'l &
2nd class. 45rpm \$4.95, 33½rpm \$4.95, 78rpm \$5.95



GONSET VHF VFO. Compact, stable, for both 2 & 6 meter COM-MUNICATOR-III models. Sliderule dial. "Spotting" switch. Built-in power supply....\$69.50



TRIPLETT 310. Popular miniature complete AC-DC V-O-M; 20,000 ohms-per-volt sensitivity. \$34.50 Black leather case. \$3.20




DOW-KEY ELECTRONIC ANTENNA CHANGE-OVER SWITCH. Fixed station or mobile, 6.3 or 12.6 volts. 1 kw, TVI-proof, DKC-TRM (1.5-80 mc) or DKC-TR2 (144-148 GO MOBILE WITH "SLIM JIM". Base loading antenna for 10, 11, 12, 15, 20, 40, 80 meters. Accurate, tight contact. Weatherproof.\$17.95



NATIONAL NC-60 SPECIAL Broadcast, Ham, world-wide short wave bands. Electrical bandspread. Built-in speaker. Phone jack. AM-CW & Standby-Receive switches. 115V AC or DC.\$59.95





HALLICRAFTERS \$-38E. World-wide reception on broadcast plus 3 short wave bands. Beautiful, compact, lightweight. Built-in speaker. BFO & Standby switches. Phone jack, 115V AC or DC....\$54.95



HAMMARLUND HQ-100 GENERAL COVERAGE RECEIVER. 540KC-30MC. Electrical bandspread. Q-multiplier. 10 tubes. A hot, fast-selling receiver......................\$189.00




VOCALINE CITIZEN'S BAND TRANSCEIVER JRC-400. Radio communication to 10 miles. Any citizen over 18 gets license — needs no operator license. Simple, rugged. Push-to-talk, Built-in speaker. For 115V AC & 6 or 12V battery.......per pair \$139.50

TERMINAL RADIO CORPORATION

85 Cortlandt St., New York 7, N. Y. WOrth 4-3311 • Cable TERMRADIO

Get On Six For Only \$74.50



The TRA-6 is a combination six meter transmitter and converter

10 watt transmitter using 5763 Uses 25 mc crystals for transmitter Sockets for two crystals with selector

switch for QSY—one crystal supplied Converter is crystal controlled for maxi-

mum stability
Uses 6 or 12 volts for filaments, ac or dc

Tuning meter eliminates mysteries of what is happening inside

Power required: 150 v @ 65 ma. to 250 v @ 90 ma.

Transmitter plate modulated by 6AQ5 for real punch

High gain mike input for xtal or other high impedance mike

For fixed or mobile operation

Tube lineup: Receiver...International Crystal FCV-2

Transmitter . . . 6AU6 Speech, 6AQ5 mod, 6U8 osc & doub, 5763 out

Available in any converter output desired 7-11 mc for communications receiver .5-1.5 mc for broadcast receiver (car radio)

or what do you want?

Comes wired and tested ready to operate with your receiver power supply

Standard time payments

J. WILBUR BABB

ELECTRONICS

DEPT. QST-12

202 W. SEMINOLE, McALESTER, OKLA.

equipment. A worthwhile modification of the above idea would be to continuously record the selected tone at a low level and amplitude key its level for code recording. If possible, the time error should be held to less than one second.

The above information is not meant to discourage the efforts of those who have undertaken measurements of the satellite transmissions but merely to point out possible improvements which might be made in the receiving and recording of data. This laboratory is well aware of the major contributions which the amateur fraternity has made to science. We have the greatest respect for their efforts and results, and fully expect that their contributions to future technology will be equally great.

The writer wishes to express his appreciation to Messrs. N. W. Mathews of the Naval Research Laboratory and L. N. Cormier of the National Academy of Sciences for their comments and suggestions.

- Frank K. Dearborn,
Project Scientist

Technical Topics

(Continued from page 36)

loss. But in order to make computations similar to those above it would be necessary to have tube data covering simultaneous swinging of the control grid and screen at r.f. while using negative bias on the control grid and positive bias on the screen. It is well-nigh impossible to extract the necessary information from currently-published tube characteristics and curves. A meagre amount of operating data has accumulated, all based on amateur experience with particular amplifiers, but practically none of it is quantitative in the sense that it can be used for design purposes.

— G.G.

Screen Protection

Stephen Goch, K2IVB, has pointed out some disadvantages of the screen protective system shown by W4SUD in his circuit on page 36 of the August issue. As K2IVB states, when the contacts of K_1 break as a result of overload, the winding of the relay will be de-energized and immediately close again, resulting in a "buzzer" action. It is also pointed out that during the time the relay contacts are open, the $1000-\mu\mu$ f. capacitor below the relay and the relay are at full d.c. plate potential above ground and should be insulated for at least this value.

One possible remedy for the "buzzer" action would be the substitution of a double-throw relay with a resistor connected between the back contact and ground. This resistor should have a value such that it would draw sufficient current to keep the screen contacts open. The relay contacts would return to normal position upon removal of plate voltage. — Ed.

Strays **

K2SRK tells us that K2YEA has a parakeet which learned to whistle the code during the course of some code practice sessions at K2YEA's.




904 BROADWAY, ALBANY 4 N Y U S A AMATEUR HEADQUARTERS

ALBANY 5-1594

CABLE ADDRESS "UNCLEDAVE"

NITES 77-5891

Suggestion. Leave this page where your XYL is sure to see it. We'll guarantee that Santa Claus will bring the fixed station equipment you've "accidentally" marked. (Especially if you use red pencil!)



VIKING "FIVE HUNDRED" TRANSMITTER

Cat. No. 240-500-1...Kit......Amateur Net \$749.50

VIKING "VALIANT" TRANSMITTER

Cat. No. 240-104-1...Kit......Amateur Net \$349.50

Amateur Net \$439.50 Cat. No. 240-104-2....Wired....


VIKING "RANGER" TRANSMITTER/EXCITER

Cat. No. 240-161-1...Kit.....Amateur Net \$229.50Amateur Net \$329.50 Cat. No. 240-161-2....Wired.....

VIKING "COURIER" AMPLIFIER

Cat. No. 240-352-1 Kit Amateur Net \$244.50

Cat. No. 240-352-2....Wired......Amateur Net \$289.50




NATIONAL NC-303

NATIONAL NC-303
Dual conversion on all bands. Crystal controlled 2nd converter oscillator. Slide-rule dial with ten dial scales, 160 to 11/4 meters; easily readable to 2 kc without interpolation up to 21.5 mc. Exclusive converter provision for 6, 2 and 11/4 meters. Separate linear detector for SSB will not block with RF gain full open. Giant "S" meter. Provision for external control of RF gain automatically during transmitting periods. Muting provision for CW break-in operation. Calibration reset adjustable from front panel. Socket for plug-in crystal and WWV calibrator. Accessory socket for powering converters and styling accessories. future accessories. Fifteer tubes including rectifier. \$449, less accessories.



NATIONAL NC-60 Standard broadcast, CD, WWV, marine, aircraft, amateur and foreign shortwave frequencies clearly marked on giant dial, Operates IIS volt AC or DC. Logging scale and built-in speaker. Exceptional sensitivity, separate tuning coils for each band. Separate general coverage and bandspread tuning capacitors connected in parallel on all bands. Two-gang capacitors tune signal input and HF oscillator. Bandspread knob can be used as vernier on all frequencies. Two-stage amplifier with 50CS output tube. Front panel phone output jack. \$59.95





HAMMARLUND HQ-170

Triple Conversion . . 17-tube superheterodyne circuit with automatic noise limiter. Slot Filter . . Razor sharp, 1.5 KCS at 6 db, Adjustable ± 5 KCS over passband for better than 40 db attenuation. Additional attenuation of 20 db at any point by Slot Depth Control. Separate Linear Detector . . for CW and SSB reception, pius normal diode AM detection. Tuned IF Amplifier . . seven selectivity positions provide mechanical filter type skirt selectivity. Selectable Sideband . . . upper, lower or both sidebands selected from front panel. \$359.

Write Uncledave W2APF with your needs and problems.

Please write for our **Used and Special List!**

WE SPECIALIZE IN FOREIGN TRADE

TIME PAYMENTS 18 Months to pay, life insurance at no extra cost

74 HR SERVICE on stock items



Recent Equipment

(Continued from page 43)

the form of a color-coded harness. Nevertheless, the remainder of the job will constitute a task approaching 50 hours. This time can be easily doubled if you don't follow the instruction-book suggestion to sort out all of the parts before starting the assembly. There is a multitude of small components and pieces of hardware and, if you don't set up some sort of system for yourself, you'll be spending most of your time hunting for the right combination of screw, lockwasher and nut — there are several sizes of each. (Furnished with the kit is a soft plastic nut starter which is the slickest gadget we've seen for fishing a nut onto a screw in a tight place.) You will find it well-nigh impossible to make many of the connections with the standard 100-watt soldering iron with 14-inch tip; a miniature iron with a 1/2-inch tip is essential. As usual, most of the small components are clustered around the miniature sockets and it will pay you to make a close examination after each soldering operation to make sure both that the soldered joint is secure and that there are no shorts. Running down a poor connection or a short circuit after the assembly is complete is likely to be an exasperating chore, since many of the terminals will be hardly accessible to test, or even examination. Particular care should be used in mounting the selectivity switch, because there is very little clearance above the many exposed terminals of components already mounted and wired below the switch (as viewed from the bottom). Also, take a close look at the switch-assembly sketch or you may be putting on the last component when you discover (as the writer did) that you have the whole business reversed!

The dial, which the constructor assembles, has a combination of four gears to drive the tuningcapacitor gang. Two of these gears are of nylon to assure smooth operation and long wear. Another is a spring-loaded split gear to minimize backlash. The pointer for the slide-rule dial is string-driven from a large pulley on the tuningcapacitor drive shaft. String drive is also used between a pulley on the band-switch shaft and the dial-scale drum. The calibrated slide-rule dial scale is 10 inches long and has a calibration mark every 5 kc. on all bands. Each band occupies essentially the full length of the scale. (The tuning range for use as i.f. for the 6- and 2-meter converters which Heath plans to produce shortly is 24 to 28 Mc.) It takes 14 turns of the tuning knob to cover each tuning range. Operators who are accustomed to a weighted free-spinning tuning knob will have to get acclimated to the Mohawk; those who have operated Collins receivers will be right at home.

Alignment

The designers have devised a way of making an accurate alignment without the need for instruments. Preset trimmers are furnished to pad temporarily the 14-Mc. range so that 10-Mc. (Continued on page 188)

FANTASTIC FACTORY CLOSEOUT!



Harvey WELLS DOUBLE CONVERSION R-9 RECEIVER PRICED \$70 BELOW **AMATEUR**

Radio Shack's quick cash to the manufacturer brings you the receiver buy of the year! A great value at the \$159.95 regular amateur net price — now a bargain you may never again be able to equal! Want to talk trade? Write for a quote on your old rig!

FEATURES FOUND ONLY IN RECEIVERS COSTING \$250 AND UP!

Double conversion on all bands! Three tuned RF circuits on each band! High "Q" circuits with all coils slug tuned! Separate osc. coils for each band — no spurious response! Four kc. bandwidth at 6 db point! Complete with 9 tubes and built-in AC supply! App. 6" accurately calibrated dial spread! Vibration-proof rigid steel construction!

FREQUENCY RANGES: (5 BANDS)

80	meters	•	3.5	to	4.0	Mcs.
40	meters				7.3	
20	meters				14.4	
15	meters				21.45	
10-11	meters		26.9	to	30.00	Mcs.

INTERMEDIATE FREQUENCY: 1600 and 260 Kc.

ORAT

730 Commonwealth Avenue, Boston 17, Mass. 167 Washington Street, Boston 8, Massachusetts 230-240 Crown Street, New Haven 10, Conn.

\$159.95 AMATEUR NET

\$9 DOWN **\$8 MONTHLY**

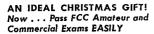
ACCESSORIES MATCHED

Matching speaker kit. 5" heavy-duty speaker with handsome metal cabinet. \$9.95 value, only \$4.95. Order No. 12DR-13020.
2000-0hm headphones—a \$6 value—ONLY \$1.98. Order No. 12DR-9941. 75-foot long-range antenna, ONLY \$1.98. Order No. 12D29315.
Harvey-Wells T-90 companion transmitter, \$179.50 net (\$18 down, \$12 monthly). Order No. 12D45DX076Y.
Harvey-Wells AP8-90 AC power supply for 1-90 transmitter, \$179.50 net (\$8 down, \$8 monthly). Order No. 12D45DX078Y.



New 232-page 1959 catalog

Dept. 12D
RADIO SHACK CORP.,
730 Commonwealth Ave., Boston 8, Mass. Please ship Harvey-Wells R-9 receiver. Also send these accessories: 12DR-13020 12DR-9941 12D29315 12D45DX076Y 12D45DX078Y. I have a to trade — please quote allowance.
□ Send me new 1959 catalog.
NAME
ADDRESS
CITYSTATE



LEARN

and Theory

SIMPLE. FAST, HOME STUDY

78, 45 or 331% r.p.m. Unbreakable Phonograph Records & Easy-To-Understand Books. PASS COMMERCIAL AND AMATEUR EXAMS, AMATEUR THEORY EXAMS YOUR FCC LICENSES

4 AMECO Courses Available:

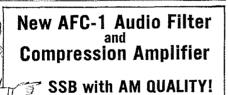
4 AMECO Courses Available:

No. 1—NOVICE CODE COURSE. Von get and keep 10 recordings (alphabet through 8 W.P.M.). Includes typical FCC type code exams. Free instruction book on learning how to send and receive code the simplest, fastest way; plus charts to check your receiving accuracy; plus in album; all for the low price of only: 45 r.p.m. \$5.95 33½ r.p.m. \$4.95 78 r.p.m. \$6.95 No. 2—SENIOR CODE COURSE. Von get and keep everything given in the Novice Course except that you get 22 recordings (alphabet through 18 W.P.M.), plus typical FCC type code exams for General class and 2nd class commercial telegraph licenses. 45 rpm \$10.50 33½ rpm \$9,50 78 rpm \$11.50 No. 3—NEW ADVANCED COURSE. Prepares Novice operators for the amateur general class and second class commercial license tests. Contains 12 recordings (8 through 18 W.P.M.) PLJIS the complete code book — PLUS typical F.C.C. code examinations for general and commercial tests. Al.L for only: 45 r.p.m., \$4.95 33½ r.p.m., \$4.95 78 r.p.m., \$5.95 No. 4—COMPLETE AMATEUR RADIO THEORY COURSE. A complete, simplified home study theory course in radio covering the Novice, Irechnician. Conditional and General classes—all under one cover—with nearly four hundred typical FCC type questions to prepare you for license exam, No technical background required. You also get, FREE, a guide to setting up your own Ham station. All for the amazing low, low price of. \$3.95 No. 5—RADIO AMATEUR QUESTIONS & ANSWERS

No. 5 — RADIO AMATEUR QUESTIONS & ANSWERS LICENSE GUIDE. A "must" if preparing for Novice, Technician or general class exams. Approx. 200 questions & answers (most multiple choice type) similar to ones given on F.C.C. exams. Has 2 typical F.C.C. type exams. Other questions by subjects, easier to study, Low, low price of

FREE LITERATURE AVAILABLE Sold at leading distributors everywhere or write to Dept. Q12

ELECTRONICS CO 1203 Bryant Ave., New York 59, N.Y.



Up to 50 db compression with minimum distortion...100 to 3000 cycle non-ringing audio filter...hi and low impedance input and output... may be used between mike and mike input or between receiver output and speaker...more audio talk power without sideband splatter or overmodulation while increasing audio component up to 50 db above normal level . . . weak signals amplified or strong signals compressed to same level when used for receiving . . . single knob control for audio gain; no other adjustments...pre-set compression level point...size only 3" x 4" x 3"; install in your present equipment ... power requirements 250-300 volts dc at 20 ma, 6.3 volts

AFC-1 complete, less power supply.....introductory price \$29.95 AFC-2 as above, with 3 pos. audio filter, switch compression level control and power supply; size 5" x 7" x 6"....introductory price \$49.95

P & H ELECTRONICS, INC. • 424 Columbia, Lafayette, Ind.

signals from WWV can be used to set the crystal calibrator accurately to 100 kc. From then on. either the calibrator itself or the b.f.o. (calibrated from the calibrator) is used as a signal generator, with the S meter as an indicator. The front end is prealigned and requires no adjustment.

The instruction book is quite complete and anyone who will follow the step-by-step procedure carefully should have no trouble in ending up with a very satisfactory communications receiver. The chassis, panel, cabinet and other mechanical components are not flimsy. With the two panel brackets in place and the receiver in its heavy perforated cabinet, frequency stability under mechanical stress is good. Effects of temperature and humidity have been minimized by the use of ceramic insulation, including coil forms, throughout the high-frequency circuits, and by the crystal-controlled oscillators in the first converter.

The unit measures 19½ inches wide, 115% inches high and 16 inches deep. It weighs 52 pounds, and draws 75 watts from the line.

-D. M.

Field Day Results

(Continued from page 64)

CLASS E

Grouped in this tabulation are the scores of home stations operated from commercial power sources.

Operated from commercial power sources.

WØLPB ¹² 319, W4WKQ 298, K4JIAI⁶ 286, K2EHI 195, W4KFC 184, W3YWU/3² 178, W9BZW 163, K2HTI 163, W3KFC 184, W3YWU/3² 178, W9BZW 163, K2HTI 163, W9NH 159, W1AW ¹² 150, K6UKN 147, WØ1VH 140, K1DRX ² 129, K8EEG 129, K8DEK 126, K40C 3'7 123, W2DRV 121, K6KVC 116, W8DLZ/8¹² 114, W61PH 112, K7AHH 111, W4YOX 106, W8WGR 105, K4CAX 102, K9EYL 102, K2MFF 100, K1CBR 99, W3JNP/3² 93, K4KIR 92, K2PGJ 88, K2YMB ²83, W3SOH 81, W2SKS/3² 75, K6EYJ 75, W44WS 72, K6CJQ 72, K9IKV/9¹¹ 68, K6ORG ¹¹ 67, K3BKT ² 66, W4VTO ²64, K6VKF63, W9VCF 59, W2GIN ²54, K2RGN 50, K4OKZ 50, K9CBE 50, K4KZP 47, K8EJL 46, K5KLA 45, W8UDB 43, K9IWK 42, W4WSF 41, K4TDX 40, W5DW 33, K6APB 31, K2ZIV 30, K6RFZ 30, W2BOT 29, W6AM 29, K8EEB 29, K2VNK 28, W3CWA 27, K3BIX 27, W3CRG 26, W4CAZ 6, W4FIE 25, K2VNL 25, K9EZV 124, K9CMX ²4, W8HE 27, W3SEB 27, W3JWZ 16, WDLP ² 16, KNSH 16, KGHA 13, K1EKE 13, K8HEO 13, W1ADR 12, KNSH 16, KAGKT 4² 11, K5GDF 11, K6HX X 10, W2TIJ 9, W3UJUP 8, W3UJU 8, K1ATY 7, K6CQF 7, W7BED/5 6, K4CQA/8 8, KNDCG 8, W2CVX 5, K2QUY 5, W3KTA 5, K8EXF 5, W1OPH 4, W1ZMB 4, W2KVL 4, WNZRZK 4, W6FFV 3, K9KBC 1, K6PLA 8, K9KBW 3, K9KEP 3, K9KBW 3, K9KEP 3, K9KBW 3, K9KEP 3, K9KBW 3, KNCQBD 3, W7CWN 2, K9KBC 2, K9HLD 2,

¹ W9s DSP GDW, oprs. ² 2 oprs, ³ W8s HXB IAU, oprs. 4 W2EZJ, opr. 5 W6HBF, 2nd opr. 6 KNØMFV, 2nd opr. 74 oprs. ⁸ W9ASG, 2nd opr. ⁹ 9 oprs. ¹⁰ W2SSC, 2nd opr. ¹¹ K2LQU, 2nd opr. ¹² 3 oprs. ¹³ 6 rigs, 25 oprs. ¹⁴ 3 rigs, 12 oprs. ¹⁵ 5 rigs, 23 oprs. ¹⁶ 2 rigs, 9 oprs. ¹⁷ 2 rigs, 2 oprs.

Hints and Kinks

(Continued from page 71)

The neon indicator is then capacity-coupled to the tank coil by soldering a piece of insulated wire to the base of the bulb and bending it so that it is near to, but not touching, the coil. The amount of coupling may be changed by varying the distance between the wire and the coil until the desired brilliance is attained.

This modified coupler is being used at KN3BZI to load a new 40-meter vertical and the results indicate that the modification was well worth the little effort involved.

> — Walter J. Bannister, KN3BZI Walter J. Stauffer, jr., KN3DWY

afayette HEADQUARTERS for FICOL

NEW MODEL 720 90-WATT CW TRANSMITTER



AVAILABLE ON EASY-PAY PLAN ONLY 10% DOWN

KIT 79.95 WIRED 119.95

Covers 80 thru 40, 20, 15, 11, 10 meters (popular operating bands) with one knob band-switching, 6146 final amplifier for full "clean" 90W input, protected by clamper tube circuit, 6Cl6 Colpitts Oscillator, 6AQ5 clamper, 6AQ5 buffermultiplier, CJ34 rectifier. "Novice limit" calibration on me'er keeps novice inside the FCC-required 75W limit. No shock hazard at key. EXT plate modulation terminals for AM phone modulation with 65W input. Excellent as basic exciter to drive a power amplifier stage to maximum allowable input of 1KW. Very effective TVI suppression. Ingenious new "low silhouette" design for complete shielding and "living room" attractiveness. Finest quality, conservatively rated parts, coper-plated chassis, ceramic switch insulation. 5" H, 15" W, 9½" D.

NEW! Miniature Panel Meters

. D'ARSONVAL MOVEMENTS ONLY 1-9/16" SQUARE FACES

TM-11 S Meter

 JEWELLED BEARINGS ACCURACY 2% OF FULL SCALE



UNUSUALLY LOW-PRICED FOR SUCH EXCELLENT OUALITY



IMPORTED

IMPORTED Ruggedly built miniature panel meters having zero adjustment screws, silvered dials, black numerals and clear glass fronts. Shpg. wt., 8 oz.

"S" METER — Standard "ham" signal strength indicator.

A 0-1 ma dc meter calibrated in S units from 0-9. Scale terminates in + 10 and + 30 db calibrations and also fully calibrated linearly 0-5 and 0-10.

VU METER — Volume level indicator calibrated in standard — 20 to +3 VU and 0-100% ranges. Indicates output level with complex audio wave-forms. Standard VU meter damping.

TM-10 VU MeterNet \$3.95 RF AMMETER 0-5A-Calibrated in .25A divisions

TM-500Net 3.95 0-1 DC MILLIAMMETER - Calibrated in .05 mg divisions on

a linear scale. TM 400Net \$3.75

DC AMMETER 50-0-50-Calibrated in 5A divisions

DC AMMETER 0-10A-Calibrated in .4A divisions TM-511Net 3.95

Safayette Radio

165-08 LIBERTY AVENUE JAMAICA 33, N.Y.

NEW YORK, N.Y. BOSTON, Mass. BRONX, N.Y. NEWARK, N.J. PLAINFIELD, N.J. 100 6th Ave. 110 Federal St. 542 E.Fordham Rd. 24 Central Ave. 139 W. 2nd St.

NEW! MODEL 730 UNIVERSAL MODULATOR-DRIVER



49.95 WIRED 79.95

AVAILABLE ON EASY-PAY PLAN ONLY 10% DOWN

Deliver 50 watts of undistorted audio signal for phone opera-tion, more than sufficient to modulate 100% the EICO 720 CW Transmitter or any xmitter whose RF amplifier has a plate input power of up to 100W. Balance & Bias adjust controls. Inputs for crystal or dynamic mikes. Excellent deluxe driver for high-power class B modulation. ECCB3/12AX7 speech am-plifier, 6AL5 speech clipper, 6AN8 amplifier driver, 2-EL34/ 6CA7 power output. EM84 over-modulation indicator. GZ34 rectifier. 6" H, 14" W, 8" D.

MODEL 710 GRID DIP METER

KIT 29.95 WIRED 49.95 (Includes complete set of coils for full



band coverage.) Exceptionally versatile. Excellent absorption wave meter. Ham uses; pre-tuning and neutralizing xmitters, uses; pre-tuning and neutralizing xmitters, power indication, locating parasitic osc., antenna adi., correcting IVI, de-bugging with xmitter power off, determining C, L, Q. Easy to hold and thumb-tune with one hand. Continuous 400 KC-250 MC coverage in 7 ranges, pre-wound 0.5% accurate coils. 500 µa meter movement. 6AF4(A) or 6T4 Colpitts osc. Xmfr. operated sel. rect. 21/4" H, 2-9/16" W, 67/4".

NEW! SEMI-AUTOMATIC "BUG"



Fully the equal of keys selling at almost twice the price! 7



260 GIANT-SIZED PAGES Tafayette Radio VI P. O. BOX 511 JAMAICA 31, N. Y

CATALOG

NAME
ADDRESS
CITY
ZONE STATE

Send FREE CATALOG 590



ollius

32S-1 TRANSMITTER 175 WATTS PEP INPUT 80 THROUGH 110 METERS 10 DB RF FEEDBACK **AUTOMATIC LOAD** CONTROL UPPER & LOWER SSB, CW

75S-1 RECEIVER 2.1 (furnished) AND 5KC MECHANICAL FILTERS BROAD POSITION FOR AM

CRYSTAL CALIBRATOR UPPER & LOWER SSB, AM, CW

PLUS MANY OTHER FINE FEATURES

First amateur station co-ordinated to operate as transmitter-receiver or as a transceiver.

Ask about our Easy Payment Plan

1234 S.W. STARK

PORTLAND 5, OREGON

PORTLAND RADIO SUPPLY CO. 1234 S.W. STARK PORTLAND 5, OREGON Att Attn: Bill, W7AEF Dear OM:

I would like information on the Collins equin-

	checked off		
∏ S/L		/M-1 KWS- payment plan	1 □ 75A-4
Name			
Address	***************************************		
City			Zone
State			

I.A.R.U. News

(Continued from page 65)

Philippine Islands: Elpidio G. DeCastro, Philippine Assn. for Radio Advancement, 2046 Taft Ave., Pasay City Poland: PZK QSL Bureau, P.O. Box 320, Warsaw 10 Portugal: Rua de D. Pedro V., 7-4°, Lisbon Roumania: A.R.E.R., P.O. Box 95, Bucharest Saar: P.O. Box 310, Saarbrucken Salvador: YS1O, Apartado 329, San Salvador Singapore: via Malaya South Africa: S.A.R.L., P.O. Box 3037, Capetown Southern Rhodesia: R.S.S.R., Box 2377, Salisbury Spain: U.R.E., P.O. Box 220, Madrid St. Vincent: VP2SA, Kingstown Sweden: S.S.A., Stockholm 4 Switzerland: U.S.K.A., Knutwil Syria: P.O. Box 35, Damascus Trinidad: John A. Hoford, VP4TT, Box 554, Port-of-Spain Tunisia: François DeVichi, 5 Rue Can Robert, Tunis Uganda: P.O. Box 1803, Kampala Uruguay: R.C.U., P.O. Box 37, Montevideo U.S.S.R.: Central Radio Club, Postbox N-88, Moscow Venezuela: R.C.V., P.O. Box 2285, Caracas Virgin Islands: Richard Spenceley, Box 403, St. Thomas Wake Island: T. D. Musson, P.O. Box 127 Yugoslavia: S.R.J., Postbox 48, Belgrade

Correspondence From Members

(Continued from page 94)

the best group of OM and YL Technicians you could ask for plus the fact we have the largest and most efficient emergency net (Tarrant County Six Meter Emergency Net) that has ever been in this part of the country; past, present and probably future. - Eddie Kuykendall, W5UXP

> 23305 Churches Road Detroit 41, Michigan

Editor, QST:
The "Video Ranger" is your responsibility. The FCC has authorized you to officiate at his license test and check his code speed to see if he will qualify as a Technician. If there are any Technicians operating at the present time who are not qualified, or lack the knowledge of c.w. (5 w.p.m.), or are ignorant of our amateur radio laws, it is because some one of your own class proved himself not qualified to perform this important task in the first place.

My suggestion to all of the General and Advanced Class operators is this: clean your own house first, instruct the Technician applicant of his obligation at the time you officiate at his test. Don't give the applicant the benefit of any doubt; conduct an honest test. This may keep the "playboy" off our 50-Mc. band and leave room for some serious Technicians to pursue their radio hobby to its extreme. – George Squires, W8SDK

DXCC

Mullin Lane Wilmington 3, Delaware

Editor, QST:

I think it would be nice if we had DXCC for all c.w. DXCC for all a.m. phone, DXCC for all single sideband, and DXCC for all single-handed.

- Joe Gillson, W3GAU

OBITS

Box 485, Linfield College McMinnville, Oregon

Are people who check into nets with negative traffic engaged in some sort of a business like selling short in the stock market? - Ed G. Dolan, K7AAW

FEEDBACK

In "An All-Electronic Key and Keyer," by Jack Livingston, K2POO, October 1958 QST, on page 28, L_1 should be listed as a Stancor A3850 or equivalent.



IMPORTANT NEW BOOKS

FUNDAMENTALS OF TRANSISTORS (2nd edition) by Leonard M. Krugman, P.E. This, the second edition, (revised and expanded) modernizes the highly successful and popular first edition, so as to embrace the latest developments in the transistor art. #160,

A-C CIRCUIT ANALYSIS (Electronic Technology Series) edited by Alexander Schure, Ph.D. Fundamental concepts of alter-nating current made completely understandable, Comprehensive mathematical treatment. #166-19, \$1.80.

mathematical treatment. #166-19, \$1.80.

CONDUCIANCE DESIGN OF ACTIVE CIRCUITS by Keats A. Pullen, Jr., Eng.D. The non-linearity of electron tubes and transistors has for many years greatly complicated the design of active circuits associated with these devices. This book presents a proven method of overcoming these complications. It presents the conductance technique as applied to the design of a wide variety of vacuum tube and transistor amplifier, mixer and oscillator circuitry, in the broadest sense. #207, Cloth Bound, \$9.95.

BASIC PULSES by Irving Gottlieb, P.E. Pulses are vital in every area of electronics-computers, radar, industrial, television. This 'picture-book' course covers the nature, measurement and application of pulses. #216, \$3.50.

VACUUM TUBE CHARACTERISTICS (Electronic Technology Series) edited by Alexander Schure, Ph.D. Provides an extremely comprehensive discussion on vacuum tubes, their constants and characteristics making the fundamentals of vacuum tubes completely understandable. #166-22, \$1.80.

pletely understandable. #166-22, \$1.80.

HOW TO TROUBLESHOOT A TV RECEIVER (2nd edition) by J.

Richard Johnson. The second edition of this highly popular book
has been expanded and brought up-to-date. Shows how to pinpoint troubles in all types of TV receivers and how to repair
them easily and quickly. #152, \$2.50.

METALLIC RECTIFIERS & CRYSTAL DIODES by Theodore Conti.
Covers background, construction, characteristics and applica-

tions of crystal diodes and metallic rectifiers. #213, \$2.95

FAMOUS 'PICTURE-BOOK' COURSES

Easy, Low Cost Way to the Most Modern Electronic Know-How

BASICS OF DIGITAL COMPUTERS by John S. Murphy. #196, 3 vols. soft covers, \$7.50; #196H, Cloth Bound, \$8.50. BASIC ELECTRONICS by Van Valkenburgh, Nooger & Neville, Inc. #170, 5 vols., soft covers, \$10.00; #170H, Cloth Bound, \$11.50. BASIC SYNCHROS & SERVOMECHANISMS by Van Valkenburgh, Nooger & Neville, Inc. #180, 2 vols., soft covers, \$5.50; #180H, BASIC TELEVISION by Alexander Schure, Ph.D., #198, 5 vols., soft covers, \$10.00; #198H, Cloth Bound, \$11.50. Cloth Bound, \$6.95. BASIC ELECTRICITY by Van Valkenburgh, Nooger & Neville, Inc. #169, 5 vols., soft covers, \$10.00; #169H, Cloth Bound, \$11.50.

BASIC ELECTRICAL POWER DISTRIBUTION by Anthony J. Pansini, P.E. #187, 2 vols., soft cover, \$4.80 per set.

UNDERSTANDING VECTORS & PHASE by Rider & Uslan. #103,

BASICS OF PHOTOTUBES & PHOTOCELLS by D. Mark. #184, \$2.90.

INDUSTRIAL CONTROL CIRCUITS by Sidney Platt. #202, \$3.90. RADIO OPERATOR'S LICENSE Q & A MANUAL (6th edition) by

GETTING STARTED IN AMATEUR RADIO by Julius Berens, W2PIK, #199, \$2.40. BROADCAST OPERATOR'S HANDBOOK (2nd edition) by Harold

INTRODUCTION TO COLOR TV (2nd edition) by Kaufman & Thomas. #156, \$2.70.

HOW TO USE TEST PROBES by A. Ghirardi & R. Middleton. #165, \$2.90.

OBTAINING & INTERPRETING TEST SCOPE TRACES by John F., Rider. #146, \$2.40.

HOW TO USE METERS by John F. Rider. #144, \$2.40.

Milton Kaufman. #130, Cloth Bound, \$6.60. MARINE RADIOTELEPHONE PERMIT Q & A MACCIass Operator by Milton Kaufman. #206, \$1.35.

E. Ennes. #138, Cloth Bound, \$5.40.

WHICH OF THESE RIDER TITLES WILL HELP YOU KNOW MORE...EARN MORE IN 1959?

FOR MORE HOBBY FUN, CAREER ADVANCEMENT BASIC VACUUM TUBES AND THEIR USES by Rider & Jacobowitz. #171, soft cover, \$3.00; #171H, Cloth Bound, \$4.50.

\$1.25.

TELEVISION — HOW IT WORKS (2nd edition) by J. Richard Johnson. #101, Marco, \$4.60; #101H, Cloth Bound, \$5.50. CLOSED CIRCUIT TV SYSTEM PLANNING by M. A. Mayers & R. D. Chipp, P.E. #203, Cloth Bound, \$10.00.

HOW TO READ SCHEMATIC DIAGRAMS by D. Mark. #208, \$3.50.

ELECTRONICS TECHNOLOGY SERIES

ELECTRONICS TECHNOLOGY SERIES
#166-RC & RL Time Constant, \$.90. #166-2-FM Limiters & Detectors, \$.90. #166-3-Frequency Modulation, \$.90. #166-4-Crystal Oscillators, \$1.25. #166-5-A-M Detectors, \$1.25. #166-6-Limiters & Clippers, \$1.25. #166-7-Multivibrators, \$.90. #166-8-R-F Transmission Lines, \$1.25. #166-9-Amplitude Modulation, \$1.25. #166-10-Blocking Oscillators, \$1.25. #166-11-Wave Propagation, \$1.25. #166-12-Superheterodyne Converters -& I-F Amplifiers, \$.90. #166-13-L-C Oscillators, \$1.25. #166-14-Antennas, \$1.50. #166-16-Inverse Feedback, \$.90. #166-16-Resonant Circuits, \$1.25. #166-17 Electrostatics, \$1.35. #166-18-D-C Circuit Analysis, \$1.35. #166-21-Vacuum Tube Rectifiers, \$1.50. #166-28-Impedance Matching, \$2.90. #166-24-Gas Tubes, \$1.50.

REPAIRING TELEVISION RECEIVERS by C. Glickstein. #191, \$4.40. PICTORIAL MICROWAVE DICTIONARY by Victor J. Young & Merideth W. Jones. #188, \$2.95.

INTRODUCTION TO PRINTED CIRCUITS by Robt. L. Swiggett,

#185, \$2.70.

GET THE MOST OUT OF YOUR HI-FI EQUIPMENT

STEREOPHONIC SOUND by Norman H. Crowhurst. #209, \$2.25. HIGH FIDELITY SIMPLIFIED (3rd ed.) by H. Weiler. #142, \$2.50. HI-FI LOUDSPEAKERS & ENCLOSURES by Abraham B. Cohen. #176, Marco, \$4.60; #176H, Cloth Bound, \$5.50.

REPAIRING PORTABLE & CLOCK RADIOS by Ben Crisses & David Gnessin. #224, \$2.75.

HOME AIR CONDITIONING—Installation & Repair by J. Derman, F. Makstein, H. Seaman. #211, \$3.50.

HOW TO INSTALL & SERVICE INTERCOMMUNICATION SYSTEMS by Jack Darr, #189, \$3.00.

GUIDE TO AUDIO REPRODUCTION by D. Fidelman. #148, \$3.50. HOW TO SELECT & USE YOUR TAPE RECORDER by David Mark. #179, \$2.95. FOR BETTER AND MORE_PROFITABLE SERVICING

REPAIRING HI-FI SYSTEMS by David Fidelman. #205, \$3.90.

HOW TO SERVICE TAPE RECORDERS by C. A. Tuthill. #167. \$2.90. TV PICTURE TUBE-CHASSIS GUIDE by Rider Lab Staff. #204. \$1.35.

HANDBOOK OF 630-TYPE TV RECEIVERS by Miller & Bierman

VALUABLE AIDS FOR ENGINEERS, ADVANCED TECHNICIANS

TRANSISTOR ENGINEERING REFERENCE HANDBOOK by H. E. Marrows. #193, Cloth Bound, \$9.95.
CONDUCTANCE CURVE DESIGN MANUAL by Keats A. Pullen Jr., Eng.D. #210, Stiff Cover Spiral Bound, \$4.25.
PHYSICS & MATHEMATICS IN ELECTRICAL COMMUNICATION by James Owen Perrine, Ph.D. #219, Cloth Bound, \$7.50.

Look for these books at the Rider display at your jobber or bookstore. If not available order direct:



JOHN F. RIDER PUBLISHER, INC. 116 WEST 14th Street, N. Y. 11, N. Y. In Canada: CHARLES W. POINTON, LTD., 6 Alcina Avenue, Toronto, Ontarie Dept. Q-12

Note: All books soft cover except where noted.



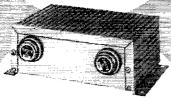
MANUAL-Third

Dramatic Announcement from TRANSCON

Sensational New TRANSISTORIZED POWER SUPPLIES


KIT FORM OR FACTORY-WIRED

Choose from a line-up of models supplying from 161/4 to 120 Watts continuous duty output. All units are designed for 12-14 VDC BUT can be changed in moments to 6-7 VDC* by substituting two resistors which are supplied with each unit. Complete with mounting brackets.



MODEL H600 - CONTINUOUS DUTY OUTPUT: 120 Watts Single Output Dual Output (Simultaneous)

Kit, \$59.95 Factory-wired, \$68.95 Size: 2.5/16". High x 5" Wide x 6"/4"



MODEL H-250 - CONTINUOUS DUTY OUTPUT: 161/4 Watts Single Output Oual Output (Simultaneous)

Kit, \$33.95

Factory-wired, \$39.95

MODEL H311 - CONTINUOUS DUTY OUTPUT: 30 Watts Single Output Dual Output (Simultaneous)

Kit, \$42.95

300VDC @ 100MA 300VDC @ 50MA 150VDC @ 100MA Factory-wired, \$49.95

MODEL H325 - CONTINUOUS DUTY OUTPUT: 48% Watts Single Output 325 VDC @ 150MA Dual Output (325 VDC @ 75MA (Simultaneous) (1621/2 VDC @ 150MA

Kit, \$47.95 Factory-wired, \$55.95

MODEL H375 - CONTINUOUS DUTY OUTPUT: 75 Watts

Single Output 375 VDC @ 200MA Dual Output 4 375 VDC @ 100MA (Simultaneous) 1 18742 VDC @ 200MA Kit. \$53.95 Factory-wired, \$62.95 All of above models 2-15/16" high x 3" Wide x 61/2" Long (Over Brackets)

WRITE TODAY FOR FURTHER INFORMATION:

ARROW ELECTRONICS, INC. 65 Cortlandt St., New York 7, N. Y.

Gentlemen: Please send me information about the complete Transcon Line

Name .

Address

ELECTRONICS, INC.

York 7. N. Y. Digby 9-3790 65 Cortlandt St., New 525 Jericha Turnpike, Mincola, N. Y. Plancer 6.8686


New Apparatus

Johnson Sockets for External Anode Tubes

CONSIDERABLE item of expense in the construc-A tion of equipment using external-anode tubes such as the VX150A and 4X250B is the socket required. Because of the special by-passing and cooling problems encountered with these tubes, a socket suitable for them is necessarily somewhat complex and costly. A new line of sockets introduced by the E. F. Johnson Company offers amateurs opportunities for savings in certain applications for tubes of this type.

One convenient form, the 124-107-1, lower right, consists of the basic socket in a lightweight silver-plated mounting saddle. The cathode terminals are insulated from ground. The No. 124-108-1, not shown, is similar except that the cathode terminals are inherently grounded.

The simplest and least expensive socket is the No. 124-109-1, shown at the lower left in the photograph. This is the basic socket only, without the mounting saddle, and with no provision for grounding the cathode terminals automatically when the socket is mounted in place. This



Johnson sockets for external-anode tetrode tubes are available in several forms. By-pass assembly, upper left, and chminey, right rear, may be added as accessories.

part is built into the No. 124-110-1 assembly, upper center, which includes a low-inductance $2700-\mu\mu f$. by-pass capacitor in the silver-plated housing. Spring tabs contact the screen ring of the tube at eight points. This complete assembly is available with insulated or grounded cathode terminals, Numbers 124-110-1 and 124-112-1, respectively. The latter is not included in the picture.

Part No. 124-113-1, upper left, is a separate by-pass capacitor assembly for use with the 124-107, 108, 109 and 144-1 sockets. Its built-in screen bypass has a capacitance of 1450 $\mu\mu$ f., tested at 1000 volts d.c. The No. 124-114-1, lower center, is the same as the 108, except that it has the low-inductance grounding on the cathode terminals, Pins 2, 4, 6 and 8.

A chimney of heat-resistant steatite, No. 124-(Continued on page 194)



Only seven years ago Gene Chmielewski was just another amateur 'ham' working out of Bayonne, New Jersey. Today, Gene is a successful Senior Field Engineer directing a team of Philco TechReps now installing and maintaining a new multi-million-dollar radar facility in Montana.

W2UUG

Besides monitoring just about every phase of this operation, Gene is concerned with the evaluating, modifying and installing of new radar gear; establishing equipment reliability; co-ordinating the efforts of the project groups under his supervision; maintaining adequate liaison with the home office; and handling a myriad of managerial problems that crop up daily. Obviously, Gene has come a long way since 1951, Let's look at his record.

Starting at rock bottom as a Maintenance Specialist, he quickly displayed the initiative and ability that have earned him his responsible assignments. Philco made available to him, as it does to all TechReps, the

ELECTRONICS: Communications, Radar, Sonar, Navigational Aids, Guided Missiles, Antenna Systems, Microwave, Computers, Telemetering, Technical Writing

ELECTROMECHANICAL: Power Distribution, Diesel Generators, Electrical Controls

TELEPHONE: Central Office, Installers, Traffic Engineers, Switchboard, Outside Plant

most advanced correspondence courses on electronics yet developed by industry for free distribution to its qualified employees. Thus adding to his practical electronics know-how, Chmielewski advanced speedily from Maintenance Specialist to Maintenance Engineer and on to Field Engineer, before his elevation to Senior Engineer. Other promotions to Project and Group Engineer lie ahead.

Gene is one of more than 3,000 engineers and technicians assigned to vital electronic installations throughout the free world. These TechReps, performing engineering and maintenance services on worldwide communications systems, early warning radar networks, field testing and instrumentation of offensive/defensive missiles and systems, are already on the ground floor of tomorrow's important satellite programs. As with other TechReps, Chmielewski's stateside and foreign assignments have led him into areas and avenues of interest seldom explored by desk-bound engineers.

If your professional interests, experience and ambitions are in electronics you may find — as Eugene Chmielewski did — a fascinating career as a TechRep.

Engineers and Technicians, AT ALL LEVELS, are invited to investigate the many openings now available. For an interview in your city and a copy of our full color booklet — "PHILCO . . . FIRST in Employment Opportunities,"

Write to C. F. GRAEBE, Personnel Manager, Dept. 10-A

PHILCO

TECHREP DIVISION

22nd & Lehigh Avenue

Philadelphia 32, Pa.

MORE RADIATED POWER

WITH

MARK HELI-WHIP* ANTENNAS

The greater efficiency of MARK HELI-WHIP Antennas is proved dramatically by actual on-the-air tests. Spiral wound on a fibre glass rod, the HELI-WHIP matches 50 ohm cable with extremely low SWR. Both single band (10–15–20–40–80M) and 3-band (10–15–20M) types load beautifully without traps or adjustments. Single band 10 and 15 meter HELI-WHIPS are 4 ft. and others are only 6 ft. They actually improve the appearance of your car. Special trunk or fender mounts available. Order from your Ham gear Supplier.





BOX 87-A, NORTHFIELD, ILL.

AVAILABLE EXCLUSIVELY FROM BERTON'S, INC.

111-1, right rear, is available for use with these and other types of sockets. It directs the air flow through the fins in the external anode assembly, for most effective cooling.


This choice of socket assemblies and components makes possible the use of the simple and relatively inexpensive basic sockets for many applications where the by-passing ring and other features of the complete assemblies may not be required. Examples would be audio equipment and r.f. uses where extremely low-inductance screen by-pass leads are not vitally important.

- E. P. T

The Cushcraft 2-Meter Halo

With horizontal polarization in general use through nearly all of the United States, the operator of a 2-meter mobile station must go to a horizontal antenna of some kind if he is to achieve maximum coverage. The 144-Mc. halo by Cushcraft * makes this easy.

The halo is solidly built, and should stand the rigors of mobile operation indefinitely. The radiating element is ½-inch tubing, with closed ends. The block by which it is mounted (to a support ½ inch in diameter) is solid aluminum, equipped with heavy set screws.



The feedline may be coaxial line of any size or impedance. Matching is by means of a coaxial variable capacitor and an adjustable clamp between the capacitor arm and the driven element. The position of the gamma clamp is set for 52 ohms at 145 Mc., at the factory, but readjustment for other line impedances or different operating frequencies is a simple matter if one has an s.w.r. bridge. The 145-Mc. setting is close enough for good operation over at least the lower half of the band.

— E. P. T.

*Cushman Products, 621 Hayward St., Manchester, N. H.

Miniature Components

As Part of a program of miniaturizing standard components that have been part of the line for many years, the James Millen Manufacturing Co., Malden, Mass., has added extensively to its catalog of miniature parts. Some of the new (Continued on page 196)







allow you more for Christmas giving. So select the finest while you save...give Hallicrafters

SX101 MARK III—IT'S ALL AMATEUR—Full ham coverage. 160-10 meters. Slide rule dial with 40:1 tuning knob ratio. Full gear drive from turning knob to gang condenser. Built-in 100 kc. crystal calibrator, Precision temperature compensation plus heat cycling for lowest drift, second conversion oscillators crystal controlled. Sensitivity—one uv or less. Dual conversion, exclusive upperlower side band selection. 5 steps of selectivity, 5 kc to 500 cycles at 6 db down. Teenotch filter for heterodyne reduction. Finished in satin black and light gray. Less speaker. 395.00

SX100—LOW COST SSB RECEPTION — A dual conversion, continuous coverage ham receiver with 538-1580 kc and 1.7-34 mc covered in 4 bands with velvet precision gear drive tuning, "Upper-lower" SSB selection, plus notch filter reject unwanted heterodynes. Selectivity variable in 5 steps: 5 kc to 500 cycles, Built-in 100 kc, crystal calibrator. Sensitivity less than 1 uv on all bands. Trimmer compensates for various impedance antennas. Gray and satin black cabinet with brushed chrome trim. Size: 181/2"W, 9"H, 11"D. Less speaker. 42 lbs.

295.00



To constant

Trade Now . . . Save Now on

hallicrafters finest



3A LINEAR AMPLIFIER—Conservative

 HT33A LINEAR AMPLIFIER—Conservatively rated 1 kw. Ideal companion unit for HT-32. A PL-172 pentode operating Class AB1 provides excellent stability, higher efficiency and greater overload capacity, 50-75 ohm resistive input requires no tuning or neutralization. One knob bandswitching 80 thru 10 meters. Metered circuits include grid, screen, cathode current—plate voltage, R.F. output tuning indicator. Special tan insures cooling. Variable pi network output. Size 10½"H x 20" W x 17" D. Shpg. wt., 130 lbs. 795.00



The second second



SR-34 6 AND 2 METER STATION
—For AM or CW. Combines all the functions of both receiver and transmitter for fixed, portable or mobile communications. Three-way power supply—115 V AC, 6 or 12 volt DC. 495.00

S-38E WORLD WIDE RADIO—For foreign and domestic shortwave broadcasts, amateurs, police, aircraft and ships. Built-in speaker plus tip jack for headset listening. Frequency coverage .54-32MC.

54.95

MODEL R-47 SPEAKER—Matching 4" communication speaker for all Hallicrafter receivers. Has 3.2 ohm speaker output. Response 300 to 2850 cps. Size: 5½x5¼x3¼z". Shipping Weight, 2½ lbs. 12.95

F.O.B. Chicago, include shipping and insurance.

WANT A GENEROUS TRADE-IN ALLOWANCE?

Then write to Treger W9IVJ today at Newark— 223 West Madison St., Chicago. Ask about Newark's Convenient Time Payment Plan. Your trade-in can serve as down payment, balance in easy monthly payments.

WRITE FOR NEW FREE NEWARK CATALOG-

Here is the biggest Newark Catalog everl 388 pages packed from cover to cover with the newest and finest equipment in Amateur, Electronics, Radio-TV and High Fidelity. Write for your FREE copy today.



Dept. T-12, 223 W. Madison Street, Chicago 6, Illinois Dept. T-12, 4747 W. Century Blvd., Inglewood, Calif.

XMTRS FOR 160 TO 2 METERS

TECHNICIAN - NOVICE - GENERAL or Special Freq. 500 KC. to 160 MC.



MOD. 240 WITH MOBILE CONNECTIONS & AC SUPPLY. 1.6 to 30 mc. with Hi-Q plug-in coils. For Phone & CW. Novice, General, CAP. Industrial. Complete with 8 x 14 x 8 cabinet; tubes, 40 meter coils & crystal. Wt. 30 lbs. \$79.95.

80, 20, 10 meter coils \$2.91 per band, 160 meter coils \$3.60.

MODEL 130 FOR 120 to 130 WATTS — NOW \$169.50

MODEL 242 FOR 6 METERS OR 2 METERS—45 WATTS INPUT—6146 FINAL. Complete with mobile connections, A.C. power supply, tubes, xtal, Xtal mike input. Uses 8 mc, xtals or Lettine VFO, Swinging link matches 52 — 300 olim antennas. Same cab. as 240, \$\$9.95.

TECHNICIANS! The 6 meter 242 is your ideal transmitter, designed especially for 6 meters. Check these features, 45 to 50 watts input. Three RF stages with 6146 high efficiency straight-through final, 100%, blate modulation with push-pull modulator. High capacity double tuned circuits for maximum TVI suppression.


VFO-\$49.95 — ANT. TUNER \$20.00 LESS COILS Send full amount or \$25 with order — balance C.O.D.

LETTINE RADIO MFG. CO.

62 Berkeley Street

Valley Stream, New York


GET YOUR COMMERCIAL TICKET EASIER WITH... Kaufman's RADIO OPERATOR'S LICENSE Q AND A MANUAL now available 6th EDITION The BEST book for FCC License Preparation Covers elements 1 thru 8. The only book with complete discussion of answers to every technical question in the FCC Study Guide. Makes it very easy to answer multiple choice questions. Used by leading schools and industry. Only \$6.60 at jobbers, bookstores or direct from: JOHN F. RIDER PUBLISHER, INC. 116 West 14th Street, New York 11, N. Y. items are shown in the accompanying photograph. The groups at the left and right in this picture also include the standard-size counterparts of the new miniature items, for size comparison. The miniature bar-knob dial at the upper right, for example, is one inch in diameter as compared with 1½ inches for its larger brother; the binding-post assembly is ½6 inch over-all as compared with 1½ inches for the standard unit; the spacing between terminals in the terminal strips is ¾ inch in the miniature units instead of ½ inch, and similar reductions in the sizes of other components.



A few of the other available small-size components are shown in the center group, including knobs and couplings. The assembly at top center is a dial with a round knob, pointer, and dial lock. The latter operates at an angle to the line of the shaft—a necessity for manipulation unless the hands that operate the miniature controls can be miniaturized, too! Dials and couplings are for 1/2 shafts. In general, the ultimate objective, now near realization, is to make available smaller versions of all the "hardware" of this nature in the Millen line.


Strays "

We continue to get quite a number of reports of fellows having built the HBR-14 (described in July, 1957, QST). This is a photo of the one put together by K5DJU. He's quite happy with it.



Make RADIO PRODUCT SALES, INC. YOUR IN LOS ANGELES

GIVING "HAM" GEAR FOR XMAS?



LOCATION

In the easy to get to heart of Los Angeles.

Close to all freeways.

COMPLETE STOCKS

of all the top lines.

HAM SHACK

operate it before you buy.

LIBERAL TRADES

on your present equipment.

LONG TERMS

make it easy to buy.

STORE HOURS

Mon. thru Thurs. 8:30 to 5 P.M. Friday 8:30 to 9 P.M.

Mail Orders Invited * HAM HEADQUARTERS

PRODUCT SALES, INC.

PRODUCT SALES, INC.

1501 SOUTH HILL STREET • LOS ANGELES 15, CALIFORNIA

Memo..

To: XYLS and YLS Subject: Xmas Suggestion

ARE his 1958 QSTs scattered around the shack and other areas of an otherwise orderly home? Why not have a shiny, new new QST Binder under the tree for him Christmas morning? He can file those valuable copies neatly for future reference. While you're at it, better get him two Binders so that he can start off the New Year right with a file for those interesting 1959 issues to come.

FINISHED in attractive, dark red varnished cloth with hard board covers, each Binder holds twelve issues of QST, opens to any page and lies flat. His copies will be protected and always available for easy reference. Get your order off soon to insure time for delivery before Christmas!

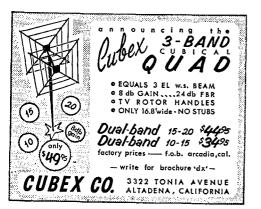
我们,我们有什么,我们的人,我们也是我们,我们也是是我们的人,我们也是我们的,我们也是我们的,我们是我们的,我们的人,我们的人,我们是我们的人,我们是我们的人,

QST BINDERS (POSTPAID) Each— \$3.00

Available only in the United States and Possessions

American Radio Relay League

West Hartford 7, Connecticut



Yasme II to Aves Island

(Continued from page 74)

tion of steel poles and plenty of guy wires but as one could stand here with a six foot pole, lean on it, and sink it right down into the guano without any undue effort it looked like a hopeless effort to bring our poles ashore and even attempt to guy them. I brought over my spinnaker pole. which is about 30 feet long, and we stuck that in the ground, as a shack-side antenna support. and hoped for the best.

A good ground presented problems. Our grounding rod was six feet long and by standing it on the ground it would almost sink and disappear under its own weight. Finally, as we were only a short distance from the beach, we got a length none of us checked, and with a ground which might, or might not, be good, the Onan was started up and we loaded up the HT-32. Within a few minutes of firing up we worked Dick, KV4AA, on 7245, followed by KP4WN, with good reports.

Later we swung over to 14 and 21 Mc, and found both bands fairly good. After one day, however, conditions worsened with some of the heaviest sunspot activity of this cycle and sometimes we wondered if the rig was actually working.

I tried to organize some sort of schedule for the lads so that each of us would have a fair go at the rig but weather conditions got so bad that I was forced to spend most of my time aboard Yasme taking care of her. We were anchored in 20 feet of water and for safety sake I had let out the entire 60 fathoms of anchor chain. To augment this I also put out another anchor with 3 inch rope but the coral soon cut through this rope and left us swinging to a single anchor. Several times I had the engine running to ease the strain on the anchor. On the Sunday evening, prior to our departure, the anchor chain snapped. Luckily, I was aboard at the time.

Our stay was now drawing to a close, Conditions had hardly been 100% but we had covered two week ends and I thought it high time to pull out in case the weather worsened and we were forced to leave the gear ashore. I told Dick that we would get QRT at midnight, Sunday (July 13) and load the gear on board at daybreak Monday morning. At around 9 P.M. Sunday we worked W4SRT, after which, the band packed up completely. Repeated CQs went unanswered and as we were all a little anxious about the weather, which seemed to be closing in fast, we decided to pull the big switch.

The HT-32 and SX-101 each took a separate trip out and we managed to get them aboard. Finally came the Onan which was another kettle of fish, being so heavy. It took all four of us to get that dinghy into deep water with Jules and Julio swimming alongside to keep it steady! Once in the clear, they managed to get it aboard. By this time the seas were building up again but, to make it brief, with a combination of

(Continued on page 200)

GET YOUR NEW NATIONAL NC-303

where you get your highest trade-in!

Stan Burghardt WØBJV

EASIEST TERMS — Our own liberal financing with only 10% down, up to 24 months to pay and easy terms to fit your budget.

HIGHEST TRADES — We need your used equipment to keep up with our high turnover of re-conditioned gear. Check any deal now — you'll always do better on your trade-in at Burghardt's.

FASTEST DELIVERY — Our huge stock, prompt handling and centralized location makes it possible to get you the equipment you want FAST! All orders processed the same day received.

SATISFACTION GUARANTEED — You're covered on every sale by Burghardt's "no risk" policy which means if you're not satisfied — return your equipment within 10 days and your money will be refunded!

NEWEST CATALOG—

Catalog #758

Loaded with the latest in new and used amateur equipment. It's the most up-to-date catalog available—get your free copy today!

National's sensational NC-303 receiver is packed with exciting new features—and we'll give you prompt service and speedy delivery on this great new unit. Best of all—we're offering top dollar trades on the NC-303 and all other National equipment. Write today—tell us what you have to trade and which unit you're interested in, and we'll rush you the most tremendous deal you'll ever make on a new National receiver.

NEW NC-303 RECEIVER

NEW front panel SSB selector with new "IF SHIFT" for instant sideband choice.

NEW "Q" Multiplier provides extra sharp rejection notch.

NEW dual noise limiters.

NEW 5-position IF selector provides SSB-1, SSB-2 medium and broad selectivity; .5, 2, 4, and 8 Kc. bandwidths provide optimum selectivity for SSB, CW, phone, phone net, and VHF plus sideband selection. PLUS many other new features which make the NC-303 a leader in over-all performance.

NC-303\$449.00 NET



ONLY \$44.99 DOWN Up to 24 months to pay

NC-303 ACCESSORIES

NTS-2 Speaker \$21.95 Net XCU-300 Crystal Calibrator \$23.95 Net XCU-303 Deluxe Crystal/www Calibrator \$34.95 Net

NC-300C1 11/4-meter Converter \$49.95 Net NC-303CC Converter Cabinet \$21.95 Net NC-300C6A 6-meter Converter \$41.95 Net NC-300C2 2-meter Converter \$43.95 Net



OTHER NATIONAL RECEIVERS

NC-300—An extremely sensitive, highly stable receiver with exceptional calibration accuracy.
NC-300\$399.00 Net



HRO-60—Features the widest frequency coverage of any receiver currently available.

HRO-60.....\$645,00 Net

 NC-188 — New low - priced general coverage receiver—excellent performance, tops in value.

NC-188...........\$159.95 Net



COMING SOON—Watch for Burghardf's bargain-loaded January
Clearance Sale ad—packed with fabulous equipment buys!

P. O. Box 746, Watertown, So. Dakota Phone Turner 6-5749



THE LEAGUE EMBLEM



With both gold border and lettering, and with black enamel background, is available in either pin (with safety clasp) or screw-back button type. In addition, there are special colors for Communications Department appointees.

- Red enameled background for the SCM.
- Green enameled background for the RM, PAM or EC.
- Blue enameled background for the ORS or OPS.

THE EMBLEM GUT: A mounted printing electrotype, 5%" high, for use by members on amateur printed matter, letterheads, cards, etc.

\$1.00 Each, Postpaid

DECALS: A black and gold decal approximately 4 inches high, designed for use on inner surfaces of automobile windshields and windows or outer surfaces such as bumpers, equipment panels, etc., is available at 10 cents each (no stamps, please) to cover costs.

AMERICAN RADIO RELAY LEAGUE

West Hartford 7, Connecticut

split timing and lassoing, we got it on the Yasme's deck with only slight damage to the paintwork. We all breathed a little easier then and I was grateful for my decision not to take the HT-33 ashore earlier.

I then took the dinghy ashore for its last trip, to pick up Falke. As I came in to land a huge roller capsized the whole thing on the beach breaking an oar and the seat. Fortunately the outboard motor escaped damage except for a lifting clip which was snapped off. With Falke aboard, and with one oar, I was lucky to clear the beach and our last and final trip back to Yasme was completed without further bother. Once more we set sail. The day passed fitfully and gradually a very unwelcome night fell on us. At least we could not see the threatening clouds and it gave us a false sense of security.


First, out of the black sky, came the lightning. This was no ordinary flash. It struck the water no more than 100 yards from the boat. The discharge gave off an explosion which no half dozen jet bombers, breaking the sound barrier, could imitate. The pungent smell of the charge permeated the boat and I sat there, trembling with fear. How lucky we had been I shall never know. My whip antenna, sticking up over 80 feet from sea level and the long wire, strung between the two masts, were not grounded and, at that time, Jules was in QSO with KV4AA. I shot below and yelled to Jules to shut down the rig pronto . . . maybe next time, if there was a next time, we might not be so lucky. With a full drum of gas, lashed near the base of the mast, a direct hit of lightning could have been quite messy!

Directly after this a rain squall blotted out everything and it became as black as the insides of a whale. The squall died and for a few moments a deathly calm settled around us. The seas had gone mad, peaking up and falling all over themselves. Yasne bounced and fell in to the troughs, her two tiny sails useless. The heat became more oppressive and I sat there with Jules sweating with the anticipation of what would come.

Then it came. First the wind gradually built up and with it the rain. No actual drops were discernible as it came down solid. The wind increased in fury and I scrambled onto the after deck to let the mizzen sail drop. I sent Jules below and had him close the hatch astern. He was too late. The wind had come around to the stern and solid water poured into the after cabin. Finally he got the hatch closed and I threw the auto-pilot out of gear and tried to get Yasme around to head into the wind. I didn't dare let her run before this hurricane wind with St. Croix, and its dangerous reefs, only a few miles off.

I had the depth indicator running and I tried hard to keep the boat clear of the shallows never bothering to even look at the compass. The indicator's tiny flash of light wandered around the dial sometimes reading 70 feet and at others only 30 feet.

As quickly as the wind had come, so it left us.
(Continued on page 202)



W4ECI IN BIRMINGHAM OR W4RRW IN ATLANTA

FOR THE BEST DEAL ON COLLINS S/LINE

now on display at ACK RADIO SUPPLY COMPANY

We're ready to talk Collins S/Line with you. In our opinion, this systems-engineered equipment represents the last word in SSB. Offers every operating convenience. Prices are lower, with no sacrifice of quality Collins features. Superior frequency stability and selectivity will increase

your enjoyment of amateur radio to the fullest.

Call, write or stop in and let's talk trade-in allowances, time payment plan or a cash deal. Be the first in your town to get on the air with the Collins S/Line!

Write for brochure containing all S/Line technical specifications.

 32S-1 Transmitter
 \$590.00
 312B-3 Speaker
 \$27.50

 75S-1 Receiver
 \$495.00
 30S-1 Linear Amplifier

 312B-4 Speaker Console
 \$185.00
 w/Power Supply (coming soon)


ACK RADIO SUPPLY COMPANY

Wholesale Electronics

3101 Fourth Avenue So. BIRMINGHAM 5, ALABAMA Telephone FA 2-0588 331 Luckie St. N. W. ATLANTA 13, GA. Telephone JAckson 4-8477







The loom of lights from St. Croix blinked through the slight drizzle of rain and became clearer as the rain stopped. I put Yasme back on course and we both looked around for the lighthouse which, only a short time ago, was dead ahead. It had vanished and I suggested to Jules that it might have been put out of commission by the force of the wind. The lights ashore were no guide but the depth indicator showed depths varying from 20 to 40 feet and I knew we were in too close. The soundings on the chart gave me little help until Jules called down to me that he had sighted a white and GREEN flashing light, dead ahead.

I shot up into the cockpit and swung Yasme out to sea immediately. We were heading directly into a large fringe of reefs immediately in front of the air beacon light. Somehow we had been blown to the center part of St. Croix and had managed to avoid disaster only by using the depth finder. Checking the chart I found that present sounding tallied with the ones on the chart and that we had been blown 12 miles east of the lighthouse we had been aiming for originally!

I headed Yasme due south until we got "no bottom" on the depth recorder. Then, heading west for an hour we again picked up the lighthouse on the SW tip of St. Croix. Hauling up the mizzen sail again, to steady the boat in the rough seas, we slowly plugged around the point into Fredericksted roadstead.

It was then 3:30 A.M. Tuesday morning and I was pooped. I brewed up some coffee and Jules and I sat on the cockpit enjoying a well-earned rest. Julio and Falke had slept through the lot and were completely unaware of our previous troubles!

At 4 A.M., I managed to make rough repair to a broken jib sheet and we hauled up anchor, started the engine and departed on the last leg of our journey, 40 miles to St. Thomas. The 40-mile crossing was uneventful.

To sum up, we worked 2346 stations in 84 countries. All the equipment survived that trip as proved by subsequent activity at VP2VB and VP2KF and is still going strong. Seems as though the gear will outlast me the way I feel now!

Strays 🐒

Last July the MIT radio club laid claim to being the oldest in the country. We have heard from K2LWQ, president of the Columbia University Amateur Radio Club (W2AEE), that he has documentary proof that the Columbia University club was in existence in 1908, and that there is some evidence that it may have been formed in 1906.

By the time you read this, Sweepstakes will have come and gone. As we write, we're still stringing antennas. Just remember to get those logs in the mail by December 3, 1958.

COGENT REASONS WHY YOU SHOULD USE THE NEW DELUXE

OUTSTANDING PERFORMANCE

Finest engineering - best design techniques - years of experience - all assure you of Tecraft's superior performance.

2 BEST DOLLAR VALUE

Critical comparison of technical features, constructional details, wiring and components reveals Tecraft is your best buy!

THE ULTIMATE IN HIGH SENSITIVITY

Proved on every communband from ication through 220 mc.

SPECIFICATIONS

- 1. 1/10 uv input will pro-vide an output signal at least A db above noise.
- 2. More than 30 db overall gain.
- 3. Adjustable RF gain minimize cross modulation.
- 4. A series tuned trap in antenna in put circuit limits I.F. Feedthru. Rejection ratio better than 10000:1.
- 5. .005% crystals provide maximum calibration accuracy.
- Extensive shielding and L/C-R/C isolation of power wiring prevents coupling to local RF fields and interference

CRYSTAL CONTROLLED CASCODE CONVERTERS AMATEUR, COMMERCIAL AND SPECIAL FREQUENCY APPLICATIONS - USE WITH ANY COMMUNICATIONS RECEIVER.

A Tecraft converter, connected to the antenna terminals of such a receiver, provides the finest reception and control of VHF signals. The resulting system is ideal from the point of view of LOW NOISE, EXTREME SENSITIVITY, HIGH GAIN AND MAXIMUM STABILITY. Virtually any receiver may be used, since Tecraft Converters are built with a wide choice of I.F. output frequencies - to suit the tuning range of the receiver.

FEATURES

- * Sufficient output to operate several receivers simultaneously.
- Exceedingly low noise figure.
- High signal to noise ratio.
- Freedom from spurious responses:
- Minimum cross modulations
- Maximum rejection of IF feed through.

TRACK THE EARTH (Transmission on 108 mc)

Use Model CC 108 Specify if output frequency required.

A Product Of Equipment Crafters

See Your Distributor Or Write Us RIVER EDGE, N. J. COlfax 2-0159



for the best in Crystals . . . and fast service . . .

BE SPECIFIC SCIENTIFIC



.01% 2000 -10,000 KC \$2.80 .01% 10,001-15,000 KC \$3.90 .01% 15,001-20,000 KC \$6.50

THIRD OVERTONE CRYSTALS

-30 MC .01% \$2.80 30.001-60 MC .01% \$3.90

FIFTH OVERTONE CRYSTALS

.01% %10. \$4.50 - 75 MC 75.001-100 MC \$6,50 ALL AIRCRAFT VHF 30-60 MC

(TYPE S2 or S10) .005% \$6.50 SPECIAL 100 KC frequency standard crystal -- 1 ppm/1° F \$6.95

One of the Oldest Manufacturers of Crystals in the U.S.

RADIO PRODUCTS, INC.

P. O. Box 35

Loveland, Colorado

- Highest Quality Hermetically Sealed
- Fast Delivery—One day for small orders
- All Crystal Types—Civilian and Military

WRITE TODAY for your FREE CATALOG

Orders shipped C.O.D. unless money sent with order. Open account only with qualified credit.


SCIENTIFIC RADIO PRODUCTS, INC. P. O. Box 35, Loveland, Colorado	Dept. E
Please send me a copy of FREE catalog, and:	
Name	••••••



UNUSUAL OPPORTUNITY

for inexperienced man who wants onthe-job training in TV transmitter operation. First phone required.

BOX 185, QST



RADIO TELEPHONY
RADIO TELEGRAPHY
RADAR & TELEVISION

Courses ranging in length from 7 to 12 months. Dormitory room and board on campus for \$52.00 a month. The college owns KPAC, 5 KW broadcast station with studios located on campus. New students accepted monthly. If interested in radio training necessary to pass F.C.C. examinations for inst-class telephone and second-class telegraph licenses, write for details. New: Advanced TV Engineering Course.

PORT ARTHUR COLLEGE

ORT ARTH

Approved for G. I. training

Pole to Pole on 40 Watts

(Continued from page 79)

Special mention must be given to K2KGJ, K2KGH, W2KCR, W2VH, K1NAP, K5JLQ, W6QPI, W1RST, and W8JYJ, who worked us every day and directed others onto our signal. We could go on — but it would mean copying the entire log book, contact after contact.

It is doubtful whether or not the uninitiated can ever realize the happiness that can be brought or the morale that can be raised by an ordinary hamgram. Only exiles like ourselves can appreciate what amateur radio offers. To watch the smile of happiness, or even a tear or two, on the rugged face of a Sea Bee when he has finished a contact back home, forces one to realize that there is something else in that shiny tin box besides a few tubes and a lot of wire. The operators on both ends of a contact become the confidants of the joys and sorrows, the fears and fallacies, the tears and trifles of loved ones separated for the moment. The operations of service men and scientists away from the States could never be as effectively accomplished without the aid of the hams back home. As is usual, these latter are the unsung heroes of the ionosphere. who report for work or school the next morning, sleepy-eyed and jittery, because they spent all night digging a 40-watt message out of the QRM. Many thanks and God bless them.

KC4USC will be heard again this coming winter; because of the generous assistance of several friends, the 40 watts has been replaced by a full gallon. I hope you work them.

Strays

This Army lieutenant is holding one minute's copy—3000 words—from a new teleprinter developed by the Burroughs Corporation and the Army Signal Laboratory. There are no movable keys—it's all done electronically.





Introducing the New Hammarlund HQ 145

High Performance-Low Cost





HO-170 \$359.00*



S-100 \$14.95

HQ-145

Calibrated Band Spread General Coverage 54 Mcs. to 30 Mcs. Double Conversion on 10, 15, 20 Meter Bands

Six position adjustable selectivity control Beat frequency oscillator — from 0 beat to

\$269.00

Kcs.

Slot Filter with range ±5 Kcs. of center

frequency brated "S" meter including db Scale Calibrated to 40 db

P.O. BOX 312

CONCORD, N. H.

Everybody wants to operate with the best gear — so it's COLLINS — eventually WHY NOT NOW?

Place your order with us today to insure prompt delivery

Collins 32S-1	Transmitter	\$590.00
Collins 75S-1	Receiver	495.00
Collins 30S-1	Linear	1470.00
Collins 75A-4	Receiver	695.00
Collins KWS-1	Transmitter	2095.00
Collins KWM-1	Transceiver	820.00
Collins 516E-1	12vdc supply	262.00
Collins 516F-1	AC sunniv	136 00

Time payments up to 36 months Liberal trade-in allowance

WILLARD S. WILSON, INC. 403-405 Delaware Avenue

QCWA• Wilmington, Delaware • OOTC

Est. 1920 · Willard S. Wilson, W3DQ

· VWOA ·

Cut Warm-up Drift on SSB-

End Dampness Failures with

CHASSIS DEHUMIDIFYING HEATER


End leaky condensers — protects Xformers — even in basements. Automatic — never needs attention!

Model 1E 12½" Long, 8 Watts, 117V Model 3E 18½" Long, 12 Watts, 117V

Two sizes fit any RX,TX or Electronic Equipment. 24" attached cord solders to power SW terminals. Mounting clips and simple instructions included.

Original equipment in Hallicrafters SX-101 and over 12 leading Electronic Organs.

Money back if not satisfied after 30 days trial.
PLUS 5 Year Written Guarantee.



NET

POSTPAID

Anywhere in the world.


Airmail order todaywe ship tomorrow. State models required. Sorry—No C.O.D.'s. Send \$4.95 each: Check or M.O. to:

DAMPP-CHASER, P. O. BOX 520 HENDERSONVILLE, N. C.

Over a decade of quality manufacturing.

DAMPP-CHASER JOBBER INQUIRIES INVITED J

the VHF KW-62



DESIGNED for high efficiency and extreme stability. It can be used in Class C or Class AB: service. Class C efficiency, 70% to 80%. Drive required on Class C, less than 10 watts.

CONTAINS: Two Eimac ceramic 4X250B's in push-pull; a dual band coaxial grid circuit; separate but readily interchangeable silver plated plate circuits for 6 and 2 meters, a special balancing capacitor to permit balancing of drive on the push-pull grids, a front panel switch to allow grid current or screen current of either tube to be monitored individually; grid/screen meter; plate meter; blower; special air system sockets with built-in screen bypasses, plus other features.

PERMISSIBLE INPUTS: Class C, CW, 1 KW; Class C, AM (plate), 600 W; Class ABı, SSB, 1 KW Single Tone; Class ABı driver amplitude modulated, 700 W.

Dimensions: 71/2" H x 12" W x 14" Deep, incl. blower.

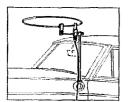
AMPLEX RADIO PRODUCTS, INC.

2072 Portlock, Milford 6, Mich.

Phone EM 3-0323

NEW LUNENBURG

2-METER HALO **ANTENNA**



- ▶ Improved Gamma Match feed system
- ► Built-in coax connector
- Light weight May be stacked Price, \$6.95 less mast \$9.95 with 5' telescoping

HI-PAR PRODUCTS CO.

FITCHBURG, MASS.



mast

MASTER MECHANIC PORTABLE LIGHT PLANTS, PUSH BUTTON START



tem 24. Wt. 75 lbs. Be prepared if war or storms knock out power lines.

100 Watt Plant (Hem 44) same as above but with \$169.95 larger engine and greater capacity.

1200 Watt Plant (Hem 45) same as Item 24 but with larger engine and greater capacity.

1200 Watt Plant (Hem 45) same as Item 24 but with larger generator and engine - 50% greater output We make all sizes up to 25.000 Watts. Write for information. Send 10th for Big New Catalog. Free with order, Prices f.a.b. factory. Money back guarantes. Send check or M.O.

Master Mechanic Mfg. Co., Dept. 1-128, Burlington, Wis.

A Method for Scoring Hidden Transmitter Hunts

BY FRANK A. JEROME,* KICOP

We have noticed in past issues of QST several articles describing direction-finding loops, but even though these activities are popular at hamfests and conventions, there doesn't seem to be much in print on how you score these hidden transmitter hunts. So we thought that some of the readers of QST might be interested in hearing how we do it up here in northern Maine.

There are several ways of running the hunt and whichever method you select is strictly a matter of personal preference of the group involved. The prerequisites to any plan are simplicity, good operating practices, and safety. We have settled on the minimum mileage and minimum transmission method of scoring. Each hunter is given one point for each mile that he drives to reach the hidden site. Another point is given to each hunter requesting a transmission from the hidden station. This method of scoring discourages numerous requests for bearing transmissions, and, because there is no time factor involved, it discourages speeding on the road by the hunters. (The first hunter to find the hidden transmitter is not necessarily the winner, you see.)

One of our "must" rules is that there be no trespassing on private property. By sticking with public property (backwoods roads, parks, and the like) we keep out of trouble with property owners. Another one of our rules is that the hidden station must make each of his transmissions the same length. We have decided on a 30-second transmission as the standard - this could be shortened or lengthened depending on your proficiency at taking bearings.

Now for an example of how we do it, It's a nice sunny Sunday afternoon and all stations meet at some prearranged assembly point. The hidden station has to meet here too, because he is the official scorekeeper and must record all odometer readings at the starting line. Once this is accomplished he takes off for the hidden site that he has selected. The gang ragchews on the frequency until the hidden station comes back on the air and announces that he is indeed hidden. While he is announcing this and asking other non-hunters to keep the frequency clear, the first sets of bearings are being taken and the hunters are off. There is no speeding, and no chatter on the frequency. Eventually, however, someone has to ask for a bearing transmission. He pays a point for the service, but lessens the possibility of cov-

(Continued on page 208)

^{*} Box 291. Washburn, Maine.

Before you buy or trade for that 75S-1 or 32S-1 SEE WARD • W2F

EVERY MONTH MORE AMATEURS SEE WARD BEFORE THEY BUY OR TRADE - THERE MUST BE A REASON!





Collins 75S-1 SSB Receiver

Sensitivity—I uv for 10db S/N Upper and Lower SSB, AM, CW Broad Position for AM Crystal Calibrator 2.1 (furnished) and .5 KC Mechan-

Net Price..... \$495.00



Collins 325-1 SSB Transmitter

175 Watts PEP Input 175 Watts FEF Input
80 through 10 meters
10 db RF Feedback
Automatic Laad Control
Upper and Lower SSB, CW Net Price..... \$590.00 Coming Soon

Collins 30S-1 Linear Amplifier Conservatively designed for maximum legal power.

Time Payments Arranged at LOW BANK RATES

Write, Wire or Call Ward, W2FEU at

ADIRONDACK RADIO

185-191 W. Main St., Amsterdam, N. Y .- Tel. Victor 2-8350 • Ward J. Hinkle, Owner



Silent

COAXIAL

GUARANTEED FREE OF HUM OR CHATTER

DKC-GE

Power consumption, AC models Approx. 4 watts, DC models A watts, V. S.W.R. at 150 mc. 1.1 and 1.2 at 300 mc. Coll voltages: AC 6. 12, 24, 115, 220; DC 6, 12, 24, 48, 110, 220. Special coil voltages available.

Tested and proven by amateurs and industrials. High contact pressures now made nossible with new Dow-Key magnet principle, a new concept of low resistance contact, a new high standard for coaxial relays. Exclusive, patented receiver protecting connector, and heavy duty SPDT or DPDT switches are optional.

PRICES.........10.90 to 14.20

DKC-P PANEL MOUNT UHE CONNECTOR



Needs only one %" hole, r screws. Precision made, durabl Each.

See your electronics dealer, or write for specifications.

DKF-2 DOUBLE-MALE UHF



A favorite for relays, antenna switches, cables, Durable, silver-plated, locking type. Each....

Each.....1.45
Traditional factory warranty
for unit replacements.

RIVER FALLS, MINNESOTA IN STOCK NOW!



NATIONAL'S NEW NC-303

TOP TRADE-IN **ALLOWANCES** LIBERAL BUDGET **TERMS**

HENRY RADIO STORES

Butler 1, Missouri

National's advertisement on inside back cover of this magazine

SEE



IDEAL for a HAM'S CHRISTMAS!
CHECK YOUR DXERAMA
Second Edition
So Many Hams Have DX Operating Awards
Earned AND DO NOT KNOW IT!
Nearly 50 DX Awards with up-to-date rules
and regulations as offered by Ham Radio Organ-

A Yearly 50 DX Awards with up-to-date rules and regulations as offered by Ham Radio Organizations in all six continents; fully spread in log form, well indexed, 8½" x 11", 72 pages. Compiled by W3AXT.

1.60 U.S.A. & Possessions \$1.85 Foreign

\$1.60 U.S.A. & Possessions \$1.85
Order from your Distributor or direct from

DXERAMA 1101 Farmingdale Rd., Lancaster, Penna.



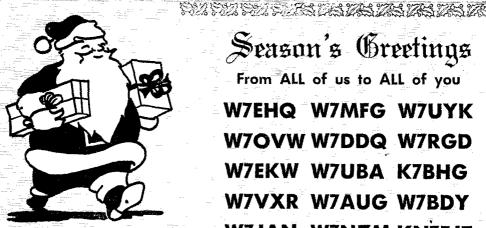
ering too much distance. Of course, each of the hunters benefits from the transmission, and this is where cunning and eleverness pay off. The hunter must constantly balance his need for a bearing transmission, the point penalty for same, the possibility of excess mileage, and the probability that someone else will soon call for a bearing.

If you ever come up to this neck of the woods some Sunday in the summer and you see a mobile station complete with loop antenna going slowly down the road in reverse gear, you'll know that he has asked for a few too many transmissions and now must concentrate on saving his mileage!

Strays 🐒

In the photo below Howard Seefred, W6EA, and Don Wallace, W6AM, are admiring the ARRL Historical Exhibit at the annual West Coast IRE show (better known as WESCON). An extensive display of equipment, some of which was supplied by ARRL headquarters, was assembled by Al Hill, WoJQB, vice chairman of the historical exhibit and ARRL Section Communications Manager of the Los Angeles Section. Among the equipment on display was a Kolster decremeter used for checking spark transmitters in pre-World War I days, the original 1920 KNX and KFI transmitters, the 1926 Rectobulbs used in the 6-phase W6AM rectifier, some Clapp-Eastham equipment of 1913, some Dubilier of 1920, and a whole raft of equipment loaned by W6GH and by W6EA, among others. Incidentally, W6EA and W6AM first worked each other on the air in 1911 using code and in 1913 using phone. There is some indication that WOAM, in particular, is still active.





If 1959 is the year for that new receiver or transmitter for you . . . be sure to let us make you an offer on your trade. Terms of course!

Write, Wire or Call-


SEND FOR OUR FREE **USED-SURPLUS LIST**

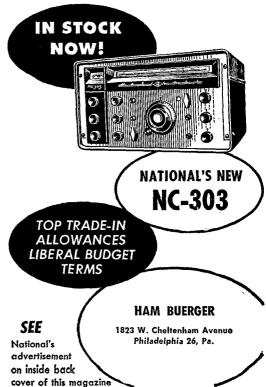
Season's Greetings From ALL of us to ALL of you

W7EHQ W7MFG W7UYK W7OVW W7DDQ W7RGD W7EKW W7UBA K7BHG W7VXR W7AUG W7BDY W7JAN W7NZM KN7EJT K6PBK

C&G RADIO SUPPLY CO.

TACOMA 2, WASH.







TOP TRADE-IN ALLOWANCES LIBERAL BUDGET TERMS

SEE

National's advertisement on inside back cover of this magazine

RADIO ELECTRIC SERVICE OF PENNA.

N.W. Cor. 7th & Arch Sts., Phila. 6 5930 Market St., Phila. 3412 Germantown Ave., Phila. 40 29 York Road, Willow Grove



FCC code test in few weeks, Fascinating hobby, Good pay, interesting work in Commercial field, Same system used by radiotelegraph specialists, FREE book explains how Amateurs and Operators with the code and develop amazing skill and speed.

GandlerSystem Co., Dept. 4-O, Box 9226, Denver 20, Colo., U.S.A. and 52b, Ablagdon Rd., Kensington High St., London W.S., England

CANADIANS! We have large stocks of nationally advertised Ham parts. Write for Free Bulletin.

THE CRAWFORD RADIO

P.O. BOX 617

"Geo" HAMILTON, ONT.

VE3JU

?? WANT THE BEST ?? for VHF it's FILTER-KING

Write Today

SANTA ROSA ELECTRONICS 2363 Laguna Rd. Santa Rosa, Calif.

Highball to Eyeball

Field Day in Motion

BY MARK E. BALLARD,* W9BSZ


Tithin the past two years Marion, Indiana, has experienced two emergencies of major proportions. In 1956 we were ripped apart by a tornado and during the spring of 1958 we had our worst flood. During these two emergencies we found that our portable equipment was of no use to us. By the time we could set up at one location our services were no longer needed and we would have to move to another location only to find the same situation at the new site. It takes too long to move portable generators and to erect temporary antennas. By the time that these necessary items are secured the urgent communication has already been dispatched by a leather-lunged eager-beaver who shouts at an S8 level or a carrier pigeon has made the trip home, delivered the message and is comfortably pecking at his oat-box.


The state of the art of mobile operation has increased in efficiency to a point where it is easy to communicate ten to twenty miles with ground-wave operation into a fixed station that is outside the disaster area. Thus we are now tossing into the discard the portable idea of operation in favor of the much more useful mobile operation for emergency work. For this reason we have

(Continued on page \$12)

*721 West Seventh St., Marion, Ind.

Here are the operators who went on the 250-mile jaunt for a Field Day in Motion. Left to right are W9BSZ, W9CVO and W9ZTZ.





SUPERIOR SSB **GEAR**





MODEL 600L BROADBAND LINEAR

NEW 100V EXCITER-TRANSMITTER

NO TUNING (except VFO), uses famous CE BROADBAND system, PRECISION LINEAR VFO—IKC Calibration. Single Knob Bandswitch 80 thru 10. SSB—DSB—AM—PM—CW and FSK. RF Output adjustable 10 to 100 Watts PEP. Meter reads Watts Input, Amps Output and Carrier Suppression, 2" RF Scope. Speech Level and Load Mismatch Indicators, Audio Filter — Inverse Feedback — 50 db Carrier and Sidaband Suppression. Sideband Suppression.

IN PRODUCTION SOON......PRICE \$595.00

NO TUNING CONTROLS — CE BROADBAND Couplers in HIGH EFFECIENCY CLASS AB² using single 813. Easily driven to 600 Watts PEP Input 160 thru 10 by a 20A or 100V. Built-In HEAYY DUTY POWER SUPPLY —45 MFD PAPER Capacitor. Meter reads WATTS INPUT, GRID DRIVE, RF AMPS, and SWR. Completely shielded — TVI suppressed — parasitic free. REMEMBER there is LESS than ONE S UNIT difference between the 600L and a 2 KW PEP job.PRICE \$495.00

MODEL 20A

THESE MULTIPHASE EXCITERS PIONEERED AMATEUR SSB

MODEL 10B - 10 watts PEP. Plug-in coils 160 thru 10 meters. Perfect voice control on SSB—DSB—AM and PM — CW breakin. Carrier and calibrate level controls. 40 DB suppression.

Wired.....\$179.50 Kit.....\$139.50

MODEL 20A - 20 watts PEP. Bandswitched 160 thru 10 meters. SSB-DSB-AM-PM and CW. Magic eye monitors carrier null and peak modulation. Ideal for driving AB1, AB², and most Class B linears.

Wired.....\$279.50 Kit.....\$219.50

MODEL 10B



Central Electronics, Inc.

1247 W. Belmont Ave.

Chicago 13, Illinois



New GreenLee Ball-Bearing Drive Nuts and Drive Screws reduce friction and make it easier than ever to cut smooth, accurate holes with Greenles No. 730 Round Radio Chassis Punches. The new faster drives are available for all round-type Greenlee Punches sizes 11/16" through 2-25/32". Operate with ordinary wrench for quick socket openings, etc., in metal, Bakelite, or hard rubber.



GREENLEE TOOL CO.

1872 Columbia Avenue Rockford, Illinois



TOP TRADE-IN **ALLOWANCES** LIBERAL BUDGET **TERMS**

VALLEY ELECTRONIC SUPPLY CO.

SEE 1302 W. Magnolia Boulevard, Burbank National's 17647 Sherman Way, advertisement Van Nuys, Calif. on inside back cover of this magazine

211



CANADIAN AMATEURS -

We are now manufacturing Amateur and Commercial antennas— Write for free brochure describing our new Beam Antenna series.

LINDSAY ANTENNA & SPECIALTY PRODUCTS Ltd. LINDSAY, ONTARIO, CANADA "DEPT. CA"



STEVE. WSEAN

TURN COUNT DIAL Registers Fractions to 99.9 Turns

Registers Fractions to 99.9 Turns
FOR roller inductances, INDUCTUNERS, fine tuning gear reducers, vacuum and other mutiturn
variable condensers. One hole mounting, Handy
logging space. Case: 2" x 4", Shaft: \(\frac{4}{3} \times \) x 3". TC
2 has 2 \(\frac{8}{3} \) dial - 1\(\frac{6}{3} \) " knob. TC 3 has 3" dial
2\(\frac{8}{3} \) (and bakelite.

TC 2 \(\frac{8}{4} \) 20-TC 3 \(\frac{8}{3} \) for Parcel Post

Add 8\(\frac{6}{3} \) for Parcel Post

R. W. GROTH MFG. CO. 10009 Franklin Ave Franklin Pk., Illinois

LEARN CODE!

SPEED UP Your RECEIVING with G-C

Automatic Sender ' Type S

\$28.00 Postpaid in U. S. A.



Adjustable speed control, maintains constant speed at any Setting. Complete with ten rolls of double perforated tape. A wide variety of other practice tapes available at 50c per roll.

GARDINER & COMPANY STRATFORD


NEW JERSEY

changed our field day operation into a roadway day excursion.

Here in Indiana we have a network of base and mobile stations using commercial type n.b.f.m. equipment on 147.3 Mc. Nearly every county has at least one base station and a number of mobiles in addition to which the Indiana State Police posts are also equipped to carry on two-way communication as long as an amateur radio operator is on duty at the police post. These units are a fundamental part of our Civil Defense communications system.

On this roadway trip we used an n.b.f.m. unit on 147.3 Mc. in addition to a Gonset Communicator III for our mobile station. During our 250mile highball we made seventeen contacts. This trip took only seven hours. We felt our results

(Continued on page \$14)



The Kokomo gang was too busy making contacts to turn around for a mug shot. They piled up an impressive score on Field Day.

The Cass County group had their setup in a corncrib. Operators shown are K9GMH, K9AWH and K9HFC.



BANDMASTER Z-MATCH EVERYTHING YOU'VE EVER WANTED IN AN ANTENNA COUPLER

4 INSTRUMENTS IN ONE UNIT

- 1. Antenna Matching Unit
- 2. Forward-Reflected Power Wattmeter.
- 3. R. F. Wattmeter
- 4. Dummy Load

The Bandmaster Z-Match Antenna Coupler, featuring the improved M. C. Jones Micro-Match Circuit, is a combination antenna matching device, 50 ohm Dummy Load, R.F. Wattmeter, and Forward-Reflected Power Meter, designed to provide high efficiency antenna matching.

The tuning arrangement covers from 3.5 to 30.0 megacycles, while matching a 50 ohm input to reactive and non-reactive loads from 10 to 2500 ohms without switching coils. The R.F. Wattmeter is in the circuit at all times, and the Dummy Load may be used to tune your transmitter before going on the air, in accordance with F. C. C. regulations. The Micro-Match circuit is built-in, with a panel switch to read Forward or Reflected Power.



ONLY \$89.00

AGAIN AVAILABLE - T-90 BANDMASTER TRANSMITTER AND POWER SUPPLIES AND R-9A DOUBLE CONVERSION RECEIVER.

See your dealer — if he can't supply you, you may order direct from factory.

FREE LITERATURE IS AVAILABLE ON REQUEST.

LLS ELECTRONICS, INC., SOUTHBRIDGE, MASS.

YOUR CALL LETTERS

IN 22K GOLD ON

Tie Clip \$2.95

Cuff Links.... \$5.50

Earrings \$5.50 (Tax included)

Money Back Guarantee

IDEAL FOR XMAS GIFTS

PLEASE

PRINT CLEARLY

MAIL CHECK

OR

MONEY-ORDER

TO

SWARTZ JEWELRY CO.

717 Washington St. HUNTINGDON, PENNA

WACOM

6 3/4" wide 4" high



For Information Write:

WACO COMMUNICATIONS, INC.

1213 CLAY • WACO, TEXAS

Before You Buy Any Tower . . .

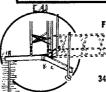


- ★ Self-supporting up to 48 ft. above ground with any full-size 3-element Tribander. May be extended to 120 ft. with proper guying.
- * Commercial Grade Construction.
- * Streamlined in appearance.
- ★ E-Z "Instant" Installation.
- ★ Extra large, 191/2" base width.

AND LOW COST . .

\$49.95 Amateur Net; \$5.00 Down





For Complete Information, Write To WORLD RADIO

ABORATORIES Phone 2-0277 3415 W. Broadway •

Council Bluffs, Iowa

"The World's Largest Distributor of Amateur Radio Equipment"



TOP TRADE-IN ALLOWANCES LIBERAL BUDGET TERMS

WORLD RADIO LABS

3415 West Broadway Council Bluffs, Iowa

SEE

National's advertisement on inside back cover of this magazine

<u>Cush</u> Craft

1 MOBILIER"

A MOBILE OR FIXED STATION ANTENNA FOR AMATEUR, CAP, CD, OR ANY USERS WITHIN THE 144 TO 148 MEGACYCLE RANGE

- Concentric Gamma Match For Either 52 or 72 Ohm Cable
- No Baluns Or Matching Networks

SWR — Less Than 1,2 To 1

- From 5 DB To 15 DB Gain Over Vertical Whip When Working Fixed Stations With Arrays
- Near Perfect Omnidirectional Pattern
- Available Stacked
- 3 Section Telescoping Mast
- All Aluminum Construction

SINGLE MOBILIER WITHOUT MAST MODEL NO. AM-2

AMATEUR NET \$4.95

SINGLE MOBILIER WITH MAST MODEL NO. AM-2M AMATEUR NET \$8.70

STACKED MOBILIER WITH ALL HARD-WARE, Q SECTIONS, AND MAST MODEL NO. AM-22

AMATEUR NET \$14.95


Ask your Distributor for Cushcraft Products

Cush

621 Hayward Street

Manchester, N. H.

Craft



The Engineering Department of WANE-TV at Fort Wayne was very hospitable. K4BTN, 9 is shown operating from a small tent in the middle of a mosquito field.

At Peru, we got three members of the Miami County Club together for a snapshot: K9ACR (prexy), K9100 and K9GPQ.



were quite good considering we were using a whip on 6 meters and a fixed-frequency transmitter and receiver on 147.3 Mc. Now that we have gotten our feet wet with this kind of operation we are making plans for a more elaborate roadway operation next year.

ARE YOU LICENSED?

 When joining the League or renewing your membership, it is important that you show whether you have an amateur license, either station or operator. Please state your call and or the class of operator license held, that we may verify your classification.


QUICK QUIZ

- O. How do U.S. amateurs obtain authorization to operate in Canada?
- Q. Who may operate an amateur radio station?
- O. What are the requirements for portable and mobile operation?
- O. What are the procedures to be followed in renewing an amateur station and operator license?

Complete FCC and International Rules and Regulations governing amateur radio . . . detailed explanations on amateur licensing covered in separate chapters...and, of course, separate study guides for all amateur operator examinations. . . .

The ANSWERS?

You'll find them all in ...



50 cents postpaid

THE AMERICAN RADIO RELAY LEAGUE

West Hartford 7, Connecticut

FREE COIL BULLETIN

Technical data on coils specified in QST and Handbook. Standard coil series ideal for experimenters and designers.

NORTH HILLS ELECTRIC CO., INC.

402 Sagamore Avenue Mineola, L. I. Harrison Radio Corp., New York, N. Y. DISTRIBUTORS }

Radio Shack Corp., Boston, Mass. Zack Radio Supply Co., Palo Alto, Calif.

BROPLE



MAKES SENDING 7wice AS Easy

SEE

National's advertisement on inside back


cover of this magazine

That's because its semi-automatic action actually performs all That's because its semi-automatic action actually performs all the work for you — automatically. And that's not all: it gives you freedom from nervous and muscular tension and arm strain, so common to old-fashioned keys. No special skill necessary. Anyone can use it. Even beginners master it in minutes. Precision machined. Vibroplex is built for long life and rough treatment. With patent jewel movement, touch control and other exclusive features, it offers you the easiest and best sending of your life. Over 40 years of daily use on land, sea and in the air proves it. No other key can match this record, What it has done for so many, it will do for you. Take a tip from a user and get your Vibroplex today. At dealers or direct, You'll be glad you did. FREE folder.


Choice of five models, standard or deluxe, priced

Choice of five models, standard or deluxe, priced from \$15.95 to \$29.95. Left-hand models, \$2.50 more. Carrying case, \$6.75.

THE VIBROPLEX CO., INC. New York 3. N. Y. 833 Broadway



904 Broadway Albany 4, New York





TFI EWRITER CONVERTER

FOR RECEIVING

RADIO TELETYPE

To receive amateur or commercial teletyped

To receive amateur or commercial teletyped messages by radio, you need the following equipment: (1) Good communications receiver. (2) A TELEWRITER CONVERTER which plugs into the receiver phone jack. (3) A Polar Relay which plugs into the back of the Ielewriter Couverter. (4) A small 110 volt. 60 ma. d.c. power supply, to operate the selecting magnetis) in the teleprinter machine. (5) A teleprinter (teletype) machine, which is an electric typewriter controlled by radio signals. (Used teletype machines are available from \$75 up) Telewriter Converter \$99.00. Polar Relay \$14.75. For additional information write: Tom. W1AFN.

ALLTRONICS-HOWARD CO. Box 19, Boston 1, Mass. Tel. Richmond 2-0048



can give you personal service on helping you select better gear per dollar for your operating pleasure. Over 30 years' experience. Big trades, easy terms. Used bargains.

GENE VAN SICKLE W9KJF, Owner

VAN SICKLE RADIO SUPPLY CO.

Permanent Location 4131 N. Keystone Ave.

A Full Acre of Ground on the northeast side of Indianapolis 5, Indiana

V.H.F. and U.H.F. Reception

(Continued from page 31)

result for a perfect receiver or 0-db. noise figure. Note how a small reduction in noise figure is increasingly important at the higher frequencies.

Fig. 3, it should be pointed out, is based on average cosmic noise (Fig. 1), and therefore does not represent the best conditions. Also, there are certain other limiting effects that must be considered in a practical case and which cause the two lower curves of Fig. 3 to level off rather than to continue downward as does the cosmic noise curve.

First is line loss; you simply can't afford to have very much. Anything that dissipates power also contributes thermal noise. This leads us to consider the use of pole-top front ends or, at u.h.f., waveguides. Also, we must take into account the effects of atmospheric absorption its attenuation contributes some thermal noise. For the conditions assumed in Fig. 3, it becomes severe only above about 1000 Mc. Solar noise can be overwhelming when we are dealing with low levels and we must avoid the sun with our antenna beam. Hotspots of cosmic noise (radio stars) should also be avoided. Ohmic losses in the antenna must also be minimized due to their resistive noise.

Perhaps the most serious of all is the effect of the ground in front of the antenna. If it is a perfect reflector, there is no problem as it can contribute no noise. However, there is always some loss from ground reflection. This loss looks like a room temperature attenuator and contributes noise. (It is of interest to note that horizontal polarization gives considerably less ground noise contribution than vertical.) The best way to beat it would be to simply have a perfect ground, such as a copper sheet two miles across! If this is not feasible, the next best thing is to tilt the beam up away from the earth; fine for lunar and highangle meteor work. However, for tropospheric scatter, you will take a beating in doing this because of the increased scatter angle. Even with the antenna tilted up so as to avoid the ground in the main lobe, we still expect some additional noise from side and back lobes which illuminate the "noisy" earth.

Fig. 3 was computed on the basis of representative values of these factors that might be experienced in a typical case.

It is also of interest to consider the best possible situation. This corresponds to viewing the coldest portion of the sky and operating with the antenna tilted up from the ground to eliminate the main-lobe ground contribution and the majority of the atmospheric loss. The over-all effective noise figure under these conditions is shown in Fig. 4 for a zero db. noise figure receiver. It can be seen to represent improvement over present equipment of 3 db. at 144 Mc., 6 db. at 220 Mc., 12 db. at 430 Mc., and 15 db. at 1300 Mc. At 144 Mc., this improvement may be just enough to put us in business with regular moon-bounce contacts. It also corresponds to

IT'S HERE! A Six Meter Phone Transmitter WITH ALL THESE FEATURES...

- Front Panel Tuning
- 3 Position Crystal Switch
- 2E26 Final Coaxial Output
- Uses 8 mc. Crystals

- Crisp, Clean Push-Pull Modulation
- 2 Tuning Meters
- No Meter Switching
- Modern All-Enclosed Design



THE NEIL ALPHA 6 SIX METER PHONE TRANSMITTER

ORDER FROM:

TRANSMITTER (approx. 3x8x12) with Tubes and Crystal . . . \$78.50 Matching Power Supply (300v @ 200ma - 6.3v @ 3.65a) . . 39.95

THE NEIL CO. · Box 5001 (River Campus Station) ROCHESTER 20, N. Y.

New! TELE-VUE TOWERS

up to 70 feet . . .

CRANK UPS

NEW HEAVY DUTY H-SERIES INSTALL WITHOUT GUY WIRES

23 models, sectionals, layovers and mobile types. Deluxe and heavy duty series. Superior designs proven in Florida hurricanes. Available in hot dip galvanized or enamel finish.

Get your new brochure now for full details.

Tele-Vue towers INC.

701-709 - 49th St. So. — St. Petersburg, Florida

EXPORT: Minthorne 15 Moore St., CABLE: Churchin, New York

TOP TRADE-IN ALLOWANCES

ALLOWANCES LIBERAL BUDGET TERMS

SEE

National's advertisement on inside back cover of this magazine

RADIO PRODUCTS SALES CO., INC.

1501 S. Hill Street Los Angeles 15, Calif.







GP-20 \$5.95

Miniature interstage tank, 20 watts. Size 11/2" x 2 1/4" x 3 1/2"

For grid or plate circuits, 100 watts. Size $4'' \times 2\frac{1}{2}$ $\times 4''$ deep. 50/70 ohm link input.

Prewound ceramic VFO coils with schematics, XL-1 for 80, 40 meters and 8 mc. Q-180-220. XL-2 for 20 or 15 meters, Q-250. Size of each— $\frac{3}{4}$ " x $2\frac{1}{4}$ ", hardware included. Price—\$1.75 each.

NEW ITEMS -

1. Phenolic coil forms, 1" long, 14" diameter with pigtail leads suitable for RF coils, TVI chokes or filters. \$1.25 per dozen.

2. R.F. Chokes, same size as item 1, 1 whenry, 3 amperes, 5 whenry 0.5 ampere, 10 whenry 0.3 ampere, or 50 whenry at 0.1 ampere—State size.

3. GP-201 tank, similar to GP-20 above with switched link for 50/70 ohm input.

4. GP-251 tank, push-pull model, RF breakdown 600 volts, with link input.

\$14.95 each

5. Receiver tuning capacitors, 3 gang, wide spaced, Osc. capacity 38 mmfd. RF and mixer capacities—15 mmfd. Size—2" x 314" x 61/2" deep. \$14.95

Immediate delivery. All items are new, not surplus, carry a full money back guarantee, and the prices shown include US postage. For Air Mail include extra postage. Send check or money order direct to—WIJEL—Ed or WITRE—Barb.

HARRINGTON ELECTRONICS

Box 189 Topsfield, Mass. doubling the burst rate observed in meteoric work.

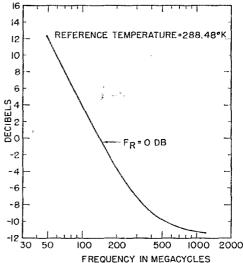


Fig. 4—Over-all effective noise figure for an antenna pointing at a "cold" region well above the horizon.

At the higher bands, the improvement is considerable. The table below takes this improvement and translates it into what may be expected on tropospheric scatter, meteor rate, and lunar echoes, for the power and antennas indicated. It is assumed that c.w. is used with narrow-band receiving techniques.

220 Mc. 432 Mc. 1300 Mc.

Antenna

Scatter Range 425 mi. 440 mi. 365 mi. Meteor Rate 1.8/min. 0.9/min. 0.13/min. Moon Echo,

add'l. system improvement

required 7 db. 1.5 db. 0 db.

For power outputs of 150 watts and modest size antennas, we find that consistent tropo-scatter ranges of nearly 400 miles are to be expected on all three bands. Meteor rates, although dropping rapidly, still indicate about one burst every 7-8 minutes at 1300 Mc. Moon echo work may just be feasible at 1300 Mc. as the calculations indicate it is on the ragged edge. Increases in power and antenna size beyond the values indicated should make these higher frequency bands even more attractive. It is evident that with the very low noise figures which are now within reach in amateur practice, performance may be expected on the higher bands that equals or exceeds that on 2 meters.

 $^{^2\,\}mathrm{Of}$ academic interest only due to the present 50-watt limitation.

³ For tropo we are forced to beam toward the horizon and hence accept some degradation due to ground noise in the main-lobe and atmospheric loss. This is significant only on 1300 Mc., however.

FOREIGN EMPLOYMENT

ELECTRONICS TECHNICIAN

Minimum 5 years practical experience maintaining and installing standard commercial communications equipment. Emphasis on V.H.F. fixed and mobile radio transmitters and receivers, both broad band and narrow band. Some experience desirable with carrier equipment, HF mobile equipment, HF fixed stations transmitters and receivers, and television equipment. For work in Saudi Arabia.

Salary to \$830 per month, according to ability. Liberal benefits provided.

Write outlining personal history and work experience. Please include telephone number.

Recruiting Supervisor, Box 296

ARABIAN AMERICAN OIL COMPANY

505 PARK AVENUE, NEW YORK 22, NEW YORK

TAPE RECORDED CODE INSTRUCTION

TAPEDCODE

ONE OF THE FINEST CODE COURSES AVAILABLE
NOVICE TAPE. Complete basic instruction and practice
material up to 8 WPM.
36.50
ADVANCED TAPE. Practice material 9 to 18 WPM.
Plain language and coded groups.
55.50
COMPLETE COURSE. Both above tapes.
\$11.00
Ppd. in U. S., Possessions and Canada.—Penna. Residents
3% tax. Dual Track 7" 1200' tape. Recorded at 3% IPS.
See Your Local Bam Distributor. If he doesn't
carry them, order direct and give us hts name

TAPEDCODE

BOX 31E, Langhorne, Pa

PUZZLED?



Having troubles? Let the latest edition, Volume Five, of "Hints and Kinks" give you a helping hand and save you grief and time. You'd be surprised at the many shortcuts and tips listed in this useful book.


As its cover says, it is a symposium of 333 practical ideas for the station and workshop, and the Ready-Reference Index, a handy feature, will help you find information quickly and easily.

Hints and Kinks

\$1.00

U. S. A. Proper — Elsewhere, \$1.25

The American Radio Relay League
West Hartford 7, Conn.



IN WISCONSIN, SEE Collins S/LINE AT VALLEY RADIO DISTRIBUTORS

"Get our deal before you deal!" High Trade-Ins • Time Payment Plan • Complete Collins Line.

Call, write or stop in

VALLEY RADIO DISTRIBUTORS

518 N. Appleton St., Box 975 APPLETON, WIS. Ph. REgent 3-6012



FOR THE Best Buy ON ALL HAM EQUIPMENT AND HIGHEST TRADE-IN

For used equipment write, wire, call or see Ken Wakefield, K5LID. We have a complete stock of new ham equipment and a very good selection of used transmitters and receivers and other used equipment.

LAVENDER RADIO & TV SUPPLY, INC.

520 E. 4th St. Phone 2-4195 P. O. Box 1168 Texarkana, Ark.-Tex.

What Is A DXer?

BY PAUL AMIS.*! W7RGL

BETWEEN the innocence of a Novice and the dignity of the Traffic Man we find a harassed creature called the DXer. DXers come in assorted sizes, modes, and powers, but all DXers have the same creed: to work DX every second of every minute of every hour of every available day and to protest with higher power (their major weapon) when the band starts to fold and ionospheric punishment finally shoos them up to 75 meters.

DXers are found everywhere—on top of, underneath, barely inside of, sliding into, drifting out of, or switching to.

Beam manufacturers love them, rag-chewers hate them, DX tolerates them, traffic men ignore them, and heaven protects them.

A DXer is skill with a chirp, concentration with a cigarette glued to his lip, superstition with a text book, and a fount of technical know-how with a touch of TVI.

When you are rag-chewing, a DXer is an inconsiderate, bothersome, intruding jangle of QRM. When you succumb to working the "buddy system" with him, his brain turns to jelly, or else he gets his finger stuck in the bug. When you've given up in disgust and tuned elsewhere, he'll operate like a demon, tail-end like a pro, and come up with seven new ones in exactly 27 minutes flat.

A DXer is a composite — he has the memory of a UNIVAC, the shyness of a pile-driver, the strategy of Halsey, the energy of an atomic bomb, the stealth of a cat, the lungs of a dictator, the audacity of a steel trap, the enthusiasm of a fire-eracker, and hasn't been to a motion picture in years.

He likes 20 meters, coffee, hilltops, winter, beams, big tetrodes, ten-acre farms, the mailman, swivel chairs, QST, women (occasionally), Saturday mornings, maps, band-edges, pilot lights, and sunspots. He's not much for ragchewing, dipoles, kids in the shack, s.w.l.'s, low-level modulation, apartment houses, OOs, channel two, Field Day, novices, or traffic.

Nobody else is so early to rise, or so late to work.

Nobody else gets such a thrill out of fluttery signals, T7 notes, heavy accents, or 100 confirmed. Nobody else can cram onto one operating table a jar of dull pencils, three issues of the Call Book, half a cup of cold coffee, a screwdriver, a time-zone converter of dubious accuracy, a log book (badly smudged), the last two years of QST, an 19-inch line of cigarette burns, a war-surplus key, five pieces of wire, an OO report, 468 blank QSL cards, two full ash-trays, a 1949 edition of the Antenna Handbook, a chrome-plated mike,

(Continued on page 222)

^{*}Rt. 1, Box 438, Poulsbo, Wash.

¹ With apologies to Alan Beck and "What is a Boy?"

RADIO AMATEUR'S LIBRARY

These are the publications which every amateur needs. They form a complete reference library for the amateur radio field; are authoritative, accurate and up to date

Title	Price	Title	Price
<i>QST</i> \$	1.00 per year*	Lightning Calculators:	
The Radio Amateur's Handboo	ok \$3 . 50**	a. Kadio (Type A).	\$1.25
The log	50e	b. Ohm's Law (Typ	e B)\$1.25
How to Become a Radio Ama	teur50c	A.R.R.L. Antenna Book	
The Radio Amateur's License !	Manual50c	The Minilog	
Hints & Kinks for the Radio A	mateur\$1.00	Learning the Radiotelegr	aph Code50c
Single Sideband for the Radio	Amateur \$1.50	A Course in Radio Fund	amentals\$1.00
The Mobile	Manual for Rad	io Amateurs \$2.5	50

*Subscription rate in United States and Possessions, \$1,00 per year, postpaid; \$1,25 in the Dominion of Canada, \$5,00 in all other countries. Single copies, 50 cents, **\$3,50 U.S.A. proper, \$4,00 U.S. Possessions and Canada, \$4,50 elsewhere

The American Kadio Kelay League, Inc.

WEST HARTFORD 7, CONNECTICUT

OUR FREE COPY...

REQUEST IT WITH YOUR NEXT ORDER OR INQUIRY TO:-LADD ELECTRONICS 111 No. 41 ST., OMAHA 31, NEBR.

********************** ELECTRONICS • RADIO • 36 Years of Successful RADAR • TELEVISION • Training in Electronics

COMMERCIAL RADIO INSTITUTE

Approved by Maryland Board of Education

38 West Biddle St.

Baltimore 1, Md.

Write for Free Catalog Tel. LE 9-3342 oooooooooooooooooooooooo

Give the All-season



GREATEST VALUES EVER OFFERED

The design, craftsmanship and technical excellence of Telrex "Beamed-Power", "Balanced-Pattern" rotaries have made them the standard of comparison throughout the world! Every Telrex antenna model is engineered, precision machined, tuned and matched, then calibrated for easy and correct assembly at your site for repetition of our specifications without 'cut and try' and endless experimentation.

Arrays priced to fit every budget:

Arrays for 34-2-6-10-15-20-40 meters from \$5.95 to \$590.00. Catalog on request.

ASBURY PARK 2, NEW JERSEY - Telephone: PRospect 5-7252



SIDE INDICATOR PANEL METERS*



MODEL 1135

NOW AVAILABLE IN 3 SIZES

- Model 1145 2.7-Inch Scale Length
- Model 1135 2.1-Inch Scale Length
- Model 1120 1.2-Inch Scale Length
 Save space on crowded panels without sacrificing performance, readability.


 Now available in a range of sizes to match conventional panel meters up to 4.5 inches.

WRITE for engineering data sheets on 114" Ruggedized Meters, 1" and 114" Panel Meters, 1'4" VII, DB and Illuminated Meters, Miniature Multitesters and Side Indicators.



international instruments inc.

P. O. BOX 2954, NEW HAVEN 15, CONN.
Cable "INTERINST" *PAT. PENDING





BURSTEIN-APPLEBEE CO., Dept. QST. 1012 McGEE ST., KANSAS CITY, MO.

and a unpaid \$36.23 bill from the local radio parts emporium.

A DXer is a magical creature. Atmospherics can drive him from 10 meters, but it can't keep him from peering under the third layer on 40. You can forbid his 80-foot tower in the back year, but you can't stop him from working DX.

You might as well give up — you can't get rid of his ear-shattering note on c.w., or his punch on phone . . . a baggy-eyed, stubble-chinned, tuned-to-the-band being, with a callus on his sending elbow.

But when the advancements of this hectic hobby start getting us down; when the rigors of TVI, transmitter efficiency, clicks, radiation patterns, chirps, BCI, and neighbors begin making the game not worth the candle; then you'll find that one of these DXers will come forth. blinking in the unfamiliar sunlight, long enough to share with his unenlightened breathren a scheme, a story, a method, a design, or a system. to help us over the technological hurdles modern electronics and jam-packed bands has set before us. And, after planting this 24-carat nugget in the unploughed field of the average ham's mind for the inestimable good for all, he will peer into the western sky and scratch, sniff the air a few times, and know from the feel of things that this night, of all nights, will be good for DX.

*Strays



At the 10th ARRL National Convention in Washington, August 15–17, several amateurs were cited for their assistance to the military. Here the Air Force's choices receive presentation microphones from Gen. Curtis LeMay, Vice-Chief of Staff, USAF (and K4RFAI). Left to right, K4KCV, K4RFA, W9NZZ and W3IYX.

RADIO COURSES=

Radio Operating • Radio Servicing •

Code • Television Servicing •

Preparation for Civilian, Maritime, Army and Navy License requirements Write for information on these courses to: BROOKLYN Y.M.C.A. TRADE SCHOOL

1115-1119 Bedford Ave., Brooklyn 16, New York



NC-303

TOP TRADE-IN **ALLOWANCES** LIBERAL BUDGET TERMS

HENRY RADIO STORES

SEE

National's advertisement on inside back cover of this magazine

11240 W. Olympic Blvd. Los Angeles 25, California

EASY TO LEARN

It is easy and pleasant to learn or increase It is easy and pleasant to learn or increase speed the modern way — with an Instructograph Gode Teacher. Excellent for the beginner or advanced student. A quick, practical and dependable method. Available tapes from beginner's alphabet to typical messages on all subjects. Speed range 5 to 40 WPM. Always ready, no QRM, beats having someone send to you.



ENDORSED BY THOUSANDS!

The Instructograph Code Teacher literally takes the place of an operator-instructor and enables anyone to learn and master code without further assistance. Thousands of successful operators have "acquired the code" with the Instructograph


System. Write today for full particulars and convenient rental plans.

ISTRUCTOGRAPH COMPA

4709 SHERIDAN ROAD, CHICAGO 40, ILLINOIS 357 West Manchester Ave., Los Angeles 3, California

PORTABLE POWER PLANTS

Push Button Start-115 V AC (& 12 V DC) Always available. Be prepared with reliable emergency power, designed for use gency power, designed for use with radio gear, etc. Only unit at these low factory prices fully shielded and filtered for radio, and individually checked by scope. Not surplus, but brand new 4 cycle, easy starting, cast iron cylinder engines, fiber glass insulated generators, and control insulated generators, and control

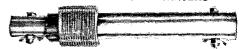


boxes with voltmeter and control process. Conservatively rated. Just the generator for CD, Field Day, Camping and Boats. Complete line. Fully guaranteed.

1000 watt (A1012) Shpg. wt. 90 lbs.......\$195.50

GENERAL ELECTRONIC SERVICE CO. P. O. Box 9 ROckwell 3-2425 Burlington, Wisconsin

NEW!... 60-ft. 4-BAND ANTENNA TUNES 40-20-15-10 METERS



Same Hi-power design except 4 bands in 60 ft, over all. Tested at 10,000 KV RF. Will handle 2 KW of well over-modulated AM. Only coils guaranteed to take a KW on

Available for immediate delivery 40M-C 4 band KW coils..... \$24.50 FIVE BAND ANTENNAS STILL AVAILABLE:

HC-F 5 band KW coils \$19.95 , \$33.95 5 BC-F phone coils; 5BC-C CW coils......\$12.50 5BA-F phone: 5BA-C CW antennas.........\$27.50

Precision quartz crystals — High Frequency and Low Frequency available in your most exacting and specific requirements. Close tolerance quartz crystal blanks and plates. Transducers for Ultrasonics. Crystal Ovens to give precise frequency control = 1° C. at setting. We invite you to bring your crystal problems to our attention. Catalog Q-12 available upon request.

Postpaid in U.S.A.

MONEY BACK GUARANTEE GENERAL CRYSTAL COMPANY, INC.

372 Wilmot Ave., Burlington, Wis.

In the GULF COAST area **Grice Electronics**

is the place to buy *Collins* Equipment

now on display

and a complete stock of all Collins

Liberal trade-in allowances. Convenient Time Payment Plan.

GRICE ELECTRONICS, INC.

300 E. Wright Street PENSACOLA, FLORIDA



TOP TRADE-IN **ALLOWANCES** LIBERAL BUDGET **TERMS**

WALTER ASHE RADIO CO.

NC-303

1125 Pine Street St. Louis 1, Missouri

SEF

National's advertisement on inside back cover of this magazine



A Galvanized Tower that will last a lifetime. Ten sizes to choose from! 22 ft, to 100 ft, Easy Terms Available

VESTO TOWERS HAVE: No guy wires! No cables! No moving parts!

VESTO TOWERS OFFER YOU:

- 4-leg construction for better balance—greater strength
- Safe, steel ladder from ground to platform near top
- Safety platform with metal railing and trap door (optional)

PLUS VESTO'S NEW Geared Crank-Over Antenna Head

Now! Tilt antenna for easy accessibility! Tilts heaviest antennas! Holds in any position!

* NO VESTO TOWER HAS EVER BEEN DAMAGED BY HURRICANE

Easy Payment Plant Write for complete FREE information

VESTO CO., INC. 20th & Clay St. North Kansas City, Mo.

A.R.R.L. OSL BUREAU

The function of the ARRL OSL Bureau system is to facilitate delivery to amateurs in the United States, its possessions, and Canada of those QSL cards which arrive from amateur stations in other parts of the world. Its operation is made possible by volunteer managers in each W, K and VE call area. All you have to do is send your QSL manager (see list below) a stamped self-addressed envelope about 414 by 914 inches in size, with your name and address in the usual place on the front of the envelope and your call printed in capital letters in the upper left-hand corner.

W1. K1 - G. L. DeGrenier, W1GKK, 109 Gallup St., North Adams, Mass.

W2, K2 - North Jersey DX Association, Box 55, Arlington, New Jersey.

W3, K3 — Jesse Bieberman, W3KT, P.O. Box 400, Bala-

Cynwyd, Pa. W4, K4 — Thomas M. Moss, W4HYW, Box 614, Municipal Airport Branch, Atlanta, Ga.

W5, K5 - Robert Stark, W5OLG, P.O. Box 261, Grapevine, Texas.

W6, K6 - Horace R. Greer, W6TI, 414 Fairmount Avenue. Oakland, Calif.

W7, K7 - Salem Amateur Radio Club, P.O. Box 61, Salem, Oregon,

W8. K8 - Walter E. Musgrave, W8NGW, 1245 E. 187th St., Cleveland 10, Ohio,

W9, K9 - J. F. Oberg, W9DSO, 2601 Gordon Drive, Flossmoor, Ill.

Wø, Kø - Alva A. Smith, WøDMA, 238 East Main St., Caledonia, Minn.

VE1 — L. F. Fader, VE1FQ, 125 Henry St., Halifax, N. S. VE2 — George C. Goode, VE2YA, 188 Lakeview Ave., Pointe Claire, Montreal 33, Que.

VE3 — Leslie A. Whetham, VE3QE, 32 Sylvia Crescent. Hamilton, Ont.

VE4 — Len Cuff, VE4LC, 286 Rutland St., St. James, Man. VE5 — Fred Ward, VE5OP, 899 Connaught Ave., Moose Jaw, Sask.


VE6 - W. R. Savage, VE6EO, 833 10th St., North Lethbridge, Atla.

VE7 - H. R. Hough, VE7HR, 1684 Freeman Rd., Victoria, B. C.

VE8 — W. I., Geary, VE8AW, Box 534, Whitehorse, Y. T. VO1 — Ernest Ash, VOIAA, P.O. Box 8, St. John's, Newf. VO2 - Douglas B. Ritcey, Dept. of Transport, Goose Bay, Labrador.

KP4 — E. W. Mayer, KP4KD, Box 1061, San Juan, P. R. KH6 — Andy H. Fuchikami, KH6BA, 2543 Namauu Dr.,

Honolulu, T. H.
KL7 — KL7CP, 310-10th Ave., Anchorage, Alaska. KZ5 — Catherine How, KZ5KA, Box 407, Balboa, C. Z.




ETCHED CIRCUITRY EXPERIMENTERS

No photographic, silk screen or mechanical film processes required; use only a few common household materials. One 5" x 6" piece XXXP-36 phenolic sheet copper-faced on one side, etching chemical and instructions only: \$1,00 postpaid.

8" x 10" XXXP-36 phenolic sheet copper-faced on two sides, per sheet only; \$1.00 postpaid; with etching chemical and instructions; \$2.00 postpaid.

Write CIRCUITRY P.O. Box 4444 Tucson, Arizona

CLOSE OUT... \$389.00



Inother company made a substantial down payment on this complete Gates 50 watt phone and CW transmitter with Hallicrafters S-85 receiver. They ceased business before delivery was made and it is your savings. Continuously variable, 2-32 Mc. Includes tubes, microphone,

0000

receiver—everything except crystals. This package normally nets at \$704.50 and is yours complete at \$389.00. Only 17 available. Ideal for any communications need. Cash with order, F.O.B. Quincy, Illinois. If sold out, checks returned same day. Wire orders protected 72 hours against

receipt of check.

GATES RADIO COMPANY

Subsidiary of Harris-Intertype Corporation QUINCY, ILLINOIS, U. S. A.

\$18.00 plus 10% Fed. Tax

24-HOUR DIAL ELECTRIC CLOCK

Big 15" illuminated dial for easy reading. Handsome and durable with glass crystal, aluminum case and stainless steel bezel. Ideal as a gift.

SEND CHECK OR MONEY ORDER TO:

SCIENTIFIC INDUSTRIES, Inc.

23 Park Street, Springfield 3, Massachusetts



THE MOST PROFITABLE QSO I EVER HAD!

It was a solid, arm-chair-copy QSO with a W7—who told me how he had turned ham radio experience into a high-paying career: installing and servicing commercial and public-safety 2-way radios. He said he'd started by answering a Lampkin Laboratories' ad in OST.

After we had passed along our 73's I

found the Lampkin QST ad—and filled in the coupon. It brought me my free copy of "HOW TO MAKE MONEY IN MOBILE-RADIO MAINTENANCE". From this booklet I learned of the high income I could earn in this field—and why it is a perfect business for hams.

why it is a perfect business for hams. Now I have contracts that pay me plenty, each month—thanks to a QSO .. and a coupon!

LAMPKIN METERS ARE USED BY THOUSANDS OF MOBILE-SERVICE ENGINEERS



LAMPKIN TYPE 105-B FREQUENCY METER RANGE 0.1 TO 175 MC AND UP PRICE \$220.00 NET



LAMPKIN TYPE 205-A FM MODULATION METER RANGE 25 TO 500 MC PRICE \$240.00 NET

LAMPKIN LABORATORIES, INC., BRADENTON, FLA.

HERE'S THE SAME COUPON BETTER MAIL IT TODAY!

-	-	-	-	~	_	_	-	-	•		100	80
L	AMP	KIN	LAE	JR/	ATO!	RIE	5,	INC.				
М	FG.	DIA	1510	N, B	RAD	ENT	DИ	, FLOI	210	A		
A'	r N	0 0	BLIG	ATIO	N T	0 :	4 E	PLEAS	E	SEND	ME	F

BOOKLET AND DATA ON LAMPKIN METERS.

ADORESS STATE



PROMPT SHIPMENT LEADING LINES



Send Your Free Catalog and Complete Information on Entire Hy-Gain Line!





15M - 3 ELEMENTS

Boom Length: 142" Longest Element: 23'10"

20M - 3 ELEMENTS



48 lbs. Boom Length: 212" Longest Element: 35'9"

Carefully engineered, incorporating the latest design principles for top performance, the hy-gain monospanders are factory pre-tuned and pre-matched. Complete with easy-to-follow instructions for assembly, these beams sold with 1 year guarantee. Features include large diameter elements and ruggedly builty Boom/Mast clamps. Booms hot dipped galvanized steel for max. Strength with minimim wind resistance. Elements 606176 alloy. Extremely simple with put up and into operation.

Average Gain: 81/2 db. Average F/B Ratio: 24 db.

			U-12
NAME:	·		·
ADDRESS:			
CITY & STATE:		····	

HAM-ADS

(1) Advertising shall pertain to radio and shall be of nature of interest to radio annateurs or experimenters in their pursuit of the art.

(2) No display of any character will be accepted, nor can any special typographical arrangement, such as all or part capital retiers be used in the columns of the columns and the statement of the statement of the columns and the statement of the statement o

Ĺ

۲

Having made no investigation of the advertisers in the classified columns except those obviously commercial in character, the publishers of QST are unable to rough for their integrity or for the grade or character of the products or services advertised.

QUARTZ — Direct importers from Brazil of best quality pure quartz suitable for making piezo-electric crystals. Diamond Drill Carbon Co., 248 Madison Ave., New York City 16.

MOTOROLA used FM communications equipment bought and sold. W5BCO, Raiph Hicks, 204 E. Fairview, Tulsa, Okla.

WANTED: Cash or trade, fixed frequency receivers 28/42 Mc.

WANTED: Casn or brane, mad nequency was the way it, Troy, ill.

MICHIGAN Hams! Amateur supplies, standard brands, Store hours 0830 to 1730 Monday through Saturday, Roy J. Purchase, WSRP, Purchase Radio Supply, 327 E. Hoover St., Ann Arbor, Michigan, Tel. NOrmandy 8-8262.

WANTED: Early wireless gear, books, magazines, catalogs before 1922, Send description and prices. W6GH, 1010 Monte Dr., Santa Barbara, Calif.

Barbara, Calif.
WANTED: All types aircraft & ground transmitters, receivers ART-13, RT/ARN7, BC610E, ARN6, BC7883, ARC3, BC342, Highest prices possible paid, FOR Action we will buy immediately for cash all types amateur equipment or trade against new amateur gear, Dames, W2KUW, 308 Hickory St., Arlington, N. J.

ATTENTION Mobileers! Leece-Neville 6 volt 100 amp. system alternator, regulator & rectifier, \$45.00. Also Leece-Neville 12-volt 100 amp. system, alternator, regulator & rectifier, \$85.00. Good candition, H. A. Zimmerman Jr., K2PAT, 115 Willow St., Brooklyn 1, N. Y. Ulster 2-3472.

CASH for your gear. We buy as well as seil. Write for eash offer or trade. We stock Elmac, Gonset. Hallierafters, Hammarlund, Johnson, Lysco Master Mobile Morrow, National and other ham gear. It & H Electronic Supply, Inc., 506 Kishwaukee St., Rockford, Ill.

WANTED: Receiver R5/ARN-7. MN-62A transceivers. RT18/ARC-1, ANYARC-3, BC-788C, 1-152C, Collins. Bendix equipment, test sets, dynamotors, inverters. We pay hitpest prices. Advise quantity, condition, price in irst letter. Aircraft Radio Industries, Inc., 70 East 45th St., New York City. Tel. LExington 2-6254.

SAN FRANCISCO and vicinity. Communication receivers repaired and realigned. Guaranteed work, Factory methods. Special problem, invited, any equipment. Associated Electronics, 58 South P St., Livermore, Calif. W6KF, Skipper.

RECEIVERS: Repaired and aligned by competent engineers, using factory standard instruments. Authorized Factory Service Station for Collins, Hallicrafters, Hammarlund, National, Our twenty-first year, Douglas Instrument Laboratory, 176 Norfolk Ave., Boston 19, year. Mass

RADIO magazines. Buy, sell or trade. Bob Farmer, Plainview, Texas. TECHNICAL Manuals TM11-273, 120 pages covering BC-312 receivers and BC-191 transmitters, \$2.50. ID-60/APA-10 Panadaptor maintenance manuals, \$2.75. Both postpaid in U, S, A. Electronicraft, Brouxville, N, Y.

"PIG-In-A-Poke"? Not if you visit Ham Headquarters, USA, and pick your chaice from the hundreds of "Like-New" bargains in the world-famous Harrison Trade-in Center, Greater values, because tremendous turnover means lower overhead! Terms, Trades, Send us postcard for mouth-watering photograph and price-list. For the best in new and used equipment it pays to come to Ham Headquarters, USAI BCNU, Bil Harrison, W2AVA, 225 Greenwich St., New York City.

"THE Saga of Telegraphy", LP recording & brochure. Historical. \$3.75. Ralph Graham, W4RJX, Box 3556, Arlington 3, Va.

SALE: NC-188 receiver, new, never used, \$120. K2YIC, Willis Alexander, 11-C Hoskins Park, Quonset Pt., R. 1, Tel, Wickford

QSLS? SWLS? Finest and largest variety samples 25¢ (refunded). Religious QSL samples 10¢. Calendars for hams, (1959) QSL size, 50¢. Callbooks (winter) \$5.00. "Rus" Sakkers, WSDED, P.O. Box 218, Holland, Mich.

QSLS-SWLS. High quality. Reasonable prices, Samples, Bob Teachout, W1FSV, 204 Adams St., Rutland, Vt.

QSLS-SWLS, 100, \$2.85 up. Samples 10¢. Griffeth, W3FSW, 1042 Pine Heights Ave., Baltimore, Md.

CSUS, SWU'S VHF'S XYL-OM'S. (Sample assortment approximately 9%c). Covering designing, planning, printing, arranging, mailing, eye-catching, comic, sedute, fatabulous, DX-attracting, prototypal, snazzy, unparagoned, cards. Rogers, KØAAB, 737 Lincoln Ave., St. Paul 5, Minn. Also glamorous, pulsating (Wow!) QSLS, Taprint, Union, Miss.

QSLS. Plain and fancy samples 10¢. Fred Leyden, W1NZJ, 451 Proctor Ave., Revere 51, Mass.

QSL-SWL samples free. Bartinoski W2CVE Press, Williamstown, New Jersey.

CSLS of Distinction! Three colors and up: 10¢ brings you samples of distinction. Uncle Fred, Meshoppen, Penna. QSLS "Brownie." W3CJI, 3110 Lehigh, Allentown, Penna. Samules

OSLE-SWLE, Samples 10¢, Malgo Press, 1937 Glendale Ave., Toledo 14, Ohlo.

OSLS, Sharpl 200 one color, glossy. \$4.75 Multi-color samples dime, F 9DAS QSL Factory, Edward Green & Sons, 4422 Marquette Dr., Ft. Wayne, Ind.

OSLS. Twenty exclusive designs in 3 colors, Rush \$3 for 100 or \$5 for 200 and get surprise of your life. 48 hour service, Satisfaction guaranteed, Constantine Press, Bladensburg, Md.

DELUXE QSLS, Petty, W2HAZ, Box 27, Trenton, N. J. Samples

QSLS, SWLS, Tackards, glossy, colors, 100, \$2.75 up. Samples 10¢ refunded. WIGKH Press, 27 Liberty St., Danbury, Conn.

YOUR QSL made into a laminated plywood plaque, \$3.00, Satisfaction guaranteed, Solomson, 46 Cornhill, Boston 8, Mass.

OSLS Neat, Attractive Sta., Little Rock, Ark. Attractive, Samples 10¢. Woody's, Box 164, Asher,

FREE Samples, QSLS-SWLS, Backus, 703 Cumberland St., Rich-

COLOR Glamor, scenic & nature, Custom sketch and photo. Samples 25¢ refunded. K4LFZ QSLS, Summerfield, Fla.

RUBBER Stamps! Highest quality, all types, sizes, Write for prices and sample impressions, John Driscoll, W2SC, 50 Howard, Buffalo 21, N. Y.

QSLS, Reasonable, 3 weeks delivery, Catalog dime (coin), Dick, K6GJM, Box 294, Temple City, Calif.

QSLS, Samples free! Phillips, W7HRG, 1708 Bridge St., The Dailes, Oregon.

OSLS, Samples 25¢ (refunded) W6CMN, 6707 Beck Ave., North Hollywood, Calif.

QSLS. Samples, dime. Printer, Corwith, Iowa.

('. FRITZ — QSLS, Sends Season's Greetings to Hams everywhere. May Health and Happiness be yours in 1959! QSLS, samples dime, Eddle W. Scott, W3CSX, Fairplay, Maryland.

QSLS, samples olime, Eddie W. Scott, WSCSA, Fairpiay, Maryland, QSLS and SWLS, Send \$3.00 for 100 beautiful glossy two-color cards postpaid, David Spicer, 4615 Rosedale, Austin 5, Texas, QSLSH Highdioss, 2 colors, samples 10¢, K2VOB Press, 62 Midland Boulevard, Maplewood, N. J. QSLS-SWLS that are different! Colored embossed card stock, and "Kromkote", Samples 10¢, Turner, K8AIA, Box 953, Hamilton, Ohlo, QSLS, plain and fancy samples 10c. Fred Leyden, WINZJ, 454 Proctor Ave., Revere 51, Mass.

RUBBER Stamps for hams, sample impressions, W9UNY, Hamm, 542 North 93, Milwaukee, Wisconsin.

QSLS — Outstanding-Original-Fast Service, reasonable prices, Samples 10c, Larger Quantity 25c, refunded, VYS QSLs, 1704 Hale Avenue, Ft. Wayne, Indiana.

OSLS: Cartoons, colors, something different! Samples 25¢. Chris, W9PPA, 365 Terra Cotta, Crystal Lake, Ill.

QSLS, SWLS, etc. QSO filers, 10¢ for samples. Onondaga Press, Onondaga, Michigan.

QSLS. Rubber stamps, reasonable, nice designs. Samples, dime. Stan, W2DJH Press, 19 Elm, Warrensburg, N. Y.

QSLS-SWLS, 100, \$2.50. Samples 10¢. QSO file cards, \$1.00 per 100, Rusprint, Box 7507, Kansas City 16, Mo.

QSLS: 4 colors, glossy, 100, \$3.00. Samples 10¢. Dick, W8VXK, 1018 Arthur, Mt. Pleasant, Mich.

S.8.B. xfrmrs, exact set for W2EWL exciter (hermetically-scaled) set of 3 brand new \$4 postpaid. New compact Stancor bias or screen supply xfrmrs 55v to 550v & 650v Ma. to 60 Ma. tapped pri (12 lbs.) 56.50. New numpact (4.E. 160-watt modulation xfrmrs, multi-impedance (10 lbs), \$5.25; new Filmac vacuum condensers 12 µµId m. 32 kilovolts, \$5.50. Please include postage. No c.o.d. S. Tucker, W2HLT, 51-10 Little Neck Parkway, Little Neck 62, L. I., N. Y.

SELL KWS1, 75A4, model 15 teletype and Alitronics-Howard ter-minal unit. Equipment like new and guaranteed. Cost over \$3400. Sperince for \$2260. Write or call Ralph Barnett, 755 St. Francois St., Florissant, Mo.

WANTED: Unused electronics tubes, commercial gear, inb test equipment and components. Will pay east or swap for choice ham gear, etc. Write for Barry's "Green Sheet", chock full of barachis in ham gear, tubes, relay racks, transformers, etc. Barry Electronics Copp., 512 Broadway, New York 12, N. Y.

WANTED: Receivers, Transmitters and accessories, Nehf Enterprises, 118 S. Clinton, Chicago 6, Ill.

TRANSFORMERS (3) W2EWL Special, \$3.00 postpaid. SSB, latest diagram, template, 3 xfrmrs, disc ceramic limica condensers, coils 11 thru 17 for W2EWL Special (Mar. 1956 QST), \$10.95 postpaid. Vitale, W2EWL, Denville, N. J.

BARGAINS: Send for list of reconditioned receivers and transmitters with new guarantee. 10% down with up to 24 months to pay, In stock, new Collins, Johnson, Halleratters, WRL, National, Hammarlund, Gonset, Elmac, Drake, Central Electronics, B&W, Hyciain, Mosley and Gotham beams. Shipped on approval. Write Ken, WgZCN, or Glen, WgZKD, for your best deal. Ken-Els Radio Supply Co., 428 Central Ave., Ft. Dodge, Iowa.

DX Radio Coop forwards outgoing QSLS, 2¢ each. Callbook, \$5.00, schematics, 50¢, Sam's Information free with schematic, 500 QSO File Cards, \$4.00. Free Flyer. "DX Radio Coop", Box 5938, Kansas City 11, Mo.

FOR Salet January 1954 ONT, 813 rig 811As, Pl. mod., p/ in cabinet, \$150; TCS, xmttr, revr, all accessories, 115 AC, 12V DC, spkr, micr., connecting cables, \$90; extra TCS dynamotor, 12V, \$25. Gary, WIFEU, 109 Mohegan Ave., New London, Conn.

SIX Meters — final amplifier with power supply 500 watts, \$200; 1000 watts, \$350. Uncle Charlie How Model: W4UCH.

DUMONT scope model 241, \$70; Gonset 3-30 shortwave converter, \$20; Precision E-200 signal generator, \$20; RBM-4 Navy receiver 200 Ke-2 Mc., \$40, Heath VFO \$16, W3IHD, 4905 Roanne Drive, Washington 21, D. C.

PARTNERS, retired hams, electronics investment, R & D Co., W3IVZ.

ANTENNA 80-40-20-15-10, \$21.95. Patented. Lattin, W4JRW, Box 44, Owensboro, Ky.

WANTED: Circuit diagrams, tuning units, etc., for Navy GP-6 or GP-7 transmitter, W5JXM, Box 2155, Norman, Okla.
CODE Practice tapes for tape recorders, 7" reel, \$2.65.
Excellent quality, machine recorded State speed range you desire and recorder speed. Robert I. Holmes, W4BJN, 931 Maple Ave., Dayton, Ky.

NC-109 For sale, Call AT-8-2272, Portland, Oregon.

CALL Plates make fine holiday gifts. Deluxe 8" x 184" black phonolic laminate with engraved white letters. Only \$1,00 PP polished plexiglas base \$1.00 extra 10" x 2" call plate in black or red for license plate mounting, \$2.00. L & J Products Co., P.O. Box 122, Downers

Grove, Ill.

DELUXE Kilowatt Collins 310R with bandswitching, \$198: 75.A3 factory rebuilt with latest modifications 6 and 3 Ke filter calibrator, \$398 including speaker, Transmifter has 27 tube speech applifier s003s plate modulator individual power supplies for each custom built chassis; Variac; engraved panels 3" filtuminated meters P.P. 4-250As final with colds changed through linged front panel TVI suppressed, spare tubes except 4-2508 which are new. In a Bud Deluxe 42" dual rack, \$875; new 4-250A final 88B-AM IV network variable vacuum condenser single knob band-switching, \$275, Manthade Vallettonics Research Labs, Sell individually. Crate extra. WIPST, Martha's Laue, Chestmut Hill, Mass.

WANT, Want: Collins 51J1 or 51J2, Must be in gud shape, N. K. Thompson, WiLWV, 99 Water, Millinocket, Me.

NEW Mercury outboards and boats. Will take ham sear in trade. Write: Boyd Reter, KøIMO, Boyd's Marine Shop, Clinton, Iowa. SELL: Model 15 teletype with AC motor and table perfect condition, \$175. WØFMK.

WANTED: Aircraft, Airline, Military Electronics gear and text equipment, Collins, Bendix ARC, Airlorce, Narco, RC348, ARN64, ARN14, ART13, 5183, 1834, 51V2, Many others, We pay C.O.D. Advise price, condition, Ritco, Box 156, Annandale, Va. Phone JERGSON 2-5805.

WANTED Urgently: Used "Ranger" and Hallicrafters "S53A". Must be in gud condx. KN8LQK, 7790 Alameda, Youngstown, Ohio-

COLLINS 32V3 for sale. Best offer, Clean, excellent condition. W. E. Waldrup, 220 South Lincoln, Burbank, Calif. TRADE 1956 black, 4-door customline Ford, overdrive, 20,000 miles, for single sideband equipment, K518N, 200 Bafanwood Drive, Hot Springs, Arkansas.

Hot Springs, Arkansas.

7G-34-A code kayer and amplifier with case, tape 115V to 220V, \$18; Hallicrafters SX-99 revr, \$95; Heath "Q" multiplier wired, \$8; Heath AM-2 reflected power meter wired, \$15; Heath voltage calibrator, \$5; H&W balun coil, 40M 1000W, \$5: 12V dynamotor DM 40-A, \$1: BC348 revr, less power supp., \$15; revr 652-A 2.0-6.0 Mc., \$15; Johnson Yiking Vallant factory-wired, \$390; Johnson GN2 factory-wired, \$100; Tecraft 2-Al converter, \$35; 6-M converter, \$35; transmitter 653-A with dynamotor, \$20. Most equipment with books. Will ship express collect. K4MQR, Ed Busham, Box 203, Muldraugh, Ky.

SELL: DX-35, VF-1, excellent condition, \$65. Stan Welman, K9HLE, 1511 Brummel, Evanston, Ill. GR 5-7808.

SELL: DX-35, VF-1, excellent condition, \$65. Stan Weiman, K9HLE, 1511 Brummel, Evanston, Ill. GR 5-7806.

Oops! Left out of my November ad! 500 mill filter choke, \$6.00. D. B. Mitchell, R. 1, Box 59, Winnebago, Ill. HEATH VF-1, power supply, \$20, or best offer. K4MQZ, Box 413,

Black Mountain, N. C.

ONE DX-100 that will get DX. \$175; 2 Navy type two-way trans-celvers with batteries, ant. phones and keys, in wkg. order. plus 21 Novice band PR xtas, \$1.00 each. K9HWK, Guy Hall, Alburnett,

WANTED: National AR-16, center-link grid coils for all amateur hands, Willing to pay well for complete set or for individual coils, Also, factory-wired Ranger in excellent condx; in vicinity of Albany. J. E. Whitcraft. 63 South Main Ave., Albany 8, N. Y.

IMMACULATE NC-300, whole station, and tons of parts, Write for list of good deals, Joe Morgan, K9HBS.

for list of good deals. Joe Morgan, K9HDS.

SELL Or trade: 75A2 and Viking II with push-to-talk, includes matching speaker, crystal calibrator, coax relay, coax switch, Viking VFO, low pass filter, Vibroplex Presentation model w/case, Bud sedillator, monitor, Jones MicroMatch, 2400 hour clock, speech clipper, D-104 mike, 60 ft. Kluuene tower, Telrex 10-m. beam, Kreco II-meter coax, C-D rotor, 200 ft. RG8U. Complete, \$550, Also t KW phone rig using 70 to 100 watt driver with spares, \$300; BC-221-J and A.C. supply, \$50: SK-500, Socket, \$7: Jennings VVC-25, \$6: new JFD 50 ft. push-up mast and base, \$14: new Elmac 4CX-300; SCS-30: new JFD 50 ft. push-up mast and base, \$14: new Elmac 4CX-300; V-2KY, 0-500 Ma., 0-800 Ma., 0-1 amp, 0-300 Superior 230/115,voit y amp powerstat, \$25. Will sell all of above or trade toward cabin cruiser. WIGOL, 5 Summit Ter., Pesbody, Mass.

FOR Sale: Complete station, less antenna: DX-100, S-85 receiver, Matchbox, Turner mike and key #250. Also have FCC-100 Ke marker, \$10. Offers' W9ETM, 412 Woodson St., LaPorte, Ind.

RICH At WSJS is looking for a Bacon banjo, tenor style, any condition, buy or frade ham equipment. Richelieu, 3425 Middleton, Cincinnatt 20, Obio.

COMPLETE Station for sale; Collins A4, \$450; Pacemaker, \$350 and Thunderbolt ampliner kit, \$425. This kit is all assembled but never put on air, Combined sale price, \$1225. Cash only, No trades, Call Gloversville, N. Y. 5-4677, K2EJD.

FOR Sale: Heathkit MM-1 VOM, book, leads, DeForests 2 in. 'scope, \$25. Dave Thomson, 3213 Osborne, Racine, Wis.

VIKING KW, operating desk, right side, \$1295. Curle Radio Supply, 439 Broad St., Chattanooga, Tenn.

SALE: Prop Pitch motor converted transformer, selsyns, dial, excellent, cheap. Storch, 5 Winfield Terrace, Great Neck, L. I., N. Y. SSB For sale, unmodified, like new condx, KWSI and 75A4, both for \$1728. Also unmodified 32VI and XCIS3 with tilt-stand, Select-Ject and MB-3 Boomerang for \$466; both combinations together, \$2150, Cash only, you to pay shipping. Beler, 714 Pluma Drive, Relievue, Nebraska, Phone Omaha BE-3012, All queries answered. CLEANING House! Unused JAN tubes: 813, \$8; 815, \$7; 829, \$5; 832, \$5; four \$078, \$3. Many tubes 1930 vintage, all test OK; write for list, Kuight transistor checker, \$5; Heath radiation counter, perfect, no batteries, \$25; Heath WA-P2 preamp and W-5M Williamson power amp, perfect, both \$40, 4 x 5 8peed Graphic, many extras, one owner swap mobile gear or deal, W2DJJ, R. Hertzberg, 211-16 Alameda Aye., Douglaston 62, L. I., N. Y. Tel. BA 5-5384.

SELL HT-30, Heath grid-dipper, Simpson volt olummeter, and other effects of late W3JCG. Si Richie, W3QC, 6402 Osborn Road, Hyatts-

SELL; Viking I, Viking VFO; 75-watt xtal c.w. xmttr. Best offers, Want 10B or similar SSB, Wolf, 128 Willow St., Brooklyn I, N. Y. WANTED: A 125 watt polymatch modulation xirmr and a 2:1 ratio split secondary interstage xirmr. Will trade a Collins 75.-3 xtal calibrator for above. Smitty, K4DXI, Box 724, Greensbore, N. C.

XYL Housecleaning: Sonar MB26 xmttr; SR-9 revr, also pwr supp. LeHine 240 (all coils), NC183D revr (Supreme 5" scope, 4552 HB 10-20 conv, VFX680 FM RCP (extra), sig. geu. #702 Alliane rotator, Cardax E-V mike w.stand, Harrison map of world, indicator for rotator; transmitting tubes and components. Make offer, Mrs. Judith Jacobs, K2KBQ.

WANTED: Factory-wired Central 20A or similar, linear. State condition, accessories and cash price. David Bell, 940 Northill Rd., Baltimore 18, Md.

FOR SALE: I Kilowatt xmitter selling in sections. State your needs, Final has push-pull 4-250-A plus 500 watts, Class B, with 810s, companion power supplies, Variac, cabinets, etc. John Savonis, WIDBS, 11 Dwight Court, New Britain, Conn.

WIDES, It Design Court, New Britain, Count.

COMMUNICATION'S Engineer: Key position with nationally known firm in a modern, well-equipped facility. To assist in development of expanding line of communication and navigation equipment, Experience in design, layout and prototype fabrication essential. Send resume to Mr. J. C. Adige, Applied Flectronics Company, Inc., 213 East Grand Ave., South San Francisco, Calif.

SELL: New tubes, pair 4X250Bs, \$20 each; pair 813s, \$7 each; pair 4-55As, \$8 each; pair 6146s, \$3 each, W7AVS, 5318 E. 28th St., Tusson, Arizona.

FANTASTIC — Novices, experienced hams, complete amateur station; SX-24, Q'Xer Globe Scout 65A, Heath VFO, xtals, key, mike; 2-30 Mc. balun and sneedsit; 2.5 Kc. at 400 Ma. pwr supply for that KW dream rig of the future. Need money bad. What say? \$225 takes atl. Bill, K2ZRK, Peapack, New Jersey.

GUARANTEED DNI Wonderful CTH with installed, and Los Angeles approved 80 ft. steel tower. \$18,900. Price includes lovely 3 bedroom, den. 2 bathroom home. 200 amp. service, 50 amps in den, large patio, drapes, carpeting, many ham extras. Picture and details upon request. W6AJJ, 15448 State St., Sepulveda, California. Phone: EMpire 2-5117.

EMpire 2-5117.

SELL: Pair BC-611 walkie-talkies. The chassis, mikerphones, earphones, and batteries are new, 3885Kc., complete: \$100. T. Joseph
Shank, Jr., 2310 Washington Blvd., Huntington, W. Va., W8K6T,
WANTED: 8(455-J-08) and 2.1 (455-J-21) Collins mechanical
filters for 75-A-4. Also vacuum variable 10-300 µµld. K2HWP, 100
No. Davis St., East Syracuse, N. Y.

COLLINS 75A-1 with "B" slicer, factory-checked, \$235; Central
20-A with QT-1 and with Delux 458VFO, \$215. Cleanest equipment
in U. S. A. Will ship. Morgan, KØETC, 419 Briarcliff, St. Louis, Mo.

COE Sale: Edden S\$8-100 and covers, 2300, Conset, C-66 with Ub-

FOR Sale: Eldico SSB-100 one owner, \$300. Gonset G-66 with Universal power supply and connecting cable \$150. S. J. Butryn, W6WMY, 7 Paso Cresta, Carmel Valley, Calif.

NOVICES: Good 350 volt 125 Ma. power and thament supply, including 807 tube and socket, 6V6 tube and socket, all for \$10 Gardiner code sender with 18 rolls V.G., \$19. Vibroplex lightning Bug, new, \$14. W8WTK, John Bittens, 6463 Buckingham Dr.,

SELL: Hallicrafters S.P. 44 Panadapter, \$35; Sylvan 2 meter converter, 14 to 18 Mc., \$15; Tecraft 2 meter converter, 14 to 18 Mc., \$15; Tecraft 2; Meter converter, 14 to 18 Mc., \$18,50; Electro-Voice speech clipper, new, \$20; Millen S.W.R. bridge, \$5, W2CZE, RD #1, Box 74C, Newton, N. J.

DX-100 for sale. Best offer over \$150 takes it. Like new condx. Wiring checked by professional engineer. All letters answered but self-addressed envelope appreciated. W2HBV, 654 Freeman St.,

SSB Station for sale, HT-32, NC-300, plus all accessories, K2RSP, Frank Smith, 3180 36th St., L. I. C., 6, N. Y. Phone AS 4-7154.

CANADIANSI 75.44, one year old, factory-checked, in new condx, speaker and 6 Kc. filter. Price: \$575. VE3BVV, Brantford, RR 44, Ont., Can.

HAM TV Camera. Complete (tubes, power, Ike, etc.), Works FB! Homebrew. Will be willing to ship. Live telecasting, \$165, LsJ freqmeter w/book, less xtal and cast, Modulated, 20–28 Mr., \$35, Mark Goodman, W6AKG, 152 Alta Mesa Rd., Woodside, Calif.

WANTED: Power supply for BC-779-A. Quote price. Ken Goodwin, USCG Air Det., Navy 103, FPO, New York, N. Y.

\$200 buys immaculate factory-wired push-to-talk Ranger. Will ship freight collect in original factory carton. K4KWO, Anderson, S. C.

WANTED: Globe Chief 90A and SX-101 Mark III. State price and condx. G. S. Seyfiert, 31 South Mercer, New Castle, Penna.

HAM TV Equipment. Bought, sold, traded. Al Denson, W1BYX, Rockville, Conn.

FOR Sale: Hallic, S-76, used but in exc. condx, \$95; Mostey 3-ele-ment 20-m Vest pocket, \$30, Belden Morgan, W1FEA, Kinne Road, Glastonbury, Conn.

SELL: NC-98 with matching speaker, gud condx, \$100; AC-1 ant. coupler, \$7. Dennis Williams, 1656 Buena Vista, Decatur, Ill.

FOR Sale: Johnson Vallant, factory-wired; in excellent shape: \$325, Test it at KZCS, Herbert iserner, M.D., 1033 East 9th St., Brooklyn 30, N. Y. Fel. ESplanade 7-1850.

S40 revr in gud playing condx, \$50; Vibroplex in like new condx, \$9.95. Send for list, Blum, 396 E. Whittier St., Columbus 6, Ohio.

XYL Says, clean out the shack! Have some power supplies with 2-836s, plus chokes, condensers and many other good parts; a couple of 28V dynamotors 375V at 150 mils; Valtran 30-110V output 11 amp, and a bunch of other good feems, cheap, Send for list, Milt berman, WtURG, 1809 Hartman, Louisville, Ky.

SELL: Complete SSB station, NC173 receiver, Model B slicer, BC488 VFO, Central Electronics, 10-B, Gonset 400 watt linear—everything immaculate, worked DXCC, \$550, Leon Little, W8NXU, Linden, Ind.

TV Camera wanted, Surplus ATJ type CR-59AAG preferred, W8RMH, 1910 Long Point, Pontiac, Mich.

FOR Sale: DX100, Apache type ant, loading and keying, with spot-ting P.B. New 6146 tubes, Lymma T.R. sw., \$199. Gene Reynolds, W3FAN, 53 Marple Road, Haverford, Penna.

SELL 75A-3, serial 7701, 800 and 3000 cycle filters. Crystal call-brator. Gear reduction tuning knob. Mint condition, never raced. \$375 FOB Hartford, WHKE % ARRL.
MIST Sell for school: Factory-wired Viking Ranger, \$210; HQ-140X, \$225, Roth for \$400, Both used less than 100 hours. Pleuse write: W5KKH, 719 Carolyn, Austin, Texas.

write: Wokkhi, 719 Carolyn, Austin, Texas.
FOR Sale: Presently operating complete SSB, AM CW station.
Factory-wired Viking it and VFO: B&W 518B, SSB generator;
HQ-140XA and matching speaker, \$550 takes all. W2TSR, Burnbach, 80-67 222 St., Queens Viliage 27, L. L., N. Y.
FOR Sale: Chicago area. Come and get it! All equipment in like new
condx: SN101 Mark II, \$300; Drake revr. \$225; HT-32, \$109.
JAP SN90, \$75; HT-31 linear, \$300; LW linear, March 1958 QCV,
complete with rack and all supplies, \$600, 2500 V. 7A power supply,
\$75, Bill, Filimore 5-2215. Westchester, III, Frankart, 1259 Bocger
AVE.

SELL Collins 32V1, perfect, spare 4D32, \$265, Don Peraro, K@CEQ, 3328 So. Glencoe, Denver 22, Colorado.

20A, VFO, QT-1, \$215; need 4X150A sockets, W2MHL, 147 Fair-view Ave., Paramus, N. J. Tel CO 1-9449,

FOR Sale: Globe King 500A, bought reconditioned from WRL in January, \$450; SX-96 in gud shape, \$150, D-104 and stand, Johnson low-pass litter free IF xmitter and revr sold together. Will ship, C. Fry, 3621 Melody Lane, Odessa, Texas.

WRL Globe Chief 90 xmitter, in gud condx, will sell for \$45 or frade for 777. I am willing to ship. John Burnett, K9JFZ, 224 Northwestern Ave., Lafayette, Ind.

FOR Sale: NC-109, used only a few hours. In practically perfect condx: \$125. Bob Jehu, KN1GLL, 15 Lois St., Danbury, Conn.

POLICE cruiser, never used by ety, completely equipped with ham gear, 30,000 miles in perfect condx; Elmac AF67, Gonset C66-81 22 volt heavy duty alternator, police-interceptor engine. Will sell whole car or radio gear separately. All inquiries answered, Best bargain since spark-sap days. Call or write to Mike, K2GMV, 119 E. 38th St., N. Y., MU 9-7662.

SELL Or trade Conset Mobile Twins, complete with mike and Rafred all-band antenna. One year old, in exc. condx. N. K. Thompson, WILWV, 99 Water St. Millinocket, Me.

SELL ATJATK T. V. camera with power supply and coupler to TV set, 30 feet coax. Companion 35 watt transmitter AAT-2 schema ies and instructions, \$225. Babcock 3 channel radio control transmitter BCT-4 receiver BCR-4A two servos of ft. Piper Cub with two-speed engine. \$120. Frank Webster, W6CIF, 4721 Willowbrook Ave., I., A. 29, Calif.

FOR Sale: SX-101 Mark 111 and speaker, plus ohms meter, all less than four months old. No offer refused over \$300 on first come first served basis, J. Silver, 155-11 89th St., Howard Beach 14, N. Y. WANTED: The following colls for National's 1933 SW-3 (DC) receiver: #10, #11, #12, #16, #17, #11A and #13A. Sets of two, Very auxious to buy these Hasbrouck, 1157 Palms Boulevard, Venice,

WANTED; for K.W. rig; MultiMatch modulation transformer, plate transformer, one 833A, pair 810s, coax relay, low pass filter, locals phone gain. K2JDW, 62 Gaston St., West Orange, N. J. J.AKESHORE Industries Handhopper VFO, \$75; homebuilt CW xmittr w/807 flual and power supply, \$25. R. Houghton, WINKE, 48 Foster St., Littleton, Mass.

SELL Collins 75A4 receiver. Mint condition, no scratches, 3.1 Kc niter and Collins speaker. Ship anywhere collect, in factory carton. First check for \$500. Ed Ceries, WØGFJ, 1035 Westglen Drive, Webster Groves 19, Mo.

SELL 25 to 42 Mc. mobile transmitters, complete with tubes and dynamotor, \$7.00 each. Receivers for same frequency, \$27.50 each; 1-208 FM signal generator 19 to 45 Mc., \$45. Ralph Villers, Box One, Steulenville, Ohlo.

75A2—Late model with 3 Kc and 800CY. Mechanical filter kit installed, good appearance and condition, \$295. F.o.b. Atlanta, Ga. W. E. Coogler, Jr., W4DOC, 226 Howard St., S.E.

FOR Sale: \$100. Hallicrafters SX2S. Needs some work: Hallicrafters S102, new; SCR522 partially converted, Telrex 2M5C, prefer local deal, Contact E. M. Estok, 178 Westminster Place, Lodf, N. J.

SELL: Harvey-Wells TB8-50D, 6VDPS and 110V APS power supplies; Gonset 3-30 converter; Johnson SWR bridge, with meter; Buld GK-79, GUMTX, Telrex model 1030S, 10M beam; Hy-Gain S0AV all-band vertical; Gonset clipper; Hallicrafters S-38 receiver; new 40 ft. telescopic steel mast; Advance antenna relay, Any reasonable offers accepted, W3SIW, 223 Hillock Lane, Pittsburgh 36, Penna.

FOR Sale; Communicator III in gud condx, \$200. K. C. Glaser, 2502 Dwenger, Ft. Wayne, Ind.

SALE: Gonset Communicator II, 2-meters, 12 volts, excellent condx, \$145. Keller, 514 Stevens Rd., Morrisville, Pa.

SELL: HQ-129N, 100 Kc. calibrator, speaker, \$130; Panoramic Radio model Ph-1 Panadarter, \$115; W31DZZ Tri-band beam, \$120. D. A. Contini, W4YUU, 2086 Thomasville Rd., Tallahassee, Pla

SALE: Collins KW-1, R. Van Wuyckhuyse, W2CR, 412 Humboldt St., Rochester 10, N. Y.

WILL pay \$40 for S-20R. Walter Tukkanen, 17th Cmi Det. Army Chemical Center, Md.

JOHNSON Adventurer, like new, in perf. condx: \$40. Michael Nisenbaum, K2VTY, 1585 E. 172nd St., Bronx 72, N. Y. T1 2-7498, ITAMMARLUND HQ150, in mint condx, matching speaker, \$230, Will be glad to deliver 100 mile radius of Chicago, Bill King, 204 Lagoon Drive, Northfield, Ill.

Eagon Drive, Nothinga, in. SELL: Best offer over \$600: 75A-4, spkr, 3 Kc filter, Ser. No. 4553; Pacemaker, \$450, Ser. No. 1688s or best offer; 40 ft, steel tower, \$46; 2-el, 20 meter Hy-Lite, \$20; D-104, \$10; Johnson T-R switch, \$18; Johnson SWR coupler and indicator, \$28; 6V DC inp. 300V DC at 200 Aia. outp. Vibropack \$10; Vibroplex Biue Racer, \$8; Oriental, \$10, Must sell fast, J. Bennett, WSQYS, 7107 Orchard Ave., Parma 29, Ohlo.

25, Onto.

SELL: Johnson KW with desk; new Pacemaker, Ranger, Johnson Audio Amplifier, power reducer for DeLuxe AM-SSB-CW-KW station. A-l condition, Priced low! 3 tive-element Tetrox Beams! 10, 15, and 20 meters! Complete track, carriage, winch, and accessories for Deluxe antenna mounting, Full details available! Sell as complete station or individual units. F. W. Cooper, 66 Seminole Way, Short Hills, New Jersey.

FOR Sale: Homebrew xmittr 829-B final, all bands 20-80 meters VFO 120W, C.W. and AM, IV40 Gotham vertical for \$14.00 and shipping, Xmitr. \$150 and shipping, Herman La Pierre, K2MMI, West Chazy, N. Y.

West Chasy, N. 1.

SELL: HT-33, \$600; Communicator III, 2 meters, \$220; SP-44
Panadaptor, \$45; BC-221B and A.C. power supply, \$65; WRLspeech booster, new, \$17; Tri-Ex 88; ft. tower, Roto-Hrake and rotator, \$150; 2M-15 el. beam, \$23; Millen SWR meter, \$10; 6V mobile
power supply, \$25; Tecraft 2M converter, \$25; 2M Kreeo Ground
plane; Mosley 15 and 20 Mintheams, \$50; pair of field phones, \$30;
2M linear amp, (L&W), 14 Me, input, \$50, Lamb, W3VDE, 1219
Vardley Rd., Morrisville, Pa.

NATCHEY RG., MOSTISVIIG, Ph.

SIX Meter station, used less than 20 hours: HQ-100 revr. Tapetone NC-50 converter with VR power supply, LW-50 transmitter with power supply, Telrex 3-el. beam, Alliance T-12 rotator, Heathkit grid dip meter, EMC Model 104 multimeter, miscellaneous parts, worth \$30. College student must sell, all for \$350, K2OOG, David Herskowitz, 1510 Fast 26th St., Brooklyn 29, N. Y.

FOR Sale: Wilcox 96C RF deck only, complete with tubes, \$200; FCG terminal unit, \$150; OR/5 trequency shift osc., \$50, WKV.

CHANCE of a lifetime! Factory-converted BC610E and BC614E.
Original circuits. Wiring has not been altered. Complete with original
manual and calibration data, \$450. W. A. Barker, W5LLV, Box 1219.
Denton, Texas.

SALE: Six and Two 0 Johnson transmitter, \$110, in excellent condx. W31HF, 31 North Grant, Waynesboro, Pa.

WANTED: 833A. State price and condition. Have shipping container. W2JAO, E. Brinkerhoff, 149 Summit Ter. N., Kinnelon, N. J. FOR Sale: Complete 88B transmitter. Central Electronics 600-L, amplifier; 20A exciter with QT-I and Deluxe 458 VFO, \$540. W9RHE, 6920 N. Medford, Chicago 46, Ill. Tel. RO 3-2360.

10 Mtr. Converterette \$8,50; 10 or 15 mtr. Preselector, \$4.50. W6RET, 8831 Sovereign, San Diego 11, Calif.

VIKING Courler 200-500 watt amp., used 20 hours, in perfect condx: \$229. Will consider mobile equipment as part pay. Also Ranger \$195. Charles Kunde, 5770 Gary Ave., Roselle, Ili, Deliver Chicago area free!

Chicago area free!

RECONDITIONED and guaranteed. Satisfaction guaranteed.

Terms manaced by us. Hallierafters 838 \$29.00; 885 \$80.00; 8859 \$19.00; 8896; 88100; 88700; 88700; 88700; 88700; 119.00; 8896; 88100; 88700; 18300; HQ110 \$18900; HQ110 \$18900; HQ110 \$18900; HQ110 \$18900; HQ110 \$18900; HQ100; NC235 \$129.00; NC300 \$279.00; HRO507; HRO

JOHNSON 6N2, excellent, \$120. Want: 6V. Gonset noise clipper. W6VMO.

W6VMO.

SELL: SX100 receiver. Like new. Best offer over \$215. DX20, \$30; VF1, \$15. K6YBU, Box 121. Callstoga. Calift., 1202 Pine St.

FOR Bale: Valiant, \$295; HQ150, \$195; HRO5TA1, \$95; VHF-152. \$35; Matchbox, \$30; Mctromatch, \$20; RME clipper, \$20; D-104 w/stand, \$12.50; PE-103, \$15; new 813s, \$5; HV pwr supp. 1800/430 Max. \$30; P9-911 modulator, 90% completed, \$20; BC-896, \$5; Q5'er, \$5; 2 ea. AVT-112 aircraft trans and 1 ea. 6/12V, pwr supp. \$25; Hesth Q multiplier, \$5; TV rotor, \$5 xti mike w/table stand, \$5, w/Atlas baby boom, \$6; 3 in, C-B scope, \$10; Hickot 28AX \$18; gen. \$30; enclosed stand rack cabinet 48 in. \$10; 9 in., \$3. All F.o.b. plus approx. 1 tone of miss, parts, 1st for stamped envelope. K@MWQ, 13510 13th Place, Aurora, Colorado, WANTED: Mobile equipment Elmac A-54, AF-67 transmitter. stamped envelope. KMW Q. 14510 1501 Place, Autora, Commun. WANTED: Mobile equipment Elmac A-54, AF-67 transmitter, converter, all-band whip, dynamotor, coax relay, two meter Communicator, Johnson Matchbox, Globe Champion colls, 12 volt battery charger, all-band medium or high pwr. transmitter, beam and rotor (Triband). A. Haberman, WITDO, 129 Morgan 8t., Holenke Mass. Holyoke, Mass.

CANADIANS: Sell Globe Scout 65B, \$100, good condition. Nick LeMoine, VF2ALU, 608 Argyle Ave., Westmount Montreal, Que-bec, Canada.

1 Collect old telegraph keys. What have you? Virginia Zitzow, WHHGM, 11 Oak St., Reading, Mass.

MOBILE Gonset G77 transmitter, G66 receiver, 3-way Universal power supply complete with all cables, Used one month, Price; \$395, Murray McKee, 1911 Fifteenth St., Columbus, Ind.

SELL: Two 3X2500F3 Eimac tubes, in used condx, Make an offer K1ABE, 130 Bishop Ave., Rumford 16, R. I.

COLLINS late model 75A-3 with 3 Kc mechanical filter, crystal filter, used less than 50 hours, perfect condition, \$390; DX-100 used little, beautifully wired, \$170; Johnson 250 watt Matchbox, \$40; Heath antenna impedance meter, \$10. Will ship Co.d. Jim Thompson, WØTRT, 509 7th Ave., S.W., Rochester, Minn.

CHRISTMAS Specials! New Guarantee! Many ready to ship. Prices ONLY on DE@EMBER orders: QF-1 \$8,95; Scout 680 \$84,50; DX35 \$52,50; SX-71 \$155,00; LAI linear \$89,95; SM90 modulator \$9,95; NC183D \$319,00; NC390 \$299,50; King 500 \$425,00; TB850 \$67,50; 32V-2 \$339,00; 32V-3 \$489,00; Champion 300 \$349,50; MC-55 converter \$38,50; B&W 518B \$189,00; Johnson KW with desk \$1,150,00; HT-30 SSB \$339,00; HT-31 linear \$289,00; SSB-100 \$399,500; Planear \$454,500; BC610 complete \$495,00; KWS-1 \$1,325,00; Elmae A54 \$95,00; A54H \$85,00; Viking 500 (new) \$449,00; test and audio equipment, inquire. Trial, Terms. Write Leo, W@GFQ, Box 811, World Radio Laboratories, Council Sluffs, lowa.

DIAGRAMS for surplus electronics. Stamp for list. Alvaradio, P.O. Box 151, North Hollywood. Calif.

FOR Sale: SX-71 receiver, \$125. Aligned and checked and in vy gud condx, 18 amp, Variac, exc., condx, \$18. Gary, W1FEU, 109 Mohegan Ave, New London, Conn.

SELL: Latest Viking Ranger, in perfect condx, factory-wired, tested, push-talk, original carton, operating manual, w/Electro-Voice mike, \$185, F.o.b. A. Diament, 28 Devoushire Place, Bridgeton, N. J.

JOHNSON Match-box, like-new condx, 335; Viking II and VFO, gud condx, \$200. Want HRO. K9HYB, Madison, Ind. Rte 44.

SFLL DX-100, in gud condx, first \$115 takes it! Ed Hemlow, W2DKO, RFD 41, Fishkill, N. Y.

HEATH DX-100, \$185, Lad Jelen, Rt. #4, Medina, Ohio

HEATH DN-100, \$185. Lad Jelen, Rt. 14, Medina, Ohio.
FOR Sale: LA-400-B, factory-built, in new condx, Money back
guarantee, \$125; Mosley Tri-Band beam, 15-20-40 w'FR-4 rot ator
and mast, \$125. George Steed, W5BUX 1605 Redings Drive, Oklanoma City, Okla.
TECRAFT 2-meter converter, 14-18 Mc. output. Factory-wired,
red-hot with reasonably good receiver. Now have NC-300 w.converters, \$24,95, F.o.b. Jenkintown, Pa. L. Sharpless, W3ULC, 213
York Road.

SELL: HQ-129X 100 Kc xtal osc. frequency standard and matching speaker, \$130.00. Larry Bauer, W8GW8, 514 W. Hardin St., Findlay, Ohio.

MERRY Xmas and a Happy New Year from W@CVU, Congratutions to OKIMB winner of the W@CVU Gold Cup for varified 100th country Two Way SSB QSO with W@CVU.

SELL: National NC-300, excellent condition, xtal calibrator, matching speaker, \$270,00, W4SGY, Paul Southworth, 739 Lakelurst, Lakeland, Fla.

HAMMARLUND "Pro 130" like new condx, in original cruting, \$325.00. Also have brand-new AN/FGC-1 teletype terminal unit with standard 2125 and 2975 filters. Weighs 525 pounds cruted, \$200 fo.b. Tulsa. Sam Goldish, W5TVG, 3330 South 8t. Louis Ave., f.o.b. Tusa. Tulsa, Okla.

SALE: NC-188, \$90; Heath Q-multiplier, \$7.50. Both together, \$95. Wanted: BC-348, Q5'er, Will ship, K3AMU, 205 N, 28th St., Allentown, Pa.

Allentown, Pa.

HAM Licenses, resident courses, Novice and General classes, 3 evenings weekly. Delehanty Institute, 117 East 11th St., New York City 3, Tel. GR 3-6900.

DETROIT Hams! W8BPB must curtail operations. Complete deluxe KW phone with push-pull 4-2504 final, push-pull 810 modulators, remote controlled, Rack mounted. Antenna tuner, filter, speech compressor, splatter filter and many other features. Power supplies separately mounted, integrated with full complement of relays, This station will be sold at a tremendous sacritice, It can be seen at 16020 East Warren Ave. Detroit, Phone: Tuxedo 4-4014. Hurry! Make an offer! Harold Feiginer, W8BPB.

WANTED-7542 resequer. State price condy etc. WAM, \$500.04d.

WANTED: 7542 receiver. State price, condx, etc. W4NI, 3600 old Vineyard Rd., Winston-Salem, North Carolina.

ELMAC AF-67 transmitter, PMR-7 receiver, and James 6-12-110 volt mobile power supply for sale: \$275, All brand new, never used, Marshall Lincoln, KN9KTL, 3858 Forest Grove, Indianapolis 5, Ind.

LEECE-NEVILLE! 100 amp., 12 volt system, complete, in gud condx, \$65 or will swap on Comm. SSB generator. Give best deal nist letter. Tower, 65; triangular steel Aprodeo, in gud shape, \$50 or swap on Comm. SSB squip. Give best deal first letter, All reasontable replies answered. W50SV, 6032 Wainut Dr., Ft. Worth, Texas. POWER Transformer, primart 110. Secondary 1600-2700-3000 at 1000 mils CCS, custom-built by UTC, \$45. Want old Hallierafters long-wave receiver. W3CFD. Boye Hagerty, Honesdale, Penna.

Indig-wave receiver, WS. FD. Buye magnety, nonsende, rema.
ALUMINUM from Dick's, plus your ingenuity, will make you the
best beam for less. Write today for list of tubing, angle, channel,
eastings, plain and perforated sheet, and complete beam kits. Dick's,
WEIJL, Cherry Ave., Route I, Tiffin, Ohio.

VALLANT, NC-300, both now on air, in perfect condx, Priced for quick sale, \$256 each, Reiter, K9DBL, 240 Powell Ave., Clarendon Hills, III. Tel. FA 3-0085.

NC-173 receiver for sale, \$135.00. Excellent condx. Clean, Like-new appearance. Will ship. C. Brooner, Box 261, Morton, Ill.

appearance, Will ship, C. Brooner, Box 261, Morton, Ill.
OKLAHOMA Kilowatt, P.P. 813s, final, phone D.S.B., 2000 wats
P.E.P. B&W KW coils 10, 40, 80, table-top ract, \$175 delivered in
Oklahoma; 6 foot cabinet, \$35, Speech amplifier P.P. 805s, mod. for
S13 final, \$35, Phone 1006, Edmond, Okla., 316 E. Hurd St., Allen
Watson, 316 E. Hurd, Edmond, Okla.
INSTRUCTOGRAPH: Ten tapes, American Morse Code, A.C.,
osellator, key, phones. In gud condx. Half price, W. Mahoney, 257
West 20th St., New York 11, N. Y.
SELL: DX-40, \$60; Heath VFO \$16; HY-Gain 14 AV trapped vertical antenna complete with 14RMK mounting kit, \$23, K5OMR,
5934 S. Alameda, Corpus Christi, Texas, All above in perfect condx.
SELL: HQ140X, \$150; Johnson Matchbox, \$35; D104 mike
wystand, \$12, All in excellent condx. Mort Brody, 248 Locust,
Indiana, Pennsylvania.

COLLINS 75A3, serial #1655, last model like new, with calibrator manual. \$375. W2EDF. George Orgera, 8 Bayview Ave., Istlp, N. Y

SELL: Meissner 150-B phone/c.w. xmttr with VFO in vy gud condx. Complete with tubes, manual, and major spare parts. Has 1600 volt power supply, 813 final, pair 811 mod., \$195. WIAJZ, 38 Ayer Lane, Harwichport, Mass.

VIKING II with VFO, SX-71. Used six months, Excellent condition First \$300 takes all three, Paul Jenkins, 210 Fifth Ave., N. Y. 10, N. Y.

SELL: Viking Ranger A-I condx, \$150; SX-28A, excellent, with speaker, \$100; Millen R-9er to-meter coll, \$8, J. R. Booker, W5ADC, Holdenville, Okla.

WANTED: 40W plate modulator, also any 6v. mobile gear. Write me prices, condx, etc. Glenn Metzler, KN3DHV, Manheim, Penna. COLLINS KWS-1 and 75A-4, year and a half old, Revr has 3.1 Ke and solo cycle filters, \$1900. Will consider trade on Piper Tri-Pacer or Cessna 172 airplane. W6NQU, 12712 Emercott Ave., Norwalk, California.

NEARLY new Mon-Key, in perf. condx, with schematic, \$30, Rev-E. I. Battin, 616 Glenwood 1, Ekgin, Ill. W90WD IRE Proceedings, 1949 to 1958; Electronics, 1951 to 1958, Make offer, E. W. Kindall, W7GUW, 4106 41st Ave., S.W. Seattle 16, Wash,

SELL Or trade: H-W TB850D with AC supply, \$85; Morrow 3BR converter, \$25; Dynamic mike grip-to-talk stand, \$18; BC348 with AC supply, \$65; Knight VFO, \$28, Will travel 100 miles for 75A1-2, NC-300 or HRO. Middleton, K2UIT, 241 Fairmount, Liverpool, N, Y.

N. Y.

SUR-522 transmitter-receiver with all eighteen tubes. Ideal set for 2 and 6 meters \$25.00. Also have SCR-522 parts, send needs. Collins 307-13 transmitter, perfect condition with all tubes \$85.00 ART-13 and conditation transformer \$8.50. ART-13 audio driver transformer \$8.50. ART-13 audio driver transformer \$3.50 ART-13 audio driver transformer \$3.50 ART-13 class \$8.16 vacuum switch \$8.50. 12mm \$12.00. ARC-\$3.50 ART-13 class \$8.16 vacuum \$8.50. 12mm \$12.00. ARC-\$7 receivers BC-453 \$10.00. BC-454 \$8.00. BC-455 \$8.00. transmitters BC-457. BC-458, BC-458 \$6.50 each, BC-221 frequency meter, with original calibration book \$60.00. Wanted: ANV(RT-3.80.S. victory girl transmitter, also ARN-30 sets. All guaranteed, C.O.D.'s OK, Bill slep W4FHY, Box 178, Ellenton, Florida.

FOR Sale: Viking KW amplifier, \$1000: 75A3, \$350. W. R. West, \$30 West 21st St., Norfolk, Va.
FOR Sale: Collins 32v3 and B&W 518B, Collins 75A4 late, TR switch, First \$1000. Prefer local deal. W6HNZ, Redondo Beach, Calif.

I Am a member. Are You? WIYLH,

I Ata memoer. As Town Williams Selli: Used 853-A receiver, like new, recently overhauled. First offer over \$60 takes it. C. Canizares, 210 Grandview, Yonkers, N. Y. FREQUENCY Meters: LM with orig. book, xtal and CKB 20104 power supply, \$42.50, Also BC-221, in good condx, \$37.50, K6JFZ, 887 Bridge Rd, San Leandro, Calif.

Say Bridge Rd., San Leanner, Cain.
FOR Sale: Viking Valiant, Hallicrafters 876, matching speaker, D-104 mike with push-to-talk stand. Bud low-pass filter; 60 watt 6 meter transmitter, modulater and power with Valiant, push-to-talk; co-ax relay, 50 Ft. tower, AR-22 rotator, 6 meter beam, all in except ent condition, complete, \$352, prop pitch with transformer, \$25; Instructograph 10 tapes, \$25. O. L. Gilbert, KØBLE, New Prague, Winnesday.

NAMINESONA.
FOR Sale: Los Angeles area only! Presto 7K professional discrecorder, 33 %, 78, Has good quality playback. Also, miscellaneous items and books. Send for list, Box 106, Downey, California.

SELL: Collins 32V2. excellent condition, with coax relay and spare 4D32, \$300, You pay shipping. WSRLU/4, Bill Bettis, 2808 N. John Marshall Dr., Arington 7, Va.

SELL: Gonset 10-11 meter converter, \$15; never used Lysco 10 meter xmitter, \$18; PE103 dynamotor, \$15; LM7 freq. meter, \$25; Johnson Mobile all-band coil, \$5; Heath balun coil, \$6, W2OJC, 54 Charles St., Clifton, N. J. PRescott, 9-0639.

VIKING KW with table, \$1150. Ranger, \$195, in exc. condx. both \$1250. Will deliver within 250 miles or F.o.b. Wichita, Kansas, J. H. Fugate, 606 Schweiter Bldg., Wichita, Kans.

Fugate, 606 Schweiter Bidg., Wichita, Kans.
CRYSTALS Airmailed. Crystals are good Christmas presents.
Individually boxed new crystals. Novice. Net. General, FT-243.
Custom inished to .01%, Any kilocycle, 3500 to 8700, 996. Airmailing se per crystal. Write for complete frequency listings and brochure.
Crystals since 1933. C-W Crystals, Box 2065Q, El Monte, Calif.
WANTED: 500 or 800 cycle and 2.1 Kc mechanical filter for the
Collins 75A4 receiver. K2IMD, Shapiro, 1783 Marmion Ave.,
Broxs 60, N. Y.

TRADE your used cameras, guns, electronic equipment for brand new ham gear. Write for offer, Mount View Distributors, Franklin,

TELREX 10M-56-79 beam, 3-elements deluxe narrow beam width \$45, W7WPO.

RME 4350, perfect, \$160; new General Flectric 500 watt modulator Class AB1 4-250A's; 68487, 68N7 driver stages, many features, enclosed with tubes, output impedance 5000 to 7800, \$180; Globe Scout 680A, like new, factory-wired, \$70; new power transformer 60 eyele, 220 voit primary 5000 voit centertapped, 490 milliampere output, \$30; 1000 VA constant voltage transformer, 50 cycles 110/220 input 110 output, \$50. J. Swift, 1381 Richmond Ct., Fast Meadow, L. I., N. Y.

GOING SSB. Will sell NC-173, excellent, \$100; GPR-90, like new, \$300; 50-watt VFO rig, \$40, 30 watt plate modulator with power supply, \$40; Lynmar TR switch, \$8; Heath antenna coupler, \$10; W2IEY, 64-194 186 Lane Apt. 1A, Fresh Meudows, N. Y. NYC, call 018-8787.

HRO5OT1, w/spkr, and colls, A, B, C, D, Telrad 18A standard, 1000 Kc, 100 Kc, ad 10 kc. Best offer cash or will consider smaller receiver as part trade. Michael J. Marshall, 455 Washington Ave., Dumont, N. J.

SPECTAL SALE: GPR-90, GSB-1, Speaker \$425, Hammarlund SP400X \$195, HRO-90, cultbrator, speaker, Colis A. B., C. D. E. F., A. A. C., A. D. \$395, Johnson Flye Hundred transmitter \$525, Courier amplifier \$210, 32V-1 \$295, KWS-1 \$1150. Gonset Communicator 2 meters 6 voits \$129, Wunt: teletype printers, reperforators, perforators, BC-348, BC-321, BC-342 and other surplus in trade for new Johnson Vallant, Thunderbott, National 303, HQ-170, Towers, Antennas, Hotators, Fisher Hi-Fi, Bell etc. Write Tom, W1AFN, Altronies-Howard Co. Box 19, Boston I, Mass, Richmond 2-0048, Stores: 278 Frlend St., Boston (near North Station) 60 Spring St., Newport, R. L. Newport, R. I.

WILL Trade — Viking II for portable tape recorder. Sell 288X signal generator: 156 Truceometer: 209A VTVM; 600A tube tester: all Hicko, 0-8 Heath scope, Paymaster check writer, 8-38B, Charles Vangsgard; Box 112, Luck, Wisconsin

PARTS for BC-348 Models, H, K, L, R. Write for list. Panoramic Adapter 1D-60/APA maintenance manuals, \$2.75; BC-312 and BC-191 maintenance manuals, \$2.50. Electronicraft, Box 269, Bronxville 8, N. Y.

CHOBE Chief w/3 novice xtals \$45. WRL 755 VFO unused \$49. WRL screen mod. unused \$9. All in exc. condx. w/instructions. All for \$99. Will trade for DX40. Ans. all letters. K40VF, Jerry Minchey, Westmoreland, Tenn.

Stell.I.: Ranger, \$190; 8X-100, \$200; Johnson TR Switch, \$15; DX-35, \$40, All are absolutely perfect, K6VSF, 13837 Sunset Hvd., Pacific Palisades, Calif. GRanite 7-1619.

ELMAC AF-67, PE101C Dynamator for Elmac, and Gonset Super-Six—make offer, Tom Moore, 1021 Cecil Place N.W., Washington 7, D. C.

SiPJJ. — Heath AG9A Audio Generator — \$25.00, also Heath VFO \$15.00. Both units are new, wired and tested. WISUQ, 146 William St., West Haven, Conn.

SELL National NC-125 receiver, Heathkit DX-35 transmitter, VF-1 vfo, and V7-A vacuum tube voltmeter. Make offer. Grant Brooks W3JLL 19 Shady Ave., Greenville, Pa.

GOMPLETE mobile station, AF67 Elmac, Gonset 66G, Dynamic mike, all band antenna, all perfect condition, First reasonable offer gets it. W5HUT, 1141 Frenchmen Street, New Orleans, La.

gets it. W5HUT, 1141 Frenchmen Street, New Orleans, La.

ELMAC A-54, 10-15-29-40-80, PSA-500 A.C. power supply, 12V
dynamotor, using it to drive a Meissner 150-B, 250 watt phone or
C.W. operates all bands. Screened and by-passed for TVI suppression, crystal mike input, All for \$250, W3YVO, C. W. Hoffmeister,
T117 Brompton Rd, Balto. 7, Md.

SELL. Collins 75A2, clean, calibrator, Central Electronics Model B
SSB siteer, \$350. Wanted; 75A4. W2DTE 29-29 213th Street,
Bayside 60, N. Y.

MOBILE: 12v Morrow Twins, complete rig; stainless with and
mount; remote tuner; loading colls; mike; dynamotor; vibrator pack;
speaker; filter caps; spare dynamotor; cables, etc. Flawless. Used one
senson. Will ship. Steal it for \$350, Write: Uncle Dick Tlapa,
K91DNR, Box 183, Cleero, Illinois.

HEATHKIT DX-40 for sale, Perfect condition, Highest bidder over \$65 takes it. Richard Bennett, 981 Pacific St., New Milford, N. J. VALIANT transmitter for sale, Like new perfect condition, \$300.00 FOB Morrisville, Pa. W3ARR 11 West Hedgerow Dr. CY5-5564 HRO colls G, H, and J wanted. W5KYK.

FOR Sale: Collins 75A3 receiver SN-1605. Very good condition \$335. John A. Pierce, 203 Chestnut Ave., Westmont 7, N. J.

John A. Pierce, 205 Chestnut Ave., Westmont 7, N. J. GUNSIET 6 meter comm. 11 12 volt 4 xtal sockets, \$179, viallant factory wirel, \$319; NC125, \$119; NC183D, \$299; HR050-T, \$199; SX25, \$57; VHF152A, 242; all guaranteed like new cond, FOB chicago 35, Treger W91VJ-2023 N. Harlem Ave. SELL: 20A, QTI, VFO, 250 watt all band amplifier, \$300; HQ14OX, D1820, Speaker \$220; hickok 505 scope \$125, W5GTR, 1303 Louisiana, McKinney, Texas.

TO settle an estate, complete AM, CW, and SSB station for sale-75A-4 with 3 Ke, tilter and speaker, \$500.00; B&W 518B-B, \$175.00; B&W 5100, \$350.00 All in perfect condition. Above plus mike, key, etc., for \$825.00. Terms to responsible party, W5GEL, 1021 Vaky St., Corpus Christi.

200 WATT Phone WRL Linear LA-1 \$85,0001 S-106 Six Meter Receiver \$35,00. Tapetone XC-55 Six Meter Converter, 14-18 Mc. I.F. \$40,00 Heath VPU-1, wired and Calibrated, Unused \$15,00. All like new, with manuals, plus shipping. Wallie Anderson K8JBH, 5743 Parkland, Parma 30, Ohio.

5743 Parkland, Parma 30, Unio.

SELL Or Trade: I Hallierafters VFO-HT18, \$40; I Heath Mod.
6-8 'scope, \$30; I Millen R9er, 10m coil, \$10; I UTC 874 transformer.
\$10; I UTC 225 Me. choke, \$5: I 4-6-5 tube, new, \$8: I 4-125 tube.
6-8 with 10 2E26 tubes, \$1.50 ca. I Mallory 3009 200 Ma pack, \$12; I Carter Dynamotor 6009 tropasses of the second of the

SAVE time and money with our customized, prepunched chassis and panels. Send specifications. Also aluminum sheets, tubing, rods, angles. Write for price lists. Electronic Chassis Company, Box 1225,

Boston 4, Mass.
FOR Sale: New BC-645 — \$18.00 — Jim Halverson, K9IBI, 227
Broadway, Eau Claire, Wiscousin.

7542 and speaker. Good condition. Best offer over \$300. Viking I and Viking VFO. TVI suppressed, push to talk, time sequence keying, spare 8298, mike, key, low pass filter, coax relay, \$150. Heathkit Q multiplier \$7.00. Thomas O. Crow, W6HGW, 90I Robertson Way, Sacramento 18, Calif.

FOR Sale: Perfect DX-100 with heath swr bridge, Johnson 1 Kw lowpass and all necessary connectors; NC-183, SX-99, both with speakers; Chicago Standard potted components plate xformer, pvi. 115V., sec 1800 V.C.T. @ 400 mils, choke 5.5, hys @ 400 mils, Call or write, all will be answered. Joel Narod, 80 Clarkson Ave., B'klyn 25, N. Y., K2YBI.

HALLICRAFTERS HT32 for sale. Good condition, \$550. Walter Porter, WØUJC, 3121/4 North St., Marshalltown, Iowa.

FOR Sale: Viking I, TVI shielded, with coax antenna and plate power relays, \$160; Heath VFO, \$20; NC98 Receiver, \$120; All in excellent condition. Reason for seiling; need money for college, Shipping charges extra. Fred Mertin, W5YHT, 335 N. Gregg, Fayetteville, Arkansas.

HALLICRAFTERS—HT-33 Kilowatt Linear. Full output with any 15 watt exciter. Ten hours operation. Original carton. Warranty card. Payment of bad debt. Am SWL and cannot use. New \$775.00. Want \$550.00. Freight collect, No haggling. Phil Lectro, 187 Culver Road, Rochester, N. Y.

SELL: Heath DX40, \$63; VF-1, \$18; Hallicratters 8-85, all in perfect condx. Robert Leinwand, 108-20 62 Dr. Forest Hills 75, L. I., N. Y. K2EMD.

FOR Sale 3 ea New 4-400A tubes @ \$20,00 ea. Gonset U-66B Receiver factory converted to E Model complete with universal power pack \$190.00. Lesly W. Williams, P. O. Box 794, Nutting Lake, Mass.

KILOWATT Amplifier with power supply using push-pull 810's and fully inclosed R.F' section plus an 813 driver unit, \$35 worth of transmitting tubes, and antenna tuner, \$165. Dave Ranney, Box 590, Yankton, South Dakota.

Yankton, South Dakota.

SELL: College forces sale of my DX-100 with push-to-talk, co-ax relay, etc., HQ-140-X with Heath Q-multiplier, both used only one year, in excellent condx, Also: Heath Grid Dipper, Vibroplex bux, OST's 1949, 54-57 complete. Best offer takes one or all. Ross tharris, WIARU, Kirkland B-24, Cambridge 38, Mass.

WANTED: Colls for 160 meters for Hallbreafter HT-9 Transmitter; W9PKA Arthur F, Maknke, 23 156th Place, Calumet City, Illinois. FOR Sale: HT-32: \$535. Used very little, in excellent condition. Need money for school, George Reazer, W8KYH, 1083 Sclwyn Road, Cleveland Heights 12, Ohio.

SELL: NC 183D Receiver, like new, with speaker and silver \$260. Johnson Viking I in Viking II enbinet. New condition with VFO — \$156, W2HFM, 60 Lindgren, Merrick, N. Y.

ANY kit wired and tested. Send for price list. A. Breiner W3ZRQ, 212 Race Street, Tamaqua, Penn.

SELL: \$13 Power Amplifier with antenna tuner and 3 foot relay rack — \$65. New Heathkit Q Multiplier, assembled — \$12. VFO with bullt-in power supply — \$16. Dennis McNeal, \$411 Walnut, Munster, Indiana.

SELL: Neat homebrew 60W 80-40M CW XMTR. W/3xtals, mtr etc. Compl. \$25.00. R. Sylvan W9CBT, 4816 N. Avers, Chicago, III. CO-7-9356. SELL or trade: 4 — 250A final amplifier for 6, 10, 15 meters; Blas.

SELL or trade: 4 — 250A final amplifier for 6, 10, 15 meters; Bias, screen, and plate supplies for 1.5 kilowatts. 6 meter exciter, 15 watts, 2E26, 12AT7; all in one rack, sold together for \$250.00 or stero equipment, D.C. Flowers, K4GAI, 811 Drewy St., Atlanta 6, Ga.

CHAMPION Vivroplex like new \$9.95. Bud codemaster 9.95, \$40A. New tube checker, send for list. Blum, 396 E. Whittler St., Columbus 6, Ohlo.

SAVE \$40 on new HQ-160, \$340 plus shipping. Thomas Gavan, 225 West Broadway, Apt. C-2, Long Beach, L. I., N. Y. GEneral 1-4008, SELL: Super Pro, rack mounting, converted, no surplus, \$125; WRL755 VFO, \$40: TV boosters for 6 & 2 meters, \$15: S39 Portable, \$40. Wank Kr93. Chester Benson, W91FB, 333 80. 5th. Richmond, Indiana.

Indiana.

WANTED: Collins 75A-2 in A-1 condition. No modifications. State serial number. W8KEO, Bellaire, Mich.

2-METER Gonset Communicator II 6 volt. Excellent condition. Good buy at \$145.00 cash. William Batte, 146 Westbrook Dr., Hampton, Va.

VIKING II, VFO, no modifications, daily use, guaranteed excellent, original carton, \$197 or 10% under the lowest price advertised in last month's HAM-ADS, whichever is lower, Went SSB, W4VDY, Box 1023, Tavares, Florida.

MERRY Christmas and best wishes for DX for another wonderful year to all my friends both old and new. Uncle Charlie How.

SELL: Viking 1, \$125; SX-28 with spkr \$85; Underwood 5 typewriter, \$25. All excellent condx. Gill DeBard, K7BJB, 840 Reeves, Reno, Nevada.

FOR The Best deat in new and used Ham Gear, try Bob Graham, W1KTJ, 505 Main Street, Reading, Mass. Reading 2-4000 (Graham

FOR Sale; Johnson Viking 500, factory-wired Ser. No. 42342, like new, \$695; Collins 75A4 latest model Ser. No. 4786 with matching speaker, light and clock, 300 Ke filter, \$585; Johnson Adverturer, two Novice xtals, \$40; BC-458 converted for 80 meters, 5X shaped keying — 115V power supply, \$75; BC645, unused, all tubes, \$12,50. Red the money. W4FVS, 2145 Brookview Dr., N.W., Atlanta 18, Ge

FOR Sale: DX100 xmttr, wired in 1958, \$189.50; Lysco 600, VFO, TVI-suppressed c.w. xmttr with model 50 tuner, \$55; SX-96 revr and spkr, \$150; Hy-Gain model 18AV Multiband vertical antenna, \$40. Prices basis Casper, Wyoming, P.O. Box 2471, Joe Prochaska, W7BHH.

W7BHH.
FOR Sale: Collins 32V3 with low oass filter and antenna relay, \$425.
Collins 75A4 and speaker with built-in extras in speaker cabinet,
\$525, Both in perfect condition, E. C. Manning, Jr. W5GFO, phone
MArket 4-8453, 2302 N. Main, Ft. Worth, Texas.
NEED CASH for college: Will sacrifice parts for KW amplifier
(Page 187, 1955 Handbook). Everything mounted, you just solder,
Less tube and power supply, \$50 postpaid, Heathkit direct reading
capacity meter. Clean, \$30. Bill Ellis, K6UES, ex-K2MKW, 150
Kingsley Ave., Palo Alto, Calif.

WANT KWS-1; sel 1600-L, \$330; 20A with 458VFO, 10 meter converter, and Q7-1, \$180; 230W Matchbox, \$30; DB23, \$20; all new condition except DB23, W6WZD, P.O. Box 761, Menlo Park, Calif. FOR Sale: WRL 300 xmttr Globe Champion, \$300; RME 4300, \$100; K6BYE, 5533 W. s6th Pl., Los Angeles 45, Calif. Phone ORchard 2-8873.


SALE Or Trade: One 304TL, two 813 tubes, R.C.A. Signal Generator Model WR-67A. Want Grid Dip Meter, DB-23, Mon-Key, VHF 152-A, etc. WIRDC, 917 Homestead Ave., Holyoke, Mass. I ARRL? K2VDJ.


SELL: 32V3 factory-converted from VI, \$350. Virgil Schaffer, 3165 Grove Court, Cedar Rapids, Iowa.

SELL; SX-100 receiver, excellent condition, \$200 plus postage. John Morgan. K9BLX, P.O. Box 610, Cary Hall, Lafayette, Ind. Tele-Morgan, K9BL) phone 92-81241.

S38D receiver (Hallicrafters) for sale. \$30 plus postage. Waiter Steen, Woodstock, Conn.

VALIANT, month old. \$365; SX-99, \$115; Adventurer, \$35; Heath SWR meter, new, \$18; Matchbox, \$35. Going to college, need the money. K4RTA, 3927 tvy Dr., Nashville, Tenn. FOR Sale: SX-62 with speaker, in perfect condition, \$160. Will be willing to ship, Paul E. Dudley, W5DYS, Trumann, Arkansas.





The No. 90901 One Inch Instrumentation Oscilloscope

Miniaturized, packaged panel mounting cathode ray oscilloscope designed for use in instrumentation in place of the conventional "pointer type" moving coil meters uses the I" ICPI tube. Panel bezel matches in size and type the standard 2" square meters. Magnitude, phase displacement, wave shape, etc. are constantly visible on scope screen.

JAMES MILLEN MFG. CO., INC.

MAIN OFFICE AND FACTORY


MALDEN

MASSACHUSETTS



Index to Advertisers

	201
Ack Radio Supply Company. Adirondack Radio Supply Allied Radio Corp	307 2. 234
Alltronics-Howard Company	216
Amateur Electronic Supply American Electronics Company, American Radio Relay League 4ST 14	188 1. 148
License Manual	215 219
Bindera	200 198
Amplex Radio Products, Inc.	221 206
Amplex Radio Products, Inc. Arabiaa American Oil Company Arrow Electronics, Inc. 166, 17 Asha Radio Company, Walter. 17	219 3, 192 3, 224
Asiae Radio Company, Walter. 17. Rabb Electronics, J. Wilbur Barker & Williamson, Inc. Berton's, Inc.	184 187
Berton's, Inc. Box 185	194 204
Box 185 Brooklyn YMCA Trade School Burghardt Radio Supply Burstein-Applebee Company	199
C & C Padio Sunnh	209 210
Candler System Company Central Electronics, Inc. Circuitry	211
Collins Radio Company Columbia Products Company Commercial Radio Institute	182
Communication Company Communication Products Company, Inc. 12 Consolidated Radio Company Consolidated Radio Company	221 159 1-124
Consolidated Radio Company Cornell-Dubilier Electric Corp.	220 155
Cosmos Industries Crawford Radio, The	153
Cubex Company Cushman Products 142, 202, 20	198 3, 214
Cosmos Industries Crawford Radio, The Cubex Company Cushran Froducts Dampp-Chaser, Inc. Dampp-Chaser, Inc. Dampp-Chaser, Inc. Dampp-Chaser, Inc. Dampp-Chaser, Inc. Dampe-Chaser, Inc. D	205 162 155
Dow-Key Company, Inc., The	207 208
Fital MaCullough Inc	149
Electronics Electronic Supply Electro-Voice, Inc (RME)	181 145
Elmar Electronic Supply Corp. Evans Radio 1-2- Way Towers, Inc. Federated Purchaser	150 205
Federated Purchaser Fort Orange Radio Distributing Company, Inc. 18	218 5. 215
Fort Orange Radio Distributing Company, Inc. 18 Gardiner & Company Gates Radio Company Gates Radio Company Com	212 225
General Crystal Company, Inc. General Electric Company General Electric Service	223 112 223
Genesee Radio & Parts Company.	158
	i, 127 209
Gotham 12 Granham Electromes Supply Greenlee Tool Company Green Electromes, Inc. Groth Mfg. Company, R. W. Halburghters Company, The	$\frac{211}{223}$
Halberafters Company, The	212 1111 209
Ham Buerger Hammarlund Mfg. Company, Inc. Harrington Electronics	125 218
Harrison Radio Company, Inc.	179 169
Harrison Radio Harrison Radio Harvey Radio Company, Inc. Harvey-Wells Electropics, Inc. Heath Company, The III Henry Radio Stores II88, 139, 20 Hishar Products Company	213 120
Henry Radio Stores 188, 139, 20 Hi-Par Products Company 189, 189, 20 Humitronic Engineering	206 163
Illumitronic Engineering Illumitronic Engineering Institute of Hudio Engineer Institute of Hudio Engineering In	233 223
International Crystal Mfg. Company, Inc. 14 International Instruments, Inc.	151 222
Johnson Electrones, Inc	171 174 174
Kaimuki Radio Company, Ltd. Ladd Electronics Company Lafayette Radio	221
and yette Indio. Lakeboure Indiustries Lampkin Labs., Inc. Lampkin Labs., Inc. Lavender Radio Supply Company. Lettine Radio Mfg. Company Lettine Radio mfg. Company Lettine Radio mfg. Company	172 225
Lettine Radio Mfg. Company Lindsay Antenna & Specialty Products Ltd	220 196 212
t, W Electronic Laboratory	186
Mallory & Company, Inc., P. R.	143
Mallory & Company, Inc., P. R.	
Mallory & Company, Inc., P. R.	143
Mallory & Company, Inc., P. R. Mark Mobile, Inc Master Mechanic Mfg. Company Master Mechanic Mutte, Inc. Millen Mfg. Company, Inc., James Morrow Radio Mfg. Company Mosley Electronics, Inc. [33]	143 194 206 167 232 157
Mallory & Company, Inc., P. R. Mark Mobile, Inc Master Mechanic Mfg. Company Master Mechanic Mutte, Inc. Millen Mfg. Company, Inc., James Morrow Radio Mfg. Company Mosley Electronics, Inc. [33]	143 194 206 167 232 157
Mallory & Company, Inc., P. R. Mark Mobile, Inc Master Mechanic Mfg. Company Master Mechanic Mutte, Inc. Millen Mfg. Company, Inc., James Morrow Radio Mfg. Company Mosley Electronics, Inc. [33]	143 194 206 167 232 157
Mallory & Company, Inc., P. R. Mark Mobile, Inc Master Mechanic Mfg. Company Master Mechanic Mutte, Inc. Millen Mfg. Company, Inc., James Morrow Radio Mfg. Company Mosley Electronics, Inc. [33]	143 194 206 167 232 157
Mallory & Company, Inc., P. R. Mark Mobile, Inc Master Mechanic Mfg. Company Master Mechanic Mutte, Inc. Millen Mfg. Company, Inc., James Morrow Radio Mfg. Company Mosley Electronics, Inc. [33]	143 194 206 167 232 157
Mallory & Company, Inc., P. R. Mark Mobile, Inc Master Mechanic Mfg. Company Master Mechanic Mutte, Inc. Millen Mfg. Company, Inc., James Morrow Radio Mfg. Company Mosley Electronics, Inc. [33]	143 194 206 167 232 157
Mallory & Company, Inc., P. R. Mark Mobile, M. M. Compiny Mark Melianic Mg. Compiny Mallen Mg. Company, Inc., James Millen Mg. Company, Inc., James Morrow Hadio Mfg. Company Mosley Electronics, Inc. 130. National Company, Inc. National Company, Inc. Cov. National Theoremselve Masses Newark Electric Company Newark Electric Company, Inc. (Figans & Electronics P. & H. Electronics, Inc. 140. Petersen Radio Company, Inc. 141. Petersen Radio Company, Inc. Petersen Radio Company, Inc. Petersen Radio Company, Inc. Petersen Radio Supply Co. Radio Electric Service Company Penna. Radio Electric Service Company of Penna. Radio Electric Service Company of Penna.	143 194 206 167 232 157 131 217 215 202 188 204 204 210 217
Mallory & Company, Inc., P. R. Mark Mobile, M. M. Compiny Mark Melianic Mg. Compiny Mallen Mg. Company, Inc., James Millen Mg. Company, Inc., James Morrow Hadio Mfg. Company Mosley Electronics, Inc. 130. National Company, Inc. National Company, Inc. Cov. National Theoremselve Masses Newark Electric Company Newark Electric Company, Inc. (Figans & Electronics P. & H. Electronics, Inc. 140. Petersen Radio Company, Inc. 141. Petersen Radio Company, Inc. Petersen Radio Company, Inc. Petersen Radio Company, Inc. Petersen Radio Supply Co. Radio Electric Service Company Penna. Radio Electric Service Company of Penna. Radio Electric Service Company of Penna.	143 194 206 167 232 157 131 217 215 202 188 204 204 210 217
Mallory & Company, Inc., P. R. Mark Mobile, M. M. Compiny Mark Melianic Mg. Compiny Mallen Mg. Company, Inc., James Millen Mg. Company, Inc., James Morrow Hadio Mfg. Company Mosley Electronics, Inc. 130. National Company, Inc. National Company, Inc. Cov. National Theoremselve Masses Newark Electric Company Newark Electric Company, Inc. (Figans & Electronics P. & H. Electronics, Inc. 140. Petersen Radio Company, Inc. 141. Petersen Radio Company, Inc. Petersen Radio Company, Inc. Petersen Radio Company, Inc. Petersen Radio Supply Co. Radio Electric Service Company Penna. Radio Electric Service Company of Penna. Radio Electric Service Company of Penna.	143 194 206 167 232 157 131 222 217 195 202 188 204 204 210 217
Mallory & Company, Inc., P. R. Mark Mobile, M. M. Compiny Mark Melianic Mg. Compiny Mallen Mg. Company, Inc., James Millen Mg. Company, Inc., James Morrow Hadio Mfg. Company Mosley Electronics, Inc. 130. National Company, Inc. National Company, Inc. Sational Company, Inc. Cov. National Theoremselve Massen. Newark Electric Company Newark Electric Company, Inc. (Figans & Electronics. P. & H. Electronics. Inc. Inc. Inc. Inc. Inc. Inc. Inc. Inc	143 194 206 167 232 157 131 222 217 195 202 188 204 204 210 217
Mallory & Company, Inc., P. R. Mark Mobile, M. M. Compiny Mark Melianic Mg. Compiny Mallen Mg. Company, Inc., James Millen Mg. Company, Inc., James Morrow Hadio Mfg. Company Mosley Electronics, Inc. 130. National Company, Inc. National Company, Inc. Sational Company, Inc. Cov. National Theoremselve Massen. Newark Electric Company Newark Electric Company, Inc. (Figans & Electronics. P. & H. Electronics. Inc. Inc. Inc. Inc. Inc. Inc. Inc. Inc	143 194 206 167 232 157 131 222 217 195 202 188 204 204 210 217
Mallory & Company, Inc., P. R. Mark Mobile, M. M. Compiny Mark Melianic Mg. Compiny Mallen Mg. Company, Inc., James Millen Mg. Company, Inc., James Morrow Hadio Mfg. Company Mosley Electronics, Inc. 130. National Company, Inc. National Company, Inc. Sational Company, Inc. Cov. National Theoremselve Massen. Newark Electric Company Newark Electric Company, Inc. (Figans & Electronics. P. & H. Electronics. Inc. Inc. Inc. Inc. Inc. Inc. Inc. Inc	143 194 206 167 232 157 131 222 217 195 202 188 204 204 210 217
Mallory & Company, Inc., P. R. Mark Mobile, M. M. Compiny Mark Melianic Mg. Compiny Mallen Mg. Company, Inc., James Millen Mg. Company, Inc., James Morrow Hadio Mfg. Company Mosley Electronics, Inc. 130. National Company, Inc. National Company, Inc. Sational Company, Inc. Cov. National Theoremselve Massen. Newark Electric Company Newark Electric Company, Inc. (Figans & Electronics. P. & H. Electronics. Inc. Inc. Inc. Inc. Inc. Inc. Inc. Inc	143 194 206 167 232 157 131 222 217 195 202 188 204 204 210 217
Malfory & Company, Inc., P. R. Mark Mobile, M. M. Company Mark Mobile, Monte, Inc. Mark Mobile, Monte, Inc. Mark Mobile, Monte, Inc. Mose Method Mig. Company Mose Method Mig. Mose Mose Mose Mose Mose Mose Mose Mose	143 194 206 167 232 1157 1311 222 217 208 204 204 208 204 208 204 208 207 160 175 200 217 200 217 200 217 200 217 200 217 200 217 200 200 200 200 200 200 200 200 200 20
Malfory & Company, Inc., P. R. Mark Mobile, M. M. Company Mark Mobile, Monte, Inc. Mark Mobile, Monte, Inc. Mark Mobile, Monte, Inc. Mose Method Mig. Company Mose Method Mig. Mose Mose Mose Mose Mose Mose Mose Mose	143 194 206 167 232 1157 1311 222 217 208 204 204 208 204 208 204 208 207 160 175 200 217 200 217 200 217 200 217 200 217 200 217 200 200 200 200 200 200 200 200 200 20
Malfory & Company, Inc., P. R. Mark Mobile, M. M. Company Mark Mobile, Monte, Inc. Mark Mobile, Monte, Inc. Mark Mobile, Monte, Inc. Mose Method Mig. Company Mose Method Mig. Mose Mose Mose Mose Mose Mose Mose Mose	143 194 206 167 232 1157 1311 222 217 208 204 204 208 204 208 204 208 207 160 175 200 217 200 217 200 217 200 217 200 217 200 217 200 200 200 200 200 200 200 200 200 20
Malfory & Company, Inc., P. R. Mark Mobile, M. M. Company Mark Mobile, Monte, Inc. Mark Mobile, Monte, Inc. Mark Mobile, Monte, Inc. Mose Method Mig. Company Mose Method Mig. Mose Mose Mose Mose Mose Mose Mose Mose	143 194 206 167 232 1157 1311 222 217 208 204 204 208 204 208 204 208 207 160 175 200 217 200 217 200 217 200 217 200 217 200 217 200 200 200 200 200 200 200 200 200 20
Malfory & Company, Inc., P. R. Mark Mobile, M. M. Company Mark Mobile, Monte, Inc. Mark Mobile, Monte, Inc. Mark Mobile, Monte, Inc. Mose Method Mig. Company Mose Method Mig. Mose Mose Mose Mose Mose Mose Mose Mose	143 194 206 167 232 1157 1311 222 217 208 204 204 208 204 208 204 208 207 160 175 200 217 200 217 200 217 200 217 200 217 200 217 200 200 200 200 200 200 200 200 200 20
Malfory & Company, Inc., P. R. Mark Mobile, M. M. Company Mark Mobile, Monte, Inc. Mark Mobile, Monte, Inc. Mark Mobile, Monte, Inc. Mose Method Mig. Company Mose Method Mig. Mose Mose Mose Mose Mose Mose Mose Mose	143 194 206 167 232 1157 1311 222 217 208 204 204 208 204 208 204 208 207 160 175 200 217 200 217 200 217 200 217 200 217 200 217 200 200 200 200 200 200 200 200 200 20
Mallory & Company, Inc., P. R. Master Mechanic Must. Inc. Master Mechanic Must. Inc. Master Mechanic Must. Inc. Master Mechanic Must. Inc. Millen Mig. Company, Inc., James Morrow Hadio Mig. Company Mostey Electronics, Inc. 133 National Company, Inc. Sational Sat	113 120 120 120 120 120 120 120 120 120 120
Mallory & Company, Inc., P. R. Mark Mobile, M. M. Compiny Mark Melianic Mg. Compiny Mallen Mg. Company, Inc., James Millen Mg. Company, Inc., James Morrow Hadio Mfg. Company Mosley Electronics, Inc. 130. National Company, Inc. National Company, Inc. Sational Company, Inc. Cov. National Theoremselve Massen. Newark Electric Company Newark Electric Company, Inc. (Figans & Electronics. P. & H. Electronics. Inc. Inc. Inc. Inc. Inc. Inc. Inc. Inc	113 120 120 120 120 120 120 120 120 120 120



YOURS FOR INSPIRATION, KNOW-HOW, AND NEW RADIO ELECTRONICS KNOWLEDGE

Bigness has everything in the world to do with it when, each year, The IRE NATIONAL CON-VENTION and THE RADIO ENGINEERING SHOW is planned for you. Industries are only as big as you men who make them. And you have created a colossus that requires a Coliseum to show itself.

REMEMAN

Come to see, to hear and to learn. Whatever your special interests—equipment, component parts, instruments or production—these 800 exhibits representing 80% of your industry's productive capacity are an Inspiration in Radio Electronics that will take you further along your personal path of progress.

THE IRE NATIONAL CONVENTION

Waldorf - Astoria Hotel

AND THE RADIO ENGINEERING SHOW

Coliseum, New York City

NEW

MARCH 23 • 24 25 • 26



STREET,

Holiday Millings to all our Ham Friends



from the Hams at A L L I E D

Joe Huffman

W9BHD

ALLIED HADIO

Serving the Amateur Since 1921



ALLIED RADIO

100 N. Western Ave. Chicago 80, Illinois

W9BUD Larry Blostein W9CCW Rudy Ackermann K9CDJ Joel Bolker W9DCB Milt Foitik K9DPO Alvin Sugar W9ECC Bob Gumm K9EIL Don Saxon Chuck Stone W9EXO KØGKE Paul Walker K9GSB Norman Eastman K9GXK Jack Wolfson Joe Gizzi W9HLA W9HWC Jim Rvan KN91JO Mike Heinrich K9KEF Leon Hearn K9KVQ Rodger Nordlund KN9KWT Bob Oatley Walter Balcom W9MFP W9MHB Goodwin Mills W9QBB Tasker Day Jack Matin W9RND W9RUV Alan Woodman W9SFW Lou Dezettel Franklin Swan W9SIA Leo Borek W9THG Bob Knowles W9UVB W9VHI Don Kobiljak W9VHS Tony Marcello W9WHF Jim Sommerville W9WOV George Bercos W9YLS George Miller W9YSL Bill Menezes W9ZFZ Harold Smith W9ZJU "Doc" Towler WØZPD Bob King

* QST *

Index to Volume XLII-1958

ANTENNAS & TRANSMISSION LI	NE	S	12AX7 Modulator Unit Utilizing Printed Circuit Tech-		
Adjustable 4-Element 10-Meter Beam (Kuranz)	16.	Jan.	niques (Middelton, Stueber)	, n	1ay
Adjustment of Gamma-Matched Parasitic Beams (Nose).		Mar.	(H&K)		lan.
	35,	July	(**************************************	, .	
Circular Antennas for 10 Meters (Doty)		Nov.			
Concentric-Feed Yagi, A (Graf)		Nov.	BEGINNER		
Continuously Loaded Whip Antennas (Harris)		May			
Directional Coupler for 144 Mc., A		Aug. May	"Bonus" 21-Mc. Converter, The (McCoy) 33		Oct.
End to Trap Troubles, An (Mason)		May			lov.
Feeding the Simple Antenna (McCoy)		Mar.			lov.
Five-Way Antenna Coupler, A (Brogdon),	42,	Nov.			une Iar.
Fixed-Station Operation With a Mobile Antenna (H&K).		Aug.			ept.
Four-Band Dipole With Traps (Shafer)	38,	Oet.			Peb.
Half-Size Ground Plane Antenna for 10 Meters, A (Hat- field)	00	A n	"Mirror" for the Novice Fist, A (Carter) 50), N	lar.
Helical Element Ground Plane (Rosenbaum)	28, 30,	Apr. Oct.			fuly
Homemade Lightning Arresters (H&K)		May			Dec.
How to Set a Trap (Kramer)	32,	Feb.	Versatile 50-Mc. Transmitter, A (Tilton)	, 1	Oct.
Inexpensive and Rugged Mechanical Construction for			W11CP's Transistor Code-Practice Set, More About (H&K)	,	Apr.
Cubical Quad Antennas (H&K)		Aug.	50-Mc. Station for the Beginner (McCoy)	٠, .	ripu.
Match, or Not To Match? (Beers)		Sept.), .	Apr.
"Matchtone" The (Grenfell) "Mickey-Match," The (Bunce)		Jan. Nov.	Part II	2, 1	May
Optimum Stacking Spacings in Antenna Arrays (Kasper).		Apr.	80-Meter Loading Without Harmonics (McCoy) 24	1, 1	Aug.
Plastic Stand-Off Insulators		Nov.			
Quad Antenna Dimensions (Elliott) (Tech. Corres.)		Apr.			
Quad Dimensions, More on (Rummell) (Tech. Corres.)	24,	Sept.	COMMUNICATIONS DEPARTMEN	T	
Remotely-Controlled Switching Circuit for Coaxial Feed-			Affiliated Club Honor Roll96, June; 10	no	Dec
lines		Mar.	Countries List		
Another		Sept. Feb.	DXCC Notes		
Removing Guy Wire and Ground Stakes (H&K)		June	81, July; 83, Aug.; 10	01,	Oct.
RG-8, U in the Gamma-Match Capacitor (H&K)		Aug.	DXCC YLs (YL News & Views)	3,	May
Safe Tower for a City Lot (Abraham)		Aug.	DX Century Club Roll		
Series or Parallel Tuning with the Heath AC-1 (H&K)		Dec.	Elections 92, Feb.; 87, Apr.; 95, June; 82, Aug.; 100, Oct.; 10 Frequency Measuring Tests Results		
Simple, Cheap Antenna Bridges (Geiser)		May	Meet the SCMs97, May; 80, July; 100, Oct.; 10		
Simple Quad Antenna Support, A (Hollenbeck)	27, 23,		Net Directory		
Simple Universal Antenna Coupler (Mendes)	21,		RTTY Notes		
Splicing 300-Ohm Line (H&K)	53.		Section Emergency Coordinators of the AREC 99		
An Additional Hint	62,		W1AW Operating Schedule		
Streamlining Antenna Booms (H&K)	77,	May	General-Contact Schedule 100 Summer Schedule 100, May; 8		
Stub Tuning Aid (H&K)	65,		Summer Schedule	ou,	July
"Tee-Pee" The (Bunce)	23,				
Telescoping Antenna Mast (Vonhof)	28, 26,		COMMECTIC 9 ODED AUTMO ACRITICA		
Transformerless Version of W3DM's T.R. Switch (H&K).		Feb.	CONTESTS & OPERATING ACTIVIT	ΙĽ	
T.R. Switches (H&K)		Sept.	Armed Forces Day, 1958		
Tuning the Heliwhip to Frequency (H&K)		Dec.			May
Two-Band Halo for V.H.F. Mobile, A (Tilton)		Sept.			Aug.
Two-Meter Ground Plane (H&K)	68,	Dec.	CD Party Results	90,	Oct.
"Umbrella for Two": Novel Ground-Plane Antenna for 144 Mc. (H&K)	84	Aug.		2,	Apr.
Unbalanced to Balanced Feed for Low-Impedance Multi-		21446.			Feb.
band Antennas (H&K)		Sept.			May
Uncubical Quad (Ellingson) (Tech. Corres.)		July		5,	Oct.
Using Film Reels as Capacitive Hats (H&K)	69,	Feb.			May
Using Four-Conductor Rotator Cable in Paralleled Dipole	r.o.	0	VK/ZL	Э,	Sept.
Antennas (H&K). Versatile Standing-Wave Indicator, The (Goodman)		Sept.		5.	June
Weather-Resistant Quad, A (Weinstock)		June		6,	Oct.
2-Band Antenna for 7 and 14 Mc., A (H&K)		Nov.	Results 4	lß,	Dec.
			Frequency Measuring Tests .82, Jan.; 90, Feb.; 98, June; 8	34,	Sept.
			International DX Competition, 24th ARRL	10	13. 1.
AUDIO-FREQUENCY			Announcement		ren. June
				10, 73,	July
EQUIPMENT & DESIGN				50,	Oct.
Filterless Terminal Unit for FSK, A (Kaufman)	39,	, July	Novice Roundup, 7th Annual (1958)		
Increasing Audio Oscillator Range (H&K)		Sept.	Announcement		
Low-Distortion Modulator for Clipped Speech (Beling)		, Jan.	Results	υ,	Aug.
Medium- to High-Power Audio From 813s (Simmons) Screen-Grid Modulator, Inexpensive (H&K)		Nov.	Announcement	14	Мач
Using the Dynamic Microphone (Soules)	30,			70,	Uct.
• • •					

QSO Party	Superpower.,
Cleveland Convention Sweepstakes	U. S. Communications Policy
Connecticut, C.W.A. 11th	"What Do I Say?". 9. Nov.
Delaware, 3rd 92, Mar.	World Allocations Proposal
Goose Bay Amateur Radio Club, Annual	Wouff Hong, The
Massachusetts	Year in Review, The
Ohio Intrastate, 6th Annual	3,000,000 10, May
Pennsylvania 96. Mar.	
Vermont, 7th	DAKED GENIGLEG
Virginia Free-For-All 128, Sept.	EMERGENCIES
West Virginia	AREC, With the (Operating News)
Wisconsin 136, Dec.	Alabama Tornadoes and Floods
Simulated Emergency Test — 1957 52, Apr.	Agawam, Mass., Car Accident
Announcement, 1958. 87. Oct.	Anacortes, Wash., Highway Accident 78, July
So You Know Your Field Day Rules (Simmons) 68, June	Audubon County, Iowa, Heavy Rainfall 93, Oct.
Sweepstakes	Baltimore, Md., Stranded Dog
High Claimed Scores, 1957	Bathurst, N.B. Ice Storm 98, May
Results: C.W. 50, May	Bedford, Mass., Missing Boy
Phone and Club Totals	Belleville, Ill., Tornado
Correction 52, Aug.	Billings, Mont. Tornado and Hail
Aunouncement, 1958	Brooklyn, N. Y., Fire
VE/W Contest Results, 1957	Burlington Co., N. J. Threatening Floods
Results, 1957. 48, Mar. Rules, 1958. 48, Sept.	California Flood Emergency 89, Aug. Camp Winnebago, N. J., Snowstorm 99, May
VE1 Contest, 4th Annual 146, Jan.	Camp Winnebago, N. J., Snowstorm
V.H.F. QSO Party	Cass County, Ind., Wabash River Flood
June Announcement,	Chester County, Pa., Flood Conditions 99, May: 94, Oct.
Sept. Announcement	Cochran, Ga., Tornado
June Results	Columbus, Miss., Tornado
V.H.F. Sweepstakes	Cottage Grove, Ore., Airplane Crash
Results, 11th Annual	Dupuyer, Mont., Auto Accident
Announcement, 12th Annual	El Paso, Texas, Search for Child
YL-OM Contest, 9th Annual	Erie County, N. Y., Heavy Snowfall
Announcement	Fayetteville, Ill., Tornado
Results	Florida Search for Needed Medicine
YLRI, Anniversary Party	Ft. Pierce, Fla., Tornado
Results, 18th	Fort Walton Beach Search for Missing Children 98, May
Aunouncement, 19th	Georgetown, Del., Airplane Crash
	Hartford, Mich., Rain Storm 98, Dec.
CONVENTIONS	Hawaiian Islands, Hurricane Alert
Alaskan Territory	Hollywood, Calif., Car Accident
	Honesdale, Pa., Isolated Families
Dakota Division	Honesdale, Pa., Isolated Families
Dakota Division 10, Sept. Hudson Division 10, Sept.	Howard County, Ind., Tornadoes and Floods
Dakota Division 10, Sept. Hudson Division 10, Sept. Maritime Provinces 10, Aug.	Howard County, Ind., Tornadocs and Floods 81, Sept.
Dakota Division 10, Sept. Hudson Division 10, Sept. Maritime Provinces 10, Aug. Michigan State 10, Feb.; 16, Apr.	Howard County, Ind., Tornadoes and Floods. 81, Sept. Huntsville, Ala., Runaway 85, Apr. Indianapolis, Ind., Flood Conditions. 93, Oct. Killeen, Texas, Floods 83, Jan.
Dakota Division 10, Sept. Hudson Division 10, Sept. Maritime Provinces 10, Aug. Michigan State 10, Feb.; 16, Apr. Midwest Division 16, Sept.	Howard County, Ind., Tornadoes and Floods. 81, Sept. Huntsville, Ala., Runaway 85, Apr. Indianapolis, Ind., Flood Conditions. 93, Oct. Killeen, Texas, Floods 83, Jan. Kermit, W. Va., Flood Alerts 93, Oct.
Dakota Division 10, Sept. Hudson Division 10, Sept. Maritime Provinces 10, Aug. Michigan State 10, Eb.; 16, Apr. Midwest Division 16, Sept. National Convention, 10th ARRL 64, June; 66, July	Howard County, Ind., Tornadoes and Floods. 81, Sept. Huntsville, Ala., Runaway 85, Apr. Indianapolis, Ind., Flood Conditions 93, Oct. Killeen, Texas, Floods 83, Jan. Kermit, W. Va., Flood Alerts 93, Oct. Lawrence, N. Y., Accident 78, July
Dakota Division 10, Sept. Hudson Division 10, Sept. Maritime Provinces 10, Aug. Michigan State 10, Feb.; 16, Apr. Midwest Division 16, Sept. National Convention, 10th ARRL 64, June; 66, July. Late News 56, Aug. New England Division 10, Sept.	Howard County, Ind., Tornadoes and Floods. S1, Sept.
Dakota Division 10, Sept.	Howard County, Ind., Tornadoes and Floods.
Dakota Division 10, Sept. Hudson Division 10, Sept. Maritine Provinces 10, Aug. Michigan State 10, Feb.; 16, Apr. Midwest Division 16, Sept. National Convention, 10th ARRL .64, June; 66, July Late News .56, Aug. New England Division 10, Sept. New Hampshire State 10, May Ontario Province 10, Oct.	Howard County, Ind., Tornadoes and Floods
Dakota Division 10, Sept.	Howard County, Ind., Tornadoes and Floods. S1, Sept.
Dakota Division 10, Sept.	Howard County, Ind., Tornadoes and Floods
Dakota Division 10, Sept.	Howard County, Ind., Tornadoes and Floods. 81, Sept.
Dakota Division 10, Sept. Hudson Division 10, Sept. Maritime Provinces 10, Aug. Michigan State 10, Feb.; 10, Apr. Michigan State 10, Feb.; 10, Apr. Michigan State 10, Feb.; 10, Apr. National Convention, 10th ARRL 64, June; 66, July Late News 56, Aug. New England Division 10, Sept. New Hampshire State 10, May Ontario Province 10, Oct. Oregon State 10, Mar; 10, Apr. Pacific Division 10, June Rocky Mountain Division 10, June Southwestern Division 10, Oct.	Howard County, Ind., Tornadoes and Floods. 81, Sept.
Dakota Division 10, Sept.	Howard County, Ind., Tornadoes and Floods
Dakota Division 10, Sept.	Howard County, Ind., Tornadoes and Floods
Dakota Division 10, Sept. Hudson Division 10, Sept. Maritime Provinces 10, Aug. Michigan State 10, Feb.; 10, Apr. Michigan State 10, Feb.; 10, Apr. Michigan State 10, Feb.; 10, Apr. National Convention, 10th ARRL 64, June; 66, July Late News 56, Aug. New England Division 10, Sept. New Hampshire State 10, May Ontario Province 10, Oct. Oregon State 10, Mar; 10, Apr. Pacific Division 10, June Rocky Mountain Division 10, June Southwestern Division 10, Oct.	Howard County, Ind., Tornadoes and Floods
Dakota Division 10, Sept.	Howard County, Ind., Tornadoes and Floods
Dakota Division	Howard County, Ind., Tornadoes and Floods
Dakota Division 10, Sept.	Howard County, Ind., Tornadoes and Floods
Dakota Division 10, Sept.	Howard County, Ind., Tornadoes and Floods
Dakota Division	Howard County, Ind., Tornadoes and Floods
Dakota Division	Howard County, Ind., Tornadoes and Floods
Dakota Division	Howard County, Ind., Tornadoes and Floods
Dakota Division	Howard County, Ind., Tornadoes and Floods
Dakota Division	Howard County, Ind., Tornadoes and Floods
Dakota Division	Howard County, Ind., Tornadoes and Floods
Dakota Division	Howard County, Ind., Tornadoes and Floods
Dakota Division	Howard County, Ind., Tornadoes and Floods
Dakota Division	Howard County, Ind., Tornadoes and Floods
Dakota Division	Howard County, Ind., Tornadoes and Floods
Dakota Division	Howard County, Ind., Tornadoes and Floods
Dakota Division	Howard County, Ind., Tornadoes and Floods
Dakota Division	Howard County, Ind., Tornadoes and Floods
Dakota Division	Howard County, Ind., Tornadoes and Floods
Dakota Division	Howard County, Ind., Tornadoes and Floods
Dakota Division	Howard County, Ind., Tornadoes and Floods
Dakota Division	Howard County, Ind., Tornadoes and Floods
Dakota Division	Howard County, Ind., Tornadoes and Floods

QST for 236

West Great Falls, Mont., Flood	80,	Sept.
Wisconsin Tornadoes.	79,	Aug.
Operation Alert, 1958		
Announcement	104,	May
Results	70,	Oct.
Section Emergency Coordinators of the AREC	. 99,	Oct.
Simulated Emergency Test — 1957 (Hart),	52,	Apr.
Announcement, 1958	87,	Oct.

FICTION

Hot Contest, A (Colvin)	66,	May
How I Come To Be a Ham (Dence)	49,	Oct.
No SS - No Regrets (Moreau)	62,	May
NSB (Pickering)	50,	Apr.
Occurrence in Alpha Sub 1 (Hilbrink)	47,	Jan.
Perils of Six Meters, The (Seals)	75,	Dec.
True Love (Gillespie)	57,	Mar.
What Is a DXer? (Amis)	220,	Dec.
Working WLP (Hayden)	58,	June

HAPPENINGS OF THE MONTH

ARRL Files on MM Proposal	73,	May
ARRL Filing on Maritime Mobile Proposal	57,	July
Board Meeting High Lights	64A	, June
Election Notice	64,	Sept.
Election Results		
Examination Schedule, 1958	57,	Jan.
FCC Forms	79,	Oct.
FCC-IRAC Proposals	63,	June
FCC Proposes Remote Control on 220 Mc	51,	Nov.
Louisville Exams	55,	Aug.
Minor RACES Rules Change	56.	July
Minutes of 1958 Annual Meeting of the Board of Directors	58.	July
MM Expansion Proposed	60.	Apr.
National Convention	64,	June
National Convention Plans	60,	Apr.
Portable Rules Changes	53,	July
Portable Rules for Filing	58,	Jan.
Radioastronomy	55,	Aug.
Re-Examination Filing	64,	Sept.
Re-Examination Proposal	57,	July
Staff Anniversary	73.	May
Staff Notes	79,	Oct.
U.H.F. Changes	63.	June
V.H.F. C.W. Filing	65,	Sept.
V.H.F. C.W. Segments Proposed	54.	Aug.
WA2ABC de WV6DEF	72,	May
14-Mc. Phone Expansion Proposed	53,	Aug.
1800-2000 Kc. Changes	64.	June
1958 Exam Schedule	56,	July
21-KMC, Filing	55.	Aug.
27-Mc. Band Deleted	78,	Oct.

HINTS AND KINKS

January, pages 52-53

Automatic "Timer" for the 10-Minute Station Break "New Approach" to Mobile Converter Construction, Re Series-Parallel Switching Circuit for Power Transformer Primaries Splicing 300-Ohm Line 6BE6 Preamplifier for Both Hi- and Lo-Z Microphones

February, pages 67-69

Additional Output Terminals for the Receiver's Auxiliary Power Socket 13X-100 Keving

QSL Card Display Method, Another Remote Tuning of the Cubical Quad Simple Grid Current Indicator for Class AB Linear Amplifiers Transformerless Version of W3DM's T.R. Switch Transistorized B.F.O. for Mobile Use Use for the Bell-or-Chime-Circuit Transformer, Another

March, pages 58-60

"Anchoring" the J-38 Key Audio-Frequency Test Signal Without an Audio Oscillator BC-221 as a Carrier Injection Generator for S.S.B. Capacitive Neutralizing Hint

Mobile Hint: Pencil When You Need It Multiple Position Crystal Holder Reducing Noise in Transistorized Auto Receivers Remotely-Controlled Switching Circuit for Coaxial Feedlines Squelch System for the Gonset G-66 "Tee" Trap for V.H.F., A

April, pages 62-64

Cleaning Hint, Another Conelrad Monitoring With Discarded Auto Receivers Driving Soft Copper Pipe Into the Earth Holders for Radar-Type Crystals Homemade Flexible Shaft Extensions S.S.B. Reception With the Universal Service Product Detector and Collins 75-A3, Re
"Starting Nuts" Kink, Another Tubless Conversion for 75-Meter Mobile Using the Gonset Super-Six Ahead of a Command Receiver WHCP's Transistor Code-Practice Sct, More About

May, pages 76-79

Audio Muting for the Collins 75-A4

Homemade Lightning Arresters Keving the Viking Mobile Transmitter Molding Clay Tool Holder Neutralizing Hints Source of Shim Stock, A Streamlining Antenna Booms Time-Delay Protective Circuit for High-Voltage Power Supplies Variable Band Width for the Heathkit Q Multiplier Wax Paper in the Workshop and Shack

Wide Range Loading Capacitance using only Four Capacitors

June, pages 71-73

Improved Control Circuits for the DX-35 Removing Guy Wire and Ground Stakes Save That Old Mascara Brush Soldering and Soldering Accessories

July, pages 63-65

Mobile Hint: Pruning Loading Coils Plastic Storage Bins Plug-In Coil Hint R.F. and Audio Ratings for the Surplus 701A Screen-Grid Protection With A Surplus Relay Simple 12-Volt Mobile Converter for 75 and 40 Meters Stub Tuning Aid

August, pages 62-64

Fixed-Station Operation With a Mobile Antenna Inexpensive and Rugged Mechanical Construction for Cubical Quad Antennas Method of Installing "Proxos," Another Remotely-Controlled Coaxial Switch RG-8/U in the Gamma-Match Capacitor Snap-On Cable Clamps Splicing 300-Ohm Line: An Additional Hint Time Signals on the Gonset Super 6 "'Umbrella for Two": Novel Ground-Plane Antenna for 144 Mc.

September, pages 50-53 Band Edge Marker, A

Easier Removal of Batteries From Holders
"Fixed-Location" Power Supply for Mobile Equipment, A Increasing Audio Oscillator Range Manual Keying With the "Mon-Key" Proxes to Ranger Connections Recording Oscilloscope Traces With a Grease Pencil Reducing Key Clicks in Cathode Keyed Transmitters Remotely-Controlled Switching Circuit for Coaxial Feedlines: Another Simple Methods to Lower Crystal Frequency, A. T.R. Switches Unbalanced to Balanced Feed for Low-Impedance Multiband

Using Four-Conductor Rotator Cable in Paralleled Dipole Antennas

October, pages, 74-77

Antennas

Balanced Modulator for the W1JEO Exciter, A Book Holder-Opener Changing Crystal Frequencies Cheap and Easy Shielding of Power Cables

Using Film Reels as Capacitive Hats

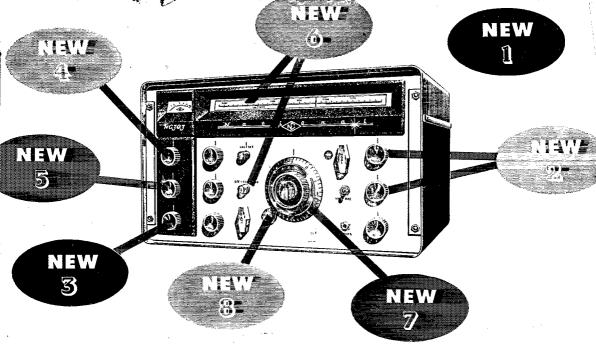
Stand Commission III Notes on the			
Gonset Communicator III. Notes on the Gonset V.H.F. V.F.O., Notes on the	MISCELLANEOUS — GENERAL	•	
Making Slug-Tuned Coils From Coax		58,	Feb.
Medical Tools for the Workbench	Amateur Activity in the South American Quadrant of Antarctica (Sieburth)	56	June
Modifications to the Elmac AF67 Mounting QSL Cards			Nov.
Removing Static Electricity From Plastic Meter Covers			Öet.
			Mar.
November, pages 70–73			Apr. Feb.
Conxial Straight Adapter, A			Dec.
Feed-Through Insulator, A Novel Noisy Volume Controls, Remedy for			Aug.
One-Hand Key Monitone Switch			Feb.
Plastic Stand-Off Insulators			Dec. July
R.F. Sampler, Improved			Mar.
Screen-Grid Modulator, Inexpensive Switch-to-Safety Idea			Nov.
V.H.F. Crystal Oscillator	Mounting QSL Cards National Convention, 10th ARRL		Oct. July
2-Band Antenna for 7 and 14 Mc., A			Aug.
6146 Beam Power Tube, Longer Life for the	New Books		
December, pages 68-71			Mar.
Don't Clean Ceramic Material!	Peck at PRP, Another (Southworth) QSL Card Display Method, Another (H&K)		Aug. Feb.
Keep It Clean	Remember When? (Wildman)		Feb.
Push-to-Talk for the Communicator I and II			June
Q Multiplier for BC-312 or BC-342 Series or Parallel Tuning With the Heath AC-1	Soldering And Soldering Accessories (H&K)		June Feb.
Squelch Circuit for Hallicrafters S-85	W3WV Receives Navy Award		June
Transistorized Tunable Converter, A			Sept.
Tuning the Heliwhip to Frequency Two-Meter Ground Plane	•		
1 wo-Meter Chound Figure	MISCELLANEOUS — TECHNICA	ξŢ.	
I. A. R. U. NEWS	Choosing Capacitors (Geiser)		July
	How to Solder (McCoy)		Sept.
QSL Bureaus of the World	Keeping Equipment Cool (Ives)	18,	Aug.
KEYING, BREAK-IN &	Band Edge Marker, A		Sept.
CONTROL CIRCUITS	Changing Crystal Frequencies		Oct.
	Cheap and Easy Shielding of Fower Cables		Oct. Apr.
All-Electronic Key and Keyer, An (Livingston) 28, Oct. Feedback 190, Dec.	Coaxial Straight Adapter, A		Nov.
"Anchoring" the J-38 Key (H&K)	Don't Clean Ceramic Material!		Dec.
DX-100 Keying (H&K)	Driving Soft Copper Pipe Into the Earth Easier Removal of Batteries From Holders		Apr. Sept.
Flexible Transmitter-Receiver Frequency Control (Jones) 26. July Feedback 43, Sept.			Nov.
Improved Control Circuits for the DX-35	Gonset V.H.F. V.F.O., Notes on the		Oct.
Keving the Viking Mobile Transmitter (H&K) 78, May	Holders for Radar-Type Cryst ils		Apr. Apr.
Manual Keying With the "Mon-Key" (H&K) 50, Sept.	Making Slug-Tuned Coils From Coax		Oct.
"Matchtone" The (Grenfell)	Medical Tools for the Workbench	77.	Oct.
One-Hand Key Monitone Switch (H&K) 71, Nov.	Molding Clay Tool Holder		May
Proxos to Ranger Connections (H&K)	Plastic Storage Bins		July July
Reducing Key Clicks in Cathode Keyed Transmitters (H&K)	Recording Oscilloscope Traces With A Grease Pencil	53,	Sept.
"Transimatic" - A Transistorized Automatic Keyer, The	Remotely-Controlled Coaxial Switch		Aug.
(Coale) 37, Apr.	Removing Static Electricity From Plastic Meter Covers R.F. and Audio Ratings for the Surplus 701A		Oct. July
Transistorized Keying Monitor With Speaker (Tipple). 26, Mar. T.R. Switches (H&K). 51, Sept.	R. F. Sampler, Improved.	72,	Nov.
Voice Key for the Handicapped, A (Watt)			Sept.
VR Break-in for the DX-100 (Cox)	Snap-On Cable Clamps Source of Shim Stock, A.		Aug. May
			Jan.
MEASUREMENTS	An Additional Hint.	62,	Aug.
AND TEST EQUIPMENT	"Starting Nuts" Kink, Another Time Signals on the Gonset Super 6		Apr. Aug.
Audio-Frequency Test Signal Without an Audio Oscillator	Use for the Bell-or-Chime-Circuit Transformer, Another		Feb.
(H&K) 59, Mar.	Wax Paper in the Workshop and Shack	77,	May
Cheap and Simple R.F. Indicators (McCoy) 16. Nov.	New Apparatus	45	A r-
Checking Transistors (Priebe)	Baby Tank Circuit Cushcraft 2-Meter Halo, The	95, 194.	Apr. Dec.
Improved V.H.F. Coil for Grid-Dip Meters (Newland) 36, Apr.			May
Increasing Audio Oscillator Range (H&K)			Feb.
"Mickey-Match," The (Bunce)	Johnson Type U Variable Capacitors Johnson Sockets for External Anode Tubes		Nov. Dec.
Novice Band Checker, A (McCoy)	Low-Power Transmitting Baluns		Feb.
R. F. Sampler, Improved (H&K)	Miniature Components	194,	Dec.
Simple, Cheap Antenna Bridges (Geiser)	Mounting for Small Speakers		Sept.
Transistorized Frequency Marker (Johnson)	New Semi-Automatic Key		May Aug.
Versatile Standing-Wave Indicator, The (Goodman) 15, June	Wide-Range Indicating Wave Meters		Mar.
Wide-Band Moderate-Power Dummy Loads (Geiser) 18, Dec.	New Narrow-Band Image Transmission System, A (Mac-		
50-Kc. Transistor Multivibrator Frequency Standard	Donald)		

238

Part II. Quist Quiz79, Jan.; 66, Feb.; 21, Mar.; 45, Apr.	31,	Sept.	More Awards		Sept.
62, June; 62, July; 26, Aug.; 21, Sept.; 40, Oct.; 41, No	; 30, v.: 45	May;	Originating Message Traffic (Fell)	76,	Dec.
Recommended Tube Types for Amateur Short-Wave Re-		, Dec.			
ceivers (Aurick, Boivin)		Nov.	POWER SUPPLY		
Safe Method for Etching Crystals, A (Newland)		Jan.	Combination Power Supply and Modulator Using Tran-		
Scientific Telemetry for USNC-IGY (Matthews, Ludwig)			sistors (Campbell)	18,	Sept.
Simple Low-Pass Filter Design (O'Hern) Technical Correspondence	21,	Oct.	Fredback.	68,	
Amateur Satellite Reception and Recording (Dearborn)	44.	Dec.	Electronic High-Voltage Regulator (Clark)	30,	May
Cheap and Easy Sideband (Kelley)		Sept.	"Fixed-Location" Power Supply for Mobile Equipment, A (H&K)	E 13	84
Converter Noise & Quist Quiz (Brown)		Sept.	High-Power Transistorized Mobile Power Supply (John-	əл,	Sept.
Drift-Cancelling Oscillator (McLaughlin)		Sept.	son)	11.	Apr.
Dual-Path Propagation (Stephenson)		Mar.	Power-Supply Construction, Some Notes on (Geiser),		Nov.
Importance of Metering Screen-Grid Current, The	46,	Apr.	Power-Supply Overload Relay, A Novel (Jones)	15,	Feb.
(Skeen)		May	Series — Parallel Switching Circuit for Power Transformer		
Meteor "Ping" From Sputnik II (Graf)		Mar.	Primaries. Switch-to-Safety Idea (H&K).	52,	Jan. Nov.
Never Test a Transistor with an Ohmmeter (Von Wald)		Sept.	Three-Phase Power Supply for Mobile Use (Jennings)		Jan.
Notes on the HBR-14 Receiver (Crosby)		Feb.	Time-Delay Protective Circuit for High-Voltage Power		0.0011
Possible Explanation of Abnormal Propagation, A (Beers)		Mar.	Supplies	79,	May
Quad Antenna Dimensions (Elliott)	47, 69	Apr. June	Transistorized Power Supply (Chambers)		Feb.
Quad Dimensions, More On (Rummell)	24,	Sept.	Feedback		Mar.
Radiation With Dummy Loads (Trostle)	42,	May	Transistor Power Supply (Karl) (Tech. Corres.)		Sept.
Seven Resistors (Finch)	47,		100-Watt Transistor Mobile Power Unit (Karl)	30,	June
Sideline Sightings (Kunze)	46,	Apr.			
Slot, Antenna, The (Jablin)	44,	Dec.	RECEIVING		
Transistor Power Supply (Karl)		Sept.	Additional Output Terminals for the Receiver's Auxiliary		
Uncubical Quad (Ellingson)	34,	July Sept.	Power Socket (H&K)	68,	Feb.
Technical Topics	,	Depe.	Adjustment Procedures for V.H.F. Converters (Frye)	24,	Oct.
Do You Want an A.M. Linear?	180.	Oct.	Audio Muting for the Collins 75-A4 (H&K)	76,	May
Imput Impedance and Fed-Through Power in Grounded-	, , ,		"Bonus" 21-Mc. Converter, The (McCoy)		Oct.
Grid Amplifiers	32,	Dec.	Feedback	10,	Nov.
Screen Protection		Dec.	(H&K)	89	Apr.
Voice Key for the Handicapped, A (Watt)		Oct.	Easy-To-Build 108 Mc. Converter, An (Campbell)		Feb.
Want a Moon QSL?	56,	Jan.	Filtering and Shielding the Station Receiver (Geiser)		Aug.
MODIL			Hammarlund HQ-110, The (Rec. Equip.)		Aug.
MOBILE			HBR-14, Still More on the (Woosley, Crosby) (Tech.		
Continuously Loaded Whip Antennas (Harris)	47,	May	Corres.)		Apr.
High-Power Transistorized Mobile Power Supply (John-			Inexpensive Crystal-Filter I.F. Amplifier, An (Gottfried) National NC-109 Receiver, The (Rec. Equip.)		Feb.
Son)		Apr.	New Thresholds in V.H.F. and U.H.F. Reception	36,	Jan.
Keying the Viking Mobile Transmitter (H&K)		May Aug.	(Bateman, Bain)	30.	Dec.
Mobile Hint: Pencil When You Need It (H&K)	59,	Mar.	"New Approach" to Mobile Converter Construction, Re-		200
Mobile Hint: Pruning Loading Coils (H&K)	64,	July	(H&K)	53,	Jan.
Modifications to the Elmac AF67 (H&K)	75,	Oct.	New Receiver Tuning Principle, A.	15,	Mar.
			Noisy Volume Controls, Remedy for (H&K)		Nov.
"New Approach" to Mobile Converter Construction, Re			Noval Sideband Statestan State 4 (41)	70,	
"New Approach" to Mobile Converter Construction, Re (H&K)	53,		Novel Sideband Selector System, A (Alvernaz)	19,	May 🕶
"New Approach" to Mobile Converter Construction, Re (H&K)		Jan. Mar.	Novel Sideband Selector System, A (Alvernaz)	19, 43,	May ∽ May
"New Approach" to Mobile Converter Construction, Re (H&K)	60,	Mar.	Novel Sideband Selector System, A (Alvernaz). Pierson KE-93 Receiver, The (Rec. Equip.). Q Multiplier for BC-312 or BC-342.	19, 43, 68.	May May Dec.
"New Approach" to Mobile Converter Construction, Re (H&K). Reducing Noise in Transistorized Auto Receivers (H&K) Simple 12-Volt Mobile Converter for 75 and 40 Meters (H&K).	60, 63,	Mar. July	Novel Sideband Selector System, A (Alvernaz). Pierson KE-93 Receiver, The (Rec. Equip.). Q Multiplier for BC-312 or BC-342. Receiver for the 50-Mc. Man, A (Brandt). 'Simple X Super' Receiver, The (Goodman).	19, 43,	May ∽ May
"New Approach" to Mobile Converter Construction, Re (H&K)	60, 63,	Mar.	Novel Sideband Selector System, A (Alvernaz). Pierson KE-93 Receiver, The (Rec. Equip.). Q Multiplier for BC-312 or BC-342. Receiver for the 50-Mc. Man, A (Brandt). Simple X Super' Receiver, The (Goodman). Simple 12-Volt Mobile Converter for 75 and 40 Meters	19, 43, 68. 14,	May May Dec. July
"New Approach" to Mobile Converter Construction, Re (H&K). Reducing Noise in Transistorized Auto Receivers (H&K). Simple 12-Volt Mobile Converter for 75 and 40 Meters (H&K). Squelch System for the Gonset G-66 (H&K). Three-Phase Power Supply for Mobile Use (Jennings). Time Signals on the Gonset Super 6 (H&K).	60, 63, 59,	Mar. July Mar.	Novel Sideband Selector System, A (Alvernaz). Pierson KE-93 Receiver, The (Rec. Equip.)	19, 43, 68. 14, 11,	May May Dec. July Dec. July
"New Approach" to Mobile Converter Construction, Re (H&K). Reducing Noise in Transistorized Auto Receivers (H&K). Simple 12-Volt Mobile Converter for 75 and 40 Meters (H&K). Squelch System for the Gonset G-66 (H&K). Three-l'hase Power Supply for Mobile Use (Jennings). Time Signals on the Gonset Super 6 (H&K). Transistorized B.F.O. for Mobile Use (H&K).	60, 63, 59, 28, 64, 67,	Mar. July Mar. Jan. Aug. Feb.	Novel Sideband Selector System, A (Alvernaz). Pierson KE-93 Receiver, The (Rec. Equip.). Q Multiplier for RC-312 or BC-342. Receiver for the 50-Mc. Man, A (Brandt). 'Simple X Super' Receiver, The (Goodman). Simple 12-Volt Mobile Converter for 75 and 40 Meters (H&K). Squelch Circuit for Hallierafters S-85 (H&K).	19, 43, 68, 14, 11, 63, 67,	May May Dec. July Dec. July Dec.
"New Approach" to Mobile Converter Construction, Re (H&K) Reducing Noise in Transistorized Auto Receivers (H&K) Simple 12-Volt Mobile Converter for 75 and 40 Meters (H&K) Squelch System for the Gonset G-66 (H&K) Three-Phase Power Supply for Mobile Use (Jennings) Time Signals on the Gonset Super 6 (H&K) Transistorized B.F.O. for Mobile Use (H&K) Transistorized Power Supply (Chambers)	60, 63, 59, 28, 64, 67, 36,	Mar. July Mar. Jan. Aug. Feb. Feb.	Novel Sideband Selector System, A (Alvernaz). Pierson KE-93 Receiver, The (Rec. Equip.). Q Multiplier for BC-312 or BC-342. Receiver for the 50-Mc. Man, A (Brandt). Simple X Super' Receiver, The (Goodman). Simple 12-Volt Mobile Converter for 75 and 40 Meters (H&K). Squelch Circuit for Hallierafters S-85 (H&K). Squelch for the NC-300.	19, 43, 68, 14, 11, 63, 67, 31,	May May Dec. July Dec. July Dec. Mar.
"New Approach" to Mobile Converter Construction, Re (H&K). Reducing Noise in Transistorized Auto Receivers (H&K). Simple 12-Volt Mobile Converter for 75 and 40 Meters (H&K). Squelch System for the Gonset G-66 (H&K). Three-Phase Power Supply for Mobile Use (Jennings). Time Signals on the Gonset Super 6 (H&K). Transistorized B.F.O. for Mobile Use (H&K). Transistorized Power Supply (Chambers). Feedback.	60, 63, 59, 28, 64, 67, 36,	Mar. July Mar. Jan. Aug. Feb. Feb. Mar.	Novel Sideband Selector System, A (Alvernaz). Pierson KE-93 Receiver, The (Rec. Equip.). Q Multiplier for RC-312 or BC-342. Receiver for the 50-Mc. Man, A (Brandt). Simple X Super' Receiver, The (Goodman). Simple 12-Volt Mobile Converter for 75 and 40 Meters (H&K). Squelch Circuit for Hallierafters S-85 (H&K). Squelch for the NC-300. Three Modifications for the NC-300 (Hastings).	19, 43, 68, 14, 11, 63, 67, 31, 44,	May May Dec. July Dec. July Dec. Mar. Apr.
"New Approach" to Mobile Converter Construction, Re (H&K). Reducing Noise in Transistorized Auto Receivers (H&K). Simple 12-Volt Mobile Converter for 75 and 40 Meters (H&K). Squelch System for the Gonset G-66 (H&K). Three-Phase Power Supply for Mobile Use (Jennings). Time Signals on the Gonset Super 6 (H&K). Transistorized B.F.O. for Mobile Use (H&K). Transistorized Power Supply (Chambers). Feedback. Transistor Mobile Converter (DeMaw).	60, 63, 59, 28, 64, 67, 36, 52,	Mar. July Mar. Jan. Aug. Feb. Feb. Mar. Oct.	Novel Sideband Selector System, A (Alvernaz). Pierson KE-93 Receiver, The (Rec. Equip.)	19, 43, 68, 14, 11, 63, 67, 31, 44, 64,	May May Dec. July Dec. July Dec. Mar.
"New Approach" to Mobile Converter Construction, Re (H&K) Reducing Noise in Transistorized Auto Receivers (H&K) Simple 12-Volt Mobile Converter for 75 and 40 Meters (H&K) Squelch System for the Gonset G-66 (H&K) Three-Phase Power Supply for Mobile Use (Jennings) Time Signals on the Gonset Super 6 (H&K) Transistorized B.F.O. for Mobile Use (H&K) Transistorized Power Supply Chambers) Feedback Transistor Mobile Converter (DeMaw) Trausmitter Hunting on 75 Meters (Isaacs)	60, 63, 59, 28, 64, 67, 36, 52, 41, 38,	Mar. July Mar. Jan. Aug. Feb. Feb. Mar. Oct.	Novel Sideband Selector System, A (Alvernaz). Pierson KE-93 Receiver, The (Rec. Equip.). Q Multiplier for RC-312 or BC-342. Receiver for the 50-Mc. Man, A (Brandt). Simple X Super' Receiver, The (Goodman). Simple 12-Volt Mobile Converter for 75 and 40 Meters (H&K). Squelch Circuit for Hallierafters S-85 (H&K). Squelch for the NC-300. Three Modifications for the NC-300 (Hastings). Time Signals on the Gonset Super 6 (H&K). Transitormerless Version of W3DM's T.R. Switch (H&K). Transitorized Keying Monitor With Speaker (Tipple).	19, 43, 68, 14, 11, 63, 67, 31, 44, 69,	May May Dec. July Dec. July Dec. Mar. Apr. Aug.
"New Approach" to Mobile Converter Construction, Re (H&K). Reducing Noise in Transistorized Auto Receivers (H&K). Simple 12-Volt Mobile Converter for 75 and 40 Meters (H&K). Squelch System for the Gonset G-66 (H&K). Three-l'hase Power Supply for Mobile Use (Jennings). Time Signals on the Gonset Super 6 (H&K). Transistorized B.F.O. for Mobile Use (H&K). Transistorized Power Supply (Chambers). Feedback. Transistor Mobile Converter (DeMaw). Transmitter Hunting on 75 Meters (Isaacs). Tubless Conversion for 75-Meter Mobile (H&K). Tuning the Heliwhip to Frequency (H&K).	60, 63, 59, 28, 64, 67, 36, 52, 41, 38, 64,	Mar. July Mar. Jan. Aug. Feb. Feb. Mar. Oct. June	Novel Sideband Selector System, A (Alvernaz). Pierson KE-93 Receiver, The (Rec. Equip.). Q Multiplier for RC-312 or BC-342. Receiver for the 50-Mc. Man, A (Brandt). Simple X Super' Receiver, The (Goodman). Simple 12-Volt Mobile Converter for 75 and 40 Meters (H&K). Squelch Circuit for Hallierafters S-85 (H&K). Squelch Circuit for Hallierafters S-85 (H&K). Squelch for the NC-300 Three Modifications for the NC-300 (Hastings). Time Signals on the Gonset Super 6 (H&K). Transformerless Version of W3DM's T.R. Switch (H&K). Transistorized Keying Monitor With Speaker (Tipple). Transistorized Q Multiplier (Campbell).	19, 43, 68, 14, 11, 63, 67, 31, 44, 69, 26, 38,	May May Dec. July Dec. July Dec. Mar. Apr. Aug. Feb. Mar. Jan.
"New Approach" to Mobile Converter Construction, Re (H&K). Reducing Noise in Transistorized Auto Receivers (H&K). Simple 12-Volt Mobile Converter for 75 and 40 Meters (H&K). Squelch System for the Gonset G-66 (H&K). Three-Phase Power Supply for Mobile Use (Jennings). Time Signals on the Gonset Super 6 (H&K). Transistorized B.F.O. for Mobile Use (H&K). Transistorized Power Supply (Chambers). Feedback. Transistor Mobile Converter (DeMaw). Transistor Mobile Converter (DeMaw). Transiter Hunting on 75 Meters (Isaacs). Tubless Conversion for 75-Meter Mobile (H&K). Tuning the Heliwhip to Frequency (H&K).	60, 63, 59, 28, 64, 67, 36, 52, 41, 38, 64, 68,	Mar. July Mar. Jan. Aug. Feb. Mar. Oct. June Apr. Dec. Sept.	Novel Sideband Selector System, A (Alvernaz). Pierson KE-93 Receiver, The (Rec. Equip.)	19, 43, 68, 14, 11, 63, 67, 31, 44, 69, 26, 38, 69,	May May Dec. July Dec. July Dec. Mar. Apr. Apr. Aug. Feb. Mar. Jan. Dec.
"New Approach" to Mobile Converter Construction, Re (H&K) Reducing Noise in Transistorized Auto Receivers (H&K) Simple 12-Volt Mobile Converter for 75 and 40 Meters (H&K) Supelch System for the Gonset G-66 (H&K). Three-l'hase Power Supply for Mobile Use (Jennings). Time Signals on the Gonset Super 6 (H&K). Transistorized B.F.O. for Mobile Use (H&K). Transistorized Power Supply (Chambers). Feedback. Transistor Mobile Converter (DeMaw). Trausmitter Hunting on 75 Meters (Isaacs). Tubless Conversion for 75-Meter Mobile (H&K). Tuning the Heliwhip to Frequency (H&K). Two-Band Halo for V.H.F. Mobile, A (Tilton). Two-Tube Mobile Transmitter (Westrem).	60, 63, 59, 28, 64, 67, 36, 52, 41, 38, 64, 68, 11,	Mar. July Mar. Jan. Aug. Feb. Mar. Oct. June Apr. Dec. Sept. Dec.	Novel Sideband Selector System, A (Alvernaz). Pierson KE-93 Receiver, The (Rec. Equip.)	19, 43, 68, 14, 11, 63, 67, 31, 44, 69, 26, 38, 69, 41,	May May Dec. July Dec. Mar. Apr. Apr. Aug. Feb. Mar. Dec. Oct.
"New Approach" to Mobile Converter Construction, Re (H&K). Reducing Noise in Transistorized Auto Receivers (H&K). Simple 12-Volt Mobile Converter for 75 and 40 Meters (H&K). Supelch System for the Gonset G-66 (H&K). Three-l'hase Power Supply for Mobile Use (Jennings). Time Signals on the Gonset Super 6 (H&K). Transistorized B.F.O. for Mobile Use (H&K). Transistorized Power Supply (Chambers). Feedback. Transistor Mobile Converter (DeMaw). Transistor Mobile Converter (DeMaw). Trubless Conversion for 75-Meter Mobile (H&K). Tuning the Heliwhip to Frequency (H&K). Two-Band Halo for V.H.F. Mobile. A (Tilton). Two-Tube Mobile Transinter (Westrem). Using Film Reels as Capacitive Hats (H&K).	60, 63, 59, 28, 64, 67, 36, 52, 41, 38, 64, 68, 11,	Mar. July Mar. Jan. Aug. Feb. Mar. Oct. June Apr. Dec. Sept.	Novel Sideband Selector System, A (Alvernaz). Pierson KE-93 Receiver, The (Rec. Equip.). Q Multiplier for RC-312 or BC-342 Receiver for the 50-Mc. Man, A (Brandt). Simple X Super' Receiver, The (Goodman). Simple 12-Volt Mobile Converter for 75 and 40 Meters (H&K). Squelch Circuit for Hallierafters S-85 (H&K). Squelch Circuit for Hallierafters S-85 (H&K). Squelch for the NC-300. Three Modifications for the NC-300 (Hastings). Time Signals on the Gonset Super 6 (H&K). Transistorized Sevino of W3DM's T.R. Switch (H&K). Transistorized Q Multiplier (Campbell). Transistorized Tunable Converter, A (H&K). Transistorized Mobile Converter (De Maw). T.R. Switches (H&K).	19, 43, 68, 14, 11, 63, 67, 31, 44, 69, 26, 38, 69, 41, 51,	May May Dec. July Dec. Mar. Apr. Apr. Apr. Aug. Feb. Mar. Jan. Jec. Oct. Sept.
"New Approach" to Mobile Converter Construction, Re (H&K) Reducing Noise in Transistorized Auto Receivers (H&K) Simple 12-Volt Mobile Converter for 75 and 40 Meters (H&K) Squelch System for the Gonset G-66 (H&K) Three-Phase Power Supply for Mobile Use (Jennings). Time Signals on the Gonset Super 6 (H&K) Transistorized B-F.O. for Mobile Use (H&K). Transistorized Power Supply (Chambers). Feedback. Transistor Mobile Converter (DeMaw). Transmitter Hunting on 75 Meters (Isaacs). Tubless Conversion for 75-Meter Mobile (H&K). Two-Band Halo for V.H.F. Mobile, A (Tilton). Two-Tuhe Mobile Transmitter (Westrem). Using Film Reels as Capacitive Hats (H&K). Using Film Reels as Capacitive Hats (H&K). Using the Gonset Super-Six Ahead of a Command Re-	60, 63, 59, 28, 64, 67, 36, 52, 41, 38, 64, 68, 11, 24, 69,	Mar. July Mar. Jan. Aug. Feb. Mar. Oct. June Apr. Dec. Sept. Feb.	Novel Sideband Selector System, A (Alvernaz). Pierson KE-93 Receiver, The (Rec. Equip.)	19, 43, 68, 14, 11, 63, 67, 31, 44, 69, 26, 38, 69, 41, 51,	May May Dec. July Dec. Mar. Apr. Apr. Aug. Feb. Mar. Dec. Oct.
"New Approach" to Mobile Converter Construction, Re (H&K) Reducing Noise in Transistorized Auto Receivers (H&K) Simple 12-Volt Mobile Converter for 75 and 40 Meters (H&K). Squelch System for the Gonset G-66 (H&K). Three-Phase Power Supply for Mobile Use (Jennings). Time Signals on the Gonset Super 6 (H&K). Transistorized B.F.O. for Mobile Use (H&K). Transistorized Power Supply (Chambers). Feedback. Transistor Mobile Converter (DeMaw). Transmitter Hunting on 75 Meters (Isaacs). Tubless Conversion for 75-Meter Mobile (H&K). Tuning the Heliwhip to Frequency (H&K). Two-Band Halo for V.H.F. Mobile. A (Tilton). Two-Tube Mobile Transmitter (Westrem). Using Film Reels as Capacitive Hats (H&K) Using the Gonset Super-Six Ahead of a Command Receiver (H&K).	60, 63, 59, 28, 64, 67, 36, 52, 41, 38, 64, 68, 11, 24, 69,	Mar. July Mar. Jan. Aug. Feb. Mar. Oet. June Apr. Dec. Sept. Dec. Feb. Apr.	Novel Sideband Selector System, A (Alvernaz). Pierson KE-93 Receiver, The (Rec. Equip.). Q Multiplier for RC-312 or BC-342. Receiver for the 50-Mc. Man, A (Brandt). Simple X Super' Receiver, The (Goodman). Simple 12-Volt Mobile Converter for 75 and 40 Mcters (H&K). Squelch Circuit for Hallierafters S-85 (H&K). Squelch Circuit for Hallierafters S-85 (H&K). Squelch Greut for Hallierafters S-85 (H&K). Transformerless Version of W3DM's T.R. Switch (H&K). Transistorized Keying Monitor With Speaker (Tipple). Transistorized Q Multiplier (Campbell) Transistorized Tunable Converter, A (H&K). Transistorized Mobile Converter (De Maw). T.R. Switches (H&K). Tubless Conversion for 75-Meter Mobile (H&K). Using the Gonset Super-Six Ahead of a Command Receiver (H&K).	19, 43, 68. 14, 11, 63, 67, 31. 44, 69, 26, 38, 69, 41, 51, 64,	May May Dec. July Dec. Mar. Apr. Apr. Apr. Aug. Feb. Mar. Jan. Jec. Oct. Sept.
"New Approach" to Mobile Converter Construction, Re (H&K) Reducing Noise in Transistorized Auto Receivers (H&K) Simple 12-Volt Mobile Converter for 75 and 40 Meters (H&K) Squelch System for the Gonset G-66 (H&K) Three-Phase Power Supply for Mobile Use (Jennings). Time Signals on the Gonset Super 6 (H&K) Transistorized B-F.O. for Mobile Use (H&K). Transistorized Power Supply (Chambers). Feedback. Transistor Mobile Converter (DeMaw). Transmitter Hunting on 75 Meters (Isaacs). Tubless Conversion for 75-Meter Mobile (H&K). Two-Band Halo for V.H.F. Mobile, A (Tilton). Two-Tuhe Mobile Transmitter (Westrem). Using Film Reels as Capacitive Hats (H&K). Using Film Reels as Capacitive Hats (H&K). Using the Gonset Super-Six Ahead of a Command Re-	60, 63, 59, 28, 64, 67, 36, 52, 41, 38, 64, 68, 11, 24, 69,	Mar. July Mar. Jan. Aug. Feb. Mar. Oct. June Apr. Dec. Sept. Feb.	Novel Sideband Selector System, A (Alvernax). Pierson KE-93 Receiver, The (Rec. Equip.)	19, 43, 68. 14, 11, 63, 67, 31. 44, 69, 26, 38, 69, 41, 51, 64,	May May Dec. July Dec. Mar. Apr. Apr. Aug. Feb. Mar. Jan. Dec. Oct. Sept.
"New Approach" to Mobile Converter Construction, Re (H&K) Reducing Noise in Transistorized Auto Receivers (H&K) Simple 12-Volt Mobile Converter for 75 and 40 Meters (H&K) Supelet System for the Gonset G-66 (H&K) Three-Phase Power Supply for Mobile Use (Jennings). Time Signals on the Gonset Super 6 (H&K) Transistorized B.F.O. for Mobile Use (H&K) Transistorized Power Supply (Chambers) Feedback Transistor Mobile Converter (DeMaw) Trausmitter Hunting on 75 Meters (Isaacs). Tubless Conversion for 75-Meter Mobile (H&K) Tuning the Heliwhip to Frequency (H&K) Two-Band Halo for V.H.F. Mobile, A (Tilton) Two-Tube Mobile Transmitter (Westrem) Using Film Reels as Capacitive Hats (H&K) Using the Gonset Super-Six Ahead of a Command Receiver (H&K). 100-Watt Transistor Mobile Power Unit (Karl).	60, 63, 59, 28, 64, 67, 36, 52, 41, 38, 64, 68, 11, 24, 69,	Mar. July Mar. Jan. Aug. Feb. Mar. Oct. June Apr. Dec. Sept. Dec. Feb. Apr. June	Novel Sideband Selector System, A (Alvernaz). Pierson KE-93 Receiver, The (Rec. Equip.)	19, 43, 68. 14, 11, 63, 67, 31. 44, 69, 26, 38, 69, 41, 51, 64,	May May Dec. July Dec. July Dec. Mar. Aug. Feb. Mar. Jan. Dec. Oct. Sept. Apr. Apr. May
"New Approach" to Mobile Converter Construction, Re (H&K) Reducing Noise in Transistorized Auto Receivers (H&K) Simple 12-Volt Mobile Converter for 75 and 40 Meters (H&K) Squelch System for the Gonset G-66 (H&K) Three-Phase Power Supply for Mobile Use (Jennings). Time Signals on the Gonset Super 6 (H&K) Transistorized B-F.O. for Mobile Use (H&K). Transistorized Power Supply (Chambers) Feedback. Transistor Mobile Converter (DeMaw). Transistor Mobile Converter (DeMaw). Transistor Mobile Transing Gonster Mobile (H&K) Truning the Heliwhip to Frequency (H&K) Two-Band Halo for V.H.F. Mobile, A (Tilton) Two-Tuhe Mobile Transmitter (Westrem). Using Film Reels as Capacitive Hats (H&K). Using the Gonset Super-Six Ahead of a Command Receiver (H&K). 100-Watt Transistor Mobile Power Unit (Karl). 6-Meter Hearsemobile, The (Weissbrodt).	60, 63, 59, 28, 64, 67, 36, 52, 41, 38, 64, 68, 11, 24, 69,	Mar. July Mar. Jan. Aug. Feb. Mar. Oct. June Apr. Dec. Sept. Dec. Feb. Apr. June	Novel Sideband Selector System, A (Alvernax). Pierson KE-93 Receiver, The (Rec. Equip.)	19, 43, 68, 14, 11, 63, 67, 31, 44, 69, 26, 38, 69, 41, 51, 64, 63, 77, 44,	May May Dec. July Dec. July Dec. Apr. Aug. Feb. Mar. Jan. Dec. Oct. Sept. Apr.
"New Approach" to Mobile Converter Construction, Re (H&K) Reducing Noise in Transistorized Auto Receivers (H&K) Simple 12-Volt Mobile Converter for 75 and 40 Meters (H&K). Squelch System for the Gonset G-66 (H&K). Three-Phase Power Supply for Mobile Use (Jennings). Time Signals on the Gonset Super 6 (H&K). Transistorized B.F.O. for Mobile Use (H&K). Transistorized Power Supply (Chambers). Feedback. Transistor Mobile Converter (DeMaw). Transistor Mobile Converter (DeMaw). Transistor Mobile Converter (Mak). Truningthe Heliwhip to Frequency (H&K). Two-Band Halo for V.H.F. Mobile, A (Tilton). Two-Tuhe Mobile Transmitter (Westrem). Using Film Reels as Capacitive Hats (H&K). Using the Gonset Super-Six Ahead of a Command Receiver (H&K). 100-Watt Transistor Mobile Power Unit (Karl). 6-Meter Hearsemobile, The (Weissbrodt).	60, 63, 59, 28, 64, 67, 36, 52, 41, 38, 64, 68, 11, 24, 69,	Mar. July Mar. Jan. Aug. Feb. Mar. Oct. June Apr. Dec. Sept. Dec. Feb. Apr. June	Novel Sideband Selector System, A (Alvernax). Pierson KE-93 Receiver, The (Rec. Equip.)	19, 43, 68, 14, 11, 63, 67, 31, 44, 69, 26, 38, 69, 41, 51, 64, 63, 77, 44,	May May Dec. July Dec. July Dec. Mar. Apr. Aug. Feb. Mar. Jan. Jec. Oct. Sept. Apr. May July
"New Approach" to Mobile Converter Construction, Re (H&K) Reducing Noise in Transistorized Auto Receivers (H&K) Simple 12-Volt Mobile Converter for 75 and 40 Meters (H&K) Squelch System for the Gonset G-66 (H&K) Three-Phase Power Supply for Mobile Use (Jennings). Time Signals on the Gonset Super 6 (H&K) Transistorized B-F.O. for Mobile Use (H&K). Transistorized Power Supply (Chambers) Feedback. Transistor Mobile Converter (DeMaw). Transistor Mobile Converter (DeMaw). Transistor Mobile Transing Gonster Mobile (H&K) Truning the Heliwhip to Frequency (H&K) Two-Band Halo for V.H.F. Mobile, A (Tilton) Two-Tuhe Mobile Transmitter (Westrem). Using Film Reels as Capacitive Hats (H&K). Using the Gonset Super-Six Ahead of a Command Receiver (H&K). 100-Watt Transistor Mobile Power Unit (Karl). 6-Meter Hearsemobile, The (Weissbrodt).	60, 63, 59, 28, 64, 67, 36, 52, 41, 38, 64, 68, 11, 24, 69,	Mar. July Mar. Jan. Aug. Feb. Mar. Oct. June Apr. Dec. Sept. Dec. Feb. Apr. June	Novel Sideband Selector System, A (Alvernax). Pierson KE-93 Receiver, The (Rec. Equip.)	19, 43, 68, 14, 11, 63, 67, 31, 44, 69, 26, 38, 69, 41, 51, 64, 63, 77, 44,	May May Dec. July Dec. July Dec. Mar. Apr. Apr. Apr. May Apr. May July
"New Approach" to Mobile Converter Construction, Re (H&K) Reducing Noise in Transistorized Auto Receivers (H&K) Simple 12-Volt Mobile Converter for 75 and 40 Meters (H&K) Squelch System for the Gonset G-66 (H&K) Three-Phase Power Supply for Mobile Use (Jennings). Time Signals on the Gonset Super 6 (H&K) Transistorized B.F.O. for Mobile Use (H&K) Transistorized Power Supply (Chambers) Feedback Transistor Mobile Converter (DeMaw) Transistor Mobile Converter (DeMaw) Transmitter Hunting on 75 Meters (Isaacs) Tubless Conversion for 75-Meter Mobile (H&K) Tuning the Heliwhip to Frequency (H&K) Two-Band Halo for V.H.F. Mobile, A (Tilton) Two-Tuhe Mobile Transmitter (Westrem) Using Film Reels as Capacitive Hats (H&K) Using the Gonset Super-Six Ahead of a Command Receiver (H&K) 100-Watt Transistor Mobile Power Unit (Karl) 6-Meter Hearsemobile, The (Weissbrodt) MODULATION (See Audio-Frequency Equipt. & Design) OPERATING PRACTICES	60, 63, 59, 28, 64, 67, 36, 52, 41, 38, 64, 69, 63, 36, 50,	Mar. July Mar. Jan. Aug. Feb. Feb. Mar. Oet. June Apr. Dec. Sept. Peb. Apr. June Feb.	Novel Sideband Selector System, A (Alvernax). Pierson KE-93 Receiver, The (Rec. Equip.)	19, 43, 68. 14, 63, 67. 31. 464, 69, 26, 38, 69, 1, 51, 64, 11, 31,	May May May Dec. July Dec. July Dec. Mar. Apr. Apr. Aug. Mar. Jan. Dec. Oct. Sept. Apr. May July July
"New Approach" to Mobile Converter Construction, Re (H&K) Reducing Noise in Transistorized Auto Receivers (H&K) Simple 12-Volt Mobile Converter for 75 and 40 Meters (H&K) Simple 12-Volt Mobile Converter for 75 and 40 Meters (H&K) Three-l'hase Power Supply for Mobile Use (Jennings). Time Signals on the Gonset Super 6 (H&K) Transistorized B.F.O. for Mobile Use (H&K) Transistorized Power Supply (Chambers) Feedback. Transistor Mobile Converter (DeMaw) Trausmitter Hunting on 75 Meters (Isaacs). Tubless Conversion for 75-Meter Mobile (H&K) Tuning the Heliwhip to Frequency (H&K) Two-Band Halo for V.H.F. Mobile, A (Tilton) Two-Tube Mobile Transmitter (Westrem) Using Film Reels as Capacitive Hats (H&K) Using the Gonset Super-Six Ahead of a Command Receiver (H&K) 100-Watt Transistor Mobile Power Unit (Karl) 6-Meter Hearsemobile, The (Weissbrodt) MODULATION (See Audio-Frequency Equipt. & Design) OPERATING PRACTICES "Anchoring" the J-38 Key (H&K)	60, 63, 59, 28, 64, 67, 36, 52, 41, 38, 64, 69, 63, 36, 50,	Mar. July Mar. Jan. Aug. Feb. Mar. Oct. June Apr. Dec. Sept. Dec. Feb. Apr. June	Novel Sideband Selector System, A (Alvernaz). Pierson KE-93 Receiver, The (Rec. Equip.)	19, 43, 68. 14, 11, 63, 67, 31, 44, 69, 26, 38, 69, 41, 51, 64, 11, 44, 11, 44,	May May May Dec. July Dec. July Dec. Mar. Apr. Aug. Feb. Mar. Jan. Dec. Oct. Sept. Apr. Apr. May July July July Oct.
"New Approach" to Mobile Converter Construction, Re (H&K) Reducing Noise in Transistorized Auto Receivers (H&K) Simple 12-Volt Mobile Converter for 75 and 40 Meters (H&K) Simple 12-Volt Mobile Converter for 75 and 40 Meters (H&K) Squelch System for the Gonset G-66 (H&K) Three-Phase Power Supply for Mobile Use (Jennings). Time Signals on the Gonset Super 6 (H&K) Transistorized B-F0. for Mobile Use (H&K) Transistorized Power Supply (Chambers) Feedback. Transistor Mobile Converter (DeMaw). Transmitter Hunting on 75 Meters (Isaacs). Tubless Conversion for 75-Meter Mobile (H&K). Tuning the Heliwhip to Frequency (H&K). Two-Band Halo for V.H.F. Mobile, A (Tilton). Two-Tube Mobile Transmitter (Westrem). Using Film Reels as Capacitive Hats (H&K). Using the Gonset Super-Six Ahead of a Command Receiver (H&K). 100-Watt Transistor Mobile Power Unit (Karl). 6-Meter Hearsemobile, The (Weissbrodt). MODULATION (See Audio-Frequency Equipt. & Design) OPERATING PRACTICES "Anchoring" the J-38 Key (H&K). Automatic "Timer" for the 10-Minute Station Break	60, 63, 59, 28, 64, 67, 36, 52, 41, 38, 64, 69, 63, 36, 50,	Mar. July Mar. Jan, Aug. Feb. Feb. Mar. Ott. June Apr. Dec. Sept. Dec. Feb. Apr. Apr. Apr. Apr. Apr. Apr. Apr. Apr	Novel Sideband Selector System, A (Alvernax). Pierson KE-93 Receiver, The (Rec. Equip.)	19, 43, 68, 14, 68, 67, 44, 69, 63, 77, 44, 11, 31, 44, 47,	May May May May Dec. July Dec. July Dec. Mar. Apr. Aug. Feb. Mar. Jan. Dec. Sept. Apr. Apr. May July July July July Oct. Oct.
"New Approach" to Mobile Converter Construction, Re (H&K) Reducing Noise in Transistorized Auto Receivers (H&K) Simple 12-Volt Mobile Converter for 75 and 40 Meters (H&K) Simple 12-Volt Mobile Converter for 75 and 40 Meters (H&K) Three-l'hase Power Supply for Mobile Use (Jennings). Time Signals on the Gonset Super 6 (H&K) Transistorized B.F.O. for Mobile Use (H&K) Transistorized Power Supply (Chambers) Feedback. Transistor Mobile Converter (DeMaw) Trausmitter Hunting on 75 Meters (Isaacs). Tubless Conversion for 75-Meter Mobile (H&K) Tuning the Heliwhip to Frequency (H&K) Two-Band Halo for V.H.F. Mobile, A (Tilton) Two-Tube Mobile Transmitter (Westrem) Using Film Reels as Capacitive Hats (H&K) Using the Gonset Super-Six Ahead of a Command Receiver (H&K) 100-Watt Transistor Mobile Power Unit (Karl) 6-Meter Hearsemobile, The (Weissbrodt) MODULATION (See Audio-Frequency Equipt. & Design) OPERATING PRACTICES "Anchoring" the J-38 Key (H&K)	60, 63, 59, 28, 64, 67, 36, 52, 38, 64, 69, 63, 36, 50,	Mar. July Mar. Jan. Aug. Feb. Feb. Mar. Oet. June Apr. Dec. Sept. Peb. Apr. June Feb.	Novel Sideband Selector System, A (Alvernax). Pierson KE-93 Receiver, The (Rec. Equip.)	19, 43, 68. 14, 63, 67. 344, 69, 26, 41, 51, 64, 63, 77, 44, 11, 31, 44, 7, 23,	May May May Dec. July Dec. July Dec. Mar. Apr. Apr. Apr. Apr. Apr. Apr. Apr. Ap
"New Approach" to Mobile Converter Construction, Re (H&K) Reducing Noise in Transistorized Auto Receivers (H&K) Simple 12-Volt Mobile Converter for 75 and 40 Meters (H&K). Squelch System for the Gonset G-66 (H&K). Three-Phase Power Supply for Mobile Use (Jennings). Time Signals on the Gonset Super 6 (H&K). Transistorized B.F.O. for Mobile Use (H&K). Transistorized Power Supply (Chambers). Feedback. Transistorized Power Supply (Chambers). Feedback. Transistor Mobile Converter (DeMaw). Transmitter Hunting on 75 Meters (Isaacs). Tubless Conversion for 75-Meter Mobile (H&K). Two-Band Halo for V.H.F. Mobile, A (Tilton). Two-Tube Mobile Transmitter (Westrem). Using Film Reels as Capacitive Hats (H&K). Using the Gonset Super-Six Ahead of a Command Receiver (H&K). 100-Watt Transistor Mobile Power Unit (Karl). 6-Meter Hearsemobile, The (Weissbrodt). MODULATION (See Audio-Frequency Equipt. & Design) OPERATING PRACTICES "Anchoring" the J-38 Key (H&K). Automatic "Timer" for the 10-Minute Station Break (H&K). Contest Operating (LeKashman). How to Top the CD Party! (Hippisley).	60, 63, 59, 28, 64, 67, 36, 52, 41, 24, 69, 63, 36, 50, 59, 59, 52, 54,	Mar. July Mar. Jan, Aug. Feb. Feb. Mar. Oct. June Feb. Apr. June Feb. Mar. Jan.	Novel Sideband Selector System, A (Alvernax). Pierson KE-93 Receiver, The (Rec. Equip.)	19, 43, 68, 14, 11, 63, 67, 38, 69, 41, 64, 63, 77, 44, 11, 31, 44, 47, 34, 44, 47, 34, 44,	May May May May Dec. July Dec. July Dec. Mar. Apr. Aug. Feb. Mar. Jan. Dec. Sept. Apr. Apr. May July July July July Oct. Oct.
"New Approach" to Mobile Converter Construction, Re (H&K) Reducing Noise in Transistorized Auto Receivers (H&K) Simple 12-Volt Mobile Converter for 75 and 40 Meters (H&K). Squelch System for the Gonset G-66 (H&K). Three-Phase Power Supply for Mobile Use (Jennings). Time Signals on the Gonset Super 6 (H&K). Transistorized B.F.O. for Mobile Use (H&K). Transistorized Power Supply (Chambers). Feedback. Transistor Mobile Converter (DeMaw). Transistor Mobile Converter (DeMaw). Transistor Mobile Converter (DeMaw). Transistor Mobile Transmitter (Mesk). Tuning the Heliwhip to Frequency (H&K). Two-Band Halo for V.H.F. Mobile, A (Tilton). Two-Band Halo for V.H.F. Mobile, A (Tilton). Two-Tuhe Mobile Transmitter (Westrem). Using Film Reels as Capacitive Hats (H&K). Using the Gonset Super-Six Ahead of a Command Reciver (H&K). 100-Watt Transistor Mobile Power Unit (Karl). 6-Meter Hearsemobile, The (Weissbrodt). MODULATION (See Audio-Frequency Equipt. & Design) OPERATING PRACTICES "Anchoring" the J-38 Key (H&K). Automatic "Timer" for the 10-Minute Station Break (H&K). Contest Operating (LeKashman). How to Top the CD Party! (Hippisley). Method for Scoring Hidden Transmitter Hunts, A	60, 63, 59, 28, 64, 67, 52, 41, 38, 64, 69, 63, 36, 50, 59, 59, 52, 54, 68, 68, 68, 68, 68, 68, 68, 68	Mar. July Mar. Jan. Aug. Feb. Feb. Mar. Oet. June Feb. Apr. June Feb. Mar. Jan. Sept. June Feb.	Novel Sideband Selector System, A (Alvernax). Pierson KE-93 Receiver, The (Rec. Equip.)	19, 43, 68, 44, 11, 63, 67, 31, 44, 69, 69, 61, 51, 64, 63, 77, 44, 47, 344, 47, 344, 41,	May May May Dec. July Dec. July Dec. Mar. Apr. Aug. Feb. Mar. Jan. Dec. Oct. Sept. Apr. May July July July July July July July Jul
"New Approach" to Mobile Converter Construction, Re (H&K) Reducing Noise in Transistorized Auto Receivers (H&K) Simple 12-Volt Mobile Converter for 75 and 40 Meters (H&K). Squelch System for the Gonset G-66 (H&K). Three-Phase Power Supply for Mobile Use (Jennings). Time Signals on the Gonset Super 6 (H&K). Transistorized B.F.O. for Mobile Use (H&K). Transistorized Power Supply (Chambers). Feedback. Transistorized Power Supply (Chambers). Feedback. Transistor Mobile Converter (DeMaw). Transmitter Hunting on 75 Meters (Isaacs). Tubless Conversion for 75-Meter Mobile (H&K). Two-Band Halo for V.H.F. Mobile, A (Tilton). Two-Tube Mobile Transmitter (Westrem). Using Film Reels as Capacitive Hats (H&K). Using the Gonset Super-Six Ahead of a Command Receiver (H&K). 100-Watt Transistor Mobile Power Unit (Karl). 6-Meter Hearsemobile, The (Weissbrodt). MODULATION (See Audio-Frequency Equipt. & Design) OPERATING PRACTICES "Anchoring" the J-38 Key (H&K). Automatic "Timer" for the 10-Minute Station Break (H&K). Contest Operating (LeKashman). How to Top the CD Party! (Hippisley).	60, 63, 59, 28, 64, 67, 52, 41, 38, 64, 69, 63, 36, 50, 59, 59, 52, 54, 68, 68, 68, 68, 68, 68, 68, 68	Mar. July Mar. Jan. Aug. Feb. Feb. Mar. Oet. June Feb. Apr. June Feb. Mar. Jan. Sept. June Feb.	Novel Sideband Selector System, A (Alvernax). Pierson KE-93 Receiver, The (Rec. Equip.)	19, 43, 68, 14, 11, 63, 67, 31, 44, 69, 26, 38, 69, 1, 51, 64, 11, 31, 44, 47, 23, 44, 47, 23, 44, 40,	May May May May Dec. July Dec. July Dec. Mar. Apr. Aug. Feb. Apr. Apr. Apr. Apr. Apr. Apr. Apr. Jan. Dec. Apr. Apr. July July July July July July July July

December 1958 239

Globe Sidebander DSB-100	40.	Dec.	Ten-Meter Transistorized Phone Transmitter (Gilbert)	90	Dec.
Gonset Communicator III, The		Mar.	Transistor Handitalky for Ten Meters, A (Von Wald)		Mar.
Gonset V.H.F. V.F.O., Model 3226		Sept.	Two-Tube Mobile Transmitter (Westrem)		
Hammarlund HQ-110, The		Aug.	Versatile 50-Mc. Transmitter, A (Tilton)		Dec.
Hammarlund HQ-160, The		Ort.	Viking Navigator, The (Prec. Equip.)	16,	Oct. May
Heath Mohawk Receiver Kit, The		Dec.	rand rangame, the tries esquiper	411,	way
Johnson Directional Coupler and Indicator		Nov.			
Johnson Thunderbolt, The		July	TRANSMITTING		
Johnson 250-39 T.R. Switch		Sept.			
Knight Receiver, The		Nov.	All-Purpose 813 Amplifier, An (Thomason)		Aug.
National NC-109 Receiver, The		Jan.	Capacitive Neutralizing Hint (H&K)		Mar.
National VFO-62, The	33.		Desk-Top 650-Watt Amplifier, A (Lomasney)		Sept.
P & H V.F.OMatic 8020, The		Mar.	DX-100 Keying (H&K)		Feb.
Pierson KE-93 Receiver, The		May	Flexible Transmitter-Receiver Frequency Control (Jones)		July
RME Model 4350A Receiver, The	44,	Sept.	Feedback		Sept.
Tecraft V.H.F. Converters, The	44.	Nov.	How To Tune Your Pi-Network Final (McCoy)		Febe
Viking Courier, The	45,	Aug.	Improved Control Circuits for the DX-35 (H&K)		Jun.
Viking Navigator, The	46,	May	Keep It Clean (H&K). Medium-Power R. F. Amplifier, A (Mix)		Dec.
			Method of Installing "Proxos," Another (H&K)		Feb.
REGULATIONS			Multiple Position Crystal Holder (H&K)		Aug.
ARRL Files on MM Proposal	***	May	Neutralizing Hints (H&K)		Mar.
Examination Schedule, 1958.	57,		Pi-Network Tank Design (Wulf)		May Sept.
FCC-IRAC Proposals.		June	Push-to-Talk for the Communicator I and II (H&K)		Dec.
Minor RACES Rules Change	56.		Reducing Key Clicks in Cathode Keyed Transmitters	٠,,	1760.
MM Expansion Proposed			(H&K)	52	Sept.
Portable Rules Changes	56,		Screen-Grid Protection With a Surplus Relay (H&K)		July
Portable Rules for Filing.	58,		Screen Protection (Tech. Topics)		Dec.
U.H.F. Changes		June	Simple Grid Current Indicator for Class AB Linear Am-	•	
WA2ABC de WV6DEF.		May	plifiers		Feb.
1800-2000 Kc. Changes	64,	June	Two Linear Amplifiers	22,	Mar.
1958 Exam Schedule		July	Variable Frequency Oscillator, A (Baldwin)	29,	Nov.
27-Mc. Band Deleted	78,	Oct.	VXO — A Variable Crystal Oscillator (Shall)	11,	Jan.
C a mer i imec			Wide Range Loading Capacitance Using Only Four Ca-		
SATELLITES			pacitors (H&K)		May
Amateur Satellite Reception and Recording (Dearborn)			80-Meter Loading Without Harmonics (McCov)		Aug.
(Tech. Corres.)	44,	Dec.	6146 Beam Power Tube, Longer Life for the (H&K)	71,	Nov.
C.A.P. Satellite Data	59,	Apr.			
Microlock	70,	May	V.H.F. & MICROWAVES		
Minitrack Station of the Sohio Moonbeam Group		Apr.			
Minitrack Systems	60,		Adjustment Procedures for V.H.F. Converters (Frye)	24,	
Observations Wanted on "Ghost Satellite"	67,	July	Directional Coupler for 144 Mc., A. Easy-To-Build 108 Mc. Converter, An (Campbell)	38,	Aug.
Opportunity for Amateur Participation in IGY Satellite Program, An	00	N. C	Gonset Communicator III, Notes on the (H&K)		Feb. Oct.
		Mar. Mar.	High-Level Mixer for 144-Mc. S.S.B.	74,	Sept.
Satellite Notes	10,	MINI.	High Power on 220 Mc. with the 4CX300A (Clark)		
	10,	Mar.	High Power on 220 Mc. with the 4CX300A (Clark)	17,	Apr.
SINGLE SIDEBAND	10,	Wat.	High Power on 220 Mc. with the 4CX300A (Clark) Improved V.H.F. Coil for Grid-Dip Meters (Newland) Improving Performance of Crystal-Controlled V.H.F.		Apr.
SINGLE SIDEBAND Balanced Modulator for the W1JEO Exciter, A (H&K)	77,	Oct.	High Power on 220 Mc. with the 4CX300A (Clark) Improved V.H.F. Coil for Grid-Dip Meters (Newland) Improving Performance of Crystal-Controlled V.H.F. Converters (Tilton)	17, 36,	Apr.
SINGLE SIDEBAND Balanced Modulator for the W1JEO Exciter, A (H&K) BC-221 as a Carrier Injection Generator for S.S.B. (H&K)	77, 59,	Oct. Mar.	High Power on 220 Mc. with the 4CX300A (Clark). Improved V.H.F. Coil for Grid-Dip Meters (Newland). Improving Performance of Crystal-Controlled V.H.F. Converters (Tilton). Improving the "Club-Saver" Two-Meter Portable	17, 36,	Apr. Apr.
SINGLE SIDEBAND Balanced Modulator for the WIJEO Exciter, A (H&K) BC-221 as a Carrier Injection Generator for S.S.B. (H&K) Cheap and Easy Sideband, 1958	77, 59, 28,	Oct. Mar. May	High Power on 220 Mc. with the 4CX300A (Clark). Improved V.H.F. Coil for Grid-Dip Meters (Newland) Improving Performance of Crystal-Controlled V.H.F. Converters (Tilton). Improving the "Club-Saver" Two-Meter Portable (Frieders)	17, 36, 27,	Apr. Apr.
SINGLE SIDEBAND Balanced Modulator for the W1JEO Exciter, A (H&K) BC-221 as a Carrier Injection Generator for S.S.B. (H&K) Cheap and Easy Sideband, 1958 Some Experiences With	77, 59, 28, 22,	Oct. Mar. May Jan.	High Power on 220 Mc. with the 4CX300A (Clark). Improved V.H.F. Coil for Grid-Dip Meters (Newland). Improving Performance of Crystal-Controlled V.H.F. Converters (Tilton). Improving the "Club-Saver" Two-Meter Portable (Frieders). Let's Go Microwave (Bredon).	17, 36, 27, 21, 11,	Apr. Apr. Feb. May June
SINGLE SIDEBAND Balanced Modulator for the W1JEO Exciter, A (H&K) BC-221 as a Carrier Injection Generator for S.S.B. (H&K) Cheap and Easy Sideband, 1958 Some Experiences With Cheap and Easy Sideband (Kelly) (Tech. Corres.)	77, 59, 28, 22, 21,	Oct. Mar. May Jan. Sept.	High Power on 220 Mc. with the 4CX300A (Clark). Improved V.H.F. Coil for Grid-Dip Meters (Newland). Improving Performance of Crystal-Controlled V.H.F. Converters (Tilton). Improving the "Club-Saver" Two-Meter Portable (Frieders). Let's Go Microwave (Bredon). Modifying the Viking Adventurer for 50 Mr. (Brogdon).	17, 36, 27, 21, 11,	Apr. Apr. Feb. May
SINGLE SIDEBAND Balanced Modulator for the WIJEO Exciter, A (H&K). BC-221 as a Carrier Injection Generator for S.S.B. (H&K) Cheap and Easy Sideband, 1958. Some Experiences With. Cheap and Easy Sideband (Kelly) (Tech. Corres.). Choosing Capacitors (Geiser).	77, 59, 28, 22, 21, 22,	Oct. Mar. May Jan. Sept. July	High Power on 220 Mc. with the 4CX300A (Clark). Improved V.H.F. Coil for Grid-Dip Meters (Newland). Improving Performance of Crystal-Controlled V.H.F. Converters (Tilton). Improving the "Club-Saver" Two-Meter Portable (Frieders). Let's Go Microwave (Bredon). Modifying the Viking Adventurer for 50 Mc. (Brogdon). New Thresholds in V.H.F. and U.H.F. Reception	17, 36, 27, 21, 11, 22,	Apr. Apr. Feb. May June Sept.
SINGLE SIDEBAND Balanced Modulator for the WIJEO Exciter, A (H&K) BC-221 as a Carrier Injection Generator for S.S.B. (H&K) Cheap and Easy Sideband, 1958 Some Experiences With. Cheap and Easy Sideband (Kelly) (Tech. Corres.). Choosing Capacitors (Geiser). High-Level Mixer for 144-Mc, S.S.B.	77, 59, 28, 22, 21, 22, 30,	Oct. Mar. May Jan. Sept. July Sept.	High Power on 220 Mc. with the 4CX300A (Clark). Improved V.H.F. Coil for Grid-Dip Meters (Newland). Improving Performance of Crystal-Controlled V.H.F. Converters (Tilton). Improving the "Club-Saver" Two-Meter Portable (Frieders). Let's Go Microwave (Bredon). Modifying the Viking Adventurer for 50 Mr. (Brogdon). New Thresholds in V.H.F. and U.H.F. Reception (Bateman, Bain).	17, 36, 27, 21, 11, 22, 30,	Apr. Apr. Feb. May June Sept. Dec.
SINGLE SIDEBAND Balanced Modulator for the W1JEO Exciter, A (H&K). BC-221 as a Carrier Injection Generator for S.S.B. (H&K) Cheap and Easy Sideband, 1958. Some Experiences With. Cheap and Easy Sideband (Kelly) (Tech. Corres.). Choosing Capacitors (Geiser). High-Level Mixer for 144-Mc, S.S.B. Novel Sideband Selector System, A (Alvernaz).	77, 59, 28, 22, 21, 22, 30, 19,	Oct. Mar. May Jan. Sept. July Sept. May	High Power on 220 Mc. with the 4CX300A (Clark). Improved V.H.F. Coil for Grid-Dip Meters (Newland). Improving Performance of Crystal-Controlled V.H.F. Converters (Tilton). Improving the "Club-Saver" Two-Meter Portable (Frieders). Let's Go Microwave (Bredon). Modifying the Viking Adventurer for 50 Mc. (Brogdon). New Thresholds in V.H.F. and U.H.F. Reception (Bateman, Bain). Obstacle Gain Techniques for 50 Mc. and Higher (Craig).	17, 36, 27, 21, 11, 22, 30, 18,	Apr. Apr. Feb. May June Sept. Dec. Mar.
SINGLE SIDEBAND Balanced Modulator for the WIJEO Exciter, A (H&K). BC-221 as a Carrier Injection Generator for S.S.B. (H&K) Cheap and Easy Sideband, 1958. Some Experiences With. Cheap and Easy Sideband (Kelly) (Tech. Corres.). Choosing Capacitors (Geiser). High-Level Mixer for 144-Mc. S.S.B. Novel Sideband Selector System, A (Alvernaz). Sideband Package, A (Bizler).	77, 59, 28, 22, 21, 22, 30, 19,	Oct. Mar. May Jan. Sept. July Sept.	High Power on 220 Mc. with the 4CX300A (Clark). Improved V.H.F. Coil for Grid-Dip Meters (Newland). Improving Performance of Crystal-Controlled V.H.F. Converters (Tilton). Improving the "Club-Saver" Two-Meter Portable (Frieders). Let's Go Microwave (Bredon). Modifying the Viking Adventurer for 50 Mc. (Brogdon). New Thresholds in V.H.F. and U.H.F. Reception (Bateman, Bain). Obstacle Gain Techniques for 50 Mc. and Higher (Craig). Push-to-Talk for the Communicator I and II (H&K).	17, 36, 27, 21, 11, 22, 30, 18, 71,	Apr. Apr. Feb. May June Sept. Dec. Mar. Dec.
SINGLE SIDEBAND Balanced Modulator for the W1JEO Exciter, A (H&K). BC-221 as a Carrier Injection Generator for S.S.B. (H&K) Cheap and Easy Sideband, 1958. Some Experiences With. Cheap and Easy Sideband (Kelly) (Tech. Corres.). Choosing Capacitors (Geiser). High-Level Mixer for 144-Mc, S.S.B. Novel Sideband Selector System, A (Alvernaz).	77, 59, 28, 22, 21, 22, 30, 19, 24,	Oct. Mar. May Jan. Sept. July Sept. May	High Power on 220 Mc. with the 4CX300A (Clark). Improved V.H.F. Coil for Grid-Dip Meters (Newland). Improving Performance of Crystal-Controlled V.H.F. Converters (Tilton). Improving the "Club-Saver" Two-Meter Portable (Frieders). Let's Go Microwave (Bredon). Modifying the Viking Adventurer for 50 Mr. (Brogdon). New Thresholds in V.H.F. and U.H.F. Reception (Bateman, Bain). Obstacle Gain Techniques for 50 Mr. and Higher (Craig). Push-to-Talk for the Communicator I and II (H&K). Receiver for the 50-Mc. Man, A (Brandt).	17, 36, 27, 21, 11, 22, 30, 18, 71, 14,	Apr. Apr. Feb. May June Sept. Dec. Mar. Dec. July
SINGLE SIDEBAND Balanced Modulator for the WIJEO Exciter, A (H&K). BC-221 as a Carrier Injection Generator for S.S.B. (H&K) Cheap and Easy Sideband, 1958. Some Experiences With. Cheap and Easy Sideband (Kelly) (Tech. Corres.). Choosing Capacitors (Geiser). High-Level Mixer for 144-Mc, S.S.B. Novel Sideband Selector System, A (Alvernaz). Sideband Package, A (Bigler) Simple grid Current Indicator for Class AB Linear Am-	77, 59, 28, 22, 21, 22, 30, 19, 24,	Oct. Mar. May Jan. Sept. July Sept. May June	High Power on 220 Mc. with the 4CX300A (Clark). Improved V.H.F. Coil for Grid-Dip Meters (Newland). Improving Performance of Crystal-Controlled V.H.F. Converters (Tilton). Improving the "Club-Saver" Two-Meter Portable (Frieders). Let's Go Microwave (Bredon). Modifying the Viking Adventurer for 50 Mr. (Brogdon). New Thresholds in V.H.F. and U.H.F. Reception (Bateman, Bain). Obstacle Gain Techniques for 50 Mc. and Higher (Craig). Push-to-Talk for the Communicator I and II (H&K). Receiver for the 50-Mc. Man, A (Brandt). Sporadic-E Skip on 200 Mc.? (Cooper).	17, 36, 27, 21, 11, 22, 30, 18, 71, 14, 33,	Apr. Apr. Feb. May June Sept. Dec. Mar. Dec. July Nov.
SINGLE SIDEBAND Balanced Modulator for the WIJEO Exciter, A (H&K). BC-221 as a Carrier Injection Generator for S.S.B. (H&K) Cheap and Easy Sideband, 1958. Some Experiences With. Cheap and Easy Sideband (Kelly) (Tech. Corres.). Choosing Capacitors (Geiser). High-Level Mixer for 144-Mc, S.S.B. Novel Sideband Selector System, A (Alvernaz). Sideband Package, A (Bigler) Simple grid Current Indicator for Class AB Linear Amplifiers (H&K).	77, 59, 28, 22, 21, 22, 30, 19, 24,	Oct. Mar. May Jan. Sept. July Sept. May June	High Power on 220 Mc. with the 4CX300A (Clark). Improved V.H.F. Coil for Grid-Dip Meters (Newland) Improving Performance of Crystal-Controlled V.H.F. Converters (Tilton). Improving the "Club-Saver" Two-Meter Portable (Frieders). Let's Go Microwave (Bredon). Modifying the Viking Adventurer for 50 Mr. (Brogdon). New Thresholds in V.H.F. and U.H.F. Reception (Bateman, Bain). Obstacle Gain Techniques for 50 Mc. and Higher (Craig). Push-to-Talk for the Communicator I and II (H&K). Receiver for the 50-Mc. Man, A (Brandt). Sporadic-E Skip on 200 Mc.? (Cooper). "Tee" Trap for V.H.F., A (H&K). Two-Band Halo for V.H.F., Mobile, A (Tilton).	17, 36, 27, 21, 11, 22, 30, 18, 71, 14, 33, 60.	Apr. Apr. Feb. May June Sept. Dec. Mar. Dec. July Nov. Mar.
SINGLE SIDEBAND Balanced Modulator for the WIJEO Exciter, A (H&K). BC-221 as a Carrier Injection Generator for S.S.B. (H&K) Cheap and Easy Sideband, 1958. Some Experiences With. Cheap and Easy Sideband (Kelly) (Tech. Corres.). Choosing Capacitors (Geiser). High-Level Mixer for 144-Mc, S.S.B. Novel Sideband Selector System, A (Alvernaz). Sideband Package, A (Bigler) Simple grid Current Indicator for Class AB Linear Amplifiers (H&K). S.S.B. Reception With the Universal Service Product Detector and Collins 75-A3, Re. (H&K).	77, 59, 28, 22, 21, 22, 30, 19, 24,	Oct. Mar. May Jan. Sept. July Sept. May June Feb.	High Power on 220 Mc. with the 4CX300A (Clark). Improved V.H.F. Coil for Grid-Dip Meters (Newland). Improving Performance of Crystal-Controlled V.H.F. Converters (Tilton). Improving the "Club-Saver" Two-Meter Portable (Frieders). Let's Go Microwave (Bredon). Modifying the Viking Adventurer for 50 Mr. (Brogdon). New Thresholds in V.H.F. and U.H.F. Reception (Bateman, Bain). Obstacle Gain Techniques for 50 Mc. and Higher (Craig). Push-to-Talk for the Communicator I and II (H&K). Receiver for the 50-Mc. Man, A (Brandt). Sporadic-E Skip on 200 Mc.? (Cooper). "Tee" Trap for V.H.F. A (H&K). Two-Band Halo for V.H.F. Mobile, A (Tilton). Two-Meter Ground Plane (H&K).	17, 36, 27, 11, 22, 30, 18, 71, 14, 33, 60, 11,	Apr. Apr. Feb. May June Sept. Dec. Mar. Dec. July Nov.
SINGLE SIDEBAND Balanced Modulator for the WIJEO Exciter, A (H&K). BC-221 as a Carrier Injection Generator for S.S.B. (H&K) Cheap and Easy Sideband, 1958. Some Experiences With. Cheap and Easy Sideband (Kelly) (Tech. Corres.). Choosing Capacitors (Geiser). High-Level Mixer for 144-Me. S.S.B. Novel Sideband Selector System, A (Alvernaz). Sideband Package, A (Bigler). Simple grid Current Indicator for Class AB Linear Amplifiers (H&K). S.S.B. Reception With the Universal Service Product	77, 59, 28, 22, 21, 22, 30, 19, 24,	Oct. Mar. May Jan. Sept. July Sept. May June Feb.	High Power on 220 Mc. with the 4CX300A (Clark). Improved V.H.F. Coil for Grid-Dip Meters (Newland). Improving Performance of Crystal-Controlled V.H.F. ('onverters (Tilton). Improving the "Club-Saver" Two-Meter Portable (Frieders). Let's Go Microwave (Bredon). Modifying the Viking Adventurer for 50 Mc. (Brogdon). New Thresholds in V.H.F. and U.H.F. Reception (Bateman, Bain). Obstacle Gain Techniques for 50 Mc. and Higher (Craig). Push-to-Talk for the Communicator I and II (H&K). Receiver for the 50-Mc. Man, A (Brandt). Sporadic-E Skip on 200 Mc.? (Cooper). "Tee" Trap for V.H.F., A (H&K). Two-Band Halo for V.H.F. Mobile, A (Tilton). Two-Meter Ground Plane (H&K). "Umbrella for Two": Novel Ground-Plane Antenna for	17, 36, 27, 21, 11, 22, 30, 18, 71, 14, 33, 60, 11, 68,	Apr. Apr. Feb. May June Sept. Dec. Mar. Dec. July Nov. Mar. Sept. Dec.
SINGLE SIDEBAND Balanced Modulator for the WIJEO Exciter, A (H&K). BC-221 as a Carrier Injection Generator for S.S.B. (H&K) Cheap and Easy Sideband, 1958. Some Experiences With. Cheap and Easy Sideband (Kelly) (Tech. Corres.). Choosing Capacitors (Geiser). High-Level Mixer for 144-Mc, S.S.B. Novel Sideband Selector System, A (Alvernaz). Sideband Package, A (Bigler). Simple grid Current Indicator for Class AB Linear Amplifiers (H&K). S.S.B. Reception With the Universal Service Product Detector and Collins 75-A3, Re. (H&K).	77, 59, 28, 22, 21, 22, 30, 19, 24, 67,	Oct. Mar. May Jan. Sept. July Sept. May June Feb.	High Power on 220 Mc. with the 4CX300A (Clark). Improved V.H.F. Coil for Grid-Dip Meters (Newland) Improving Performance of Crystal-Controlled V.H.F. Convertors (Tilton). Improving the "Club-Saver" Two-Meter Portable (Frieders). Let's Go Microwave (Bredon). Modifying the Viking Adventurer for 50 Mr. (Brogdon). New Thresholds in V.H.F. and U.H.F. Reception (Bateman, Bain). Obstacle Gain Techniques for 50 Mc. and Higher (Craig). Push-to-Talk for the Communicator I and II (H&K). Receiver for the 50-Mc. Man, A (Brandt). Sporadic-E Skip on 200 Mc.? (Cooper). "Tee" Trap for V.H.F. A (H&K). Two-Band Halo for V.H.F. Mobile, A (Tilton). Two-Meter Ground Plane (H&K). "Umbrella for Two": Novel Ground-Plane Antenna for 144 Mc. (H&K).	17, 36, 27, 21, 11, 22, 30, 18, 71, 14, 33, 60, 11, 68, 61,	Apr. Apr. Feb. May June Sept. Dec. Mar. Dec. July Nov. Mar. Sept. Dec. Aug.
SINGLE SIDEBAND Balanced Modulator for the WIJEO Exciter, A (H&K). BC-221 as a Carrier Injection Generator for S.S.B. (H&K) Cheap and Easy Sideband, 1958. Some Experiences With. Cheap and Easy Sideband (Kelly) (Tech. Corres.). Choosing Capacitors (Geiser). High-Level Mixer for 144-Me. S.S.B. Novel Sideband Selector System, A (Alvernaz). Sideband Package, A (Bigler). Simple grid Current Indicator for Class AB Linear Amplifiers (H&K). S.S.B. Reception With the Universal Service Product Detector and Collins 75-A3, Re. (H&K). TRANSISTORS Checking Transistors (Priebe).	77, 59, 28, 22, 21, 22, 30, 19, 24,	Oct. Mar. May Jan. Sept. July Sept. May June Feb.	High Power on 220 Mc. with the 4CX300A (Clark). Improved V.H.F. Coil for Grid-Dip Meters (Newland). Improving Performance of Crystal-Controlled V.H.F. Converters (Tilton). Improving the "Club-Saver" Two-Meter Portable (Frieders). Let's Go Microwave (Bredon). Modifying the Viking Adventurer for 50 Mr. (Brogdon). New Thresholds in V.H.F. and U.H.F. Reception (Bateman, Bain). Obstacle Gain Techniques for 50 Mr. and Higher (Craig). Push-to-Talk for the Communicator I and II (H&K). Receiver for the 50-Mc. Man, A (Brandt). Sporadie-E Skip on 200 Mc.? (Cooper). "Tee" Trap for V.H.F., A (H&K). Two-Band Halo for V.H.F. (H&K). Two-Meter Ground Plane (H&K). "Umbrella for Two": Novel Ground-Plane Antenna for 144 Mc. (H&K). Using TV Signals in V.H.F. Propagation Studies (Graf).	17, 36, 27, 21, 11, 22, 30, 18, 71, 14, 33, 60, 11, 68, 61, 22,	Apr. Apr. Feb. May June Sept. Dec. Mar. Dec. July Nov. Mar. Sept. Dec. Aug. Feb.
SINGLE SIDEBAND Balanced Modulator for the WIJEO Exciter, A (H&K). BC-221 as a Carrier Injection Generator for S.S.B. (H&K) Cheap and Easy Sideband, 1958. Some Experiences With. Cheap and Easy Sideband (Kelly) (Tech. Corres.). Choosing Capacitors (Geiser). High-Level Mixer for 144-Mc. S.S.B. Novel Sideband Selector System, A (Alvernaz). Sideband Package, A (Bizler). Simple grid Current Indicator for Class AB Linear Amplifiers (H&K). S.S.B. Reception With the Universal Service Product Detector and Collins 75-A3, Re. (H&K). TRANSISTORS Checking Transistors (Priebe). High-Power Transistorized Mobile Power Supply (John-	77, 59, 28, 22, 21, 22, 30, 19, 24, 67, 62,	Oct. Mar. May Jan. Sept. July Sept. May June Feb. Apr.	High Power on 220 Mc. with the 4CX300A (Clark). Improved V.H.F. Coil for Grid-Dip Meters (Newland). Improving Performance of Crystal-Controlled V.H.F. Converters (Tilton). Improving the "Club-Saver" Two-Meter Portable (Frieders). Let's Go Microwave (Bredon). Modifying the Viking Adventurer for 50 Mc. (Brogdon). New Thresholds in V.H.F. and U.H.F. Reception (Bateman, Bain). Obstacle Gain Techniques for 50 Mc. and Higher (Craig). Push-to-Talk for the Communicator I and II (H&K). Receiver for the 50-Mc. Man, A (Brandt). Sporadie-E Skip on 200 Mc.? (Cooper). "Tee" Trap for V.H.F., A (H&K). Two-Band Halo for V.H.F. Mobile, A (Tilton). Two-Meter Ground Plane (H&K). "Umbrella for Two": Novel Ground-Plane Antenna for 144 Mc. (H&K). Using TV Signals in V.H.F. Propagation Studies (Graf). Versatile 50-Mc. Transmitter, A (Tilton).	17, 36, 27, 21, 11, 22, 30, 18, 71, 14, 33, 60, 11, 68, 61, 22, 16,	Apr. Apr. Feb. May June Sept. Dec. Mar. Dec. July Nov. Mar. Sept. Dec. Aug. Feb. Oct.
SINGLE SIDEBAND Balanced Modulator for the WIJEO Exciter, A (H&K). BC-221 as a Carrier Injection Generator for S.S.B. (H&K) Cheap and Easy Sideband, 1958. Some Experiences With. Cheap and Easy Sideband (Kelly) (Tech. Corres.). Choosing Capacitors (Geiser). High-Level Mixer for 144-Me. S.S.B. Novel Sideband Selector System, A (Alvernaz). Sideband Package, A (Bigler). Simple grid Current Indicator for Class AB Linear Amplifiers (H&K). S.S.B. Reception With the Universal Service Product Detector and Collins 75-A3, Re. (H&K). TRANSISTORS Checking Transistors (Priebe). High-Power Transistorized Mobile Power Supply (Johnson). Ten-Meter Transistorized Phone Transmitter (Gilbert).	77, 59, 28, 22, 21, 22, 30, 19, 24, 67, 62,	Oct. Mar. May Jan. Sept. July Sept. May June Feb. Apr. Apr.	High Power on 220 Mc. with the 4CX300A (Clark). Improved V.H.F. Coil for Grid-Dip Meters (Newland) Improving Performance of Crystal-Controlled V.H.F. Converters (Tilton). Improving the "Club-Saver" Two-Meter Portable (Frieders). Let's Go Microwave (Bredon). Modifying the Viking Adventurer for 50 Mr. (Brogdon). New Thresholds in V.H.F. and U.H.F. Reception (Bateman, Bain). Obstacle Gain Techniques for 50 Mc. and Higher (Craig). Push-to-Talk for the Communicator I and II (H&K). Receiver for the 50-Mc. Man, A (Brandt). Sporadic-E Skip on 200 Mc.? (Cooper). "Tee" Trap for V.H.F. A (H&K). Two-Band Halo for V.H.F. Mobile, A (Tilton). Two-Meter Ground Plane (H&K). "Umbrella for Two": Novel Ground-Plane Antenna for 144 Mc. (H&K). Using TV Signals in V.H.F. Propagation Studies (Graf). Versatile 50-Mc. Transmitter, A (Tilton) V.H.F. Crystal Oscillator (H&K).	17, 36, 27, 21, 11, 22, 30, 18, 71, 14, 33, 60, 11, 68, 61, 72, 72,	Apr. Apr. Feb. May June Sept. Dec. Mar. Dec. July Nov. Mar. Sept. Dec. Aug. Feb. Oct. Nov.
SINGLE SIDEBAND Balanced Modulator for the WIJEO Exciter, A (H&K). BC-221 as a Carrier Injection Generator for S.S.B. (H&K) Cheap and Easy Sideband, 1958. Some Experiences With. Cheap and Easy Sideband (Kelly) (Tech. Corres.). Choosing Capacitors (Geiser). High-Level Mixer for 144-Mc. S.S.B. Novel Sideband Selector System, A (Alvernaz). Sideband Package, A (Bigler). Simple grid Current Indicator for Class AB Linear Amplifiers (H&K). S.S.B. Reception With the Universal Service Product Detector and Collins 75-A3, Re. (H&K). TRANSISTORS Checking Transistors (Priebe). High-Power Transistorized Mobile Power Supply (Johnson) Ten-Meter Transistorized Phone Transmitter (Gilbert). "Transimatic"—A Transistorized Automatic Kever.	77, 59, 28, 22, 21, 22, 30, 19, 24, 67, 62,	Oct. Mar. May Jan. Sept. July Sept. May June Feb. Apr.	High Power on 220 Mc. with the 4CX300A (Clark). Improved V.H.F. Coil for Grid-Dip Meters (Newland). Improving Performance of Crystal-Controlled V.H.F. Converters (Tilton). Improving the "Club-Saver" Two-Meter Portable (Frieders). Let's Go Microwave (Bredon). Modifying the Viking Adventurer for 50 Mc. (Brogdon). New Thresholds in V.H.F. and U.H.F. Reception (Bateman, Bain). Obstacle Gain Techniques for 50 Mc. and Higher (Craig). Push-to-Talk for the Communicator I and II (H&K). Receiver for the 50-Mc. Man. A (Brandt). Sporadic-E Skip on 200 Mc.? (Cooper). "Tee" Trap for V.H.F. A (H&K). "Two-Band Halo for V.H.F. Mobile, A (Tilton). Two-Meter Ground Plane (H&K). "Umbrella for Two": Novel Ground-Plane Antenna for 144 Mc. (H&K). Using TV Signals in V.H.F. Propagation Studies (Graf). Versatile 50-Mc. Transmitter. A (Tilton). V.H.F. Crystal Oscillator (H&K). Working Ionospheric Scatter on 50 Mc. (Taylor).	17, 36, 27, 21, 11, 22, 30, 18, 71, 14, 33, 60, 11, 68, 61, 72, 28,	Apr. Apr. Apr. Feb. May June Sept. Dec. Mar. Dec. July Nov. Mar. Sept. Dec. Aug. Feb. Oct. Nov. Dec.
SINGLE SIDEBAND Balanced Modulator for the WIJEO Exciter, A (H&K). BC-221 as a Carrier Injection Generator for S.B. (H&K) Cheap and Easy Sideband, 1958. Some Experiences With. Cheap and Easy Sideband (Kelly) (Tech. Corres.). Choosing Capacitors (Geiser). High-Level Mixer for 144-Mc. S.S.B. Novel Sideband Selector System, A (Alvernaz). Sideband Package, A (Bigler). Simple grid Current Indicator for Class AB Linear Amplifiers (H&K). S.S.B. Reception With the Universal Service Product Detector and Collins 75-A3, Rc. (H&K). TRANSISTORS Checking Transistors (Priebe). High-Power Transistorized Mobile Power Supply (Johnson). Ten-Meter Transistorized Phone Transmitter (Gilbert). "Transimatic" — A Transistorized Automatic Keyer, The (Coale).	77, 59, 28, 22, 21, 22, 30, 19, 24, 67. 62,	Oct. Mar. May Jan. Sept. July Sept. May June Feb. Apr. Apr.	High Power on 220 Mc. with the 4CX300A (Clark). Improved V.H.F. Coil for Grid-Dip Meters (Newland). Improving Performance of Crystal-Controlled V.H.F. Converters (Tilton). Improving the "Club-Saver" Two-Meter Portable (Frieders). Let's Go Microwave (Bredon). Modifying the Viking Adventurer for 50 Mc. (Brogdon). New Thresholds in V.H.F. and U.H.F. Reception (Bateman, Bain). Obstacle Gain Techniques for 50 Mc. and Higher (Craig). Push-to-Talk for the Communicator I and II (H&K). Receiver for the 50-Mc. Man, A (Brandt). Sporadic-E Skip on 200 Mc.? (Cooper). "Tee" Trap for V.H.F., A (H&K). Two-Band Halo for V.H.F. Mobile, A (Tilton). Two-Meter Ground Plane (H&K). "Umbrella for Two": Novel Ground-Plane Antenna for 144 Mc. (H&K). Versatile 50-Mc. Transmitter, A (Tilton). V.H.F. Crystal Oscillator (H&K). Working Ionospherie Scatter on 50 Mc. (Taylor). 6-Meter Hearsemobile, The (Weissbrodt).	17, 36, 27, 21, 11, 22, 30, 18, 71, 14, 33, 60, 11, 68, 61, 72, 28,	Apr. Apr. Feb. May June Sept. Dec. Mar. Dec. July Nov. Mar. Sept. Dec. Aug. Feb. Oct. Nov.
SINGLE SIDEBAND Balanced Modulator for the WIJEO Exciter, A (H&K). BC-221 as a Carrier Injection Generator for S.S.B. (H&K) Cheap and Easy Sideband, 1958. Some Experiences With. Cheap and Easy Sideband (Kelly) (Tech. Corres.). Choosing Capacitors (Geiser). High-Level Mixer for 144-Me. S.S.B. Novel Sideband Selector System, A (Alvernaz). Sideband Package, A (Bigler). Simple grid Current Indicator for Class AB Linear Amplifiers (H&K). S.S.B. Reception With the Universal Service Product Detector and Collins 75-A3, Re. (H&K). TRANSISTORS Checking Transistors (Priebe). High-Power Transistorized Mobile Power Supply (Johnson). Ten-Meter Transistorized Phone Transmitter (Gilbert). "Transimatic" — A Transistorized Automatic Keyer, The (Coale). Transistorized Frequency Marker (Johnson).	77, 59, 28, 22, 21, 22, 30, 19, 24, 67. 62, 20, 11, 36, 37, 16,	Oct. Mar. May Jan. Sept. July Sept. May June Feb. Apr. Apr. Apr. Feb.	High Power on 220 Mc. with the 4CX300A (Clark). Improved V.H.F. Coil for Grid-Dip Meters (Newland) Improving Performance of Crystal-Controlled V.H.F. Converters (Tilton). Improving the "Club-Saver" Two-Meter Portable (Frieders). Let's Go Microwave (Bredon). Modifying the Viking Adventurer for 50 Mr. (Brogdon). New Thresholds in V.H.F. and U.H.F. Reception (Bateman, Bain). Obstacle Gain Techniques for 50 Mc. and Higher (Craig). Push-to-Talk for the Communicator I and II (H&K). Receiver for the 50-Mc. Man, A (Brandt). Sporadic-E Skip on 200 Mc.? (Cooper). "Tee" Trap for V.H.F. A (H&K). Two-Band Halo for V.H.F. Mobile, A (Tilton). Two-Meter Ground Plane (H&K). "Umbrella for Two": Novel Ground-Plane Antenna for 144 Mc. (H&K). Using TV Signals in V.H.F. Propagation Studies (Graf). Versatile 50-Mc. Transmitter, A (Tilton) V.H.F. Crystal Oscillator (H&K). Working Ionospheric Scatter on 50 Mc. (Taylor). 6-Meter Hearsemobile, The (Weissbrodt). 50-Mc. Station for the Beginner (McCoy)	17, 36, 27, 21, 11, 22, 30, 18, 71, 14, 33, 60, 11, 68, 61, 72, 28, 50,	Apr. Apr. Apr. Feb. May June Sept. Dec. Mar. Dec. July Nov. Mar. Sept. Dec. Aug. Feb. Nov. Dec. Feb.
SINGLE SIDEBAND Balanced Modulator for the WIJEO Exciter, A (H&K). BC-221 as a Carrier Injection Generator for S.S.B. (H&K) Cheap and Easy Sideband, 1958. Some Experiences With. Cheap and Easy Sideband (Kelly) (Tech. Corres.). Choosing Capacitors (Geiser). High-Level Mixer for 144-Mc. S.S.B. Novel Sideband Selector System, A (Alvernaz). Sideband Package, A (Bizler). Simple grid Current Indicator for Class AB Linear Amplifiers (H&K). S.S.B. Reception With the Universal Service Product Detector and Collins 75-A3, Re. (H&K). TRANSISTORS Checking Transistors (Priebe). High-Power Transistorized Mobile Power Supply (Johnson). Ten-Meter Transistorized Phone Transmitter (Gilbert). "Transimatic"—A Transistorized Automatic Keyer, The (Coale). Transistorized Grid-Dip Meter, A, (Neben).	77, 59, 28, 22, 21, 22, 30, 19, 24, 67. 62, 20, 11, 36, 37, 16,	Oct. Mar. May Jan. Sept. July Sept. May June Feb. Apr. Apr. Apr. Dec. Apr.	High Power on 220 Mc. with the 4CX300A (Clark). Improved V.H.F. Coil for Grid-Dip Meters (Newland). Improving Performance of Crystal-Controlled V.H.F. Converters (Tilton). Improving the "Club-Saver" Two-Meter Portable (Frieders). Let's Go Microwave (Bredon). Modifying the Viking Adventurer for 50 Mr. (Brogdon). New Thresholds in V.H.F. and U.H.F. Reception (Bateman, Bain). Obstacle Gain Techniques for 50 Mc. and Higher (Craig). Push-to-Talk for the Communicator I and II (H&K). Receiver for the 50-Mc. Man, A (Brandt). Sporadic-E Skip on 200 Mc.? (Cooper). "Tee" Trap for V.H.F. A (H&K). Two-Band Halo for V.H.F. Mobile, A (Tilton). Two-Meter Ground Plane (H&K). "Umbrella for Two": Novel Ground-Plane Antenna for 144 Mc. (H&K). Using TV Signals in V.H.F. Propagation Studies (Graf). Versatile 50-Mc. Transmitter, A (Tilton). V.H.F. Crystal Oscillator (H&K). Working Ionospheric Scatter on 50 Mc. (Taylor). 6-Meter Hearsemobile, The (Weissbrodt). 50-Mc. Station for the Beginner (McCoy) Part I.	17, 36, 27, 21, 11, 22, 30, 18, 71, 14, 33, 60, 11, 68, 61, 72, 28, 50, 30,	Apr. Apr. Feb. May June Sept. Dec. Mar. Dec. July Nov. Mar. Sept. Dec. Aug. Feb. Ov. Dec. Feb. Apr.
SINGLE SIDEBAND Balanced Modulator for the WIJEO Exciter, A (H&K). BC-221 as a Carrier Injection Generator for S.S.B. (H&K) Cheap and Easy Sideband, 1958. Some Experiences With. Cheap and Easy Sideband (Kelly) (Tech. Corres.). Choosing Capacitors (Geiser). High-Level Mixer for 144-Mc. S.S.B. Novel Sideband Selector System, A (Alvernaz). Sideband Package, A (Bigler). Simple grid Current Indicator for Class AB Linear Amplifiers (H&K). S.S.B. Reception With the Universal Service Product Detector and Collins 75-A3, Rc. (H&K). TRANSISTORS Checking Transistors (Priebe). High-Power Transistorized Mobile Power Supply (Johnson). Ten-Meter Transistorized Phone Transmitter (Gilbert). "Transistorized Frequency Marker (Johnson). Transistorized Frequency Marker (Johnson). Transistorized Grid-Dip Meter, A, (Neben). Transistorized Unable Converter, A (H&K).	77, 59, 28, 22, 21, 22, 30, 19, 24, 67. 62, 36, 37, 16, 34, 69,	Oct. Mar. May Jan. Sept. July Sept. May June Feb. Apr. Apr. Apr. Dec. Apr. Feb. June Dec.	High Power on 220 Mc. with the 4CX300A (Clark). Improved V.H.F. Coil for Grid-Dip Meters (Newland). Improving Performance of Crystal-Controlled V.H.F. Converters (Tilton). Improving the "Club-Saver" Two-Meter Portable (Frieders). Let's Go Microwave (Bredon). Modifying the Viking Adventurer for 50 Mr. (Brogdon). New Thresholds in V.H.F. and U.H.F. Reception (Bateman, Bain). Obstacle Gain Techniques for 50 Mc. and Higher (Craig). Push-to-Talk for the Communicator I and II (H&K). Receiver for the 50-Mc. Man, A (Brandt). Sporadic-E Skip on 200 Mc.? (Cooper). "Tee" Trap for V.H.F., A (H&K). Two-Band Halo for V.H.F. Mobile, A (Tilton). Two-Meter Ground Plane (H&K). "Umbrella for Two": Novel Ground-Plane Antenna for 144 Mc. (H&K). Versatile 50-Mc. Transmitter, A (Tilton). V.H.F. Crystal Oscillator (H&K). Working Ionospheric Scatter on 50 Mc. (Taylor). 6-Meter Hearsemobile, The (Weissbrodt). 50-Mc. Station for the Beginner (McCoy) Part I. Part II.	17, 36, 27, 21, 11, 22, 30, 18, 71, 14, 33, 60, 11, 68, 61, 72, 28, 50, 30,	Apr. Apr. Apr. Feb. May June Sept. Dec. Mar. Dec. July Nov. Mar. Sept. Dec. Aug. Feb. Nov. Dec. Feb.
SINGLE SIDEBAND Balanced Modulator for the WIJEO Exciter, A (H&K). BC-221 as a Carrier Injection Generator for S.S.B. (H&K) Cheap and Easy Sideband, 1958. Some Experiences With. Cheap and Easy Sideband (Kelly) (Tech. Corres.). Choosing Capacitors (Geiser). High-Level Mixer for 144-Me. S.S.B. Novel Sideband Selector System, A (Alvernaz). Sideband Package, A (Bigler). Simple grid Current Indicator for Class AB Linear Amplifiers (H&K). S.S.B. Reception With the Universal Service Product Detector and Collins 75-A3, Re. (H&K). TRANSISTORS Checking Transistors (Priebe). High-Power Transistorized Mobile Power Supply (Johnson). Ten-Meter Transistorized Phone Transmitter (Gilbert). "Transimatic" — A Transistorized Automatic Keyer, The (Coale). Transistorized Frequency Marker (Johnson) Transistorized Frequency Marker (Johnson) Transistorized Tunable Converter, A (H&K). Transistorized Tunable Converter, A (H&K). Transistor Power Supply (Karl) (Tech. Corres.)	77, 59, 28, 22, 21, 22, 30, 19, 24, 67. 62, 37, 16, 34, 69, 25,	Oct. Mar. May Jan. Sept. July Sept. May June Feb. Apr. Apr. Apr. Apr. Lec. Apr. Sept. Sept.	High Power on 220 Mc. with the 4CX300A (Clark). Improved V.H.F. Coil for Grid-Dip Meters (Newland) Improving Performance of Crystal-Controlled V.H.F. ('onverters (Tilton). Improving the "Club-Saver" Two-Meter Portable (Frieders). Let's Go Microwave (Bredon). Modifying the Viking Adventurer for 50 Mr. (Brogdon). New Thresholds in V.H.F. and U.H.F. Reception (Bateman, Bain). Obstacle Gain Techniques for 50 Mc. and Higher (Craig). Push-to-Talk for the Communicator I and II (H&K). Receiver for the 50-Mc. Man, A (Brandt). Sporadic-E Skip on 200 Mc.? (Cooper). "Tee" Trap for V.H.F. A (H&K). Two-Band Halo for V.H.F. Mobile, A (Tilton). Two-Meter Ground Plane (H&K). "Umbrella for Two": Novel Ground-Plane Antenna for 144 Mc. (H&K). Using TV Signals in V.H.F. Propagation Studies (Graf). Versatile 50-Mc. Transmitter, A (Tilton). V.H.F. Crystal Oscillator (H&K). Working Ionospheric Scatter on 50 Mc. (Taylor). 6-Meter Hearsemobile, The (Weissbrodt). 50-Mc. Station for the Beginner (McCoy) Part I. Part II. 144-Mc. Converter Design and Adjustment, Hints on	17, 36, 27, 21, 11, 22, 30, 18, 71, 14, 33, 60, 11, 68, 61, 72, 28, 50, 30, 22,	Apr. Apr. Feb. May June Sept. Dec. Mar. Dec. July Nov. Sept. Dec. Aug. Feb. Nov. Dec. Feb. Apr. May
SINGLE SIDEBAND Balanced Modulator for the WIJEO Exciter, A (H&K). BC-221 as a Carrier Injection Generator for S.S.B. (H&K) Cheap and Easy Sideband, 1958. Some Experiences With. Cheap and Easy Sideband (Kelly) (Tech. Corres.). Choosing Capacitors (Geiser). High-Level Mixer for 144-Mc. S.S.B. Novel Sideband Selector System, A (Alvernaz). Sideband Package, A (Bigler). Simple grid Current Indicator for Class AB Linear Amplifiers (H&K). S.S.B. Reception With the Universal Service Product Detector and Collins 75-A3, Rc. (H&K). TRANSISTORS Checking Transistors (Priebe). High-Power Transistorized Mobile Power Supply (Johnson). Ten-Meter Transistorized Phone Transmitter (Gilbert). "Transistorized Frequency Marker (Johnson). Transistorized Frequency Marker (Johnson). Transistorized Grid-Dip Meter, A, (Neben). Transistorized Unable Converter, A (H&K).	77, 59, 28, 22, 21, 22, 30, 19, 24, 67. 62, 37, 16, 34, 69, 25,	Oct. Mar. May Jan. Sept. July Sept. May June Feb. Apr. Apr. Apr. Dec. Apr. Feb. June Dec.	High Power on 220 Mc. with the 4CX300A (Clark). Improved V.H.F. Coil for Grid-Dip Meters (Newland) Improving Performance of Crystal-Controlled V.H.F. Converters (Tilton). Improving the "Club-Saver" Two-Meter Portable (Frieders). Let's Go Microwave (Bredon). Modifying the Viking Adventurer for 50 Mr. (Brogdon). New Thresholds in V.H.F. and U.H.F. Reception (Bateman, Bain). Obstacle Gain Techniques for 50 Mc. and Higher (Craig). Push-to-Talk for the Communicator I and II (H&K). Receiver for the 50-Mc. Man, A (Brandt). Sporadic-E Skip on 200 Mc.? (Cooper). "Tee" Trap for V.H.F. A (H&K). Two-Band Halo for V.H.F. Mobile, A (Tilton). Two-Meter Ground Plane (H&K). "Umbrella for Two": Novel Ground-Plane Antenna for 144 Mc. (H&K). Using TV Signals in V.H.F. Propagation Studies (Graf). Versatile 50-Mc. Transmitter, A (Tilton) V.H.F. Crystal Oscillator (H&K). Working Ionospheric Scatter on 50 Mc. (Taylor). 6-Meter Hearsmobile, The (Weissbrodt). 50-Mc. Station for the Beginner (McCoy) Part I. Part II. Part II. Part II.	17, 36, 27, 21, 11, 22, 30, 18, 71, 14, 33, 60, 11, 68, 61, 72, 28, 50, 30, 22,	Apr. Apr. Feb. May June Sept. Dec. Mar. Dec. July Nov. Mar. Sept. Dec. Aug. Feb. Ov. Dec. Feb. Apr.
SINGLE SIDEBAND Balanced Modulator for the WIJEO Exciter, A (H&K). BC-221 as a Carrier Injection Generator for S.B. (H&K) Cheap and Easy Sideband, 1958. Some Experiences With. Cheap and Easy Sideband (Kelly) (Tech. Corres.). Choosing Capacitors (Geiser). High-Level Mixer for 144-Mc. S.S.B. Novel Sideband Selector System, A (Alvernaz). Sideband Package, A (Bigler). Simple grid Current Indicator for Class AB Linear Amplifiers (H&K). S.S.B. Reception With the Universal Service Product Detector and Collins 75-A3, Re. (H&K). TRANSISTORS Checking Transistors (Priebe). High-Power Transistorized Mobile Power Supply (Johnson). "Transimatic" — A Transistorized Automatic Keyer, The (Coale). Transistorized Frequency Marker (Johnson). Transistorized Tranable Converter, A (H&K). Transistorized Trunable Converter, A (H&K). Transistorized Tomable Converter, A (H&K). Transistor Power Supply (Karl) (Tech. Corres.). 100-Watt Transistor Mobile Power Unit (Karl)	77, 59, 28, 22, 21, 22, 30, 19, 24, 67. 62, 37, 16, 34, 69, 25,	Oct. Mar. May Jan. Sept. July Sept. May June Feb. Apr. Apr. Apr. Apr. Lec. Apr. Sept. Sept.	High Power on 220 Mc. with the 4CX300A (Clark). Improved V.H.F. Coil for Grid-Dip Meters (Newland). Improving Performance of Crystal-Controlled V.H.F. Converters (Tilton). Improving the "Club-Saver" Two-Meter Portable (Frieders). Let's Go Microwave (Bredon). Modifying the Viking Adventurer for 50 Mc. (Brogdon). New Thresholds in V.H.F. and U.H.F. Reception (Bateman, Bain) Obstacle Gain Techniques for 50 Mc. and Higher (Craig). Push-to-Talk for the Communicator 1 and II (H&K). Receiver for the 50-Mc. Man, A (Brandt). Sporadic-E Skip on 200 Mc.? (Cooper). "Tee" Trap for V.H.F., A (H&K). Two-Band Halo for V.H.F. Mobile, A (Tilton). Two-Meter Ground Plane (H&K). "Umbrella for Two": Novel Ground-Plane Antenna for 144 Mc. (H&K). Using TV Signals in V.H.F. Propagation Studies (Graf). Versatile 50-Mc. Transmitter, A (Tilton) V.H.F. Crystal Oscillator (H&K) Working Ionospheric Scatter on 50 Mc. (Taylor). 6-Meter Hearsemobile. The (Weissbrodt). 50-Mc. Station for the Beginner (McCoy) Part 1. Part 11 14-Mc. Converter Design and Adjustment, Hints on (Burson). World Aboys 50 Mc., The	17, 36, 27, 21, 11, 22, 30, 71, 14, 33, 60, 11, 14, 22, 16, 72, 28, 50, 30, 22, 44,	Apr. Apr. Feb. May June Sept. Dec. Mar. Dec. Mar. July Nov. Mar. Dec. Feb. Oct. Aug. Feb. Oct. Apr. May July
SINGLE SIDEBAND Balanced Modulator for the WIJEO Exciter, A (H&K). BC-221 as a Carrier Injection Generator for S.S.B. (H&K) Cheap and Easy Sideband, 1958. Some Experiences With. Cheap and Easy Sideband (Kelly) (Tech. Corres.). Choosing Capacitors (Geiser). High-Level Mixer for 144-Mr. S.S.B. Novel Sideband Selector System, A (Alvernaz). Sideband Package, A (Bizler). Simple grid Current Indicator for Class AB Linear Amplifiers (H&K). S.S.B. Reception With the Universal Service Product Detector and Collins 75-A3, Re. (H&K). TRANSISTORS Checking Transistors (Priebe). High-Power Transistorized Mobile Power Supply (Johnson). Ten-Meter Transistorized Phone Transmitter (Gilbert). "Transimatic"—A Transistorized Automatic Keyer, The (Coale). Transistorized Grid-Dip Meter, A, (Neben). Transistorized Tunable Converter, A (H&K). Transistor Power Supply (Karl) (Tech. Corres.). 100-Watt Transistor Mobile Power Unit (Karl).	77, 59, 28, 22, 21, 22, 30, 19, 24, 67. 62, 37, 16, 34, 69, 25,	Oct. Mar. May Jan. Sept. July Sept. May June Feb. Apr. Apr. Apr. Apr. Lec. Apr. Sept. Sept.	High Power on 220 Mc. with the 4CX300A (Clark). Improved V.H.F. Coil for Grid-Dip Meters (Newland). Improving Performance of Crystal-Controlled V.H.F. ('onverters (Tilton). Improving the "Club-Saver" Two-Meter Portable (Frieders). Let's Go Microwave (Bredon). Modifying the Viking Adventurer for 50 Mc. (Brogdon). New Thresholds in V.H.F. and U.H.F. Reception (Bateman, Bain). Obstacle Gain Techniques for 50 Mc. and Higher (Craig). Push-to-Talk for the Communicator I and II (H&K). Receiver for the 50-Mc. Man. A (Brandt). Sporadic-E Skip on 200 Mc.? (Coope). "Tee" Trap for V.H.F. A (H&K). Two-Band Halo for V.H.F. Mobile, A (Tilton). Two-Meter Ground Plane (H&K). Using TV Signals in V.H.F. Propagation Studies (Graf). Versatile 50-Mc. Transmitter, A (Tilton) V.H.F. Crystal Oscillator (H&K). Working Ionospheric Scatter on 50 Mc. (Taylor). 6-Meter Hearsemobile. The (Weissbrodt). 50-Mc. Station for the Beginner (McCoy) Part I. Part II. 144-Mc. Converter Design and Adjustment, Hints on (Burson). World Above 50 Mc., The Coaxial Tank for 50 Mc.	17, 36, 27, 21, 11, 22, 30, 18, 71, 14, 33, 60, 11, 68, 61, 72, 28, 50, 30, 22, 44, 76,	Apr. Apr. Feb. May June Sept. Dec. Mar. Dec. July Nov. Sept. Dec. Aug. Feb. Nov. Dec. Feb. Apr. May July June
SINGLE SIDEBAND Balanced Modulator for the WIJEO Exciter, A (H&K). BC-221 as a Carrier Injection Generator for S.S.B. (H&K) Cheap and Easy Sideband, 1958. Some Experiences With. Cheap and Easy Sideband (Kelly) (Tech. Corres.). Choosing Capacitors (Geiser). High-Level Mixer for 144-Me. S.S.B. Novel Sideband Selector System, A (Alvernaz). Sideband Package, A (Bigler). Simple grid Current Indicator for Class AB Linear Amplifiers (H&K). S.S.B. Reception With the Universal Service Product Detector and Collins 75-A3, Re. (H&K). TRANSISTORS Checking Transistors (Priebe). High-Power Transistorized Mobile Power Supply (Johnson). Ten-Meter Transistorized Phone Transmitter (Gilbert). "Transimatic" — A Transistorized Automatic Keyer, The (Coale). Transistorized Frequency Marker (Johnson). Transistorized Tunable Converter, A (H&K). Transistorized Tunable Converter, A (H&K). Transistor Power Supply (Karl) (Tech. Corres.). 100-Watt Transistor Mobile Power Unit (Karl). TRANSMITTERS Cheap and Easy Sideband, 1958.	77, 59, 28, 22, 30, 19, 24, 67. 62, 20, 11, 36, 37, 16, 34, 69, 25, 36, 28,	Oct. Mar. May Jan. Sept. July Sept. May June Feb. Apr. Apr. Apr. Dec. Apr. Feb. June Dec. May	High Power on 220 Mc. with the 4CX300A (Clark). Improved V.H.F. Coil for Grid-Dip Meters (Newland). Improving Performance of Crystal-Controlled V.H.F. Converters (Tilton). Improving the "Club-Saver" Two-Meter Portable (Frieders). Let's Go Microwave (Bredon). Modifying the Viking Adventurer for 50 Mc. (Brogdon). New Thresholds in V.H.F. and U.H.F. Reception (Bateman, Bain) Obstacle Gain Techniques for 50 Mc. and Higher (Craig). Push-to-Talk for the Communicator 1 and II (H&K). Receiver for the 50-Mc. Man, A (Brandt). Sporadic-E Skip on 200 Mc.? (Cooper). "Tee" Trap for V.H.F., A (H&K). Two-Band Halo for V.H.F. Mobile, A (Tilton). Two-Meter Ground Plane (H&K). "Umbrella for Two": Novel Ground-Plane Antenna for 144 Mc. (H&K). Using TV Signals in V.H.F. Propagation Studies (Graf). Versatile 50-Mc. Transmitter, A (Tilton) V.H.F. Crystal Oscillator (H&K) Working Ionospheric Scatter on 50 Mc. (Taylor). 6-Meter Hearsemobile. The (Weissbrodt). 50-Mc. Station for the Beginner (McCoy) Part 1. Part 11 14-Mc. Converter Design and Adjustment, Hints on (Burson). World Aboys 50 Mc., The	17, 36, 27, 21, 11, 22, 30, 18, 71, 14, 33, 60, 11, 68, 61, 72, 28, 50, 30, 22, 44, 76, 62,	Apr. Apr. Feb. May June Sept. Dec. Mar. Sept. Dec. July Nov. Sept. Dec. Aug. Feb. Cov. Dec. Feb. Apr. May July June Mar.
SINGLE SIDEBAND Balanced Modulator for the WIJEO Exciter, A (H&K). BC-221 as a Carrier Injection Generator for S.S.B. (H&K) Cheap and Easy Sideband, 1958. Some Experiences With. Cheap and Easy Sideband (Kelly) (Tech. Corres.). Choosing Capacitors (Geiser). High-Level Mixer for 144-Mc. S.S.B. Novel Sideband Selector System, A (Alvernaz). Sideband Package, A (Bizler). Simple grid Current Indicator for Class AB Linear Amplifiers (H&K). S.S.B. Reception With the Universal Service Product Detector and Collins 75-A3, Re. (H&K). TRANSISTORS Checking Transistors (Priebe). High-Power Transistorized Mobile Power Supply (Johnson). Ten-Meter Transistorized Phone Transmitter (Gilbert). "Transistorized Frequency Marker (Johnson) Transistorized Grid-Dip Meter, A, (Neben). Transistorized Tunable Converter, A (H&K). Transistor Power Supply (Karl) (Tech. Corres.). 100-Watt Transistor Mobile Power Unit (Karl). TRANSMITTERS Cheap and Easy Sideband, 1958. Some Experiences With.	77, 59, 28, 22, 21, 30, 19, 24, 67. 62, 36, 37, 16, 34, 69, 25, 36,	Oct. Mar. May Jan. Sept. July Sept. May June Feb. Apr. Apr. Apr. Dec. Apr. Feb. June Dec. May	High Power on 220 Mc. with the 4CX300A (Clark). Improved V.H.F. Coil for Grid-Dip Meters (Newland). Improving Performance of Crystal-Controlled V.H.F. ('onverters (Tilton). Improving the "Club-Saver" Two-Meter Portable (Frieders). Let's Go Microwave (Bredon). Modifying the Viking Adventurer for 50 Mc. (Brogdon). New Thresholds in V.H.F. and U.H.F. Reception (Bateman, Bain). Obstacle Gain Techniques for 50 Mc. and Higher (Craig). Push-to-Talk for the Communicator I and II (H&K). Receiver for the 50-Mc. Man. A (Brandt). Sporadic-E Skip on 200 Mc.? (Cooper). "Tee" Trap for V.H.F. A (H&K). Two-Band Halo for V.H.F. Mobile, A (Tilton). Two-Meter Ground Plane (H&K). Using TV Signals in V.H.F. Propagation Studies (Graf). Versatile 50-Mc. Transmitter, A (Tilton). V.H.F. Crystal Oscillator (H&K). Working Ionospheric Scatter on 50 Mc. (Taylor). 6-Meter Hearsemobile. The (Weissbrodt). 50-Mc. Station for the Beginner (McCoy) Part I. Part II. 144-Mc. Converter Design and Adjustment, Hints on (Burson). World Above 50 Mc., The Coaxial Tank for 50 Mc. East Coast to Hawaii on 50 Mc. Helical Elements in 6-Meter Antennas Horizontal Dipole for the Communicator.	17, 36, 27, 21, 11, 22, 30, 18, 71, 14, 33, 60, 11, 68, 61, 22, 50, 30, 22, 44, 76, 69,	Apr. Apr. Feb. May June Sept. Dec. Mar. Dec. July Nov. Sept. Dec. Aug. Feb. Nov. Dec. Feb. Apr. May July June
SINGLE SIDEBAND Balanced Modulator for the WIJEO Exciter, A (H&K). BC-221 as a Carrier Injection Generator for S.S.B. (H&K) Cheap and Easy Sideband, 1958. Some Experiences With. Cheap and Easy Sideband (Kelly) (Tech. Corres.). Choosing Capacitors (Geiser). High-Level Mixer for 144-Mc. S.S.B. Novel Sideband Selector System, A (Alvernaz). Sideband Package, A (Bizler). Simple grid Current Indicator for Class AB Linear Amplifiers (H&K). S.S.B. Reception With the Universal Service Product Detector and Collins 75-A3, Re. (H&K). TRANSISTORS Checking Transistors (Priebe). High-Power Transistorized Mobile Power Supply (Johnson). Ten-Meter Transistorized Phone Transmitter (Gilbert). "Transistorized Frequency Marker (Johnson). Transistorized Transistorized Transistorized Altomatic Keyer, The (Coale). Transistorized Grid-Dip Meter, A, (Neben). Transistorized Tunable Converter, A (H&K). Transistor Power Supply (Karl) (Tech. Corres.). 100-Watt Transistor Mobile Power Unit (Karl) TRANSMITTERS Cheap and Easy Sideband, 1958. Some Experiences With. "Customizing" the 6L&GB Handbook Transinter (Kor-	77, 59, 28, 22, 21, 22, 30, 19, 24, 67. 62, 36, 37, 16, 36, 36, 36, 28, 22,	Oct. Mar. May Jan. Sept. July Sept. May June Feb. Apr. Apr. Apr. Dec. Apr. Feb. June Dec. Sept. June May Jan.	High Power on 220 Mc. with the 4CX300A (Clark). Improved V.H.F. Coil for Grid-Dip Meters (Newland) Improving Performance of Crystal-Controlled V.H.F. Converters (Tilton). Improving the "Club-Saver" Two-Meter Portable (Frieders). Let's Go Microwave (Bredon). Modifying the Viking Adventurer for 50 Mr. (Brogdon). New Thresholds in V.H.F. and U.H.F. Reception (Bateman, Bain). Obstacle Gain Techniques for 50 Mc. and Higher (Craig). Push-to-Talk for the Communicator I and II (H&K). Receiver for the 50-Mc. Man, A (Brandt). Sporadic-E Skip on 200 Mc.? (Cooper). "Tee" Trap for V.H.F. A (H&K). Two-Band Halo for V.H.F. Mobile, A (Tilton). Two-Meter Ground Plane (H&K). "Umbrella for Two": Novel Ground-Plane Antenna for 144 Mc. (H&K). Using TV Signals in V.H.F. Propagation Studies (Graf). Versatile 50-Mc. Transmitter, A (Tilton) V.H.F. Crystal Oscillator (H&K). Working Ionospheric Scatter on 50 Mc. (Taylor). 6-Meter Hearsemobile, The (Weissbrodt). 50-Mc. Station for the Beginner (McCoy) Part I. Part II. 144-Mc. Converter Design and Adjustment, Hints on (Burson). World Above 50 Mc., The Coaxial Tank for 50 Mc. Fast Coast to Hawaii on 50 Mc. Helical Elements in 6-Meter Antennas Horizontal Dipole for the Communicator. Overtone Oscillator for the 8 CR-652.	17, 36, 27, 21, 11, 22, 30, 18, 71, 4, 33, 60, 11, 22, 28, 50, 30, 22, 44, 76, 62, 69, 789,	Apr. Apr. Feb. Dec. May June Sept. Dec. Mar. Dec. July Nov. Msept. Dec. Aug. Feb. Oct. Nov. Dec. Feb. May July June Mar. Sept. Feb. July June July June Mar. Sept. Feb. Jan. July June Mar. Sept. Feb. Jan. Jan.
SINGLE SIDEBAND Balanced Modulator for the W1JEO Exciter, A (H&K). BC-221 as a Carrier Injection Generator for S.S.B. (H&K) Cheap and Easy Sideband, 1958. Some Experiences With. Cheap and Easy Sideband (Kelly) (Tech. Corres.). Choosing Capacitors (Geiser). High-Level Mixer for 144-Me. S.S.B. Novel Sideband Selector System, A (Alvernaz). Sideband Package, A (Bigler). Simple grid Current Indicator for Class AB Linear Amplifiers (H&K). S.S.B. Reception With the Universal Service Product Detector and Collins 75-A3, Re. (H&K). TRANSISTORS Checking Transistors (Priebe). High-Power Transistorized Mobile Power Supply (Johnson). Ten-Meter Transistorized Phone Transmitter (Gilbert). "Transimatic" — A Transistorized Automatic Keyer, The (Coale). Transistorized Frequency Marker (Johnson). Transistorized Tunable Converter, A (H&K). Transistorized Tunable Converter, A (H&K). Transistor Power Supply (Karl) (Tech. Corres.). 100-Watt Transistor Mobile Power Unit (Karl) TRANSMITTERS Cheap and Easy Sideband, 1958. Some Experiences With. "Customizing" the 6L6GB Handbook Transmitter (Korper).	77, 59, 28, 22, 21, 22, 30, 19, 24, 67, 62, 11, 36, 37, 16, 34, 69, 25, 36, 22, 68.	Oct. Mar. May Jan. Sept. July Sept. May June Feb. Apr. Apr. Apr. Dec. Apr. Feb. June May Jan. May	High Power on 220 Mc. with the 4CX300A (Clark). Improved V.H.F. Coil for Grid-Dip Meters (Newland). Improving Performance of Crystal-Controlled V.H.F. Converters (Tilton). Improving the "Club-Saver" Two-Meter Portable (Frieders). Let's Go Microwave (Bredon). Modifying the Viking Adventurer for 50 Mc. (Brogdon). New Thresholds in V.H.F. and U.H.F. Reception (Bateman, Bain). Obstacle Gain Techniques for 50 Mc. and Higher (Craig). Push-to-Talk for the Communicator 1 and II (H&K). Receiver for the 50-Mc. Man, A (Brandt). Sporadic-E Skip on 200 Mc.? (Cooper). "Tee" Trap for V.H.F., A (H&K). Two-Band Halo for V.H.F. Mobile, A (Tilton). Two-Meter Ground Plane (H&K). "Umbrella for Two": Novel Ground-Plane Antenna for 144 Mc. (H&K). Using TV Signals in V.H.F. Propagation Studies (Graf). Versatile 50-Mc. Transmitter, A (Tilton) V.H.F. Crystal Oscillator (H&K) Working Ionospheric Scatter on 50 Mc. (Taylor). 6-Meter Hearsemobile, The (Weissbrodt). 50-Mc. Station for the Beginner (McCoy) Part 1. Part II. 144-Mc. Converter Design and Adjustment, Hints on (Burson). World Above 50 Mc., The Coaxial Tank for 50 Mc. East Coast to Hawaii on 50 Mc. East Coast to Hawaii on 50 Mc. Helical Elements in 6-Meter Antennas Horizontal Dipole for the Communicator. Overtone Oscillator for the S('R-522).	17, 36, 27, 21, 11, 22, 30, 18, 71, 4, 33, 60, 11, 22, 28, 50, 30, 22, 44, 76, 62, 69, 789,	Apr. Apr. Feb. Dec. May June Sept. Dec. Mar. Dec. July Nov. Msept. Dec. Aug. Feb. Oct. Nov. Dec. Feb. May July June Mar. Sept. Feb. July June July June Mar. Sept. Feb. Jan. July June Mar. Sept. Feb. Jan. Jan.
SINGLE SIDEBAND Balanced Modulator for the WIJEO Exciter, A (H&K). BC-221 as a Carrier Injection Generator for S.S.B. (H&K) Cheap and Easy Sideband, 1958. Some Experiences With. Cheap and Easy Sideband (Kelly) (Tech. Corres.). Choosing Capacitors (Geiser). High-Level Mixer for 144-Mc. S.S.B. Novel Sideband Selector System, A (Alvernaz). Sideband Package, A (Bizler). Simple grid Current Indicator for Class AB Linear Amplifiers (H&K). S.S.B. Reception With the Universal Service Product Detector and Collins 75-A3, Re. (H&K). TRANSISTORS Checking Transistors (Priebe). High-Power Transistorized Mobile Power Supply (Johnson). Ten-Meter Transistorized Phone Transmitter (Gilbert). "Transistorized Frequency Marker (Johnson). Transistorized Grid-Dip Meter, A, (Neben). Transistorized Tunable Converter, A (H&K). Transistor Power Supply (Karl) (Tech. Corres.). 100-Watt Transistor Mobile Power Unit (Karl). TRANSMITTERS Cheap and Easy Sideband, 1958. Some Experiences With. "Customizing" the 6L6GB Handbook Transmitter (Korper). Novice 50 Watter, The (McCoy).	77, 59, 28, 22, 21, 22, 30, 19, 24, 67, 62, 37, 16, 34, 36, 37, 16, 36, 36, 25, 36, 28, 22, 68, 15,	Oct. Mar. May Jan. Sept. July Sept. May June Feb. Apr. Apr. Dec. Apr. June Dec. Sept. June May Jan. May Jan. May Dec.	High Power on 220 Mc. with the 4CX300A (Clark). Improved V.H.F. Coil for Grid-Dip Meters (Newland). Improving Performance of Crystal-Controlled V.H.F. Converters (Tilton). Improving the "Club-Saver" Two-Meter Portable (Frieders). Let's Go Microwave (Bredon). Modifying the Viking Adventurer for 50 Mc. (Brogdon). New Thresholds in V.H.F. and U.H.F. Reception (Bateman, Bain). Obstacle Gain Techniques for 50 Mc. and Higher (Craig). Push-to-Talk for the Communicator I and II (H&K). Receiver for the 50-Mc. Man. A (Brandt). Sporadic-E Skip on 200 Mc.? (Cooper). "Tee" Trap for V.H.F. A (H&K). Two-Band Halo for V.H.F. Mobile, A (Tilton). Two-Meter Ground Plane (H&K). Using TV Signals in V.H.F. Propagation Studies (Graf). Versatile 50-Mc. Transmitter, A (Tilton). V.H.F. Crystal Oscillator (H&K). Working Ionospheric Scatter on 50 Mc. (Taylor). 6-Meter Hearsemobile. The (Weissbrodt). 50-Mc. Station for the Beginner (McCoy) Part I. Part II. 144-Mc. Converter Design and Adjustment, Hints on (Burson). World Above 50 Mc., The Coaxial Tank for 50 Mc. East Coast to Hawaii on 50 Mc. Helical Elements in 6-Meter Antennas Horizontal Dipole for the Communicator. Overtone Oscillator for the S(R-522) Feedback. Putting the DX-35 on 50 Mc.	17, 36, 27, 21, 14, 33, 60, 11, 14, 360, 11, 14, 360, 11, 68, 61, 22, 28, 50, 30, 22, 44, 76, 69, 148, 493,	Apr. Apr. Feb. May June Sept. Dec. July Nov. Sept. Dec. Aug. Feb. Nov. Dec. Feb. Apr. May June Mar. Sept. July June Mar. Sept. July June Mar. Sept. Jan. Mar. Dec. Dec. Dec. Dec. Dec. Dec. Dec. Dec
SINGLE SIDEBAND Balanced Modulator for the WIJEO Exciter, A (H&K). BC-221 as a Carrier Injection Generator for S.S.B. (H&K) Cheap and Easy Sideband, 1958. Some Experiences With. Cheap and Easy Sideband (Kelly) (Tech. Corres.). Choosing Capacitors (Geiser). High-Level Mixer for 144-Mc. S.S.B. Novel Sideband Selector System, A (Alvernaz). Sideband Package, A (Bizler). Simple grid Current Indicator for Class AB Linear Amplifiers (H&K). S.S.B. Reception With the Universal Service Product Detector and Collins 75-A3, Re. (H&K). TRANSISTORS Checking Transistors (Priebe). High-Power Transistorized Mobile Power Supply (Johnson). Ten-Meter Transistorized Phone Transmitter (Gilbert). "Transistorized Frequency Marker (Johnson). Transistorized Grid-Dip Meter, A, (Neben). Transistorized Transistor (Johnson). Transistorized Transistor (Johnson). Transistorized Transistor (Johnson). Transistorized Transistor Mobile Power Unit (Karl). TRANSMITTERS Cheap and Easy Sideband, 1958. Some Experiences With. "Customizing" the 6LGGB Handbook Transmitter (Korper). Novice 50 Watter, The (McCoy). Power 25 Watts.—Fun Unlimited (Coons).	77, 59, 28, 22, 21, 22, 30, 19, 24, 67. 62, 37, 16, 34, 36, 34, 69, 25, 36, 41, 41, 41, 41, 41, 41, 41, 41, 41, 41	Oct. Mar. May Jan. Sept. July Sept. May June Feb. Apr. Apr. Apr. Dec. Apr. Feb. June May Jane	High Power on 220 Mc. with the 4CX300A (Clark). Improved V.H.F. Coil for Grid-Dip Meters (Newland) Improving Performance of Crystal-Controlled V.H.F. Converters (Tilton). Improving the "Club-Saver" Two-Meter Portable (Frieders). Let's Go Microwave (Bredon). Modifying the Viking Adventurer for 50 Mr. (Brogdon). New Thresholds in V.H.F. and U.H.F. Reception (Bateman, Bain). Obstacle Gain Techniques for 50 Mc. and Higher (Craig). Push-to-Talk for the Communicator I and Higher (Craig). Receiver for the 50-Mc. Man, A (Brandt). Sporadic-E Skip on 200 Mc.? (Cooper). "Tee" Trap for V.H.F. A (H&K). Two-Band Halo for V.H.F. Mobile, A (Tilton). Two-Meter Ground Plane (H&K). "Umbrella for Two": Novel Ground-Plane Antenna for 144 Mc. (H&K). Using TV Signals in V.H.F. Propagation Studies (Graf). Versatile 50-Mc. Transmitter, A (Tilton) V.H.F. Crystal Oscillator (H&K) Working Ionospheric Scatter on 50 Mc. (Taylor). 6-Meter Hearsemobile, The (Weissbrodt). 50-Mc. Station for the Beginner (McCoy) Part I. Part II. 144-Mc. Converter Design and Adjustment, Hints on (Burson). World Above 50 Mc., The Coaxial Tank for 50 Mc. East Coast to Hawaii on 50 Mc. Helical Elements in 6-Meter Antennas Horizontal Dipole for the Communicator Overtone Oscillator for the 8'R-522 Feedback. Putting the DX-35 on 50 Mc.	17, 36, 27, 21, 11, 22, 30, 8, 71, 14, 33, 60, 11, 68, 61, 22, 16, 22, 50, 32, 44, 76, 62, 69, 148, 93, 146,	Apr. Apr. Feb. May June Sept. Dec. July Nov. Sept. Dec. Aug. Feb. Apr. May June Mar. Sept. July Nov. May June Mar. Sept. Apr. May June Mar. Sept. Apr. Apr. Apr. Apr. Apr. Apr. Apr. Apr
SINGLE SIDEBAND Balanced Modulator for the WIJEO Exciter, A (H&K). BC-221 as a Carrier Injection Generator for S.S.B. (H&K) Cheap and Easy Sideband, 1958. Some Experiences With. Cheap and Easy Sideband (Kelly) (Tech. Corres.). Choosing Capacitors (Geiser). High-Level Mixer for 144-Me. S.S.B. Novel Sideband Selector System, A (Alvernaz). Sideband Package, A (Bigler). Simple grid Current Indicator for Class AB Linear Amplifiers (H&K). S.S.B. Reception With the Universal Service Product Detector and Collins 75-A3, Re. (H&K). TRANSISTORS Checking Transistors (Priebe). High-Power Transistorized Mobile Power Supply (Johnson). Ten-Meter Transistorized Phone Transmitter (Gilbert). "Transimatic" — A Transistorized Automatic Keyer, The (Coale). Transistorized Frequency Marker (Johnson) Transistorized Tunable Converter, A (H&K). Transistorized Tunable Converter, A (H&K). Transistor Power Supply (Karl) (Tech. Corres.). 100-Watt Transistor Mobile Power Unit (Karl). TRANSMITTERS Cheap and Easy Sideband, 1958. Some Experiences With. "Customizing" the 6L6GB Handhook Transmitter (Korper). Novice 50 Watter, The (McCoy). Power 25 Watts — Fun Unlimited (Coons). Pygmy Powerhouse Model II (Countryman).	77. 59, 28, 22, 21, 22, 30, 19, 24, 67. 62, 20, 11, 36, 37, 16, 34, 69, 25, 36, 68, 15, 10,	Oct. Mar. May Jan. Sept. July Sept. May June Feb. Apr. Apr. Apr. Dec. Apr. Feb. June May Jan. May Dec. July Oct.	High Power on 220 Mc. with the 4CX300A (Clark). Improved V.H.F. Coil for Grid-Dip Meters (Newland). Improving Performance of Crystal-Controlled V.H.F. Converters (Tilton). Improving the "Club-Saver" Two-Meter Portable (Frieders). Let's Go Microwave (Bredon). Modifying the Viking Adventurer for 50 Mc. (Brogdon). New Thresholds in V.H.F. and U.H.F. Reception (Bateman, Bain). Obstacle Gain Techniques for 50 Mc. and Higher (Craig). Push-to-Talk for the Communicator 1 and II (H&K). Receiver for the 50-Mc. Man, A (Brandt). Sporadic-E Skip on 200 Mc.? (Cooper). "Tee" Trap for V.H.F., A (H&K). Two-Band Halo for V.H.F. Mobile, A (Tilton). Two-Meter Ground Plane (H&K). "Umbrella for Two": Novel Ground-Plane Antenna for 144 Mc. (H&K). Using TV Signals in V.H.F. Propagation Studies (Graf). Versatile 50-Mc. Transmitter, A (Tilton) V.H.F. Crystal Oscillator (H&K). Ovicking Ionospheric Scatter on 50 Mc. (Taylor). 6-Meter Hearsemobile, The (Weissbrodt). 50-Mc. Station for the Beginner (McCoy) Part I. Part II. 14-Mc. Converter Design and Adjustment, Hints on (Burson). World Above 50 Mc., The Coaxial Tank for 50 Mc. East Coast to Hawaii on 50 Mc. East Coast to Hawaii on 50 Mc. Helical Elements in 6-Meter Antennas Horizontal Dipole for the Communicator. Overtone Oscillator for the S('R-522). Feedback. Putting the DX-35 on 50 Mc. Trophy for First 50-Mc. WAC.	17, 36, 27, 21, 122, 30, 18, 71, 143, 60, 11, 144, 72, 28, 50, 30, 22, 44, 76, 69, 148, 93, 146, 77,	Apr. Apr. Feb. May June Sept. Dec. Mar. Dec. Mar. Dec. Mar. Dec. Aug. Feb. Oct. Apr. May June Mar. Sept. July June Mar. Sept. Feb. Apr. May June Feb. Feb. Feb. Feb. Feb. Feb. Feb. Feb
SINGLE SIDEBAND Balanced Modulator for the WIJEO Exciter, A (H&K). BC-221 as a Carrier Injection Generator for S.S.B. (H&K) Cheap and Easy Sideband, 1958. Some Experiences With. Cheap and Easy Sideband (Kelly) (Tech. Corres.). Choosing Capacitors (Geiser). High-Level Mixer for 144-Mc. S.S.B. Novel Sideband Selector System, A (Alvernaz). Sideband Package, A (Bizler). Simple grid Current Indicator for Class AB Linear Amplifiers (H&K). S.S.B. Reception With the Universal Service Product Detector and Collins 75-A3, Re. (H&K). TRANSISTORS Checking Transistors (Priebe). High-Power Transistorized Mobile Power Supply (Johnson). Ten-Meter Transistorized Phone Transmitter (Gilbert). "Transistorized Frequency Marker (Johnson). Transistorized Grid-Dip Meter, A, (Neben). Transistorized Transistor (Johnson). Transistorized Transistor (Johnson). Transistorized Transistor (Johnson). Transistorized Transistor Mobile Power Unit (Karl). TRANSMITTERS Cheap and Easy Sideband, 1958. Some Experiences With. "Customizing" the 6LGGB Handbook Transmitter (Korper). Novice 50 Watter, The (McCoy). Power 25 Watts.—Fun Unlimited (Coons).	77. 59, 28, 22, 21, 22, 30, 19, 24, 67. 62, 20, 11, 36, 37, 16, 34, 69, 25, 36, 68, 15, 10,	Oct. Mar. May Jan. Sept. July Sept. May June Feb. Apr. Apr. Apr. Dec. Apr. Feb. June May Jane	High Power on 220 Mc. with the 4CX300A (Clark). Improved V.H.F. Coil for Grid-Dip Meters (Newland) Improving Performance of Crystal-Controlled V.H.F. Converters (Tilton). Improving the "Club-Saver" Two-Meter Portable (Frieders). Let's Go Microwave (Bredon). Modifying the Viking Adventurer for 50 Mr. (Brogdon). New Thresholds in V.H.F. and U.H.F. Reception (Bateman, Bain). Obstacle Gain Techniques for 50 Mc. and Higher (Craig). Push-to-Talk for the Communicator I and Higher (Craig). Receiver for the 50-Mc. Man, A (Brandt). Sporadic-E Skip on 200 Mc.? (Cooper). "Tee" Trap for V.H.F. A (H&K). Two-Band Halo for V.H.F. Mobile, A (Tilton). Two-Meter Ground Plane (H&K). "Umbrella for Two": Novel Ground-Plane Antenna for 144 Mc. (H&K). Using TV Signals in V.H.F. Propagation Studies (Graf). Versatile 50-Mc. Transmitter, A (Tilton) V.H.F. Crystal Oscillator (H&K) Working Ionospheric Scatter on 50 Mc. (Taylor). 6-Meter Hearsemobile, The (Weissbrodt). 50-Mc. Station for the Beginner (McCoy) Part I. Part II. 144-Mc. Converter Design and Adjustment, Hints on (Burson). World Above 50 Mc., The Coaxial Tank for 50 Mc. East Coast to Hawaii on 50 Mc. Helical Elements in 6-Meter Antennas Horizontal Dipole for the Communicator Overtone Oscillator for the 8'R-522 Feedback. Putting the DX-35 on 50 Mc.	17, 36, 27, 21, 122, 30, 18, 71, 143, 60, 11, 144, 72, 28, 50, 30, 22, 44, 76, 69, 148, 93, 146, 77,	Apr. Apr. Feb. May June Sept. Dec. July Nov. Sept. Dec. Aug. Feb. Apr. May June Mar. Sept. July Nov. May June Mar. Sept. Apr. May June Mar. Sept. Apr. Apr. Apr. Apr. Apr. Apr. Apr. Apr



NATIONAL NC-303

- NEW front panel SSB selector with exclusive, new "IF SHIFT" for instant sideband choice ... eliminates retuning or detuning.
- NEW "Q" Multiplier provides razor-sharp rejection notch (more than 60 db deep). May be tuned continuously across entire receiver passband. Separate notch frequency and notch depth controls.
- NEW 5-position IF selector provides sharp, SSB-1, SSB-2, medium and broad selectivity.

 5 Kc, 2 Kc, 4 Kc and 8 Kc bandwidths provide optimum selectivity for SSB, CW, phone, phone net and VHF plus sideband selection.
- NEW dual noise limiters. Separate automatic noise limiters for AM. Separate double-ended manual limiter for CW and SSB.
- **5 NEW** tone switch provides for attenuation of highs, lows, or both for maximum readability.
- NEW exclusive WWV converter provision.
 No interference with dial calibration or frequency coverage. Accessory calibrator provides one microvolt sensitivity on 10 mc WWV frequency.
- **7** NEW hi-speed, 40-1 tuning dial with logging scale.
- Fine tuning vernier dial drive pro-

Dual conversion on all bands. Crystal controlled 2nd converter oscillator. Glant, slide-rule dial with ten dial scales covers 160 to 11/4 meters, easily readable to 2 kc without interpolation up to 21.5 mc. Exclusive converter provision for 6, 2 and 11/4 meters. Separate linear detector for SSB, will not block with RF gain full open. Giant "S" meter. Provision for external control of RF gain automatically during transmitting periods. Muting provision for CW break-in operation. Calibration reset adjustable from front panel. Socket for plug-in crystal and WWV calibrator. Accessory socket for powering converters and future accessories. Fifteen tubes including rectifier.


Only \$44.99 down*

Suggested cash price: \$449.00 (slightly higher west of the Rockies) (and outside the U.S.A.)

*Most National Distributors-Offer Budget Terms and Trade-In Allowances.

National

NATIONAL COMPANY, INC., MALDEN 48, MASS.



5-9 greetings for '59

...from the electron tube "gang" at RCA



KIHWQ K2ABB K2ACS W2ADY WA2AEE WA2AEF WA2AGC K2AH WA2AKQ WA2ALP K2ANB WV2ASE K2AUM WA2AVT W2BC WA2BDE K2BGO K2BJN WV2BLT W2BMA K2BTM W2BVJ W2BVS W2CBL W2CDP K2CTU K2CUB K2CUD K2CVF W2CWC K2CXG W2CYR K2DDW K2DEX K2DKY K2DKZ

K2DLE

K2DLP

K2DLQ K2DMK

K2DQX

W2DTN

KN2DXF

KN2DXG

K2EFC W2EGB

K2EHF

K2EIR

K2EIW

K2ENZ

K2ETF

W2FZV

W2FZY

W2GCV K2GHW

KN2GLH

W2GOQ

K2GUD

W2HDZ

W2HEA

K2HHH K2HKQ

K2HKT

K2HR

W2IAR W2IBB

W2IET

K2ISK

W2IYG

K2JCF

K2JIP

W2JHB

KN2LAP

K2FF

W6AEK K2QLK W2QWH K6CQH K2QYN K6CWZ K2QYO K6DIU K2QYP K6MIG W6MJN W2RBO KN2RIV W6MQS W6NVN K2RME K2RMF **W6NXK** W6NZI K2RMH K2RMK W6OKL K6QMK K2RML

K2LOA

K2LOS

K2LPQ

W2LSH

K2MOI

W2NII

W2NKD

K2OAS

W2OKO K2OPN

K2OPV

K2OZL

K2OZW

W2PGW

W2PMP

K2POD

KN2PRU

W2PUD

W2PYI

K2QAU

W2QEX

K2RNO

K2RRE

K2RVX

K2RVZ

W2RYI

K2SAU

K2PPF

KN2OUH W2OUY W3KFI

W3KKG W3KRA

W3LCA

W3LIL

W3MZI

W3NOI W3NOK

W3OXG

W3PNJ

W3PPM

W3PSK

W3RDS

W3RRV

W3SCG

W3SUR

W3TFN

W3VDY

W3UNK W3VOP

W3VQH

WAYEW

W3ZOH

W4VI

K6RAV

W6RYE

K6SUT

K6TAC W6TVQ

W6UXN

W2SGR K6YCN K8BON K2SKF K2SKK K8DKZ K2SUV W8KKE W8OKN K2SZH W8SUF KN2TEM WAHW K2TJF K2TLM W9AYD W2TMP K9BMF W2TVU К9ВТО W2UIJ W9CLP

W2VHU W9CMQ W9DNC K2VMD W2VYF W9EEP W2WCT K9EZS W2WPV W9GZE W2YM W9HNW K2ZON W9HPO K2ZYQ W9HRA K3AKI K9IEU

W3ATW K9IEW K3AWH KN9JTO K9KJE K3BEU K3BWM W9KNM K3CBG K9LQT W9LTS K3CPK W3EOB W9MXV W3EWR WANWA

K3EWV W9NTB W3FAL W9NTS W3FEI W9OUN W3FEY W9PNA W3FSE W9QLP W3FSS W9RNU

W9SJQ

W9UCT

W9VIA

W9ZEE

KN2JIU W3FEY W2JSX W3FSE W2KCN W3FSS W2KDW W3GJA K2KFZ W3HXY W2KRJ W3IGJ

W3JYL