NW July

# AUG. 1918 15 CTS. ELECTRICAL 175 1LLUST. EXPERIMENTER

SCIENCE AND INVENTION

## **AERIAL MONO-FLYER** OF THE FUTURE SEE PAGE 228





# REE BE A CERTIFICATED ELECTRICIAN

YOUNG MEN The country needs more trained, graduate electricians. Thousands have gone into the Government service and there is such an unusual demand for competent electrical men that I am making a wonderful offer at this time. HERE IS YOUR OPPORTUNITY! I want to send you my splendid offer now.

Don't hesitate because of age or experience. Young men, boys and old men must now fill the gaps and heep business going. DO YOUR PART. Prepare yourself for a real position, by my Home Study Course in Practical Electricity. I am Chief Engineer of the Chicago Engineering Works. I have trained thousands of men and can help you better than anybody else. We also have large, splendidly-equipped shops where you can come at any time for special instruction without charge. No other correspondence school can give you this.

SPECIAL OFFER: Right now I am giving a big, valuable surprise that I cannot explain here, to every student who answers this ad. Write today!

## \$46<sup>00</sup> to \$100<sup>00</sup> a Week

Go after some real money. Qualify for one of the thousands of splendid positions open. All you need to start is a few months snappy, practical instruction from a competent engineer. Come to me—NOW. I'll give you my personal care to ensure rapid and efficient progress. My course is intensely practical. It is highly condensed, simplified, up-to-date and complete. I am so sure you will make a splendid success in this study, that I will Guarantee Under Bond to return to you every cent paid for tuition, if you are not entirely satisfied when you receive your Electrician's Certificate granted you as a graduate of my school.

## FREE-Lessons and Outfit-FREE

Send me the Free Outfit Coupon at once. Do it now! For a limited period I am making a slashing cut in the cost of tuition, and giving each new student a grand outfit of Electrical Tools, Material and Instruments—in addition—Absolutely Free. I will also send you—free and fully prepaid—Proof Lessons to show you how easily you can be trained at home to enter this great profession, by means of my new, revised and original system of mail instruction.

#### Use this "Free Outfit" Coupon

CHIEF ENG. COOKE, Dept. 28
441 Cass St., CHICAGO, ILL.

SIR:	Send	at	once-	-fully	ргера	id a	nd e	ntirely	free-	complete
particu	llars	of	your	great	offer	for	this	month.		

## ACT PROMPTLY

Get the full benefit of this great offer. Send the Coupon or a postal for free information without delay. Do it now—before my free offers and guarantee are withdrawn.

#### CHIEF ENGINEER COOKE

Chicago Engineering Works

441 Cass Street

CHICAGO, ILL.

# Uncle Sam Wants Operators

RADIO AND MORSE

Your Government is calling for experienced wireless operators and telegraphers. Many schools have been opened where special instruction is given qualifying young men to accept such positions in the army and navy with advanced rank and increased pay.

You Can Learn at Home

in Your Spare Time



Telegraphy OUTFIT

will soon make you an accomplished operator. Teaches Light and Sound Signals, both Radio and Morse. Outfit consists of exceptionally fine Telegraph Key, Buzzer, 3 Binding Posts, Lamp, Lamp Socket and Control Switch—all mounted on a highly finished base. Two outfits can be operated at considerable distance apart for sending and receiving practice.

PRICE OF COMPLETE OUTFIT
WITH WIRING DIAGRAM, CHART AND FULL INSTRUCTIONS
Shipped to You Anywhere, All Charges Prepaid

This Same Outfit Without Lamp \$2.00

Or your dealer can secure it for you. Order to-day. Descriptive circular and catalog of celebrated Knapp Motors and Electrical Specialties from 10c up mailed free on request.

KNAPP ELECTRIC & NOVELTY CO., 523 W. 51st St., New York City

## Feldman "Geyser" Electric Water Heater **INSTANTLY**

## The Hot Bath Is Ready

Continuous Flow of Water as Desired. Always Ready

You only pay for electricity as used. All water that passes through the heater is thoroughly ster-ilized. The Feldman "Geyser" is perfectly insulated and is absolutely safe, no danger of short circuiting or electric shock.

### Cold to Hot Water by Merely Turning Handle

Both the water and the current act together and both controlled by the movement of the faucet handle. To secure hot water turn handle to the left, for cold water turn to the right, at the center both the water and current are shut off.

The Supreme Court has decided that we control the ab-Electric Water Heater. Others take warning, as we will prosecute any infringing on same. Write us today to send you full information.

Feldman Mfg. Co., Inc.,



Our new, special 110 volt electric water heater will also soon be ready and on the market. Will be ideal for use where connection to ordinary socket on regular lighting system is desired. Requires no extra wiring. WATCH FOR IT.

1500 Times Building, New York 

## **EXPERIMENTERS! ATTENTION!!**

#### "ELECTRO" LOUD-TALKER

We present herewith two little instruments for which we have had a long and persistent demand.

This outfit has been gotten up solely for the Experimenter and for this reason we are selling it "Knocked Down." In other words, the instruments come all ready In other words, the instruments come all ready for you to assemble, all the parts, screws, nuts, washers, etc., being furnished. Complete directions how to assemble accompany each set. With a pair of

pliers and a screw-driver, the outfit can be readily put together in less than twenty minutes.

The most important point is that the telephone receiver spool comes already wound complete, and the Experimenter will, therefore, not need to wind his own spool.

The outfit when assembled comprises a highly sensitive CARBON GRAIN MICROPHONE with carbon diaphragm of exactly the same type as is used with our \$15.00 Detecti-phone. (See our Cat. No. 19.)

The receiver is a special low resistance double pole type with the difference that no magnet is used in the same for the reason that the function of this instrument is electro-magnetic, the same as all loudtalking phones.

The spool is wound with special

enamel wire for five ohms, standard with our Detectiphone.

This instrument works best on four dry cells, and particular attention is called to the fact that in order to work, the loud-talker requires a fairly heavy current and for that reason thick wires must be used for connecting the transmitter with the loud-talker. If this is not done, the voice will be weakened considerably. If no heavy wire is at

hand, more batteries must be used to compensate.

USES: This instrument can be used to transmit phonograph music from one room to another; used as a Detectiphone; as a Radio Amplifier; as a telephone extension (by placing the regular telephone receiver against the sensitive transmitter with the loud-talker); for salesmen to talk "through" window (Loud-Talker outside in street, microphone transmitter for salesmen, talking into same); for restaurants for talking to the chef, and a hundred other uses. Many young experimenters are developing a lucrative business selling this appliance to various merchants at a good profit.

Outside of the two instrument parts one


Outside of the two instrument parts, one three-foot cord is furnished with sensitive microphone as shown; instructions, etc., are furnished.

rurnished.

No. AEK204 "Electro" Loud-\$1.50
Talker Outfit Parts "Knocked \$1.50
No. CEK205 "Electro" LoudTalker Outfit, same as above except that it is already assembled and tested at factory. \$3.50

Shipping weight 2 lbs.

Immediate Shipments



## S. O. S.!! A REAL ELECTRIC Learner's Telegraph Outfit for 25c Prepaid

In the 15 years of its existence our company has never offered such a bargain as the present one. Just think of it, a real electric learner's telegraph outfit with which to learn the code or to telegraph to your friend six blocks away, for 25 cts.!! Impossible—you say. Quite so. We do sell them at cost,

but we do it solely to get you acquainted with us and place our wonderful catalog in your hands. And if this telegraph pleases, you will order other things from us. This telegraph has a red-lacquered wooden base, strong electromagnet, nickel binding posts, pass, strong electromagnet, interest bluding posts, generous telegraph knob and nickel clicker. Telegraph measures  $3\frac{1}{2} \times 1\frac{1}{2} \times 1\frac{1}{2}$  over all. Full directions for learning the code, and a fine CODE CHART go with the telegraph, all packed in neat box. Telegraph works easily on a single dry cell. Two instru-

ments may be ordered for 50 cts. if wanted, to telegraph between two rooms or two houses.



If the telegraph does not come up to expectation will cheerfully refund money. Boys order 6 to 25 of these instruments. Sell like hot cakes to friends for 30 to 40 cts. each. So small can be slipped into pocket. LEARN THE CODE DURING SPARE TIME. TELEGRAPH OPERATORS ARE SCARCE.

UNCLE SAM NEEDS THOUSANDS.

Important. As this telegraph is sold at cost, we reserve the right to decline your order (by refunding the money) unless you order one of our free Cyclopedia Catalogs at the same time. Should you already have our Cat. No. 19, it is necessary to cut out the coupon, writing across it: I have Cat. No. 19. This is done for the guidance of our catalog checking department. Of course, if you have Cat. No. 19, you need NOT send for it again.

We are prepared to fill orders for 10.000 of these telegraphs this month. They are in stock NOW. Your order will be filled within 12 hours.

25c



ELECTRO IMPORTING COMPANY 231 Fulton St., New York City

I enclose herewith 6 cents for postage in stamps or coin for which please send me your latest Cyclopedia Catalog No. 19 as described.

ADDRESS.....

#### "THE LIVEST CATALOG IN AMERICA"

Our big, new electrical cyclopedia No. 19 is waiting for you. Positively the most complete Wireless and electrical catalog in print today. 200 Big Pages, 600 illustrations, 500 instruments and apparatus. etc. Big "Treatise on Wireless Telegraphy." 20 FREE coupons for our 160-page FREE Wireless Course in 20 lessons. FREE Cyclopedia No. 19 measures 725%." Weight ½ 1b. Beautiful stiff covers.

"THE LIVEST CATALOG IN AMERICA"

Now before you turn this page write your name and address on coupon at left, cut or tear out, enclose 6 cts. stamps to cover mail charges, and the Cyclopedia is yours by return mail

THE ELECTRO IMPORTING CO., 231 Fulton Street, New York City
"Everything for the Experimenter"

You benefit by mentioning the "Electrical Experimenter" when writing to adve

## Electrical Experimenter

233 FULTON STREET, NEW YORK

Publisht by Experimenter Publishing Company, Inc. (H. Gernsback, President; S. Gernsback, Treasurer;) 233 Fulton Street, New York

V	ol.	VI	Whole	No.	64
•	OI.	7 4	111101	- 1 · ·	v

#### AUGUST, 1918

No. 4

AEDIAL MONO ELVED OF THE CUTTIPE Front Co	1105
AERIAL MONO-FLYER OF THE FUTUREFront Co	ivei
A GIGANTIC EXPOSITION AND AMUSEMENT PARK IN	
THE MAKING By George Holmes	221
ELECTRIC WHIRLING DISK TO START AND STOP AERO-	222
PLANES ELECTRIC SIRENS WARN PARIS OF AIR RAIDS	224
HOW THREE NEW YORK SUBWAYS MEET AND PASS ONE	207
ANOTHER	226
SEARCHLIGHTS-THE NIGHT EYES OF THE ARMY.	
AERIAL MONO-FLYER OF THE FUTURE By H. Winfield Secor	
RECLAIMING THE U-BOATS' TOLL BY NOVEL SALVAGE	220
OPERATIONS	230
THE MAGNETIC STORM	232
ELECTRICITY AND THE RANGE-FINDER IN WAR	234
WOMEN TO LEARN X-RAY WORK	235
By Dr. E. Bade	236
THE ELECTRICAL WOMEN OF ENGLAND. By Albert II. Bridge	237
POPULAR ASTRONOMY—THE GASEOUS NEBULE—SECOND	220
PAPER	238
	240
AN ELECTRIC CHICK PICKER	241

EXPERIMENTAL PHYSICS, LESSON 14.	
By John J. Furia, A. B., M. A. 24	13
JOHN BOTTOMLEY, DIRECTOR, MARCONI CO., DIES 24	14
NEW GLASS SLATE FOR TEACHING RADIO HOOK-UPS 24	45
ANALYSIS OF IRREGULAR WAVE-SHAPED ALTERNATING	
CURVES. HARMONICS-PART II By Prof. F. E. Austin 24	47
THE DESIGN AND USE OF THE WAVE-METER. PART IV.	
By Morton W. Sterns 24	18
HOW TO MAKE A SIMPLE SPECTROSCOPE.	
By Donald S. Binnington 25	
CLOCKWORKS WITHOUT GEARS By Thomas Reed 23	51
EXPERIMENTAL MECHANICS. LESSON V. THREAD CUT-	
TING	52
ON THE CONSTRUCTION OF SMALL TRANSFORMERS.	
By Prof. F. E. Austin 25 EXPERIMENTAL CHEMISTRY—TWENTY-SEVENTH LESSON—	94
WATER	56
HOW-TO-MAKE-IT PRIZE CONTEST	
WRINKLES, RECIPES AND FORMULAS By S. Gernsback 25	
LATEST PATENTS DIGEST	
WITH THE AMATEUR'S "LABORATORY CONTEST" 26	60
PHONEY PATENTS	
THE ORACLE	
The second secon	





OMER'S Iliad tells us how the Greeks, tho beleaguering Troy for over ten years, were unable to take the city, nor could they force the Trojans to surrender. Finally, so the legend goes, the Greeks constructed a huge wooden horse, which in its interior

concealed many Greek warriors. This horse was rolled triumphantly into Troy by the Trojans, but during the night the Greek men escaped from the horse and threw open the portals of the city. The Greek hosts having returned now swarmed into the city and sacked Troy. This was over two thousand years ago. Legends such as these, it seems, were just as popular then as they are now; at any rate the longing in the human breast for the spectacular during wartime seems hard to eradicate.

It is only natural that war weary people should be fond of giving their imagination free reign and of hoping that

of giving their imagination free reign and of hoping that by some miracle a wonderful invention will suddenly appear which will end the war with one stroke.

Unfortunately, history, with hardly any exceptions, teaches us that but few wars were won by means of any one war invention. Wars in recent times from Napoleon down to this day were not won by means of any particular invention. Napoleon did not surrender on account of a war weapon that was known only to his conquerors. Nor were the American Civil War, the Franco-Prussian War, or the Russo-Japanese War won or lost by a new war machine. won or lost by a new war machine.

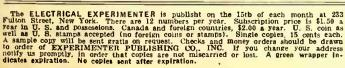
If this is true of all other great wars, how much truer is it of the present cataclysm. Unheard and undreamt of inventions, that would have staggered humanare and of inventions, that would have staggered numanity twenty years ago, have been thrown into this inferno, and to what good? The bombing aeroplane, the submarine, wireless, trinitrotoluol, poison gas, the war tank, liquid fire, the 75 mile gun, are all first class war inventions, every one of which would have spelled victory to Napoleon, had he possest the secret. And wonderful as every one of these inventions is, none of them alone have been able to bring about a decision. Nor are they likely to do so. The Germans thought the submarine would bring a decision, their experts staking almost their last card upon it. It has proven The Germans thought a ghastly failure, otherwise how could a million American soldiers have landed in France, with hardly a loss worth speaking about? They tried Chlorin gas in a surprise action on the Canadians, putting several thousands of them out of the fighting, but as a whole it had no effect upon the war.

Suppose we send ten thousand bombing aeroplanes over Germany. They alone will not win the war. Ten thousand or nifty thousand tanks alone will not win the thousand or lifty thousand tanks alone will not win the war. A thousand land battleships or a thousand other fearful land cruisers alone will not win the war. Raining death and destruction upon the civil population as a rule has only one result: It inflames the people to greater deeds, to greater sacrifices, to greater hate, to greater determination to win the war. France, England and Italy are shining examples of this.

No, any one invention is not likely to win the war-Some day, perhaps, some one will invent an Atomic Ray which is capable of pulverizing whole regiments at a stroke. Nothing of this sort is impossible. But it is not very probable. Rather it is the wholehearted devotion of the non-combatants to a great and just cause that will win the war. The nation that can throw into the scales the greatest amount of war implements, the heaviest the greatest amount of war implements, the heaviest weight of metal, the greatest amount of fighters, coupled with a prodigious use of ALL of the best war inventions will win in the end—PROVIDING THAT EVERY MAN AND WOMAN BEHIND THE LINES CONSTANTLY THINKS AND DREAMS OF WAR AND VICTORY AND IS PREPARED TO PUT EVERY LAST OUNCE OF STRENGTH AS WELL AS ALL WORLDLY BELONGINGS INTO THE RIGHTEOUS CAUSE WITHOUT STINT OR RESTRAINT. STRAINT.

THE GREATEST WAR INVENTION IS THE FIERY UNDYING WILL TO WIN.

H. GERNSBACK.



tions cannot be returned unless full postage has been included. ALL accepted contributions are paid for on publication. A special rate is paid for novel experiments; good
photostraths accompanying them are highly desirable.

ELECTRIFICAL EXPERIMENTER, Monthly. Entered as second-class matter at the
New York Post Office under Act of Consress of March 3, 1879. This redstered U. S.
Patent Office. Copyright. 1918, by E. F. Co., Inc., New York, The Contents of this
magazine are copyrighted and must not be reproduced without giving full credit to the
publication.

The ELECTRICAL EXPERIMENTER is for sale at all newsstands in the United States and Canada; also at Brentano's, 37 Avenue de l'Opera, Paris.

All communications and contributions to this journal should be addrest to: Editor. ELECTRICAL EXPERIMENTER, 233 Fulton Street, New York. Unaccepted contribu-

## 'LEARN BY DOING'

## The Only Way to Learn Electricity


The only way you can become an expert is by doing the very work under competent instructors, which you will be called upon to do later on. In other words, *learn by doing*. That is the method of the New York Electrical School.

Five minutes of actual practice properly directed is worth more to a man than years and years of book study. Indeed, Actual Practice is the only training of value, and graduates of New York Electrical School have proved themselves to be the only men that are fully qualified to satisfy EVERY demand of the Electrical Profession.

At this "Learn by Doing" School a man acquires the art of Electrical Drafting; the best business method and experience in Electrical Contracting, together with the skill to install, operate and maintain all systems for producing, transmitting and using electricity. A school for Old and Young. Individual instruction.

No previous knowledge of electricity, mechanics or mathematics is necessary to take this electrical course. You can begin the course now and by steady application prepare yourself in a short time. You will be taught by practical electrical experts with actual apparatus, under actual conditions. 5,000 of our students are today successful electricians. Come in and read their enthusiastic letters. Let us explain this course to you in person. If you can't call, send now for 64-page book—it's FREE to you.

SCHOOL OPEN ALL SUMMER.



#### NEW YORK ELECTRICAL SCHOOL, 29 W. 17th St., New York, N. Y.

Please send FREE and without obligation to me your 64-page book.

City .....

NEW YORK ELECTRICAL SCHOOL
NEW YORK, N. Y.



Vol. VI. Whole No. 64

AUGUST, 1918

Number 4

# A Gigantic Exposition and Amusement Park in the Making

The New York International Exposition Which Is to Mark the 300th Anniversary of the Settlement of The Bronx

#### By GEORGE HOLMES


URS is indeed an age of wondrous achievement. Altho we are in the midst of the world's greatest war, it is not to be said that we are the least bit doubtful or disconcerted with regard to the ultimate finish.

With the gigantic Merchant Marine now in the making it will eclipse all others and our flag will flutter in the breeze of every seaport in the world.

But to obtain all this foreign trade we must needs have some way of inducing the

industrial expositions ever seen east of the Mississippi.

It is to be a permanent enterprise on the general style of Shepherd's Bush and Earl's Court in London. It is destined to be a clearing house of industrial ideas, efforts



Copyright, 1918, by E. P. Co.

Night Scene at the New New York International Exposition, Where Science, the Arts and Industry Will Hold Your Attention Every Year from May to November. The Beautifully Illuminated Swimming Pool Here Shown is the Largest in the World. It has a Glass Bottom Thru Which Vari-colored Lights Glow While the Sixty-five Foot Water-falls is a Dazzling, Shimmering Mound of Ever-changing Colors. Electric Pumps Constantly Change the Water in the Pool so as to Keep it Fresh and Pure, the Sea Water Being Past Thru Chlorid Purifying Tanks and Then Liberated over the "Falls," Which Aerate and Revitalize it.

Therefore, while we are doing all we can to destroy autocracy and promote world-wide democracy and freedom our "after-the-war" army is already busy preparing for the great industrial struggle that is to come.

buyers to see our goods and products in such a way that they will be imprest. With this ultimate point in view there is today being erected and soon to be thrown open to the general public, one of the largest

and inventions and real accomplishments. A central market place where the manufacturers of America can show to the buyers of foreign lands the triumph of American industrial genius.


It is to be a vast educational institution for the instruction of the people along scientific, hygienic and artistic lines.

And, withal, a huge recreation center and playground where 250,000 persons can be

accommodated each day.

The Exposition will be held each year from May 30 to November 1. The ex-

on to 500 carpenters, electricians, painters, plasterers, laborers, supervisors and other officials engaged in making New York's new Exposition a real, live-wire affair. The grounds cover a total of 28½ acres fronting on the Bronx River at 177th Street, a tract of land belonging to William Waldorf Astor. To start with the site re-



Daylight View of "Bronx Exposition"—Gigantic Sea Water Swimming Pool Can Be Seen at Left of Photo, and 65 Foot Electrified Water-Falls at Extreme Left.

hibits this year will number about 250, representing eight countries and will be housed in twenty-five magnificent buildings. There will also be Government exhibits from five departments and it is planned to add more each succeeding year.

This vast enterprise is backed and under the guidance of some of the most prominent men of the commercial world in the United States. They believe that the struggle for commercial supremacy will naturally center in New York, hence this location for the Exposition.

The plans for the New York Interna-tional Exposition are the most supendous yet conceived from beginning to end. Of the twenty-five buildings some will be devoted to the display of scientific, artistic and industrial triumphs of the world, others to entertainments of the better class.

The exhibit buildings will be known as The exhibit buildings will be known as the Palace of American Achievements, Palace of Pan-American Exhibits, Palace of Fine Arts, Palace of Manufactures and Liberal Arts, Palace of Varied Industries, Horticultural and Agricultural Hall, Machinery Hall and Automobile Salon. In each of these will be displayed exhibits in keeping with the name of the building.

That these displays will be most interesting is evidenced by the fact that already the United States Government has announced its intention of participating with an exhibit by the Bureau of Mines of the Department of the Interior, and by ex-hibits from the Army and Navy Departments.

There also will be a department devoted to food conservation, dehydration and scientific cookery, which will be under the direction of Mrs. A. Louise Andrea, one of the best known cooking experts of the United States, who conducted a similar department at the San Francisco Exposition in 1915.

The entire Exposition, however, is not of the serious nature to be found in the Exhibit buildings. The management knows that the people must be entertained as well as instructed, and to this end there are being erected a number of entertainment features that bid fair to rival anything ever attempted before, either at an Exposition or Amusement Park.

With the opening date but a short distance away the grounds represent a veri-table bee-hive of activity, there being close sembled a large swamp; by gradual cutting and filling some semblance of order was finally secured, but not until many feet of solid rock had been blasted away to make room for the numerous gas, water, sewer and electric pipes and conduits. For the water supply to the various buildings and fire hydrants, over a mile and a half of main pipes have been laid down, not to mention eleven miles of small water pipes that branch out from the main supply pipe somewhat like the branches of a giant tree. There will also be a very large number of electrical conduits and as our friend, the publicity manager, said with a mournful note—"three hundred thousand dollars have been buried in these grounds where the public will never see them."


Biggest and best of all will be the amuse-ment features that will be the delight of the kiddies and make the grown-ups feel like little tots again. First will be the greatest inland pool ever made with real salt water from the Atlantic Ocean! It will be three hundred by three hundred and fifty feet and will have a sand beach three hundred feet long by fifty feet wide, wherein one may acquire a heautiful coat wherein one may acquire a beautiful coat

constant motion by special gears and huge constant motion by special gears and huge electric motors, producing rolling foaming breakers that bid fair to rival any that his majesty, Father Neptune, ever splashed Coney's bathers with. The pool proper will contain something like 2,500,000 gallons of water and gradually slopes down from the level to a four-foot depth, at which point will be placed the "life lines"; beyond this point the drop is fairly rapid until a tenfoot depth is reached, where there will be the usual dare-devil platforms, chutes and other swimmers' paraphernalia. other swimmers' paraphernalia.

Beneath this deep section on the floor of the pool there is set a series of spaces covered by a heavy glass frame, underneath which will be various colored electric light combinations. These lamps are controlled from shore and when lit up at night present a very beautiful spectacle, not to mention the series of flood and searchlights which will play on the scene.

Perhaps the greatest spectacle of all will be the gigantic illuminated waterfall at the deep end of the pool. At this end there will be a very pretty back-ground of mountains, hills, Alpine houses, mountain streams, etc., and over these will trickle the streams, etc., and over these will trickle the water and spray, while in the center of this imposing array will be the sheer drop, like a plate of glass from the top of the mountain to the water sixty-five feet below of a dazzling waterfall, which, while a wonderful novelty in itself, will also improve the purity of the water in the pool. Then there will be a very pretty grotto in back of this waterfall, where one may observe the seething foam below and the serve the seething foam below and the great array of lights.

Besides having the waterfall to purify the water, provision is made so that it can be kept going continuously, thereby adding new and clean water all the time and draining away the old water in proportion. Water is pumped about a mile to the grounds from a point where there is an II-foot tide, this being right near Long Island Sound. The intake pipe is five feet below low tide; by having it so arranged it is possible to avoid sucking in all the drift scum and other foreign matter which accumulates on the surface. In addition to cumulates on the surface. In addition to this there are placed over the opening several metal screens of a very fine mesh. Passing thru the pipe line the water will be pumped by the aid of large electric pumps into a large reservoir capable of containing several hundred thousand gallons of water. This reservoir is "V" shaped and situated at the back of the pool and the waterfall. Here the water is allowed to



re the "Bronx Exposition" Swimming Pool Was Filled With Millions of Gallons of Water. 1—Bath House; 2—Motor Driven "Wave Producers"; 3—Framework for 65 Foot Artificial Water-Falls and Rocks.

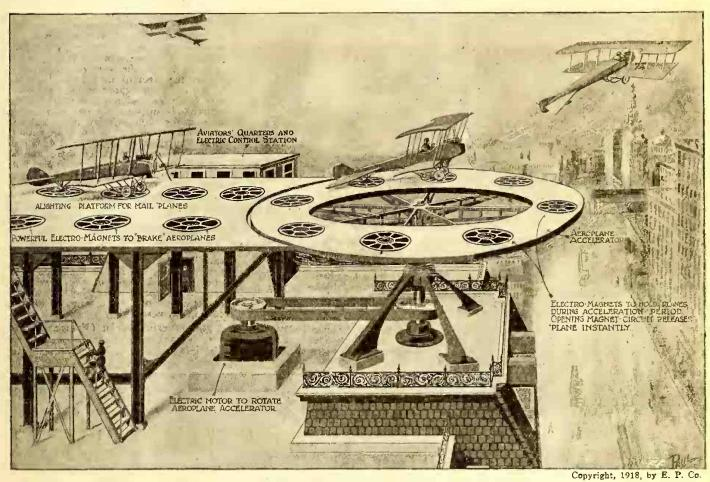
of tan or make sand houses or some equally non-called-for feat which nevertheless serves to amuse. In addition to the beach there will be a gigantic wave motion machine operating mechanically by means of big plungers. These plungers are kept in settle and then it is again pumped thru six large lime chlorid filters and then thru
the pipe line to the top of the "falls," where it is sent hurtling over the top into the foment below. All in all the pumping (Continued on page 267)

## Electric Whirling Disk to Start and Stop Aeroplanes

OW that we have instituted a daily aerial mail service between New York and Washington and also between New York and Phila-dephia as well as Boston, the matter of making sure that the mail-planes start off on their journey on time is a critical problem and moreover, the Post Office authorities at New York have bethought themselves that it is really going around the bush to send the aerial mail sacks via train to a flying ground, located fifteen miles from the Post Office in the center of the city. It has be picked up by machines starting to Washington or Boston. He further stated that representatives from several aeroplane concerns had measured the roof of the New York Post Office and reported that in their estimation it was entirely feasible and practical process. ticable for the mail-planes to start and alight on the roof thereof. They proposed to build an aeroplane accelerating and decelerating machine for starting and stopping the aeroplanes in such a space, at a cost of something like \$50,000.

The proposed scheme is illustrated here-

might be employed; the first working on the principle that the rotating disk be driven in an opposite direction to that of the aeroplane, which will in this case tend to quickly decelerate and come to a stop. The secly decelerate and come to a stop. The sec-ond arrangement would be to use large electro-magnets as shown herewith, and in this case the revolving disk could be driven in the same direction as that followed by the alighting 'plane, and by applying the current to the magnets gradually, and thus increasing their strength, the speed of the alighting 'plane and its attached iron arma-



The Aerlal Mail Has Arrived at Last. Every Day the Mail-planes Soar Thru the Air from New York to Washington, and Vice Versa, as Well as Between Boston and New York. At New York, Owing to the Many High Bulldings, the 'Planes Cannot Leave the City Post-Office at Present. It Has Been Proposed to Erect a Gigantic Merry-go-round Accelerator Device, Such as Here Pictured, for the Purpose of Speeding Up the 'Planes at Starting and to Decelerate Them as They Land from the sky.

recently been suggested in the daily press by various writers that some scheme should be various writers that some scheme should be available whereby the mail-planes can fly directly over the city and alight on the Post Office building itself, and in this way save several hours daily in delivering the aerial post, as well as gaining a considerable amount of time in starting on their

journey. It was stated by Superintendent of Mails, E. M. Norris, in regard to these suggestions, that it was entirely feasible for aeroplane mail to be dropt on the roof of the New York Post Office, and provided the high buildings of the metropolis would period. mit the aeroplanes to fly sufficiently low, that the mail could be easily dropt as sug-gested, on the roof of the Post Office under most conditions, but that it could not

with, and as can be seen, it possesses many novel points. It resembles in general a carousel or merry-go-round, by which means the aeroplanes are supposed to be spun around in starting until their propellers have attained sufficient speed and then be suddenattained sufficient speed and then be sudden-ly released, when they will be thrown off the disk tangentially by centrifugal force by means of a quick-acting release clutch or better still, by the utilization of powerful electro-magnets arranged around the elec-tric motor-driven disk as proposed by Mr. H. Gernsback in the June issue of the ELECTRICAL EXPERIMENTER.

This remarkable apparatus is also supposed to prove efficacious in decelerating or gradually stopping aeroplanes as they alight from the air.

In this case there are two schemes which

ture would be reduced by co-action with the electro-magnets in such a way as to simulate mechanical friction of gradually

increasing magnitude.

It thus becomes evident that those in charge of the plant, and stationed in an observation tower on the roof, may readily observation tower on the roof, may readily exert perfect control over the accelerator, both as regards the speed of the electric driving motor, the direction in which the disk is rotated, the strength of the electromagnets, the moment of breaking their circuit, etc. A storage platform for extra or disabled 'planes is arranged at one side of the accelerating machine, and this can be supplied with electro-magnets for holding the 'planes securely as shown in the illustration. It is possible that the device may tration. It is possible that the device may be soon tried out.

## Electric Sirens Warn Paris of Air Raids

MERICANS are not just yet accustomed to aerial raid warnings, but those who live in cities near the Atlantic Coast are shortly to be initiated in all the arts and graces of "crawling into a rat hole," when the

bother it here. The French do not use stoves the way we do; they are acclimated to the chilling air which often blows over this part of Europe and it greatly amuses a Frenchman to see a Yankee shivering like a leaf, and calling loudly for "heat."

Fig. 1. This Gigantic Electric Siren, Installed on the Tower of Notre Dame, is but One of the Twenty-six Fixt "Aerial Alarm" Sirens Installed All Over Paris to Warn the People.

giant alarm sirens sound. In Paris and London the people are thoroly trained in the procedure to run for cover when an aerial raid alarm sounds. Suitable underground caves and caverns are provided and properly labeled, so that the inhabitants can quickly find cover. In Paris there are now several underground theatres, as well as a host of subterranean restaurants and cafes. Even blasé "little old New York" has awakened to the imminent danger of being attacked by U-boat hydroplanes at night, and the military and police authorities have had a number of powerful electric sirens installed, as well as numerous anti-aircraft guns.

The gigantic electric siren shown in Fig.

The gigantic electric siren shown in Fig. 1, is placed on the tower of Notre Dame in Paris and is one of the 26 fixt sirens that are being installed all over Paris to warn the people of air raids or the approach of the shells from the long range 76-mile German gun. The sound from each of these sirens will carry a distance of 1,500 meters, or for nearly one mile. One of these sirens will be placed on each of the other prominent Paris monuments. The operating motor is observed near the electrician's hand. It requires quite a powerful electric motor to whirl the siren blades of these extra large warning signals.

The electric motor to whirt the strend blades of these extra large warning signals. The illustration, Fig. 2, shows another installation of an "air raid" warning sirend on a Parisian house-top. Note the three electric feed wires running over to the motor, which is located in the base of the siren. This particular siren is installed on the top of a chimney, as are many others in Paris, but this would hardly prove pleasant for the machinery, in America, as the Yankees make use of all their chimneys more or less regularly. In Paris, however, the chimney-top is a safe location for any such device, for smoke and heat will not

The chimney is a long beloved mark of distinction and artistic display on Parisian houses and some are quite large affairs. At last the war has found a practical use for them, for the chimneys, projecting up above the roofs as they do, provide the necessary elevations on which to mount the siren alarm equipment. The acoustic sound

waves set up in the air by the siren must have a clear way thru the air in all directions to carry any appreciable distance; they must not be impeded by any obstruction or else they will be greatly weakened, or even dissipated in a very short distance.

These powerful sirens are practically all electrically operated and controlled and involve many unique features. Some of them operate on a blast of comprest air, which is caused to blow a large whistle or vibratory diafram whenever a magnetically controlled valve is opened. Others are designed upon the principle of the true siren as found in the physics laboratory, and based upon the fact that if we rapidly rotate a perforated disc in front of a stream of air, such as from a nozzle, then a shrill, whistling sound will be produced and the higher the speed of the disc the higher the pitch of the sound. The blast of air to be thus chopt up by a perforated disc or drum need not be supplied from a source of comprest air but may be that due to the high velocity of a revolving perforated drum, as is the case with the siren illustrated in Figs. 1 and 4. In this design of sound producer there are two similar drums or rings, each perforated with an equal number of periferal openings as shown. The outer drum is stationary, while the inner drum is rapidly revolved by an electric or other motor. The inner revolving drum is designed to give a fan effect and sucks in the air, in this way creating a strong air blast thru the openings in the two drums as they are rapidly opened and closed. The faster the drum rotates, the higher the pitch of the note produced. Some of the large sirens require a motor of several horse-power, the revolving siren blade measuring 10 to 15 feet in diameter.

The powerful Blériot (French) electric siren of the vertical motor-operated type illustrated at Fig. 3, is interesting. Here



Photo © by Underwood & Underwood

Fig. 4. First Electric Siren Installed in New York City in the Theater District for Warning Against Aerial Attacks. Many of These Will Be Used Thruout the City.

the base 1 contains the electric motor which drives a vertical spindle or shaft, to which are attached the necessary fan and siren elements within the casings 5 and 6. The air is drawn in thru opening 10. The siren sound waves emerge from openings 6, at the top. An electric "commande" or conthe top. An electric "commande" or controller is fitted at the top of this siren, in the cap 7. To this magnetic controller there is connected a circuit linked up with a source of power and a Morse key 9. It is thus possible to actually telegraph with this siren, its shrill-piercing note having been heard at a distance of 2,500 meters or about 114 miles when the actuating motor about 11/2 miles when the actuating motor and siren drums revolved at 5,000 revolutions per minute.

The internal arrangement of this electric telegraph siren is very ingenious. To shut off the sound rapidly, as in telegraphing, the inventor provides a third or intermediate perforated drum having openings equal in number and size to the usual fixt and revolving members. This intermediate drum can be moved back and forth around its axis by means of the electro-magnetic controller 7, so as to more or less line up its openings with those in the fixt and rotated the controller the province of the electro-magnetic controller the controller than the tary drums; the nearer the openings in the three drums align, the greater the volume of sound liberated from the apparatus. The driving motor 1 revolves at constant speed. Where the signals are to be broken up at relatively long periods, say every five minntes, then it is only necessary to utilize a plain type of motor-driven siren, when by opening and closing the motor switch the desired intermittent signals will be given. Figs. 4 and 5 show an American type of Duplex siren, driven by a two-horse electric motor. At one of the southern flying fields in Texas, there is in use a powerful electric siren that gives out the "fog" and other warnings to aviators, which can be heard five miles away.

## ACCOUNTING FOR THOSE 100,000 READERS.

By THOMAS REED

T was a big surprise, eh, Bugs, to learn that our Magazine had grown to 100,000 circulation? What do you think of our Little Maggie hot-footing it down the road




Photo ( by Underwood & Underwood Fig. 5. Another View of the New York Electric Siren Shown in Fig. 4. It is Fitted With a Two Horsepower Motor and Can Be Heard for Two Miles.




Fig. 3. A French Electric Siren of the Bierlot Vertical Type. It is Operated By a Motor in the Base and is Provided With a Magnetic Controller at the Top, which Permits of Rapidly Opening and Closing Its Raucous Throat, So That Telegraphic Signals Can Be Transmitted When Desired.

in a cloud of dust, in the wake of the Saturday Evening Post? I'll say that's going some!

We've got to account for it in some way, same as any other weird phenomenon—make up our minds what it was punched Maggie's accelerator so. And my guess is that it's our Editor's propensity for "starting something."

I'll bet that fellow starts things in his sleep. He isn't satisfied with digging up for us the newest apparatus and processes, and researches and theories, but he must have our laboratory-pictures, and "dope" how to make things with nothing to make 'em of, and burned-out lamp competitions—all sorts of stimulants to keep us awake and thinking. If one of his suggestions seems to go dead, no matter, he leaves it and starts something else. thing else.

But do they ever go dead? I don't believe so. Now and then one of 'em may appear to bury itself in the soil of Bugdom, like the "dud" shells they talk about, and be lost; but somewhere or other. I'll warrant there's an obscure but diligent Bug sitting on the lost idea, prying away at its nose-cap with a screw-driver, bent on making something out of it, and in a fair way to succeed if he lasts long enough.

Different minds are open to dif-ferent ideas, you see. For instance, mine's absolutely closed to this utilization of burned-out lamps. I might as well be a wooden man, for all the chance I stand in the contest. I rack my weary bean, and nothing comes out but an opaque Fool Idea, that stands in the door and blocks the passage for anything sensible. What do you suppose it is?—a nestegg! It's dead wrong—don't lecture me, I realize it. A china nest-egg's demoralizing enough, but at least it's full of air, and the hen is encouraged to put something inside her product. But an actual vacuum—no; if she ever got wise that people paid money for that sort of contents -good night!

But, because I'm floored is no sign that some other Bug won't come across with a

some other Bug won't come across with a wonderful use for defunct Mazdas—something that will lift the mortgage from the home, maybe, or provide Big Sister with a beau. Give him time.

Meanwhile, let's give due credit to our hard-working Ed. Give it to him now, while it's worth something—not wait till he's so obvious that the Sunday supplements are writing him up. If you wait till then before you say "Him? Oh, yes, I useter know him," you're liable to get back a sarcastic "Yes, you did! You knew all the celebrities, didn't you, from Steve Brodie to the Ahkond of Swat!" Wouldn't that be tough, when you really did know that be tough, when you really did know him after all?

I'll say right now that I'm looking for some Bug to develop an idea from "E. E." into one of the big inventions of the world. It might surprise the Ed., tho it wouldn't me, if some day one of those conscientious insects should stroll into 233 Fulton Street with a bag full of bills, and remark, "Doc, the wife says your paper was what started my invention, and here's a million dollars she held out of the last pay-envelope for you, with our compliments!"\*

Success to "E. E." and the next 100,000

soon!

\*Thanks, awfully, Tom! I compromise with the "insect" on 50% i.e., \$490,000, (the \$10,000 deduction represents a cash discount of 2%) if he or it shows up at once!! And if the "insect" insists that I take the other 50%—well, I'll not be harsh. I'll get out a fine supplement for the next issue, presenting each reader with a \$5.00 W. S. S.!! For you see, it's the readers who by their support make possible the "E, E,"!—"Ep."

"GARABED" A FAILURE, SAY
GOVERNMENT EXPERTS.
"Garabed," which was to revolutionize the

world by the production of an unlimited free energy, is a failure. This was the re-port of the board of five scientists appointed by congressional resolution, made

public by the Interior department July 1.

The report says the principles of the invention of Garabed T. K. Giragossian are

unsound.




Fig. 2. Paris Has Many of These Electric Sirens Installed on Chimney Tops and Other Elevated Points to Warn of Aerial Attacks.

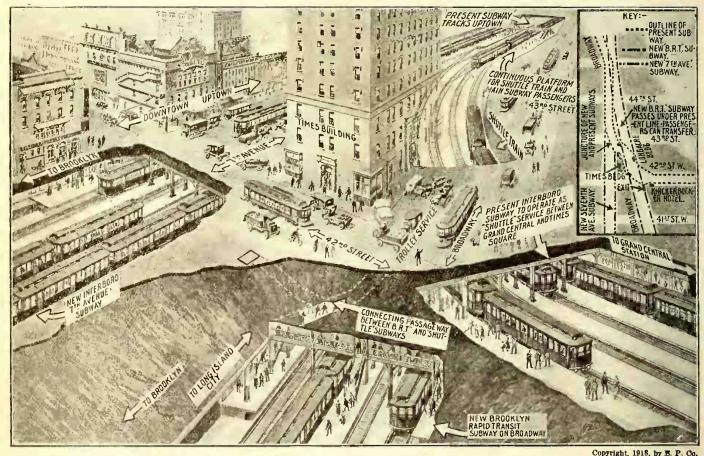
## How Three New York Subways Meet and Pass One Another

HOSE of us who do not use the great subway systems of the larger cities such as New York are often prone to forget entirely some of the really wonderful engineering work carried out in the bowels of Mother Earth. The subway construction engineers of New York City, and including Brooklyn in this consideration, have solved in recent years some of the most difficult subway construction problems imaginable. This is so for a number of reasons, among which are the present subway plans of this first city of America, calling for a great number of intersections and cross-overs on the different lines, many of which take place under

meet at the corner of Broadway and 42nd Street, better known as "Times Square," and it is at this point, extending over an area from 42nd Street to 46th Street along 7th Avenue and also Broadway, that the new Brooklyn Rapid Transit subway has been constructed, so as to run under the present subway, which proceeds along 42nd Street, and all this work was done without interfering with normal traffic. The entire re-arrangement of the "Times Square" subway station and the interconnecting passageways joining the new B. R. T. subway (running along Broadway) with the old subway, which is to be operated simply as a "shuttle" between "Times Square" and the

the bird's-eye view clearly indicates, it prothe bird's-eye view clearly indicates, it proceeds to dip under the old subway line at 42nd Street, but has no track connection with any other subway. The new B. R. T. Broadway line then extends northward to the south end of Central Park, or 59th Street, and from this point it runs directly east across the East River to Long Island City.

The new 7th Avenue subway on Manhattan Island will extend from the Battery uptown on 7th Avenue and will branch into the existing subway system just above 42nd Street and Broadway as the illustration de-Express service will be maintained on this route thru the new station at



New York City Has Undoubtedly Solved Some of the Most Complex Subway Problems In the World. Here's a Typical Case:---At the Corner of 42nd Street and Broadway Three Subways, All Heavy Arteries of Traffic, Meet and Pass on Their Way. The Old Subway Transports its Passengers by "Shuttle" train from "Grand Central" to "Times Square". Here They Can Descend to the New B. R. T. Subway, Which Dives Under the Present Interboro Tracks as Shown, or They Can Take a "Seventh Avenue" Express Uptown or Downtown. Counting the Trolley Service, Three Track Levels Are in Use at This Veritable "Hub" of New York's Traffic.

ground. Moreover, some of these under-ground tubes must be built under existing sulways, without in any way interfering with the normal daily traffic. New York City has one of the most extensive subway systems in the world, comprising as it does more than two hundred miles of underground railway. Some of these subway routes which honeycomb the soil of the great metropolis have necessitated the boring of tubes under the East river, at enoring mous cost, and under difficulties which would seem to require almost superhuman endeavor.

The present illustration shows in a vivid manner one of the greatest subway en-gineering feats ever performed. Three great arteries of underground traffic now "Grand Central" terminal, will be made more apparent by inspecting the street plan of these subway changes given herewith.

of these subway changes given herewith. The previous or existing subway system runs in the lower part of New York along Fourth Avenue to the "Grand Central" terminal which is the terminus of the New York Central Railway, the N. Y., N. H., and Hartford R. R., and other systems, from which point it proceeds westward along 42nd Street, to the "Times Square" station situated at Broadway and 42nd Street, and from this point it runs along Broadway uptown to 96th Street, etc. The new B. R. T. subway crosses under the The new B. R. T. subway crosses under the East River from Brooklyn and enters New York City proper near the Battery, from which point it runs up Broadway, and as

"Times Square," and on uptown over the old subway tracks.

If you should happen to be downtown near the Brooklyn Bridge, and wisht to use the old subway system, you would take an express to "Grand Central" terminal; from that point you would take the "shuttle" train across 42nd Street to the "Times Square" station from which point you have the choice of several directions. You can go uptown either on the old subway system via a 7th Avenue express, or you could by the same means proceed downtown. If you so desired, you might pass thru the underground passageway downstairs to the B. R. T. subway, running below you via Broadway, and by passing thru a turn-stile and (Continued on page 284)

## Searchlights-The Night Eyes of the Army

By FRANK C. PERKINS

THE accompanying photograph shows a recent design of American portable auto searchlight for military field use as demonstrated at the Marine Barracks, League Island Navy Yard, Phila-

delphia, Pa. It was also tested out before the Engineering De-partment at the Washington Barracks, and the Maryland State Mili ia made very interesting experiments with it in their maneuvers. It is stated that after the first test was made at League Island, a very thoro re-port was made by the officer in charge, which showed that on a dark night with sleet falling, each lamp gave good illumina-tion at distances up to 1,500 yards. The military officials have taken particular interest in this auto searchlight because of the conditions in the European war and during the operations of the American Marine Corps at Vera Cruz and Culebra showed the need and the varied uses for such an equipment.

It is pointed out that the fea-tures to be incorporated in any

such portable light must include reliability, ruggedness, ease of carriage and construction of such nature that all of the set may be quickly assembled and placed in operation. The electrical apparatus of the equipment is mounted on a special body on an autocar chassis. The body is designed so as to furnish protection for the power plant, and to support the four reels of flexible cable, and the spring mounted tracks on which the two searchlight hand trucks rest. These springs are quite essential in eliminating road shocks from the delicate mechanism of the lamps.

It is of interest to note that the power plant consists of a gasoline motor with 434" x 4½" cylinders, coupled direct to a 7-kilowatt direct-current generator. This generator is designed to run at 1200 revolutions per minute, at which speed it gives 125 volts and delivers 56 amperes. The motor is equitable to the first part of the power per security with a fly ball grouper per security. motor is equipt with a fly-ball governor, regulating the speed within very close limits. The motor driving this generator is supplied with its own gasoline tank, and also an independent radiator kept cool by a highspeed fan.

It may be stated that the two hand trucks which carry the searchlights and reels of flexible wire are constructed entirely of steel and aluminum, and have each two wire wheels equipt with 28" x 3" pneumatic tires. These trucks are light in weight and individual to construction. rigid in construction, and so designed that they have large road clearance beneath the light to enable them to be operated in very rough country.

For supplying the necessary current each light carries 1350 feet of cable, divided into two lengths of 675 feet each, so that each lamp can be operated independently of the other at a distance of one-quarter mile from the generating plant. By means of the other at a distance of the other at specially designed attachment plugs and reel arrangement, the light can be operated at any distance within the limits of the cable of the drums, so that the attachment may be readily made. Each searchlight measures 14 inches in diameter and has an arranged conditions of the drums, so that the attachment may be readily made. Each searchlight measures 14 inches in diameter and has an arranged for thousand conditions and arc of five thousand candle-power, and

is effective up to a mile on a good clear night.
It is declared that in order to get the

maximum value of the lamp, the observer

U. S. Army electric searchlight, fitted with a collapsible steel mast of considerable height. These searchlights are intended height. These searchlights are intended for special work and can be removed from



Photo C by Central News Photo Service

Above:—Battery of Powerful Electric Searchlights to Be Used by Uncle Sam's Boys in Fighting Back the German Hordes.

At Left:—Close-up View of One of the U. S. Army Search-lights Mounted on a "Climbing Mast." It Can Be Rapidly Elevated to a Considerable Height.

stands at some distance to one side, and by means of a field telephone the officers control the operation of the light as found necessary. Some of these field searchlights are fitted with remote control attachments so that the beam can be focust on the target or object by simply pressing a series of buttons a quarter of a mile away.

The Italian army held a mountain pass, at the base of which ran a turbulent stream. The Austrians were in force on the opposite cliff. This is what the sons of Garibaldi did: they prepared a powerful battery of electric searchlights near the top of the mountain, well camouflaged. At night they flashed a perfect blast of blinding white light down on the Austrian lines, while in the cover of abrupt darkness below their searchlight beams, the brave Italian en-gineers worked like demons and swung rope bridges across the stream, which was of considerable width.

One of the photos herewith shows a new

the truck when desired. They are fitted with reels of flexible cables as will be seen, these reels maintaining continuous contact with the feed wires from the dynamo at all times, by means of a brush and ring arrangement.

Electric searchlights are invaluable as a projection against enemy air raids upon towns or cities. Since many coast cities are now in darkness at this time, these pictures are of added interest.

One of the photos shows a climbing mast fully elevated. This elevating attachment is used in case the lights are hidden behind trees, walls or bushes for the purpose of concealing them from the enemy observers. This photo was made at the Mobile Anti-Aircraft Section of the Engineering Corps, Washington Barracks, Washington, D. C.

The third photo illustrates a battery of searchlights in operation at night locating aeroplanes that are sent up for the purpose of detecting enemy aircraft.



For Rapid Maneuvering of Troops at Night the U. S. Forces Will Have Available a Large Supply of These Auto-truck Searchlights.

## Aerial Mono-Flyer of the Future

By H. WINFIELD SECOR

HE high-speed electric train of the future will undoubtedly be radically different in design from the railroad different in design from the railroad cars of the present day. For many locations, especially in mountainous regions the electrically operated mono-rail car, illustrated on our front cover as well as on this page, will prove of particular value. To begin with this aerial monoflyer is enabled to run along at speeds of 200 miles per hour or faster on a single rail or cable, thanks to the wonderful stabilizing qualities of the gyroscope a small izing qualities of the gyroscope, a small sized one being easily capable of maintaining a 100-foot car in an upright position on a mono-rail or cable. Among other inter-esting technical features of this thoroly practical passenger carrier are the aero-plane propeller drive, unique method of supplying electric current to the car motors, safety attachments to prevent the car from

dropping should the gyroscope fail, and a number of other interesting departures, based on sound engineering principles which our technical experts are quite familiar with, but which have not as yet found practical application.

The mono-rail flyer is not as impractical as would at first appear for such a single - rail car carrying a passen-

ger had been operated by Brennan, the English engineer, several years ago. His car, fitted with a small stabilizing gyroscope, travelled along upright on a single rail very successfully. If you wish to dem-onstrate this remarkable power of the gyroonstrate this remarkable power of the gyroscope go to the nearest toy-shop and purchase a 25 cent gyro. You will find that if you stretch a piece of string horizontally or at an angle that the upright gyro, spinning at high speed, of course, will travel along the string upright. Another important fact is that as the gyro's speed decreases it cants over gradually more and more, which action you can readily degree. more, which action you can readily demonstrate for yourself; moreover, this shows that if the mono-flyer's gyroscope should fail at any time then the car would cant over easily, not rapidly, owing to the great momentum of the gyro wheel. Thus it is the decelerating gyro and car slowly reach a neutral or hanging position, which it will safely assume when provided with guard rings and cable wheels as our illustrations show. An ingenious arrangement of the money passenger compartment of the money. inner passenger compartment of the monoflyer has been worked out for such emergency conditions, and this involves the free suspension of this compartment on roller bearings as indicated in the end-wise sec-tional view of the car. The inner cab is not free to rotate on its axis normally, but as soon as the gage in front of the motorman

indicates that the gyroscope is failing, due to lack of current, etc., he immediately pushes the emergency button which releases a set of magnetic locks; these locks set the inner compartment free and as the whole car of the mono-flyer slowly turns over about the cable, as already explained, the passengers are kept on an "even keel" as it were.

The method of propelling the car, either

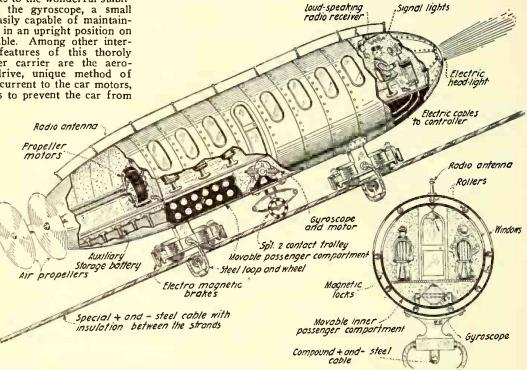
along cableways over mountain passes as

direct or alternating current can be utilized. A third way of supplying electric current to the mono-flyer is by the one-wire, high tension, high frequency system of Tesla. In his works on high frequency currents Dr. Tesla shows and describes a one-wire motor which he built and demonstrated successfully. This method of distributing electric energy is ideally applicable to the present railway. The steel cable upon which the car travels could be charged by a ligh frequency,

unipolar cur-rent and the motors operated on the Tesla onewire method. Also, to intensify the corona trans-mission a light feeder cable could be run along just above the car, the two cables being oppo-sitely charged with a high tension, frequency current. The corona leakage between such highly charged conductors is enormous, and not easily ap-preciated by anyone who has never seen such a dis-charge. This corona is like a silent effluve

and will fill the air space between two oppositely charged conductors separated 6 to 8 feet apart, when charged by such potentials as 150,000 volts. A number of the long distance transmission lines of today utilize voltages of this order, and the reader may gasp when he thinks of what might happen if our mono-flyer was rolling along peacefully between two cables charged at 200,000 volts and a short-circuit should occur. Well he might hold his breath if the current were of 60 cycles frequency, for then there would be some fireworks. Sixty cycle current kills. But this same 200,000 volt alternating current if oscillating at half-a-million cycles per second would be harmless. Besides, the passengers in the steel car would be protected from between two in the steel car would be protected from any shock as the currents, in the event of a short-circuit, would pass thru the steel

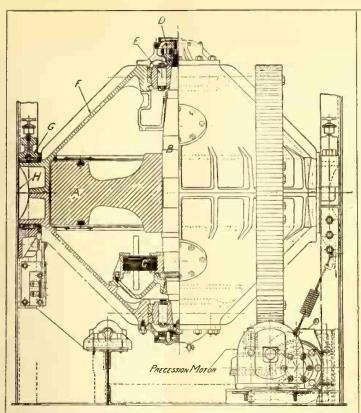
Two views of a Sperry ship-stabilizing gyroscope of the electric motor-driven type are illustrated herewith as of interest to readers of this article. The sectional view shows the driving motor mounted inside the casing of the 24-inch diameter gyro rotor. The motor is an A. C. squirrel cage induction motor. The gyro is fitted with a motor-operated vacuum pump which keeps the gyro chamber exhausted of air, in this way eliminating considerable losses due to the windage of the massive high




Semi-sectional Side View and Center of the "Aerial Mono-flyer of the Future," Which Can Run Along a Single Steel Cable Stretching Across Deep Ravines and Canyons. It is Propelled by Powerful Air Propellers Driven by Electric Motors. The Motors, Lights and Signals Are Furnished with Current thru a Special Duplex Cable and a Double-contact Trolley Wheel.

here shown, or over regular mono-rail land systems, is by high speed air propellers. This idea may not seem feasible at first but the practicability of the scheme is attested by the gigantic Caproni triplanes, as well as large English bombing planes, some of which have as many as four propellers and a carrying capacity of fifteen to twenty passengers. The mono-flyer propellers are driven by electric motors controlled by the motorman at the front of the car.

The next proposition is how to supply the car with current. There are three meth-ods by which the car can be electrically operated. The first is to employ a gasoline-electric power plant; in this unit a petrol motor drives a dynamo and the current de-livered by it is supplied to the propeller and gyroscope motors thru regulating rheostats in the usual manner. The second scheme is the one illustrated herewith in which the positive and negative currents are carried by a special duplex cable, so wound as to provide alternate + and - contact surfaces continuously along its surface. A specially contrived + and — contact trolley wheel rolls on this double polarity cable, wheel rolls on this double polarity cable, gathering the positive and negative electric currents respectively. Owing to the peculiar construction of this contact wheel, with its spiral shoes and the spiral arrangement of the opposite conductors in the cable, the circuit is completed effectively. Either



Sectional View Thru Modern Electric Gyroscopic Stabilizer for Use on Ship-board. "A" is the Heavy Steel Rotor Wheel Driven by the Electric Motor "C". The Gyro Usually Welghs Less Than One Percent of the Vessel's Gross Welght.



Appearance of Electric Stabilizing Gyroscope of the Sperry Type, Intended for Installation on a Fast Submarine Chaser. A is the Small Electric Motor Driving 24-Inch Diameter Rotor at 4,000 R.P.M. It Prevents the Ship Rolling On Heavy Seas.

speed wheel. The precession of such gyroscopes is taken care of automatically by a special motor gear as shown in the sectional view. Here A is the heavy steel rotor wheel, revolved on a vertical shaft B, by means of the squirrel cage induction motor C. A heavy roller bearing D, carries the thrust load while the radial bearings E transmit the gyroscopic loads thru the case F to the gudgeon G, secured to the ship's or car's structure. Great gyros of this type and measuring 20 to 25 feet have been successfully installed on large battle-ships to prevent their rolling in a heavy sea, and thus provide a steady platform from which the big guns could be accurately fired. The wonderful stabilizing power possest by even the smallest gyroscope can be gleaned from the fact that in computing the size of gyro for stabilizing a certain ship, the engineers figure on the complete gyro equipment to weigh about one per cent of the ship's total displacement. Thus for a 500-ton craft the gyro equipment would weigh but 5 tons while for a 10,000-ton battle-ship it would be only 80 tons or eight-tenths of one per cent.

The idea as here exprest is susceptible of many improvements to be sure. For one thing it is not conceivable that we have found the most efficient form of air propulsion mechanism at all. Possibly the air propelled craft of the future will have propellers shaped like huge augers and worm their way thru the air—who knows?

## WILLIAM J. HAMMER NOW A MAJOR IN U. S. NATIONAL ARMY.

It is with extreme pleasure that we can announce that Mr. William J. Hammer, Consulting Electrical Engineer of New York City, and who has contributed numerous interesting electrical articles to the ELECTRICAL EXPERIMENTER in the past several years, has been appointed as a major in the U. S. National Army, and is at present located at Washington, D. C. The U. S.

Government is to be congratulated upon obtaining the services of so distinguished and accomplished a scholar as a co-worker to aid in solving the many diversified problems now besetting it. Mr. Hammer, who was for a number of years an early associate of Thomas A. Edison in the development and application of the electric light, has traveled extensively in Europe, and is therefore thoroly conversant with electrical inventions and developments both in Great Britain and on the Continent. Major Hammer may be addrest in care of the Inventions Section, War Plans Division, General Staff, War College, Washington, D. C. He received his appointment on June 4th, 1918.

## THE VALUE OF A KILOWATT AND HOW TO SAVE IT.

By John J. Dempsey

Vice-President Brooklyn Rapid Transit Lines.

HAT is a kilowatt?
In terms of economy—of power saving—which is in a double sense a burning issue to every industry and the nation at large today, a kilowatt represents the consumption of three pounds of coal.

In the much-discust matter of heat, for instance: The operation of trains without heat requires four kilowatts per car mile. With three points of heat on, it requires between five and one-half and six kilowatts per car mile. Thus the heating of a car requires 30 per cent of the power required to operate it.

Obviously, then, it is the duty of every conductor to keep in mind the amount of energy wasted in the opening and closing of doors. With due care in this regard alone, a proper temperature could be maintained in the cars on from one-third to one-half less power.

During the cold weather conductors on surface cars should keep the rear doors closed as much as possible and, during non-rush hours, ask passengers to use the rear entrance entirely, thus keeping the front doors closed and contributing to the comfort of passengers. When conductors find it necessary to confer with motormen they should be careful not to stand with head and shoulders thrust out thru the open front door, but should rather step onto the front platfrom and close the door behind them.

Motormen, for their part, should remember that every time a brake is applied a certain amount of energy is taken out of the train, and that to restore it a further consumption of power is necessary. When a motorman, running thru a congested district, or where cars are blocked, keeps "nosing up" by throwing his power on and off to the jerky accompaniment of the brake, he might as well be shovelling coal out of the Company's pockets into a ditch. The Company could really better afford to pay such a man to stay at home and not work at all.

Proper and economical operation requires a motorman to use his brake as seldom as possible consistently with safety and to coast as long and as frequently as possible consistently with his schedule.

So far as the public is concerned, it is perhaps not unnatural for persons who have no sense of the amount of coal necessary to operate a system like the Brooklyn Rapid Transit to think, because we have what seems a great quantity of coal in our bins that that is sufficient to operate almost indefinitely and furnish ample heat as well. But that is only because they view the situation from the standpoint of their own coal consumption. If they stopt to think that it takes one and a half tons of coal to run one five-car train from Union Square to Coney Island and back and that two such round trips consume more coal than the average family uses in a year, they would, if fair-minded, be disposed to withhold judgment.

## Reclaiming the U-Boats' Toll by Novel Salvage Operations

HE toll of sunken ships occasioned by the advent of unrestricted U-boat warfare and "spurlos versenkt" promises to be a large one by the end of the war, in spite of all of the anti-submarine devices and protective means that have been promulgated and put into active practise. As we approach the close of four years of the World War with twenty nations locked in a titanic struggle to see whether Democracy or Autocracy shall prove to be the "survival of the fittest," the toll of the German Uboats and mines has mounted up into the hundreds of thousands of tons of shipping. Certain it is, from the present aspects of the one thousand and one problems of reconstruction which will come to our hands in the great aftermath of the World War that we shall be confronted with the unmistakable and undoubted need of a greatly increased tonnage of ships to or a greatly increased tonnage of ships to carry much needed supplies to the various countries now being devastated. Therefore, as we cannot build ships sufficiently fast to catch up with the gigantic shipping requirements which are sure to face us the day after peace is declared, we will have but one other ultimatum—that is, to devise some means of accurately locating and raising the hundreds of ships both large and ing the hundreds of ships, both large and small, which have been sunk by the enemy submarines.

There has been a veritable flood of patents issued in the past few years on many apparently feasible as well as many impractical schemes for raising sunken ships. In the present instance we shall examine the claims of three recent patentees who aim to provide apparatus for locating and raising the victims of the greatest submarine warfare ever conducted.

The first patent concerns a powerful telescopic electric searchlight for locating and inspecting sunken vessels. The details of this scheme are indicated in illustration "A," and were evolved by the fertile brain of Mr. William Zach Pulliam. This invention relates to submarine telescopes to aid in salvaging sunken vessels and the like, and as the patentee states in his specifications, the primary object of his inven-tion is to "provide a new and improved construction of telescope as well as a novel manner of mounting it upon the wrecking barge. Another object of the invention is to provide a telescope of the character illustrated and having an improved form of the objective fitted with a ring of powerful, incandescent electric lamps in such a manner that a more efficient use of the telescope may be obtained.

As is evident from the illustration, the collapsible telescope may be swung either up or down in a vertical plane, or from right to left in a horizontal plane, by virtue of its ball-mounted pedestal. The device is quite a large affair as may be imagined, and the operator sits in a seat placed on a carriage secured to the base of the telescope; in this way he may lear his telescope; in this way he may lear his telescope. scope; in this way he may keep his gaze centered thru the telescope and objective lens, the latter having an opening at the center to permit the operator seeing thru it. Electric feed wires pass down thru the interior of the telescope to supply current for the powerful electric lamps placed in front of the parabolic reflector which is mounted just back of the objective lens.

In order to operate this large exploring searchlight, the operator is equipt with a

loud-speaking telephone running to the engineer's post on the barge carrying the apparatus, and in this way he does not have to turn or move his position while inspecting a wreck, or when issuing orders to the engineer for raising or lowering the telescope cables. Current for the electric lamps is derived from a small dynamo driven by the steam engine of the hoisting derrick on the barge, or it can be supplied by storage batteries.

The telescopic searchlight just described

is for the purpose of inspecting salvaging operations, or for locating sunken ships, et cetera, while the illustrations at Figs. "B" and "C" show two novel schemes devised for the actual work of salvaging a

submerged wreck.

The salvaging apparatus illustrated in Fig. "B" was invented by Mr. John D. Hilliard, of Glens Falls, New York. This Hilliard, of Giens Falls, 1988 ingenious applications of electro-magnetism that we applications of electro-magnetism that we have encountered for some time. We have described from time to time in the ELECTRICAL EXPERIMENTER the famous "wireless pup" and the "sound-controlled dog," but the present electro-magnetic animal devised by Mr. Hilliard can only be known by one name—"sand-hog,"—for sand-hog it certainly is. The series of operations to be carried out in Mr. Hillard's ship salvage scheme is somewhat as folship salvage scheme is somewhat as fol-

He first provides an electro-magnetic, self-propelled double-wheeled pilot or "sand-hog," as we may call it. The detailed view of this most ingenious mechanism is shown at the right of Fig. "B." In brief, this almost human electro-magnetic pilot comprises a small double-wheeled truck or carriage attached to one end of a flexible hose or tube, thru which elec-tric control wires, etc., may be carried. It is also possible to project a comprest air is also possible to project a comprest air or high pressure water blast thru this flexible tube and out thru a nozzle fitted on the front of the sand-hog. The wheels of this curious looking self-propelled pilot are caused to revolve by means of a hydrostatic (water pressure) or electric motor, controlled from above. Powerful electromagnetic coils encircle the steel axled wheels, magnetizing them powerfully. Thus we see that a very curious and novel conwe see that a very curious and novel condition is provided, viz.,—that as the electric motor tends to rotate the wheels, either backward or forward as may be desired, these same steel wheels are strongly magnetized owing to the effect of the magnet strongly the strong of the magnet strong to the effect of the magnet strong the strong to the effect of the magnet strong to the effect of the effect of the magnet strong to the effect of the ef coils just described, and the sang-hog will therefore, if lowered into the water near the side of a submerged iron hull, tend to crawl along the surface of the hull with-

Armed with this semi-intelligent mechanism, the salvage engineers proceed to lower the magnetic pilot and its attached cable from the working barge in such a direction that the sand-hog will take hold of the steel side of the ship and start working its way down toward the keel. As the illustrations at Fig. "B" clearly indicate, the sand-hog manages to cling to the steel surface of the ship's hull, and by means of the comprest air or water jet blast, a path is cleared for it continuously thru the mud or sand in which the hull may lie. It is evident that as the magnetic pilot progresses it will blow a channel or trench for itself clear around and under the bottom of the hull, until it is once more in a vertical position on the opposite side of the

When the sand-hog has reached the position just mentioned, that is a vertical posi-tion on the opposite side of the hull, with tion on the opposite side of the hull, with the water jet nozzle pointing upward to-ward the surface, as indicated by means of a special electrical position-indicator at-tached to the pilot, then the time has ar-rived when a buoyant float attached to a light line can be shot thru the hose pipe by comprest air. The float emerges from the nozzle of the sand-hog and, due to its buoyancy it shoots to the surface of the water and is made fast to a second barge. The sand-hog now has its propelling mo-The sand-hog now has its propelling motor started up, but in a reverse direction, so that it backs up along the path it has previously pursued in crawling around the hull. It is then hauled into the starting position for a second trip under the hull, the line attached to the float having been secured at both ends. The successive operations are now easily understood so far as the sand-hog is concerned, and it is past around the hull as many times as is required in order to place the proper num-ber of cables or chains around the ship. Cables or chains of increasing strength and size may be progressively pulled around under the hull, starting with the thin float line, which is attached at first to a light cable and then a heavier one, et cetera.

Mr. Hilliard also provides a novel scheme

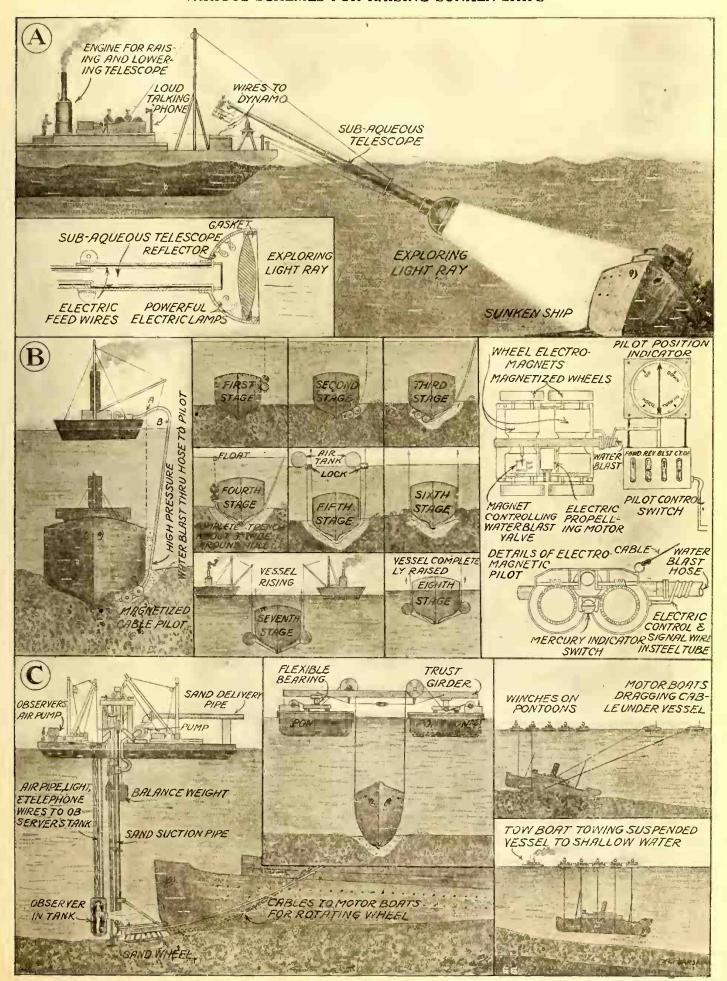
embodying the use of buoyant caissons or tanks for raising the wreck. His method of getting these caissons into position about the hull is very ingenious and may be easily understood by reference to drawing, Fig. "B." The first operation is to float the caissons into the proper position on the surface of the water. The cables from the opposite sides of the submerged hull are secured to other caissons, so that when the respective cables are pulled upward by the derricks and engines on the salvage the respective cables are pulled upward by the derricks and engines on the salvage barges, they will act oppositely so to speak, with the result that the caissons above one side of the hull will be pulled downward into position, while those above the opposite side of the wreck will be pulled down into their respective positions. In order to cause the caissons to sink easily their valves are opened so that water can be admitted; when they have been pulled down into position about the submerged hull, the water is blown out by comprest air thru a hose connecting them with powerful air compressors on the barges at the surface. When all of the caissons or tanks have been blown out, and provided they have been selected properly as to size and number, their total buoyancy will be sufficient to raise the submerged wreck. It is best, however, to have their total buoyancy a trifle less than that just required to raise the wreck and to supply the small extra lifting power required from the barge derricks in order to have better control of the ricks in order to have better control of the entire operation; otherwise the hull will rise too quickly. After the hull has been raised it can have any holes in its plates repaired by divers and the water pumped out. The salvaged ship can then be towed to the nearest dry-dock and repaired.

The scheme for raising sunken vessels illustrated at Fig. "C," is due to Mr. Charles B. Dawson, of Seattle, Washington. Mr. Dawson's ideas are in some ways quite

Mr. Dawson's ideas are in some ways quite elaborate, but he has them well worked out, and while in some cases it may be rather (Continued on page 280)

#### ELECTRICAL EXPERIMENTER

#### VARIOUS SCHEMES FOR RAISING SUNKEN SHIPS




## The Magnetic Storm

#### By H. GERNSBACK

HY" Sparks had stopt reading the New York Evening World: He contemplated his old meerschaum pipe meditatively while with his long and lanky index finger, stained by many acids, he carefully rubbed a long, thin and quivering nose. This was always a sign of deep, concentrated thought of the nose's owner. It also, as a rule, induced the birth of a great idea. Again, and very slowly he re-read the article, which millions that same day had read

disturbances affected all telegraph and telephone lines extending between Chitelephone lines extending between Chicago and the eastern cities. On telegraph wires of the Postal Telegraph Co. without regular battery being applied at terminal offices, grounded lines showed a potential of 425 volts positive, varying to 225 volts negative; the disturbance continuing between 12:15 A. M. and 9:15 A. M. At Newark, N. J., in the Broad Street office a Western Union opera-

fore you had uttered five words. His clear blue eyes, lying deep in their sockets, sparkled with life and intelligence and what Sparks did not know about electricity was mighty little indeed. I believe there is no mighty little indeed. I believe there is no electrical book in existence that Sparks had not devoured ravenously in his spare hours, while having lunch or else while in bed, in the small hours of the morning. His thirst for electrical knowledge was unbounded, and he soaked up every bit of information like a sponge. Yes, and he re-



. . . The President of the Giorious French Republic Shouts Dramatically: "Messleurs . . . le jour de Gloire est Arrivé . . . VIVE-LA-FRANCE!!"—and Throws in the Huge Switch With its Long Ebonite Handle. . . .

casually, without a quiver, let alone, a nose quiver. The newspaper item was simple enough

NEW YORK, Aug. 10, 1917.—An electromagnetic storm of great violence swept over the eastern section of the United States last night. Due to a brilliant Aurora Borealis,—the Northern Lights,—telegraph and long distance telephone, as well as cable communica-tions were interrupted for hours. No telegraphic traffic was possible between New York and points West. It was impossible to work any of the transat-lantic cables between 12:15 A. M. and 9:15 A. M., every one of them having "gone dead." The Aurora Borealis

tor was severely shocked, trying to operate the key, while long sparks played about his instruments.

played about his instruments.

Sparks rose excitedly and began pacing the cement floor of the vast Tesla laboratory, totally oblivious to the fact that he was sucking a cold pipe. The more he paced about, the more excited he became. Finally he flung himself into a chair and began feverishly to make sketches on big white sheets of drawing paper.

"Why" Sparks had been just an ordinary "Bug," an experimenter, when he entered Tesla's great research laboratory at the beginning of the great war in 1914. Tesla liked the keen, red-haired tousled boy, who always seemed to divine your thoughts be-

tained it, too. In short, the young prodigy was a living electrical cyclopedia and highly valued by his associates. No wonder Tesla in three short years had made him superintendent of the laboratory.

Of course, Sparks' first name was not really "Why." But someone had dubbed him with this sobriquet because of his eternal "But why is this,"—"Why why should we not do it this way"—"Why do you try to do that?" In short his first word always seemed to be "Why"—it had to be, in his unending quest for knowledge. And his "Why" was always very emphatic, explosive-like, imperative, from which there was no escape.

Ah, yes, his first name. To tell the honest

Copyright, 1918, by H. Gernsback. All rights reserved.

truth I don't know it. Last year in the spring when I went up to the laboratory, I thought I would find out. So when I finally located the young wonder, behind a bus bar, where he was drawing fat, blue sparks by means of a screwdriver, I told him that Lintended to write corrections that him. I intended to write something about him and his wonderful electrical knowledge. Would he be good enough to give me his real first name?

He was watching a big fuse critically, and in an absent-minded manner exploded: "Why"? That finished my mission. So for all I know his real name is "Why"

Sparks.

But we left Sparks with his drawings, in the laboratory. That was on a certain evening last fall. To be exact it was about 10 o'clock. At 10:05 Tesla accompanied by two high Army officials strolled into the laboratory where Sparks was still feverishly

engaged with sketches lying all about him.
Tesla who was working out a certain apparatus for the Government had dropt in paratus for the Government had dropt in late to show Major General McQuire the result of six weeks' labors. The apparatus had been completed that day and the General, a military electrical expert, had come over specially from Washington to see the "thing" work.

But before Tesla had a chance to throw in the switch of the large rotary converter, Sparks had leaped up. and was waying ex-

Sparks had leaped up, and was waving excitedly a large drawing in Tesla's face. He gushed forth a torrent of sentences, and for fully five minutes Tesla and the two Army officials were listening spell-bound to the young inventor. For a minute or two the three men were speechless, looking awe-

the three men were speechless, looking awestruck at Sparks, who having delivered himself of his latest outburst, now became normal again and lit up his still cold pipe. It was Tesla who first found his voice. "Wonderful, wonderful. Absolutely wonder-ful, Sparks. In a month you will be the most talked of man on this planet. And his idea is sound." This to the General. "Absolutely without a flaw. And so simple. Why, oh why! did I not think of it before? Come, let me shake the hand of America's youngest and greatest genius!" Which he did.

There then followed an excited thirty-

Which he did.

There then followed an excited thirty-minute conversation with the two army men and an endless long distance talk with the War Department at Washington. Then there was a rush trip to Washington by Tesla and Sparks, conferences at the War Department, and finally a few days later Sparks went to the White House and was presented to the President, who was highly enthusiastic about the model which Sparks enthusiastic about the model which Sparks and Tesla demonstrated to the head of the Nation. Still later there were certain rush orders from the War Department to the General Electric and Westinghouse Com-General Electric and Westinghouse Companies for many big, queer machines, and these same machines were shortly.

But here the Censor bids us an emphatic "Halt." One may not even now divulge certain military information. You appresists that ciate that.

Baron von Unterrichter's flying "Circus" was getting ready to bomb a certain American depot behind the lines. The Americans of late had shot down entirely too many of the Baron's flyers. Only yesterday von der Halberstadt—a German ace himself—and one of von Unterrichter's closest friends had been downed, and killed right inside of the German lines. So the Baron inside of the German lines. So the Baron was out for blood this sunny morning. As

"Verdammte Yankee Schweinehunde,\* we will show them who is master of the air hereabouts," shaking his fist at the American lines beyond.

"Sie, Müller," this to an orderly.
"Zu Befehl, Herr Leutnant," replied the young orderly as he came on the run, click-

ing his heels together, hand at his cap.
"Versammlung, sofort," barked the chief,
as he hastened Müller off to summon post haste every man of the aerial squadron for the usual conference before the attack.

In less than ten minutes the thirty flyers were standing drawn up at military attention before their chief, forming a half circle about him. Von Unterrichter's instructions were simple enough. This was a reprisal raid; von der Halberstadt's death must be avenged, fearfully avenged. No quarter was to be given.

A The live state the time that the state substitution of the state of IN THE SEPTEMBER "E.E."
YOU WILL FIND:

"New Aerial Lasso to Destroy Enemy Aeroplanes," by H. Gernsback.
"Recent Electrical Ideas Applied to Submarines and Torpedoes."
"Telephoning Directly To and From Moving Trains."
"A New Wave Motor That Uses the Energy in Every Motion," by E. D. Stodder, an expert on Wave Motors.

Motors.

"The Einthoven Galvanometer-Its Theory and Construction Details with

Photos of Instrument Actually Built," by Samuel D. Cohen. "Coney Island's New 1918 War Feature—'Over There'—Read How Electricity Works the Whole Show,' by George Holmes.
"Artificial Diamonds and Rubies—

How They Are Made in the Electric Furnace."

How I hey Are Made in the Electric Furnace."

"The Phenomena of Electrical Conduction in Gases V—Weighing an Ion," by Rogers D. Rusk, MA.

"An Electrical Laboratory Switchboard—How to Build a Real One." by Harlan Danner.

"Glass-blowing Lessons—How to Heat and Bend, As Well As Build Glass Chemical Apparatus—Part I," by Prof. Herbert E. Metcalf.

"Ohm's Law Applied to Alternating Current Circuits—A Clear Exposition of All the Usual Problems," by Arno A. Kluge, Instructor in Radio, University of Nebraska.

"New Direct Reading Radio Chart Which Solves All Calculations in Wave-length, Inductance and Capacity," prepared by a Marconi Radio Engineer.

"Popular Astronomy — Third"

gineer.

"Popular Astronomy — Third Paper," by Isabel M. Lewis.

"How and Why of Radio Apparatus—Part X," by H. Winfield Secor.

<u> Sanananana ataka atamban parangankun pangangan kutan kutan</u> "Dieses Amerikanische Gesindel!"-here his voice rose to a shrill pitch, "must be taught to respect us, as never before. The orders are to bomb every American base

gling in mid-air,-where was German prestige coming to with such methods. Plainly

tige coming to with such methods. Plainly the men did not like such liberties with their honor, but orders are orders. They grumbled audibly and cast not very encouraging looks at their chief. Even his parting shout: "Vorwärts-für Gott und Vaterland," failed to bring the usual cheers. Promptly on the minute of 10 fifteen flyers of the "Circus" rose, like a flock of big white sea gulls, heading in "V" formation towards the American lines. Von Unterrichter was leading his herd in a big Fokker. He was out for blood and he meant to have it. His face was set, his jaws clenched like a vise. Hate was written in large characters over every feature faws clenched like a vise. Hate was written in large characters over every feature of his face. Why didn't these Dollar-jäger stay home and mind their own business chasing their dollars? What right did they have in this fray, anyway. "Elendige Schweinebande," he spoke out loud, to betar worth his current his current

But where were the Yankee Flieger to-day? The Baron's "Circus" was up one thousand meters and less than a mile away from the American first line trenches, but still no machine in sight, either American or French. Strange. Quite an unheard of occurrence. Afraid? "Unsinn," he mutoccurrence. Afraid! "Unsinn," he muttered to himself, they were not the sort to be afraid. Von Unterrichter knew that. For the first time he felt a vague sort of uneasiness creeping over him. He could not understand. There was not a Flieger anywhere in sight. None of the ground that were the ground the ground that were the ground that we ground the ground that wer either, as he scanned the vast saucer below him thru his Zeiss. Was it a new trick,

Before he finished his train of thought, his engine stopt dead. Cursing volubly he made ready to "bank" his machine in order to volplane down behind his own lines. He congratulated himself that his engine had not stopt later while over the enemy's lines, but his pleasure was short-lived. For he suddenly became aware of the fact that there was a supreme quiet reigning all about him. Why did he not hear the loud roar of the other fourteen engines, now that his own engine was quiet? Looking

that his own engine was quiet? Looking around he perceived with horror that every one of the fourteen machines of the "Circus" had simultaneously "gone dead," too, all of them now volplaning earthward.

Sick with an unknown terror, von Unterrichter made a clumsy landing in the midst of his other flyers, all of them pale, some shaking, some with a strange animal expression in their eyes. What unknown, invisible hand had with one stroke disabled the fifteen engines over thousand weters. the fifteen engines, one thousand meters

above the ground?
"Himmelkreuzdonnerwetter," shrieked von Unterrichter jumping to the ground, near his airdrome. "I... cannot" ... here his voice broke. For the first time in his life the young Prussian was speechless. He then stamped his foot in a frenzied fury, but finally gave vent to a full round of cursing, as only a Prussian can curse. At last he collected his senses sufficiently to look for the cause of the mysterious occurrence. It only took five minutes to find it. His mechanician pointed minutes to find it. His mechanician pointed

to the magneto.

"Kaput," he said laconically, if not gram-

matically.
"Auseinander nehmen," commanded the chief.

It took the deft mechanician but a minute to take the magneto apart, and to withdraw the armature. He gave it one look and with a sickly smile uttered:

"Ausgebraunt, Herr Leutnant." Herr Leutnant took the armature into his own bands, and inspected it critically. Sure

hands and inspected it critically. Sure enough it was burnt out, if ever there was a burnt out armature. Perhaps fused would be a better term. The armature was (Continued on page 267)

<sup>\*</sup>For translation of foreign terms see end of this

## Electricity and the Range-Finder in War

S many people are aware, the matter of determining accurately the range between a certain gun or battery of guns and the enemy target, is a very important factor in all military

on your superstructure and gun deck, pos-

Thus we see that the man at the range-finder has a very important mission to fulfill, when he straps the head 'phones and




Photo by Central News Photo Service

Getting the Range. Jackles on an American Battleship Getting the Range by Means of the "Range-finder." The Man with the Telephone Apparatus Attached to His Head Controls the Sighting of the Gun and Telephones the Men In the Turret When the Object Is In Range.

and naval maneuvers. Not so many years ago when the range of artillery was quite insignificant compared to that of today, the matter of range-finding as it is known, was an unknown study. All that the officer in charge of a gun battery had to do in those days was to check up the first few shots fired and by watching the effect and the point hit by the projectile thru his telescope, or in many cases simply with the naked eye, the particular gun firing the shots could be readily elevated or lowered so as to change the trajectory of the projectile. But in the past twenty-five years the hit and miss principle of range-finding has been done away with and a number of has been done away with, and a number of more or less accurate range-finding instruments developed, some of which are very ingenious indeed, and extremely accurate for comparatively long ranges.

The photograph herewith shows one of Uncle Sam's latest types of accurate range-finding instruments installed on board a modern dreadnought. The Jackies are shown in the act of determining the range of an object which has been selected as a target for the ship's giant guns, several of which can be seen in the background pro-truding from their turrets. The operator peering so intently into the eye-piece of the range-finder, and who is wearing a pair of sensitive telephone receivers as well as a transmitter strapt to his person, is one of the most important men in the crew of any

fighting ship whether large or small, for if he makes an error in reading the dials of the range-finder, then the enemy may escape being hit. As becomes evident, time is the essence of every naval engagement, for in a few minutes time the enemy if not disabled by your own guns will in all probability plant the major part of a broadside

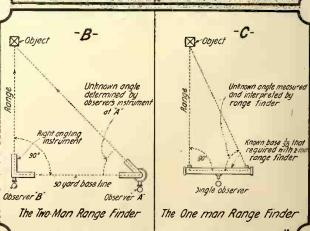
transmitter on, and proceeds to turn the lenses and other paraphernalia fitted on the range-finding tube, for it is he who controls the sighting of the big guns. It is he who determines the range or changes in range, etc. He telephones these figures to a staff of engineers who are in constant touch with the "gun pointers" in the turrets below. A single range-finder may be quickly disabled even in a long range engagement, and so every war-ship carries at least two range-finders. The large super-dreadnoughts carry as many as a dozen on board, some of them being situated on top of the steel fire-control masts, while others are located in less conspicuous locations.

The diagramatic illustration herewith will help to explain how the mod-ern range-finder does its work. Referring to Fig. A, we have a sectional view of the present day "one-man" range - finder. "one-man" range - finder.
This comprises two prisms known as the right and left prisms, which are made adjustable by means of thumb screws protruding from the casing of the apparatus. The right and

left prism telescopes can be trained on the distant object, and the refracted rays from the prisms are past thru a pair of objective lenses in the manner illustrated. These right and left rays pass along thru the center of the blackened range-finder tube and meet in the center where there is positioned two central reflectors. At this juncture it is well to note the two views shown in the circles at the bottom of Fig. A. These two circles at the bottom of Fig. A. These two views show the image of a distant target (a church) as it appears in the eye-piece of the range-finder, before the right and left prisms are adjusted to "coincidence" and "after coincidence," the latter or right hand view being the one observed by the range-finding officer at the point where the instrument indicates on a specially calibrated dial the correct range in yards. As will be noted from Fig. A, the upper semiwill be noted from Fig. A, the upper semi-circular image is the one reflected by the left hand prism. A dividing line separates the two images, and in the present case the instrument is adjusted until the tower of the church slides along toward the left until it is exactly in line with the remaining portion of the tower appearing in the lower image.

So much for the physical action of the "one-man" range-finder. But this does not tell us yet just how the range is determined, excepting that we have learned that when the images coincide, that the instrument the images coincide, that the instrument indicates the range in yards on a calibrated dial. Probably we will do best to go back a few years to the time of the Boer War in South Africa. At that time the English Army had considerable range-finding to do down among the Köpjes of "Oom Paul's" land. Briefly explained, the "two-man" range-finder then used works after the fashion illustrated in Fig. B. It must be considered before going further, that every (Continued on page 278) (Continued on page 278)

Lest prism Range determining drum Image reflected by left prism Object as seen in Eye piece. Image reflected by right prism. Before Coincidence S-Object -C-X-Object



Details of Range-finder and How the Range is Automatically Calculated When the Base and One Angle of a Right-angled Triangle Are Known.

#### WOMEN TO LEARN X-RAY WORK.

T seems that with the war's progress, and its constant inroads upon our male population, it behooves itself upon the women-folk who are left at home to in some way fill these vacancies, so that the speed of war preparations may be kept up to the highest standard.

Also it is to be noted that a steady drain is being made from the ranks of technically

## MOBILE X-RAY NOW USED AT FRONT-LINE TRENCHES.

The Committee on Public Information, Division on Woman's War Work, issues

the following:

The X-ray is now carried to the frontline trench for the benefit of wounded soldiers, so that no time may be lost in ascertaining the condition of wounds. The Army
Medical Department has developed a mobile X-ray outfit, carried on a standard
Army ambulance slightly modified.

This outfit includes an X-ray table, a dark room, also a complete set of apparatus for the localization of foreign bodies. Fully as expert work can be done with this mobile outfit as in any base hospital X-ray department. Its use in the field makes it possible for the surgeon at the front to send a complete report of a soldier's condition when a man is transferred to a hospital back of the lines.

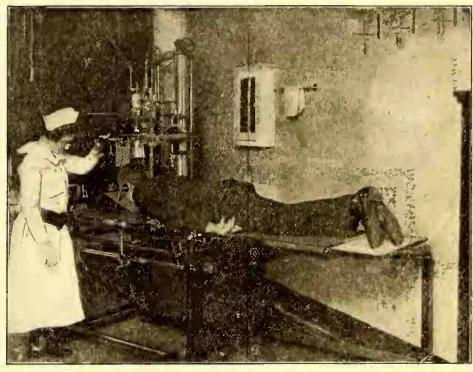
#### ELECTRIC MACHINE MAKES FIFTY YARDS OF BAND-AGES A MINUTE.

The machine being operated by this nurse is expected to revolutionize the making of gauze bandages. It is the invention of J. A. Butler, of Boston, and has been installed in the New England Surgical Dressings Committee workroom.

According to reports the machine is working very satisfactorily. It produces two sizes of folded bandages, one four inches and the other three inches wide. They are folded four or eight times as desired. The machine is capable of turning out 50 yards of bandages in a minute depending on the skill of the operator, which is a great deal faster than the usual method of hand manufacture.

trained men which of necessity cripples to quite a large extent the wheels of industry. Women have been excluded from the regular service of both the Army and Navy with a few exceptions, such as Yeoman, etc.,

ties of the women folk in the radio service, including the training of drafted men. Now a new branch of scientific study is about to be placed at their service and one that will yield a substantial remuneration for the



How Young Women Are Being Taught X-ray Technique at a New York College. They Are Put Thru a Rigid and Thoro Course Which Fits Them for Service with Uncle Sam's Fighting Legions Whenever They Are Called.

but it is undoubtedly a fact that their services would be much in demand in civilian walks of life were they properly trained to fill the constantly growing vacancies.

Foremost in the ranks of institutions

Foremost in the ranks of institutions who have started in the work of training women for war work may be mentioned the Hunter College of New York City. We have published from time to time the activi-

time and expense of the course, while at the same time aiding the country in its fight for Democracy.

The course is a special term from June 3rd to August 10th in X-ray work. So far there have been several hundred requests for admission to the course but the school will only be able to handle a limited number of classes. There will be ten students to a class and in making up these classes preference will be shown to those who have been nurses or are acquainted with medical practise. This was only decided upon after due consideration, and it was shown that those already having some training would be all the quicker able to fill the many vacancies at present.

The installation of the apparatus will be taken care of by a large New York X-ray apparatus concern and the cost will be near the three thousand mark. It will be of the best and capable of a very wide range of work.

of work.

The course itself will be under the supervision of Dr. Raymond Bartlett Earle. Dr. Elsie Fox, Roentgenologist in charge, City Hospital, will be the X-ray instructor, and an advisory board of prominent doctors and surgeons will complete the list. There will be an afternoon course and also one in the evening consisting of the following subjects: X-ray, including the action, care and operation of the machine, anatomy, French conversation and physics lectures, after which will come the hospital observation in which the students will act as assistants in the taking of actual X-ray photos.

The course will be very thoro, making it necessary for one undertaking it to apply oneself conscientiously to the serious work in hand and none but those attaining a mark of eighty per cent or more will receive a certificate. It is not to be doubted that all taking it up will have the ambition make good in order that the government may call upon them when necessary.



Photo © by Underwood & Underwood

This Remarkable Electric Bandage Maker Turns Out Fifty Yards of Bandage a Minute. It

Produces Two Sizes of Folded Bandages, One Four Inches and the Other Three Inches Wide.

## How Birds Take Their Own Pictures Electrically

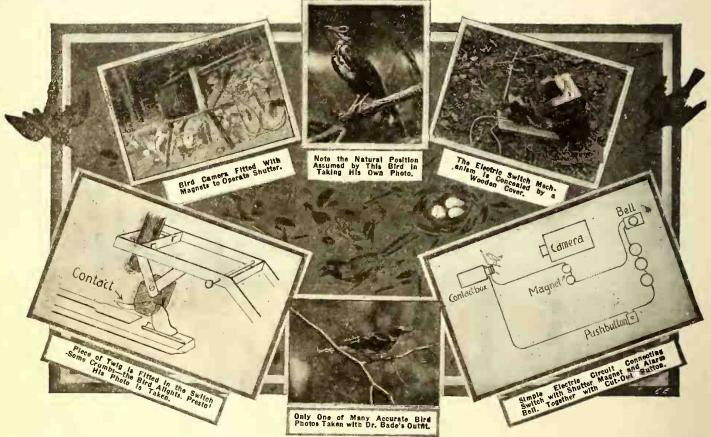
By Dr. E. BADE

T is difficult to take good animal pictures in the open for the simple reason that the camera sees differently than the human eye. The various colors of nature do not sensitize the film in proportion to their light values, and since the film is color blind, it interprets little more than light and dark.

like arm. The "V" shaped piece of metal fits loosely between the wooden support and slides with its heavier end in the groove. When the twig is pushed downward the lighter end of the metal touches the flattened wire. This closes the circuit.

The camera is placed upon a small table or an especially contrived tripod upon which

into the circuit. This button is placed at a little distance from the camera but still within sight of it. When the operator sees a bird advancing towards the contact box, he presses the button and the picture of the animal will be taken, provided that the birds jumps upon the twig. When he sees that other birds are in the vicinity which he



The difficulties of approaching the animal one desires to photograph can be surmounted with the following electrical device. This contrivance consists of three dry cells, an electric bell, a small electromagnet, and a contact or switch box. The contact box consists of a strong wooden base upon which is screwed a support for a movable scale-like contrivance. A strong wire rod, or a long nail is used for a pivot. One arm of the scale extends about four inches. At the extremity of this arm a light twig is fastened. Just behind the pivot the other arms slopes gently downward and ends in a box-like receptacle into which stones, pieces of iron, or lead are placed, so that this end little more than counterbalances the other arm. The first arm, to which the twig was fastened, also carries the contacts which only closes the circuit when a bird is sitting on the branch. As can be seen from the accompanying drawing, the wires carrying the current are here interrupted and flattened. One end of the wire is rounded into a shallow groove, while the other is flat. Just above the two flattened wires is a "V" shaped piece of copper, supported by a piece of wood which in turn is fastened to the movable scale-

the electro-magnets are fastened. camera used in this case was a Graflex, having a push button which releases the shutter. A large angle iron was taken, a knob The knob was adjusted so as to come into contact with the push button, while the weight at the other end of the iron was increased until a slight pressure released the shutter. The magnets were then placed upon a projecting support so that they come upon a projecting support so that they came within an eighth of an inch of the angle

The camera is now focust upon a twig or any other suitable object fastened to the arm. The instant a bird hops upon the twig the circuit is closed and the magnet is en-

the circuit is closed and the magnet is energized, instantly drawing the angle iron downward. This releases the shutter and the photo of the bird is secured.

It will be found advantageous to introduce an electric bell into the circuit as it instantly rings when a picture has been taken, thus enabling the operator to reload the camera at once.

It will be found that certain birds for

It will be found that certain birds frequent certain places more than others. Now, in order to secure a variety of birds, an electric push button is also introduced does not desire to photograph, the push button is released. Should the bird hop on the twig, the circuit will not be closed, and no picture will be taken, since the circuit at the push button remains open. But press the button and the picture of the bird is instantly taken.

Of course, this device must be placed where from previous observation birds have been frequently seen. These places are usually found near or at bird-houses or bird-baths. The birds can also be attracted to certain places by food. This is placed out a few days before the camera is used so that the birds will become accustomed to this contrivence. this contrivance.

BIG TURBINE FOR NEW YORK. The United Electric Light and Power Company of New York City has recently placed an order with a large Pittsburgh electric manufacturing company for a 22,000 kilowatt turbo-generator set. The gigantic generator will be rated at 25,900 kva. at 85 per cent power factor, 8,000 volts, 3-phase, 62½ cycles. It will be direct-connected to a steam turbine. The order includes a 40,000 sq. ft. surface condenser and the usual auxiliaries.

## The Electrical Women of England

By ALBERT H. BRIDGE

UITE early in the war it became obvious to the British Ministry of Munitions that if fighting men were to be released from industry without reducing the output of war requirements, women must take their places.

Those of us who have been more or less closely and sympathetically observing the course of such matters all along, know something of the difficulties that have lifted something of the difficulties that have lifted their ugly forms and spread themselves across the path of progress; we also know with what tact, adaptability and determina-tion each new critical situation has had to be negotiated. Prejudices from employers and prejudices from workmen, had to be broken down a bit at a time, and all the while headway had to be made with the suitable training of educated and other women. Only the most imperative demand of absolute necessity made the change possible so that it may be said that under the influences of compulsion we have been able to secure practical experience of inestimable engineering value which we might not have had in decades of normal operations.

Gradually our women were brought under training for special operations, and work to which women had never previously put their hand was soon proved to be well within the compass of their strength and their adaptability. In practise such results have been obtained as should demolish absolutely all prejudices so far as individual or ultimate efficiency is concerned. Just now, when still more men of military age

of electric lamps in which substitutes for platinum formed a special feature. But where in the old days ten women were engaged in electrical manufacturing activity, there are now thousands of them and the number of operations, or classes of service rendered by them, have increased correspondingly.

By courtesy of the Ministry of Munitions the writer is able to illustrate some typical examples of what English women are doing in electrical works. Before the war we regarded with distinct amusement a novel departure in American electrical practise when we read in the electrical press that at some small out of the way station in the States a woman part-proprietor ran the plant. We even looked upon it as a freak perhaps you Americans did so too—but such is not the case today. We now lave women working in some of the largest power stations in the United Kingdom. Experience with them on the whole is not unsatisfactory, yet I believe I should feel pretty safe if I had to predict what would happen in this particular connection after the war.

One of the accompanying photographs shows a woman engaged in electricity works service—in charge of a switchboard for 500 kilowatts. I recently inspected the most complete and educative official collection of specimens of electrical work the product of woman skill and labor—and I saw photographs of women engaged in charge of a 1,000 horsepower steam engine, another attending a 300 kilowatt direct

is but an illustration of the deftness, skill, is but an illustration of the deftness, skill, ability and willingness that women are demonstrating every day in a host of other departments of industry directly or indirectly connected with munitions production.

The position up to date is: there are 950,000 women engaged on munitions products! Mr. Ben H. Morgan, who was for two years Dilution officer under the British Ministry of Munitions gives up to trader.

Ministry of Munitions gives us to understand that they are turning out nearly onethird of the total output!

## NAVAL AVIATION WIDE OPEN FOR YOUR TRADE.

"Here's a chance to enroll in the United States Naval Reserve Force and work at your own trade.


The naval aviation section needs a great number of men immediately. Good ratings and good pay are possible for qualified men. Here is the list of ratings and the necessary trades.

Machinists' Mates—General machinists, automobile mechanics and assemblers, toolmakers, diemakers and similar mechanical

Quartermasters-Cutters and cloth fitters, upholsterers, canvas workers, painters, tent

Carpenter's Mates-Woodworkers of all kinds.

Blacksmiths-Toolsmiths, forge men, furnace men, etc.



How the Women of England Are "Doing Their Bit" by Building and Operating Electrical Machinery. Left—Winding A. C. Induction Motors; Center—One of the Many Central and Sub-station Switch-board Operators; Right—Assembling Small Motor Commutators.

are leaving the bench for the camp and the trench, experience and necessity are working hand in hand to that end.

It was, of course, no new thing for women and girls to be engaged upon many small electrical manufacturing operations. Years before the war the writer had witnest their efficient employment in electric wire and cable factories, in armature winding work, electric lamp manufacturing and testing, in conduit and switch work, and in the making of numerous small accessories. In one case in London a factory was run for a time in which crippled girls, exclusively, were engaged in the manufacture

coupled engine set, others building small commutators, operating presses for armature work, assembling ironclad switchgear, erecting switchboards, driving 40 ton cranes. driving electric trucks, conducting electric welding operations, making electric contact mines, making parts for internal combustion engines, sparking plug parts, magnetos, lampholders, lighting switchboards for mechanical transport work, etc.,—indeed a mere catalog of the different occupations in which they are engaged, tho it would prove their multitudinous and multifarious nature, would be monotonous. Yet what is happening in the electrical world

Shipfitters-and all kinds of sheet metal workers.

Coppersmiths-

Applicants must be American citizens from 18 to 35 years of age. Draft registrants will be accepted upon presentation of a letter from their local boards.

Men of the foregoing trades will be sent to school for special training.

Applicants may enroll at 51 Chambers Street, New York, or at any Naval Re-cruiting Station in the United States. There you are. Now sign up and help the Navy Airboats get the U-boats."

## Popular Astronomy

THE GASEOUS NEBULAE—SECOND PAPER

By ISABEL M. LEWIS

Of the U.S. Naval Observatory

HERE exists in the heavens, at a conservative estimate, from half a million to a million nebulae that are visible in the greatest telescopes. A very few of these, notably the Great Nebula in Orion, the Great Spiral Nebula in Andromeda and a particularly bright

tary nebulae, and the mysterious spiral nebulae. Members of the first two groups are strictly gaseous in their nature, but the last group, which includes by far the greater number of all the nebulae, has characteristics that seem to point to an entirely different origin.

An Irregular Nebula In Cygnus (N. G. C., 6960). Photographed by G. W. Ritchey with the two-foot reflector of the Yerkes Observatory.) This Nebula Appears in One of the Denser Portions of the Milky Way. Note That It Extends Across Regions Occupied by Many Stars, a Proof of its Tremendous Size.

nebula in the Southern Hemisphere can be nebula in the Southern Hemisphere can be faintly distinguisht without telescopic aid. So extremely faint are the great majority, however, that it requires all the light-gathering power of the most powerful telescopes, aided by photographic exposures of several hours' duration, to bring out the details of their varied and intricate structure

Altho the nebulae are most diversified in their general appearance, they may all be classified into three groups: the vast irregular nebulae, the comparatively rare planeIn fact, it may turn out that the spiral nebulae are not nebulae at all. This most puzzling group which has been the subject of an unusual amount of investigation and discussion in the past few years will be treated of separately in another article. We will consider here only the true gaseous nebulae—the planetary and irregular nebulae.

Gaseous nebulae can be distinguisht by the nature of their light which gives, when examined with the spectroscope, what is known as a bright-line spectrum. Accord-

ing to the first law of spectrum analysis such a spectrum is characteristic of incandescent gases shining only by their own light under low pressure. What these gases are can be determined from the positions of the lines in the spectrum, since to each chemical element belongs always to each chemical element belongs always the same line or set of lines in the spectrum. It has been found that all gaseous nebulae are composed of hydrogen and helium gas and an unknown gas found only in gaseous nebulae and named for that reason nebulium. This peculiar gas is characterized by a bright line in the green part of the spectrum that gives a greenish tinge to the gaseous nebulae. They are for this reason sometimes referred to as the green nebulae to distinguish them from the white nebulae to distinguish them from the white or spiral nebulae. It is believed that the presence of nebulium may be due to some form of electrical excitations existing in extremely rare gases.

The irregular nebulae are, there is every reason to believe, the primordial stuff from which the stars are made. They fill a tremendous volume of space but possess very low density and small total mass. This is evident from the fact that they are certainly as distant as the stars, with which they are frequently associated and yet they cover an apparent space in the heavens that they are frequently associated and yet they cover an apparent space in the heavens that would be filled normally by hundreds, or in some cases thousands of stars. When we consider that the average diameter of a star is about a million miles and that within a sphere whose radius is, according to Newcomb, 412,500 times the radius of the earth's orbit being 93,000,000 miles) there exists but one visible star, on the average, we begin to realize how enormous must be the volume of space filled by the vast irregular nebulae. Were they not of small mass and low density, their gravitational force would be so great that they would draw to them all the neighboring stars.

Estimates of the densities of the gaseous nebulae are usually placed between one

nebulae are usually placed between one



A Typical Planetary Nebula—Note Strong Central Star-like Condensation. (Photo-graphed with the Crossley Reflector of the Lick Observatory.)

hundred thousandth and one millionth of the density of the earth's atmosphere. It has been found very difficult to explain how the luminosity of the gaseous nebulae is maintained under the conditions of extremely low temperature and pressure that must prevail everywhere, except in the more central portions of the nebulae. It is believed that the light of the gaseous nebulae must be due partly to some form of electrical excitation. It is not understood, moreover, how the nebulae can show the complex structure that characterizes the complex structure that characterizes them under the force of gravitation alone. Some other forces such as electrical repulsion or radiation or light pressure must be at work as well.

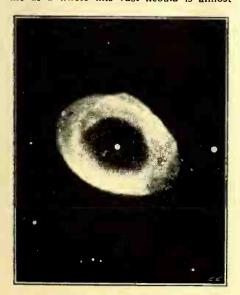
Irregular and planetary nebulae bear a strong resemblance to each other in some respects, yet differ radically in others. Both types show a marked preference for the plane of the Milky Way, the fundamental plane of the sidereal universe. They are found most frequently where the star clouds are densest, and they are as often as not associated with stars that are classified as young stars. They are never connected with stars of an advanced type. connected with stars of an advanced type. The stars enmeshed in the gaseous nebulae are the helium stars, or as they are frequently called the Orion stars, because they occur in such great numbers in the Great Orion Nebula and its extensions. They Orion Nebula and its extensions. are characterized by their extremely low density and intense blue light. Great star groups such as the *Pleiades* and the chief stars of the constellation Orion are sometimes enwrapt in one vast irregular nebula which often condenses locally around con-spicuous stars of the group. At the very center of the Great Orion Nebula is a multiple star of six components that is beyond a doubt physically connected with the Great Nebula. All the conspicuous stars of the Pleiades are surrounded by a faint nebulous haze which appears to shine partly by reflected light from these stars and

partly by its own luminosity.

Portions of these great irregular nebulae are non-luminous; dark streaks and lanes are frequently observed in the bright gaseous nebulae singularly devoid of stars as if dark absorbing matter shut off the light

from stars lying beyond.

Observations of the Great Orion Nebula have shown a whirling motion of its parts, tho as a whole this vast nebula is almost



The Ring Nebula in the Constellation Lyra (Photographed by G. W. Ritchey with the Five-foot Reflector of the Mount Wilson Solar Observatory). One of the Finest of the Annular Nebulae, a Variety of the Irregular Type of Gaseous Nebulae. Note the Central Star, Which is Physically Connected with the Nebula.

stationary in space. This brings us to the most marked point of difference between the irregular and the planetary nebulae, that of their motion thru space. The irregular nebulae are the most slowly moving of all celestial objects, being practically at rest or simply define they are acceptable. at rest or simply drifting thru space, while the planetary nebulae are to be classified among the most rapidly moving objects in

trophe, and that they have an unusual origin. Recent observations show that some of them are in rapid rotation. temptation to connect these in some way with the temporary stars or Novae (new stars) that apparently owe their origin to some celestial encounter is very great, es-pecially since the Novae are observed at a later stage to be surrounded by a nebu-



The Great Nebula In Orion (Photographed by G. W. Ritchey with the Two-foot Reflector of the Yerkes Observatory). This is Generally Considered to Be the Finest of all Nebulae as Well as One of the Most Magnificent Objects in the Heavens. The Distance of the Great Nebula is Uncertain, Tho It Cannot Be Less Than Several Hundred Light Years. According to Recent Investigations by Prof. W. H. Pickering, the Nebula is 6,250 Light Years Distant and its Diameter, including All the Ramifications That Envelope the Entire Constellation, is 1,700 Light Years. Upon This Assumption the More Central Portion Photographed Above, Showing the Multiple Star Theta Physically Connected with the Nebula, Has an Extent of Nearly One Hundred Light Years or More Than Six Million Times the Distance from the Earth to the Sun. The Entire Nebula Forms One Seething, Tumulituous Mass of Incandescent Gases Whose Density Has Been Estimated as Low as One-millionth of the Density of the Earth's Atmosphere.

the heavens, their speed averaging much higher than that of the stars. The planetaries are also extremely small as compared to the irregular nebulae, receiving their name from their resemblance to faint planetary disks. They are usually asso-ciated with a single star or show a starlike condensation at the center. There are, moreover, comparatively few of these objects, not more than one hundred and fifty being catalogued up to the present time. The latest observations seem to indicate that these small nebulae have arisen as a result of some celestial collision or catas-

lous haze bearing a strong resemblance in composition and general appearance to

in composition and general appearance to the planetary nebulae.

The spectrum of the planetaries is, on the other hand, very similar to a certain rare class of stars known as Wolf-Rayet stars. These stars, the Novae and the planetary nebulae are all closely confined to the plane of the Milky Way and some relationship between the three classes of objects may be traced as a result of further observations. observations.

We may now briefly summarize the (Continued on page 280)

## The Phenomena of Electrical Conduction in Gases

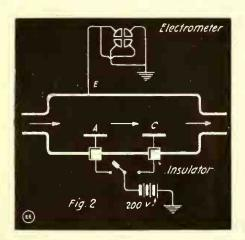
PART IV-WHY IONS DISAPPEAR

By ROGERS D. RUSK, M. A.

THE behavior of the electrically charged particles of a gas is at times almost magical in nature. Unseen forces may suddenly produce them and other unseen forces may as suddenly make them disappear. The scientist who wants to know whether or not a gas will conduct electricity must first know whether there are any ions present in the gas. If he wants to know just how much electricity will pass thru the gas he must also know how many ions have been pro-duced and how many have disappeared. It is a well-known fact that if an ionized gas is allowed to stand for some time it will in some way lose its ions and its power to conduct electricity. This seemingly mysterious phenomena, however, can be very easily explained by two words—diffusion and recombination.


Diffusion is the scattering of ions and their migration to a conductor where they lose their charge and recombination is the reuniting of the ions of a molecule again. The numerical figures which represent the rates at which these processes continue are called respectively the coefficient of dif-fusion and the coefficient of recombination.

In order to obtain these coefficients or rates of disappearance of the ions it is necessary in some way or other to count the ions or determine their relative num-bers at different times. An ion, however, is far too small to be visible even in the



Form of Tube Used for Measuring the Disappearance of lons by Recombination, with the Aid of a Quadrant Electrometer.

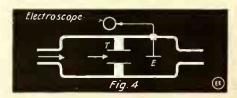
highest powered microscope. Moreover it is too small to ever be visible to the human eye. That may seem like a rash statement in this day and age of scientific miracles, and yet it must be remembered that the human eye is only sensitive to certain wave lengths of light. Now the ion would either reflect only a single pulse of light which would give it neither size nor shape, or it would reflect waves of light many, many times too short to affect the human eye. As long then as the human eye retains its present limitations, the ion will remain in-Notwithstanding the fact that we cannot see these particles we can prove their presence by means of the electroscope or electrometer, and we can obtain a measure of the total number present by measuring the total effect on the instrument. Much work of this kind, including the determination of the above two coefficients, has been done quite recently by the world's leading



Showing Arrangement of Neutral Molecules, Charged lons and lons Recombining.

physicists, including J. S. Townsend and J. J. Thomson of Frederic

Recombination is a very natural consequence of ionization and as its name implies, means the recombination of positive and negative ions just after they have been formed. For instance when a neutral molecule experiences the force of some ionizing agency it is torn asunder and forms two equal and oppositely charged ions; now these oppositely charged particles attract each other according to the laws of electric attraction, and if they are not suddenly driven far apart by some force, this attraction will cause them to reunite and thus form neutrally charged molecules again. This can be shown diagramatically as in Fig. 1, where each stage of the action is shown. In any ionized gas then, where there are equal numbers of positives and negatives, recombination will finally remove the conductivity of the gas. If there are unequal numbers of positives and negatives, the rate of recombination will depend upon the relative numbers of each. If the ions are removed from the field as fast as they are formed, that is by a saturation current, recombination will not take place. If, however, there is no electric field acting to remove the ions, the number will increase until they are so close together that they



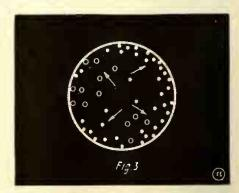
Method Used in Determining How Fast Ions Disappear By Diffusion By Means of An Electroscope, Which Measures the Amount of Charge in the Gas Passing Thru the Tube.

recombine as fast as they are formed or, in other words, the rates of recombination and ionization are equal; then the gas will have reached a steady state and the number of ions will be a maximum.

Scientists define the rate of recombination dn mathematically as -- and put it equal to

 $\alpha n^2$  where  $\alpha$  is called the coefficient of recombination and "n" is the number of ions of either sign present. It can be seen that a is merely a constant which expresses the relation between the rate of recombination and the number of ions present. As the amount of current which will pass thru a gas depends upon the number of ions present in the gas and the number of ions de-pends upon the rate of recombination, then the current depends on the rate of recom-

One of the earliest determinations of the coefficient of recombination was made by E. Rutherford in 1897, by the use of a metal tube similar to the one shown in Fig. 2, by blowing a current of jonized air thru it and measuring the conductivity at different distances along the source. For instance if the current from electrode C to E, is one-half what it is from A to E, then half of the ions have disappeared and the time taken for them to disappear was the time for the gas to travel from A to C down the tube. The only measurement it is necessary to take are the currents thru the gas at A and C, and the rate of flow of the gas from A to C. The rate of re-combination has been found to vary with the different methods of producing ions,



The Way In Which lons Diffuse to the Sides of a Containing Vessel.

showing that the kinds of ions that are produced, vary with the nature of the gas, and with the temperature and pressure.

Under certain conditions the disappearance of ions by diffusion is even greater than by recombination, hence it must be taken into very careful consideration. Diffusion is the thinning out or migration. Diffusion is the thinning out or migration of ions which may be due to the following causes: If there is a greater density of ions in one part of a certain volume of gas than in another part, the ions will spread out toward the less dense part. If ions of one sign only have been generated in a gas, any adjacent particles being of similar charge adjacent particles being of similar charge will repel each other and all of the ions will tend to spread as far away from each other as possible. This is true of like ions when both positives and negatives are present. Then when ions by any means approach the wall of the containing vessel or any

(Continued on page 279)

#### FARMERS LEARN ELECTRICITY.


The University of California is teaching farmers to use electricity. In the near fu-ture the indications are that the efficiency of electricity on the farm will be generally recognized and adapted.

## PHOTOGRAPHING AUTO PARTS WITH MERCURY VAPOR LAMPS.

A complete and accurate catalog of parts is one of the necessities for every automobile manufacturer. Every detail must be illustrated, either separately or assembled with others into one of the parts of the car. A unique method of taking the photographs necessary for these catalogs has been worked out by a prominent automobile manufacturer.

Use is made of an elevated platform under which can be placed a large flat wooden table. On this are arranged various items, each with its appropriate title and number, printed on a card, laid beside or below it. The boundary of the photograph is marked by black wooden strips. Thru a hole in the platform the photographer focusses his camera upon the display below. Light is furnished by four mercury-vapor tubes, hung underneath and near the edges of the platform. Due to the highly actinic quality of the mercury-vapor light, the exposure is much shorter than with other illuminants having the same apparent brilliancy.

This arrangement possesses numerous advantages, among which are that it enables wantages, among which are that it enables the various parts to be associated with descriptive text, or explanations of the workings of complex apparatus. Much greater speed can be made in getting out instructions, since only one photograph need be taken of the entire group. Photographing from above is also very much quicker than from in front, because the parts can be much more easily arranged on the horibe much more easily arranged on the horizontal platforms and removed or rearranged for the next picture, than where it is necessary to tack up the parts on a vertical background.—Courtesy Willys-Overland Co.



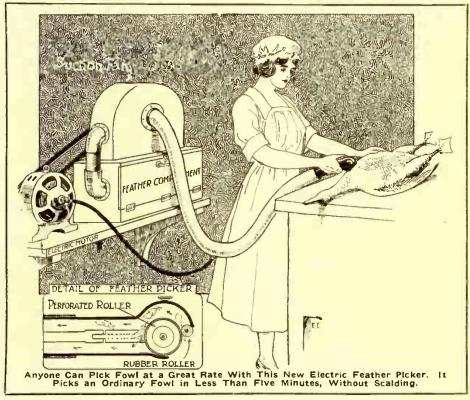
Photographing Automobile Parts With Mercury Vapor Lamps and Camera Set Vertically Above the Objects, Thus Saving Much Time in Arranging the Display.

## HUNS HAVE DEVICE TO HELP U-BOAT CREWS TO SURFACE AFTER WRECK.

Dutch newspapers describe a new method by which crews of U-boats escape from

#### ELECTRIC CHICK PICKER.

A machine invented by O. G. Rieske, of Buffalo, picks an ordinary fowl naked in less than five minutes. Moreover, no feathers are scattered. A small electric



their boats to the surface after they have been destroyed or wrecked. Statistics pre-pared by the German Admirality show that. despite popular belief, a submarine runs less danger in its operations than does the cruiser or other ship of war, and that de-spite the terrific strain, there has been a very small loss of life among

the crews.
When the U-boat is wrecked or disabled and lies on the bottom of the sea a little compartment on top is opened and a buoy which has been filled with air is released and at once rises to the top, carrying attached to it a steel cable. Equipt with "swimming vests," also inflated with air, the men climb to the surface by means of the cable. During this climb to the surface each man wears over his mouth and nose a small apparatus containing pure air, so that he is enabled to breathe oxygen. This apparatus at the same time purifies the carbonic acid, and keeps the air pure for several hours. The buoy on the surface also is equipt with an electrical apparatus so that electric waves can be sent thru the water calling for assistance. The buoys are large enough to accommodate nearly all the men of the crew. When danger threatens the

alarm is at once sounded and this new life saving apparatus is at once prepared for use, so that the men can leave a U-boat within a few minutes. It is said that this apparatus will make the operation of the U-boats as safe as can be devised for their crews. Thus it seems the Germans do find time to invent safety devices.

motor turns a suction fan, and also a roller contained within the instrument itself, the power being transmitted by means of flexible cable. The roller is hollow and its outer surface is pierced by a number of slits which permit the incoming blast pro-duced by the fan to pass freely thru it. The top of the instrument is hooded and attached to this hood in a little rubber roller which rests firmly against the surface of the large drum-like wheel. The feathers of the fowl, sucked up against the two rollers, are plucked by having to squeeze between the rollers, after which they are blown to a tank. A thumb contact permits the hood to be moved around on its axis, and thus the relative positions of the two rollers are adjusted according to the needs of each case. The smallest wild fowl or the biggest turkey may be plucked with equal ease. A fowl can readily be picked in the dry state, but ordinarily it is scalded.

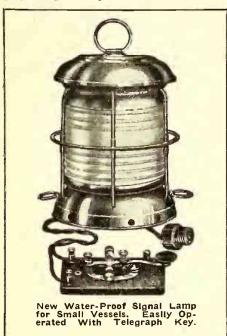
#### EMISSIVE PROPERTIES OF TUNGSTEN.

The emissive properties of tungsten have been investigated by two methods. One investigation consisted in the determination of the selective reflection of plane, highly polished mirrors of tungsten in the visable and in the infra-red spectrum. A depression was found at 0.8 in the reflectivity curve, which is the cause of a marked selective emission band found in incandescent tungsten.

The second investigation was on the selective emission of straight and helical filaments of tungsten, in which it was shown that the increased brightness within the helix is due almost entirely to multiple re-flection. The most important deduction is that the radiation from within the helix is not sufficiently close to that of a uni-formly heated inclosure to be used in the calibration of pyrometers.

## A NEW TELEGRAPHIC SIGNAL LAMP FOR MOTOR-BOATS.

In the accompanying illustration a tele-graphic signal lamp is shown which is now




being offered by a Boston concern. This lamp as illustrated, consists of a 7-inch by 10-inch brass anchor light with "Fresnal" lens. For use with it in signaling, a specially constructed Morse key is provided with heavy platinum points, the base of which encloses a condenser connected across points of the key to prevent arcing and to shorten the lag between make and break. An attachment plug and cord is provided so that the signal can be connected to any voltage electric circuit. It is very substantial and will stand any weather.

## A PORTABLE ELECTRIC AIR COMPRESSOR.

Here is a novel and efficient electric air compressor that is really portable. It is built as a compact unit, with electric motor, high pressure compressor and trans-mission all enclosed in one frame. All one has to do is plug in the nearest lamp socket, either direct or alternating current, connect the hose to your tire and turn on the switch.

The particular features in the construction of this portable compressor are that it is built as an integral unit, self-contained



in a metal housing; its efficiency is increased by means of forced air draft ventilation, operated automatically, keeping the motor and cylinders cool at all times. There is no water to freeze or to evaporate.


The motor is of the compensated series, interpoled type, which will operate on either direct or alternating current, so that a different machine is not required every time you move.

The wick feed system of lubrication is

used.

NEW SELF-CONTAINED MICRO-PHONE BUTTON.

If standard transmitters cost only a trifle, and were not much bigger than a thimble, every repair man could carry a few in his pocket. Then when a subscriber's instrument refused to talk for reasons unknown to the subscriber, and the repair man's ten mile trip disclosed a faulty transmitter, he could take a new one out of his pocket, screw it into place, and be on his way. A Chicago inventor, J. Skinderviken, has so nearly approximated this desirable condition that he leaves little to be desired in the way of transmitter repairs. He has been allowed a patent on a self-contained transmitter button which meets practically all the conditions of our first problem. Externally the button is merely a cone-



Assembly and Exploded View of Remarkable New Transmitter Button. It "Talks" in Any Position and Requires no Rear Bridge Sup-port.

shaped bit of brass with a threaded stem, a nut and a lock-nut to fit the hole in the standard transmitter diafram.

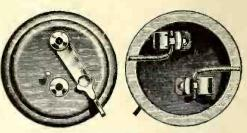
It has at least one paramount advantage over the regular transmitter. It talks equally well in all positions—vertical, horizontal, inverted, or at any angle. The method of repair used with this unique method of repair used with this unique microphone button is to remove with a small screw-driver the metal bridge common to all standard transmitters. This bridge the repair man puts in his pocket, to be referred later to the scrap heap. The button then is screwed directly to the transmitter diafram, without any support but its own screw stem. The whole affair can be executed in little more than a minute.

This universal position feature

This universal position feature makes the Skinderviken button very useful also in repairing hand-microphones, which are commonly subjected to the most severe distortions of position. The same is true to a lesser extent of the desk stand.

## NEW BATTERY SWITCH FITTED WITH SPRING BINDING POSTS.

A one point and two point wooden battery switch which is equipt with the spring binding posts are now on the market. The handle of this switch is made in one piece and all the metal parts of it, including the binding posts, are fastened to the wooden handle by means of eyelets. This, it is



One Point Battery Switch Provided With Spring Binding Posts.

pointed out by the maker, eliminates all screws and does away with the loosening of any parts. The switch can be quickly wired on account of the convenient construction of the spring clip binding posts which are employed, without the use of any tools.

#### A NEW MILKING MACHINE.

This new electric milking machine profits by all the mistakes made by others, it is claimed. The new milking machine has no rubber milk tubes. It is suspended under the cow and can't be kicked off; nor can the teat cups drop off and suck up dirt. It can milk a three- or two-teated cow as easily as a four-teated one, and can milk each teat independently. It has an exclusive type—three-sided inflation that positively insures a three-sided collapse from tip of teat to udder. It does not milk four teats at once, but two at a time, alternately.

teats at once, but two at a time, alternately.

The milk from each teat passes thru an The milk from each teat passes thru an unbreakable, transparent, straight celluloid tube that is easily cleaned. You can see the milk flow, and as each quarter is milked you can stop the action on it. These small unbreakable tubes take the place of the long rubber hose, an essential part of most milkers, and insure getting milk always as clean and pure as it is in the cow's udder. It also has a float valve that absolutely pre-It also has a float valve that absolutely prevents the milk being drawn back to the vacuum tank if the pail becomes full.

And it can be operated by an electric motor and in conjunction with any lighting plant.

The teat cups are radically new in design and exert a compound action; first it sucks milk from the teat by vacuum and then shuts it off completely by atmospheric release, exactly duplicating the natural hand method.—Photo courtesy Western Electric



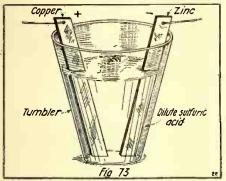
Note How Surcingle Holds Pail of This New Electric Milker Firmly in Place.

## Experimental Physics

By JOHN J. FURIA, A. B., M. A., (Columbia University)

Lesson 14—Current Electricity

N electrical charge in motion is called an electric current. Experiment 80.—When a Leyden jar is discharged, we get a momentary current. If this momentary current is allowed to pass thru a coil of insulated

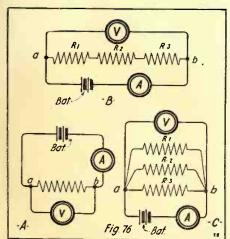


The Voltaic Cell—it Produces an Electric Current by the Chemical Action of Dilute Sulfuric Acid on Zinc and Copper.

copper wire which surrounds a knitting needle, we find that the needle has become magnetized. (See Lesson 11 for test of magnetism.) It is important to note that magnetism.) It is important to note that electricity in motion produces a magnetic effect, since so much of the value of electricity depends upon this effect. (This effect was discovered by Prof. Hans Christian Oersted of the University of Copenhagen in 1819. His experiment, known as Oersted's Experiment, marked the beginning of modern electricity.

Experiment 81—Only a small amount of

EXPERIMENT 81—Only a small amount of electricity passes thru the wire in experiment 80 because the current lasts for so small a fraction of a second. Galvani in 1786 discovered a chemical method for producing a continuous current and Volta in 1800 invented the voltaic cell (sometimes called galvanic cell). He placed a strip of zinc and a strip of copper in dilute sulfuric acid (see figure 73). If the terminals of this cell are connected to the coil surrounding the knitting needle for several seconds, we find the needle more strongly magne-tized than in experiment 80. Hold the wire connecting the terminals of the cell over a compass needle; the compass needle will be strongly deflected, i.e., the wire connect-

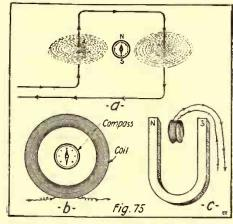


Various Problems in Ohm's Law. Resistance At A; B—Resistances in C—Resistances in Parallel.

ing the terminals carries an electric cur-rent. (This was Oersted's experiment). That the terminals of the cell are electrically charged before they are connected, can be shown by use of the electroscope of Lesson 13. On testing for the sign of the charge we find the copper + and the zinc —. See Fig. 73.

EXPERIMENT 82—Allow the current from problem with the control of the control

EXPERIMENT 82—Allow the current from a voltaic cell to pass thru a vertical wire (see Fig. 74) and sift small iron filings around the wire. We find that the magnetic field consists of concentric circles lying in a horizontal plane. On exploring with a small compass we get results as in Fig. 74. On reversing the current the compass reverses. The direction of the magnetic field (the direction in which the N pole of a compass points) is related to the direction of the current by the right hand rule which is stated as follows: "Grasp the wire in which current is flowing by the right hand so that the thumb points in the direction in which the current is flowing; then the magnetic lines encircle the wire in the same direction as do the fingers of the the same direction as do the fingers of the hand." If instead of passing the current thru a single vertical wire we allow it to



Various Actions of Magnetic Fields. The Gal-vanometer Works Upon the Principle That A Magnetic Needle (b) in a Coll, or a Current-Carrying Coil in a Magnetic Field (c) will Tend to Move.

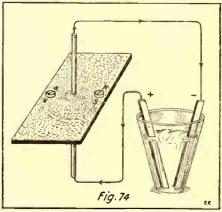
pass thru a wire bent as in Fig. 75 (a) we have a still stronger magnetic field and if we use a coil as in Fig. 75 (b) the strength is increased still more, since each turn adds to it. Using more current also adds to the strength of the field. A compass needle placed in the center of the coil 75 (b) will be deflected and the greater the current the greater the deflection. All instruments for measuring current consist essentially either of a compass needle at the center of a fixt coil as in Fig. 75 (b) or of a moving coil coil as in Fig. 75 (b) or of a moving coil suspended between the poles of a fixt magnet as in Fig. 75 (c). The passing of the current thru the coil produces a deflection as in Fig. 75 (b) of the needle and in Fig. 75 (c) of the coil.

Such an instrument is known as a galvanometer. When calibrated to give the strength of current directly it is called an ammeter. The ammeter has low resistance so as to oppose the passage of electricity.

so as to oppose the passage of electricity thru it practically not at all. Because of the practically nil obstruction, all the current passes thru it and therefore we get a true measure of it. The voltmeter or intrue measure of it. The voltmeter or instrument for measuring electrical pressure, is similar to the ammeter but has a high resistance. This allows only a small amount of electricity to pass thru it. Hence no electricity is lost and the pressure remains "full up" and is all measured.

EXPERIMENT 83—Allow the current from

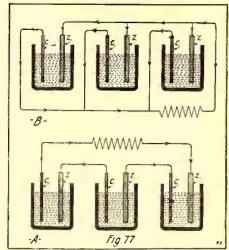
several cells to pass thru (a) ten feet of



A Practical Experiment Showing How the Current in a Conductor Sets Up Magnetic Whirls in Iron Filings; Also, Reversing the Current Reverses the Direction of the Whirls As a Compass Needle Demonstrates.

number 30 copper wire, (b) 20 feet of number 30 copper wire, (c) 20 feet of number 20 copper wire and (d) 20 feet of number 30 German silver wire respectively, and at the same time thru the galvanometer of Fig. 75. We find that less current passes thru the smaller diameter copper wire than thru the other. Also less current passes thru the German silver than thru the cop-per; again, less current passes thru the 20 feet of copper wire than thru the 10 feet. Hence we say that German silver offers more resistance to the passage of elec-tricity than does copper. Also the longer the wire the more the resistance, and finally the smaller the diameter of the wire the greater the resistance.

Comparing the wire to a water pipe it is obvious that the smaller the diameter of the wire or pipe the less the electricity or water passing thru and hence the more the resistance. (The unit of resistance is called the Ohm and is equal to the resistance of 9.35 feet of number 30 copper wire). (Continued on page 279)



How Battery Cells Are Joined in Series (A) for High Voltage and in Parallel (B) for High Current. For High External Resistance Use a High E.M.F. and Vice Versa,



#### Notice to All Radio Readers

As most of our radio readers are undoubtedly aware, the U.S. Government has decided that all Amateur Wireless Stations, whether licensed or unlicensed, or equipt for receiving or transmitting, shall be closed.

This is a very important consideration, especially to those who are readers of the ELECTRICAL EXPERIMENTER, for the reason that we desire to continue to publish valuable articles on the wireless art from time to time, and which may treat on both transmitting and receiving apparatus. In the first place, there are a great many students among our readers who will demand and expect a continuation of the usual class of Radio subjects, which we have published in the past four years, and secondly, there will be hundreds and even thousands of new radio pupils in the various naval and civilian schools thruout the country who will be benefited by up-to-date wireless articles treating on both the transmitting as well as receiving equipment. Remember that you must not connect up radio apparatus to any form of antenna.—The Editors.

## John Bottomley, Director, Marconi Co., Dies

OMMERCIAL wireless lost a pioneer from its ranks when John Bottomley, third vice-president, secretary and treasurer of the Marconi Wireless Telegraph Company of America, died in the Post Graduate Hospital. New York, on Sunday, June 16th. Mr. Bottomley was in his seventy-first year.

The Late John Bottomley, Third Vice-President. Secretary and Treasurer of the Marconi Wireless Telegraph Company of America. He introduced the Marconi System to the American Business World.

Twenty years of ceaseless activity in the radio field are credited to the deceased, for it was in 1898 that he first met Marconi and took up the responsible task of introducing wireless telegraphy to the American world of commerce. In 1902, he became the active head of the American Marconi Company. At the time of his death he was vice-president of the president Marconi Mar dent and a director of the associated Mar-coni Telegraph-Cable Companies, treasurer of the Pan-American Wireless Telegraph and Telephone Company, treasurer and di-rector of the Wireless Press and treasurer of the Marconi Institute. Mr. Bottomley had been president of the New York Electrical Society and was an active member of the Engineers Club, vice-president of the

Harlem Library, now incorporated with the Public Library, vice-president of the Harlem Dispensary and trustee of the Empire City Savings Bank.

He was born in Belfast, Ireland, in 1848, where he received his early education, later entering Queen's College. At the age of twenty-two he was placed in charge of a large exporting house, where he remained large exporting house, where he remained for ten years, coming to America in 1880. Here he studied law and was admitted to the Bar, being engaged in this profession up to the time when wireless claimed him.

Mr. Bottomley was a nephew of Lord Kelvin, the noted electrician, and a grandson of James Thomson. A brother, James T. Bottomley, is a scientist in Scotland. He is survived by his wife, two sons and two daughters.

#### BRITISH GIRLS STUDY RADIO.

English girls are taking up wireless telegraphy in earnest. The Marconi company has started a special school for training women in wireless telegraphy at its North Wales Station.

The course deals with slip reading, punching, record reading and the general duties of a wireless station. The girls will be drafted to land stations when efficient and will go on night duty in rotation.

It is not proposed to extend the use of women to ships for the present, but if this is to be altered it probably will apply only to coastwise shipping.

to coastwise shipping.

## MAJOR J. O. MAUBORGNE, SIGNAL CORPS, U. S. A.

Wireless men everywhere will remember the useful and timely hand-book on the Wavenneter, written by former Lieutenant J. O. Mauborgne, U. S. A., now Major Mauborgne, and who has been in charge of the electrical engineering section of the Signal Corps since March, 1918. He was born in 1881 in New York City. He was graduated in 1901 from the College of St. Francis Xavier and recommended to the War Department as standing highest in the military department upon graduation. Two years later he was commissioned second lieutenant in the regular army, and he was promoted to first lieutenant in April, 1909. He was graduated in 1910 from the Army Signal School at Fort Leavenworth, Kan., and for the next three years was instructor there in radio telegraphy and other branches

of engineering and in charge of the electri-cal laboratory. During 1914 and 1915 he was in charge of the army radio construction work in the Philippine Islands, and from October, 1916, to October, 1917, he was on duty at the Fort Leavenworth Army Signal School, acting as its director from October, 1916, to May, 1917.

1916, to May, 1917.

He was promoted to captain of the Signal Corps in September, 1916, and to major in August, 1917. Since October, 1917, he has been on duty in the office of the chief signal officer of the army. Major Mauborgne has had ten years of experimental work in radio-telegraphy and is the author of "Practical Uses of the Wave Meter in Wireless Telegraphy, 1914," and articles on radio research in the technical press of both America and Europe. He is also a member of the Institute of Radio Engineers, and a member of the advisory board of the invention section. War Plans Division, General Staff, U. S. A.



Major J. O. Mauborgne, in Charge of the Electrical Engineering Section of the Signal Corps, is One of the Best Known Radio Experts in This Country. Wireless Men Everywhere Find His Timely and Eminently Useful Book on the Wavemeter Invaluable.

MEMORIZING THE CODE.

I read with interest "A Short-cut to Code
Learning" in the January number by
Thomas Reed. I will try to describe a
method used by the Swiss Boy Scouts that
has proved very successful, and, in fact, so successful that it is the only way they know the code.

Each letter of the code is represented by a word that begins with the same letter, so as to simplify recognition. Also each "dot" or "dash" of the code is represented by a syllable (of the word). And, last, every syllable containing the vowel "o" means a

dash in the code.

A few examples will make the process clear. Take for instance - B = Bonaparte. Bonaparte contains four syllables; the first syllable contains the vowel which means that the letter in the code begins with a dash; the other syllables do not contain "o" and therefore are dots. Thus:

G = Gondole = - -A = Arnold = . -H = Hilarité = . . . F = Farandole = ... - .S = Sardine = ...M = Moto = -E = Eh! = .

I will not give the equivalents for all the alphabet, as all these words are unfortunately in French and would be of no use, but it would be easy with enough time to

make one up in English.

However, I do not think learning the code by these methods are efficient, as they only by these methods are entitled, as they only help to make the code more easy to the beginner and later he will have to memorize it, the usual way.

II. SIMPLIFYING RECEIVING

I think that simplifying receiving would be of some help to the beginners and the method I will now describe is very useful. This method is also used in Switzerland by the Boy Scouts. (I do not know if it is used elsewhere.) And I think not only helping beginners in wireless, but it would be of service for heliograph receivers.

This method requires a chart containing

the alphabet and numerals (see illustration). The letters are divided into two groups—those beginning by a "dot" and those beginning by a "dash."

Also a straight line (——) represents a "dash" and a dotted line a "dot" (...). Thus when a letter begins with a "dot" look at group I and if with a dash at group II.

Take for instance letter A (——)

Take for instance letter A (.—).

(1) Look at group I. (2) As the next symbol is a "dash," follow the straight line and we come to A.

Now take the letter Z (——..).

(1) Look at group II. (2) Follow the straight line. (3) Follow the dotted line.

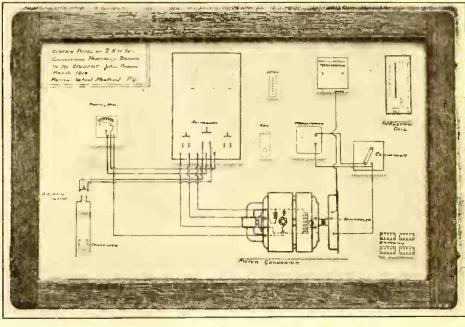
(4) Follow the dotted line. Thus to find the letter we pass thru T, M, G, and Z.

BOYS' WIRELESS SEIZED; NAVY GETS TWO RECRUITS.

Zzz-szx) (\*!-\*\*?-sszzxz- sz-splutter!

"German spies," gasped a neighbor as he heard the hissing noise and watched the sparks flashing from the home of Mrs. Pat-

Amateur Radio Men, that you are being watched closely all the time by those whom you least suspect. Therefore strive to hold your head high; if you are ambitious and can't hold your radio aspirations any longer, then go and enlist at



How to Teach Hook-ups to Radio Men? That Was the Problem. A Canadian Instructor Finally Evolved This Ground Glass Slate, Under Which the Various Apparatus Are Placed.

The Student Must Draw the Circuit Lines in with a Pencil.

Again came the hiss and the spark. The neighbor jumped to the telephone and the next day Federal raiders swooped down on the O'Shaugnessy cottage. Mrs. O'Shaugnessy sobbed a plea that her only boys, William, twenty, and Thomas Francis, eighteen, be forgiven this time. But the raiders

rick O'Shaugnessy, at New Canaan, Conn.

frowned. It was against the law for amateurs to fool with wireless apparatus in war time. "Shucks," laughed Tommie, "we were just studying so we could get in the navy wireless branch."

The Federal officials learned the statement was true, but had to confiscate the machine. They suggested in leaving that the boys could get practical wireless experience without interference by joining the navy. "That's what we will do," agreed the boys. And they did. Mrs. O'Shaugnessy presented herself to Chief Yeowoman Mrs. George Wheelock at the Naval Recruiting headquarters. She had Tom in tow. She explained she had tried to keep the boy at home, but had to yield.

Tom was found to be 100 per cent physi-

once. Your Uncle Sam needs you!!!

## NEW "GLASS SLATE" FOR TEACH-ING HOOK-UPS.

Patents have recently been applied for in various countries on a drawing slate invented by a Canadian Wireless Instructor to meet the difficulty of teaching students to memorize and understand the connections of various pieces of apparatus as required by Government examiners

The wireless student who has learned to draw the connections of apparatus arranged always according to a particular plan, in-variably encounters trouble when presented with a diagram representing the same pieces of apparatus placed in entirely different positions with respect to each other, and it is only then that he realizes he has wasted considerable time in merely accustoming himself to repeatedly drawing the same connecting lines in the same order, without grasping their meaning.

The present invention, a direct product

of necessity, takes the form of a framed sheet of ground glass, beneath which represheet of ground glass, beneath which representations of the various parts comprising a wireless or other electrical equipment, printed in heavy black lines upon blocks of Beaver Board, are arranged, and upon the ground upper surface of which the proper connections are to be drawn in pencil with the aid of a ruler or set square. The blocks are tightly clamped between the glossy under side of the glass and a wooden back to which the frame is hipped, so that back to which the frame is hinged, so that the slate may be past round among several students, each of whom will draw in the connections and afterwards erase the pencil lines with water, or preferably a few drops of gasoline applied with a sponge or piece of rag. When required, the blocks may be re-arranged or replaced with representations of parts comprising some other standard equipment. The blocks are very inexpensive and can be supplied in sets making up complete wireless installations. Essential details of standard receivers of all types, automatic starting devices, motor generators, etc., can also be printed

motor generators, etc., can also be printed on the blocks enabling students to understand the relation of each part to the other. Blocks representing Chemistry Apparatus can also be supplied.

- Dot Group 1 Group. II Not used in America (4) (9)(0) No letter No letter quailable To find L we pass thru E, A. R. L.

Simplified Code Chart for Quickly Memorizing the Mysterious Dots and Dashes, as Described by Mr. Bauman. To Find "Z," for Instance: Look at Group II, Pass Thru T, M, G, and Z;
Thus "Z" Is Dash, Dash, Dot, Dot.

This, I think, is the easiest method to decipher a code and by looking at the diagram it is readily understood. Hoping this will interest some amateurs.

Contributed by HAROLD A. BAUMAN.

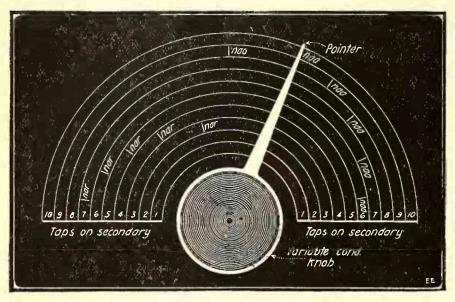
cally fit and easily past the wireless tests.
We regret to hear of these indiscreet
ventures of American "Radio-bugs," for they should set a perfect example in their respective localities of just what a "good" American citizen is! Remember,

#### AN IMPROVED CONDENSER SCALE.

The drawing shows a special graduated scale which, when substituted for the condenser scale, will show the exact position of

#### D USE SHORT INTER-RUPTER RODS. HOW TO

Procure a miniature coupling from an Erector building outfit, take an alloy rod that has become too short for ordinary



By Making a Special Scale for the Variable Condenser of a Radio Receiving Set, It Becomes a Simple Matter to instantly Set the Condenser to Correspond With a Certain Tap for a Given Call.

the condenser for each number of taps of the secondary. As you will notice by the drawing, as the turns of the secondary are increased the condenser is brought nearer zero, and in the case of NAA the more taps are taken off the greater the condenser capacity used. This, of course, is naturally necessary, but the idea of the arrangement is to show when for instance four taps are used the condenser scale will be at an indicated point. indicated point. By this method, after noting on the scale where different stations come in, it will be an easy matter to tune

In these same stations again when desired.

I have been using this method to great advantage, especially when time is the prime factor, that is when one wishes to listen for two or even three stations at once, by merely changing the secondary taps and a lot of unnecessary time formerly lost by moving the condenser to the exact point and having to hunt for each one is saved.

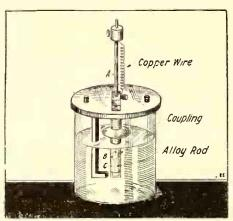
Contributed by T. T. J., U.S.N.R.F.

#### UNIVERSITY OF PITTSBURGH GIVES RADIO ENGINEER-ING COURSE.

A course in Radio Engineering for technical graduates is being given at the University of Pittsburgh which comprises a term lasting eight weeks. This course will be open only to graduates in electrical or mechanical engineering who are recorded in Mechanical engineering who are recorded in Class I of the National Army Draft. Men enrolling in it will be placed by the Government in Class V until completion of the course, when they will be inducted into the Signal Corps and sent to an army school for further training. The need for men familiar with the technique of radio-communication is great and the chances for munication is great, and the chances for obtaining a commission ultimately are good. There will be no charge for tuition, but students must provide their own living and travel expenses.

As the number of men is limited, appli cation should be made at once to Prof. H. E. Dyche, Department of Electrical Engineering, University of Pittsburgh, Pittsburgh, Pa.

use, put this thru the hole in the cover, take off the tube from the interrupter, and place the coupling in the tube with a piece of straight copper wire A in one end, and alloy rod C in the other. Replace tube and



By Means of a Small Wire Connector it Be-comes Possible to Use Up Short Bits of Electrolytic Interrupter Rods in the Manner Illustrated.

the interrupter is ready for use. This is a very economical way of using these alloy rods as they can be used to the last inch. Contributed by JOHN ROGERS.

#### RADIO WRITERS - ATTENTION !!!

RADIO WRITERS — ATTENTION!!!

Can you write radio articles dealing with the practical problems of wireless operating? We can use some good papers on such subjects as "the tuning of radio transmitters"; "the use of the wave meter, including its application to measuring the frequency, wave length and decrement"; "operation of commercial transmitting and receiving sets"; "the operation of army trunk sets"; "improved ways of receiving undamped wave signals," also new ideas and short-cuts for learning the codes. We pay well for all articles accepted. Help yourself, your magazine and your country.

## VICTROLA NOW TEACHES WIRELESS.

One of the largest talking machine companies has just announced a special course of instruction in wireless telegraphy by means of disc records and accompanying books of instruction. In announcing the course the company says in part:
"The United States Army and Navy are

in need of thousands of skilled wireless operators, and a complete course of study may be carried on by means of these rec-ords, in camp and at home, at a very small fraction of the expense that is ordinarily involved.

"The course consists of six ten-inch double-faced records with book of instructions.'

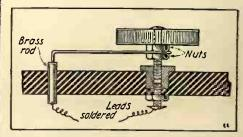
## SOMEWHAT DIFFERENT ROTARY SWITCH.

Many amateurs are building receiving sets with a receiving transformer using rotary switches for regulating the number of turns of wire in use. These switch knobs and assemblies are quite expensive when bought, but can be easily and cheaply constructed at home without machine tools of any kind. The material needed will be a piece of onefourth inch rubber or fiber sheet, a brass battery bolt with the nuts, a binding post as shown in the dotted line in the drawing, shown in the dotted line in the drawing, and some spring brass for the lever of the switch. Determine the size of knob you wish, lay out the circle of the proper diameter on the fiber or rubber, and then cut out the disk. A heavy gasket cutter will help do this if the knob is made of fiber. If hard rubber is used, it can be cut out by chipping off pieces with pliers till a rough disk is secured. Then this is filed down till perfectly round. perfectly round.

Drill a hole in the center and in this place a long battery binding post, whose flat end has been filed smooth and polished. Fasten has been filed smooth and polished. Fasten it with a nut that has been rounded, to match the round handle. Then cut a piece of spring brass to the desired shape, making it narrow at the outer end. Punch a hole at the wide end and fasten it on the bolt in the knob by means of another nut. Next drill a hole in the board or panel on which the switch is to be mounted. This hole should be large enough to admit the binding post shown in the sketch, but not so large that it will let the collar or wide part

large that it will let the collar or wide part slip thru. A binding post of this kind can be found in practically every experimenter's shop. It is threaded at both ends to fit a battery bolt. Push the small end of this binding post in this hole, then from the rear insert a binding post on which a washer and a nut have been placed. Draw up the binding post into the hole by means of the nut at the back. Then screw the knob screw into the hole in the binding post at the front far enough so that it will not have any play and so that the blade makes good electrical contact with the switch points. If a little judgment is used in designing the layout of the switch and contacts it will look better the switch and contacts, it will look better than many high priced switches, and will be just as serviceable.

Contributed by FRANK SAHLMANN.



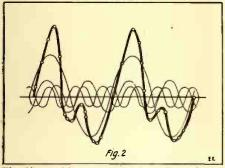
New Wrinkle in Building Rotary Switches, he Switch Points Comprise Short Pieces of rass Rod Forced Into Holes of Slightly Smaller Diameter Than the Rod.

## Analysis of Irregular Wave Shaped Alternating Curves

By Prof. F. E. AUSTIN \*

instructor of Electrical Engineering, Thayer School of Civil Engineering, Dartmouth College

ACCORDING to the discovery of Fourier, any periodic or regularly recurring wave of any shape whatever, is in reality the resultant obtained by adding together a number, (usually a large number, sometimes an infinite



The Heavy Line Represents the "Resultant"
Curve Made up of Four Simple Sine Curves;
the Latter Are Known as the Harmonic Components and Each Has a Definite Frequency
and Wave Length.

number) of sine waves, one of which has the same frequency or same periodic time as the original or resultant curve.

Any alternating current or pressure of

Any alternating current or pressur any shape whatsoever according to Fourier's theory, is made up of the sum of a definite number of simple sine waves of current or pressure, having various amplitudes and different wave lengths or frequencies.

Many surprising results may be obtained by simply arranging sine curves on cross section paper, and adding algebraically their heights at various points and drawing a curve thru the points so located. This may be illustrated by Fig. 1, in which three be illustrated by Fig. 1, in which three sine curves are arranged as indicated,

sine curves are arranged as indicated, and their altitudes added together algebraically forming the resultant curve, drawn in heavy lines. It may be noted that if at any chosen position two or more sine curve heights are positive, that is extend above the horizontal datum line, then the sum of the sine curve heights extending downward below the horizontal datum line must be subtracted from the \*Copyright by the author.

\* Copyright by the author.

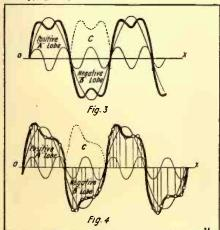


Fig. 4 Shows the Change in the "Resultant"
Curve Produced by the Harmonic Components of Fig. 3 Being Slightly Displaced.

sum of the sine curve heights extending above the datum line. If the sum of the downward or negative heights exceeds the sum of the upward or positive heights, then the point of the resultant curve is located below the datum line. It may happen that the sum of two negative heights may have to be subtracted from a single positive height. Any irregular but periodic curve of current or pressure, meaning one that repeats the same irregular shape during each succeeding interval of time, may be each succeeding interval of time, may be exactly reproduced on paper by the proper selection of sine curves. Fig. 2 shows an alternating curve made up of four simple sine curves. The building up of such irregular periodic resultant curves is called synthesis. Of course it is not possible to build up curves of any total possible to build up curves of any particular shape until it is definitely known exactly how many sine curves are necessary; their frequency, their amplitudes, and their starting points relative to each other. The deremination of the number, frequency, amplitudes, and position of the component sine curves making up any resultant curve is called analysis; which is a somewhat complex operation; depending upon certain known mathematical relation and physical laws.

It may be well to consider for a moment

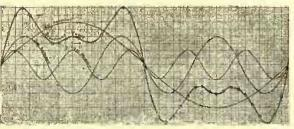


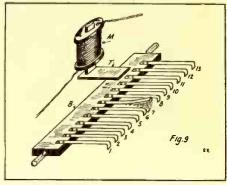
Fig. 1, Showing How the Three Sine Wave Components, When Added Together, Produce a Certain Form of "Resultant" Curve. The "Resultant" Varies in Shape as the Harmonics or Components Composing It Vary:

why an alternating current or an alternating pressure does not have a perfectly simple form. The alternating pressure obtained from a generator depends at each instant of time upon the speed of the moving inductor and upon the strength of the magnetic field thru which the inductor is moving. If for example the motion of the inductor should be perfectly uniform, but the field should be variable, then the induced pressure would vary accordingly; on the other hand should the magnetic field be perfectly uniform, but the motion of the inductor be variable then the resulting induced pressure would be irregular to conform. Again both of the variable conditions might act simultaneously, either in unison to increase the induced pressure or in opposition to reduce it. why an alternating current or an alternating in opposition to reduce it.

There may also be other causes of pressure and current distortion resulting from apparatus connected into the generator circuit; such as condensers, motors, tele-phones, and coils of all kinds.

As it is often desirable and necessary to obtain the number and maximum values of the component sine waves or harmonics, which combine together to form alternating pressure waves, whose shapes may be obtained in practice by the point by point method, employing a telephone receiver or other indicating device, or which combine to form the current waves which may be recorded by employing the oscillograph, a few of the simpler laws governing the forming of wave shapes will be considered.

If a curve having any irregular shape,



One Practical Method of Exploring the Predominating Harmonics Constituting a Resultant Wave Current is by Means of the Frequency Meter. Each Reed Responds to a Definite Frequency.

which exactly repeats itself during each regularly recurring interval, has its two half-waves exactly similar, (one-half being entirely above the horizontal datum and the other half being entirely below the same horizontal datum) both

as regards their shape and their position, then the curve is made up of sine wave components whose frequencies or periodic times are odd multiples of the original or the resultant curve.

This important feature, which may always be ascertained by inspection, renders it possible to eliminate from any system of wave shape analysis, all component sine waves whose frequencies are even multiples of the resultant curve.

This feature is illustrated by Figs. 3 and 4. Fig. 3 shows an alternating current wave, or periodic curve in wide line, which is the curve resulting from the sum of the

(Continued on page 281)

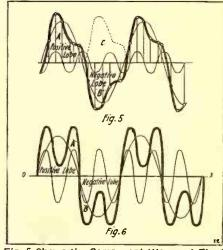


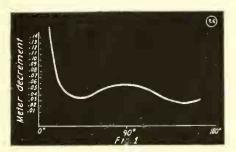
Fig. 5 Shows the Component Waves of Fig. 3 Still Further Displaced—Note the "Resultant." Fig. 6—Effect of Simply Changing the Maximum Value of Only One of the Components.

## The Design and Use of the Wave-Meter

PART IV

## By MORTON W. STERNS

N calibrating a decremeter a source of undamped oscillations is used and the usual formulae for decrement are employed which make use of the decrements of the coupled circuits  $\delta_1 + \delta_2$ ; however in this case the decrement of the



Characteristic Decrement Curve of a Decremeter Coil Showing How the Meter Decrement Varies With the Capacity.

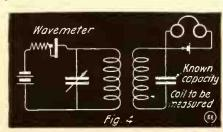
source is zero (undamped waves), and the measurements calculated are the meter decrements.

This meter decrement varies with the capacity and is kept below .05 if possible. A characteristic decrement curve of a decremeter coil is shown in the accompanying figure 1.

Wave meter coils generally overlap 20% in wave length, the idea being to allow a check of certain waves on two coils: this also shows if the calibration of the meter has changed or not.

In the new Marconi type No. 28 wave meter there is a correcting wave-meter consisting of fixt inductances and capacities which may be excited by means of a buzzer, and picked up on the main wave-meter. By this means it can be seen if the calibration has changed; and if so it can be corrected by adding or subtracting capacity on a correcting condenser, which is permanently connected around the main condenser. It is, of course, understood that the main wave-meter was calibrated with this correcting condenser half in, thus allowing an addition or subtraction of capacity to correct the calibration. The correcting condenser had a capacity of one-tenth of that of the main condenser.

Now a word in regard to the hot-wire meter used in the decremeter of to-day. As a rule a hot-wire type instrument is used, on account of the high frequency A. C. that is to be measured, but a D. C. milli-voltmeter shunted across a thermocouple would also be satisfactory. Several meters of the latter type with self-contained thermo-couples are on the market at present.



Measuring the Inductance of a Coll With the Wave-Meter.

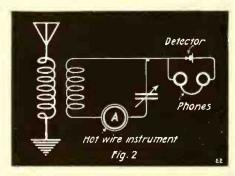
However, the hot-wire type is the most generally used because of its lower internal resistance, which is a very important consideration in the design of the decremeter.

A very popular type of instrument on the market at present is made by an American concern, and is called a hot-wire wattmeter. Its scale is divided into one hundred divisions according to the square of the current flowing thru it. Its resistance is 6 ohms and it requires 80 milli-amperes for full scale deflection (.0384 watt).

In case only a direct reading milli-ammeter is available, if we make  $I^2 = \frac{1}{2}I_m^2$ ; if  $I^2_m$  is equal to 100, then  $I^2$  must be equal

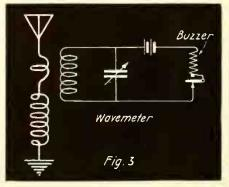
to 70.7 or  $\sqrt{\frac{1}{2}}$ 

In part I of this series the author has listed the various measurements that can



Method of Using Wave-Meter In Determining Transmitted Wave-Lengths, Utilizing Either a Hot Wire Meter or Detector and 'Phones.

be made with a wave-meter and as can be readily seen it includes practically all the



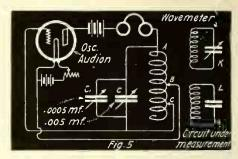
Coupling the Wave-Meter Inductively to the Receiving Antenna in Order to Measure Wave-Length of Received Signal.

important measurements used in Radio Engineering to-day. We will now take up the various measurements in order.

#### MEASUREMENT OF TRANSMITTED OR RECEIVED WAVE-LENGTHS

The wave-length of a transmitter can be measured by bringing the inductance coil in proximity to the antenna lead of the transmitter and varying the condenser over the scale with the various coils in circuit to give the required range. The resonance

point is the point at which the hot-wire instrument gives the maximum deflection or the point at which the loudest signal is heard in the head telephones, if a crystal detector and telephones are used. By noting this resonance point in degrees and re-



Where Many Measurements Are to Be Made It is Well to Have An Oscillating Audion Circuit Hooked Up As Indicated to Act As An Exciter for the Circuits Under Measurement.

ferring to the wave-length curves furnished with the meter, the emitted wave-length can be readily found.

Figure 2 illustrates the method used in measuring transmitted wave-lengths and is familiar to all.

Figure 3 shows the wave-meter excited by a buzzer and coupled to the antenna thru a single turn.

If the receiver is tuned to the incoming signal and the coupling between the wave-meter and the single turn in the antenna lead made small, the buzzer signal will be superimposed on the incoming signals and will be weak enough so as not to interfere with the reception of messages.

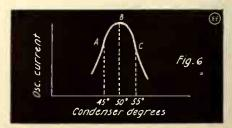
The point on the wave-meter that gives the *loudest signal* in the receivers is then the wave-length at which the incoming message is being received.

An alternative method is to couple the wave-meter closely to the antenna circuit and when a signal is tuned in on the receiver, the wave-meter is varied until the signal dies out or becomes very weak, the minimum point being the wave-length of the received signal.

The reason the signal becomes weakened is due to the fact that the wave-meter absorbs most of the received energy at the resonance point, due to its close coupling.

#### II. Measurement of Decrement.

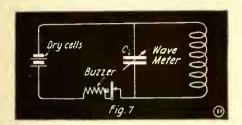
In Part III of this series, the method of measuring decrement with the Kolster decremeter was fully described.



In Making Measurements With the Oscillating Audion a Mean Value of the Condenser Readings is Chosen, Varying Between A and B.

The usual method of measurement with the ordinary decremeter or wave-meter may bear repetition, as it is one of the most difficult and at the same time most useful measurements in Radio Engineering.

The coil of the decremeter is brought into



One Method of Exciting a Wave-Meter With a Buzzer. The Current for the Buzzer Passes Around Thru the Inductance Coil.

inductive relation with the circuit under measurement and the condenser is varied until the resonance point is found as shown by the maximum deflection on the indicat-ing instrument. The coupling between the decremeter and the circuit under measurement is then increased until large deflections of the indicating instrument are ob-tained, care being taken that the meter is not burned out at the resonance point.

Now if we are using a direct reading milli-ammeter of the thermo-couple type, the maximum current at the resonance point is noted and also the capacity of the condenser. Then the capacity is decreased until the current reads 70.7% of its former value and the capacity again noted. We then have sufficient data to substitute in Bjerkness formula and calculate the decrement. From this value of decrement subtract the instrument decrement at the resonance point and the decrement of the emitted oscillation is directly obtained.

The reason the current was decreased to

70.7% of maximum value is as follows: In order to make the current radical,

1 S 12

 $\sqrt{\frac{1}{I_r^2-I^2}}$  equal to unity, I' must equal  $\frac{1}{2}I_r^2$ . If we consider  $I_r^2 = 1$ , then  $I^2 = \frac{1}{2}$  and I = -

707. Therefore, I must equal 70.7% of Ir. Of course, if a current squared meter is used we take any reading at resonance and decrease to ½ reading on scale, then I<sup>3</sup>= ½I<sub>r</sub><sup>3</sup>, because readings are proportional to the square of the current I<sup>3</sup>.

#### III.-Measurement of Inductance and Capacity

Capacity and inductance can be quite easily measured by means of a wave-meter, because knowing either the inductance or the capacity in the circuit, the other can be found by substituting in the fundamental equation:

 $\lambda = 59.6 \text{ }\sqrt{\text{L C}}$ 

where  $\lambda = wave$ -length measured by wavemeter.

L = inductance in cms.

C = Capacity in microfarads.

Thus it is shown that in order to measure inductances a standard of capacity is needed and vice versa. I will describe the measure-ment of inductance but the reader will readily see that the same procedure is followed in measuring capacity.

The question now arises as to how to make the measurements simply and quickly rather than to explain the theory. I will therefore explain a simple method I have used and which will save many hours of time.

If only a few measurements are to be made, the simplest method is to connect the standard inductance in parallel with the condenser of known value and use a uni-lateral connection for the detector and 'phones. The unilateral connection is used so as to make the readings more accurate and to eliminate the high resistance of the detector and 'phones around the condenser.

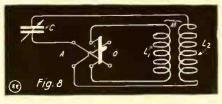
Fig. 4 explains the method: The wave-meter duly excited by a buzzer is brought into inductive relation with the coil under measurement. As the condenser in the wave-meter is varied the sound of the buzzer will be heard at a sharply defined resonance point in the telephones. Then noting the wave-length shown on the wave-meter and knowing the capacity in circuit B we substitute in  $\lambda = 59.6 \text{ VLC}$ , and find L

directly by the formula, L=  $3550 \times C$ 

If many measurements are to be made, it is best to have a permanent set-up in place around the laboratory, so that one can go right to the corner and make measurements in a few minutes. The author has a circuit like the one described in constant use and has saved much time thereby. It is a very compact arrangement and has a range of 50-30,000 meters.

Coil A is a long bank-wound coil tapt at various points to give continuous wavelength ranges with the two condensers C and C<sub>1</sub>, see Fig. 5. The points B and C are made as clips to clip on the coil for the various ranges, the point B always being about helf wars between A and C about half-way between A and C.

C is a .005 m. f. condenser connected in



Arrangement for Measuring the Mutual Inductance Between Two Colls, Such as the Windings of a Variometer with the Aid of a Wave-Meter.

parallel with a smaller condenser having about .0005 m. f.

The circuit L under measurement and containing a known capacity is brought into inductive relation with the coil of the oscillating Audion circuit and the condenser C varied until resonance is obtained. Resonance can be determined by hearing a sharply defined point that gives a "kissing" The distance between the coils is varied until the "kissing" sound in the 'phones is heard on moving the fine adjustment condenser C1 one degree in either direction.

Then allowing the Audion circuit to remain adjusted, the wave-meter is brought near and the point at which the "kissing" sound is heard is noted. We then know the wave-length and the capacity and substituting in the usual formula, L is found.

This method is very rapid and accurate and results can be checked very easily to a small fraction of a degree. The accuracy of the method is apparent as no attachment of any sort is needed to be connected to the wave-meter the wave-meter.

The principle under which the method operates is that when a resonant circuit is brought near the "osculating" (pardon the pun) Audion, energy is withdrawn from the circuit at a faster rate than the B-battery can supply it, and the bulb stops oscillating, which gives the kissing sound in the 'phones. The accompanying diagrams shows the only point to be looked out for in this procedure.

cedure.

The circuit L is brought near the Audion coil and the condensers C and C<sub>1</sub> varied; resonance should be obtained at 50°, but resonance should be obtained at 50°, but due to the energy withdrawn, oscillations cease at 45° when increasing capacity and at 55° when decreasing capacity in each case, causing the characteristic "kiss," and neither point being the true resonance point. If now the coupling between the two circuits is diminished, A and C will approach B as a limit and soon the adjustment will be so sharp that the two points A and C will be less than one degree apart A and C will be less than one degree apart on the small condenser, and the mean of the two readings will determine B quite accurately. It is to be noticed that the values of inductance and capacity in the Audion circuit need not be known.

#### IV. Making Resonance Curves

The whole procedure of plotting a resonance curve was explained in Part II, and should be referred to by the reader, as this is a rather important measurement to be

#### V. Making Various Antenna Measurements

To measure the effective capacity of the 10 measure the effective capacity of the antenna find the natural period of the antenna by exciting it with an induction coil, connected across a spark gap, one side of which is grounded and the other side of which is connected to the antenna. A coil consisting of a turn or two of wire of negligible inductance is connected in series with the antenna in order to allow the wavemeter to be coupled to the antenna.

When the induction coil is energized a

When the induction coil is energized a spark will jump the gap and the antenna will oscillate at its natural period, which we will designate as  $\lambda_1$ . A known capacity,  $C_1$ , is then inserted in the ground lead and the wave-length  $\lambda_1$ , obviously smaller than  $\lambda_1$ , is measured.

Then  $C = \frac{\lambda_1^2 - \lambda_2^2}{\lambda_2^2} C_1$ 

where C = the effective capacity of the antenna in microfarads. Care must be taken that  $C_1$  is chosen of such a value that  $\lambda_1$  does not vary more than 20% from  $\lambda_1$ , as the effective capacity of the antenna varies somewhat with the wave-length.

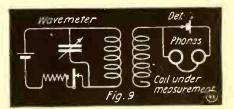
Knowing the natural period of the antenna and its effective capacity, then its inductance can be simply calculated. Another method would be to place a known inductance in series with the antenna and measuring the wave-length  $\lambda_1$ , then knowing the natural period of the antenna  $\lambda_1$ , we find the inductance of the antenna from:  $1 = -\frac{\lambda_1^2 L_1}{L_2}$ 

$$L = \frac{\lambda_1 L_1}{(\lambda_2^2 - \lambda_2^3)}$$

L = Inductance of antenna in cms.L<sub>1</sub>= Inductance of standard in cms.

VI. An Exciter Emitting Waves of Predetermined Length

Figure 7 shows how a buzzer is connected to excite a wave-meter. By setting the



Hook-Up of Radio Instruments for Measuring the Natural Period or Wave-Length of a Coll. The Coll Under Test is Connected Unilaterally to the Detector and 'Phones.

condenser at any value any predetermined wave can be emitted. The theory is that the inductive kick due to the breaking of (Continued on page 284)



## How to Make a Simple Spectroscope

By DONALD S. BINNINGTON

is a well-known fact that when white light of any description (whether from a gas, oil or electric source) is past in a narrow band thru a prism, it is broken up into its component colors. On this fact is based the principle of the SpectroFig. 3, which shows the completed prism. Now procure about 1½ to 2 ounces carbon disulfid from a drug store or chemical supply house, and fill the prism with it, using if necessary a small glass funnel made by drawing and widening out a piece of

Prism. Lens Paste-board tubes Flame under Slit Fig. 7

The Finished Spectroscope, Which May Be Constructed at a Cost Not Exceeding One Dollar. Every Student of Science Should Familiarize Himself with the Workings of This Instrument.

scope, an instrument that is considerably used in both Chemical Analysis and various experimental work. An instrument of the kind here described can be made for about one dollar and will prove a welcome addition to any experimental laboratory.

The main requirement is a prism, and the best and most efficient form is made as follows: Procure, or cut a piece of glass tubing of 1 inch bore and 1½ inches long. Break this with a glass cutter or the wards of a key, till it has the shape shown in Fig. 1. Those who do not want to make the prism can purchase one at small cost from any optical shop. Then grind the edges smooth by rub-

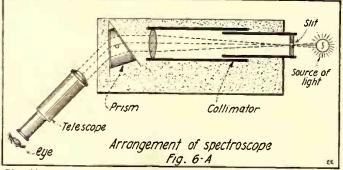
cost from any optical shop. Then grind the edges smooth by rubbing on a piece of emery cloth moistened with turpentine in which a little camphor has been dissolved. Finally grind on very fine emery paper until the edges are smooth and at an angle of 60 degrees (Fig. 2). Then drill a small hole in the upper side of the prism, or if the tube used is thin chemical glass tubing, the hole may be made by heating (bethe tube used is thin chemical glass tubing, the hole may be made by heating (before grinding) the side of the tube with a small blowpipe flame with the ends corked up. The heated air in the tube having no other room for expansion will blow out a small projection, which can be filed and smoothed off. When this method is not available, the hole can be made by drilling with the broken point of a round file. When this has been done it should appear as in Eig. 2.

Fig. 2.

Now cut or procure two pieces of flat glass about 1½" x 1½". These must be cemented on to the ends of the glass tube. The cement for this purpose is made by dissolving some glue in hot water and adding a little glycerin. Care must be taken not to smear the glue over the glass. If these directions have been followed carefully it will have the appearance shown in

glass tubing, Fig 4. Plug up the hole with a small cork afterward.

Next, procure from an optician's reading



Plan View of Spectroscope, Showing Position of Flame Under Test, Eye and Telescope, Prism, and Collimator or Focussing Tube.

glass, a lens having about 12 inches or less focus. This will cost about 35 to 50 cents. Proceed to make a tube by rolling up several thicknesses of brown paper into a tube about the diameter of the lens and about 10 inches long. Make about 10 inches long. Make a similar paper tube to just fit into this about 6 inches long. These two tubes must be blackened inside. The black pigment is made as follows: Moisten a little lampblack with a very little kerosene and rub on to the inside of the tubes. This must wat dry shipy. not dry shiny.

The last item on the list is the slit. This is made by taking a circular piece of brass or copper, marking a line exactly across the center; filing till half

thru; then carefully cut with a knife blade till the slit is just thru. The length of this slit must be one-third the diameter of the lens used. This slit is shown in Fig. 5. This completes the parts. All that now remains to be done is to assemble the instrument. This is done as follows: The lens is placed in one end of the larger tube and the "slit" disc in the smaller tube.

The assembled apparatus is shown in

The assembled apparatus is shown in

Fig. 6.

The prism is glued on to a piece of pasteboard, which is in turn glued on to the base-board, the base measuring 9" long by 4" wide and 34" thick. The collimating tube, as the pasteboard tubes are called, is fastened on with strips of tin. A groove is cut around the prism base to take a small pasteboard box, Fig. 7, which must be carefully blackened inside.

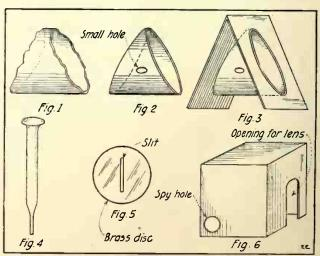
The apparatus is now ready for use, and an ordinary telescope or a lens placed against the spy hole will magnify the spectrum if a gas or electric light is placed in front of the slit, when a band of colors will be seen in the spy hole. If now a colorless flame is placed in front of the hole (as an alcohol lamp) no spectrum will be seen. If alcohol lamp) no spectrum will be seen.

now a little salt (sodium chlorid) is introduced into the flame on a wire, a yellow band will be seen wire, a yellow band will be seen in the spectrum. If a potash salt is used, a violet band. If a lime (calcium) salt, a whole collection of reds and yellows and greens, is seen. Many further experiments will be found in any text-book on Chemistry or Physics. Physics.

Note: Great care must be taken to keep the carbon disulfid away from flames, as it is extremely inflammable.

[Editorial Note: A sequel article describing experiments with the spectroscope will as

with the spectroscope will ap-pear in an early issue.]



Details of Home-Made Spectroscope, Showing How the Prism Can Be Made from a Piece of Glass Tube and Two Sheets of Glass.

# A FREAK SELF-CHARGING ELECTROSCOPE.

With this piece of apparatus you can puzzle those of your friends who think they know something about electricity.

The constructional details are illustrated

The constructional details are illustrated herewith. A brass tube of any desirable length and a glass tube that will make a snug fit inside the brass tube is required.

The glass tube is to hold the dry pile that charges the gold leaves. This is made by taking several sheets of bond paper and specified are the charge the glass of seath with a thin coating one side of each sheet with a thin coat of bronze paint and the other side with oxid of manganese. Now lay the sheets on top of each other after they have dried, all the same side up, so that a bronze side and an oxide of manganese side will always

Take a leather punch that has the same Take a leather punch that has the same inside diameter as the glass tube and with a hammer proceed to cut disks out of the several thicknesses of paper. As fast as they come thru the top of the punch they should be carefully pushed into the glass tube. Continue this until the tube is full, coating more sheets if necessary

Now take the brass tube, solder a brass ball on one end of it, insert a wad of tinfoil in the glass tube and push it up into the brass tube. In this way contact is made between the dry pile and the brass

The brass tube is now inserted into a cork and its end fitted with a small stirrup to hold the gold foil. The open end of the tube may be plugged with fiber if desired.

desired.

The trick electroscope is now complet; allow it to stand awhile and the leaves will begin to spread, indicating a charged state. Touching the ball with the finger will allow this charge to escape, but the dry pile will again charge it. The electricity is formed by the dry pile in the same manner as in the Volta pile. The bronze paint and the oxid of manganese form the electrodes of the cells and the slight amount of moisture present in the paper is the electrolyte.

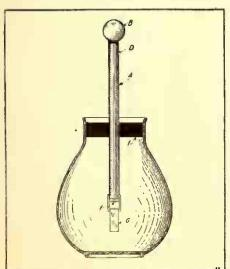
paper is the electrolyte.

These cells have a very long life and the one described will continue to charge the electroscope for several years before it finally gives out.

A is the brass tube; B, brass ball; D, glass tube; I, paraffined cork; F, tinfoil; G, gold leaves.

Try this instrument on some wise guy who always likes to show his superior (?)

knowledge of things electrical.
Contributed by THOS. W. BENSON.



Want to Have Some Fun with That Smart Electric Friend? Try Him On This Self-Charging Electroscope and Hear Him Rave About Electrons, the Quantum Theory, ad infinitum.

# Clockworks Without Gears

By THOMAS REED

OMETHING tells me that many "Bugs" would have liked to make an electric clock as described in my articles last summer, but were discouraged by the difficulty of the wheelwork. I don't blame them. Geared movements are hard to make, there's no disguising the fact.

But I'll tell you now how to make a

movement without any gears at all-with-out even the use of a lathe, if you haven't one, tho a lathe would make a prettier looking job.

The trick consists in substituting for the

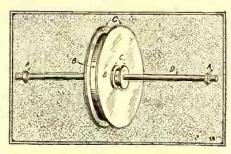
The trick consists in substituting for the gears, plain wooden flanged pulleys, with very small rubber bands for belts.

Of course this construction couldn't possibly be used in a mechanical clock, for in those clocks the driving power is applied in a relatively large mass, by spring or weight. No belt could hold that stored power, and retail it out without slipping or undue tightness.

But in the electric clock, the power is applied at the other end of the train, in very small quantities, but constantly. So

the only power or strain ever present in the wheelwork is such as one dry-cell can produce, spread over eight months; and if you'll calculate that for any given moment (in terms of flea-power) you'll see that a thread-like rubber band, tight enough only to keep it straight, will easily transmit that

Now, then. Your first job is to find, either in your sister's workbox or a notion store, some of those smooth glass beads, the size of shot and nearly as spherical in shape that are (or were) used in fancy



Detail of Gear-less Clock as Described by Mr. Reed. A—Glass beads; B—Wooden Pul-leys; C—Cardboard Flanges and D—Arbor of Knitting-Needle Stock.

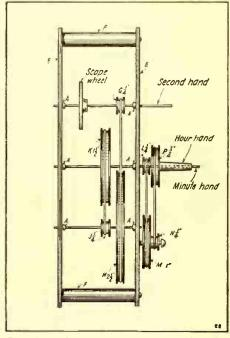
Having found your beads, find some knitting-needles that will just go thru the holes, fitting well, but not tight enough to bind. These will give you your "arbors" or axles (D, in the figures) and the beads A are to form the shoulders, to keep the

A are to form the shoulders, to keep the arbor running in the proper plane.

The beads are attached to the arbors by sealing wax, hard pitch, or rosin. Hold the bead in the proper position, and after applying the wax or rosin, heat it by holding a hot nail near, till it bubbles and runs, and adheres firmly to both the bead and arbor; don't rely on simply dropping the way on to cold surfaces.

wax on to cold surfaces.

The pulleys B can be jig-sawed out of thin wood, such as cigar box material, and the faces smoothed carefully. The diamethe faces smoothed carefully. The diameters, of course, are very important; but a little eccentricity or wobbling, due to not drilling the hole quite accurately, won't matter, as that will be taken care of by the rubber band. The flanges C are separate discs, cut out of cardboard and glued to the pulley. The pulleys are fastened to the arbors in the same way as the beads. The front and back plates of the framework E as well as the posts F may be made



Ever See a Gear-less Clock? Here's One You Can Make with Rubber Bands for Belts. The Pulley Ratios Are as Follows: G, ½ In. to H, 2½ in., Ratio 1 to 10; J, ¼ In. to K, 1½ In., Ratio 1 to 6; L, ¼ In. to M, 1 In., Ratio 1 to 4; N, ½ In. to P, ¾ In., Ratio 1 to 3.

The outfit above described may seem unsubstantial, but I'll guarantee it to outlast the lifetime of any one of you. The rubber bands, of course, would have to be re-newed every three or four years, but everything else would easily withstand such wear as it would get.

# CHEMICAL "SPONTANEOUS

COMBUSTION."

Purchase from your nearest drug store a small quantity of perchlorat of potash (potassium chlorat). Then powder a lump of sugar in a mortar; after which the two are mixed to the following proportions (one part of loaf sugar to two parts of potassium chlorat).

Caution:—Do not mix in the mortar, but

either on a paper or in a dish.

When ready for the combustion, place a small quantity in a tin or old dish and add one drop of sulfuric acid (H<sub>2</sub> SO<sub>4</sub>).

Contributed by

W. DOUGLAS GELDERT.

#### CELLULOID CEMENT.

Herewith is a formula for celluloid or film cement.

Formula: 4 oz. collodion

3 oz. ether

1 oz. denatured alcohol

1 oz. camphor.

Mix thoroly, then add 2 feet of moving picture film that has had the emulsion removed.

Contributed by GEO. W. LUCE.

#### GLASS-BLOWING LESSONS.

In the September number there will appear the first paper of a series by Prof. Herbert Metcalf on the art of glass-blowing. These lessons will explain every step with clear illustrations, so that you can learn the subject easily. learn the subject easily.

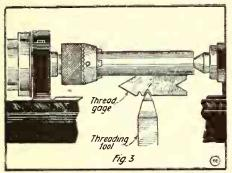
# Experimental Mechanics

By SAMUEL D. COHEN

LESSON V.

THREAD CUTTING

AVING become thoroly familiar with the changing of the spindle, lead, and intermediate gears on the lathe, the student will be instructed in the present article regarding the subject of thread cutting, by



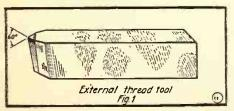
and Testing the Thread Tool for External Threads, by Means of a Thread or Center Gage.

taking up the successive operations neces-

sary to cut a sharp, accurate thread.

The first and very important consideration in the cutting of a thread is to see that the object is properly secured to the live spindle and to see that the article is revolving truly on its axis. In lesson III the writer has given full particulars how to find the true center and how to secure the work to the spindle by means of a dog. This means of support is very accurate and suitable for all kinds of work.

Let us suppose the work has been secured in the lathe. The next thing is to provide the proper cutting tool and to see that its cutting edge or face is properly ground. If we are to consider the cutting of an external thread, we will use the outside threadcutting tool, Fig. 1; if an inside thread is desired, the tool in Fig. 2 is used. It will be noticed that the tools used in thread cutting are similar to the ordinary turning tool, with the exception that their points are ground to 60° "V" shape, the angle of the "V" corresponding exactly with the correct angle for the screw to be cut. There is one important difference, however, between the charge of a training to leave, but tween the shape of a turning tool, i.e., that the tool point is sloped or canted at an angle. This is necessary in the screw cutthe sides of the latter. The rake of a thread depends on the pitch of the screw and the diameter of the work on which it is cut; thus a screw of one-eighth pitch cut on a bolt of one inch diameter, will have a greater rake or slope than that of a thread of the same pitch cut on a bolt of two



The External Thread Tool Is Stronger Than the Internal Threading Tool. It Should Have a Good Clearance and Be Accurately Ground to the Correct Angle. Self-hardening Steel is Often Used for Such Tools.

inches diameter. In other words, we must carefully consider the diameter of the stock being threaded.

In actual practise, however, it is not necessary to make a separate tool for each pitch of thread when cutting "V" threads of reasonably small pitch and diameter, the clearance angle given to the cutting edges of the tool usually being sufficient to allow for variations in the rake of the thread.

It is very essential to see that the tool is ground to the correct shape. One way is to grind it to fit between the threads of an ordinary plug-tap, but a special screw cutting gage is provided for such purposes, and it is advised that this should be in the amature's tool bit. teur's tool kit. Fig. 3 shows how it is used and how it helps in properly setting the tool with respect to the work. Illustration in Fig. 4, shows how to set the inside thread-cutting tool with respect to the work with the use of the center or thread gage. It will be noticed that a flat steel plate "P" is laid across the end of the work "W" to form a true surface for the end of the gage to rest against.

Having carefully considered the pre-liminaries of this topic, we shall go into the actual cutting of threads on the object. The work being mounted between the centers and firmly secured to the face plate by means of the dog, the tool properly ground and fastened to the tool post of the slide


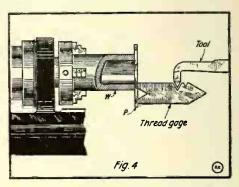


Fig. 5.—Successive "Cuts" Necessary to Ma-chine a Good Thread in the Lathe, Either External or Internal.

rest, and the proper screw cutting change wheels in place, the lathe is then started and a first preliminary cut taken along the work. The tool is then withdrawn, the carriage starting lever (see Lesson II) disengaged from the lead screw, the carriage is brought back to the starting point, and the tool is now set in a trifle deeper than before, the clasp being dropt into gear with the lead screw again and a second cut is taken. This series of operations is repeated until the thread is cut to a sufficient depth.

A screw-cutting tool, by reason of its shape, is weak at the point and is therefore easily broken. Consequently, the depth of cut should not be greater than the tool can easily stand, and this should be regulated in a systematic manner. A simple way is in a systematic manner. A simple way is to mark with a piece of chalk the position of the cross-slide handle with which the

tool is fed to the work. When the tool is withdrawn after the cut has been taken, it is wound in again before taking the next cut, so that the chalk mark is in exactly the same position as before. This shows the position of the tool during the previous



How an Internal Thread Cutting Tool is Set and Checked Up with a Center or Thread Gage. The Gage is Squared Up Against a Steel Plate Set on the True End of the Work.

cut, so that the operator can now readily judge how much further to turn the handle around to advance the tool sufficiently for the next cut. This done the old chalk mark is wiped out, and a fresh one substituted, the marking being repeated as each successive cut is taken.

Some lathes are provided with a small graduated disk on the handle of the cross feed, a fixt pointer being attached to the lathe carriage. In this case, of course, the expedients already described are unnecessary.

sary.

The second or most important precaution The second or most important precaution necessary to be observed by the novice is that the tool shall follow in the same path at each successive cut. There will be no trouble on this point when cutting any thread which is an exact multiple of the thread on the lead screw. However, if the dearges has four threads or rich and lead screw has four threads per inch, and the screw to be cut has twelve threads per inch, the work will always be in the right position for the tool to follow in the thread when the carriage starting lever is engaged with the lead screw. It will also be true if the screw to be cut has 8, 16, 20 or any number of threads per inch which is divisible by four. This is true because the change wheel on the spindle and the change wheel on the lead screw are in except the same proportion to each other as actly the same proportion to each other as the threads on the lead screw and the screw being cut.

However, to cut a thread of twelve per inch, as in the case previously mentioned, a wheel with forty teeth would be placed on the spindle and a wheel with one hundred



The Thread Cutting Tool, in This Case for Internal Threads, Should Be Ground to Have Plenty of Clearance and Tested with a Thread or Center Gage.

and twenty teeth on the lead screw. The spindle would therefore make three complete revolutions for each revolution of the lead screw, and the commencement of the screw thread on the work would accordingly be brought to exactly the same position in relation to the tool each time the starting carriage lever became engaged with

the lead screw.
Suppose a ten thread per inch screw is desired to be cut instead of a twelve; then the wheels required would be forty on the the wheels required would be forty on the spindle and one hundred on the lead screw. The spindle will now make only two and one-half revolutions, and the work will therefore be half a revolution behind its proper position, thus causing the point of the tool to come on top of the thread in the groove between the threads, if the carriage starting lever is engaged stead of in the groove between the threads, if the carriage starting lever is engaged with the lead screw. If the lead screw were allowed to make another complete revolution before engaging with the starting carriage lever, the work will then make another two and one-half revolutions which will bring it into the right position again for starting the tool in the proper groove. The work is therefore only in the correct position for starting a cut once during every two revolutions of the lead screw, similar to other threads which are not exact multiples of the threads of the lead screw. It will be found that to bring the tool to the right position, the starting carriage lever must only be engaged at intermediate positions of the change wheel.

In order to prevent any mistakes arising, the usual plan is to stop the lathe before the tool commences its first cut along the work chalking a tooth on the spindle wheel and a tooth on the leading screw wheel, placing another chalk mark on the headstock opposite the former, and a chalk mark on the lathe bed opposite the latter, the starting cariage lever being then engaged with the lead screw and another cut taken. carriage is run back to the starting point after each cut and as soon as both chalk marks on the wheels come opposite to the stationary marks again, at the same in-stant, the starting carriage lever may be engaged with the lead screw and another

cut taken.

The writer has found from actual experience that the above troubles relative to the advancement of the tool at each starting cut can be remedied as follows: The first cut is started and ended at the proper place; then the lathe is stopt at that point. Then withdraw the tool from the work, and turn the spindle and work in the opposite direction thus bringing the carriage and tool to the starting point without disengaging the carriage from the lead screw. By starting the lathe in the proper cutting point and setting the point of the tool with proper reference to depth and by noting the position of the graduation on the transverse spindle the second cut is then pro-ceeded with. This procedure is followed until the thread is cut to the proper depth. The only objection to this scheme is that it wastes considerable time by running the tool post and carriage back each time.

The above scheme of setting the carriage with respect to the lead screw and not disengaging therefrom during the complete cutting of the thread has been found to give excellent re-sults. It is, however, advised that the novice should become thoroly familiar with the first as it will give considerable practise in handling the lathe.

In cutting internal or in-side threads the same methods are followed as when cutting an outside thread with the exception that an inside cutting tool is utilized and set as shown in Fig. 4. It should be remembered, however, when cutting internal threads that the diameter of the hole should be equal to the diameter at

the bottom of the screw thread which is to fit into it; thus the hole intended for an inch bolt, having eight threads per inch on it, would be bored out to just under seven-eighths inch in diameter.

A very good illustration showing the various cuts and the number necessary to make a good thread is given in Fig. 5.

#### **AUTHORS!!!**

All matter intended for publication-not only by us, but by any other magazine or newspaper as well-should be written on one side of the paper only and in ink. If it isn't, somebody else must copy part of it off on another sheet before it is given to the printer.

It will be found at first that the amateur will spoil a great deal of work before he obtains a perfect thread on his work, and he is advised to continue to practise cutting threads of all different pitches on old stock until he thoroly masters the art. Old round stock should be used for practise work.

(To be Continued)


# PHARAOH'S "SERPENT'S EGGS" TRICK.

NE of the most amusing tricks in fireworks is the serpent's egg trick, where a little pel-let when lighted, turns into a horrible snake, many, many times the size of the pellet. How awe-inspiring it is to the youngsters! Most people have no idea what in the world causes the snake to appear. The exsnake to appear. planation is simple. Mercury sulphocyanid burns with a voluminous ash. The little pellet is nothing more than some mercury sulphocyanid. The heat causes the ash to move off so quickly from the burning pellet that it writhes and distorts itself into the shape of a miniature snake.

It requires only a little preparation and a slight knowledge of chemistry to pre-

a slight knowledge of chemistry to pre-pare some of this compound.

Mercuric nitrat Hg (NO<sub>3</sub>) and ammo-nium sulphocyanat (or cyanid) are used in its preparation. In case these are not at



Lathe Set up to Cut External Threads on a Cylindrical Rod.
The Stock to Be Threaded Is Fastened in the Chuck and is
Driven by it.

hand the mercuric salt may be prepared by adding 75 c.c. of 1.2 sp. gr. nitrate acid to 25 c.c. metallic mercury and slowly warming till all the metal is dissolved. excess acid should then be boiled off and the concentrated mercury salt diluted to form about a liter of solution.

The ammonia salt is prepared by adding potassium cyanid to ammonium polysulphid, and heating slowly to dryness. (A water bath should be used if possible; if not the container holding the solution should be partly immersed in a larger container holding water so as to form a double boiler). 25 cc of the KCNS (ammonium boiler.) 25 c.c. of the KCNS (ammonium sulphocyanid) should be dissolved in 500 c.c. of water. Add 10 drops iron chlorid (Fe Cl<sub>3</sub>) to the Hg (NO<sub>3</sub>). This will be used as an indicator. Slowly add the KCNS solution stirring constantly. A red color of Fe CNS (iron sulphocyanid) will momentarily appear but vanishes as soon as the solution is stirred. A curdy white precipitat will form. When a point is reached where the red color refuses to disappear

the reaction is complete and no more of the ammonium salt need be added.

The precipitat should be filtered, washed and then about 1.5 g. dextrine disolved in 10 c.c. of water should be added after removing the precipitat from the filter paper. The two are then thoroly mixed and then dried for 48 hours.


When dry, the cake may be cut into little pellets of about 1/4 inch cubed. A match applied to this will produce the snakes.

Caution:—The fumes given off when

burning are poisonous mercury gases and care should be taken not to inhale them. Contributed by ALBERT H. BEILER.

#### AMATEUR ELECTRICIANS! ATTENTION!!

Did you read the prize contest article entitled "Utilizing Burnt-out Lamp Bulbs," which appeared in the April number of this journal? If not, procure a copy to-day. Here is your chance to make some money. Prizes are offered for the money. Prizes are offered for the best ideas—"What to do with burnt-out lamp bulbs," and prizes will be awarded as follows: First prize, \$3.00; second prize, \$2.00, and third prize, one year's subscription to the ELECTRICAL EXPERIMENTER. Get busy, boys, and watch for the September issue.



Internal Thread-cutting Tool Set up on Lathe Carriage for Threading Inside of Telephone Receiver Cap.

# On the Construction of Small Transformers

By Prof. F. E. AUSTIN

As many questions are continually arising in the mind of the amateur and experimenter regarding the windings on transformers to meet certain conditions, a few fundamental principles may be explained that will enable those who so desire to either construct transformers to meet certain requirements or to remodel transformers already constructed to meet new conditions of service.

Suppose a transformer has been constructed similar to the one shown in illustration, having a core one square inch in cross section, 6½ inches long on the limbs, containing the coils and 2¼ inches on the shorter limbs. This core is made up of soft iron plates, of, say, ordinary black stove pipe iron, or even of ordinary "roofing tin," which is thin iron or soft steel coated over with tin. The strips to build up the iron core are therefore 1 inch wide, and the longer strips 6½ inches long, and the shorter ones 3¼ inches long.

If, on the other hand, the single turns were made of a band or flat ribbon of thick copper, then short-circuiting the ends of such a turn would cause a very considerable current, because of the very low resistance of the band and a very considerable amount of electrical energy will be supplied by the primary.

In other words, it makes no difference what the cross-section of the wire is so far as the induced pressure is concerned, but does make a difference so far as the current is concerned. So far as the load on the transformer is concerned, one turn of very large wire will produce as great a load as a large number of turns of fine wire.

It was said that the *per turn* pressure on the primary is very nearly the same as the *per turn* pressure on the secondary. Were the efficiency of the transformer 100%, meaning that just as much electrical power could be obtained from it as was supplied to it, then the *per turn* pressure of both pri-

For electro-welding only low pressures are required, but large currents are necessary in order to supply the necessary heat at the junctions of the two pieces of metal to be welded. A transformer for welding purposes will therefore have its secondary made of very large copper bands, and consisting of but few turns. If the same number or turns are wound on each limb or coil, then the two may be connected together in parallel, in order that the current may be doubled.

In connecting the two coils together, it will be necessary to duly regard the polarity of the terminals, as at every instant the terminals have relatively positive and negative relation with each other. If two coils happen to be connected so that two positive and two negative terminals are together, the resulting pressure will be zero, provided the pressures of the coils are the same.

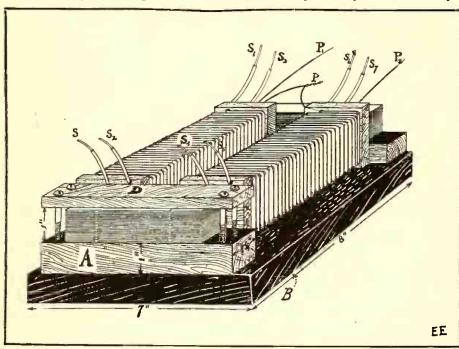
If the secondary winding of a transformer such as in the figure consists of two sections, each having two layers of 50 turns each of No. 14 B. & S. gage copper wire, the terminal pressure of each layer will be about 5 volts at a load of about 300 watts, or a trifle less than one-half horse-power.

If copper strip about  $\frac{1}{2}$  inch in width is wound on or over the secondary of No. 14 forming 2 coils of five turns each, a welding transformer will be formed, allowing, if desired, the two windings to be connected together in parallel to produce twice the current but only one-half the pressure effect

As described the transformer is a step-down transformer, stepping the applied primary pressure of 110 volts down to 5, 10, 15, 20, or 1 or 2 volts as desired by attaching to the proper terminals.

If instead of being wound with No. 14 wire, the secondary were wound with say 1040 turns of No. 28 B. & S. gage copper magnet wire, the transformer would become a step-up transformer, stepping the pressure up from 110 volts to about 200 volts.

Were a transformer capable of operating at 100% efficiency, then the pressure times the current in the secondary would be exactly equal to the pressure times the current in the primary. Then if the secondary pressure were twice the primary pressure, the secondary current would be one-half the primary current. This at once shows why a step-up transformer requires a smaller size of wire in the secondary than in the primary. In a step-down transformer the secondary is made of much larger wire than the primary.



Typical Design of Efficient Closed-Core Transformer Treated On In the Present Article.
This Design is Adaptable to Either Step-Up Or Step-Down Requirements.

If this transformer is designed for connection with a 110 volt service main, the primary coils should be wound with a total of 520 turns of No. 25 B. & S. gage copper magnet wire, double cotton covered. This of course means 260 turns on each spool or coil. If there are 520 turns total and the applied pressure is 110 volts, the volts per turn of the primary will be

 $\frac{110}{520} = 0.21$  volt.

Considering the matter from another standpoint, about five turns represent one volt. If now one turn of a secondary winding is wound on the spool or form over the primary winding, one turn of this secondary will have between its terminals a pressure

will have between its terminals a pressure of very nearly 0.21 volts. If this one turn were of No. 25 copper, its resistance would be so great that even were the ends of the single turn brought into contact with each other the current resulting would not be great, and therefore no very noticeable load would be supplied by the primary.

mary and secondary would be exactly the same. If the efficiency of a transformer is 50%, then the per turn pressure of the secondary is about one-half the per turn pressure of the primary. Of course the efficiency of 50% occurs when the transformer is in operation, delivering electrical power. At no-load output, or at open-circuited secondary, the per turn pressure of the primary and secondary are the same in a well-designed transformer. When, however, the load is applied to a transformer, there is an internal pressure drop express by the resistance of the windings multiplied by the current in the windings. If the resistance of the windings does not vary in value but the current does, then the internal pressure drop will vary. As the current increases due to increased load the internal drop increases, and therefore the terminal pressure decreases.

The applied pressure is kept constant and the demanded increase in energy is supplied by the governing devices at the central station furnishing power.

#### PROPERTIES OF ELECTROLYTI-CALLY DEPOSITED COPPER.

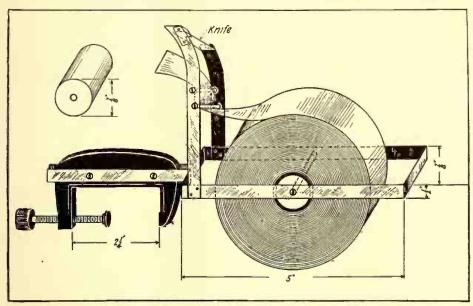
A preliminary report has been publisht of the studies of copper electrodeposition in electrotyping baths by the U. S. Bureau of Standards. These studies have resulted in establishing tentative specifications for the deposition of such copper, concerning the composition of bath, current density, etc.

In connection with this work there has been publisht (Transactions of American Institute of Metals, 1916) an article, giving a description of the microscopic structure of electro-deposited copper. The occurrence and effect of twinned copper crystals or grains as deposited are discust. The conclusion is reached that the grain size of such deposits does not alone determine the physical properties.

# Handy Tape Holder and Cutter

The diagram herewith shows a handy friction Tape Holder and Cutter for armature winders. Without such a device one is forever hunting for the tape, besides try-ing to cut it with one hand.

tion would cause it to drop to one side and close the contact. Another poor feature in my estimation:—When the open feature in my estimation:—When the open circuit line is closed, it will not unbalance the relay, but only allow a larger amount



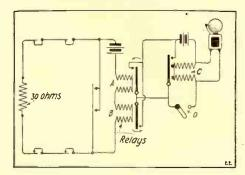
A Tape Holder and Cutter Useful in Every Shop and Laboratory, Which Can Be Made in a Few Minutes' Time by the Experimenter. The Clamp is Best Purchased at Your Hardware Dealers.

As all of us know, there is much laying down and picking up of armature winders' tools, and you are obliged to look all over your tray each time for the tool you want. Now this device can be clamped to the tray just where it will be the most handy and will always be found in the same place when wanted. You can pull off as much tape as you want, and then by pulling it sharply across the knife it will cut the tape. One side of the arms that hold the knife should be longer than the other and the knife set so that the tape will be cut on the bias. The knife, as you observe will do away with the handling of your shears. your shears.

As I find this a great aid to my work, I pass it on to others.
Contributed by CHARLES A. SMITH.

#### IMPROVED BURGLAR ALARM CIRCUIT.

In your March, 1917, number of ELECTRI-In your March, 1917, number of ELECTRICAL EXPERIMENTER, on page 821 is described a "balanced burglar alarm system," contributed by Mr. T. W. Benson, which I do not think will work very good. The contacts shown in his Figs. 1 and 2, and the battery Fig. 6, I think are all very good. The balanced relay, Fig. 3, however, will not operate exactly as described: If a "polarized" ringer coil is used and the tapper arm bent so that it will drop to one per arm bent so that it will drop to one side, and is connected as shown in his Fig. 4, the tapper will drop to one side according to the direction the current from the battery is flowing in, and stay there. I do not believe any adjustment can be made to permanently balance this relay as shown. If the permanent magnet would be removed from the ringer, the pull of the one coil would be equal to the pull of the other coil, but as the tapper arm is slightly bent, when the battery circuit is closed the tapper will fall in the direction it is bent, and remain there. Even if it would be possible to balance this relay, any slight vibraof current to flow thru the relay coils, due to the fact that the 20 ohm resistance is cut out of this circuit.



Improved Circuit for Burglar Alarm, Using Simple Yet Very Effective Arrangement of Relays.

I submit a diagram for your consideration which I think will work better and be more reliable. As far as the contacts are concerned, Mr. Benson's would work very satisfactory. In the closed circuit three gravity cells would be used.

The two relays are connected in series. Any style of relay having resistance of about 35 ohms would work. The armature of relay "A" is adjusted so that it will stand normally open, but will close when the open circuit contacts are closed, or if the line should be short circuited. Re-lay "B" has a back contact, and is ad-justed so that the armature is normally pulled up. When a closed circuit contact

pulled up. When a closed circuit contact is opened or any change in the resistance of the line is made, relay "B" will open.
Relay "C" (according to my diagram) is so wired that when the contact on either relay "A" or "B" is closed, the contact on relay "C" will close and remain so, regardless of whether the contacts of relays "A" and "B" resume their normal positions. This will cause the bell to ring or tions. This will cause the bell to ring, or

give some other alarm until switch "D" is opened.

While a separate battery is shown in the bell circuit, a connection could be made to the gravity battery to ring the bell.

Contributed by

ROBERT M. WEAVER.

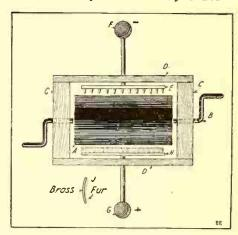
#### A NOVEL ELECTROSTATIC EXCITER.

The little machine here illustrated is very convenient for exciting influence (static) machines and for a variety of purposes when a stream of very small sparks of either + or — electricity is required. It consists of a 3-inch length of ebonite (hard rubber) tube, A, 1½ inches in diameter, closed at the ends with corks, so that it can closed at the ends with corks, so that it can be fixed to an axle, B, of stout brass wire, passing thru holes in the center of two small pieces of varnished wood, C-C, 2½ inches long. The ends of the axle are afterward bent into handles, as shown. Two thick strips of ebonite, D D, 4½ inches long, are screwed to the wooden end pieces. are screwed to the wooden end pieces. A hole is made in the center of each to take a 3-inch length of brass tube, which must make a tight fit. One of these has a collecting comb, E, soldered to one end and a large brass ball, F, screwed to the other. The second tube has a similar ball, G, fixt to one end, and a fur "rubber," H, at the opposite end. The rubber is 2½ inches long and 34-inch wide. It is curved, as shown at the degree of curvature being the same as J, the degree of curvature being the same as that of the ebonite tube, and consists of a piece of any suitable fur (the writer has used moleskin, though cat-skin is best) fixt to a curved strip of brass with glue. The metal backing is, of course, previously sol-

metal backing is, of course, previously soldered to the brass tube.

It will be understood that the rubber must press very lightly against the revolving ebonite tube, while the teeth of the collecting comb must clear the tube by about 1/8 rich. The operation of the machine is very simple. Upon turning either handle the ebonite tube is caused to revolve against the fur-rubber. Both become electrified in consequence, the fur positively and the ebonite sequence, the fur positively and the ebonite negatively. The capacity of the machine is, of course, very limited, and only very small charges accumulate on the metal conductors. charges accumulate on the metal conductors. In order to obtain a constant stream of sparks, therefore, one of the conductors must be grasped in the hand to conduct away its charge as fast as it is collected. Hold F, and positive sparks are obtained from G; hold G, and negative sparks may be taken from F, as long as the handle is turned. This is the reason for making a handle at both ends.

Contributed by H. J. GRAY



A Small Electrostatic Exciter Such as Here Illustrated is Very Convenient for Exciting Large Static Machines and for Conducting Simple Experiments With.

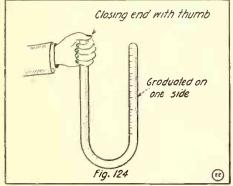
# Experimental Chemistry

By ALBERT W. WILSDON

Twenty-Seventh Lesson

WATER: History

ITH the observation of Cavendish in 1781, that water was the product of the combustion of hydrogen, the ancient belief in its elementary nature was broken down. Lavoisier, in 1873, confirmed the experiment of Cavendish, and he decomposed



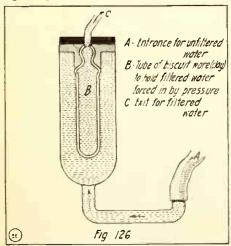
Eure's "Eudlometer," a Graduated Glass Tube, Used in the Analysis of Water by Electrolysis.

water into its elements and conclusively demonstrated that it was composed of one part, by weight, of hydrogen, and eight parts, by weight, of oxygen. The volumetric composition was proven by Gay-Lussac in 1805 to consist of two volumes of hydrogen and one volume of oxygen. Occurrence.

Aside from its abundant natural occurrence, as we are accustomed to see it, water is very widely distributed in such a manner as to evade casual observation. In other as to evade casual observation. In other words it is in places where we would be least likely to look. It is present in green plants to the extent of from 70 to 90 per cent; in fruits 80 to 95 per cent; in the animal body from 75 to 80 per cent; while the soil averaged from 5 to 20 per cent of moisture.

Preparation.

The simplest and most convenient method of forming this compound from its ele-ments, i. e., hydrogen and oxygen, and proving the product to be water, is to burn a



The Pasteur Water Filter. The Germ-laden Water Enters at the Bottom and is Forced Thru a Porous Clay Tube "B," from Which the Purified Water Emerges Thru Pipe "C."

jet of hydrogen in air, and hold over the flame of a cool bell-jar, which will im-mediately become coated with a film of moisture. When a mixture of the two gases is brought in contact with a flame, a violent explosion results. If, however, they are brought together at the moment of their combinations. of their combination, so as to prevent explosion, the mixture will burn with a very intense heat. The oxyhydrogen blowpipe is the apparatus by which this may be accomplisht. Reference is hereby made to Experimental Chemistry, Fifth Lesson, October, 1916, issue of this journal, for a more complete description of the blowpipe with illustrations.

#### Composition.

Analytically, the composition of water may be demonstrated thru the electrolysis of water (acidulated with a small quantity of sulfuric acid) which when carried out by means of an *eudiometer*, yields two vol-umes of hydrogen, which collects in the arm containing the negative electrode, and one volume of oxygen in the other containing

Notative electrode.

Synthetically the composition of water may be proven either by volume or weight. Volumetrically, by introducing exactly 1 volume of oxygen and 2 volumes of hydrogen over a column of mercury contained in an eudiometer tube (see Fig. 124). After exploding this mixture by means of an electric spark, all the gas will have disappeared and the tube will be filled with mercury, excepting a very small quantity of water which has been formed. Should the two gases introduced be in proportions other than the above, any excess of one or the other will remain after the exor the other will remain after the explosion. Gravimetrically, the quantitative synthesis of water is carried out by conducting pure dry hydrogen over a weighed quantity of heated copper oxid, the resulting water being collected and weighed. The weight of the copper oxid after the reduction is also noted. The loss in weight sustained by the copper oxid represents the oxygen consumed, and this subin weight sustained by the copper oxid represents the oxygen consumed, and this subtracted from the water formed is the hydrogen. For example: 6.57 grams of copper oxid lost 1.31 grams of oxygen, which in turn yielded 1.475 grams of water. The hydrogen consumed would be equivalent to 1.475 — 1.31, equals 0.165 gram. Then the ratio of hydrogen to oxygen would be 0.165 to 1.31, or 1 to 7.94, which represents the combining weights of these two gases. Since the vapor density of water is 8.94, its molecular weight must be 17.88 (2 × 8.94.), and of this 2 parts by weight, or two atoms, and of this 2 parts by weight, or two atoms, are hydrogen, and 15.88 parts by weight, or one atom, of oxygen.

#### Properties: Physical.

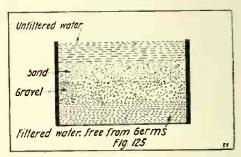
Water consists in three states, i. e., solid, (ice), liquid, and gaseous (steam) within 100 degrees (C).

It freezes at 0 deg. C. and boils at 100 deg. C. at 760 mm. pressure. Under 10 atmospheres it boils at about 180 deg. Diminished pressure lowers the boiling point. The specific gravity of water at its greatest density has been selected as 1.000; at 0 deg. it is 0.99987, thus ice (0.9173) floats in

When water crystallizes, heat is set free, while, on the other hand, when ice is fused, heat is absorbed; this is true of all fluids

and solids when they pass from one state of aggregation into another. With ice or water this heat consumption or liberation amounts to 79 calories. That is, in order to fuse 1 kilo of ice, a quantity of heat will be required which is capable of raising 79 kilos of water thru one degree centigrade.

Water is the greatest solvent known. Substances dissolved in it raise its boiling point and lower its freezing point.



How Water is Filtered by Means of Filter Beds Constructed in the Manner Illustrated. The Unfiltered Water Enters at the Top and Trickles Down thru the Sand and Gravel Layers, Which Purify It.

Evaporation takes place at all tempera-tures, even from ice. Evaporation increases in rapidity with the temperature and diminishes with the increase of pressure and tension of the aqueous vapor of the atmosphere above.

It has the highest specific heat of liquids.

#### Chemical.

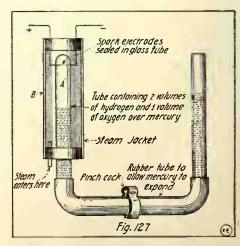
Water begins to dissociate at 1000 deg, but is completely broken up at 2500 to 3000 deg. Thus it is one of the most permanent of compounds. Below the latter points it will extinguish flame, but above them it feeds the flame.

It decomposes electrolytes into plus and minus ions.

It reacts with certain metals -Na, K, Lito form alkalies. Thus Sodium and Potassium, as we have seen from experiments already conducted, decompose water at ordinary temperature with the liberation of Hydrogen. K<sub>3</sub> + 2H<sub>3</sub> O = 2KOH + H<sub>3</sub>.

With metallic oxides it often forms bases.

(Continued on page 273)



Simple Experimental Apparatus to Be Made by the Experimenter for the Synthesis of Water.



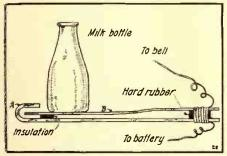
This department will award the following monthly prizes: First Prize, \$3.00; Second Prize, \$2.00; Third Prize, \$1.00.

The purpose of this department is to stimulate experimenters towards accomplishing new things with old apparatus or old material, and for the most useful, practical and original idea submitted to the Editors of this department, a monthly series of prizes will be awarded. For the best idea submitted a prize of \$3.00 is awarded; for the second best idea a \$2.00 prize, and for the third best prize of \$1.00. The article need not be very elaborate, and rough sketches are sufficient. We will make the mechanical drawings. Use only one side of sheet. Make sketches on separate sheets.

#### FIRST PRIZE, \$3.00

#### A MILK BOTTLE ALARM.

A is a piece of brass cut as shown in Fig. 1, with a piece of tape or fiber (for insulation) as shown. B is a piece of spring brass cut as shown and both ends of A and B are separated by a piece of hard rubber



When the Milk-man Takes Your Milk Bottle from This Switch, it Closes an Electric Alarm Bell Circuit.

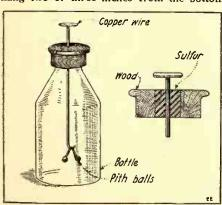
with tape wound around them, or else clamped together by fiber blocks. Place a bottle on the brass arm B, and as soon as anybody picks up the bottle, it causes a connection between A and B and the bell rings.

Contributed by

EDWIN WOLBER.

### A SIMPLE PITH-BALL "ELECTRO-SCOPE."

A simple but efficient electroscope is made as follows: A bottle made of good, clear glass and of the shape shown is necessary. A thin copper wire is bent in the shape indicated after being mounted in a tight-fitting cork. The copper wire is mounted in a poured sulfur bushing in the center of the cork. A small piece of silk thread is tied or pasted to each pith-ball and the other end is tied to the hook in the wire. When finished the pith-balls should hang two or three inches from the bottom



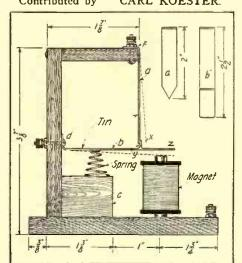
A Handy Testing Instrument for the Amateur Electrician is the Pith-ball Electroscope Here Illustrated.

#### SECOND PRIZE, \$2.00

#### A CIRCUIT-BREAKER FOR BAT-TERY CURRENTS.

This circuit-breaker, of which a sketch is here given, has proven to be very efficient. The base and uprights may be made of boxwood. The binding posts may be obtained from an old battery; the magnet can easily be made or obtained from a discarded doorbell. The dimensions may be altered but I have found the ones given very convenient. In making parts "a" and "b" care must be taken to allow for the bends at "d" and "F." The height at "d" depends on the size of the magnet; the same with the length of "a." Point "y" must fall below "x" when "z" touches the core of the magnet.

Contributed by CARL KOESTER.



A Miniature Circuit-breaker Such as This May Save the Life of Your Batteries Many Times.

of the bottle. Be sure the pith-balls hang exactly even in the bottle.

Contributed by MANSELL SARGENT.

# TESLA CURRENT PASSES THRU GLASS.

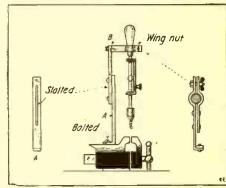
When amateur wireless stations were closed by the government, upon the entrance of the United States into the war, many operators constructed Tesla coils and resonators for use with their transformers. I am submitting a description of an experiment which requires practically no preparation, and which has a startling effect. The fact that electricity at high voltages cannot be confined by ordinary electrical insulation is well illustrated.

The action is as follows: When current flows thru the Tesla coil sparks leap from A and A<sub>1</sub> to the surface of the water. A steady stream of sparks also flows between D and D<sub>1</sub> at the gap G. The electricity evidently flows from A to A<sub>1</sub>, thru the glasses without puncturing the glasses. If the cur-

#### THIRD PRIZE, \$1.00

#### A USEFUL HAND DRILL ATTACHMENT.

Its principal function is to hold the hand drill straight, thus making it easier to do accurate work. Dimensions are left to be



To Drill Holes Accurately With a Hand Drill is Always a Difficult Job. This Vise Attachment Makes a "Drill Press" Out of Any Hand Drill.

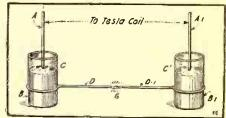
calculated by the builder to fit his particular drill. The main standard "A" 1 inch by 3/16 inch band iron, is formed by drilling several holes in one end and then bent at an angle to fit the flat anvil on an ordinary vise. A slot may be cut in it by drilling several holes in a row, chopt out with a cold chisel, and finished with files. The upper part of standard "B," is also made of 1 inch by 3/16 inch band, then it is bolted loosely to "A," with washers and nuts on opposite side. A clamp made of lighter material is bolted to the top to receive hand drill. To operate it is only necessary to apply pressure to top of drill.

Contributed by LEO HAASE.

rent is allowed to flow long enough the water becomes heated.

Contributed by GEO. B. GATES.

A pretty experiment, but our contributor has taken a wrong conclusion. The tumblers with water, the inside wire, as well as the outside loop forms a small Leyden jar (a



Apparently the Tesia High Frequency Current Passes Thru the Glass of the Leyden. Jars, Causing a Discharge at the Gap G.

condenser). Hence the easy flow of the current. However, Tesla currents easily pass thru glass.—Editor.

# S. GERNSBACK

#### DRILLS MADE FROM NEEDLES.

Having occasion to use many small drills, and not wishing to incur the expense of continually repairing old ones, I used the following trick:

I procured several sewing needles of the same diameter as the drill I needed. After breaking off the eye, I ground the needle slightly flat on both sides of the large end.

I then shaped the flattened end according to the sketch. These drills will do good work and will not break so easily. R. DANKS. Contributed by

# REMOVING STAINS OF ALL KINDS.

Solution No. 1. 20% solution of acetic

acid or tartaric acid.
Solution No. 2. Five grams of bleaching powder (CaClO). Boil in 100 cc of water until a pink color appears. Filter and add 50 cc of cold water.

To remove ink, coffee, tea, fruit, and dye

stains, wet the spot thoroly with No. 1. Absorb the superfluous liquid with a blotter and apply No. 2. Rinse and repeat if necessary.

For removing common stains, treat as

shown	ı in	the	follo	wing	tabl	e:			
	S	CAIN	Ţ		REN	MOV	ED I	BY	
Acids				Cold	wate	er, N	los. 1	& 2	
Grass	and	fruit					alcoho	ol,	Nos.
C				_ 1	and	2.		-	
Grease	• • •	• • • • •							
							oform		
							fid, a		
							warm		
							er		
						and a	apply	a w	arm
				110	n.)				

Dyes, coal tar or of	/
Dyes, coal tar or or	
vegetable origin	Nos. 1 and 2, ammonia.
Mildew	Nos. 1 and 2, sunlight.
Inks	Nos 1 and 2
Inks, indelible (sil-	1100. 1 4114 4.

Iodin	· · · · · · · · · · · · · · · · · · ·	Methyl alcohol, potassium iodid Sol. 10%.
Iron	Rust	Warm oxalic or citric acid, 10%. If in silk, let it
		alone.

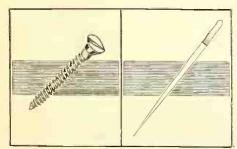
Paint, varnish ... Turpentine, benzine, carbon tetrachlorid. Use no turpentine on silk.

Tar, wagon grease. Soap and oil, turpentine.

Contributed by JOHN D. COLEMAN.

# A WOOD SCREW WHICH CANNOT BE UNSCREWED.

Many times the experimenter has need of a wood screw which can be screwed into a



Now Don't Get All Mother's Needles. Remember She Has to Darn Your Stockings — And You Can't Unscrew This Wood-Screwl

piece of wood, but cannot be taken out. screw of this kind can easily be made by taking an ordinary wood screw and filing down each side of the head, as shown in the illustration.

It will readily be seen that while it can be screwed into the wood, it cannot be unscrewed.

Contributed by

G. COLEMAN.

#### A CHEMICAL SIPHON.

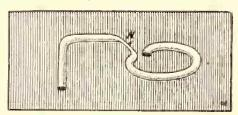
This will be especially useful to electrochemists for siphoning off liquids from gravity batteries, etc. It is easily made by heating a glass tube till soft and drawing

heating a glass tube till soft and drawing it out until of quite small diameter at the bend; it is bent as shown in sketch (aided by using a fish tail burner).

Its principle of operation is the "ram" action. Immersing it, keeping one finger closed over one end, and lower it horizontally into the shallow liquid. Remove finger and liquid will rush into tube, its velocity being sufficient to carry it up the narrow portion marked N, and over the bend.

Contributed by K. CLARK.

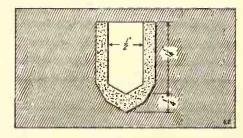
Contributed by K. CLARK.



Simply Bend a Piece of Glass and Prestol That Much Desired Siphon is Ready. Simple!

# A HOME-MADE CARBON CRUCIBLE.

It is often that the experimenter desires to melt a small quantity of metal and mould it into a certain shape, or he might want to mix a special amalgam. But he is stopt by the lack of some suitable container or crucible; and he does not want to buy



Make Your Own Crucibles and Build an Electric Furnace to Make Dlamonds.—S'easyl

one. Herewith are given the directions for making a crucible that will stand a very high temperature.

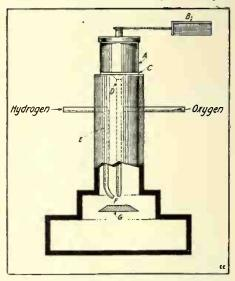
From a round battery carbon cut a piece 1½" long. From the top drill a ½" hole 1¼"deep. Round off the bottom and the result will be a good carbon crucible. The 1½"deep. Round off the bottom and the result will be a good carbon crucible. The contributor has melted iron in a crucible of the above design.

By using a dry plaster of Paris mould the metal may be cast into the desired shape.

Contributed by WILLIAM F. WINTER, JR.

# "THE SYNTHETIC PRODUCTION OF RUBIES."

During the last few years, practically all of the beautiful minerals of the corundum family have been produced synthetically in



Do You Know That Rubies Are More Val-uable Than Diamonds? With This Furnace You Can Make 'Em By the Pound. Don't Forget to Send Us a Few Pounds!

the laboratory. These artificial gems are identical in beauty, hardness, and chemical composition to those obtained from the mines. The accompanying diagram shows a furnace commonly used in producing the gems.

The operations are as follows:
A trace of chrome alum is added to a Then ammonia is added and a gelatinous precipitat of the hydrates of alum and chrome is formed.

This precipitat is filtered off, evaporated to dryness and calcined in a furnace at a temperature of 1000° F. into an ultimate mixture of alumina and chromic oxid. proportion in which these two chemicals occur in the ruby are:

gen flame must be regulated very carefully. When a bead of sufficient size has formed the heat is gradually lowered so that the gem may be free from great stresses. When it has cooled, it is broken off the base and sent to the cutter who finishes the

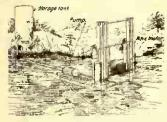
gem.

It is important that the ingredients used in producing the minerals be of the purest obtainable.

Contributed by W. A. SCHILDKNECHT.



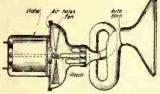
Wave-Motor.
(No. 1,263,888; issued to Leander W. Hammond.)
Adapted to amateur requirements in developing electric light, etc. The paddle member, which is pivoted so



as to be swung back and forth by the wave action, is supported in an adjustable frame, which rises and falls with the tide, thus keeping the wave paddle at the proper height to work effectively at all times. The to-and-fro motions of the paddle cause a mechanical connected pump to force water into a tank in the manner apparent. The supply of water, which may be under pressure, in the tank on shore may he utilized for operating a water turbine or the like, the turbine being connected to a dynamo, etc. a dynamo, etc.

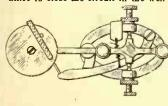
Electric Horn for Autos.
(No. 1,264,841; issued to Henry A. Neuwiller.)

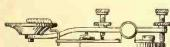
A unique electric wind horn for autos and other vehicles which has a particular application to a sound-producing instrument, wherein the air currents are generated by means of a motor-driven fan. When the



motor circuit is closed, it quickly accelerates the fan which draws in air thru screened openings at the rear of the fan chamber. In emerging thru the horn member the current encounters a series of tuned musical reeds, which may be three or more in number. In this way the reeds are vibrated by the air currents passing by them.

Telegraph Key Circuit-Closer.
(No. 1,264,465; issued to James L.
White.)
On the top of the key knob is a small lever which is normally held in such a position that the lower end of this lever permits the switch knife to close the circuit in the well-





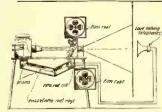
known manner. A spiral spring causes the switch knife to be nor-mally held in the switch jaw mounted under the lower key contact. The

operator when ready to send, simply pushes the switch trip to the left or against the pin on the knob, and proceeds to transmit. As soon as the knob is released, the switch closes automatically.

Closes automatically.

Talking Motion Pictures.

(No. 1,260,337; issued to Richard He utilizes a film containing the motion pictures, and on this same film he also records the speech record in such a manner that the sound record is formed of a substance which does not affect the transmission of ordinary white light, but which will affect the passage of rays beyond the visible rays of the spectrum. Also, the sound record on the film is made capable of transmitting ordinary white light, but is impervious to the transmission of infrared rays. The patent covers details

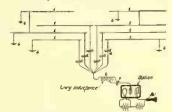


whereby the film moves intermittently past the image projecting lens, but moves steadily thru a second translating chamber in which the invisible or infra-red rays are projected thru the film and caused to fall upon a suitable electric instrument (bolometer or tasimeter) whereby the fluctuations of the invisible rays will cause the reproduction of sound vibrations in an associated electrical circuit, containing loud-talking telephones.

(No. 1,263,204; issued to Elmer E. Radio Receiving Circuit.


Butcher.)

Intended to operate with aerial or other collecting circuits which are out of resonance with the received oscillations, contrary to the usual practise, their purpose being merely to intercept them and transmit them



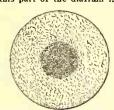
to the detector, which may be of the crystal or vacuum valve type. As the diagram shows, the detector is connected unilaterally. The variable condenser, 4, is not absolutely necessary; 6 is a variable inductance, and 7 a variable condenser. Coil 6 is preferably of considerable length, with a large inductance and a relatively low distributed capacity, and acts as a linear oscillator, thus producing a point of maximum potential to which the detector is connected. Condenser 7 has a relatively small capacity, while the inductance, 6, is principally used to tune in the received oscillations.

small firearms such as pistols and revolvers, for the purpose of light-ing the target in the dark. By means of two switch buttons



at the rear of the battery case, either lamp can be lighted. One lamp lens gives a white angle light for the use of the flashlight in general illumination, and the other lens a small angle beam sharply focust for use in lighting a teaget. lighting a target.

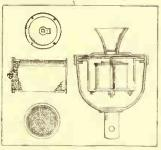
Sound-Reproducing Diafram.
(No. 1,264,219; issued to John A. Steurer.)
Diafram made, for instance, of blotting paper. This is saturated with a thin solution of a phenolic condensation product, such as bakelite or condensite, which is then dried. A circular central portion of the diafram so formed is then treated with a greater amount of the solution of such condensation product, and this part of the diafram is then



permitted to dry, with the result that the central part of the diafram will absorb a much larger quantity of the solution, and secondly be much more dense. The diafram is baked to make it hard and elastic, and it has a uniform thickness, while possessing much different characteristics from an ordinary diafram of uniform density.

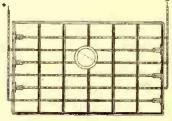
Heavy Current Microphone.
(No. 1,263,140; issued to Lonnie Burnett Stone.)

A novel design of heavy current or high duty telephone transmitter, employing a plurality of microphonic units. These multiple microphonic units, which comprise a series of tubular chambers or shells in which carbon granules are place, are connected in multiple with a suitable induction coil having a three-part primary winding.



Electrical Torpedo Net.
(No. 1,264,926; issued to Albert Hedina.)

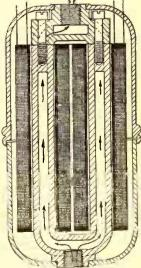
A net which may be used in sections, or which can be utilized separately by being arranged on a boom swung outwardly from a ship or in groups, so as to form a continuous curtain about the ship. This net is provided with a series of oppositely charged and specially insulated electrical conductors, arranged in such a manner that if a metal torpedo shell hits the net, it will cause a current to flow thru the torpedo from the oppositely charged conductors, and by virtue of the resistance offered by the passage of this current thru the shell of the torpedo, will thereby cause heat to be generated, and this heat in turn to cause an explosion of the torpedo's gun-cotton charge.



A. C. Induction Water-Heater. (No. 1,261,470; issued to Charles A. Backstrom.)

Backstrom.)

An induction type of electric water heater intended for use on alternating current circuits. This design of heater has for one of its objects a higher operating efficiency, whereby a loss in the return magnetic circuit is utilized for heating the water. As shown, there is provided a U-shaped iron core on which the magnetizing coils are wound. At the upper end of the core a hollow cap plate is held in



to which the detector is connected.
Condenser 7 has a relatively small capacity, while the inductance, 6, is principally used to tune in the received oscillations.

Flash-Lamp for Firearms.
(No. 1,262,270; issued to Paul Schmidt and Carl Dobslaw.)
This patent covers a design for an electric flash-lamp adapted to be detachably secured to the barrels of

COPIES OF ANY OF THE ABOVE PATENTS SUPPLIED AT 10c EACH

position by means of machine screws or bolts, this cap plate being made of iron or steel. The hollow passages thru the upright coil cores register at their upper ends with the passageway thru the cap, so that when water is admitted at the bottom of the heater, it will pass thru the bollow cores and be discharged at the upper end. When connected to alternating current, the reduced core cross-section causes considerable heat to be developed.



Our Amateur Laboratory Contest is open to all readers, whether subscribers or not. The photos are judged for best arrangement and efficience of the apparatus. To increase the interest of this department we make it a rule not to publish photos of apparatus unaccompanied by that of the owner. Dark photos preferred to light toned ones. We pay \$3.00 prize each month for the best photo. Address the Editor, "With the Amateurs" Dept.

"Amateur Electrical Laboratory" Contest

In this issue we publish some Interesting facts with excellent photos, describing one Amateur Electrician's experimental laboratory. Now "Bugs"—we want to publish a snappy one like it each month. Here's our proposition: Why not write up your "Electrical Lab.," In not more than 500 words. Dress it up with several good, clear photgraphs. If we think it good enough we will publish the article in display style and pay you well for it. The prize awarded to such articles will range from \$3.00 to \$10.00. And "Bugs"—don't forget to make your article interesting. Don't write—"I have a voltmeter, an ammeter, a switchboard," etc., ad infinitum. For the love of Pete put some punch in it! Tell us what you do with your instruments and apparatus. You don't mean to tell us that every Experimenter does exactly the same thing. "We know different—but from the general run of such articles which we have received in the past, one would naturally think every "Lab." made in the same mould. Remember—send a photo of YOURSELF along. Typewritten articles preferred.

#### THIS MONTH'S \$3.00 PRIZE WINNER-ELMER HUTCHINSON

THIS MONTH'S \$3.00 PRIZE WINNER—ELMER HUTCHINSON

OST fellows do not realize the fun in having an experimental laboratory. I am in partnership with Wilbert Hartle, who lives near by. I firmly believe in partnership of two boys as one may have one thing while the other will have something else of value.

Our laboratory measures about fifteen feet by fifteen feet. We have just enough room altho as we are purchasing and making apparatus constantly we are soon going to be somewhat crowded. On one side are a chemical laboratory and a desk (Fig. 1). We use the desk for correspondence, studying and drawing. In the drawers we keep magazines and catalogs. We have about three years straight of the ELECTRICAL EXPERIMENTER. Fig. 1 shows the arrangement of chemicals. We have a compound of almost every metal and salt and can therefore make any chemicals we need. We learned analysis by having one of us mixing up something for the other to analyze.

On one side is a work bench extending almost to both ends of the shop. We have a full equipment of tools for wood work, wood and metal turning, forging, foundry work, drawing and pipe fitting. The box on the lower right hand side of bench (Fig. 4) is a cabinet for holding nails, screws, tacks, bolts, and small "junk." We made the switchboard and have used it very successfully. An electric motor runs the shafting and machinery.

We installed all the shafts and countershafts ourselves and connected up the screw-cutting lathe as shown in Fig. 3. We have found this lathe very handy for turning small parts of apparatus. The small lathe (Fig. 4) is not in use at present, but as soon as we get enough time, money and room we will set it up. The grinding wheel and dynamo are connected to the same line shaft. The drill press is not run by the motor because it is used for work that is too heavy for the motor.

The pictures do not show much of the electrical apparatus among which are motors, an electric furnace, dynamo, step-up and step-down transformers, condensers, batteries, meters, etc. We




# **Phoney Patents**


Under this heading are publisht electrical or mechanical ideas which our elever inventors, for reasons heat known to themselves, have as yet not patented. We furthermore call attention to our celebrated Phoney Patent Offixz for the relief of all suffering daffy inventors in this country as well as for the entire universe.

We are revolutionizing the Patent husiness and OFFER YOU THREE DOLLARS (\$3.00) FOR THE BEST PATENT. If you take your Phoney Patent to Washington, they charge you \$20.00 for the initial fee and then

you haven't a smell of a Patent yet. After they have allowed the Patent, you must pay another \$20.00 as a final fee. That's \$40.001 WE PAY YOU \$3.00 and grant you a Phoney Patent in the bargain, so you save \$43.0011 When sending in your Phoney Patent application, be sure that it is as defly as a lovesick hat. The daffer, the better. Simple sketches and short descriptions will help our staff of Phoney Patent Examiners to issue a Phoney Patent on your invention in a lifty.



Prize Winner: JACKASSOMOBILE. Now that the price of gasoline has soared so high that only aeroplanes can follow its skyward rise, my new Jackassomobile will come as a boon to all gas-weary autoists. Jackass runs on endless tread in mad endeavor to eat his oats. Endless belt drives dynamo charging storage batteries. The latter, run the 60 H.P. high-speed motor which propels auto. Surplus Juice feeds electric headlights, also the Jackass electric spark accelerator, to urge on the Jackass, should he become a speed slacker. Inventor, Julius Lantz, Maywood, III.



AUTO-TROLLEY. In order to conserve our coal supply I propose to equip all trolley-cars thruout the land with spring beliows along the running-board as well as under every seat. Passengers boarding car then pump air into comprest air tank. When sitting down passengers also do likewise, and furthermore more air will be pumped into tank every time they are bounced up and down. Comprest air not only works pneumatic brakes but runs the car and the surplus power runs a dynamo which pumps juice thru trolley wire into power house. Hence power house needs no coal at all. Inventor, E. Paul Gangewere, Chattanooga, Tenn.



The "Oracle" is for the sole benefit of all electrical experimenters. Questions will be answered here for the benefit of all, but only matter of sufficient interest will be publish. Rules under which questions will be answered:

1. Only three questions can be submitted to be answered.

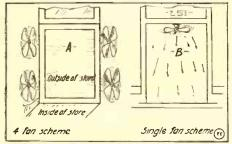
2. Only one side of sheet to be written on; matter must be typewritten or else written in ink, no penciled matter considered.

3. Sketches, diagrams, etc., must be on separate sheets. Questions addrest to this department cannot be answered by mail free of charge.

4. If a quick answer is desired by mail, a nominal charge of 25 cents is made for each question. If the questions entail considerable research work or intricate calculations a special rate will be charged. Correspondents will be informed as to the fee before such questions are answered.

ELECTRIC FAN PROBLEM. (940) Arthur A. Everts Co., Dallas, Tex., inquire:

Q 1. We have a large electric fan about eight feet above the entrance to our store, directly at the door, which gives small results. This is a large four-blade fan. We realize that many customers are kept out



Files May Be Kept from Entering Store Doors by Properly Placing Electric Fans as Shown at "A" or "B," to Create a Constant Draft in the Doorway.

of our store thru the necessity of opening a screen door, which we must use in con-junction with the present fan. Would one

of unusual power do the work?

A 1. There is only one other way that you can combat the fly nuisance, and that is by mounting several fans as shown in our diagram "A." In this manner, the fans will always blow towards the entrance and if you can arrange the fans in such a way that all the space is covered by them; in other words that no part of the entrance is without a certain amount of draft due to the fans, then in that case we are quite certain no flies will enter.

If the door is quite large it has been found that by putting a fan directly above the entrance as shown in sketch "B," that this will prevent flies from entering the shop. However, the fan in this instance would have to be quite powerful, say a 16" fan

MAGNETIZING STEEL BAR. (941) J. C. Miller, Caney, Kan., writes the Oracle:
Q 1. That he has trouble in magnetizing

a steel bar.

A. 1. From your description we conceive that the trouble with your electro-magnet is that it is not powerful enough to produce the results you desire. We advise using a stronger magnetizing electro-magnet, and offer the following pointer in

magnet, and oner the following pointer in regard to magnetizing steel permanently. When the steel bar is placed over the poles of the electro-magnet, you should gently tap the steel. This is done so as to shake up the molecules of the steel, and to cause them to set themselves all in the same direction. If you will adhere to the same direction will adhere to the above, we are sure you will meet with suc-

#### AERIAL TORPEDO.

(942) M writes that: Mr. A. Fiocco, Allentown, Pa.,

Q. 1. He has been working upon an aerial torpedo and wishes our advice on its practicability.

A. 1. Relative to your Aerial Torpedo, quite possibly this may find a practical application in future military and naval operations, but at the present time, or at least to the efforts made by various inventors along this line, up to the present, have not been very promising.

#### ODD PHOTOS WANTED AT \$1.00 EACH!!!

ATT A SASKADA DATAR AMERIKAN KALIPAN KAN MENGAN PROPENSI PANAN TENSI KAN PANAN TENSI KAN PANAN TENSI KAN PANAN

Now is the time to make your Kodak pay for itself in a real practical way. We are after interesting photographs of out-of-the-ordinary electrical, radio and scientific subjects and are willing to pay \$1.00 cash for every one we can use. Please bear in mind that for half-tone repear in mind that for half-tone re-production in a magazine, a photo-graph should be particularly sharp and clear. Of course, if a subject happens to interest us particularly well, we can have the photo retouched. For the general run of subjects, however, it does not pay to go to such expense. Therefore, please take pains to properly focus and expose your pictures. It often happens that a really mediocre subject well photographed wins approval over an excellent subject poorly photographed. And don't send us plate or film "negatives"; send unmounted or mounted "prints," preferably a light and dark one.

As to what to photograph: Well, that's hard for us to say. We leave that up to you, and every reader now has the opportunity to become a reporter of the latest things in the realm of Electricity, Radio and Science, But, please remember—it's the "odd, novel or practical stunts" that we are interested in. Every photo submitted should be accompanied by a brief description of 100 to 150 words. Give the "facts"—don't worry about the style. We'll attend to that. Enclose stamps if photos are to be returned and place a piece of cardboard in the envelope with them to prevent mutilation. Look around your town and see what you can find that's interesting.

Address photos to—Editor "Odd Photos," ELECTRICAL EXPERIMENTER, 233 Fulton Street, New York City.

Your idea of releasing several of the aerial torpedos so as to have them strike the water in the path of an on-coming Uboat torpedo is nothing new, as this scheme was proposed already last year by Mr. H. Gernsback. In an article in this journal was described a new form of motor-torpedo, a number of which were to be carried along on each merchant vessel.

A number of inventors have worked on the scheme of aerial torpedoes to be controlled by wireless or other automatic and self-contained mechanisms, but up to this time these ideas have not proven particular-

ly successful, so far as we are aware.

It might pay you, however, to work along the lines of a radio controlled aerial torpedo, or one that could be accurately controlled by some other means.

# 110 VOLT D. C. BATTERY CHARGING.

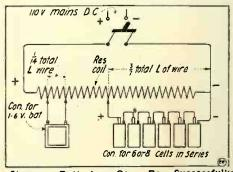
(943) W. H. Jackson, New York, N. Y., asks:

Q. 1. What size resistance to use in charging small storage batteries from 110

volt D. C. service.

A. 1. The amount of wire for a resistance to be used directly in the 110 volt D. C. line for charging storage batteries is as follows:

Use 250 feet of No. 18 German silver resistance wire, connected as shown.



Storage Batteries Can Be Successfully Charged by Tapping off at the Proper Points Along a Resistance Coll, Connected to a Direct-Current Circuit in this Manner.

# DOES A DYNAMO "PRODUCE" ELECTRICITY.

(944)Richard Bohannon, Boonville. Ind., asks:
Q. 1. Does a dynamo produce electricity

from the air?

A. 1. As to the original source of energy as developed in the dynamo, this is a rather mooted question even among the best engineers of today. It is generally considered that the dynamo does not produce electrical energy in the usual sense of the word, as the first law of physics states that energy cannot be produced-neither

(Continued on page 264)



# You Get The Job

"We've been watching you, young man. We know you're made of the stuff that wins. The man that cares enough about his future to study an I. C. S. course in his spare time is the kind we want in this company's responsible positions. You're getting your promotion on what you know, and I wish we had more like you.

The boss can't take chances. When he has a responsible job to fill, he picks a man trained to hold it. He's watching you right now, hoping you'll be ready when your opportunity comes. The thing for you to do is to start today and train yourself to do some one thing better than others. You can do it in spare time through the International Correspondence Schools. No matter where you live, if you can be reached by the mails, the I. C. S. will come to you. No matter how humble or important your present position. I. C. S. training will help you go higher. No matter what your chosen work may be, some of the 280 practical I. C. S. home-study courses will suit your needs.

## Some Facts about the I. C. S.

the World's Largest School

The first student was enrolled in the Inter-national Correspondence Schools on October

Today the records of the Schools show an enrolment of over two million.

This is over six times greater than the total enrolment of Harvard in the 278 years since its organization.

It is over ten times greater than the total enrolment of Yale since its doors swung open

It is over five times the total enrolment of all colleges, universities and technical schools in the United States combined.

Stand the members of this army equidistant and their call passed from lip to lip would send the story of the I. C. S. ringing around the world.

300 to 500 students each month report advancement or salary increases as a result of the I. C. S. training. Reports of 1,000 typical students show that at the time of enrolment their average wage was \$53.90 per month. At the time they most recently reported advancement their average wage was \$182.48 per month, an increase in earning power of \$128.58 per month through I. C. S. Training.

What Others Have Done You Can Do

#### Choose Your Career

ing? Bridge Engineering? Chemis-Architecture? try? Hundreds of thousands of men have climbed into big jobs in the technical profes-sions through I. C. S. help. Accounting? Commercial Law? All over America, Chief Clerks, Private Secretaries, Accountants, Bookkeepers, Office Managers are reaping the rewards of training gained through I. C. S. Architectural Draftsman Promiter Raising Spare-time study in these Sheet Metal Worker Promiter Raising States I talka subjects.

The first step these men took was to mark and mail this coupon. Make your start the same way-and make it right now.

n, or in the subject, before which	th I mark X.
ELECTRICAL ENGINEER	CHEMICAL ENGINEER
Electrician	SALESMANSHIP
Electric Wiring	ADVERTISING MAN
Electric Lighting	Window Trimmer
Electric Car Running	Show Card Writer
Heavy Electric Traction	Outdoor Sign Painter
Electrical Draftsman	RAILROADER
Electric Machine Designer	ILLUSTRATOR
Telegraph Expert	DESIGNER
Practical Telephony	BOOKKEEPER
MECHANICAL ENGINEER	Stenographer and Typist
Mechanical Draftsman	Cert. Public Accountant
Machine Shop Practice	Traffic Management
Gas Engineer	Commercial Law
CIVIL ENGINEER	GOOD ENGLISH
Surveying and Mapping	Common School Subject
MINE FOREMAN OR FNGINEER	CIVIL SERVICE
STATION ORY ENGINEER	Railway Mall Clerk
ARCHITECT	Textile Overseer or Supt
Architectural Draftsman	AGRICULT CRE
PLUMBING AND HEATING	Navigator Spani

Ship Drattsman	1 ACTOMORIEES					
Name						
Occupation & Employer						
Street and No						
City	State					

# Mesco Telegraph **Practice Set**

For Learning Telegraph Codes



The Practice Set comprises a regular telegraph key, without circuit breaker, a special high pitch buzzer, one cell Red Seal Dry Battery, and four feet of green silk covered flexible cord.

The key and buzzer are mounted on a highly finished wood base, and three nickel plated binding posts are so connected that the set may be used for five different purposes. List No.

Price 

Weighs 4 lbs. packed. Price does not include postage.

MESCO Combination Practice Set for learning the Marse and Continental Visual and Andible Codes



This outfit is the only reliable instrument which will enable students to become proficient operators in the U.S. Naval Service, because it is equipped with a buzzer and miniature lamp enabling the user to master both the visual and audible signals quickly. List No. 52—Practice Set with Red Seai Battery and Cord. \$3.60

Weighs 4 lbs. packed. Price does not include postage.


# Send for the New Edition of Our Catalog W28

It is pocket size, contains 248 pages, with over 1.000 illustrations, and describes in plain, clear language all about Belis, Push Buttons, Batterles, Telephone and Telegraph Material. Electric Toys, Burglar and Fire Alarm Contrivances. Electric Call Belis, Electric Alarm Clocks, Medical Batterles, Motor Boat Horns. Electrically Heated Apparatus. Battery Connectors, Switches, Heated Apparatus, Battery Connectors, Switches, Lightlen Supplies, etc.

## Send for the Catalog Now

# Manhattan Electrical Supply Co., Inc.

NEW YORK: CHICAGO: ST. LOUIS: 17 Park Place 114 S. Wells St. 1106 Pine St. San Francisco Office: 604 Mission St.



110 V. Generators ONLY \$5.00!



#### THE ORACLE.

(Continued from page 262)

can it be destroyed. According to the latest theories advanced by scientists, a dynamo simply acts as a converter or transformer, if we might so call it, in that it sets in activity latent electrical forces which are always existent in the dynamo before the armature is ever rotated.

In other words, the field magnet of the dynamo produces a magnet field which, as we now know is one form of electricity. When the armature with its numerous wires or inductors is rotated in this magnetic field, a conversion takes place, so that electric currents are caused to develop and flow along the armature inductors to the collecting commutator mounted on the armature shaft and from which the current passes out into the external circuit thru

suitable brushes, etc.

It might be said in a broad way, that the static machine derives its electrical energy or charge from the air, but it is not correct to say that a dynamo derives its apparent energy from the air.

#### EFFICIENCY OF DYNAMO.

(945) Chas. A. Bazino, North Benning-

ton, Vt., writes the Oracle: Q. 1. In Mr. Cohen's

ton, Vt., writes the Oracle:

Q. 1. In Mr. Cohen's article on the testing of small motors and dynamos, I fail to see how he obtains an efficiency of 40.2%; I figured it as 4.02%.

A. 1. Relative to Mr. Samuel Cohen's article on the "Testing of Small Electric Motors and Dynamos" in a recent number of the Electrical Experimenter, we would advice that the efficiency in the example advise that the efficiency in the example there cited is 40.2% as he states, and not 4.02% as your figures show. This is so for the reason that 150 watts divided by 373 watts equal .402, and this value must be multiplied by 100 in order to give the result in per cent, and we therefore have sult in per cent, and we therefore have 40.2%.

# ELECTROLYTIC DECOMPOSITION OF WATER PIPES.

(946) W. W. Brinckerhoff, Mt. Vernon,

N. Y., writes:
Q. 1. Can electricity destroy water pipes

in the ground due to leakage currents, etc.?
A. 1. Regarding the decomposition of underground water pipes due to the effect of a considerable leakage of electric current from the railroad tracks as you mention, this is a frequent occurrence in cities or other locations where there is liable to be any appreciable leakage of the electric cur-

We would recommend that you look up We would recommend that you look up this matter in any book treating on modern electric railway practise at your local library in which you will find the present practise outlined for obviating or overcoming this difficulty. In general, there should not be such an excess leakage of electric current from railroad tracks or trolley rails, that it will cause water or other pipes to be honeywill cause water or other pipes to be honey-combed and decomposed, often resulting in combed and decomposed, often resulting in a dangerous condition or a burst water main, but these cases happen right along. It is generally due to a high resistance joint or a series of high resistance joints in the rails, which may be caused by the fact that they are not properly bonded at the joints between the rails. It has also been found to occur where the rails were of such high between the rails. It has also been found to occur where the rails were of such high electrical resistance that they could not carry properly the returned current to the power house. It is often the case that to overcome this trouble, electrical cables are run along parallel with the rails and connected to them at frequent intervals, and in this way they safely and properly conduct the returned current to the dynamos at the central station. at the central station.

(Continued on page 265)



NAVAL ELECTRICIAN'S TEXT-BOOK, by Captain W. H. G. Bullard, U. S. Navy. Cloth Bound. 1530 pages, 560 illustrations, price \$10.00 net. Two volumes. Published by U. S. Naval Institute, Annapolis, Md.

This set of two volumes forms really a complete library for either those in the service or civilian students, the extent of the work treated being very wide, and including both theory and practise. The books are ably edited, and well illustrated, with clear line cuts, diagrams and photographs where necessary.

Volume one covers the theoretical study of electricity, including radio-telegraphy, and treats on such important topics as direct current, machines, instruments, devices and apparatus, alternating currents and circuits, storage and primary batteries, the theory of the generation of electromotive-force, dynamo construction, based on experiments with dynamo electric machines, incandescent lamps, arc lamps, faults of generators and motors, telephones, principles of radio-telegraphy, et cetera.

The second volume treats in a very thore and

descent lamps, arc lamps, faults of generators and motors, telephones, principles of radio-telegraphy, et cetera.

The second volume treats in a very thoro and easily understood manner, on the practical aspects of the subject in hand and together with volume one forms a very valuable work of reference, which should be in the library of every electrician and engineer. Volume two deals with the practical discussion of the parts of generators and motors, including various wiring diagrams of connections, showing the various types of speed controllers and starting resistances used on board U. S. war-ships, and the reviewer does not hesitate to mention that the "land lubber" will have his eyes open when he starts to peruse these excellent books, for they abound with a great wealth of valuable diagrams and hook-ups of motors and controllers, together with various simple, yet not ordinarily very well understood, signaling apparatus, et cetera.

Some of the sections included in volume two on practical work, are: Service generators, service motors, motor starting and controlling devices, application of motors, motive power for generators, switch-boards and distribution panels, wires and wiring, electrical interior communications, care of electric plant and accessories, et cetera. These volumes cover all of the latest electrical apparatus found on board naval ships, including the Sperry gyroscopic compass, and to those interested in this particular subject, these books are alone worth their price.

ELECTRIC TRACTION, by A. T. Dover.
667 pages. Cloth bound, 518 illustrations,
5 folding plates, size 6 x 9 inches. Publishers, the Macmillan Co., New York,
1917. Price \$5.50.

A great stride in the advancement of a subject that is of distinct moment at the present time has been accomplisht by the author in this work on Electrification of Railroads. Where such large demands are being made upon railroad facilities to ship supplies, troops, etc., the present steam locomotives can bearly cope with the situation.

Many noted engineers have maintained that, were all the roads electrified and coal conserved in this way, and all available water power used, the work accomplisht of the roads would be two-fold, besides a great saving of fuel which would prevent to a great saving of fuel which would prevent to a great extent a recurrence of Dr. Garfield's famous "heatless" days.

Space does not permit to say all that is of value between the covers, but the following list of chapters will enable the reader to realize the importance of this volume.

Introduction—The Mechanics of Train Movement, Continuous Current Traction Motors, Single Phase Traction Motors, Polyphase Traction Motors, The Control of Continuous Current Tramway Motors, The Control of Three-Phase Railway Motors, The Control of Single-Phase Railway Motors, The Control of Continuous-Current and Alternating Current Motors for Regenerative Braking—Auxiliary Electrical Equipment for Tramcars, Auxiliary Electrical Equipment for Electric Locomotives and Motor Coaches, Rolling Stock for E

(Continued on page 265)

#### THE ORACLE.

(Continued from page 264)

The editor of this department recollects a case like this which happened in an Easta case like this which happened in an Eastern city several years ago, when a large 30-inch water main, which was situated about 12 to 15 feet from the trolley rails, had by electrolysis or leakage currents from the rails, become practically honeycombed where the current left the pipe line to return to the rails, and before the condition of the pipe line was discovered, the pipe burst one night, flooding the street and surrounding cellars with several thousand gallons of water before it was shut off. The street had to be excavated all along the pipe line for about one block, and a new pipe installed. The city authorities new pipe installed. The city authorities charged the trolley company with improperly maintaining their trolley rail system, and the traction company had to overhaul their entire trackage thruout the city. The resistance of the rail joints when bonded is tested by means of a specially sensitive millivolmeter periodically, in all well maintained traction and electrified miles and processing the maintained traction and electrified miles and maintained traction and electrified miles and maintained traction and tained traction and electrified railroad systems.

#### BOOK REVIEW.

(Continued from opposite page)

DYKE'S AUTO AND GAS ENGINE ENCYCLOPEDIA. Seventh Edition, 1918.
Cloth bound, 916 pages; size 10 x 7 inches.
Price \$3.50. Publisht by A. L. Dyke, St. Louis, Mo.

Price \$3.50. Publisht by A. L. Dyke, St. Louis, Mo.

Probably no hetter recommendation of this hook can he given than that the Royal Flying Corps of England have sanctioned the hook and propose using it for instructional purposes.
Each and every subject has heen carefully revised and brought up to date. For instance, under Carhuretion, the reader hegins with the simplest form of the carhuretor; after he hecomes familiar with the fundamental principles, he then learns the purpose and meaning of metering-pins, air-valves, dash-pots, and finally, the very latest Pitot or "plain-tube" principle, which is nown becoming very popular. In just this manner, the reader or student progresses from the first principle of an engine to the complicated parts of a twelve cylinder engine.

The ignition subject is made very simple and clear, as is also the subject of electric starting and generating systems by means of special drawings and photographs.

The repair subject deserves special mention. Every part of a car or engine is thoroly treated. One has but to refer to the index to find out how to "take up" hearings, connecting rods, grind valves, test compression, and just what to do to give an engine more power. Every detail is illustrated and the explanation is so simple that he has but to follow directions.

There are many new additions to the seventh edition, such subjects as Trucks, Tractors, Motorcycles, Airplanes and Airplane Engines, are thoroly covered.

Under the subject of Trucks, not only the construction, care and operation of a truck are explained, but how to dis-assemble and repair a truck engine is also explained.

The Tractor subject deals with different drive methods, as "chaim" and "rail-track" treads, transmission system, tractor engines, ignition, carhuretion, Holley kerosene vaporizer, air washers, etc. The Ford, "Twin-City," Caterpillar and Cleveland are used as examples.

Motorcycle subject treats on just those points one wants to know about; how a twin "V" engine fires, name of all parts, how the valves

Davidson Motorcycles are fully explained and illustrated.

Airplane engines are fully illustrated. Some of illustrated.

Airplane engines are fully illustrated. Some of the subjects are: types of airplanes, name of parts, control members and instruments, showing their location and purpose; how the airplane is made to ascend and descend, how the landing is made, principle of flight, glossary of aeronautical words and terms. Then we find Airplane Engine construction, types of engines, how they differ from automobile engines, cooling, lubrication, carhurction, ignition, valve timing, adjustments, etc.

There is a dictionary of motoring terms, also an English-French dictionary of motoring words and terms. Ford Supplement revised and improved. Packard Supplement in two colors, dealing with the 1918 model.

Inserts:—There are four large two-color inserts, No. 3 illustrates the Dixie Magneto with many large illustrations, showing all parts, their names and purpose. Also the Dixie Motorcycle Magneto and how it fires a twin-cylinder engine. The India and Harley-Davidson motorcycle engines are illus-



LIBRARI PRACTICAL PLECTICAL LIBRARY LIBRARY LIBRARY LIBRARY BRARY LIBRARI BACTICAL LECTRICITY PRACTICAL DECTROS VETICAL PACTICAL BYCLICYT EURUM LICIROTT 2 0 1 3 0 3 **(** MCTICAL

GET AHEAD THROUGH ELECTRICITY These Books Tell You How

> Let Terrell Croft, formerly of the Westinghouse Company, tell you the secrets of success in electricity

Learn electricity as you would in actual practice. Learn it just like the highest paid electrical experts learned it. Do not waste your time and money on amateurish or experimental books. You are out to win in electrical work, and want the facts about work as it is done, all plainly stated and clearly illustrated. You can understand how much easier it is to study and master this sort of books than the kind which are filled with technical

Croft's NewLibrary of Practical Electricity

(Recently issued.) Complete course, 8 flexibly - bound vols. — pocket size—3000 pages — 2100 illustrations.

2 per month if you're pleased.

Never before in the history of elec-tricity has there been such a de-mand for trained electrical workers. Whether young or old you cannot make a mistake by taking up electrical

work. It is a field in which you will always have steady employment, and one in which the chances of advancement are ever present. It is a field in which salaries are unlimited.

This Entire Library Sent Free for Inspection

# NOT A CORRESPONDENCE COURSE

TECTRICAL

AUMEMATICS

LMER

TEXAMINATION COUPON, C This is not a correspondence course. Each problem in electrical work is made plain by words and figures. You consult the books themselves, and get your answer complete, instead of waiting for the mails to deliver the solution of your problems. These books are a complete unit, and supply you with a completed electrical education. When you master them you are ready to step into actual work at a good salary. They answer the often-asked question, "Can I get all the information I need about electricity in one set of books?"

# We Pay Transportation Charges

CENTRAL

STATIONS

CROFT

We pay the charges on the books to you, and the return charges if you are not pleased. You are the judge. No arguments are offered to make you keep the books. No agents are employed to bother you.

Fill out the coupon now and let us prove to you that Croft's New Library of Practical Electricity supplies you with the secrets of success in electricity.

Contents: Vol. 1—Practical Mathematics, 358 subject headings. Vols. 2 and 3—Practical Electricity, 2100 subject headings. Vol. 4—Electrical Mathinery, 1400 subject headings. Vol. 5—Central Stations, 500 subject headings. Vol. 6—Wiring for Light and Power, 1700 subject headings. Vol. 7—Wiring of Finished Buildings, 1100 subject headings. Vol. 8—Practical Electrical Illumination, 1000 subject headings.

McGraw-Hill Book Co., Inc., 239 W. 39th St.,

New York.



Name	
Home Address	
City and State	
Name of Employer	
His Address	
Your Position Ex.	Aug. 18



Group of Students in Corner of Dynamo Testing Laboratory-Practical Training

# Making Electrical Men GRADUATES of SCHOOL OF ENGINEERING OF MILWAUKEE SUCCEED because they are prepared in accordance with the requirements of the great electrical world. They possess the necessary knowledge and practical ability to perform the functions of the Electrical, the Electrical Engineer or Experts in the various Electrical Trades. They are capable of occupying the big positions electricity affords. They obtain the recognition that begets success and the high salaries ability commands. To Order

### If You Enroll Here You Are Sure To Succeed

This school, from its fourteen years' experience and educational and industrial analysis, knows the requirements for the young man entering the great field of electricity. As a result its faculty, text books, lectures, laboratory and work-shop experiments and practice are selected to develop students to become the practical electrical men of the requirea ability—which insures greatest success. This school is the connecting link between the ambitious young man and the high salaried, electrical positions offered. Students are instructed, trained and developed here in the way the electrical industries want them—Electrical Men are Made to Order Here. Therefore, select this school and be sure of success. Come where you know you will obtain the education you need, to succeed. Save time and money—and avoid mistake. Obtain all the advantages of a required electrical education and training—all the advantages this school affords. Decide to enroll here now—clip and mail the coupon at the left and secure new interestingly illustrated prospectus.

# SCHOOL OF ENGINEERING OF MILWAUKEE

TWO BUILDINGS—INSURANCE BUILDING—STROH INDUSTRIAL BUILDING MILWAUKEE, WIS.

CLIP THIS COUPON-AND MAIL NOW 55-373 Broadway, Milwaukee, Wie. SCHOOL OF ENGINEERING OF MILWAUKEE

Without obligating me in any way, please send me your new prospectus, complete particulars regarding your institution, and the following courses:

Institution, and the following courses:

(CHECK COURSES INTERESTED IN)

Electrical Engineering Course, 3 yrs.

War Time Electrical Engineering Course.

Complete Electrician Course—D. C. & A. C., 1 yr.

SPECIAL SHORT COURSES

Electric Trouble and Linemen.

Electric Motor Repairmen.

Electric Motor Repairmen.

Electric With Motor Repairmen.

Draftsman.

ADDRESS .....

# Your Other Advantages Here

WHATEVER your past education, you can verroil here with your success assured. All branches of electricity taught in a practical, thorough way. Twenty-four practical instructors. Ten departments. All modern instruments, tools, appliances, apparatus and machines.

You can "Earn While You Learn" if you like. You will be given a splendid position when you graduate.

B.S. and E.E. degrees given in three years.
All the advantages other schools offer—
many advantages other schools are without.

Mail That Coupon NOW!

Learn Wireless Telegraphy 40,000 wireless operators urgently needed for Army, Navy and Aviation Service. Excellent opportunities to win promotion to commissioned and non-commissioned grades with advanced pay. A chance to serve your country in a "preferred" position. Work trains you for position as Commercial Operator after the war with pay up to \$200.00 a month.

Complete Course by Mail in 10 WEEKS Prepare now to enlist with better rank and pay. Start studying at once in spare time at home. No previous training or knowledge of electricity needed; a few weeks home-study of our course will qualify you. Complete practice apparatus sent with the first lessons. We help you enter any branch of Radio service youselect.

Write at once for full particulars. Don't delay-a postal will do.

National Radio Institute, Dept. 48, Washington, D. C.

trated with sectional views with all parts lettered; No. 4 is a large two-color illustration of a four-cylinder engine, especially adapted for class room use.

SOLDERING KINKS. Illustrated, pages; paper covers; size 6 x 9 inches. Publisht by The M. W. Dunton Co., Providence, R. I. Third Edition, 1917. Price 25 cents.

Price 25 cents.

An extremely interesting manual for the practical man, containing a complete discourse on the art of soldering in all its branches. It tells the how, when and where: everything from the care of the iron to the proper fire, cleansing of joints, flux, etc.

A large number of handy "kinks" are illustrated and described, some from practical experience of those who have actually accomplisht stunts as noted and others from experiments, etc. Some of the more difficult work is illustrated so that there may be no slip-up when doing the actual work.

of the more difficult work is mustrated by the there may be no slip-up when doing the actual work.

As an all-around hand-book for the amateur electrical man, this work is sure to find a host of interested readers, be they practical men or just plain, everyday Experimenters.

RADIODYNAMICS, by B. F. Miessner. Cloth bound, 211 pages; 112 illustrations; size, 5½ x 8½ inches. Publisht by D. Van Nostrand Co., New York. Price,

The author, who is well known among the radio fraternity, has brought forth a book of high-sounding title at least, and one which should prove of interest to those working along the lines of radio-controlled apparatus.

Its chapters cover every point from the first effort in this direction to the more successful latter-day attempts of John Hays Hammond, Jr. It has been written in such a manner as to be equally interesting to the layman and scientific reader, without sacrificing the technical matter valuable to the trained engineer.

The following few section heads give a very good outline of what has been covered in this volume: Historical and Practical Applications of Wireless Telegraphy, Electro-Static Telegraphy, Electro-Magnetic Wave System, Sound Waves (with some very interesting data on Prof. R. A. Fessenden's submarine signalling apparatus), infra-Red and Ultra-Violet Waves, Hertzian Waves, with a discussion of Dr. Nikola Tesla's Telautomaton—the first radio-dynamic boat; also Robert's wirelessly directed airship. Various types of selectors, relays, coherers and detectors are explained, with interesting notes on the application of the Audion as a relay and indicating instrument. A complete chapter is devoted to the wonderful work accomplish by Hammond in this field, which all inventors and radio men will find deeply interesting.

which all inventors and radio men will find deeply interesting.

Taken all in all, it's a highly interesting work, even tho it does not cover the details and systems that one might infer from its ambitious title. It would seem that much of the matter presented, especially that describing proposed detectors and relays, might have been substituted by a little more practical explanation of such radio control systems as have been found workable, at least to a reasonable extent. In other words, there is too much mooted theory and not enough practise given.

PRACTICAL ELECTRIC ILLUMINA-TION, by Terrell Croft. First edition, 225 pages; fully illustrated; cloth bound; size, 534 x 8½ inches. McGraw-Hill Book Co., New York, publishers, 1917. Price, \$2.00.

The author must be credited for the great field he has covered in this work. Every phase of illumination has been covered carefully, with much attention to detail. It should prove of distinct value to illumination engineers in general and much matter contained will also be useful to electrical engineers, contractors, students and electricians.

The first section is devoted to explanations and illustrations of the fundamental ideas of Light Radiation, The Velocity and Vibrations of Light, etc., which are all intelligently shown and described.

The practical applications of light cover the

The practical applications of light cover the main text of the work, including data on correct reflectors for various needs. All types of lamps are described and illustrated—Incandescent, Arc. Nernst, Mercury-Vapor Tube, etcetera—showing the adaption of these various forms to industrial, residential, street and window lighting.

The principles of Illumination Design are covered in a clear and interesting manner, as well as the design and installation of Interior and Exterior Illumination with examples and illustrations covering almost every conceivable application in use to-day.

A work which is very thoro, technically correct, and complete. It will appeal to all those interested in the subject of correct illumination.

# GIGANTIC EXPOSITION AND AMUSEMENT PARK IN THE MAKING.

(Continued from page 222)

plant and filters have a daily combined capacity for handling nigh onto 3,000,000 gal-

A ride which will attract thousands will be the greatest scenic railway ever con-structed, and a spectacular novelty will be "Creation of the World."

An exhibit known as "No Man's Land" will consist of practical working trenches under the command of wounded allied soldiers, and the construction will be supervised by a regular officer of the United States army the construction work being States army, the construction work being done by soldiers who have lived amid these crude surroundings at the battlefront of

"No Man's Land" will occupy a space approximately three hundred by one hundred and fifty.

Another amusement feature will doubtless attract a great deal of interest, which will be a model Congo farm, upon which all of the workmen are monkeys, apes, baboons, chimpanzees, etc., which have been educated to work with miniature tractor plows, hoes, spades and other garden im-plements, and which was inspired by the Government's plea for more farm labor to help round out the country's crops.

Still another feature will be the large convention hall for the benefit of visiting organizations which may wish to hold business or social sessions to the exclusion of the general populace.

Last, but not least, amongst all these wonders, we find the largest carrousel in the world, where big and small can ride to their hearts' delight on the galloping horses, donkeys, pigs, mules and all the rest of the menagerie.

Everything will be of the best and it is estimated that on the day the gates open. an expenditure of three million dollars will be represented.

The electrical effects are to be some-thing stupendous, having been designed by engineers of the General Electric Company in conjunction with the chief electrical engineer of the grounds, Mr. Frank C. Stillman. Pretty and subdued effects will be the main features and a new type of lamp is to be used to outline the buildings at night that will not have a glaring light but will serve to diffuse it. The crowning achieve-ment of the art will be in the stately "Tower of Jewels." erected in the center of the grounds and rising to a height of 65 feet, all a-glitter both day and night with 10,000 cut glass jewels from the San Francisco Exposition. In back of each jewel will be a miniature lamp and when the switch is turned on in the evening, a splendor of radiance will shine forth second to none. The Exposition period each year will extend from May 30 to November 1.

#### SURVIVES 11,000-VOLT ELECTRIC SHOCK.

Horace R. Williams, manager of the Stevens County Power and Light Company of Colville, Wash., received a current of 11,000 volts at the power plant at Meyers Falls and emerged with only three burns in addition to the shock.

While insulating the Kettle Falls wires at the power house he came in contact with an exposed part of the wires. Both hands received the shock of the current, which escaped toward a bunch of keys in his pocket and burned his leg, emerging from the body at the point where the keys made a contact with adjacent metal. His hands were with adjacent metal. severely burned.

A physician drest the burns a few hours later and the victim then went to his office. Few persons have survived such an experience. His rubber-soled shoes, it is said, saved him from the full force of the current.

# DR. CALDWELL DIES FROM X-RAY BURNS.

Dr. Eugene Wilson Caldwell, a noted X-ray expert and the inventor of many devices which have developed this science, died in Roosevelt Hospital in New York City recently as the result of burns he suffered many years ago while making experiments with the X-ray. Dr. Caldwell was a Major in the Medical Reserve Corps, and under the direction of Surgeon General Gorgas recently perfected a device for stereoscopic fluoroscopy adapted to war surgery.

From the commencement of his career Dr. Caldwell devoted much of his time to elecricity, and, aside from regular medical work, had long been interested in the physical problems of the X-ray. He engaged in experimental work in telephoning to lightships under the United States Lighthouse Establishment in 1894 and 1895, and from 1895 to 1897 he was an assistant in the engine 1895 to 1897 he was an assistant in the engineering department of the New York Telephone Company.

# THE MAGNETIC STORM

(Continued from page 233)

beyond repair, a child could see that. He flung it away and went over to the next nearest flyer. But the mechanic had al-ready located the trouble—in the magneto. Burnt out, too!

Von Unterrichter unutterably sick at heart, aimlessly wandered about the other machines. In each case the result was the same: Every magneto armature of the fifteen flyers was burnt out, the wires fused together, all insulation gone! "Aber so 'was", muttered von Unterrichter, looking about him helplessly. It took fully five minutes before it Sterred

took fully five minutes before it filtered thru his thick Prussian skull that this dis-aster that overtook his "circus" could by

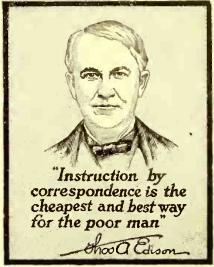
no means be a coincidence.
"Verfluchte Amerikaner", he said, "probably a new Teufelmaschine of Edison!"

But what would the Kommando say to this? Instantly he stiffened as he jumped into a waiting automobile, attached to the

airdrome.

"Zum Kommando, schnell", he ordered the driver as he sank back into his seat. He must report this queer business to head-quarters at once. The driver cranked the engine, then cranked it some more. Pfut ... pfut ... pfut ... spluttered the engine asthmatic-like, but it did not start. He tried again. Same result.

(Continued on page 268)



Edison is Right!!!
You admit the International Correspondence Schools are a good thing. You'd take a course right now "if"—"except"—
"If" what? If you weren't so "overworked," with such "long hours," or had

more strength and energy?

Wasn't it Edison who stayed up half the night educating himself in spite of every handicap you could ever have?

All big men who have made their mark in the world had the ambition—the determination—to improve their spare time, to train themselves for big work. You, too, can pos-sess power, money and happiness if you'll only make the effort. Here's allweask: Merely mail this coupon.

Put it up to us without paying or promising. Let us send you the details of others' success through the I. C. S. and then decide.

#### - TEAR OUT HERE -INTERNATIONAL CORRESPONDENCE SCHOOLS BOX 5390, SCRANTON, PA.

Explain, without obligating me, how I can qualify for the position, or in the subject. before which I mark X.

$\Box$	ELECTRICAL ENGINEER
	Electrician
m	Electrician
	Electric Wiring
	Electric Lighting
$\cap$	Electric Car Running
m	Heavy Electric Traction
	Electrical Draftsman
ш	Electric Machine Designer
	Telegraph Expert
	Practical Telephony
$\Box$	MECHANICAL ENGINEER
	Mechanical Draftsman
H	Ship Draftsman
	Machine Shop Practice
	Gas Engineer
	CIVIL ENGINEER
m	Surveying and Mapping
100	MINE FOREM'N OR ENG'R
H	
-	STATIONARY ENGINEER
	ARCHITECT
	Architectural Draftsman
	PLEMBING AND HEATING
-	Sheet Metal Worker

MEN

me, now I can quality for the

Jore which I mark x.

CHEMICAL ENGINER
SALESMANSHIP
ADVERTISING MAN
Window Trimmer
Show Card Writer
Outdoor Sign Painter
RAILR OADER
ILLUS TRATOR
DESIGNER
BOOK KEEPER
Stenographer and Typlat
Cert. Pub. Accountant
Traffic Management
Commercial Law
KGOOD ENGLISH
Common School Suljeets
CIVIL SERVICE
Railway Mail Clerk
Testillo Overseer or Supt.
AGRICULTULE
Navigator
PonitryRailing
French
Automobilles

French
Italian

WOMEN

Name	 	
Present Occupation_		
Street and No.		

City\_ State

COME	DAILERAIT	DECLIDE
GUVE.	KDIVIENI	REQUIRES
0012		&

### RADIO OPERATORS

Special concentrated courses by experienced teachers for both men and women

### MACHINE GUNS

It will mean something to you to prepare yourself for Service. We have a completely equipped school for "setting up" Instruction, directed by experts in this line. Write for booklet, You can begin at any time.

Y. M. C. A. Radio School 145 E. 86th Street New York, N. Y. = BEST RADIO SCHOOL IN NEW YORK =

# Learn Aviation Mechanics

Train yourself for the Aviation Service by availing yourself of the Preparatory Ground Course in Aviation Mechanics, affording preparation prior to entering Government Ground School, covering aero-dynamics, aero-engines, rigging and Lewis gunnery. Previous experience unnecessary.

"Supremacy
in the air
the Key to
Victory!"

Special Aero-Engine Course (three weeks) \$35

Wireless Course (three weeks) \$25

Write for our Illustrated Booklet "H"—"A Message to You on Aviation"

WE ARE THE PIONEER AVIATION SCHOOL

Telephone Bryant 8678 110-114 WEST 42d STREET,

NEW YORK



"Donnerwetter nochmal", stormed the Baron vexed over the delay, "was ist denn jetzt los, why in thunder don't you start, you miserable dog?" But the engine would not start. The perplexed chauffeur climbed into the seat of the old style car, which still had its faithful spark coils, so necessary to the ignition system. But the spark coil refused to work, altho the storage battery was fully charged and all the connections were right. Cautiously he pulled out one of the spark coil units from its box.

"Ausgalagament Harm Langer 1"

"Ausgebrannt, Herr Leutnant," he said weakly, for he had seen the burnt out magneto armatures a few minutes before.

Von Unterrichter, with eyes almost popping out of his head, was struck absolutely speechless for half a minute. "Heiliger Strohsack", he muttered awestruck, remembering his young sister's favorite expression, whenever something out of the ordinary happened to her. He finally collected himself sufficiently and jumped out of the car.

"Zum Telefon", he muttered to himself. He must report this uncanny occurrence at once to the Kommando. Not a second was to be lost. He at last understood that something momentous had happened. He made the airdrome on the run and tho it was only 200 yards away he surprised himself at the speed he made. Puffing volubly he arrived at the telephone. He gave the handle several quick turns, \*grasped the receiver and simultaneously bellowed into the mouthpiece in front of him:

"Hallo, hallo"... but he went no further. The receiver flew from his ear, for there had been a loud clattering, rattling, ear-splitting noise in the instrument that almost burst his eardrum. He made a foolish grimace, as he held his ear with his hand. Cautiously he approached the receiver to within a few inches of his other ear and listened. All was quiet, not a sound. Mechanically he unscrewed the receiver cap and looked at the two bobbins. They were charred and black. The telephone was dead

The instrument slipt from his hand and dangling by its red and purple cord went crashing against the wall of the airdrome, while von Unterrichter limply sank into a chair.

Once more he got up and walked out. He must get into touch with his General at all costs. This was becoming too serious. Ah. . . he had it, the field telegraph. There was one at the other end of the building. He went there as fast as his legs could carry him. He opened the door of the little office but one look sufficed. The young man in charge of the telegraph sat dejected in a corner, a dumb expression in his eyes. Long purple sparks were playing about the instruments on the table. A child could have seen that it was impossible to either send or receive a telegram under such conditions. . . Ah! an inspiration. . . .

"Dwnmkopf", he muttered to himself, "Why didn't I think of it before. Die Funkenstation! Surely the wireless must work! Ha, ha, there are no wires there at least to burn out!"

The radio station was over a kilometer away. He knew it well, for he had flown over it a great many times. To get there quick, that was the question. The Kommando was at least eight kilometers to the rear, and he knew he could not make that distance on foot very quickly. Ah, yes, there was a horse somewhere around. The

\*All German telephones are magneto operated. To call Central you must turn the handle of the ringing magneto.

WR TER COMPANY

APIDS MICHIGAN

cavalry horse was located soon, and as the young airman walked hurriedly about, troubled as he was, he could not help noticing the listless attitude of every man he past. Men were whispering in a hushed manner, alarm was plainly written in their faces—
the fear of the unknown.

Von Unterrichter jumped on to his horse

and galloped in the direction of the field radio station. It did not take him long to reach it, and long before he dismounted he could see the bright blue spark of the send-

ing station.
"Gott sei Lob", he uttered to himself as he jumped to the ground, "at least that's used in a state of the ground."

working.

Note here the curious mechanism of the Prussian mind. A Prussian officer, the most arrogant, distasteful creature imaginable, is always the great brave hero when he knows that he is fighting with all the advantages on his side. As Heinrich Heine, the poet,—himself a German-hater,—puts

"The Germans have no self-respect. They are the only men in the world who, as private soldiers, will stand still while an officer kicks them or bespatters them with mud. They receive the mud with smiles and stand expectantly, cap in hand.

It is the Prussian-German sort of "honor" that makes a Zabern affair possible, where a foul-mouthed young officer, with his sword, beats a helpless, crippled Alsatian cobbler insensible.

A coward at heart, always ready to blaspheme his maker, when things go right, the Prussian quickly turns to his German Gott, as soon as things go against him.

Heine,—himself a German, and he ought

to know,—will tell you so.

Now it so happened that von Unterrichter had been an expert wireless man before the war, and while he did not know a great deal about electricity, he well knew how to send and receive messages.

send and receive messages.

He ran to the wagon which carried the mobile radio field apparatus and peremptorily ordered the operator in charge away.

"Aber Herr Leutnant", expostulated the thus rudely interrupted man, "I tell you . . ."

"Maul halten", thundered von Unterrichter, with which he sat down, clamping the operator's receivers on his own head.

the operator's receivers on his own head.

He prest the key impulsively, and noted with grim satisfaction that the loud blue spark crashed merrily in the not very up-

to-date spark gap.

As he sent out the call mechanically, he wondered vaguely what the matter could be with the government, because it did not even supply a modern, up-to-date Lösch-funkenstrecke—quenched spark gap—for field use. Things must be pretty bad when the government must economize even a few beggarly pounds of brass, so necessary for a noiseless spark gap.

But he could not give that matter further attention for he had thrown the aerial switch from "sending" to "receiving."

He had strained his ears for a reply from the operator from the Kommando, but, as the switch was thrown, instead of a reply there was a loud, constant roar in the receivers, so loud that it was painful. Off came the headgear, while von Unter-richter once more sank into a chair.

He was a pitiful spectacle to look at, the fate of a 20th Century man flung back a hundred years. His eyes roamed idly about till the distant railroad embankment struck was at a standstill—how could a train move without a telegraph? How could a train be dispatched—there would be a thousand collisions. He turned to the radio operator, who as yet had not grasped the situation in its entirety. its entirety.



# END NO MONEY

### USE THESE ELECTRICAL BOOKS SEVEN DAYS AT OUR EXPENSE

By merely filling in and mailing the coupon below you can get this complete set of the Cyclopedia of Applied Electricity on trial. Pay only small shipping charges when they arrive. Use these books for seven full days before you make up your mind whether or not you want them. If you keep them, you may pay the special advertising price in easy instalments of \$2.00 a month. If you don't want them, you may send them back at our expense and you won't be out a penny.

## A MASSIVE ELECTRICAL LIBRARY—NOT HANDBOOKS

These seven splendid volumes contain all the knowledge you need in order to earn big money in the electrical field. They are not thin handbooks, but thick, encyclopedia-size volumes, handsomely bound in half morocco leather, gold stamped. Each one measures 7 by 10 inches, and is 2 inches thick.

This big size permits the use of large and comprehensive illustrations, plates, diagrams, etc. Over 3,000 cuts are contained in the Cyclopedia's 3,500 pages.

The completeness of the Cyclopedia will be a revelation to you. Everything electrical is explained in plain, simple English—every technical point is made clear. Each volume is carefully cross-indexed for instant reference.

50c a Week For this sum—an insignificant one—this wealth of electrical information is yours. But you don't have to send us a penny until you have used the books for seven days. Then, if you decide to keep them, send only \$2.00 a month—50c a week.
until the special advertising price of \$19.80 has been paid. The regular price of these pay-raising books is \$35.00.

Consulting Service Free
A year's Consulting Membership in the American Technical
Society—regular price \$12.00—will be included with all orders for a limited time. The advice of an entire corps of
electrical experts is yours to help you in your progress—
for a whole year FREE!

Send No Money—Just the Coupon

See these books for yourself before you buy. Remember, you don't risk a penny or assume a single ob-ligation. The books will be sent to any one within the boundaries of the United States or Canada, and they may be returned at our expense if they fail to please. But you must act now! This generous offer cannot be continued indefinitely. Send the coupon now.

AMERICAN TECHNICAL SOCIETY Dept. E-744 C CHICAGO, U.S.A. Read These Subjects
Elements of Electricity—
Electrical Measurements
—Underwriters' Requirements—Theory. Calculation, Desim and Construction of Generators
and Motors — DynamoElectrical Machinery —
Light in g Machinery
—Power Transmission—
Electric Railways—Power
Stations—Switchboards
Staterics—Switchboards
Staterics—Switchboards
Staterics—Cheminery Did
Electric Hoppind

American Technical Society Dept. E-744C, Chicago, U.S.A. rps of Pear. E-744C. Chicago, U.S.A.

Please send me the Cyclopedia of Applied Electricity for seven days' examination. I will pay net shipping charges. If I decide to buy, I will send you \$2.00 in seven days, and the balance at the rate of \$2.00 a month, until \$19.80 has been paid. Then you will send me a receipt showing that the set of books and the \$12.00 consulting membership are mine and fully paid for. If I think that I can get along without the books, I will return them after seven days, at your expense.

," Name		•				•						•				
Address	•					•										,
Reference																

"Nordlicht, nicht wahr, Herr Leutnant?"

he began, thinking no doubt that the phe-

nomenon was an ordinary form of Aurora Borealis,—the northern lights,—in other words, a magnetic storm, that would be

Leutnant, who knew better by this time. Indeed he was to know still more at once, for while he was speaking there came to his ear a low dull roar, a sound he had heard once before, way back in 1914 when

the Germans had retreated very much in a

... snapt the Herr

over soon.

"Dummes Rindsvieh"



Wav The New Speed of 80 to 100 words a minute guar-anteed. Absolute accuracy. Amazing ease in typewrit-lng. Has increased salaries from 38, \$10 and \$15 at week to \$25, \$35 and even old Way to the New Way in 10 Easy Lessons.



Typewrite The New Way

Employers pay for the amount and quality of FINISHED WORK you turn out. Double or treble your typewriting efficiency and your salary will increase in proportion. The NEW WAY is a revolutionary new method of saving work and time and eliminating errors in typewriting. 80 to 100 words a minute GUARANTEED. Already thousands of stenographers have so vastig INCREASED THEIR VALUE through the New Way, that their salaries have been increased to \$25, \$35 and even \$40 a week.

LEARN IT AT HOME: 10 EASY LESSONS Yes—only 10 easy lessons and this wonderful speed and accuracy in typewriting are YOURS. No interference with your present work. Learn at home, largely away from the machine. Not like the old "touch" system. Hundreds of "bouch" typewriters have doubled and trehled their speed through the New Way. Based on GYMNASTIC Fliger Training—an entirely new idea. Entire course on trial; no cost to you unless it brings the desired results. Write postal today for full particulars. Read why the small cost of the Course will quickly come back to you many times over. Address

The Tulloas School, 3548 College Hill Springfield Objects

The Tulloss School, 3548 College Hill, Springfield, Ohio

# The Old Speed of 30 to 40

hurry beyond the Marne. Panic seized him. Yes the sound was un-mistakable. The German army once more was in full retreat—no it was a rout—a panic-stricken rabble that made its way back.

Like lightning the news had spread among the men at the front that uncanny things were afoot, that all communications had been annihilated with one stroke, that no orders could be sent or received except by prehistoric couriers, that the Grosses Kom-mando was cut off from the army, and that in short the German army as far as com-munication was concerned, had suddenly found itself a century back.

For what had happened to von Unterrichter that morning, had happened on a large scale not only to every one along the front, but all over Germany as well! Every train, every trolley car, every electric motor or dynamo, every telephone, every tele-graph had been put out of commission. With one stroke Germany had been flung back into the days of Napoleon. modern industry, every means of trafficexcept horse-drawn vehicles—were at a standstill. For days the German retirement went on, till on the fifteenth day, the entire German army had retired behind the natural defenses of the Rhine, the victorious Allies, pressing the fleeing hordes back irresistibly.

And it must have been a bitter pill for the German high command to swallow when they saw that the Allied fliers were constantly flying behind their own lines and that as the Allies advanced, their automothat as the Allies advanced, their automobiles and their trains seemed to run as well as ever behind their own lines. But no German succeeded in flying an aeroplane or in running an automobile. That mysterious force obviously was trained only against the Huns, but was harmless behind the Allied lines. Nor did the Germans find out to this date what caused their undoing.

Peace having not been declared as yet, I cannot, of course, divulge the full details of the scheme of just how the Germans were finally flung across the Rhine. That, of course, is a military secret.

But I am permitted to give an outline of just what happened on that memorable morning, when the German "Kultur" was flung back into the dark ages where it belongs.

But first we must go back to Tesla's lab-oratory once more, back to that evening when "Why" Sparks first overwhelmed Tesla and his companions with his idea. This is in part what Sparks said:

"Mr. Tesla! In 1898 while you were making your now historic high-frequency experiments in Colorado with your 300-kilowatt generator, you obtained sparks 100 feet in length. The noise of these sparks was like a graning Niagara and these sparks was like a roaring Niagara, and these spark discharges were the largest and most wondischarges were the largest and most won-derful produced by man down to this very day. The Primary coil of your oscillator measured 51 feet in diameter, while you used 1100 amperes. The voltage probably was over 20 million. Now, then in your book, High Frequency Currents, among other things you state that the current which you produced by means of this mammoth

electric oscillator was so terrific that its effect was felt 13 miles away. Altho there were no wires between your laboratory and the Colorado Electric Light & Power Co., five miles distant, your "Wireless" Energy burnt out several armatures of the Energy burnt out several armatures of the large dynamo generators, simply by long distance induction from your high frequency oscillator. You subsequently raised such havoc with the Lighting Company's dynamos that you had to modify your experiments, altho you were over five miles away from the Lighting Company.\*

"Now then, if in 1898, twenty years ago, you could do that, why, WHY cannot we go a step further in 1918, when we have at our command vastly more powerful generators and better machinery. If you can burn out dynamo armatures 13 miles distant with a paltry 300 kilowatts, why cannot we burn out every armature within a radius of 500 miles or more.

radius of 500 miles or more.

radius of 500 miles or more.

"The primary coil of your oscillator in 1898 was 51 feet in diameter. Why cannot we build a primary 'coil' from the English Channel down to Switzerland, paralleling the entire Western front? This is not such a foolish, nor such a big undertaking as you might think. My calculations show that if we were to string highly insulated copper wires one-quarter inch thick on telegraph poles behind the front, the problem graph poles behind the front, the problem would become a simple one. Ordinary telewould become a simple one. Ordinary telegraph poles can be used, and each pole is to carry twenty wires. Beginning three feet above the ground, each wire is spaced two feet distant from the next one. These wires run continuous from the sea to Switzerland. Moreover, every ten miles or

\*The above occurrences as well as the cited experiments and effects of the Tesla currents are actual facts checked by Mr. Tesla himself, who saw the proof of this story.—Editor.

# ARE YOU A MENTAL WRECK:



Do you wake up each morning feeling that you've got to drag yourself through another day? Aching in every part of your body; no appetite, no energy; your brain full of cobwebs, your nerves all on edge; tired out before you even begin your work? It means that SOMETHING'S WRONG; that your heart, lungs, liver, stomach isn't working right; your food isn't assimilating, nourishing you as it should; your circulation is out of gear; your blood isn't building up your wasted tissues. It means that you ore gradually going to pieces. LET ME GIVE YOU VIM, VIGOR, VITALITY

I can do it, for I work with the greatest heater in the world-NATURE. I have studied out her secrets! have learned the laws which bring back health, strength, energy, vital force, to weak, emaciated, anemic human

I HAVE HELPED THOUSANDS

Even if your condition is the result of your own indiscretions, forget it. Look abead instead of indiscretions, forget it. Look abead instead of you up, can strengthen every one of your visit organs, learn how it will pad your bones with solid flesh, rid you of disagreeable, hand capping allments, our pupore in your heart. The Perfect Man and make a man of you again. Strongfortism can do it—has done it for thousands—will de tfor thousands more. My hook, "promotion and Conserva Wy hook," promotion and Conserva Sent FREE on receipt of three 2 catamps to ever multing as the prenaes. Write for it to-day.

LIONEL STRONGFORT

Physical and Health Specialist
596 Park Bldg. Newark, N.

# SONG-HITTOF WAR?

With this country entering its second year in the "World War" it is doubtful if the song which will be known as the "Hi of the War," has as yet made its appearance. While it is true that such War Songs as "Over There" and "Liberty Bell" have made some impression, have Our Boys adobted another "It's A Long Yay To Tipperary," which has been the great favorite with the "English Tommes"? Inasmuch as several Commanders of our training cantonments have requested boys in the service to write such a song, it appears to be still wanting.

Have you an idea which you think might be served.

be still wanting.

He you in idea which you think might be used as the subject for a Patriotic or War Song? If so, you may secure some valuable information and assistance by metric for a Free Copy of our new booklet entitled "SONG WRITERS" MANUAL AND GUIDE."

We revise song-poems, compose and arrange music, secure copyright and facilitate free publication or outright sale.


Poems submitted examined FREE.

KNICKERBOCKER STUDIOS. 78 Galety Bidg., N. Y. C.



# FREE BOOK ON AVIATION

Learn of the great opportunities in this new \$1,000,000,000 industry. Thousands of men needed. Learn by mail—free book tells how. Write at once. NATIONAL AERO INSTITUTE, Dapt 7443 Merica Bidg., Chicaya



### THIS BOOK COST \$28,000 Over 1200 Authors Contributed

Contains a goldmine of electrical and scientific information. No such value has ever been offered before for so low a price. A marvelous cyclopedia of electricity. A reference book of authentic information not found in any other book in print.


Velume centains twelve numbers of the "Electrical Experimenter" magazine—May, 1917 to April, 1918, inclusive. There are 928 pages. 2.110 complete articles, 1,908 illustrations, 369 duestions and answers. Size, 12" high; 9" wide: 134" thick.

\$2.00

EXPERIMENTER PUB. CO., Inc., 233 fulton St., New York, N.

so we place a huge 3,000 kilowatt generating plant with its necessary spark gaps, condensers, etc. The feed wires from these generating plants then run into the thick wires, strung along the telegraph poles, forming the gigantic Tesla Primary Coil. of course, you realize that in a scheme of this kind it is not necessary to run the telegraph poles actually parallel with every curve of the actual front. That would be a waste of material. But we will build our line along a huge flat curve which will contain the contained on sometimes come to within one-half mile of the front, and sometimes it will be as much as fifteen miles behind it. The total length of the line I estimate to be about 400 miles. of the line I estimate to be about 400 miles. That gives us 40 generating plants or a total power of 120,000 kilowatts! A similar line is built along the Italian front, which is roughly one hundred miles long at present. That gives us another 30,000 kilowatts, bringing the total up to 150,000! Now then, the important part is to project the resultant force from this huge Tesla primary coil in one direction only, namely that facing our erstwhile friends, the Huns. This I find can be readily accomplished by screening the wires on the telegraph poles screening the wires on the telegraph poles at the side facing our way as well as by using certain impedance coils. The screen is nothing else but ordinary thin wire netting fastened on a support wire between the telegraph poles. This screen will then act as a sort of electric reflector. So."... Sparks demonstrated by means of one of his sketches.

"Everything completed we turn on the high-frequency current into our line from the sea to little Switzerland. Immediately we shoot billions of volts over Germany and Austria, penetrating every corner of the Central empires. Every closed coil of wire thruout Germany and Austria, be it a dynamo armature, or a telephone receiver coil, will be burnt out, due to the terrific electromotive force set up inductively to our primary current. In other words every piece of electrical apparatus or machinery will become the secondary of our Tesla coil, no matter where located. Moreover the current is to be turned on in the day time only. It is switched off during the night. The night is made use of to advance the telegraph poles over the recaptured land,—new ones can be used with their huge primary coil wires, for I anticipate that the enemy must fall back. Turning off the power does not work to our disadvantage, for it is unreasonable to suppose that the Teutons will be able to wind and install new coils and armatures to replace all the millions that were burnt out during the day. Such a thing is impossible. Besides, once we get the Germans moving, it ought to be a simple matter to follow up our advantage, for you must not forget that we will destroy ALL their electrical communications with one stroke. No aeroplane, no automobile, will move thruout the Central States. In other words, we will create a titanic artificial Magnetic Storm such as the world has never seen. But its effect will be vastly greater and more disastrous than any natural magnetic storm that ever visited this earth. Nor can the Germans safeguard themselves against this electric storm any more than our telegraph companies can when a real magnetic storm sweeps over the earth. Also, every German telegraph or telegraph line in occupied France and Belgium will be our ally! These insulated metallic lines actually help us to "guide" our energy into the very heart of the enemy's countries. The more lines, the better for us, because all lines act as feed wires for our high frequency electrical torrents. . . "





Adopted by U. S. Gov't. 4 styles. Catalogue free.

OMNIGRAPH MFG. CO. 39L Cortlandt St. **New York** 

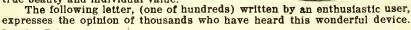
MELODIOUS REPRODUCED

ITED

# ELLIS

# **MELODIOUS** REPRODUCER

-the greatest improvement ever made for reproducing music and the human voice. It is a big step in advance of any other reproducing device. It eliminates all that harsh, metallic scratch and twang and reproduces the tones, vocal or instrumental, in their true beauty and individual value.



Dear Mr. Ellis:

Dear Mr. Ellis:

I would be unappreciative indeed, if I did not give you some expression of my great delight in listening to your Melodious Reproducer.

I have never heard the vocal numbers reproduced more beautifully. I never heard Caruso reproduced as perfectly as with your Reproducer.

It was, indeed, a delight to listen to the trios of the violin, harp and 'cello, as the melody of each instrument could easily be detected and the blending was perfect. In Melha's rendition of "Lo Here the Gentle Lark," the flute tones were beautifully realistic.

In reproducing some of the soprano arias, I observed that in the upper register your Reproducer "picked up" every tone with ease and smoothness, whereas with several makes of taiking machines I notice some of these tones are lost. Then, too, it was particularly pleasing to listen to the phonograph without being conscious of any scratch whatsoever, even in the planissimo passages. planissimo passages.

#### Fits Any Machine

The Ellis Melodious Reproducer Plays perfectly all diso record selections and is adapted for all makes of Dhonographs and talking machines using diso records.

Steel, fibre or any type of needles work perfectly. As the weight is less than four ounces, records wear indefinitely.

Every reproducer is fully guaranteed for 5 years. Write for circular No. 9.

H. ELLIS

Post Office Box No. 882

Milwaukee, Wis.

CHARGE YOUR F-FBATTERY ROOSTER FULL WAVE A. C. RECTIFIER 63 8 B Be Your Own Service Station

For Public or Private Use
This little machine is selling
like hot cates end makes every
purcheser smile et his own business segacity, and wonder why
he hadn't boust one before
You simply attach it to the
lamp socket and et a few cents'
cost for current your battery is
full of "pep." Buy now,
We furnish complete portable
Charging Rheostat with ammeter
on D. C. circuits. STORASE BATTERY

The France Manufacturing Co., Cleveland, O. \$24 Complete, and up for the first of the following for the first of the following control of the first of the following for the f

# You Need This Useful Tool

The "RED DEVIL" Chain Drill will drill engine cylinders, sheet steel, steel beams, wagon tires, safes, boilers, pipes, flanges, etc. It can be used as a clamp. Works with a bit-brace, hand-drill, breast-

# The "RED DEVIL" Chain Drill

has an automatic feed, adjustable to any pressure. It is practically a portable drill-press. Friction minimized by hardened tool-steel ball bearings and ball races. Thread is machine-cut from the solid rod, not cast. Has 3-ft. polished steel chain, extra lengths if required. Nickel-plated Universal Chuck holds round or square shank drills and bits 3/16" to 3%". Alligator jaws of forged tool-steel.

If not at dealer's, send his name and \$3.45, and we'll see you are supplied.

Ask your dealer to show you other "RED DEFIL" Tools; Pliers, Hack-Saws and Blades, Glass-Cutters, Electrical Tools, etc.

SMITH & HEMENWAY CO., Inc., 107 Coit St., Irvington, N. J.



A few kilometers north of Nancy, in the Department of Meurthe et Moselle, there is a little town by the name of Nomeny. It is a progressive, thrifty little French town of chief importance principally for the reason that here for four years during the great war the French army has been nearer to the German frontier than at any other point, with the exception of that small portion of Alsace actually in the hands of the French.

Nomeny in the military sense is in the

Nomeny in the military sense is in the Toul Sector, which sector early in 1918 was taken over by the Americans. If you happened to go up in a captive balloon near Nomeny you could see the spires of the Cathedral of Metz, the great German fortress, but 16 kilometers away, always presuming that the air was clear and you had

a good glass.
On a recent warm summer morning there were queer doings at a certain point in the outskirts of Nomeny. All of a sudden this point seemed to have become the center of interest of the entire French, British and American armies. Since dawn the military autos of numerous high Allied officers had been arriving while the gray-blue uniforms of the French officers were forever mixing with the business-like khaki of the British and Americans.

The visitors first gave their attention to the camouflaged, odd-looking telegraph poles which looked like huge harps, with the difference that the many wires were running horizontally, the telegraph line stretching from one end of the horizon to the other. A few hundred yards back of this line there was an old brewery from which ran twenty thick wires, conecting the brewery with the telegraph poles. To this brewery the high officers next strolled. An inspection here revealed a ponderous 3,000 kilowatt generator purring almost silently. On its shining brass plate was the legend: "Made in U. S. A." There was also a huge wheel with large queer, round also a huge wheel with large queer, round zinc pieces. Attached to the axis of this wheel was a big electric motor, but it was not running now. There were also dozens of huge glass jars on wooden racks lined against the wall. Ponderous copper cables connected the jars with the huge wheel.

One of the French officers, who previous to the war had been an enthusiastic Wireless Amateur, was much interested in the

less Amateur, was much interested in the huge wheel and the large glass bottles. "Aha", said he, turning to his questioning American confrère, "l' éclateur rotatif et les bouteilles de Leyde."

There was little satisfaction in this hut

There was little satisfaction in this, but just then a red-haired, tousled young man who seemed to be much at home in the brewery, came over and adjusted something

"What do you call all of these do-funnies?" 'our young officer asked of him, pointing at the mysterious objects.

"Rotary spark gap and Leyden jars," was the laconic reply. The officer nodded. Just then there was a big commotion. The door flew open and a French officer standing at attention shouted impressively:

"Le Président de la République!"

Instantly every man stood erect at attention, hand at the cap. A few seconds later and President Poincaré walked in slowly, at his side General Pétain. It was then five minutes to 10.

President Poincaré was introduced to the red-haired, tousled young man whom he addrest as Monsieur Sparks. Monsieur Sparks speaking a much dilapidated French, managed, however, to explain to his excellence all of the important machinery, thanks to a sleepless night with a French dictionary.

Monsieur Poincaré was much imprest and visibly moved, when a French officer had gone over Sparks' ground, and re-explained the finer details.

The President now takes his stand on an elevated platform near a huge switch which has an ebonite handle about a foot long. He then addresses the distinguished assembly with a short speech, all the while watching a dapper young French officer standing near him, chronometer in hand.

Somewhere a clock begins striking the hour of ten. The President still speaks but finishes a few seconds later. The distinguished assemblage applauds and cheers vociferously, only to be stopt by the dapper young officer who slowly raises his right hand, his eyes glued to the chronometer. Immediate silence prevails, only interrupted by the soft purring of the huge generator. The dapper young officer suddenly sings

"Monsieur le Président! A-ten-tion! ALLEZ!!"

The President of the glorious French Republic then shouts dramatically: "Messieurs...le jour de gloire est arrivé.... VIVE-LA-FRANCE!!"—and throws in the huge switch with its long ebonite handle.

Instantly the ponderous rotary spark gap begins to revolve with a dizzying speed, begins to revolve with a dizzying speed, while blinding blue-white sparks crash all along the inside circumference with a noise like a hundred cannons set off all at once. The large brewery hall intensifies the earsplitting racket so much that every one is compelled to close his ears with his hands. Quickly stepping outside the party arrives just in time to see fifteen Boche airplanes.

just in time to see fifteen Boche airplanes volplaning down and disappearing behind the German lines. A French aerial officer who had observed the German aeroplanes, drops his glass, steps over to the President, salutes smartly and says impressively:

"Le 'cirque' du Baron d'Unterrichter!
Ils sont hors de combat!"

Hors de combat is correct. Von Unterrichter was not to fly again for many a week.

We look around to tell the glad news to General Pétain, but the latter has disap-peared into a low brick building where he now sits surrounded by his staff, poring over military maps ornamented with many vari-colored pencil marks, as well as little brightly-colored pin flags. Telephone and telegraph instruments are all about the room.

Again the President shakes hands with Monsieur Sparks, congratulating him on his achievement. Luncheon is then served in the former office of the brewery, gayly bedecked with the Allied flags along the walls. But even here, far from the titanic rotary spark gap, its crashing sparks are audible. Looking thru the window we see a wonderful sight. Altho it is broad daya wonderful sight. Altho it is broad daylight, the entire queer telegraph line is en-tirely enveloped in a huge violet spray of electric sparks. It is as if "heat-lightning" were playing continuously about the whole line. No one may venture within fifty feet of the line. It would mean instant death by this man-made lightning.

Luncheon is soon over and more speeches are made. Suddenly the door flings open and General Pétain steps in. One look at his remarkable features, and all talk stops as if by magic. He crosses the room towards the President, salutes and says in a calm voice, the his every better his door calm voice, tho his eyes betray his deep emotion:

"Monsieur le Président, toute l'armée Allemande est en retraîte!!"

And so it was. The greatest and final retreat of the Kaiser's "invincible" hordes was in full swing towards the Rhine.

More congratulations are to be offered to Sparks. A medal, . . Heavens, where is that young man? But Sparks has slipt over to his machines and is standing in front of the noisy "thunder and lightning" wheel eyeing it enthusiastically.

"Why, oh WHY, do they call you éclateur!" he says. "Spark Gap is good enough for me!" "Oh, boy!! But you aren't doing a thing to those Germins!" THE END

Translation of German and French
Terms Used in This Story.

GERMAN

Verdammte Yankee Schweinehunde: Damned Yankee Pig.Dogs!
Sie, Müller: You, Müller!
Zu Befehl, Herr Leutnant: At your orders, Lieutenant!
Versammlung, sofort: Assembly, at once!
Dieses Amerikanische Gesindel: This American rahhle!
Schlest die Lunder Versammlung, sofort: Assembly, at once!
Dieses Amerikanische Gesindel: This American
rahhle!
Schiesst die Lumpen zusammen: Shoot the ragamuffins together!
Vorwärts fur Gott und Vaterland: Onward, for
God and Fatherland!
Dollarjäger: Dollar Chasers.
Elendige Schweinebande: Miserable hand of pigs.
Unsim: Nonsense.
Flieger: Flyer (aeroplane).
Himmelkreuzdonnerwetter: A popular German
cuss word. Literally it means "sky-crossthunder." English equivalent is "A thousand
thunders."
Kaput: German slang, equivalent to our slang
"busted."
Auszeinander nehmen: Take it apart!
Auszeinander nehmen: Take it apart!
Ausgebrannt: Burnt-out.
Aber so 'was: Such a thing (of all things).
Verfluchte Amerikaner: Cursed Americans.
Teufelmaschine: Diabolic machine.
Zum Kommando, schnell: Quick, to Headquarters!
Donnerwetter nochmal: By all thunders!
Was ist denn jetzt los! What's up now?
Heitiger Strohsack: Holy hag-of-straw; equivalent
to "Holy Gee."
Dummkopf: Blockhead.
Die Funkenstation: The Radio Station.
Gott sei Lob: God he thanked.
Aber, Herr Leutnant: But, Lieutenant!
Maul halten: Shut up.
Löschginkenstrecke: Quenched Spark Gap.
Nordlicht, nicht wahr?: Northern lights, is it
not?
Dummes Rindsvieh: Stupid piece of cattle.
Grosses Kommando: General Hoadwarters not?

Dummes Rindsvieh: Stupid piece of cattle.
Grosses Kommando: General Headquarters.

L'éclateur rotatif et les bouteilles de Leyde: Ro-tary spark gap and Leyden jars.

Le President de la République: The President of the Republic.

Monsieur le President! Attention! Alles! Mr. President! Ready! Go!

Messieurs, le jour de gloire est arrivé, vive la France!: Gentlemen, the day of glory has arrived, long live France!

(This is from the second verse of the "Marseil-laise")

Le "cirque" du Baron d'Unterrichter! Ils sont

laise")

Le "cirque" du Baron d'Unterrichter! Ils sont hors de combat!: Baron von Unterrichter's circus! They are out of the fighting!

Monsieur le Président, toute l' armée Allemande est en retraite: Mr. President, the entire German accompine in retreat. man army is in retreat.

### EXPERIMENTAL CHEMISTRY.

(Continued from page 256)

Thus the most striking examples are certain electro-positive oxides, as Potassium Oxid ( $K_2O$ ) and Calcium oxid (CaO).

 $K_2O + H_2O = 2KOH$   $CaO + H_2O = Ca(OH)_2$ 

With the oxides of certain electro-negative it combines energetically to form acids.

 $SO_3 + H_2O = H_2SO_4$   $P_2O_5 + 3H_2O = 2H_3PO_4$ 

these reactions being strongly exothermic. Under certain conditions the halogens (Cl, Br, F) will decompose water with the liberation of oxygen, which in turn acts as an oxidizer, while the hydrogen forms a haloid acid.

Natural Waters. These include all such waters as occur naturally upon the surface of the earth which are more or less impure from the presence of dissolved gases and numerous inorganic substances. These waters may be clast as rain, spring, mineral and sea waters.

Rain water is the purest form of natural water, but it frequently contains such gases



# Big Money in Electricity

The electrical industries offer wonderful opportunities to boys with a liking for Elec-tricity. The salaries paid to trained men are large, promotion comes rapidly and, best of all, the work is fascinating.

The discovery and development of new lines (such as wireless telegraphy and telephony), from time to time, promise attractive and paying fields to those who wish to specialize. The will to do and Special Training will bring success to you.

The International Correspondence Schools can help you to become an expert in electrical work, no matter what branch you like best. Thousands of young men have already won success through I. C. S. help. You can do as well as anybody, if you try. Everything is made so clear that you can learn in your spare time, regardless of where you live or what your work. No books to buy.

There's big money in Electricity. Get after it by marking and mailing the Coupon today. Finding out costs you nothing.

#### TEAR OUT HERE -INTERNATIONAL CORRESPONDENCE SCHOOLS BOX 5391, SCRANTON, PA.

Explain, without obligating me, how I can qualify for the position, or in the subject, before which I mark X.

Explain, without obligating position, or in the subject, be ELECTRICAL ENGINEER Electrician Electrician Electrician Electric Wiring Electric Lighting Electric Lighting Electric Car Running Heavy ElectricTraction Electrical Draftsman Electrical Draftsman Electrical Telephony MEGHANICAL ENGINEER Mechanical Draftsman Ship Draftsman Machine Shop Practice Gas Engineer CIVIL ENGINEER Surveying and Mapping MINE FOREM ON EXPORT STATIONARY ENGINEER ARCHITECTURE OF THE MINES OF me, how I can qualify for the
efore which I mark X.

CHEMICAL ENGINEER
SALESMANSHIP
ADVERTISING MAN
Window Trimmer
Show Card Writer
Outdoor Sign Painter
RAILROADER
ILLUS TRATOR
DESIGNER
BOOK KEEPER
Stenographer and Typist
Cert. Pub. Accountant
Traffic Management
Comme reial Law
GOOD ENGLISH
Common School Subjects
CIVIL SERVICE
Railway Mail Clerk
Textile (tverseer or Sapt.
AGRICULTURE
Navigator
Pontry Raising
Pontry Raising
Pontry Raising
French
Italian

Name		
Present Occupation		
Street and No		
210 110.		
City	State	 _
		 _





Boys! There's No End of Fun to Be Had With

# CHEMCRAFT

THE BOY'S CHEMISTRY OUTFIT

You can work dozens of wonderful experiments in chemistry and Chemical Magic. You can mystify and entertain your friends by the hour, and all the time you are gaining a knowledge of chemistry that will be of greatest value to you all your life.

Just think of being able to make wonderful changes such as you have seen magicians perform—and you can manufacture useful things too—inks that you can write with—soap—fireworks—and lots of others.

### CHEMCRAFT IS MADE IN THREE SIZES

West of the Mississippi and Canada, \$1.50 No. 2 sells for \$2.50

West of the Mississippi and Canada, \$3.00

No. 3 sells for \$5.00 West of the Mississippi and Canada, \$6.00 Write for further information and name of dealer who sells Chemeraft.

THE PORTER CHEMICAL CO. Hagerstown, Md. Dept. B.



The Government and Merchant Marine need thousands of trained operators. Our special

#### SUMMER COURSE

of Intensive instruction Starting July 1st, prepares men quickly for the Naval Reserve, Aviation, Signal Corps and Merchant Marine.

Day and Evening classes.

Send for latest Prospectus.

The Eastern Radio Institute is endorsed by the U. S. Government & Marconi Co.

Eastern Radio Institute 899B Boylston St. Boston, Mass.



RADIO and MORSE

Y. M. C. A. TELEGRAPH SCHOOL Marcy Ave., near Broadway, BROOKLYN as carbon dioxid, ammonia, sulfurous oxid and nitric acid in the vicinities of cities, and also contains small quantities of foreign matter which are present in the atmosphere and which are carried down by the rain drops.

Spring water is usually found to hold salts in solution. The water supply of cities is usually taken from lakes or river's which are supplied from smaller streams and springs. These waters contain chiefly the carbonates and sulfates of calcium and magnesium, with smaller amounts of the alkalies, iron, silica, and organic matter, which may be either living or dead.

Hard and Soft waters. For domestic

or manufacturing the chief factor which determines the value of the water is its hard-This hardness is due to the presence of calcium and magnesium salts, which form insoluble precipitates with soap, which results in the lather failing to cleanse until these salts have been completely precipi-tated. When employed for feeding boilers hard waters form a more or less coherent deposit, commonly called boiler scale, which causes clogging and frequent burning out of the tubes. This is chiefly composed of car-bonat and sulfate of calcium with some iron oxid and silica.

Hard water is of two kinds, temporary hardness and permanent hardness. Temporary hardness is caused by the presence of the bicarbonates of calcium and mag-nesium, which may be removed by boiling, whereby the free carbonic acid, which has held the insoluble carbonates in solution, passes off and the precipitation ensues. Thus

 $C_a(HCO_3)_a + H_{eat} = C_aCO_3 + H_2O + CO_3$ This temporary hardness may also be removed by the addition of alkali carbonates or hydroxides, thus:

 $Ca(HCO_3)_2 + Ca(OH)_2 = 2CaCO_8 + 2H_2O$   $Ca(HCO_3)_2 + Na_2CO_8 = CaCO_8 + 2NaHCO_8$ 

Permanent Hardness. Permanent hard waters contain the sulfates or chlorides of magnesium and calcium, or both. Thus we may account for the more or less hardness of water after boiling. These may be re-moved throu the addition of soluble car-bonates, as, for instance Sodium Carbonate or Ammonium Carbonate, whereby the calcium or magnesium precipitat as car-bonates. The soluble alkali sulfat which remains in solution exerts a deleterious action when the water is used for boilers.

CaSO<sub>4</sub> + Na<sub>2</sub>CO<sub>3</sub> = CaCO<sub>3</sub> + Na<sub>2</sub>SO<sub>4</sub>

Water is said to have one degree of hardness when it contains one part of calcium carbonat or its equivalent in one hundred thousand. The degree of hardness is determined by agitating the sample of the water with a standard solution of soap until

a permanent lather is produced.

Purification of Waters. Water Supply is one of the most difficult questions confronting Mankind, especially in large cities. Ancient Rome brought her water in great aqueducts, some of which still remain, from the Apennine Mountains, forty or fifty miles away. Lake Michigan is the source of Chicago's supply. Boston has constructed a series of artificial lakes in the center of Massachusetts. These lakes are fed by water from surrounding streams. Waters from such sources cannot be pure. They contain (1) dissolved salts; (2) suspended matter; (3) Microörganisms which are matter; (3) Microorganisms which are usually harmless, but which may be and sometimes are the germs of disease. Epidemics of typhoid and scarlet fevers have often resulted from drinking such water. Most large city water supplies are now purificated for growth by running the water over filer beds made of gravel, laid to the depth of several feet (refer to Fig. 125). After flowing thru the filter beds the germs are found to be mostly removed and the water is collected in reservoirs, whence it runs in pipes to consumers. After using one bed

a short time the water is turned on to another, and the first dries in the sunlight, destroying the germs.

Even after thus filtering, the water is hardly pure enough for drinking. It may be treated in one of three ways. (1) Boiling the water for some time destroys organic life, both animal and vegetable, inganic life, both animal and vegetable, including microbes, thus rendering it harmless to drink. This removes nothing except volatile gases. (2) It may be filtered by forcing it thru a Pasteur or similar filter made of porous clay (see Fig. 126). This process does not take out any dissolved salts, but these are comparatively harmless. It does remove any suspended matter, including germs, and leaves the water looking cluding germs, and leaves the water looking pure and colorless. This is the usual process for purifying drinking water. (3) Distilled water is the purest. Distillation leaves behind any dissolved salts, but it does not remove gases or even liquids whose boiling point is as low as that of water (i. e., 212 F.—100 C.); for example, if alcohol were mixed with water, it would distill before the bulk of the water, but would not be separated, as it boils 22 degrees lower than water. A Liebig condenser is usually employed in the laboratory for disusually employed in the laboratory for distilling water.

#### CHEMICAL TESTS OF WATER Experiment No. 139.

Nessler's Test. To determine such minute quantities as 0.0025 we make use of Nessler's Solution, an alkalin solution of mercuric iodid, in potassium iodid. When a few drops of it are added to a dilute solution of ammonia or of an ammonium salt, it forms a deep red precipitat, which, even in very small amounts, imparts a yellow or brownish tinge to water. Thus

 $2HgI_2 + NH_3 = NHg_2I + 3HI$ 

This precipitat, which may be considered as ammonium iodid, with two mercury atoms in place of four atoms of hydrogen, is exceedingly heavy, one molecule of it weighing 541, as against 17 for one molecule of ammonia cule of ammonia.

When using this test for quantitative work the ammonia in a given amount of the water, 500 c.c. or so, is concentrated by distillation with a little alkali. Its quantity is determined by comparing the color that a volume of the distillate gives with a little Nessler's solution, with the color produced by the reagent in the same volume of a very dilute standard ammonium chlorid solution. This test when used carefully, will determine accurately the presence of one part of ammonia in one hundred million parts of water.

# Experiment No. 140.

After the nitrogenous matter has been sufficiently decomposed to liberate ammo-nia, another series of microbes, the so-called nitrifying ferments, begin to oxidize this ammonia, first into nitrites and finally into nitrates.

The test, however, is not as delicate as Nessler's reaction; and, as the nitrites are probably a transition stage in the oxida-tion of nitrogenous matter, it is rather rare to get a good test for them in perfectly pure water. For this reason, probably the significance of their presence has frequently been somewhat exaggerated.

The reaction is based upon the formation of a scarlet coloring matter, one of the "Azo" dye stuffs, by the action of nitrous acid upon two aromatic organic bodies. The test is interesting as between a counterpart of the well known Ehrlick's reaction and where the nitrous and sulfanilic acids are mixed together and the compound corresponding to the naphthylamin salt is furnished by the urine.

Fill two large test tubes respectively with Croton and with well water. To each add a few drops of the saturated solutions of sulfanilic acid, and of naphthylamin hydrochlorat. A pink or red coloration appearing shows the presence of nitrites.

Notice the Croton water does not turn pink until it has stood for some time, and has absorbed some nitrites from the air.

#### Experiment No. 141.

#### Nitrates

We can test for these substances in two ways, either by reducing them to ammonia and using Nessler's solution, or else by directly producing a colored compound.

(a) Reduction Method. The best reducing agent is nascent hydrogen, which can be evolved in the water to be tested, by dissolving aluminum in an alkali (as So-dium or Potassium hydroxid).

 $A1_2 + 2KOH + 2H_2O = K_2A1_2O_4 + 3H_2$ or else by the action of the water upon two or else by the action of the water upon two different metals, such as zinc and copper. When these two, in close contact, are immersed in water, a true galvanic couple is formed, and the positive zinc is oxidized, and hydrogen is set free from the negative copper. This hydrogen slowly converts the nitrates first into nitrites and finally

the nitrates first into nitrites and finally into ammonia, according to the following equations:

 $\frac{\text{NaNO}_{8} + \text{H}_{2} = \text{NaNO}_{2} + \text{H}_{2}\text{O}}{\text{NaNO}_{2} + 3\text{H}_{2} = \text{NH}_{8} + \text{NaOH} + \text{H}_{2}\text{O}}$ 

This ammonia can be accurately determined by Nessler's Test, and the quantity of nitrates calculated accordingly.

(b) Phenol-Sulfonic Acid Test. We can estimate the quantity of nitrates directly by noticing the depth of color which they produce in a solution of phenol in strong sulfuric acid. The reactions being:

 $C_0H_5OH + H_2SO_4 = C_0H_4OH.SO_3H + H_2O$ and then in the presence of traces of nitric acid or nitrates

C<sub>6</sub>H<sub>4</sub>.OH.SO<sub>3</sub>H+HNO<sub>3</sub>=C<sub>6</sub>H<sub>4</sub>.OH.NO<sub>2</sub>+H<sub>2</sub>SO<sub>4</sub> The color is intensified by the addition of an excess of alkali.

(a) Reduction Method Experiments. Clean the zinc in a wide-mouth bottle by adding some water and a little dilute hydrochloric acid, permitting it to effervesce for a minute or two, and then rinse out thoroly. After this, cover with water, add three or four drops of copper sulfate, and let stand for a few minutes until the zinc is fairly covered with a black deposit of metallic copper. Then rinse it out well, and fill the

Test the reducing action of this "zinccopper couple" on nitrates by adding two
or three crystals of sodium nitrat to the water in the bottle, shaking it till they dissolve, and then letting it stand quietly until the end of the hour. Notice the slow but continuous evolution of hydrogen, and before leaving, test the solution for nitrites and for free ammonia, as previously de-

scribed. (b) Phenol-Sulfonic Acid Test Experiment. Add one or two drops of sodium carbonat to 50 cc. of the well-water, and evaporate the mixture to dryness in an evaporating dish. This can be done at first over the flame, but must be finished over the water-bath. Cover the residue with a solution of phenol-sulfonic acid, made by dissolving, carefully, in a test tube, a few drops of phenol with twenty times its bulk of common sulfuric acid. Then add about 10 cc. of Croton water and an excess of potassium hydroxid. If nitrates are present in the well-water, the mixture will have a yellow or even an orange color.

(To be continued.)

DJUSTABLE BUZZER PRACTICE SET. THE NEW QUICKLY GIVES YOU SPEED

AS SHOWN TUPHTIW BATTERY 990

This practice set with its adjustable BUZZER enables you to learn telegraphy, Morse or Wireless Code, in shorter time than ever before thought possible. A touch of your finger to a thumb screw gives any pitch desired to the BUZZER. Especially designed to give very clear sound of exceptionally high pitch even on ONE DRY CELL.

The adjustment of the Buzer to any pitch is made without the aid of any tools—simply by the thumb screw. The greatest improvement in practice sets ever made—superior to any on the market. Beautifully made; mounted on substantial base. PRICE \$3.50 WITH BATTERY and WIRE

Complete Ready for Use
IMMEDIATE DELIVERY Send for Illustrated Folder THE TEWNO CO., 41 Park Row, New York City

# High Frequency Bargains

In taking our inventory we found over 200 Violet-Ray machines of all makes. We selected 100 of the best machines, which we thoroughly overhauled in our factory making them better than new. Many of these machines cost over \$40.00.

We have placed all these instruments in two groups and are disposing of them for the ridiculously low price of \$9.75 and \$12.50.



# How to secure one of these machines

Send only 50 cents to pay express charges and we shall send you one of these instruments by express for your examination. This amount will be deducted from total cost of machine. You need not accept if not satisfactory.

Send at once for we shall send the best machines out first and the quicker you send in your order, the better machine you will get.

We shall also send our beautiful booklet "Violetta" describing the many uses for the high-frequency current. Write us before purchasing any kind of Violet-Ray Machine.

BLEADON-DUN CO., 11-17 S. DESPLAINES ST. Dept. 2A CHICAGO

# RADIUM

RADIUM

Badioactive Salts, containing one microgram pure Badium. Very powerful! Brilliant white luminescence in the dark! 10 Milligram of this most carefully prepared Badioactive Salts, sealed in glass tube (protected by a metal container), with which every Radium experiment can be conducted, are furnished.

Price of one tube of Radium Salts as described, sent prepaid \$1.00.

The contents of this tube can be mixed with special sulphides to form real Radium paint.

Small bottle of Special Sulphides.

paint.
Small bottle of Special Sulphide with liquid adhesive, prepaid \$0.50.
Send for one of these preparations to-day.

Radioactive Substances

Experimenters



CARNOTITE

CARNOTITE

(Radium Mineral.) The American Pitchblende found in Colorado, from which Radium is extracted.

A generous piece, enough to conduct experiments, such as affecting photographic plates thru opaque material (similar to X-Ray pictures), first made by Sir W. Crookes and Mme. Curie, is furnished in neat, wooden box.

Price of one specimen of Carnotite as described above, sent prepaid \$0.25.

Sensitive, prepared Photographic film (X-Ray work film) to be used for above experiments furnished for \$0.10 each extra.

SIDNEY SPECIALTY CO., 233 Fulton St., New York City



TYPEWRITER SENSATION \$300 A Month Buys Visible Writing

Perfect machines only of standard else with keyboard of standard universal arrangement-has Backspacer-Tabulator-two color ribbon—Ball Bearing construction—every operating convenience. Five Days' Free Trial. Fully guaranteed. Catalog and special price sent free. H. A. SMITH, 738-231 North Wells Street, CHICAGO, ILLINOIS

INDEX to

ELECTRICAL EXPERIMENTER SCIENCE & INVENTION

For Vol. 1, 2, 3, 4, 5

15c

EXPERIMENTER PUBL. CO. Book Dept. 231 Fulton St., N. Y.

You benefit by mentioning the "Electrical Experimenter" when writing to advertisers.

Submarines, torpedoes, flying machines, machine guns, immense howitzers, the British "tanks," and an untold number of other products of American brains, are dominant factors in the Great War. We are just starting, our—YOUR—ingenuity must lead to Victory. Uncle Sam—the whole civilized World—is seeking ideas that will aid in the fight. Can't you help with even ONE of thousands of simple things that will win recognition—perhaps fortune for you?

The need is for inventions of peace, too. Never before was there such a demand for new ideas of all kinds—never before have so many manufacturers, and other patent buyers, written me for good things protected by OWEN PATENTS. There is, to-day, a market for thousands of ideas—including YOURS. Write for my free booklet and see—read for yourself the hundreds of requests recently received.

You incur no obligation by writing me. My advice costs nothing and I

You incur no obligation by writing me. My advice costs nothing and I make no charge for an opinion as to patentability of your idea. If my opinion is favorable I will back it up by a Guarantee Contract which protects you fully. If you want to sell your invention, I will help you, and will advertise it, free of charge, in "INVENTION AND MANUFACTURING."

A simple request will bring to you at once, my four free books:—"SUC-CESSFUL PATENTS," a 72 page guide telling how to proceed, gives references, etc.; "STEPPING STONES," tells the truth about prizes for inventions, gives hundreds of hints of inventions wanted, etc.; "PATENT BUYERS" publishes over 400 requests of manufacturers and others who want OWEN PATENTS, together with ideas they want; "PATENT PRO. MOTION," tells you how to sell, why some inventors fail, discusses the value of your idea, etc.

Write for these books to-day. I will send you a signed agreement that will protect you before you disclose your invention.

# RICHARD · B · OWEN · Patent Lawyer

164 Owen Bldg-Washington D.C. 2276-8 Woolworth Bldg-New York.



# Invent Something

YOUR IDEAS MAY BRING WEALTH IF PATENTED

Now is the time to patent a meritorious invention. We are constantly receiving letters from manufacturers and investors interested in new inventions protected by patents secured through as and which can be turned into money through proper handling.

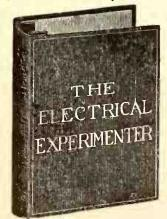
Labor shortage has increased the demand for inventions in all lines. Uncle Sain Wants New Inventions to Help Win the War.

Write us today for free PATENTS and our Evidence of Concept of our 104 page PATENTS and our Evidence of Conception and Evidence of Conception and Evidence of Conception of your invention for our Free Opinof your invention for our Free Opinon and Evidence of Conception Certificate. If your invention is proper subject matter for a patent we will send you our Certificate to that effect
TALBERT & TALBERT, 4287 Talbert Building, Wash., D. C.

TALBERT & TALBERT, 4287 Talbert Building, Wash., D. C. Patent Lawyers—Successors to Talbert & Parker



#### HANDY BINDER for the Electrical Experimenter



# PATENTS TRADE MARKS DESIGNS .S.PATENTS **MAKE IDEAS PAY**

Hundreds of inventions are sold yearly. We will help you sell yours without cost.

Before sending your inventions to anyone send for our "Blank Form of Disclosure" that will Protect you until your application is filed in the Patent Office.

Our book "Making Ideas Pay" gives full information relative to securing Patent Protection. Manufacturers are writing us continuously for new inventions.

Send for Book and Blank Form of Disclosure today. Prompt service. Best results.

A. M. BUCK & CO.

Patent Attorneys
205 Second National Bank Bldg., Washington, D.C.



# "EXPERIMENTS" \$1.50

Stands out amongst books like this magazine does in the periodicals. The one book you want on Science Wonders—Electricity, Wireless, Chemistry, Mechanics, Laboratory Stunts, 256 pp. Illustrated, Gold stamped cloth. Guaranteed. \$1.50.

P. EDELMAN, Pub.

1802 Hague Ave., St. Paul, Minn.

# PATENT



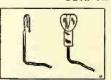
In this Department we publish such matter as is of interest to inventors and particularly to those who are in doubt as to certain Patent Phases. Regular inquiries addrest to "Patent Advice" cannot be answered by mail free of charge. Such inquiries are publisht here for the benefit of all readers. If the idea is thought to be of importance, we make it a rule not te divulge details, in order to protect the inventor as far as it is possible to do so.

Should advice be desired by mail a neminal

Should advice be desired by mail a nominal charge of \$1.00 is made for each question. Sketches and descriptions must be clear and explicit. Only one side of sheet should be

written en.

Idea on a Pipe.



Idea on a Pipe.

(244) William E.
King, Monessen, Pa., has hit upon an idea to make a smoking pipe from a single piece of wood by splitting the entire pipe longitudinally. It would be held together while smoking by means of a metal cap.

A. A clever idea, but it has no advantages whatsoever. As a matter of fact, it is not practical to our mind. By splitting a pipe, particularly the stem, it would certainly leak and would also create a false draft. While desirable from a hygienic standpoint, it certainly would not work out in practise.


Our correspondent furthermore submits a sample made of one piece of tin for tying packages. He wishes to know if this device is new and if a patent could be had on same.

A. This idea strikes us as quite feasible, being that it can be turned out at a few dollars per thousand, which is the all important necessity of such package tying devices. The United States Post Office as well as large mercantile houses require cheap devices of this kind continuously, and it seems to us that the device shown by our correspondent lends itself readily for such a purpose. We think a patent can be readily obtained.

### Electrically Operated Shell.

Electrically Operated Shell.

245) Elbert B. White, New London, Ohio, submits an idea to us of an electrically operated shell, the illustration showing the modus operandi. This is a shell supposed to be shot off by an ordinary gun, it will not explode until it actually strikes the salt water, which being conductive completes the circuit between the outside of the shell and the insulated portion shown at E. A is the winding of a magnet wire to induce a small spark. B is a rubber tube or other non-conductor to insulate it in one place from the shell. C is a small battery. D is a wire from the small induction coil grounded with the shell. E is a wire from the battery thru a tube so as to go thru the shell and stick out of the latter a short way, but does not touch the shell as otherwise it would short the circuit. F is a contacting arrangement to set off the explosive charge. From this it will be seen that nothing occurs until the shell actually



strikes the salt water, which being conductive closes a circuit, thus exploding the shell.

A. This is a clever idea, and we have never seen anything quite like it, but we think there is just one thing wrong with it, and that is that it will explode too quickly. There should be some

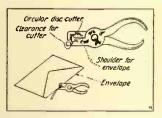
# DVIE



H. GERNSBACK

sort of retarding arrangement contained within the shell so that the explosion can be timed after the shell has sunk to a certain predetermined depth. We believe in this form the shell will prove practical, and we think a patent could be obtained.

Letter Opener.
(246) Henry Gruen, New York City, states:
"Altho there are quite a number of letter opening devices, most of which are operated by elec-



tricity or by hand, I have invented a letter opener for office and pocket use which works on the principle of the finger nail nipper, having, instead of a blade, a small circular disc cutter, which cuts away a fine shred of paper, while the device is being past along the edge of an envelop. The illustration shows the device clearly. This device is not confined to envelops only, but may be used for straightening out sharp edges of sheets of paper having a torn edge. Please advise if this device is of any value, and if a patent can be obtained."

A. A very good idea, and we believe it can be

A. A very good idea, and we believe it can be readily patented. Firms opening many letters, or even small quantities, would, we believe, welcome a device of this kind.

#### Sound Amplifier.

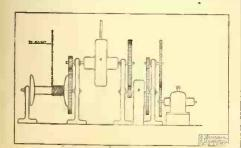
Sound Ampliner.

(247) Albert DeWolf, Chicago, Ill., has submitted an idea of what he calls sound amplifier. He makes use of certain acoustic lens to magnify the sound and to concentrate it upon a microphone in a certain manner.

A. This is a very good idea, and we have never seen it in use. Of course, acoustic lenses are not new, but in connection with a hyper-sensitive microphone it should prove of great value. We think this device can be patented.

### Wind Power.

(248) Geo. Sparkman, Detroit, Mich., writes as follows: "I was very much interested in the article 'Electrical Power From Wind' in your March number. I have seen the plans of various devices,



but they all appear weak in one point. When the energy supplied by the wind is too great, there is some arrangement by which this excess energy is allowed to slide by. It is not used, but is a total loss. I am enclosing a sketch of mine which

# BUZZER OPERATION TAUGHT IN 600 SCHOOLS.

The demand for specialists in the Army is increasing daily. Mechanics and technicians of all kinds, including radio and buzzer operators, are needed by the Signal

In nearly every large city the Federal Board of Vocational Training, thru local school authorities, has establisht schools of Radio-communication where men of draft Radio-communication where men of draft age who have not been called may receive a preliminary course in the operation of radio and buzzer instruments. There are about 600 of these schools where instruction is given, usually in the afternoons and evenings. It takes about 200 hours for a student of average ability to obtain a speed for 20 words a minute sending and received. of 20 words a minute, sending and receiving. Further information regarding schools may be secured from local school authorities. Electrical engineers and men with good fundamental training in engineering or physics are particularly in demand for Signal Corps work. Men of satisfactory qualifications are given three months' training in special schools, and have every opportunity to take examinations leading to promotion.

#### DEFOREST WIRELESS SUIT.

The trial of the patent infringement suit brought by the Marconi Wireless Telegraph Company against the DeForest Radio Telephone and Telegraph Company, which was to have commenced on June 12th in the New York Federal District Court, was, at the request of the Navy Department, sus-pended by Judge Mayer for the duration of the war.



INSYDETYRES InterArmor for Auto Tires. Double mileare, prevent blo auts and punctures. Easily applied in any tinousands cold. Details free. Ascent wants Amer. Accessories Co., Dept. 53, Cincinn.



SPECIAL OFFER

dertifien d Co

200,000 Suilding

VIETOR BUILDING

OBTAINING ASSISTANCE FOR INVENTORS—Our certificate is of great assistance to inventors who require financial aid to obtain patents

# OUR FIVE BOOKS MAILED

to any address. Send for these books—the finest publications ever issued for free distribution.

HOW TO OBTAIN A PATENT

Our illustrated eighty-page Guide Book is a Book of reference for inventors and contains 100 mechanical movements, illustrated and described. Tells how to invent for profit.

To invent for profit.

Contains requests from manufacturers, mail order houses and promoters for patents secured by us and suggestions as to New Ideas they wish to purchase. We place our clients in touch with capital free of charge. We have recently received over 300 requests from manufacturers.

# MILLIONS IN TRADE-MARKS

Shows the value of Trade-Marks and information regarding unfair competition

We advertise Our Clients' Inventions Free in a list of Sunday newspapers, in manufacturers' journals and in World's Progress. Sample Copy Free. We sare you time and money in securing patents. After the patent is granted we assist you to sell your patent.

WANTED NEW IDEAS

FREE COUPON! VICTOR J. EVANS & CO.

Pittsburg Offices: 514 Empire Bidg. New York Offices: 1001 to 1007 Woolworth Bldg.

Main Offices: 779 Ninth Street, N.W., Washington, D. C. Name.....Address.......

You benefit by mentioning the "Electrical Experimenter" when writing to advertisers.

August, 1918

# Can You

think of a simple, practical idea that will fill one of the many requests we have on file for new inventions? It may mean a fortune for you. Thousands of things are needed right now. Your brains can help. Send today for our great new book—

"Inventions and Trade-Marks Their Protection and Exploitation'

and learn more about making money from ideas than

knew before. It tells many things that are wanted, too.

A postal will do-We Help Our

Clients

without charge to get the dollars out of their ideas-havfacilities none others possess. Advice free. Don't delay get the book at once.

AMERICAN INDUSTRIES. Inc. 15 Patent Dept.,

Read Invention and Manufacturing Manufacturing
The best thing
printed for the man
who likes to "dabble" with mechanics, electricity.
chomistry, asronautics. 10c acopy
from your news
dealer. Send us 25c
for 3 numbers.
Better still, a \$1
bill for a year's
subscription — 12
issues.

WASHINGTON, D. C.



# "The Book the Inventor KEEPS"

Worth more than all other patent books combined. FREE.

Write

LACEY & LACEY

131 Springer Bldg. Washington, D. C. Established 1869

# PATENTS Secured Quicker

New efficiency in patent service! Report on your invention in two days or less. No longer than 10 days to Drelare Your case for filing. Get the benefit of my new personal-service plath. Send sketch of model for prompt search and report. My new 90-page Patent book FREE! It's "different." Send a postal today. George P. Kimmel, 30-H Oriental Bldg., Washington, D.C.

# PATENTS THAT PROTECT AND TAY Books and Advice Free

If you want to sell your patent, take it out through my omce. HIGHEST REFERENCES. BEST RESULTS.

WATSON E. COLEMAN, Patent Lawyer 624 F. Street, N. W. Washington, D. C.



# EVERY INVENTOR

Patents

ahould have this book. "PATENTS AND
PATENT POSSIBILITIES." It is sheat
full of ideas and practical advise, telling
what to invent and where to sell. Write
for your copy today. IT is FREE.

I have requests for patents upon sound
inventions of all kinds. Can you help supply the demand?

By service is individual, prompt and sfitclest
(14 years experience). Every expedient is an
proved to secure patents at least boseble cost.
H. S. HILL RM Malphas Phl.



remedies this fault. From this it will be seen that the main driven shaft is connected to a differential and the energy is transmitted thru a regulator to the motor. When the energy developed by the mill is greater than needed, the excess energy is used to wind up a weight. The wind is not a constant source of energy, and even when there is a moderately stiff breeze I have often noticed the wheel will stop for a few seconds. When this occurs, the weight descends and a ratchet prevents the shaft reversing the energy from the weight passing thru the differential and keeps the generator up to normal speed."

A. The illustration shows this invention, and we think it is a very clever idea, altho we do not have any means to tell how it will work out in actual practice. We helieve that a patent can he obtained on this device; as far as is known to us, nothing like this exists.

#### Umbrella.

Umbrella.

(249) A. G. Atchison, Santa Barhara, Cal., encloses sketch of an umbrella with a small front window which our correspondent claims is very desirable when walking against a strong wind. A small window which could be made of celluloid or isinglass is so placed on the lower side of the umbrella thru which the pedestrian is able to see the approaching person. Our advice is asked, if this idea is patentable.

A. This is not a new idea, a patent of this kind having been issued years ago, and similar umbrellas are actually being manufactured and sold.

#### Lamp.

(250) Harris Neil, Laurium, Mich., has thought out a bulh containing two filaments, one for bright light, the other for dim light, having the screw section extended to permit a switch to he operated. Our correspondent claims that there are several dimming devices on the market, but thinks that they are too expensive, while he believes his device can be manufactured cheaper. A. In the sketch and illustration submitted to us we fail to see that our correspondent's device would work any hetter than the ones on the market now. Furthermore, we doubt very much if it can he manufactured at all due to technical difficulties.

### NEW RESEARCHES ON THE ELECTRIC BASIS OF MATTER. THE

The science of electricity has now extended its range into almost all other branches of knowledge. The largest and perhaps ultimately the most important, is that of the strength and elasticity of materials. According to the researches of Dr. Herbert Chatley, of London University, who has contributed a series of papers to the Physical Society of London (England), the whole basis of molecular force is electrical.

It is now fully accepted by physical chemists that chemical affinity is due to the elementary charges on the atoms. believe in Stark's hypothesis that each val-ence bond is formed by a free electron so that a multivalent atom is like a multipolar magnet. Dr. Chatley has shown that the molecular force of cohesion between heavy molecules is ten to the thirtieth (a millionmillion-million-million times greater than gravitation and about one hundredth the electrostatic force between a positive atom and an electron. He considers that the fields of the atoms and electrons do not lie wholly within those bodies and that there is a stray field in the adjacent ether which has the effect of making the groups (molecules) attract each other with forces of one or more per cent of those of the electrostatic linkage. These fields are not uniform but are complexly polarized, so causing crystallization when the molecules are free to settle in the positions of maximum stability. Within about one and one tenth molecular diameters at ordinary temperatures, these forces predominate over the repulsion due to the kinetic energy of distances they rapidly diminish until at about ten molecular diameters the effect is simply that of gravitation.

He thus provides a working hypothesis for the basing of the whole of physical science on electrical forces and motion. There is first the electron or primary ether whirl, which constitutes the elementary negative unit of electricity. Grouped about the mysterious positive nucleus the electrons form stable structures with immense kinetic energy, the atoms. Losing or gain-

ing one or more superficial electrons, the atoms become charged and attract one another to form molecules. At close quarters there is a stray field which draws the molecules together and at remoter distances the excess of attraction between dissimilar charges over the repulsion between similar charges causes gravitation (Sutherland's hypothesis).

It is conceivable that this hypothesis, if true, may indicate new electrical methods of treating materials so as to greatly enhance or reduce their strength.

# ELECTRICITY AND THE RANGE FINDER IN WAR.

(Continued from page 234)

range-finder no matter what type, operates on the principle that a fixed or known base line of a triangle must be utilized. So we find that with the "two-man" range-finder, used for a considerable number of years, that the procedure was as follows: The fixt and known base line was formed of an imaginary cord stretched between the two range observers "A" and "B." Suppose that observer "A" equipt with an anglemeasuring instrument sights a certain object, let us say a factory, of which the range is desired. The second observer, "B," now advances to the point where, when sighting thru his right-angling instrument, he sees thru his right-angling instrument, he sees both the building in question which forms the "object," and also the sighting vane on observer "A's" instrument. At this moment "B" shouts, "On!" and observer "A" proceeds to adjust his range-finding (angle measuring) instrument until he also makes the reflection of "B's" sighting vane coincide with the object seen in the instrument, and the range is then read off the range-finder dial in yards. This arrange-ment is a simple one, but is difficult to apply in modern military maneuvers and battle conditions for the reason that a very long base line of about fifty yards length is re-quired. As every student of trigonometry and geometry will perceive, the mathematical solution of the problem is quite simple, for it is based upon the elementary law of trigonometry that with a right-angle tri-angle having a known base, then the alti-tude can be determined when the angular value of the opposite angle is known.

The same principle holds good for the "one-man" range-finder shown schematically at Fig. C. In this case the range-finder tube is mounted on a tripod of suitable design so that it can be swung around on a vertical axis as required. This instrua vertical axis as required. This instru-ment is calibrated to solve the same unknown quantity, viz.; the range, by determining the angle at the lower corner of the right-angle triangle as shown. To take the range with this simplified instru-ment the operator proceeds to focus the right and left hand prism telescopes of the instrument on the object; he then rotates the range index which causes the right hand prism telescope to be inclined inward and he carefully adjusts this part of the apparatus until the two images in the central eye-piece accurately coincide, when the range in yards of the building or other object can be read off the calibrated index

The photograph herewith showing American Jackies using a large range-finder on a battle-ship, illustrates one of the more recent and extremely high-power range-finders for use with long range guns which can fire a shell twenty to thirty miles. However, some of these "one-man" range-finders such as used in the Army and by the Marines measures about one yard in the Marines, measures about one yard in length and can be readily carried by the observer or by his assistant. This small portable range-finder weighs but five and one-half pounds and the operator equipt with this truly remarkable and extremely simple instrument is called a sextensive truly remarkable and extremely simple instrument is enabled to rapidly and accurately determine the ranges of targets up to twenty-thousand yards distance.

#### EXPERIMENTAL PHYSICS.

(Continued from page 243)

In 1826, Simon Ohm, after whom the unit of resistance is named, discovered that the current flowing thru a circuit equals the This can be stated briefly C = V/R where C is the current in amperes, V is the pressure in volts and R is the resistance in ohms. EXPERIMENT 84—Resistances are measured by the resistance and resistance in ohms.

by the ammeter-voltmeter method or method follows: Connect the unknown resistance a-b, ammeter A, voltmeter V and battery cell as in Fig. 76 (a). (The ammeter is said to be connected in series or directly in the circuit while the voltmeter is shunted or placed in parallel with the resistance.) Reading the deflections of the ammeter and voltmeter and substituting in the formula representing Ohm's law C = V/R or R = V/C, we obtain the resistance in ohms of a-b. If we have several resistances (see Fig. 76b) we find the joint resistance a-b of R<sub>1</sub>, R<sub>2</sub>, R<sub>3</sub>, etc., and connect them in series (see Fig. 76b) we find the joint resistance a-b of R<sub>1</sub>, R<sub>2</sub>, R<sub>3</sub>, to equal R<sub>1</sub> + R<sub>2</sub> + R<sub>3</sub>; that is, the resistance of several wires (or other forms of resistance) equals the sum of the individual resistances. If we measure the joint resistance in parallel (see Fig. 76c) we find that  $1/R_1 + 1/R_2 + 1/R_3 = 1/r$  where r is their total resistance.

EXPERIMENT 85—If the plates of a voltaic cell giving current are watched carefully it will be found that bubbles form on fully it will be found that bubbles form on the copper and that the zinc is gradually eaten up. This is always found to be the case, i.e., one plate is eaten up (called the negative plate) and something is deposited on the other (called the positive plate). By convention we say that the current flows externally from the uneaten to the eaten plate and hence internally from the eaten to the uneaten plate. Even when the cell is not giving current (unless pure zinc is used) we find bubbles forming on the zinc; the cause being that small electrical circuits are set up between the zinc and the circuits are set up between the zinc and the impurities. This action is called local action and is obviously a waste, since the zinc is eaten while the cell is not giving any current. Local action is eliminated by either using pure zinc or by amalgamation—coating the impure zinc with mercury which dissolves the zinc and keeps back the impurities thus presenting to the solution

only pure zinc.

EXPERIMENT 86—Watch the galvanometer thru which current from a simple voltaic cell is passing. The galvanometer deflections gradually fall until practically no current flows. The copper plate is now heavily covered with gas bubbles. Shake the copper plate and you will notice that the galvanometer now reads high again. This galvanometer now reads high again. This weakening of the current of a simple cell weakening of the current of a simple cell by the formation of deposit on the positive plate is known as polarization. The current is diminished as the cell polarizes because the surface of the positive plate is gradually covered, thereby preventing the solution from acting on it properly. The modern commercial cells, such as the dry cell and the wet cell, etc., have chemicals added to their make-up which combine with this formation on the positive plate, thus neutralizing it and preventing polarization. When using such cells continuously they polarize because the chemicals do not get the chance to act. However on allowing them to stay idle they recover as rapidly as the chemicals get at the formation on the positive plate. The storage cell does not store up electricity as is commonly supposed. It stores up chemical energy. Two plates of the same metal (lead) in dilute sulfuric acid solution will not form a galvanic cell, but if we first pass alectricity dilute sulfuric acid solution will not form a galvanic cell, but if we first pass electricity thru, one lead plate will be chemically

changed into lead peroxid, thus giving us two plates of different substance (lead and lead peroxid) which will now form a cell and give electricity. As the cell gives current the lead peroxid plate gradually changes to lead again. Thus, charging a storage battery is simply changing one of its plates so as to give us two dissimilar plates; discharging is causing the dissimilar plates to become similar again. plates to become similar again.

plates to become similar again.

A word in regard to the connection of cells and we will close this lesson. Cells connected as in Fig. 77 (a) are said to be connected in series. The current is given by the formula  $C = ne/R_0 + nr_1$  where n is the number of cells, e is the voltage of each,  $R_0$  is the resistance of the external circuit and  $r_1$  is the internal resistance of each cell. When all the positive plates are connected together and all the negative together the cells are said to be in parallel. gether, the cells are said to be in parallel (see Fig. 77 (b)). The current in this case

is given by the formula  $C = e/R_0 + e$ 

where the symbols have the same meaning as in the series formula. When Ro is large the most current is gotten by connecting in series; when Ro is small, by connecting in parallel.

(To be continued)

### THE PHENOMENA OF ELEC-TRICAL CONDUCTION IN GASES.

(Continued from page 240)

conducting surface, they will be attracted to it by induction, and eventually coming in contact with it they will give up their charges and disappear as ions or rather become ordinary uncharged particles. This disappearance is especially noticeable in small vessels or when an ionized gas is passing thru small tubes, and is there often more appreciable than that by recombination. Fig. 3, shows the diffusion of ions to the walls of a containing vessel. An easy means of determining the rates of diffusion is shown in Fig. 4, and is due to J. S. Townsend. The ionized air or gas is drawn thru the tube in the direction of the arrow thru the tube in the direction of the arrow at a steady rate and after it has past thru a tube T of definite length, the number of ions or the amount of the charge in the gas is measured by the electroscope by catching the charge on the electrode E. Next different length tubes are tried in place of T and the differences in the charges found at E is due to different amounts of diffusion in the tubes. sion in the tubes.

Thus it is that our ability to handle electricity and make it do the things we want it to do depends entirely on the sum total of our knowledge of what it will do and just how it does it. Nearly every modern scientific discovery is merely the development of a principle whose real meaning and secret power lay hidden until someone put enough study on the matter to see the prac-tical connection. J. J. Thomson has calcu-lated the entire quantity of electricity in any ionized gas by simply using two quan-tities, the coefficient of diffusion and the mobility of an ion (to be explained below). These measurements have led to others of the charge on each ion, etc., and so it is evident how closely these quantities are tied up with the important facts of electrical theory.

All ions may have at least two kinds of motion, the characteristic motion of agita-tion of the ions, due to their collision with gas molecules, and a rectilinear motion in the presence of an electric field. The former is equivalent to the average motion of the surrounding gas molecules when there is no superposed electric or magnetic field, and

# Don't Let Constipation Burn You Up

No wonder you feel the heat, if you are constipated all the time. It's the condition of your body more than the temperature; the feverish results produced by the slow poison that is being instilled into your system. No man or woman can be comfortable or healthy while this poison is setting in its deadly work, it shows in your face. That sallow, muddy, your face. That sallow, muddy, your face. That sallow, muddy, it's in your bean eliminated by the bowels. It's in your beat the sin that should be been eliminated by the bowels. It's in your beat the sum of the haltual sufferer from constipation? Awtun Olizay, ead-according to the sum of the haltual sufferer from constipation? Awtun Olizay, ead-according to the sum of the haltual sufferer from constipation? Awtun Olizay, ead-according to the sum of the haltual sufferer from constipation? Awtun Olizay, ead-according to the sum of the sum of the haltual sufferer from constipation? Awtun Olizay, ead-according to the sum of the haltual sufferer from constipation? Awtun Olizay, ead-according to the sum of the

GET RID OF THE CAUSE

GET RID OF THE CAUSE

There are hundreds of nostrums on
the market that give relief, but every
one of them make the condition
worse and fasten the deadly fangs
of discase more deeply into your
yitals. All cathartics, pills, teas,
drugs and dope overstimulate, causing reaction which further weaken
the muscles of the bowels. Piles,
appendictis and bowel troubles are
due to constipation and the dope
attend for its relief. There is just
one way to gen rid. CAUSE.

STRONGFORTISM WILL SAVE YOU

STRONGFORTISM WALL SAVE YOU

STRONGFORTISM WILL SAVE YOU

Strongfortism is Nature's way. Nature is the only Healing Force

Known, Give Nature a chance. No
drugs or dope in Nature nor in
clad, muscle-tiding program of tedinave taught them to thousands of despondent sufferers.

I bave put the fire and spirit of youth, the gire of
new born enthusiasm into the hearts of 'housands who
had well nigh given up hope. I have made them young
in masterful strenkth, vigorous, vibrant, powerful.

YOU MUST READ MY BOOK

"Promotion and Conservation of Health, Strenkth and
Mental Energy." Sent FREE for three 2e stamps to cover cost
of packing and mailing. It will tell you all shout the quick, easy,
simple Strongfort way to develop the INNER MUSCLES when
control the Life Forces. Write now-today. It will mark a new
cras in your existence.

LIONEL STRONGFORT, Physical and Health Specialist 604 Park Building, Newark, N. J.

HEADACHE **TABLETS** 

27 Years the Enemy of Pain

For Headaches. Neuralgias, La Grippe and Colds Women's Aches and Ills. Rheumatic and Sciatic Pains Ask Your Druggist For A-K Tablets



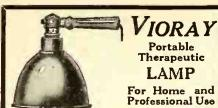
See Monogram Kon the Genuine The Antikamnia Chemical Co., St. Louis

WAR CONDITIONS DEMAND ELECTRICAL men with training.

Bliss Electrical School, with its well-equipped shops and laboratories, is peculiarly qualified to give a condensed course in Electrical

ENGINEERING with Mathersteam and Gas Engines, Mechanical Drawing, Shop Work, and Theoretical and Practical Electricity. Students construct dynamos, Install wirthg and test electrical machinery. Course, with diploma, complete

IN ONE YEAR For practical young men with limited time. 26th year opens Sept. 25th. Catalogue on request. 260 TAKOMA AVENUE, WASHINGTON, D. C.



Unequalled for the treatment of skin diseases, rheumatic and muscular allments. Takes the place of the hot water bag and gives more penetrating and satisfactory results. Highly recommended by the Medical Profes-

Reflector specially designed to diffuse the rays thereby covering a large area without a focused heat.

# 7 inch, \$5—8 inch, \$6

For sale at all leading surgical supply stores and dealers. Be sure to specify the VIORAY.

Manufactured by

# VIORAY MFG. CO. 915 Whitlock Ave. Bronx, N.

Bronx, N. Y. Portable High-Frequency and X-Ray Apparatus.

# SEND PICTURES PYELECTRICITY

This latest sensation in electrical advancement—marvel of today, necessity of tomorrow, affords wonderful entertainment. Affords instruction in the coming science. You can send pictures of your friends by electricity over telegraph wires or by wireless. Picture in this advertsement was sent and received by this system. and received by this system.

Electrical experts and scientists have declared the Leishman Electrical Picture Transmission System is the marvel of the age. See article December issue.



Write today for descriptive folder L. J. LEISHMAN COMPANY Dept.T. Ogden, Utah

The RAZOR that makes SHAVING A PLEASURE The First Electrical Rayor

WITH this new Electrical Wonder you get the pleasant effect of a massage and a shave at the same time. This razor is on the market and we are shipping all points in the United States and South America.

This device can be used without electricity like the ordinary safety razors, but is supposed to be used with alternating current. The blade moves 7200 times per minute and actually cuts the hair without pulling. Price \$10.00.

Vibrating Electric Razor Co., Omaha, Neb.

# "Electrical Worker's Friend"

An electrical book of 66 motor drawings with complete instructions for rewinding and reconnecting.

PRICE, ONLY \$3.50

Write for full particulars

J. SMITH & SON Pittsburgh, Pa. 1845 Ley Street, N. S.

CET ON THE

STAGE VAUDEVILLE I tell you how! Fascinating profession for either sex. Big salaries. Experience unnecessars. Splendid engagements always waiting. Opportunity for travel. Theatrical agents and authorities endorse my methods. Thirty years' experience as manager and performer. Illustrated book "All About Vaudeville" sent FREE Frederic La Delle, Sta. 246 Jackson, Jish. when the ions are not close enough together to mutually influence each other. The dis-tance then that any ion travels before it hits another particle of the gas is called the mean free path. When an ion is acted upon, however, by an electric field the velocity with which it is either attracted to or repelled from an electrode depends directly on the strength of the field. In order to compare the velocities of ions we must com-pare them in equal fields so we use the term mobility. The mobility of an ion is defined as the velocity of that ion in a field of unit potential gradient or a field of one volt fall per centimeter. Such a field of unit potential gradient would exist between two electrodes charged to 10 volts if they were 10 centimeters apart.

The determination of the mobilities of ions is only a special case in the determination of velocities discust in a previous paper, but it gives us a very convenient way of comparing ions in different gases and different kinds of ions to see how they behave in motion.

Early experiments showed that generally negatives travelled faster than positives, i.e., had greater mobility and that both travelled somewhat slower than ordinary molecules, so much so in fact that it was thought the ions must be larger, heavier bodies than molecules, consisting perhaps of from 2 to 20 molecules in a cluster, and that the negatives are always smaller. More recent work however has shown that in some gases negatives travel slower, while at lower temperatures neither travel as fast as would be expected, hence they may not be clusters after all, but the slowness of their motion may be due to some resistance offered to the charge on the ion. This is one of the most interesting points in Modern Physics, for it would mean that the weight of an ion depended upon its charge of electricity, and recent discoveries support this view which will be discust in the following paper. However this may be, it is important to note that recombination and diffusion tell us what the conductivity of a gas will be. It also gives us an idea of the size and charge of the ion.

(To be continued.)

### POPULAR ASTRONOMY.

(Continued from page 239)

points of resemblance and difference of

these two groups of gaseous nebulae.

They resemble each other in the nature of their light which gives the typical bright line spectrum of incandescent gases at low temperature and under low pressure. Their luminosity may also be due partly to re-flected light from stars with which they are associated and partly to some form of electrical excitation as well as to light of incandescence. The gaseous elements that enter into the composition of both groups are hydrogen, helium and the unknown gas nebulium already mentioned. These gases are, moreover, present in both types in an extremely rarefied state and the mass and density of all the gaseous nebulae is very small in proportion to the great volume of small in proportion to the great volume of space they fill tho the irregular nebulae are tremendously more extensive than the planetaries. Both types show the presence of dark as well as luminous matter and both types are associated only with young stars. The two groups are also alike in showing a decided preference for the fundamental plane of the sidereal universe and in occurring most frequently among the densest star clouds.

As to their most marked points of difference the planetary nebulae possess a small, rather sharply defined disk-like appearance with a strong, star-like condensa-tion at the center. They are also moving thru space with a velocity greatly in ex-

cess of the average velocity of the stars, a fact very difficult to explain, while the irregular nebulae appear to be more nearly at rest than any other class of celestial objects. The planetaries are comparatively few in number. The irregular nebulae are quite numerous and diversified in appearance. The the origin of the planein appearance. The the origin of the plane-taries appears to be due to exceptional conditions that are out of the ordinary run of star life such as possibly chance encounters of stars with nebulous tracts of matter, the great irregular nebulae appear to be the primordial stuff from which the stars are fashioned, possibly many at a time from a common nebula in the form of slowly moving groups possessing the same general drift. As the stars advance in age and gather in their nebulous appendages under the force of gravitation, they appear to quicken their pace but retain their com-munity of motion. The tendency to move in groups and loose clusters is characteristic of stars well advanced in development as well as new stars and may possibly be due to a common origin in one vast irregular gaseous nebula.

(To be continued)

# RECLAIMING THE U-BOATS' TOLL BY NOVEL SALVAGE APPARATUS.

(Continued from page 230)

difficult to apply his method of raising a submerged wreck, there would undoubtedly be a considerable field of application for this method of performing the operation successfully. To start with, Mr. Dawson is an economist of the first water, as we shall presently see, for he has had the forethought to perceive that not every salvage company will care to spend a large fortune in purchasing the necessary engines and other powerful hoisting apparatus with which to raise the sunken boat; therefore, he intends making use of the tides, which

as we know exert a tremendous power when properly applied.

Mr. Dawson's scheme of raising sunken boats provides primarily for a large wrecking barge as shown in Fig. "C," and this carries a powerful engine or motor-driven suction pump. When this scheme is used a reasonable distance from shore, all of the reasonable distance from shore, all of the power required may easily be supplied by electric cables from the shore, the cables being supported, at regular intervals if necessary, by means of floats or buoys. The pump on the barge is connected with a large suction pipe passing downward to the bow of the wreck. Adjacent to the base of the suction pipe there is placed a large rotary plow or sand chunner, which can be rotated back and forth by means of a steel cable passing around a grooved pulley atcable passing around a grooved pulley attached to it, and this cable being attached to two motor-boats on the surface, one of the boats drifting astern, while the other drives ahead, and vice versa. In this way the toothed sand plow is rotated back and forth rapidly, loosening the sand under the bow of the sunken vessel and allowing the sand to be drawn up the suction pipe.

In order to observe the progress of these In order to observe the progress of these operations the inventor provides a submerging tank as shown, and in which an inspector may be stationed. Where the depth is considerable the tank is supplied with the necessary air apparatus, as well as telephone and electric light. Other conveniences are provided for also. In cold weather or at great depths where severe dampness and sweating may occur on the steel walls of the tank, electric heaters serve to keep the interior dry and comfortable. fortable.

As the sand is drawn up thru the suction pipe by the pump on the barge, it is mixed with a considerable quantity of water, and may be discharged thru a pipe running to



Send for Our Aeroplane Catalog Tells about Model Aeroplanes. Racing Aeroplanes. Flying Toys, and parts and supplies to build them with. 48 pases. Send 5 cents for it today.

IDEAL AEROPLANE & SUPPLY COMPANY
76-82 Wast Broadway New York City

shore, or, if this is not feasible, it may be discharged from a pipe of sufficient length to allow the sand to escape into the water at a considerable distance from the scene of the salvage operations.

After the sand has been sucked away from under the prow of the wreck, a steel cable is worked under the stern of the boat by the two motor-boats aforementioned, each motor-boat being fastened to one end each motor-boat being tastened to one end of the cable and a see-saw action being maintained until the hawser is worked part way under the hull. For the purpose of raising the wreck, the inventor provides a number of scows or pontoons, arranged respectively in pairs, each pair being joined have exceeded the pair seemed by a secondly designed and powerful girder. by a specially designed and powerful girder. These girders are mounted in roller joints or bearings on the pontoons so as to make or bearings on the pontoons so as to make each lifting unit flexible and not liable to damage by rough water. Powerful winches are supplied on each pontoon for taking up and holding firmly the cable ends as they are taken in. The steel cables are drawn under the wreck by successive operations of the motor-boats exerting a see-saw action on them as they are placed successively under the hull der the hull.

After the various cables have been successfully engaged under the vessel, the ends of the cables are delivered to the respective pontoons and applied to the various winches, and here the inventor's genius comes in. He makes the tides raise the vessel in the following manner:

As soon as there is a rise and fall of water surface due to tides, the pontoon cables need only be drawn taut by the cables need only be drawn taut by the winches at low tide, so that when the water rises, the buoyancy of the pontoons alone will exercise the necessary vessel-lifting force. When the vessel is thus supported by a series of pontoons, then at high tide the vessel and its attached pontoons may be towed by a powerful tug or tugs into shallow water. If the vessel has not been raised sufficiently so far, then by towing it into shallow water at low tide and taking it into shallow water at low tide and taking up the slack of the cables on the pontoon winches, then at high tide the vessel will again be raised, and so on.

# ANALYSIS OF IRREGULAR WAVE SHAPED ALTERNATING CURVES.

(Continued from page 247)

two simple sine waves, shown in light lines, as indicated. One of the sine curves has the same frequency as the resultant curve, while the other sine curve has three times this frequency.

The relative positions of the two component sine curves should be noted. Positive and negative lobes always start out from the zero starting point in the same direction, and always pass the horizontal datum line in the same direction. If the negative lobe B could be turned about the horizontal datum line as an axis until it comes into the same plane with the positive lobe A, as indicated by the dotted lines and designated by C, the complete similarity and symmetry of A and C may be made apparent. and negative lobes always start out from

Fig. 4 shows the same two component sine curves, displaced somewhat in position, horizontally, and added together, and forming a resultant curve having a very dif-ferent shape from that shown in Fig. 3. However, the symmetry of the positive and negative lobes A and C is to be noted.

Fig. 5 shows the same two component sine curves displaced still more in position, with a still different shaped resultant.

It is evident then that many different shaped curves may result from the alge-braical addition of only two sine curves, by simply displacing the two sine curves, in any manner changing their values. Many different shapes without maxima values.

# WANT A GOV'T JOB?

War causes thousands vacancies

..., Railway Mail Clark | .... Customs Positions | \$1500 to \$2000 | .... Postomice Clark | .... Panama Canal Clerk | \$1200 to \$1800 | .... Postomice Carrier | \$1000 to \$1400 | .... Stanographer | \$1200 to \$1500 | .... Rural Mail Carrier | \$600 to \$1200 | .... Clerk at Washington | \$1100 to \$1500 | .... \$1500 | .... \$1500 | .... \$1500 | .... \$1500 | .... \$1500 | .... \$1500 | .... \$1500 | .... \$1500 | .... \$1500 | .... \$1500 | .... \$1500 | .... \$1500 | .... \$1500 | .... \$1500 | .... \$1500 | .... \$1500 | .... \$1500 | .... \$1500 | .... \$1500 | .... \$1500 | .... \$1500 | .... \$1500 | .... \$1500 | .... \$1500 | .... \$1500 | .... \$1500 | .... \$1500 | .... \$1500 | .... \$1500 | .... \$1500 | .... \$1500 | .... \$1500 | .... \$1500 | .... \$1500 | .... \$1500 | .... \$1500 | .... \$1500 | .... \$1500 | .... \$1500 | .... \$1500 | .... \$1500 | .... \$1500 | .... \$1500 | .... \$1500 | .... \$1500 | .... \$1500 | .... \$1500 | .... \$1500 | .... \$1500 | .... \$1500 | .... \$1500 | .... \$1500 | .... \$1500 | .... \$1500 | .... \$1500 | .... \$1500 | .... \$1500 | .... \$1500 | .... \$1500 | .... \$1500 | .... \$1500 | .... \$1500 | .... \$1500 | .... \$1500 | .... \$1500 | .... \$1500 | .... \$1500 | .... \$1500 | .... \$1500 | .... \$1500 | .... \$1500 | .... \$1500 | .... \$1500 | .... \$1500 | .... \$1500 | .... \$1500 | .... \$1500 | .... \$1500 | .... \$1500 | .... \$1500 | .... \$1500 | .... \$1500 | .... \$1500 | .... \$1500 | .... \$1500 | .... \$1500 | .... \$1500 | .... \$1500 | .... \$1500 | .... \$1500 | .... \$1500 | .... \$1500 | .... \$1500 | .... \$1500 | .... \$1500 | .... \$1500 | .... \$1500 | .... \$1500 | .... \$1500 | .... \$1500 | .... \$1500 | .... \$1500 | .... \$1500 | .... \$1500 | .... \$1500 | .... \$1500 | .... \$1500 | .... \$1500 | .... \$1500 | .... \$1500 | .... \$1500 | .... \$1500 | .... \$1500 | .... \$1500 | .... \$1500 | .... \$1500 | .... \$1500 | .... \$1500 | .... \$1500 | .... \$1500 | .... \$1500 | .... \$1500 | .... \$1500 | .... \$1500 | .... \$1500 | .... \$1500 | .... \$1500 | .... \$1500 | .... \$1500 | .... \$1500 | .... \$1500 | .... \$1500 | .... \$1500 | .... \$1500 | .... Name .....

Address Sign your name and address and send us this coupon immediately. We will immediately send you (1) a full description of the position checked, (2) a list of many U. S. Gov't Jobs now open and directions telling how to get free coaching for the positions checked. Do it today.

Franklin Institute, Dept. S102, Rochester, N. Y.

### AMERICAN MADE TOYS WANTED



Men wanted to make Toy Soldiers,
Army. Navy and other toys. Homeworkers on small scale. Manufacturers on
small scale. Manufacturers on
free scale. Greatest chance for industropic of the scale of the scale of the scale
for mous demand and future in American Made Toys. War stopped all importation. Another industry taken from
Germans. Expert for 1917 about \$3,000.000. Toy industry growing rapidly. Some
people started small, own factories now.
We huy these goods till Christmas, for three years. paying
fixed prices. Experience or tools not necessary. Hundred
and more made complete per hour. Casting form outfit
\$2,75 up. Booklet and information free. Toy Sol. DIER
MANUFACTURING CO., 32 Union Square. New York.

### LEARN DRAFTSMANSHIP

Send for free Test lesson and valuable information

LESSON on Draftsmanship. Learn how you can master it at home at leisure time.

Easy terms. Unusual opportunities now due to make Draftsmen earn \$25 to \$100 a week. Write today.

CHICAGO TECHNICAL COLLEGE 845 Chicago "Tech" Bldg. Chi

for telephone testing and experimentation. Price \$10—Complete, Prepaid ARTURO COMPANY
New York City





ACCESSORIES CO., Battimore, Md.

Runs on Kerosene
Alcohol or Gas Anywhere
A most remarkable invention. No
electricity, wires or springs. 1918 Improved patented Models. Runs 8 hours
for a most remarkable invention. No
electricity, wires or springs. 1918 Improved patented Models. Runs 8 hours
for a most remarkable invention. No
electricity of the second remarkable
satisfaction. Ideal for the sixte Ad
proved success. 4th season. Increase
your efficiency. Every home and office
should have one. The Wonder Fan.
Two Models. Three Sizes.

BE WELL.

KEEP COOL.
Lake Breerc Motor, 559 W. Montoe SI., Chicage

BIG PROFITS FOR YOU IN BATTERY CHARGING Owners of HB 500 watt battery chargers are clearing \$40 to \$60 a month extra profit.

So can you. \$18 Puts This Money.

Maker in Your Garage. Balance in 9 monthly payments of \$20 each. Write for full particulars or send \$15 with this ad for trial order. Under absolute money-back guarantee, you run no risk.

HOBART RROS. CO. Box 8-F. Troy. Ohio. HOBART BROS. CO., Box 8-E Troy, Obio



# **CHEMISTS**

Reagent Bottles (G. S.) each.
Evaporating Dishes (2 oz.) each
Florence Flasks (8 oz.) each
Soales, Professional We colicit your PATRONAGE. We have the QUALITY.
We colicit your PATRONAGE. We have the QUALITY.
We guarantee the SERVICE.
EXPERIMENTAL CHEMICAL AND RESEARCH
LABORATORIES

183 West 10th Street, New York

Learn Watchwork, Jewelrywork and Engraving. A fine trade commanding a good sal-ary, and your services are always in demand. Address HOROLOGICAL Department. Bradley Institute, Peoria, Ill., for our latest catalog









# DUCK'S BIG 300 pp. ELECTRICAL and WIRELESS CATALOG

Mailed upon receipt of 8c in stamps or coin which may be deducted on first dollar purchase. Catalog contains 160 pages of wireless instruments and 140 pages of electrical supplies. No higger or hetter values are obtainable elsewhere. We have a complete stock of everything listed in this catalog. Wireless orders promptly filled.

THE WILLIAM B. OUCK CO. 230-232 Superior St. Toledo, Ohio

You benefit by mentioning the "Electrical Experimenter" when writing to advertisers.



# 35 MILES PER HOUR







SHORTHAND Simplified SHORTHAND Simplifted
Learn Easily at Home
Practical K. I. Shorthand; quickly
learned. You attain speed easily.
Great saving in time and expense.
Guarantee and 30 days' trial given.
Home study Many endorsements.
Used in Government service, in corporations, schools, professional and
business offices, private use, etc.
Brochure and opedeme leason Free.
Brochure and opedeme leason Free.
Talk as fast as you like.
KING INSTITUTE, ED-300.
K, i. Shorthand.

SAVE 25% to 60%
on slightly need
GRAFLEX - KODAKS
Cameras and Lenses of overy description.
Bqual to new. Save money. Write now for
Free Bargain Book and Catalog
lasting bundreds of money - saving bargaine in
eligibily used and new cameras and aupplies. All
associated on the description of the second of the same bear in the photographic basis
with ne. We have been in the photographic basis over 16 years. Write Now.

CENTRAL CAMERA CO., Dept. 178, 124 So. Wabash Avo., Chicago

# Convert Your Bicycle Into a Motor-Cycle



We sell you the motor complete or furnish you with the finished parts from which you can build the motor yourself with few tools. We send you the printed instructions with bine prints of the drawings for \$.25 or full particulars for 3-cent stamp.

STEFFEY MFG. CO., 5025 Brown St., Phila., Pa.

MOTORCYCLES

and BICYCLES at cut prices, Singles and twins \$25 to \$100. We Motorcy cle Tries \$3. Best Automobile Tires \$3. Best Motorcycle Belte \$5. Carburders \$6. Spark colls \$6. Second.

Deninger, The Price Cutter, Rochester. New York



TYPEWRITERS

ALL MAKES. SAVE \$25 TO \$50 on rebuilt by the well-known "Young Process." Sold for low cash-installment or rented. Rental applies on purohase price. Write for full details and guarantee. Free trial. Young Typewriter Co., Oept. 654, Chicago

would moreover result if the positions of the two sine curves were not changed while their maxima values were changed. Fig. 6 shows the effect of simply changing the maximum value of only one of the component sine curves. The resultant curve in this case should be compared with Fig. 3. The horizontal displacement of the component curves is the same in both these figures.

Another important feature to be noted in comparing the resultant curves in Figs. 3, 4, 5 and 6 is that in passing from O to X one would arrive at the crest of the re-sultant curves, before arriving at the lower humps. This is perhaps best noted in Figs. 5 and 6, the feature of similarity or symmetry may be clearly emphasized by imagining the lobe C slid along the horizontal datum line OX until its base coincides with the base of lobe A. Both lobes will then coincide in every respect.

A very different condition is shown in Fig. 7. The resultant curve is here obtained by adding two sine curves, one of which has two times the frequency of the other, and different amplitude as indicated. It may be noted in this figure that if the negative B lobe is turned into position C and then slid along until its base coincides and then slid along until its base coincides with the base of the A lobe, the two lobes do not coincide in any respect. The same is true of the curve in Fig. 8, which shows the curve resulting from adding together two sine curves, one of which has four times the frequency of the other.

Curves resulting from the addition of sine curves whose frequencies are even multiples of the resultant curves are not symmetrical.

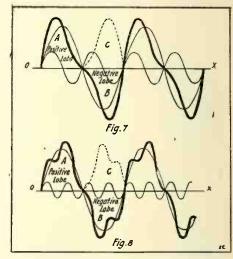
If then any alternating pressure or current curve obtained by experiment, is symmetrical as regards its positive and negametrical as regards its positive and negative lobes, it is made up of sine-curve components whose frequencies are odd multiples of the fundamental frequency. Nearly all pressure and current waves found in practise, produced by electromagnetic induction, are symmetrical curves, and the statement is sometimes made that such curves or waves consist of the fundamental and its odd harmonics.

One practical method of determining a number of the harmonic curves or component sine waves composing any given resultant wave or curve, is by use of a frequency meter. One form of frequency meter, the vibrating reed form, is illustrated by Fig. 9. In this instrument a number of small elastic or springy metallic strips or reeds, 1, 2, 3, 4, etc., are carefully calibrated by filing or scraping them and all rigidly fastened to the same metal base, B having attached to it an iron tongue T. B having attached to it an iron tongue T that extends over the poles of an electromagnet, M. If an alternating current is allowed to pass around the electro-magnet the iron tongue and metal base will vibrate with the same frequency as that of the alternating current. The particular reed that has the same natural frequency as that of has the same natural frequency as that of the alternating current, will vibrate with considerable amplitude; thus indicating, if the reeds are each marked, the frequency of the alternating current. Reed No. 7 is shown vibrating in the figure. If the frequency meter described has a large number of reeds arranged to cover a large range of vibration frequencies, a reed having a natural period of three times the fundamental will respond if the third harmonic is present in the resultant wave. The fifth, seventh, ninth, etc., harmonics might also be indicated by a properly designed frequency meter, provided they were present in the resultant curve. While a number of the harmonics might be ina number of the harmonics might be indicated by the meter, their amplitudes could not be measured, nor could their relative

phase positions be indicated, altho the relative amplitude of vibration of the reeds might in a measure indicate the comparative amplitudes of the indicated harmonics.

tive amplitudes of the indicated harmonics. In general the fundamental principles mentioned in the foregoing discussion apply in both music and in wireless transmission. If Figs. 3 and 5 represent two musical notes, each having the same pitch, that is the same wave length or frequency, the two notes will have very different quality. The note A on a piano may be readily distinguished from the A of a violin. The two notes may have the same frequency or pitch, but are made up of a different arrangement of sine waves. Likewise two wireless stations might send out waves havwireless stations might send out waves having the same wave length or frequency, yet one might readily be distinguished from the other because of the difference in

The component sine curves making up resultant alternating or wireless waves are commonly alluded to as harmonics. The following table shows at a glance the frequencies and the wave lengths of the (upper) odd and even harmonics, from 1 to 15 inclusive.



Demonstrating the Peculiar Shape of the "Resultant" Curve Obtained by Adding Together Two Sine Curves, One of Which Has Four Times the Frequency of the Other.

f denotes the frequency of the resultant curve, in cycles per second.

λ denotes the wave length of the resultant curve.

#### UPPER HARMONICS

Odd Harmonics	Even Harmonics	Frequency of Harmonic	Wave length of Harmonic
1	2	$ \begin{array}{c} f_h = 1f \\ = 2f \\ = 3f \end{array} $	$\begin{array}{c} \lambda_h = 1\lambda \\ = 1/2\lambda \\ = 1/3\lambda \end{array}$
5	4	=4 <i>f</i> =5 <i>f</i>	$=1/4\lambda$ =1/5 $\lambda$
7	6	=6f =7f =8f	$= \frac{1}{6\lambda}$ $= \frac{1}{7\lambda}$ $= \frac{1}{8\lambda}$
9	10	=9f =10f	$=\frac{1}{9}\lambda$ = $\frac{1}{10}\lambda$
11	12	=11f =12f =13f	$=1/11\lambda$ =1/12\lambda =1/13\lambda
15	14	=14f =15f	$=\frac{1}{14\lambda}$ $=\frac{1}{15\lambda}$

The table gives the harmonics up to the The table gives the harmonics up to the 15th for higher frequency components only; for lower frequency components the student may construct a table himself, similar to that here given, excepting that each successive harmonic has a lower frequency, but a higher wave length. Thus the 4th lower harmonic has a frequency of 4f and a wave length of  $4\lambda$ , etc. Those who are interested in this important subject should read the first article, which appeared in the May. 1918, issue. May, 1918, issue.

# How I Improved My Memory In One Evening

The Amazing Experience of Victor Jones

"Of course I place you! Mr. Addison Sims of Seattle.

"If I remember correctly—and I do remember correctly—Mr. Burroughs, the lumberman, introduced me to you at the luncheon of the Seattle Rotary Club three years ago in May. This is a pleasure indeed! I haven't laid eyes on you since that day. How is the grain business? And how did that amalgamation work out?"

The assurance of this speaker—in the crowded corridor of the Hotel McAlpin—compelled me to turn and look at him, though I must say it is not my usual habit to "listen in" even in a hotel lobby.

"He is David M. Roth, the most famous memory expert in the United States," said my friend Kennedy, answering my question before I could get it out. "He will show you a lot more wonderful things than that, before the evening is over."

And he did.

As we went into the banquet room the toastmaster was introducing a long line of the guests to Mr. Roth. I got in liue and when it came my turn, Mr. Roth asked, "What are your initials, Mr. Jones, and your business connection and telephone number?" Why he asked this, I learned later, when he picked out from the crowd the 60 men he had met two hours before and called each by name without a mistake. What is more, he named each man's business and telephone number, for good measure.

I won't tell you all the other amazing things this man did except to tell how he called back, without a minute's hesitation, long lists of numbers, bank clearings, prices, lot numbers, parcel post rates and anything else the guests gave him in rapid order.

When I met Mr. Roth again—which you may be sure I did the first chance I got—he rather bowled me over by saying, in his quiet, modest way:

"There is nothing miraculous about my remembering anything I want to remember, whether it be names, faces, figures, facts or something I have read in a magnagine.

"You can do this just as easily as I do.

Anyone with an average mind can learn quickly to do exactly the same things which seem so miraculous when I do them.

"My own memory," continued Mr. Roth, "was originally very faulty. Yes it was—a really poor memory. On meeting a man I would lose his name in thirty seconds, while now there are probably 10,000 men and women in the United States, many

of whom I have met but once, whose names I can call instantly on meeting them."

"That is all right for you, Mr. Roth," I interrupted, "you have given years to it. But how about me?"

"Mr. Jones," he replied, "I can teach you the secret of a good memory in one evening. This is not a guess, because I have done it with thousands of pupils. In the first of seven simple lessons which I have prepared for home study, I show you the basic principle of my whole system and you will find it—not hard work as you might fear—but just like playing a fascinating game. I will prove it to you."

He didn't have to prove it. His Course did: I got it the very next day from his publishers, the Independent Corporation.

When I tackled the first lesson. I suppose I was the most surprised man in forty-eight states to find that I had learned—in about one hour—how to remember a list of one hundred words so that I could call them off forward and back without a single mistake.

That first lesson stuck. And so did the other six.

Read this letter from C. Louis Allen, who at 32 years is president of a million dollar corporation, the Pyrene Manufacturing Company of New York, makers of the famous fire extinguisher:

"Now that the Roth Memory Course is finished, I want to tell you how much I have enjoyed the study of this most fascinating subject. Usually these courses involve a great deal of drudgery, but this has been nothing but pure pleasure all the way through. I have derived much benefit from taking the course of instructions and feel that I shall continue to strengthen my memory. That is the best part of it. I shall be glad of an opportunity to recommend your work to my friends."

Mr. Allen didn't put it a bit too strong. The Roth Course is priceless! I can absolutely count on my memory now. I can call the name of most any man I have met before—and I am getting better all the time. I can remember any figures I wish to remember. Telephone numbers come to mind instantly, once I have filed them by Mr. Roth's easy method. Street addresses are just as easy.

The old fear of forgetting (you know what that is) has vanished. I used to be "scared stiff" on my feet—because I wasn't sure. I couldn't remember what I wanted to say

Now I am sure of myself, and confident. and "easy as an old shoe" when I get on my feet at the club, or at a banquet. or in a business meeting, or in any social gathering.

Perhaps the most enjoyable part of it all is that I have become a good conversationalist—and I used to be as silent as a sphinx when I got into a crowd of people who knew things.

Now I can call up like a flash of lightning most any fact I want right at the instant I need it most. I used to think a "hair trigger" memory belonged only to the prodigy and genius. Now I see that every man of us has that kind of a memory if he only knows how to make it work right. I tell you it is a wonderful thing, after groping around in the dark for so many years to be able to switch the big searchlight on your mind and see instantly everything you want to remember.

This Roth Course will do wonders in your office.

Since we took it up you never hear anyone in our office say "I guess" or "I think it was about so much" or "I forget that right now" or "I can't remember" or "I must look up his name." Now they are right there with the answer—like a shot.

Have you ever heard of "Multigraph" Smith? Real name H. Q. Smith, Division Manager of the Multigraph Sales Company, Ltd., in Montreal. Here is just a bit from a letter of his that I saw last week:

"Here is the whole thing in a nutshell: Mr. Roth has a most remarkable Memory Course. It is simple, and easy as falling off a log. Yet with one hour a day of practice, anyone—I don't care who he is—can improve his Memory 100% in a week and 1,000% in six months."

My advice to you is don't wait another minute. Send to Independent Corporation for Mr. Roth's amazing course and see what a wonderful memory you have got. Your dividends in increased earning power will be enormous.

VICTOR JONES

### Send No Money

So confident is the Independent Corporation, the publishers of the Roth Memory Course, that once you have an opportunity to see in your own home how easy it is to double, yes, triple your memory power in a few short hours, that they are willing to send the course on free examination.

Don't send any money. Merely mail the coupon or write a letter and the complete course will be sent, all charges prepaid, at once. If you are not entirely satisfied send it back any time within five days after you receive it and you will owe nothing.

On the other hand, if you are as pleased as are the thousands of other men and women who have used the course send only \$5 in full payment. You take no risk and you have everything to gain, so mail the coupon now before this remarkable offer is withdrawn.

FREE EXAMINATION COUPON

# Independent Corporation

Division of Business Education, 119 West 40th St., New York
Publishers of The Independent (and Harper's Weekly)

Please send me the Roth Memory Course of seven lessons. I will either remail the course to you within five days after its receipt or send you \$5.

Name	
Address	
	E. E. 88

# HOW THREE NEW YORK SUB-WAYS MEET AND PASS ONE ANOTHER

(Continued from page 226) paying a new fare, you could then proceed to Long Island City, or to any intermediate stop. As aforementioned, this route extends downtown along Broadway to Brooklyn, via the Battery, and also has a by-pass route to Brooklyn via Canal Street. There are thus three distinct track levels at "Times Square," if we include the surface car or troller everage while three distinct.

raimes Square," if we include the surface car or trolley system, while three distinct and important arteries of traffic congregate at this point as becomes evident.

The new 7th Avenue subway tracks which are four in number, two for local trains and two for express trains, join the old subway rails near 45th Street. The present four-track subway tunnels running present four-track subway tunnels running

# **Automatic Repeating Rifle**



This is a regular size automatic revolver. Shoots B. B. shots obtainable anywhere, same as other rifles and guns. Repeats 20 times with one loading. Handsomely finished in gun metal. No caps or load necessary, as it works with a spring and shoots with rapidity and accuracy. Simply load with 20 B. B. shot, then press the trigger. Nothing to explode — absolutely harmless and safe. Remember, it is not a mere toy, but the same size and shape as a REGULAR AUTOMATIC. Sent complete with a round of whot for ONLY 250 postraid.

JOHNEON SMITH & CO... Dept 930. 54 W. Lake St., Chicago

JOHNSON SMITH 8 CO.. Dept 930. De T.

# ROPE SPLICING

Useful Knots, Hitches, Splices, etc. How Different Knots Are Made and What They Are Used For INDISPENSABLE TO EVERY MECHANIC AND RICCER A most practical handbook giv-



64 The Baby 97 Double Action Revolver Hammeriess
A Mandaeme and Most Effective Weapon. Measures But 4%, Inches Long. Tekes Regular, 22 Calibre Cartridges \$350° planer labs to be a month of the country of the company of the country of the company of the country of the country



ounces. The prior of the Baby Revolute is only \$3,50, each by mail, p. pd. to any address.

HNSON SMITH & CO., Dopt. 930 54 W. Laka St., CHICAGO



along 42nd Street between "Times Square" and the "Grand Central" terminal, will undoubtedly take care of the heavy crosstraffic between the two systems.

Reverting once more to the old subway system, which extends northward in the lower part of Manhattan along 4th Avenue, this will be operated as previously and will be extended by the Interboro Rapid Transit Company so as to proceed from the "Grand Central" terminal northward along Lexington Avenue, cross under the Harlem River ton Avenue, cross under the Harlem River at 120th Street and from this point it will branch out underground along Mott Avenue, via subway to 157th Street, from which nue, via subway to 157th Street, from which point it will operate as an elevated line along Jerome Avenue to Woodlawn Road. After crossing under the Harlem River, this subway route will have a second branch extending eastward to 147th Street and Southern Boulevard and from here it will run via subway along Southern Boulevard and eventually change to an elevated line at Bancroft street. From here it will operate as an "elevated" along Westchester Avenue to the Eastern Boulevard. The new Interboro subway plans call for the new Interboro subway plans call for the extension of the present "Bronx Park" division, via elevated road, northward to 241st Street.

# THE DESIGN AND USE OF THE WAVE-METER.

(Continued from page 249)

the current thru the buzzer coils, charges up the condenser C of the wave-meter, which in turn discharges thru the inductance L, producing radio frequency oscillations in the circuit CL. These in turn are broken up into a group frequency depending on the pitch of the buzzer. Another oscillating circuit brought into inductive relation with the wave-meter will pick up energy as explained in several places thruout this article. the condenser C of the wave-meter, which

#### VII. Measurement of Mutual Inductance

Figure 8 shows the method used in measuring the mutual inductance between two coils such as the two coils of a variometer or loose coupler.

A known capacity C, is connected in shunt with the two inductances L<sub>1</sub> and L<sub>2</sub> which are connected in series with each other. A double-pole, double-throw switch is connected in circuit as shown so as to reverse the current in coil L. When the switch is thrown to the side A, current flows thru the two inductances in the same direction, thus causing the fluxes to be in the same direction or aid. In this position the two coils are said to be aiding.

When the switch is thrown to side O, current passes thru the coils in opposite directions, causing their fluxes to oppose each other. In this position the coils are said to be opposing. If now a wave-meter is brought near to the coils the wave-length of the circuit can be measured in each posiof the circuit can be measured in each posi-tion of the switch. Then knowing the value of the capacity and the wave-length it responds to in each position of the switch, the value  $L_a$  and  $L_o$  can be computed.

For  $L_a = L_1 + L_2 + 2M$   $L_o = L_1 + L_2 - 2M$ 

 $L_{a} - L_{o} = 4M$ or  $M = \frac{L_{a} - L_{o}}{L_{a} - L_{o}}$ 

where we see that the state of the state of

L. = inductance with the two coils aiding

L<sub>0</sub> = inductance with the two coils alding
L<sub>0</sub> = inductance with coils opposing
L<sub>1</sub> and L<sub>2</sub> = self inductances of two coils
All values in cms.

Now measuring the mutual inductance for various positions of the coils with respect to one another, as for instance, the angle of displacement between the two coils of the variometer or the distance one coil is inside another, in the case of the loose coupler, we can plot a curve of mutual inductance against coil position. ductance against coil position.

# VIII. Measurement of the Coefficient of Coupling

The measurement of coupling is a very important measurement in Radio Engineering, for upon it depends the sharpness of syntony of transmitters and receivers. Coupling is usually exprest in per cent, all over 20% being considered tight coupling and all below 20% being considered loose

and all below 20% being considered 100se coupling.

In order to measure coupling, the following procedure is followed: The circuit is connected as in Fig. 8, and the mutual inductance (M) measured. Then the self-inductance of the coils is measured as explained under III, and from this data the coupling is found by substituting in the formula:

$$K = \frac{M}{\sqrt{L_1 L_2}} \times 100$$

where K = per cent coupling M = mutual inductance in cms.  $L_1$  and  $L_2 = \text{self-inductance of two coils in cms.}$ A curve can be plotted in this case also, showing the per cent coupling against the position of the coils.

IX. Measurement

# IX. Measurement of the Distributed Ca-pacity and Natural Period of Inductance Coils

Any coil has a certain amount of distributed capacity between turns, and this quantity combined with its self-inductance causes the coil to respond to some wave-length which is known as its natural period. receiving set having a coil therein that has a natural period within the range of the receiver is very inefficient, because at some wave-length the coil is going to oscillate at its own natural period, and weaken the received signals considerably by absorbing energy in order to keep itself in a state of oscillation. The same holds true to a lesser degree with the transmiting helix, and for this reason helices usually have only enough turns to give the required inductance, while receiver inductances are split up into sections by means of end-turn switches or "dead-end" breaks.

The accompanying figure 9, delineates the method of measuring the natural period of a coil. The wave-meter is excited by a buzzer and inductively coupled to the coil under measurement which has a unilateral connection of the telephones and detector.
As the condenser of the wave-meter is moved across the scale, a sharply defined point will be found that gives a loud signal in the telephones. This is the natural period of the coil.

Knowing the colf industry and the co

Knowing the self-inductance and natural period of a coil the distributed capacity is calculated from the wave-length formula.

This method of measuring distributed capacity is not strictly accurate but is good enough for most practical purposes.

Conclusions

This concludes our series of articles on

This concludes our series of articles on the wave-meter, and the author hopes he has duly imprest upon the reader the wide range and variety of usages to which a wave-meter can be put in practice. In fact it can be easily seen that a wave-meter is well-nigh indispensable in a Radio laboratory and with this one simple meter. tory and with this one simple meter, practically every important measurement used in Radio Engineering can be made.

(Conclusion)

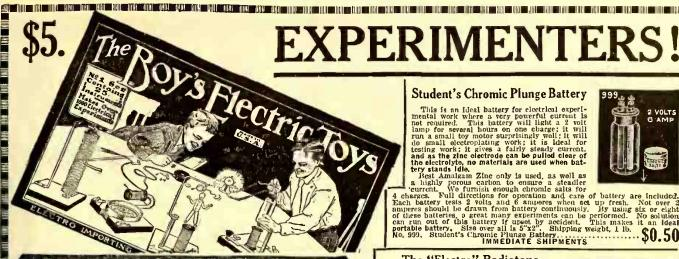
# ACTIVE SERVICE




Dependable for a life time. Made right to write right. Long or short—Red or Black. Abselute accessity to any business man or woman. Unequalled for general writing, billing, rating and manifolding. Made of pure vulcanized rubber with non-corrosive, durable writing point. Lock-Cap prevents leaking. Extra size, 8 in., black only, \$1.50. Your name in gold inlay 35c. FREE: Liberal supply of ink with retail orders. Agents wanted. Good profits.

J. R. ULLRICH & CO., 27 Thames St., New York \$ 1 25

You benefit by mentioning the "Electrical Experimenter" when writing to advertisers,





No. EX2002

THE BOY'S ELECTRIC TOYS" contains enough material TO MAKE AND COMPLETE OVER TWENTY-FIVE DIFFERENT ELECTRICAL APPARATUS without any other tools, except a screw-driver furnished with the outfit. The box contains the following complete instruments and apparatus which are already assembled:

Student's charme already by the statements and apparatus which are already assembled:

contains the following complete instruments and apparatus which are already assembled:

Student's chromic plunge battery, compass-galvanometer, solenoid, telephone receiver, electric lamp. Enough various parts, wire, etc., are furnished to make the following apparatus:

Electromagnet, electric cannon, magnetic pictures, dancing spiral, electric hammer, galvanometer, voltmeter, hook for telephone receiver, condenser, sensitive microphone, short distance wireless telephone, test storage battery, shocking coil, complete telegraph set, electric riveting machine, electric buzzer, dancing fishes, singing telephone, mysterious dancing man, electric buzzer, dancing fishes, singing telephone, mysterious dancing man, electric butterfly, thermo electric motor, visual telegraph, etc., etc.

This does not by any means exhaust the list, but a great many more apparatus can be built actually and effectually.

With the instruction book which we furnish, one hundred experiments that can be made with this outfit are listed, nearly all of these being illustrated with superb illustrations. No other materials, goods or supplies are necessary to perform any of the one hundred experiments or to make any of the 25 apparatus. Everything can be constructed and accomplished by means of this outfit two hands, and a screw-driver.

The outfit contains 114 separate pieces of material and 24 pieces of finished articles ready to use at once.

Among the finished material the following parts are included: Chromic salts for battery, lamp socket, bottle of mercury, core wire (two different lengths), a bottle of iron fillings, three spools of wire, carbons, a quantity of machine screws, fiexible cord, two wood bases, glass plate, paraffine paper, binding posts, screw-driver, etc., etc. The instruction book is so clear that anyone can make the apparatus without trouble, and besides a section of the instruction book is taken up with the fundamentals of electricity to acquaint the layman with all important facts in electricity in a sinple manner.

The

ELECTRO IMPORTING CO., 231 Fulton St. NEW YORK

### Student's Chromic Plunge Battery

This is an ideal battery for electrical experimental work where a very powerful current is not required. This battery will light a 2 voit lamp for several hours on one ebarge; it will run a small toy motor surprisingly well; it will do small electroplating work; it is ideal for testing work; it gives a fairly steady current, and as the zinc electrode can be pulled clear of the electrolyte, no materials are used when battery stands idle.

Best Amalgam Zinc only is used, as well as a highly porous carbon to ensure a steadler current. We furnish enough chromic salts for 2 charges. Full directions for operation and care of battery was a charged and a state of the seven continuously. By using six or eight of these batteries, o great many experiments can be performed. No solution can run out of this battery if urget by accident. This makes it an ideal portable battery. Size over all is 5°22. Shipping weight, I ib.

10.50



The "Electro" Radiotone
HIGH FREQUENCY SILENT TEST
BUZZER

This instrument gives a wonderful high pitched MUSICAL NOTE in the receivers, impossible to obtain with the ordinary test buzzer. The RADIOTONE is built along entirely new lines; it is NOT an ordinary buzzer, reconstructed in some manner. The RADIOTONE bas a single fine steel reed vibrating at a remarkably high speed, adjusted to fits most efficient frequency at the factory. Hard silver contacts are red with the receiver of the receiver of the red with the receiver of the red with the receiver of the red with the radiotone, a give learner's set is had. Two or more such sots in series with thord no end of pleasure for intercommunication work. Shipping Weight 1 the gather of the red with the red with the red with the red and any telephone, a give learner's set is had. Two or more such sots in series with thord no end of pleasure for intercommunication work. Shipping Weight 1 the gather with the red with the re



### The "Electro" Telegraph



### The "Electro" Codophone (Patents Pending)

What this remarkable Instrument is and does.



"The Livest Catalog in America"

Our big, new electrical evelopedia No. 19 is waiting for you. Positively the most complete Wireless and electrical catalog in print today. 228 Big Pages, 600 filtustrations, 500 instruments and apparatus, etc. Big "Treatise on Wireless Telegraphy." 20 FREE coupons for our 160-page FREE Wireless Course in 20 lessons. FREE Cyclopedia No. 19 measures 7x5½". Weight ½ lb. Beautiful stiff covers.



ELECTRO IMPORTING COMPANY


STATE .....

231 Fulton St., New York City
I enclose herewith 6 cents in stamps or coin for which please send me Your latest Cyclopedia Catalog No. 19 as described.

NAME	
ADDRESS	

E. E. 8-18





# Laboratory Chemistry

By Richard B. Moore, Instructor in Chemistry, University of Missouri. Contains 195 pages, Printed on highly finished book paper.

Handsome stiff cloth cover.

FREE with a year's subscription.

Add postage for 1 lb.

### Experimental **Electricity Course**

This masterpiece contains 160 pages, 400 illustrations. Size of book 5"x9". Printed on extra thin paper, so book can be slipped into pocket. Handsome stiff cloth cover.

FREE with a year's subscription.
Add 5c for postage

## Wireless Course

The most compre-hensive Wireless Course ever printed. Contains 160 pages, 350 illustrations. Size of book 6½"x9". Very fine flexible linen cover.

FREE with a year's subscription.
Add 5c for postage

# **Read This** Remarkable Offer

It may be withdrawn at any time, due to the tremendous cost of paper, which IS JUST DOUBLE WHAT IT WAS ONE YEAR AGO. We only have a limited supply of these fine books on hand; after they are gone we cannot reprint the books until conditions become normal THIS MAY BE TWO YEARS OR MORE. Now is your chance. The publishers of this journal have earned an enviable reputation of giving more than 100 cents' worth for each dollar spent with them. Profit by this liberal opportunity NOW; it may never be made again.

Subscribe to the ELECTRICAL EXPERIMENTER for one year, at the regular subscription price of \$1.50 per year (Canada, foreign and N. Y. C. \$2.00) and we will send you FREE any one of the above books. If you subscribe for two years, TWO BOOKS WILL BE GIVEN FREE. All THREE BOOKS will be sent FREE with a three-year subscription. If you are a subscriber at present, take advantage of this wonderful opportunity anyway. If you do, we will extend your present subscription from its expiration date.

This Offer Limited. Act Now.

EXPERIMENTER PUBLISHING CO., 223 FULTON STREET NEW YORK CITY

12

Please enter
my subscription
to the ELECTRICAL EXPERIMENTER for the
term of ...year ....
for which I enclose heremith "Experiments of the series of th

8-18 Gentlemen: 📏



YOU will find many remarkable opportunities and real bargains in these columns. It will pay you to read and investigate the offerings made every mouth by reliable firms and dealers all over the country. No matter what you may be seeking, whether supplies, automobile accessories, the opportunity to make money, or anything else, you will find listed here, the lest and most attractive specials of the month.

Advertisements in this section six cents a word for each insertion. No advertisement for less than 60c accepted.

Name and address must be included at the above rate. Cash should accompany all classified advertisements unless placed by an accredited advertising agency.

advertising agency.

Ten per cent, discount for 6 issues, 20 per cent discount for 12 issues from above rate.

Objectionable or misleading advertisements not accepted.

Advertisements for the September issue should reach us not later than July 22.

OVER 100,000 CIRCULATION GUARANTEED, A. B. C. AUDIT EXPERIMENTER PUBLISHING CO., INC., 233 Fulton Street, New York, N. Y.

יינדו בארגע הענט היינדו Automobile Accessories

Fords Can Burn Half Coal Oil, or cheapest gasoline, using our 1918 carburetor; 34 miles per gallon guaranteed. Easy starting. Great power increase. Attach it yourself. Big profit selling for us. Thirty days trial. Money back guarantee. Styles to fit any automobile. Airfriction Carburetor Company, 270 Madison Street, Dayton, Ohio.

Aeronautics

Aerial Age, America's leading illustrated weekly, presents the latest developments in aeronautics throughout the world. Up to the minute technical information concerning aerongines, aeroplanes, accessories and patents. Complete model, news and instruction. Trial subscription six months, twenty-six issues, one dollar. Sample copy 10c. Aerial Age, 280 Madison Ave, New York City, N. Y.

MEN—Learn Aviation Mechanics & Aeroplane Construction. Shop and Field experience. Government needs you. Write today. Moler Aviation School, 105 S. Wells Street, Chicago, Ill.

Agents Wanted

Insyde Tyres, inner armor for automobile tires, double mileage and prevent punctures and blowouts. Quickly applied. Cost little. Demand tremendous. Profits unlimited. Details free. American Automobile Accessories Co., Dept. 54, Cincinnati, O.

Cincinnati, O.

Profit of \$27.50 can be made on our \$2.50 Premier Transfer Outfit, applying letters and flag emblems to automobiles, windows, trunks, bags, etc. Demand unlimited. A positive money maker. Auto Monogram Supply Co., 83 Niagara Bldg., Newark, N. J.

Prize Contest—Selling Liscien apparatus, chemicals, minerals, during vacation. Particulars for stamp. Appel, Mathews Ave., Knoxville, Pittsburgh, Pa.

Automobile lettering yields big profits. New method. Easy, pleasant, fascinating spare time employment. Miller Sales Company, Dept. X, Lexington, Kentucky.

Exclusive county rights. Sell Tankii; modern auto fuel; profitable; guaranteed. Tankii Co., Cleveland, Ohio.

Electrical Supplies and Appliances

Lamps That Stop Pain Quicker than Narcotics

Heal Ulcers, Improve Circulation. 10 day
trial offer and free booklet. Dept. 3, Magic Pain
Relieving Lamp Co., 546 Garfield Ave., Chicago. Electrical Tattooing Machines \$3, \$5 and \$7.00. Catalogue free. Prof. Jack Temke, 517 Central Ave., Cincinnati, Ohio.

Ave., Cincinnati, Ohio.

Vacuum Research is attracting the live experimenter. Tubes, pumps, etc.. made to order. Pump in June Experimenter \$1.50. E. Kurth, 16 South West, Princeton, N. J.

"Hot-point Domestic Electric Irons \$4.50 Prepaid. Dealers price \$5 to \$5.50. Your last opportunity at \$4.50. Over 3.000.000 in use! With Cord and Plug, "Hot-Point," cool handle, attached stand, thumb rest, and hinged cord protector. Absolutely guaranteed. Order now! Ask for illustrated folder. Baer Electric Company, Van Wert, Ohio.

Batteries and Flashlights Best made Conversions.

Batteries and Flashlights—Best made. Copy of Morse code and catalog free. Colonial Company, Woodhaven, N. Y.

pany, Woodhaven, N. Y.

A Bargain, New Robbins & Meyers Motors. One-tenth H.P., 110 volts, 8,000 R.P.M. Universal. Not a toy, \$0.00 each. Doubleday-Hill Electric Company, Pittsburgh, Pa.

Amateurs, Attention!!!

We have on hand a small quantity of slightly damaged pure Bakelite bases. Bases are new, except slightly imperfect at one side, edgewise. Size 5½x7¾x¾ inch thick. Each 50c. Size 4½x4¾x¼ inch thick. Each 50c. Send sufficient amount for postage. Electro Importing Co., 231 Fulton St., N. Y. C.

THE DESCRIPTION OF THE DESCRIPTION OF THE PROPERTY OF THE PROP Business Opportunities

Make Die-Castings. Sketch, Sample, Booklet and Proposition 12c. R. Byrd, Box 227, Erie, Pa. \$30 a Week—Easy money home evenings. Free booklet explains. Send stamp. Alec Scott, Cohoes, N. Y.

booklet which we have prepared for prospective advertisers of America": A little story of RESULTS, told by the advertisers themselves—not talk business for the Progressive Americane accepted in reading this business for the story of the little booklet which we have prepared for prospective with the work what they want and who have the money to buy it. Write for particulars and rates today. Douglas Wakefield Coutlee, 225 West 30th Street, New York.

Mr. Business-Man—Your advertisement here will be read by over 100,000 live prospects. The "Opportunity Ad-lets" of the Sporks.

Books

To Get Better Pictures: Read the Amateur Photographer's Weekly; illustrated; weekly prize competitions; print criticisms; many unique features; \$1.50 per year; three months' trial subscription 25c. Abel Publishing Company, 401 Caxton Bldg., Cleveland, Ohio.

Read "A Man's Secret," 25c. Paul Duff, 2713
Mozart, Chicago.

What Freezy Descriptions of Carton States of Carton Bldg., Cleveland, Ohio.

What Every Draughtsman Should Know. Very useful booklet. Price only ten cents. Wack Booklet Co., 1943 Patten St., Philadelphia, Pa.

Learn the scientific way of playing cards. Write for free particulars. Detroit Book Co. Box 50, Detroit, Mich.

A Binder for The Electrical Experimenter will preserve your copies for all time. Price, 50c. Postage on 3 lbs. is extra. Send for one today. Experimenter Publishing Co., 233 Fulton Street, New York City.

New York City.

Fire Sale of Slightly Damaged Books. Due to fre in our stock rooms, a great many of our books were water stained, but not otherwise damaged. Rather than dispose of them to dealers we prefer to give our readers the benefit. Look at this list! Our celebrated Wireless Course, 160 pages, 400 illustrations; Experimental Electricity Course, 160 pages, 350 illustrations; How to Make Wireless Sending Instruments. These three books for \$1.00 prepaid. Regular Selling price of these three books is \$2.50. We guarantee you will be satisfied. Experimenter Publishing Co., Inc., 233 Fulton St., New York City.

City.

Old E. E. Back Numbers: We have some valuable old E. E. back numbers on hand as follows: 1915—Jan., March, April. June, July, Aug., Sept., Oct., Nov., Dec., price each 35c. 1916—Jan., Feb., March, May, June, August. Sept., Oct., Nov., Dec., price each 35c. 1917—Jan., Feb., March, Apr., May, June, July, each 35c, Aug., Sept., Oct., Nov., Dec., each 20c. 1918—Jan., Feb. Mar., Apr., each 20c; May, June, July, each 15c. We can fill orders at once upon receipt of your remittance, and if you have not these numbers already now is your chance to get them, as they probably will be snapped up very quickly. Experimenter Publishing Co., 233 Fulton St., New York City.

Auctions

Auctioneers make from \$10 to \$15 a day. Free catalog. Missouri Auction School, Kansas City.

For Advertisers

"Quick-Action Advertising—How it is Building Business for the Progressive Advertisers of America"; A little story of RESULTS, told by the advertisers themselves—not the publisher. You will be interested in reading this little booklet which we have prepared for prospective advertisers, a copy of which will be gladly mailed to you upon request. It tells you how to talk business with 1,000,000 intelligent, interested and responsive Americans every monthmen who know what they want and who have the money to buy it. Write for particulars and rates—today. Douglas Wakefield Coutlee, 225 West 39th St., New York.

Cameras

Sale—Cameras. All makes, all sizes; new and second hand. Jacob Feigenhaum, 105 Ridge St., New York City.

Chemicals

Chemicals

Perform all the Chemical Experiments in this magazine with our wonderful chemical outfits. We handle complete lines of apparatus, chemicals, and minerals. All sizes and prices. Particulars free. Liscien Institute Mathews Ave., Knoxville, Pittsburgh, Pa.

Prepaid 80 Different Chemicals \$4-Mercury, Sodium, Iodide, Magnesium, Aluminum, Uranyl-Chloride, Silver Nitrate, Mercuric-Oxide, Zinc Dust, Iodoform, Manganese Dioxide, Calcium Sulphide, Hydrochloric, Oxalic and Acetic Acids, together with 65 others. All are contained in glass bottles. Generous quantities of each. We do this to advertise the purest chemicals manufactured. Full list sent free upon request. Sent prepaid to any address in the world, \$4 complete. C. O. D. terms accepted. The Swimmer Chemical Co., 1849 Park Place, Brooklyn, N. Y.

EXPERIMENTERS! Send 25c for new list of chemical experiments—BLUEPRINTED—circular of other new things in chemistry. Royal Publishing Co., Box 1054, St. John, N. B., Canada.

Experimenters! Mystifying, Instructive! Outfit of Chemicals for fifteen cents, coin. Carroll Whittery, 714 Viutton St., E. Waterloo, Iowa.

Help Wanted

Wanted Immediately—U. S. Government wants thousands, men—women, 18 or over for war positions. Easy clerical work. \$100 month. List positions open free. Write immediately. Franklin Institute, Dept. S26, Rochester, N. Y. Men Wanted to make Toy Soldiers and other Toys. See our advertisement on page 281. Toy Soldier Mfg. Co., 32 Union Square, N. Y.

Letter Specialists

Letters that Land Orders written for \$4.00. Forceful and convincing literature of every description at attractive rates. Criterion Service, Dept. 12, West New York, New Jersey.

Models and Model Supplies

Producers of Results: Inventions developed, Models, Experimental Work, anything special in metal to order, novelties, spinning castings in any material electrical devices, patterns of all kinds, plating, general manufacturing, designing, special tools, punches and dies, stampings. Send drawing or sample. Expert information free. John's Engineering Company, Dept. E, Cleveland, Ohio.

Motion Pictures

Motion Picture Machines bought and sold; bargain lists free. National Equipment Com-pany, Duluth, Minnesota.

You benefit by mentioning the "Electrical Experimenter" when writing to advertisers.

<del>essindras gravitat de l'alla president l'alla l'alla l'alla l'alla l'alla de l'alla d</del>

Patent Attorneys

Your Idea Wanted, Patent Your Invention. I'll help you market it. Send for 4 free books, list of patent buyers, hundreds of ideas wanted, etc. Advice free. Patent advertised free. Richard B. Owen, Patent Lawyer, 130 Owen Bldg., Washington, D. C., or 2278-T Woolworth Bldg., New York.

Patents on Easy Payments. Send model or sketch for Free Search and Certified Registration of Your Invention for Your Protection. Free Book Tells What to Invent and How to Obtain a Patent on Easy Payments. C. C. Hines & Co., 593 Loan & Trust Bldg., Washington, D.

Millions Spent Annually for Ideas! Hundreds now wanted! Patent yours and profit! Write today for free books—tell how to protect yourself, how to invent, ideas wanted, how we help you sell, etc. 212 Patent Dept., American Industries, Inc., Washington, D. C.

Prominent New York business men desirous financing meritorious inventions protected by me. Send me your ideas. Honest advice and "Truth About Patents" free. J. Reaney Kelly, 912-D Woodward Bldg., Washington, D. C. 

#### Phonographs

Build Your Own Phonographs and manufacture them for profit. Drawing instructions, Parts, Price List, Blue Print, etc., complete, sent free upon request. Write today. Associated Phono-graph Co., Dept. E-1, Cincinnati.

Build Your Phonograph. "Perfection" high quality spring and electric Motors, Tone Arms, Reproducers. Wonderful results, big saving. Handsome new catalog free. Indiana Phono-graph Supply, Indianapolis, Ind.

<u>սու անների արդագրում ինչ Հայաստանին ին հարարական հարարական հայարանին հարարական հարարական հարարական հարարական հ</u>ա

#### Song Poems Wanted

Write the Words for a Song. We write music and guarantee publisher's acceptance. Submit poems on war, love or any subject. Chester Music Co., 538 S. Dearborn St., Suite 265, Chi-

ארצו התפונה מונים ומונים Scenery for Hire

Collapsible Scenery for all Plays. Amelia Grain, Philadelphia, Pennsylvania.

Stamps and Coins

Stamps—61 all different, free. Postage 3c.
Mention paper. Quaker Stamp Co., Toledo, Ohio.
500 Finely Mixed United States or Foreign
Stamps, 12c. Philatelic Star, Madison, N. Y.
Stamps—12 different from warring nations, 10c. 10 different foreign coins, 15c; 30 Sweden
Stamps, 10c. Lists free. Toledo Stamp Co.,
Toledo, Ohio.

California Gold Quarter Size, 27c; Half-dollar size, 53c; Dollar size, \$1.10; Large cent, 1820, and catalogue 10c. Norman Shultz, Kings City,

#### או מונונו נוניו נוניו ומונים בעוניו ולבוד אנכורו ועני אינוניו או הווניו אינוניו ואינוי אינוי אינ Telegraphy

Telegraphy—Both MORSE AND WIRELESS; STATION AGENCY, taught quickly. TREMENDOUS DEMAND—greater than supply.
PERMANENT POSITIONS SECURED—BIG
SALARIES. IDEAL WORKING CONDITIONS.
GREAT OPPORTUNITIES FOR ADVANCEMENT. WOMEN OPERATORS also needed.
All expenses low—can earn living while attending. Oldest and largest school—established 44
years. Endorsed by Railway, Western Union
and Marconi officials. Now offering special three
months' Radio course for young men subject to
draft, enabling them to enter Signal Corps—
"PREFERREID SERVICE." Large illustrated
catalogue free. Correspondence courses also.
Write today. ENROLL IMMEDIATELY.
DODGE'S INSTITUTE, Lone St., Valparaiso,
Indiana. 

Tricks, Puzzles and Games

1000 Stage Tricks with 500 illustrations. Catalog 10c. Small Catalog FREE. Hornmann Magic Co., Sta. 6, 670 Eighth Ave., New York.

Tricks, Puzzles, Jokes, Toys, Games, Novelties, Doll and Cane Racks, Plays, Wigs, Stage Supplies, Escapes and Illusions. Large 1917 catalog free. Oaks Magical Co., Dept. 540, Oshkosh, Wis.

# TELEGRAPHIC CONTROLLED CONTROLL Motorcycles

Motorcycles From \$25 Up—New and second-hand. Easy terms, large list to choose from, all makes. Send 4c stamps for Bulletin "A." Peer-less Motorcycle Co., Watertown, Mass.

News Correspondents

Earn \$25 Weekly, spare time, writing for newspapers, magazines. Experience unnecessary; details free. Press Syndicate, 566 St. Louis, Mo. 

Watches

Expert Watch Repairing Reduced Prices. References. Leo Hirsh, Elkhart, Ind.

Miscellaneous

Japanese Aeroperfume; Produce most delightful fragrance. Latest sensation, 25c; other Japanese Novelties; List Free. D. Wooyeno, 217 W. 125th Street, New York.

For Sale Goodell 7-in. x 25 in. Lathe, Compound Slide Rest and Countershaft. Univared. Price \$30. Address The Stanley Company, 79 Milk St., Boston, Mass.

Tobacco or Snuff Habit Cured or no pay \$1.00 if cured. Remedy sent on trial. Superba Co., SA, Baltimore, Md.

Pyorrhea—H. E. Kelty, D. D. S., M. D., pyorrhea specialist for 15 years, has developed a successful home treatment for pyorrhea. Purifying, healing, preventative. Full month's treatment and booklet \$1. Circular free. Dr. H. E. Kelty. Glenwood and Woodland Aves., Leonia, N. J.

We Have a limited number of beautiful art pictures on hand of Nikola Tesla and Dr. Lee De Forest. These make a handsome decoration for any laboratory or workshop and should be prominently displayed. Price for both, prepaid, 10c. Experimenter Pub. Co., 233 Fulton St., New York City.

"Opportunity Ad-Lets" bring quick results. Over 100,000 circulation, net. Other firms are making money—so can you. For proof address Classified Department, Electrical Experimenter, 233 Fulton St., New York City.

# Scientific Exchange Columns

Y OU undoubtedly have something you'd like to buy, sell or exchange. In your attic, or workshop, or some far corner of your closet, you undoubtedly have dozens of long-forgotten articles, useless to you now, but very useful to someone else. Live readers with something to "swap" or sell have found that the surest and quickest way to make the desired trade is thru an ad in these columns.

And remember that the U. S. Postal Laws protect you. No one can "do" or cheat you. Of 3,495 "ads" published in these columns during the past five years, only twelve complaints were reported to us, and each one was adjusted to the full satisfaction of the complainant. Dealers' advertising accepted in Opportunity Ad-let columns only.

The rates are: Five cents per word (name and address to be counted). Remittance must accompany all orders. No advertisement for less than 50c accepted. We reserve the right to refuse any advertisement which we consider misleading or objectionable. Advertisements for the Sept. issue should reach us not later than July 22.

OVER 100,000 CIRCULATION GUARANTEED, A. B. C. AUDIT

For Sale—15 dial Omnigraph, other things.

A. Hersee, Burlington, Ontario.

Sell or Exchange—Electrical apparatus for Hawkins Guides. Write. Robert Mueller, So. St. Paul, Minn.

Bargain—Two \$25 Stewart Speedometers used two seasons, \$10 each, and \$25 bicycle used very little \$10. Merrill Love, Emerald, Wis.

For Sale—\$36 Messano. Want \$20. Eugene

little \$10. Merrill Love, Emerald, Wis.

For Sale—\$36 Messano. Want \$20. Eugene Campbell, 12th St., Newcastle, Ind.

For Sale—110 V. Iron and stove; parts of telephone—magneto, ringer, etc.; two private telephones with wire; 26 oz. Enameled and 6½ oz. of S. C. C. Copper wire No. 36; 36 ft. Tennis net; stamp album; needles for a wood burning set. Articles sacrificed. Act quickly. Alon Shewman, Tionesta, Pa.

For Sale—Large Radio Cabinet, 60 mile sends

For Sale—Large Radio Cabinet, 60 mile sending, 5000 mile receiving, marbel panel operated. Great sacrifice, \$40. Value \$150. (Trade.) L. A. Hamilton, 378 Fairmont Ave., Oakland, Cal.

A 24-in Speedmore Bicycle in good condition except one tire. A real bargain at \$16. Would swap. Delbert Reesor, Lacenter, Ky.

For Sale—\$17.50 navy type coupler, never used. \$1.2. 1 K.W. E. I. Co. condenser, \$3. Edw. C. Schurch. Deer Lodge, Montana.

Wanted—Some new type Monotone Quenched gaps. Must be in first-class condition. Please state your price. A. B. Farrow, Box 1548, Miami, Ariz.

WANTED—High Power sending apparatus. Audion receiving apparatus. Full particulars in first letter. Forrest Campbell, 317 Clifton Ave., Newark, N. J.

Transactions of the Amer. Inst. of Electr. Eng. from 1916 and 1917 wanted for Steinmetz's Books or cash. Danubian, 2751 St. Vincent Ave., St. Louis, Mo.

For Sale—H'lo Bugs; Am. Goin-a Join the Colors. Who wants my station CHEAP. If its Wireless or Telegraph apparatus you want say so quick, I have it. Answer all letters. Sell separate. G. R. Smathers, 403 N. Brevard St., Charlotte, N. C.

151 Lake Ave., Lancaster, N. Y.

Lancaster, ...

I wish to tell you that my ad, in the E. E. was a great success, and exceeded all expectations. I had replies before I had received a copy of the issue myself. This goes to show that every issue is looked for with great interest, and the wide field your paper covers. I certainly will recommend it to the amateurs that have something to trade or sell.

Yours respectfully,

G. W. Bradford.

For Sale—Light weight Pope motorcycle, \$50, or what have you to exchange? De Boise Brewer, 640 Prairie Ave., Beloit, Wis.

CHEAP—\$125 Wireless including 5000 M receiving and 34 K. W. sending. Also \$50 miscellaneous. What have you? Beckett Howorth, West Point, Miss.

Typewriter—L. C. Smith, No. 2, for \$25. Practically new. Clarence Osborn, 97 Watkins Ave., Middletown, N. Y.

For Sale—Chemical laboratory consisting of 36 Chemicals and 28 pieces apparatus. Want good Omnigraph. Harry Ridings, Clarence, Mo.

Wanted—Miniature electric locomotives, cars, and tracks. Locomotive any condition, any make. Malone, 1539 Bryan Ave., S. W., Canton, Ohio.

Storage Batteries—6-40 each, \$4; large X-Ray tube, \$6; \$8 Audion panel, \$3; No. 55 Murdock's \$3.50 telephone ringer, 50c. Wanted, good sensitive relay. Frank A. Gillespie, Garden City, Kansas.

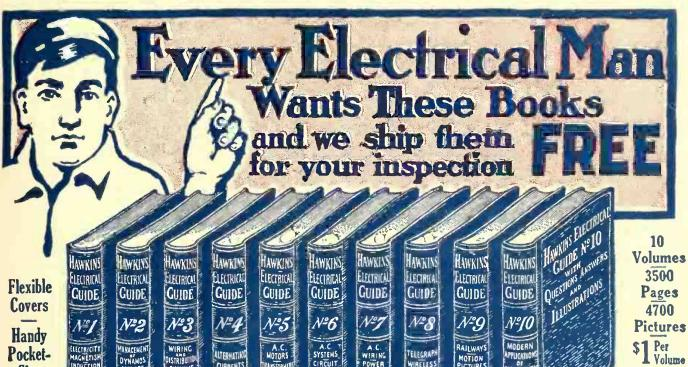
First Money Orders take these: 3 H.P. Motorcycle engine, \$15; 4 volt 120 ampere storage battery, \$10. 1/8 H.P. 110 v. 1800 r.p.m. motor. George Conlin, 851 Columbus Ave., New York

Bargains-Boy's Books, Meccano 3, Baseman's Mitt. Description for stamp. W. Ware, Hampton, N. H.

For Sale—1/4 H. P. 110 or 220 volt A. C. motor, \$15. 3 H. P. steam engine, \$15. Lawrence De Palma, 542 Lobinger Ave., Braddock, Pa.

Wanted—Astronomical Telescope and copies Modern Electrics. Sell V. P. Kodak, \$4.10. Ed-win Puls, Hoskins, Nebr.

For Sale or Exchange—Delco Motor—Generator self starter and ignition system; six 110 V. D. C. Motors; numerous electrical apparatus. Exchange for bench lathe, screw cutting preferred, or what have you? Neal Brown, 242 East 111th St., New York.



Size **Volumes** 

A.C SYSTEMS CIRCUIT BREAKERS ELECTRICITY
MAGNETISM
INDUCTION
EXPERIMENTS
DYNAMOS
ARMATURES
WINDINGS WIRING DISTRIBUTION SYSTEMS STORAGE A.C. WIRING POWER STATIONS TELEPHONE WO'RK MANACEMENT DYNAMOS MOTORS INSTRUMENTS A.C. MOTORS TRAKSFORMER MOTION PICTURES AUTOMOBILES ELECTRICIT' WIRELESS CURRENTS BELLS LIGHTING CONVERTERS ALTERNATORS REFERENCE IGNITION RECTIFIERS TESTING BATTERIES

# Just what you need to know to succeed in ELECT

VERY electrician, every engineer, every mechanic should know about these wonderfully helpful instructive books, which give in plain words a complete working knowledge of electrical engineering in all its phases.

You run into some new electrical problem almost every day. information you need to help you in your every day work is in

# ELECTRICAL GUIDES

These books place electricity at your finger ends. They cover every imaginable subject, principle, theory, problem, trouble, and way of doing things electrically. Every subject is indexed so that you can turn right to it. They are a study course and a reference guide in one, written in plain every day language—on wasted words—only what you need to know—chock full of up-to-the-minute electrical knowledge. The guides are a complete course in electrical engineering. They will help you in every detail of the day's electrical work. You can't ask an electrical question that Hawkins Guides can't answer.

# What Electrical Men Say

#### Helped Him Make Good

"It is only right for me to recom-mend highly the Hawkins Guides, for they have been of the greetest assist-ance to me in plaoing me in my pres-ent position as Superintendent of Con-struction Department of one of Ohio's largest Electrical Companies. I would like to see every man have a set of Hawkins Guides."

Geo. Knecht, Columbus, Ohio.

#### In the Naval Electrical Dept.

"The Hawkins Guides are great help to me in the Naval Electrical Depart-ment, which they cover very thorough-ly." C. J. Cornell, U. S. Receiving Shlp, Brooklyn, N. Y.

### Superintendent

"I am now superintendent of the Dunnville Hydro - Electric Systems, and Hawkins Guides were a great belp to me in bolding down a responsible position."
W. E. Swartz, Dunnville, Ontarlo.

# Wireless Operators

"I have worked wireless for ten years—but I wish I had these books years ago, as they have saved me a great deal of trouble." H. Marshall Steamer M. & B. No. 2. Walkerville, Or.

#### Pocket-Size Flexible Covers

The books are small enough to slip into your coat pocket—handsonnely bound in flexible black covers. You can carry each volume with you until you bave mastered its contents. 3.500 pages of actual information and 4.700 illustrations. Jones you see these books and put them into actual use a will never again want to be without them. Try it at our expense.

# SEND NO MONEY

It will cost you nothing to receive these books—to look them over—ask them all the questions you can think of —use them in your work—study them—pick up some information that will increase your earning ability. We will ship you the entire set of 10 volumes entirely FRES. Thus is a sign of our confidence in the guides. Pure gold does not object to being tested. Keep them to seven 'ye and if you do not decide that you can't get along without them, return them to us and jive us nothing. When you deatlet to keep them to us and jive us.

When you decide to keep them you only have to pay \$1.00 down and remit the balance of \$9.00 on the easy payment of \$1.00 a month till paid for.

Use this coupon to get the hooks. It will pay you many times over.

THEO, AUDEL & CO. New York, N.Y. 72 Fifth Ave.

SEND NO MONEY- USE THE COUPON-

READ THIS PARTIAL LIST OF CONTENTS

No. 1 Contains 348 pages, 388 illustrations. Electrical signs and symbols—static and current electricity—primary cells—conductors and insulators—resistance and conductivity—magnetism—induction colls—dynamo principles—classes of dynamos—armatures—windings—commutation—brushes, etc.

brushes, etc.

No. 2 Contains 348 pages, 394 Illustrations. Motor principles—armature reaction—motor starting—calculations—brake horsepower—selection and installation of dynamo and motors—salvanometers—standard cells—current measurement—resistance measurement—voltmeters—watther meters—operation of dynamos—operation motors, etc.

measurement — resistance measurement — voltmeters — wattmeters—watt bour meters—operation of dynamos—operation
of motors, etc.

No. 3 Contains 300 pages, 423 illustrations. Distribution
systems—wires and wire calculations—inside, outside and underground wiring—sign flashers—lighning protection—rectifiers—storage battery systems, etc.

No. 4 Contains 270 pages, 379 illustrations. Alternating
current principles—alternating current diagrams—
the power factor—alternator principles—alternator construction—windings, etc.

No. 5 — Synchronous and induction motor principles—A. C.
commutator motors—induction motors transformers; losses,
construction, connections, tests—converters—rectifiers, etc.

No. 6 Contains 298 pages, 472 illustrations. Alternating
current systems—switching devices—elrcuit breakers—relaxs—lighting protector apparatus—regulating devices—
which indicators—wave form measurement—switch boards, etc.

No. 7 Contains 316 pages, 379 illustrations. Alternating
current, wring power stations—turbines; management, selection, location, erection, testing, running, care and
repair—telephones, etc.

No. 8 Contains 322 pages, 436 illustrations. Telegraph
wireless—electric bells—electric lighting—photometry, etc,
contains 322 pages, 627 illustrations. Flectir callways—electric locomotives—car lighting—trolley car operation—miscellaneous applications—
motion pletures—gas engine ignition—automobile selfsafters and lighting systems, electric welding—
soldering and brazing—industrial electropsigs—electro heating electro-therapeutic
—X-rays, etc.

Albo a complete 126-page ready
reference index of the complete

Also a complete 126-page ready

reference index of the complete library. This index has been planned to render easily ac-cessible all the vast infor-mation contained in the

mation contained in it
10 electrical guides.
There are over 13,500 cross references. You find
what you want
to know instantly.

AUDEL & CO. New York, N. Y.


\$1 Per Month

Please submit me for examination Hawkins Electrical Guides price \$1 each). Ship at once, propeid, the 10 numbers. If satisfactory I agree to send you \$1 within seven days and to further mail you \$1 each month until paid.

Stanature

-	Осси	pation .				- •		٠		 -	1 4		 p	0 :	 
	Bustness	Address		 			 								





LASSOING AEROPLANES WITH FLAME AND BOMB SEE PAGE 300