


These engineers design laws. They are the only seven of their profession in Congress. Why did they trade their slide rules for campaign buttons? And has an engineering education helped or hindered their work as legislators? For the views of this elite group of U. S. Congressmen, turn to the story that starts on page 60.



## Today, fast, low-cost pulses with variable rise and fall –tomorrow, a system!



HP's new, all-solid-state 1900 Pulse System gives you the best of two worlds. For only \$1195, you can get a 7 ns variable rise and fall generator, right away. Then, as your needs and / or funds increase, plug-in capability allows you to get additional features, without having to buy a whole new generator.

Our basic package consists of a rate generator, a pulse shaping output, and a mainframe.

The 1917A pulse shaping output provides 10 V pulses with variable rise and fall times as short as 7 ns, **reversible polarity**, and dc offset. It takes up only half of a mainframe, and can handle rep rates of up to 25 MHz. A unique external-width function allows the 1917A to be used as a **pulse amplifier**, also, maintaining width and spacing of externally-supplied pulse trains.

The 1905A Rate Generator ("clock") is a quarter-size plug-in. It provides output triggers at repetition rates from 25 Hz to 25 MHz in six decade ranges. Rep rate can be determined internally, by external triggering, or by single-pulse push-button. **Gating feature allows pulse bursts.** 

The 1901A Mainframe is a standard rack size unit, and contains power supplies that can be used to power other 1900-series plug-ins. Built-in EMI and RFI shielding are standard.

Price of this three-part package (including a blank plug-in) is only \$1195. As your needs change, available plug-ins include a 350 ps output, a **16-bit (RZ, NRZ) word generator**, variable delay generators. fan-in and INFORMATION RETRIEVAL NUMBER 112 fan-out generators, and optional analog programming – plus a high power pulse-shaping output (1 A,  $50\Omega$ ) and mainframe.

Call your local HP field office for ordering. For further information on the HP 1900 Pulse System, see pp. 254-261 in your 1970 HP catalog, or send for our new free brochure on pulse generators. Hewlett-Packard, Palo Alto, California94304. In Europe: 1217 Meyrin-Geneva, Switzerland.



## THE PLAIN-JANE MILLIVOLIMETER.

The new GR 1808 AC Millivoltmeter is so plain it's almost ugly. The beauty of the 1808 lies in the engineered features that give it the plain look. First of all, there's only one voltage scale and it's as easy to read as a yardstick. You can't read the wrong scale!

\$ 29

Look at the range switch – only six positions! Most voltmeters have twelve ranges and panels so cluttered they look like they belong in an SST, not on the bench. That's because most voltmeters have only a 3:1 meter range. The GR 1808 has a 10:1 range which halves the amount of range switching and means faster, easier, error-free readings for you. The meter is big, too – 6 inches of scale as compared to the usual  $4\frac{1}{2}$ -inch varieties. A point about stability – line-voltage variations cause absolutely no meter jitter or change of reading on any range.

Voltage measuring range is from 100  $\mu$ V to 150 V from 10 Hz to 10 MHz. Basic accuracy is  $\pm$ 1% of reading, and input impedance is 10 M $\Omega$ shunted by 10 pF. A floating dc output is available for recording or for using the GR 1808 as an ac to dc converter for DVM's.

The features may be fancy, but there's nothing fancy about the price; only \$295 in U.S.A.

For complete information, write General Radio, West Concord, Mass. 01781; Telephone (617) 369-4400.

In Europe: Postfach 124, CH 8034, Zurich, Switzerland.



# Which 5-digit multimeter is your best buy?



The new S-D 7005 offers fivedigit resolution and accuracy. Designed for top performance in actual laboratory use.

# S-D just introduced it.

Prove it to yourself. Ask these questions in evaluating any competitive DVM:

Does the basic DVM include **four dc ranges** from 1 V full scale to 1,000 V full scale?

Can all optional functions be added by means of individual cards a any time? (Auto-ranging, AC volts, DC millivolts, ohms, DC current and digital outputs?)

Is the **input impedance** greater than 10,000 megohms on 1 V and 10 V ranges? Is **feedback noise** at the input terminals less than 1 mV? Is full scale **response time** less than 400 millisecs?

Does the unit use **dual slope integration** for max noise immunity at line frequencies? Are **plug-in cards** used for easy maintainability of all measurement circuitry?

Does it have an annunciator to remind you what measurement you're making? Are its digital outputs compatible with both IC logic and discrete component logic?

The S-D 7005 offers all these features and more for just \$1,295. Request technical data or a demonstration from your local Scientific Devices office or contact: Concord Instruments Division, 888 Galindo St., Concord, California 94520. Phone: (415) 682-6161. TWX: 910-481-9478.



Another S-D instrument first! Electronic counters/Digital voltmeters/Pulse generators/Data generators/ Time code generators/Sweep generators/Spectrum analyzers/Digital panel meters/Digital clocks/Signal generators/ Oscillators / Laboratory magnets / Precision power supplies / Analog & analog-hybrid computers / Data acquisition systems.

INFORMATION RETRIEVAL NUMBER 5



## **NEWS**

- 21 News Scope
- 25 Major advances in interconnections promised Two techniques described at IEEE conference blend best features of multilayer and wire-wrap.
- 28 Disposable battery slated for Army manpacks
- 30 Tiny network employs novel thick-film design
- 30 **Computer troubleshoots as it automates**
- 33 Technology Abroad
- 37 Washington Report
- 46 Letters

## **TECHNOLOGY**

- 52 **Synthesize logic with exclusive-OR ICs.** Decomposition maps provide a systematic approach to reduce the number of logic variables.
- 56 **Time or frequency?** Convert from one domain to the other with these graphs, and get more data from amplitude-modulated signals.
- 60 **Seven engineers help design our laws.** How do these Congressmen think about issues of importance to you?
- 68 Ideas for Design
- 75 **Product Source Directory:** Display Devices

### PRODUCTS

- 79 Modules & Subassemblies: Digital filters offer 500-kHz sampling rate.
- 80 **Components:** Readout tube costing \$27 displays 14 digits in 7 inches.
- 82 Data Processing: Electronic keyboard eliminates contact bounce.
- 83 ICs & Semiconductors
- 85 Instrumentation
- 85 Microwaves & Lasers

### Departments

13

- 51 Editorial: How about a 'breadboard' to solve ecology crisis?
  - 88 Application Notes 89 New Literature
- 42 Sidelights
- 86 Evaluation Samples

Designer's Calendar

87 Design Aids

- 89 New Literature91 Product Bulletin Board
- 94 Advertisers' Index

Information Retrieval Service Card inside back cover

**Cover:** Designed by Art Director Clifford M. Gardiner and photographed by Henry Ries.

ELECTRONIC DESIGN is published biweekly by Hayden Publishing Company, Inc., 850 Third Avenue, New York, N Y. 10022. James S. Mulholland, Jr., President. Printed at Brown Printing Co., Inc., Waseca, Minn. Controlled circulation postage paid at Waseca, Minn., and New York, N.Y. Copyright © 1970, Hayden Publishing Company, Inc. 82,501 copies this issue.

## RCA **Solid-State Data** for **Designers**



COS/MOS IC's offer unique advantages in low-power astable and monostable oscillator circuits.

A new RCA Application Note (ICAN-6267) describes how COS/ MOS IC's in multivibrator circuits:

- offer large time-constants without the use of large capacitors
- operate at frequencies up to 1 MHz
- provide excellent frequency-stability over a broad operating-temperature range ( $-55^{\circ}C$  to  $+125^{\circ}C$ )
- permit simple circuit design—only two external components required
- consume only 10 nW @  $V_{DD} = 10 V$ , f = 10 kHz

The schematic diagram (Fig. 1) is taken from the referenced application note and shows a typical astable multivibrator circuit using a CD4001 COS/MOS Gate. This circuit is implemented through the use of two of the gates in the COS/MOS IC plus

the external capacitor and resistor incorporated to establish timing. Typical operation of the circuit is: multivibrator period approximately 0.6 ms with  $R_{tc} = 0.4 \ M\Omega$ ;  $C_{tc}$ = 1000 pF @ V<sub>DD</sub> = 10 V. The voltage waveform for the circuit is shown in Fig. 2.

**Application Note ICAN-**6267 provides data on multivibrator frequency as a function of temperature and supply-voltage variations and includes information on nine circuits for astable and monostable oscillators built around COS/MOS IC's.

See your RCA Representative or RCA Distributor for price and delivery information on COS/MOS IC's.

For a copy of Application Note ICAN-6267, contact your RCA Sales Office or circle Reader Service No. 151



### Thinking industrial applications? **Think RCA Thyristors**

There's good reason why RCA thyristors in stud and press-fit packages should be foremost in your mind,

### 300-A power circuit

The RCA developmental TA7628 is a single-package power circuit containing both the TA7629 driver and the TA7630 output module-a combination suitable for use as a positive or negative switch when driven from IC logic.

The TA7628 may be used as a motor control (5-10 hp); brushless commutator assembly (300 A DC), or a high current relay (300 A).

The TA7629 and TA7630 may each be purchased separately. The TA7629 provides 40-A switching capability

where industrial controls or power switching systems are your concern. Simply, RCA's broad line of SCR's and triacs provide the winning combination of quality, reliability, performance and availability for a myriad of key industrial applications. RCA has the right thyristor for the jobavailable now!

When you look closer, you'll find RCA is a key industrial supplier of SCR's and triacs for numerous types of industrial control equipment, motor controls, computer power supplies.

from IC logic. The TA7630 affords higher current switching capability when suitably driven.

Each of these devices is obtained from basic array power modules which may be interconnected in a variety of ways to form such structures as:

- high current voltage regulators
- 4000-W inverters
- 50-A, 3-phase bridges

The basic array module used to form the TA7629 is the TA7631. It contains six 7-A and three 1.5-A n-p-n transistors; three 1.5-A p-n-p transistors; and 12 thick-film resis-

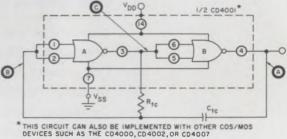



FIG.I. ASTABLE MULTIVIBRATOR CIRCUIT DIAGRAM



heating controls, lighting controls, and power switching systems.

A broad line it is, when you consider, too, the wide selection of current ratings available from stock:

- SCR's-10, 20, and 35 A
- Triacs-10, 15, 30, and 40 A


Each unit is available in press-fit. stud, or isolated-stud packages. Families of RCA SCR's are rated 25 to 600 volts, and triacs are rated from 100 to 600 V-depending upon type and your requirements.

Circle Reader Service No. 152 .

tors. The basic array module used to form the TA7630 is the TA7632. It contains six 50-A transistors and six 50-A rectifiers. All components are electrically isolated from the case.

The TA7631 and TA7632 may be



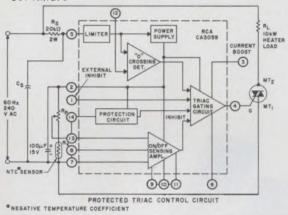


purchased in unconnected form. Access is provided to the terminals of each internal device—permitting complete versatility in developing

## IC Triac control circuit with built-in protection

An IC Thyristor Trigger, RCA's CA-3059, offers the power circuit designer significant advantages:

- (a) Switching transients and RFI are reduced since the IC permits switching to occur only at zero supply voltage
- (b) Built-in protection against sensor failure



## VERSAWATT: the stereophile's choice

Many "top-of-the-line" stereo manufacturers are studying the RCA 2N5494 silicon transistor—and other transistors of the VERSAWATT family—for use in their high-fidelity solid-state equipment.

VERSAWATT TYPES FOR AUDIO APPLICATIONS

	watts	amperes	
2N5296	4	1.0	
2N5298	9	1.5	
2N5490	16	2.0	
2N5492	25	2.5	
2N5494	35	3.0	

Using the 2N5494 in the output of a quasi-complimentary symmetry circuit, one manufacturer finds this low cost, 3 A n-p-n transistor especially suited to audio amplifier applications. It has a low thermal resistance rating, and its current and voltage capability contribute to high performance. An added bonus: circuitry. These interconnections can readily be manufactured by RCA to fill your volume requirements. Circle Reader Service No. **153**.

In the heater application shown here, the protection circuit removes power from the load if the sensor shorts or opens. To utilize the protection circuit, connect terminal 13 to terminal 14, as shown, and then:

Set the value of  $R_p$  and sensor resistance ( $R_x$ ) between 2 k $\Omega$  and 100 k $\Omega$ . Hold the ratio of  $R_x$  to  $R_p$  within 0.25 and 4. If the ratio falls


outside these limits, a resistor must be added, in series with the sensor or across the sensor, to provide a resistance ratio within this allowable range.

For Triacs specifically intended to operate with the CA3059, check RCA's 2.5- to 40-ampere, 100-600 volt series, Types 40693-40734. Circle Reader Service No. 154.

VERSAWATT transistors employ Hometaxial-base construction to provide freedom from second-breakdown problems.

VERSAWATT transistors are available in three basic configurations straight lead (JEDEC TO-220 AB), TO-220 AA (direct replacement for TO-66) and a package with leads shaped for easy PC board mounting.

Circle Reader Service No. 155 .





### High power GaAs Lasers for portable range finding devices

When a helicopter lands in a swirl of dust, the aircraft's safety may depend upon the pilot's ability to gauge distance between copter and ground.

A laser altimeter is only one device in which RCA TA7705 and TA7787 gallium arsenide (GaAs) lasers find application. They may be used in ship-docking instrumentation, anticollision devices, and many other portable ranging systems.

Since these GaAs laser diodes have short pulse duration and fast rise time ratings, equipment accuracy of a few inches is possible over a measured distance of a few feet to several hundred feet...allowing vital range resolution.


The TA7787 is unique! It is the largest single lasing chip available— 55 mil source dimension. Minimum radiant power output is 60 watts at 100 PPS. The TA7705 is identical to the TA7787 except that its output is 40 W min. Drive current for both types is 250 A (typ); output pulse is 100 ns. Both units radiate at a center wavelength of 9050 angstroms.

The TA7705 and TA7787 are available in OP-12 coaxial stud packages. Why not design them into your portable ranging equipment?

Pulsing circuit diagrams for these lasers are available upon request. Circle Reader Service No. 156.

For price and availability information on all solid-state devices, see your local RCA Representative or RCA Distributor. For specific technical data, write RCA, Commercial Engineering, Section 576-5 /UM5, Harrison, N. J. 07029. In Europe: RCA International Marketing S.A., 2-4 rue du Lièvre, 1227 Geneva, Switzerland.

## You've got to see our solid state displays to believe them.



New alphanumerics and numerics shown actual size.

## So here's our "You've got to see them to believe them" sample offer.

HP offers very big rewards in numeric and alphanumeric solidstate displays:

IC compatibility – 5 volts or less eliminates the need for a separate high-voltage power supply.

5 x 7 dot matrix character human-factor engineered to make false readings virtually impossible.

Long operating life – conservatively rated to give you a minimum of 10 years (MTBF) of brilliant service.

Small size — allows for the compact presentation of digital data. Rugged construction — units are

### hermetically sealed and can withstand severe environmental conditions.

HP's new alphanumeric and numeric indicators are the finest displays you can buy. Single plane viewing provides greater than 120° of useful viewing angle. Both alphanumerics and numerics are end stackable with uniform spacing between the characters. Numerics include a decoder/driver as an integral part of each module to accept 4 line BCD input directly.

For a limited time, our alphanumerics are available in a 3, 4, or 5 unit package


for just \$20.00 per character; limit of one package per customer. The numerics are available for the low cost of \$25.00 each; limit three per customer. These are the regular volume prices.

Fill out the coupon completely and mail it with a check or P. O. You'll be in for the brightest surprise any display ever gave you.



SOLID STATE DEVICES

NAME		TITLE	
ADDRESS			ZIP
Alphanumerics	🗆 3 character unit, \$60.00	4 character unit, \$80.00	🗆 5 character unit, \$100.00
(7100 Series) <b>Numerics</b> (7000 Series)	<ul> <li>Please send menumeric indicators at \$25.00 per unit. (Limit 3.)</li> <li>Please send me complete information on your solid state displays.</li> </ul>		



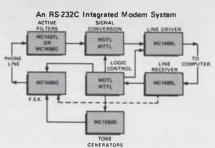
# The <u>sweet</u> Heart Of The MODEM System

## One call does it all

Dial Motorola for complete data about the industry's most complete line of "Dial-for-Data" MODEM circuits. There's an IC for every stage; and they're all available at cost-saving system prices. **RS-232C Line Drivers and Receivers**... the first and only monolithic quads in the industry to meet this stringent EIA spec. They're designated MC1488L and MC1489L.

More importantly, because there's four in one package, you get more board space, lower package count. And, they're directly compatible with MDTL and MTTL logic circuits. Both types are available right now in the 14-pin dual in-line ceramic package.

**Op Amps for Active Filters** . . . to select specific audio tones from telephone lines. A dual op amp is the ideal element; and, your ideal choice would be the *MC1437L* (a dual MC1709C) or the brand new *MC1458G* (a dual MC1741C). The latter is internally compensated for frequency response. Both devices cost considerably less than two single-package op amps and compare favorably with mechanical resonators or reed systems . . . and, of course, are much more reliable!



Frequency-Shift Keyer . . . The MC1445G is a dual-input, logic-controlled video switch that can connect either of two tone generators to an output line. It also has a low-impedance emitter-follower output stage.

Integrated Circuits

Tone Generators . . . The MC1550G is a high-frequency differential amplifier that makes an ideal, ultra-stable oscillator with built-in bias circuitry at little more than the cost of a transistor.

Digital Logic . . . MDTL or MTTL can be used to control the frequency-shift keyer and to perform other MODEM logic functions. Motorola offers a complete line in both families.

There's a Motorola IC for every MODEM stage; and, they're all available "off-the-shelf" ... at cost-saving system prices:


Туре	Function	Price (100-up)
MC1488L	Quad RS-232C Line Driver	\$7.00
MC1489L	Quad RS-232C Line Receiver	\$6.00
MC1437L	Dual (MC1709-type) Op Amp	\$3.25
MC1458G	Dual (MC1741-type) Op Amp	\$4.00
MC1445G/L	Dual-input F.S.K. Switch	\$3.95
MC1550G	Differential Amplifier	75¢

If you're interested in complete data about integrated circuits for the complete MODEM system, simply Dial-for-Data... (602) 962-3161. Or write: P.O. Box 20912, Phoenix, Arizona 85036.

\*MDTL, MTTL trademark of Motorola Inc



ELECTRONIC DESIGN 14, July 5, 1970



# NEW NAME IN THE OP AMP GAME

There's a new name in the game for the best lowcost general-purpose IC op amp. Sprague 2139. Available now.

Plug the new Sprague 2139 into sockets where you've had the 1539, 741, 101 or the 709. Improved performance! Available now!

The Sprague 2139 comes in 8-lead TO-5 (TO-78) cans, and in chip form for building hybrids. Available now. And it's coming soon in plastic DIP.

Get the facts on the Sprague 2139, the new

### THE SPRAGUE 2139

FAST SLEW RATE	34 V/µs @ 100 gain
LOW NOISE	20 nV/(Hz) $^{1/2}$
VERY LOW TEMP. DRIFT	$\pm$ 0.2 nA/°C
HIGH COMMON-MODE REJ. RATIO	20 V р-р @ 20 kHz

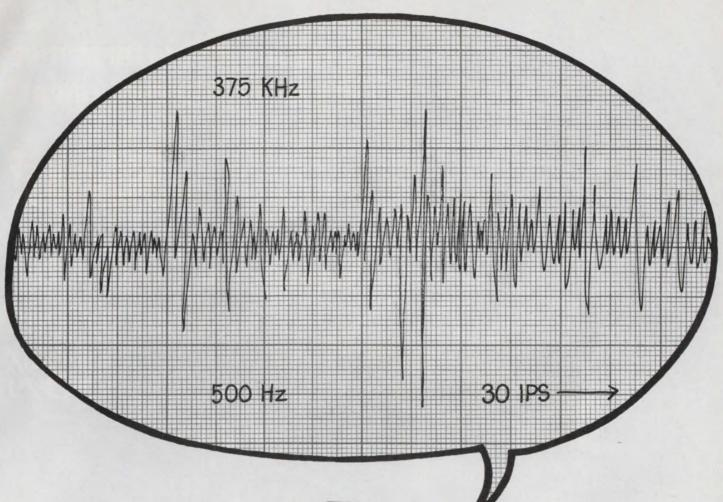
standard for price/performance factor. Write for Engineering Bulletin 27108 to Technical Literature Service, Sprague Electric Co. 347 Marshall Street, North Adams, Mass. Or Circle the reader service number below.


SPRAGUE ELECTRIC CO., SEMICONDUCTOR DIV., WORCESTER, MASS. 01606 (617) 853-5000

ALA. Huntsville, no charge call operator, WX4000 ARIZ. Phoenix (602) 279-5435 CALIF. Burlingame (415) 347-7701 Los Angeles, Bell Tel., (213) 870-0161, Gen. Tel., (213) 391-0611 San Diego (714) 278-7640 COLO. Denver (303) 755-3611 CONN. Trumbull (203) 261-2551 DC. Washington (202) 244-6006 FLA. Orlando (305) 831-3363 [LL. Schiller Park (312) 678-2562 IND. Indianapolis (317) 253-4247 MASS. Newton (617) 969-2520 North Adams (413) 664-4411 MICH. Jackson (517) 787-3934 MINN. Minneapolis (612) 335-7734 MO. St. Ann (314) 291-2500 N.J. Cherry Hill (609) 667-4444/(215) 467-5252 Wayne (201) 696-8200 N.M. Albuquerque (505) 265-1579 N.Y. Melville (516) 549-4141 Syracuse (315) 437-7311 N.C. Winston-Salem (919) 722-5151 OHID Chagrin Falls (216) 247-6488 Dayton (513) 223-9187 Cincinnati, no charge call operator, Enterprise 3-8805 TEX. Richardson (214) 235-1256 WASH. Seattle (206) 632-7761.



F'/





## No other 28-lb. data recorder can make that statement.

Now available, our new 417 WB speaks wideband to the tune of 374.5K Hz at 30 ips. Of course it's not the only recorder that meets IRIG specs for wideband Group II. But it's the only one that weighs less than 50 lbs. (The 417 WB's 28 lbs. also includes its carrying case and self-contained battery, by the way.) And it's the only one small enough to fit under an airplane seat.

So, when you have to hit the trail for data, let the new 417 WB take a load off your back. And off your mind. It needs less maintenance and fewer adjustments than any other portable recorder. It ignores humps jolts vibrations and add

mounting angles. It normally draws only 25 watts of power. It records on seven channels. And it matches large rack machines for accuracy.

But that's just a taste. For the full 417 WB story and spec sheet, write Mr. Fred Romer, Dept. 412-10, Lockheed Elec-tronics Company, Plainfield, New Jersey 07061. Or call him at (201) 757-1600. He, too, speaks wideband.

## Lockheed Electronics

# Trading off performance for cost in conversion equipment?

Stop!

Raytheon Computer just cut prices 33%

Now you don't have to make any cost/performance trade-offs in A-to-D and D-to-A conversion or interface equipment. We've taken the best price/performance ratio in the industry and made it even better. With price reductions from 15% to 50%.

So now you can pick from the industry's broadest line of conversion equipment. With ADC's. DAC's. Multiplexers. Sample-and-holds. All at new low prices. All available now. Off-the-shelf.

Take our 12-bit, multiplexed ADC. Case-mounted with 32 channels, this unit was a good buy for \$3,640. The new

price is only \$2,300. Want more capacity? It's available with up to 256 channels. With savings to match. Or choose our high performance 0.05% sample-and-hold amplifier card. It's yours for only \$125. And That's a savings of more than 33%.

And we'll throw in wiring lists, test results, and technical manuals. Free. We'll deliver your conversion equipment and documentation cheaper and faster than you could do it yourself.

And, if your systems need computer power, try one of ours. Choose from a family of 16-bit machines. With cycle times from 900ns to  $1.75\mu$ s, including our new  $1.0\mu$ s 704 mini for under \$10,000. All are software compatible with over 400 proven off-theshelf programs.

Get the best price/performance bargain in the industry for your system, today. Call or write and ask for Data File E-188.

> Raytheon Computer, 2700 S.FairviewStreet,SantaAna, California 92704. Phone (714) 546-7160.



RAYTHEON

## Designer's Calendar

### **AUGUST 1970** T W T F S S Μ 1 2 3 4 5 6 7 8 9 10 11 12 13 14 15 16 17 18 19 20 21 22 23 24 25 26 27 28 29 30 31

For further information on meetings, use information Retrieval Card.

### Aug. 25-28

Western Electronic Show & Convention (WESCON). (Los Angeles). Sponsors: IEEE, WEMA. WESCON Office, 3600 Wilshire Blvd., Los Angeles, Calif. 90005.

CIRCLE NO. 460

### Aug. 30-Sept. 2

Electronic Materials Technical Conference (New York City). Sponsor: AIME. A. Reisman, IBM Corp., P.O. Box 218, Yorktown Heights, N. Y. 10598.

\_\_\_\_\_

CIRCLE NO. 461

	UL		MBE			
S	Μ	Т	W	Т	F	S
		1	2	3	4	5
6	7	8	9	10	11	12
13	14	15	16	17	18	19
20	21	22	23	24	25	26
27	28	29	30			

### Sept. 1-3

Association for Computing Machinery Conference (New York City). Sponsor: ACM. ACM 70, 1133 Ave. of the Americas, New York, N. Y. 10036.

CIRCLE NO. 462

### Sept. 23-24

Electron Device Techniques Conference (New York City). Sponsor: IEEE. Mayden Gallagher, Hughes Res. Labs., 3011 Malibu Canyon Rd., Malibu, Calif. 90265. CIRCLE NO. 463

## THE MOST ACCURATE RF MILLIVOLTMETER PROGRAMMABLE

AVAILABLE ONLY FROM BOONTON



The Model 92A has been designed as the definitive rf millivoltmeter. Accuracy at all frequencies and voltage levels is the best ever offered by Boonton Electronics, long a leader in the rf millivoltmeter field.

Fast warm-up, high reliability, long intervals between calibrations, plug-in PC boards for ease of servicing, light weight, and no heat, are characteristics of the Model 92A's solid state design.

## **STANDARD FEATURES**

- Accuracy 1% fs + 1% rdg.
- Programmable
- Measures 100 µV to 3 V\* from 10 kHz to 1.2 GHz
- True RMS response to 30 mV\*\*
- Convenient push-button ranging and half-rack packaging
- Fast, high level dc output
- High input resistance, low input capacitance
- Overload protection to 400 V dc, 10 V ac
- VSWR less than 1.15 up to 1.2 GHz

Price: \$750 Standard Unit


\*To 300 V, up to 700 MHz with accessory 100:1 divider \*To 3 V, up to 700 MHz with accessory 100:1 divider

Call or Write for Details or Demonstration

BOONTON ELECTRONICS

ROUTE 287 PARSIPPANY, N. J. 07054 Telephone: 201-887-5110 TWX: 710-986-8241

INFORMATION RETRIEVAL NUMBER 12





### It's true.

After helping a jillion feet of paper tape wind and unwind its way through communications systems everywhere, Teletype announces the addition of magnetic tape data terminals.

There are some basic advantages in both mediums. But as you are well aware, the medium that's right for a system depends a lot on the application criteria.

The new magnetic tape data terminals have many operational features that make life less complicated for the operator.



New, modular line of Teletype<sup>®</sup> 4210 magnetic tape data terminals.

For example, take a look at the tape cartridge, which was specifically designed for reliability required for data transmission.

Its vital statistics are: 3" x 3" x 1".

It contains 100 feet of  $\frac{1}{2}$ " precision magnetic tape.

It will hold 150,000 characters of data, recorded at a density of 125 characters per inch. The equivalent of a 1000 foot roll of paper tape.

This means that your data is easier to store, easier to handle, easier to work with than ever before. And it's reusable.

## DATA COMMUNICATIONS

equipment for on-line, real-time processing

The units have a "fast access" switch which will move tape forward or reverse at a speed of 33 inches per second. A digit counter provides a reference point to help locate various areas of the tape.

Four ASCII control code characters can be recorded in the data format to aid character search operations. When the terminal's "search" button is pressed, tape moves at the rate of 400 characters per second Also magnetic tape adds high speed on-line capability to low speed data terminals.

You can zip data along the line at up to 2400 words per minute. For example: Take a standard speed Teletype keyboard send-receive set, and a typical typist. Add a new magnetic tape unit to this combination and the on-line time savings can pay for the magnetic tape terminal in short order.



Straight-through threading makes tape loading and unloading exceptionally easy.

They can send or receive at high or low speed. Or can be used independently as stand-alone terminals online.

If you would like to know more about this new line of Teletype magnetic tape data terminals, please write Teletype Corporation, Dept. 89-15, 5555 Touhy Avenue, Skokie, Illinois 60076.



Teletype 4210 magnetic tape data terminal with 37 keyboard send-receive set.



until the control code selected is detected. Then the terminal stops the tape automatically.

A "single step" switch is also provided which enables you to move the tape forward or backward one character at a time. In editing or correcting tape, you can send a single character using this feature. You can take better advantage of voice grade line speed capabilities.

An operator can prepare data for magnetic tape transmission using the keyboard terminal in local mode. Then send it on-line via the magnetic tape terminal up to 2400 words per minute.

These new modular magnetic tape data terminals offered by Teletype are perfectly compatible with model 33, model 35, model 37 and Inktronic<sup>®</sup> keyboard send-receive equipment.

machines that make data move

## **DIGITAL FILTERS** ARE HERE!

### Built-in flexibility lets you choose:

- Arbitrary filter characteristics
- Single or multichannel processing
- Recursive structures (poles with or without zeros) or non-recursive (zeros only)
- One channel at 500 kHz sampling rate or 500 channels at 1 kHz (or anything in between)
- Optional word lengths in 4 bit increments 16 or 24 bits standard
- Interface with computer, paper tape, or keyboard
- Internal A/D and D/A conversion
- Programmable characteristics with read-write memory
- Fixed characteristics with read-only memory (ROM)

ROCKLAND

### Rockland's Series 4000 Lineup of Digital Filters Includes . . .

## \*SERIES 4100:

ROCKI-AND PROGRAMMABLE DIGITAL FILTER-SERIES 4100

8.8

General purpose digital filters for laboratory-scale data analysis, simulation and testing applications in such areas as communications, sonar and geophysics.

### \*SERIES 4300:

Narrow band-pass/band-reject filters for applications in wave/distortion analysis.

### \*SERIES 4400:

Programmable comb filters for spectral analysis with primary applications in data analysis, vibration testing, radar.

### PRICES START AT \$5,000.

These new digital filters, along with Rockland's full line of analog filters, offer you a single source for all your signal processing requirements.

**Rockland Systems Corporation** 131 Erie Street East. For Instant Information Telephone (914)359-1818

INFORMATION RETRIEVAL NUMBER 15

\*SERIES 4500:

\*SERIES 4600:

\*SERIES 4900:

response.

Speech synthesizers to

produce natural-sounding

communications systems

including computer voice

speech in real time for voice

Variable low-pass, high-pass, band-pass, and band-reject

filters as digital complements

to Rockland's analog filters.

Variable all-pass filters for

phase equalization and variable delay approximations.

Blauvelt, New York 10913



## A seven-segment light-emitting all-semiconductor alphanumeric readout.

Put the attention-demanding red light from electrically excited GaAsP to work in your digital displays for industry, computer peripherals, or avionic/marine instrumentation. Our MAN 1 is shock-resistant and long-lived. Offers styling advantages because it's flat, parallax-free and visible within 150°. Reads out all numbers plus A, C, E, F, H, J, L, O, P and U. Available now. Any quantity.

- Brightness: 350 foot-Lamberts @ I==20 mA, 3.4V, per segment.
- Pulsed forward current=100mA, 10% duty cycle/per segment.
- Compatibility: directly interfaces with off-the-shelf IC decoder/drivers.
- Price: 1,000 quantities, \$11.00 (all prices are suggested resale figures).



### The MAN 2:

The MAN 1:

### An alphanumeric display made up of 36 discrete LEDs which can form 64 ASCII characters and a decimal point.

The IC-compatible 5 x 7 X-Y array gives you a bright red (peak emission 6500Å), high contrast display suitable for keyboard verifiers, avionics or computer terminals or other displays. Since the 36 dots can make  $2^{16}$  bits available, the MAN 2 can be very useful in film annotation work.

- Per-diode brightness: 300 foot-Lamberts @ I=10 mA, 1.7 volt per diode.
- Pulsed forward current (50 µsec 20% duty cycle) 100 mA
- Light turn-on and turn-off 5 ns typical
- New reduced price: 1–9 quantities, \$40.00.

## GaAsLITEs are in stock world wide.

You know that all of our products are available in the U.S. through Schweber (516) 334-7474; Semiconductor Specialists (312) 279-1000; K-Tronics (213) 685-5888; or Kierulff. You can get them overseas as easily:

United Kingdom: SEMICONDUCTOR SPECIALISTS, West Drayton 6415 France: YOUNG ELECTRONIC, 604-10-50 West Germany: Alfred Neye, ENATECHNIK, (04106) 4022 Denmark: SCANSUPPLY, AEGIR 5090 Belgium: TECHMATION, 384078 Netherlands: TECHMATION, 020-173727 Norway: ARTHUR F. ULRICHSEN A/S, 21 6510 Switzerland: OMNI RAY A.G., 051-478200 Italy: SILVERSTAR LTD., 46.96.551 Sweden: GP-INGENJOERSFIRMAN, 08/930280 Japan: NEW METALS AND CHEMICALS LTD. CORP., (201) 6585-7 Australia: HAWKER DE HAVILLAND AUSTRALIA PTY., LTD., 93-0221 Israel: MONSEL

## **GaAsLITE Update**

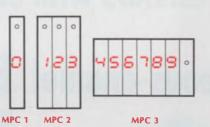
Being a quick and thorough survey of what's available in solid state displays.



### The world's first commercially available planar monolithic display. Low cost, besides!

The MAN 3 is a small (.125" high) bright red GaAsP sevensegment display that gives you extremely good visibility with high density packing; 16 digits need only 3 inches on your display. And since the MAN 3 interfaces with our standard IC drivers and uses as little as 10 mW per segment, it's simple to design numerical readouts into desk calculators, truly portable battery-operated instruments, **even timepieces**.

- Brightness: 200 foot-Lamberts @ I=5 mA, 1.7 volt, per segment.
- Total cont. forward current: 80 mA.
- Pulsed forward current=50 mA, 10% duty cycle per segment.
- Price: 1,000 quantities, \$7.55.



### We've mounted the MAN 3 for you

## Our MPC-series are simply the new MAN 3 numerics carefully soldered to NEMA-grade G-10 copper-clad glass/epoxy laminate pc boards.


The MPC 1 and MPC 2 boards let you address each segment of the numeric independently. The MPC 3 holds six MAN 3's which are multiplexable (X-Y addressable). There are two major benefits in doing your prototype work with our MPC units:

1) they're a heck of a lot easier to breadboard and 2) you can use them for fast turnaround into full production. Send for complete details. Fast! Price, MPC 2: 1 to 9, \$35.80 ea.

## Monsanto

For additional technical information write Monsanto Electronic Special Products, 10131 Bubb Road, Cupertino, California 95014. (408) 257-2140.

## ... want a tantalum capacitor with proven performance?




## **Buy TYPE 150D TANTALEX® SOLID-ELECTROLYTE** CAPACITORS

• Hermetically-sealed in metal cases • Four case sizes, ranging from 1/4" to 3/4" length • Value-packed performance characteristicslow impedances at high frequencies, low dissipation factor, minimal capacitance drift with temperature, practically no change in capacitance with life • Low leakage current limits • New higher capacitance ratings • Request Engineering Bulletin 3520F

450-914483

## Buy resistors with built-in dependability...



## Vitreous-enamel **BLUE JACKET**® **POWER WIREWOUND** RESISTORS

All-welded end-cap construction eliminates moisture along leads, also anchors leads securely to resistor body • Expansion coefficients of vitreous coating, ceramic core, and end caps are closely matched • Standard wattage ratings include 1, 2, 2.5, 3, 5, 7, 10, and 11 watts • Also available with radial tab terminals in ratings from 8 to 230 watts • Request Engineering Bulletin 7410D

**INFORMATION RETRIEVAL NUMBER 883** 

For Engineering Bulletins as noted above, write to: Technical Literature Service, Sprague Electric Co., 347 Marshall Street, North Adams, Massachusetts 01247.



THE BROAD-LINE PRODUCER OF ELECTRONIC PARTS

Sprague' and '(2)' are registered trademarks of the Sprague Electric C

## Highlighting THE ISSUE



Nineteen seventy is one of those off election years when the President doesn't have to run for his political life. Congressional candidates will be running on the key issues, and it's never too early for us to find out how they're thinking—specifically on issues of special interest to the engineer.


Since it would be impractical to try to talk to every Congressman in Washington, we decided to limit our interviews to those members who have engineering backgrounds. We were surprised to find that, of the 535 seats in the U. S. Congress, only seven were filled by engineers. **Page 60** 



In a modular building-block system, a new series of programmable standard and custom-built digital filter assemblies features accuracies up to 24 bits at sampling rates up to 500 kHz.

Each assembly is composed of four basic components: adders, multipliers, shift-register delays and a memory. These basic components are combined into secondorder building blocks (two poles and/or two zeros).

Assemblies can be combined or multiplexed in a number of ways to realize any number of any desired filter order functions, **Page 79** 



Circuit designers and suppliers hassled over the relative advantages of wire vs multilayer printedcircuit connections at the IEEE Eastern Electronics Packaging Conference. But amid the unresolved arguments, two new techniques were described that combine the features of multilayer with the fast turn-around and flexibility of wire interconnects. Page 25

# SELF-SCAN alphanumeric panel displays

# lowest cost readout system... and it's available now

SELF-SCAN panel displays combine everything you've wanted – including low cost – in 10 to 400 character alphanumeric readouts.

- the application flexibility of either digital or ASC II code
- the readability of formed characters in a high-contrast display, coupled with an in-plane readout
- the reduced cost and clean packaging which result from designing out most of the drive circuitry and minimizing connections
- the reliability comparable to that of a NIXIE<sup>®</sup> tube (Burroughs developed and is the world's only manufacturer of NIXIE indicator tubes)
- the display flexibility needed to meet your exact readout requirements

Write today for our new brochure. Learn the detailed story behind SELF-SCAN panel displays. Burroughs Corporation, Electronic Components Division, P.O. Box 1226, Plainfield, New Jersey 07061 • Tel.: (201) 757-3400.



Only Burroughs manufactures NIXIE® tubes / Burroughs



## **News Scope**

# Magnetic domain memory going into production

The magnetic domain memory, an experimental computer development for several years, is moving out of the R&D stage to the production line.

Hughes Aircraft Co., developer of the Dynabit magnetic domain memory, has assigned an exclusive license for the manufacture of the device to Digital Development Corp. of San Diego.

Hughes announced the business arrangement at the annual conference of the IEEE's Computer Group, held in the Washington Hilton Hotel. The conference, titled "The Challenge of the 70s," was devoted almost entirely to an exploration of the fast growing computer peripheral field. Dynabit fits into this area as one of the newest entries in the auxiliary memory category.

Dynabit is a static, randomaccess memory based on controlled magnetic domain wall motion through a fine wire. According to John V. DiMatteo, public relations spokesman for Digital Development Corp., it is not suited for use as a main memory because it is too slow (1.0-ms typical cycle time), but it can compete with disc and drum auxiliary memories that require 5 to 100 ms.

DiMatteo says that Dynabit is very reliable because it is a completely static device. It can withstand high shock, vibration and temperatures from -80 to 200 C. No pricing has yet been announced, but the cost per bit is initially expected to be greater than that for disc or drum memory.

Dynabit can be used to store any number of bits, because it is a modular device that can be cascaded indefinitely. Production units are expected to be available during the last quarter this year.

The IEEE computer conference had a registration in excess of 1100 engineers—more than double the number attending the inaugural meeting last year in Minneapolis. Exhibitors were very impressed with the high technical qualifications of those who attended.

Dr. Lee DuBridge, science adviser to President Nixon, delivered the welcoming address at the conference luncheon.

## 21,000-W solar array being built for NASA

The largest solar-cell-array system for generating electric power on a spacecraft is being developed by engineers at NASA's Marshall Space Flight Center in Alabama.

The array will consist of two "wings," which will fold during launch and be exposed after the satellite reaches its orbital altitude. Each wing will contain 1200 square feet of solar-cell surface area, and together they will provide 21,000 W for about one hour during each orbit. This is enough power for five average houses, says NASA.

The power will be used to operate the Saturn Workshop and the Apollo Telescope Mount—the major components of the Skylab cluster.

A power-conditioning system will regulate Skylab's power to a nominal level of 28 V dc at about 4000 W.

The 18 solar cell panels of the Apollo Telescope Mount array will weigh 4000 pounds and chargerregulator-battery modules—one for each panel—will weigh 1980 pounds. While the final design of the Saturn Workshop has not been specified, NASA says that its solar panels will be wired to provide eight separate power sources.

The telescope component will

orbit the earth at 250 miles—high enough above the atmosphere to give scientists a clear look at the sun.

The Saturn Workshop will contain 10,000 cubic feet of living and working space. Both components of the Skylab cluster will be launched separately in late 1972, according to the space agency.

## Pacemaker users warned of radiation hazards

Electromagnetic interference put out by microwave ovens, electric shavers, auto ignition systems and TV sync generators may be serious enough to stop the hearts of persons with electronic pacemakers, the U.S. Bureau of Radiological Health and industry sources, have reported.

Industrial types of microwave ovens, such as are used by airlines and restaurants, can stop pacemakers at distances of up to 100 feet, according to James Fiala, president of the Microwave Heating Div. of EAS, Inc., Minneapolis. Other, less powerful equipment, he says, may cause malfunction and faintness of operation of pacemakers.

The problem with microwave ovens was spotlighted recently by a letter in the Journal of the American Medical Association, signed by five physicians. They pointed out in the May 18 issue that one patient had fainted near a microwave oven and that experiments had shown that the radiation caused the pacemaker to go into erratic action.

The problem involves both the type of pacemaker used as well as the condition of the rf seals on the microwave oven door. Edward Cheatham, engineering manager of pacemakers for Medtronics, Inc.. Minneapolis, explains that there are two basic types of pacemakers: demand and asynchronous (constant beat).

The demand pacemaker, which increases the heartbeat with physical exertion, is the popular type. It has ac-coupled, high-impedance, sensitive amplifiers, which are more susceptible to electromagnetic interference than the electronics in the asynchronous units.

These pacemakers pick off a con-

## News Scope<sub>continued</sub>

tractional signal from the heart muscle, and when external radiation reaches the electrodes—particularly if it is synchronous with the heartbeat—the pacemaker can be blocked or its rhythm upset. The latest pacemakers have more shielding and filtering than the older models, but from some microwave ovens radiate a 1-Hz signal when the rf seals in the door become degraded through use or damage.

The present radiation standards call for leakage emission of no more than 10 mW per square centimeter, but tests have shown that it can be substantially higher.

Some of the demand pacemakers are sewn into the patient's chest, and if he operates a badly arcing brush type of electric shaver, or an electric drill close to his chest, it can affect his heartbeat.

## Tough tape from Texas made of polymer alloys

By using high-performance polymer alloys instead of the common polyvinylchloride makeup of most magnetic tapes, a Texas company says it has achieved greater toughness than the best competitive product available.

The new magnetic tape, called Epoch 4, is also said to have better adhesion of the tape coating to its backing and improved recording characteristics. The developer, Graham Magnetics of Graham, Tex., is offering users a 20-year warranty against defects in the tape's materials and workmanship.

## Mini-calculator rivalry intensifies in Japan

At least three Japanese electronics concerns have begun producing miniature calculators this year. The latest announcement comes from Sanyo Electronics, Ltd., in Osaka. Its new unit, which weighs 2.2 pounds and is smaller than a cigar box, not only can add, subtract, multiply and divide; it also can perform chain multiplication and division, mixed calculalations, raising to a power and calculations by a constant.

The unit, called Sacom-Mini, has four MOS/LSI circuits that were developed by Sanyo through a technical agreement with General Instrument Corp. of Hicksville, N. Y. Other mini-calculators are being manufactured in Japan by the Micro Compet Div. of the Sharp Corp. and by Canon, Inc.

## Honeywell a 'partner' in Japan's space effort

Honeywell. Inc., one of the first American companies to participate in the 1969 U. S.-Japan argeement for interchange of space technologies, has formed a company with Nippon Electric Co., Tokyo, to perform for the Japanese equivalent of NASA—the Japanese National Space Development Agency.

The first program expected to be undertaken by the new company is the development of guidance and stabilization systems for rockets that will launch Japanese communications satellites by 1975.

Honeywell and Nippon Electric have had cooperative arrangements for several years, with the Japanese company producing Honeywell avionics for the Japanese F-104 as well as Honeywell computers.

## New wafer is expected to cut IC product costs

The availability of silicon on spinel epitaxial wafers has been announced, with predictions that it will lower the costs and improve the performance of MOS and other IC products.

Union Carbide Corp.'s Crystal Products Dept. in San Diego, developer of the new wafer, says it is a significant advance in semiconductor-on-insulating-substrate technology. David J. Valley, general manager of the department, predicts that spinel, a magnesium aluminate mineral, will replace silicon and sapphire as a substrate material in many applications. In addition, he says, spinel substrates will lead to new devices that at present are either economically or technically not feasible. Potential applications include high-speed memories, precision thin-film monolithic devices and new photosensitive and thermal sensors.

The desirable properties of spinel as an insulating substrate include structural compatibility with the silicon film and high resistivity.

James J. Beeman, national sales manager for the Union Carbide department, reports the new wafers are available in development quantities. Made by the Czochralski, or pulled-from-melt process, the wafers are 1.25 inch in diameter by 0.020 inch thick, with a 2-micron single crystal silicon film. Union Carbide will sell spinel products in other forms—as grown boules and as cut wafers and polished wafers.

Beeman says a circuit combination of silicon on spinel epitaxial film active devices, with sputtered tantalum RC elements, would provide precision and stability. At the same time it would obviate the high cost and poor reliability associated with appliqued chips in hybrid circuits.

With present silicon ICs, highprecision resistors and capacitors of 0.1% or even 1% tolerance are not attainable because of their very high temperature coefficients.

## Automated packaging seen on rise at Nepcon

An increased trend among component manufacturers toward automation was apparent at the National Electronic Packaging and Production Conference—Nepcon East—held last month in New York's Coliseum.

Conference Chairman Milton S. Kiver said, "Computer-aided packaging design is moving along with computer-aided circuit design." Another trend, Kiver noted, is that more companies are looking at inhouse facilities for making their own ICs and hybrids. And, he said, job-shops are being set up to handle whatever part of the IC process that companies cannot do on their own, for example, masking.


Total attendance at the conference was better than 17,000 with about 350 companies occupying nearly 600 booths. Had economic times been normal, there would have been at least a third more attendance, Kiver said. They're new, Molex edge connectors. For printed circuit boards. Terminals crimped to wires automatically. We have straight-in and right-angle types. With and without mounting ears. It's another giant step by Molex in helping create high-speed, low-cost devices that simplify circuitry. Reliable? You bet. The connector has bifurcated terminals that provide solid contacts. Yet you can slip the connector on and off many times without damaging printed circuits. And it's not a preloaded unit. Carries only contacts required. From nine to twenty-two.

If you want to save assembly time, steps and money, take a close look at this new Molex edge connector. For free samples, write or you can make connections by calling (312) 969-4550.

> MOLEX PRODUCTS COMPANY Downers Grove, III. 60615

nolex

## Meet the DIP Trimmer Family



#30-1

## Cermet TC typically $< 100 \text{ ppm} \dots 50 \text{ ppm}$ available

TRW technology now provides the first *twin* offering of dual inline potentiometers. A *cermet* trimmer has added infinite resolution, resistances of 10 ohms thru 1 megohm, and extra reliability to the picture. Teamed with the low cost and tight tolerance features of the original DIP *wirewound*, IRC Metal Glaze (cermet) completes this first family.

Utilizing the TRW proved "I/C" package, both types are shipped in magazines, ready for completely automatic inspection tests and PC-board insertion.

Both cermet and wirewound DIP's are available from your TRW Distributor. For technical details contact IRC Division of TRW INC., 2801 72nd Street, North, St. Petersburg, Florida 33733. Phone: (813) 347-2181. TWX: 810-863-0357



## Major advances in interconnection promised

## Two techniques described at IEEE conference blend best features of multilayer and wire-wrap

### John N. Kessler News Editor

Circuit designers and suppliers hassled over the relative advantages of wire vs multilayer printedcircuit interconnections at the IEEE Eastern Electronics Packaging Conference. But amid the unresolved arguments, two new techniques were described that combine the features of multilayer with the fast turn-around and flexibility of wire interconnects.

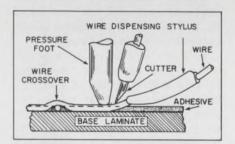
Ronald Morino, manager of manufacturing research at Photocircuits Corp., Glen Cove, N. Y., told conferees at the Massachusetts Institute of Technology in Cambridge that his company was "in the last stages of developing a Multiwire system for commercial use." The new technique consists of a numerically controlled machine that spits out 0.007-inchdiameter insulated wire with a built-in solder mask onto a circuit board containing an adhesive.

A computer-generated punched paper tape drives the numerically controlled machine that plots the paths and dispenses the wire. After the interconnection paths are plotted, termination points are formed by automatic drilling and metallization of holes through the wire paths. Components are soldered into these holes.

The polymide film insulation on the wires permits crossovers without danger of breakdown voltages. According to Morino, Multiwire circuits will provide the lowest cost when ordered in lots of 250 to 3000 parts with interconnection complexity of about 20 pins per square inch. The product looks much like a printed-circuit board.

### 3-tier multilayer system

The second new technique is being developed by Loral Electronics, New York City, and is based more on multilayer than on wire interconnect technology. Alan Chertoff, assistant chief engineer, and James J. Foti, manager of microminiaturization at Loral, described a three-tier multilayer system consisting of printed-circuit boards, substrates and chips. Each tier is topographically structured—multilayered in itself. The interconnect system is called QTA—Quick Turnaround. It is based on standardizing the internal layering of each multilayer tier and customiz-



The Multiwire technique uses a numerically controlled machine to spit out insulated wire onto a circuit board.

ing the two outer layers.

"We have sorted out the interconnections that remain the same for all designs from those that change for each design," Chertoff said. In this way we can batchprocess the internal interconnections and produce thousands of them. The only thing that remains to do is to etch the outer surfaces."

Chertoff emphasized that the QTA system is highly adaptable for large-scale integration. What Loral calls the "master logic chip" —MLC—contains up to 150 elements and can be interconnected to higher-order assemblies, such as multilayer substrates and multilayer printed-circuit boards. "This three-tier packaging system is a viable alternative to the discretionary wiring approach to LSI," Chertoff said.

Foti, who presented the paper as co-author with Chertoff, described QTA as a "custom-universal interconnection network."

"With QTA," Chertoff explained later, "the design engineer can specify the number of printed-circuit boards he needs, the number of substrates, the number of chips. He reaches up on the shelf and takes what he needs. All the boards are pre-drilled. The etching of the outer surfaces can be done in two weeks."

Chertoff contended that if this were done for a conventional multilayer system, it would take "four months to get the boards, four to six months to get the substrates and about the same time to get the chips."

"In two weeks you can get a full LSI system with a price factor one-tenth of what it would normally cost," he said.

### Two different animals

It is difficult to compare Multiwire with QTA. Morino emphasized that the two "are different animals." Chertoff pointed out that Multiwire is essentially a series operation, appropriate for relatively small numbers of systems. And Morino agreed, but he also pointed out that in instances where fast turnaround is most needed, the number of systems is most often going to be small.

Multiwire, if it fulfills its promise, will be highly adaptable for wiring together small components for relatively small runs, while QTA seems appropriate for LSI systems where the turnaround time is short.

From the standpoint of tooling and art work, Multiwire should reduce costs. "When you have high volumes," Morino said. "you usually have the lead time you need to prepare a production line. But when you want to put up a custom system and you have a three, four or five-week lead time, and you start at that time to design the board, the chances are that you need only a few of them."

### NEWS

### (Interconnections, *continued*)

Morino pointed to two factors in determining which technique to use: one is quantity, the other is complexity.

"When you have a very simple interconnection where there are no stringent space requirements, the printed-wiring techniques-even in small quantities—are probably more economical," he said. "But when you have a very dense pattern, and you have to resort to a very precise artwork preparation to generate the interconnection you need, the cost of preparing the art work may run from several hundred to a few thousand dollars. If this is the case, if you need only a few pieces, it will pay to go Multiwire. Now let's say you have the same complex part, but you have to generate 10,000 pieces. In this case, if you amortize the art work costs-say \$2000-over 10,-000 pieces, the cost is only  $50\phi$  per piece."

### Multilayer vs wire debated

The question of multilayer vs wire for interconnections was discussed without resolution by a panel at last month's conference. Both techniques have been used to interconnect logic systems for such high-reliability projects as Apollo, according to L. David Hanley, deputy associate director of the Charles S. Draper Laboratories at MIT. He emphasized that both techniques were successful after many problems were worked out.


George Messner, director of research for Photocircuits, favored printed wiring. "Is there, after all, anything more efficient—in terms of volume, weight and cost—than a hole?" he asked.

Jack Fidian, eastern regional manager for Iotran International Inc., Sunnyvale, Calif., vouched for wire interconnects on the basis of economy. He said wire interconnections were the best way to make economical changes in a short time.

### **Future trends outlined**

Design trends for tomorrow's electronic systems, as envisioned by another panel of experts at the conference, included these:

• There will be more sophisticated linear ICs. But the hitch here is cost; the use of such ICs cannot be justified unless the price goes way down. It is expected that cost competitiveness will be achieved by making linear ICs as replacements for complex circuitry.



**QTA—Quick Turnaround—a three-tier system** developed by Loral Electronics. Each tier of printed circuits, substrates and chips is topologically structured —that is, multilayered—in itself.

• Hybrid forms will play an increasing role, especially in consumer applications, where, according to William Moyers, president of Microtronix Technology Inc., Mountainside, N. J., there will be a 1000% increase in communications needs in the next 10 years. The big advantage of hybrids is that they can be tailored to specific applications, and design changes can be made at much less cost than with monolithic ICs and multiple chip forms.

• Some of the first consumer ICs will be turning up in new cars this September, Moyers said. But the future market will also include ICs in appliance timing controls and in low-power (2-5 W) audio.

• The ancient art of weaving is being updated to make woven controlled impedance harnesses of cables, twisted pairs and single conductors. Edward Ross, vice president of the Southern Weaving Co., Mauldin, S. C., showed how various types of wire could be mixed and conductors "broken out" to connect to individual components or packs.

### **Evolutionary changes seen**

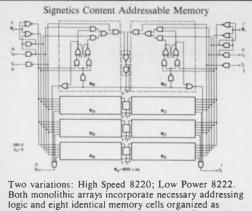
The over-all technological trends in packaging in the 70s will be evolutionary Moyers told the conference, with solder and thermocompression bonds continuing to be used for a while.

The main interconnection techniques for ICs will continue to be beam leads, flip chips and the raising of conductor paths off the substrate by means of etching, Moyers said.

As the need for higher and higher packaging densities continues, and LSI systems become more widely used, the need for cooling systems will become more critical, the conference was told. In a paper on cooling techniques, Stanley A. Casazza of Raytheon Missile Systems Div., Bedford, Mass., explained that hot-spot power densities of 100 to 1000 W per cubic inch have become commonplace in advanced electronics.

Since such semiconductors as germanium tend to degrade at about 120°F, cooling must be incorporated into the packaging design. Casazza outlined four basic cooling methods.

# Introducing hardsoftware. Softhardware?



Both monolithic arrays incorporate necessary addressing logic and eight identical memory cells organized as four words, each being two bits long. They offer associate, write-in only and read-out only function capability. Complexity: approximately one-hundred gates. Package: 16-pin.

Signetics new memory search devices bridge the gap between hardware and software.

They match input to stored data. They cut the time needed for memory search. And they're available now from our distributors.

Also available for the writing, a copy of the application notes for our new CAM hardsoftware. Softhardware?

Either way, a new medium for the computer architect.



**INFORMATION RETRIEVAL NUMBER 21** 

## **Disposable battery slated for Army manpacks**

Soon Army field troops will be able to power their manpack radio transceivers with lightweight batteries that have twice the energy of batteries of comparable size and are cheap enough to throw away when they wear out.


Zinc-air units activated by water, the batteries are under development at the Army Electronics Command's Electronic Components Laboratory at Fort Monmouth, N. J. Companies that have contributed to their development include the Yardney Electric Corp., New York, N. Y.; American Cyanamid Co., Stamford, Conn.; the Electric Storage Battery Corp., Yardley, Pa.; Leesone Corp., Great Neck, N. Y.; and Gould Batteries, Inc., in St. Paul.

Particular progress has been made on two units: one a 10-ampere-hour 24-V, four-pound battery and one of twice that capacity weighing six pounds. The nominal energy densities are 60 watthours per pound for the smaller battery and 80 watthours for the larger.

High quality production costs would be in the \$25 to \$30 range, according to Carl A. Nordell, of the laboratory's Power Sources Div. To keep costs down, he says, noble metals are not used. Instead, a carbon-Teflon type of low-cost cathode is substituted. Compensation for the poorer voltage characteristics is made by the use of extra cells—22 instead of 20 for a 24-V battery.

### Water starts the action

The battery is activated by pouring water into a tray—a container built with a filling slit for each of its 22 cells. Approximately 330 cubic centimeters of water, or 15 cm<sup>3</sup> per cell, is absorbed in 10 minutes or less. Air enters the battery through three rows of air intake and exhaust holes provided on each side. The unit cell stack is



**Disposable zinc-air battery,** activated by water, will be tested with Army portable radio transceivers. The unit will cost \$25 to \$30.

completely wired and slipped into the plastic battery box with a polyurethane foam lining.

### KOH can substitute for water

"The design has shown promising electrical performance capability in two variations," Nordell says. "In one the anodes are impregnated with potassium hydroxide (KOH) as required for water activation, and in the other, the anodes are not impregnated and the battery is activated by adding a 35% solution of KOH.

"Although our present goal remains activation with water, we realize that KOH activation is practical and offers real advantages in terms of simplifying manufacturing, lowering cost, and eliminating the problem of supplying water at freezing temperatures."

Nordell adds, "The main deficiency of the present KOH design results from the impregnation of the anodes after cell stack assembly. The voids in the cells become choked with solid KOH, and the subsequent absorption of water is slowed appreciably. A dditional anode development could correct this problem and provide impregnated anodes which could be fully activated in the 10-minute period the Army requires."


### Two-pound unit is under way

Work on a two-pound water-activated zinc-air battery has just been started for Fort Monmouth. Internally the battery consists of thirteen 11.6-ampere-hour cells. with the terminal connector assembly on one end and a combination reservoir and activation watermeasuring device on the other.

Intercell spacers provide cell support in addition to maintaining the required spacing necessary for air access.

The unit will be tested with the AN/PRC-25 radio.

# THE LAST INTO THE BACKPLANE BUSINESS SHALL BE THE FIRST:



# **ITT** CANNON

Now the resources of the largest and most experienced manufacturer of electrical connectors make available to you printed circuit connectors and backplane assemblies.

ITT Cannon Electric, with a 50-year worldwide reputation for quality and technical leadership, has assembled a team of printed circuit connector and backplane system specialists and opened a brand new plant. It's in operation now, giving our customers ontime delivery of printed circuit connectors and backplane assemblies, with or without automatic wire wrapping.

Computer-programmed and numerically-controlled presses are used for backplane manufacture. Backplane assemblies are fabricated to your exact specifications, with contact tails in the right place at the right time for programmed wrapping. If your wire wrapping isn't automated yet, let us do the wire wrapping for you. We'll save you time and money.

Discrete connectors are available in edgecard and pin-andsocket types for solder and wire wrapping termination. Computer-designed contacts (bellows or beam) assure optimum performance through the entire operating range. Materials meet UL requirements.

Wired, unwired or discrete, we'll give you the best price and delivery you can get!

For details, contact ITT Cannon Electric, 3208 Humboldt Street, Los Angeles 90031. Phone 213-225-1251, TWX 910-321-4267. Or, 922 South Lyon Street, Santa Ana, California 92705. Phone 714-545-7121. TELEX 67-4822. A division of International Telephone and Telegraph Corporation.



## Tiny network employs novel thick-film design

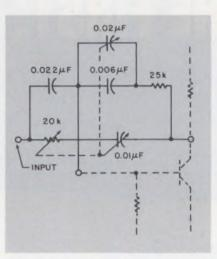
For the designers of \$15 radios who may think they have crammed just about everything feasible into their sets—Sprague Electric Co. has come up with an irresistible extra: an adjustable frequency/ loudness network in a package no bigger than a volume control, but one that is reported to give the performance of the expensive and much more bulky Fletcher Munson network used in \$1000 hi-fi sets.

J. H. Fabricius, manager of ceramic product development at Sprague in North Adams, Mass., says the new variable networks are combinations of thick films on a ceramic substrate. Prototypes produced by Sprague have adjustable capacitors of 0.01 and 0.02  $\mu$ F, fixed capacitors of 0.022 and 0.006  $\mu$ F, plus a 20 k $\Omega$  variable and a 25 k $\Omega$ fixed resistor (see figure)—all in the small package. The variable capacitances and variable resistance change with shaft rotation.


To develop this network, two problems were solved. First, high capacitances were provided on a 3/4-inch-diameter substrate area.

Second, a heretofore unachieved variation in capacity—from a few picofarads to 0.01 or 0.02  $\mu$ F— were produced by a half turn or less of the control shaft.

The development effort began with the design of a 10 pF-to-0.01  $\mu$ F variable capacitor. State-of-theart thick-film technology, Fabricius says, readily provided enough capacity when dielectric materials, with constants ranging from 30 to



**Variable network** is fabricated by Sprague Electric with thick-film techniques. Capacitor and resistor values change with shaft rotation.



The substrate supporting the new variable network. The variable capacitors are the upper segments, while the fixed are on the bottom.

100 and capable of forming defectfree layers as thin as 0.0005 inch, were used. The capacitor element was formed on an alumina substrate by depositing films of metal, dielectric and metal—in that order.

But the tough problem was to obtain the incremental variation of capacitance. It was solved in two steps. First, the exposed, or top, metal layer of the capacitor was deposited as some 1600 discrete metal "islands," 5 to 10 mils on a side and with dielectric separation of 1 to 2 mils. For this segmented layer, a sweeping, sector contact had to be created.

It was here that the greatest contribution was made: A contact system was developed with negligible electrical resistance and with low shaft torque (3 to 4 inch ounces).

The contact element was formed of a fine-woven metal mesh backed by a silicone rubber pad and a spring-loaded washer. The fine weave provided several contact points for each island. Angular rotation of the contact sector varied the number of islands connected, as well as the output capacitance.

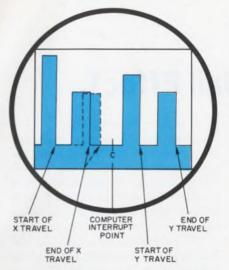
These same techniques were then applied to produce the variable networks of Sprague's device. (See figure and photo. The resistive elements appear black in the photo.)

Capacitors fabricated with the thick-film techniques used here are currently of low voltage and suitable for applications of from about 20 Hz to 100 kHz.

## Computer troubleshoots as it automates a process

Most automatic industrial control systems monitor only the input and output of a controller; so if there's a malfunction in some part of the system, the entire process must be shut down to allow troubleshooters to go to work. A new computer feature being offered by General Automation of Orange, Calif., gives operators real-time access to a memory register inside the computer. Switching, sequencing, positioning, timing and other parts of the total process can be checked while the system is in operation. Troubleshooting can be performed and preventive maintenance scheduled without shutting down the manufacturing process.

This feature, called the Autovue system, is being offered in General Automation's SPC-16, a 16bit, 480-nanosecond minicomputer. The system requires an oscilloscope



Real-time examination of machine tool travel, the way Autovue might show it. Under normal conditions, the X and Y rate of travel would be the same (solid trace). Improper lubrication, a faulty bearing or dirt might cause the travel to be reduced (dashed line). Maintenance personnel could observe this and schedule service. The computer interrupt would stop the process automatically if the operation degraded to that point.

or other time-based display instrument to be connected to the console display register through a digitalto-voltage converter. The operator inserts digital patterns from memory (corresponding to the process under computer control) and displays the patterns on the scope. Thus portions of the process under control of the computer are viewed as time-based displays.

As Neal Young, product manager at General Automation puts it: "The Autovue allows a visual correlation between the process, program and computer without taking the computer off line or interrupting the process."

For example, in a computercontrolled chemical process plant, the opening and closing of valves might be indicated on the display. A template matching the ideal scope display pattern can be compared to the display representing the process. Extension of the timebase could indicate a faulty valve.

In a computer-automated machine tool, the scope display might be used to note time-based irregularities in X and Y travel while the machine is in operation. Any irregularities that exceeded an outof-tolerance limit could trip a computer interrupt and stop the process.

# filters....

To fit any requirement. Frequencies from 10MHz to 13GHz. Low insertion loss. Wide power range. Bandwidth from 1% to 120%. Choice of connectors. Fixed bandpass or lowpass, tunable, cavity.

You name it. Texscan can supply it. 48 hours for most models. Call us collect. We'll give you an immediate answer with model numbers to match your specs.

If your problems require a custom design, we'll build it. Whatever is necessary—folding, bending, connectors, mounting. You'll find nobody knows more about filters than Texscan. Call or write for catalog with specs, response diagrams and insertion loss curves. Texscan Microwave Products, subsidiary of Texscan Corporation, 7707 N. Records St., Indianapolis, Ind. 46226. AC317/545-2101.

### **Fixed Frequency**

Bandpass or lowpass. A wide selection of filters from 10MHz up. As small as 1/4 " with choice of connectors.



### Tunable

Complete versatility for lab use. Each model covers more than an octave within the frequency range of 48MHz to 4GHz. Three or five section response with 3db bandwidth of 5%.



### Cavity

For low insertion loss, high selectivity applications. From 30MHz to 3000MHz. Two through six section Chebishev response. Low frequency operation with 1/4 wavelength or helical coil design.





## **Frictionless transducer uses Hall Effect**

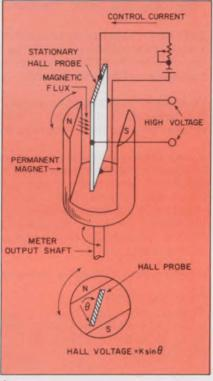
A transducer that operates on the Hall Effect principle produces an output voltage directly proportional to a small rotary shaft displacement. Since the output is electrical rather than mechanical, wear and tear on components is said to be drastically reduced.

The transducer was developed by an aerospace technologist, David Smith, at the National Aeronautics and Space Administration's Langley Research Center in Hampton, Va.

The principle of the transducer is applicable to any meter with a rotary shaft that responds to changes in physical magnitude.

The transducer transmits its output, as does any conventional mechanical-to-electrical transducer, by wire or telemetry to a terminal for display, storage or computer processing.

As shown in the schematic, a Hall probe (a plate of an appropriate conductor or semiconductor) is rigidly suspended between the poles of a permanent magnet fixed to the meter output shaft. With a constant control current supplied to contacts at the ends of the



Transducer based on Hall Effect.

probe, the output voltage generated between contacts on the sides of the probe is directly proportional to the sine of the angular displacement of the meter shaft.

"Since the sine of the angle and its measure in radians rapidly approach equality for small angles, the voltage output and meter shaft rotation for angles ranging from 0 to  $6^{\circ}$  may be accepted as being directly proportional." NASA says.

"A voltmeter connected to the Hall transducer output can then be calibrated to give direct readings of meter shaft rotation on a linear scale extending over about  $\pm 6^{\circ}$ ."

With proper shaping of the magnetic field between the magnetic poles, or the use of a specially designed Hall probe, the voltage output linearity of the transducer can be extended to a much larger range of shaft rotations—approximately  $\pm 30^{\circ}$ .

Where nonlinearity outputs are acceptable, the transducer can be used, for measurement of angles up to  $\pm 90^{\circ}$ .

A prototype has been built and tests are under way at the Langley Research Center.

Information on the rights for the commercial use of the transducer are being offered by NASA, Code GP, Washington, D. C. 20546.

## Direct sunlight can't damage new color TV camera

A color television camera that moon explorers can point directly toward the sun without damage and that is also sensitive to dim light has been developed by RCA's Astro-Electronics Div., Princeton, N. J.

The camera uses RCA's new Silicon Intensifier Tube, which, the company says, "has a brightness magnification never before achieved in a color TV camera."

Most TV tubes have a smooth imaging surface of photoconductive material that can be burned by bright light or damaged by vibration. The imaging surface of the Silicon Intensifier Tube consists of almost 400,000 individual silicon



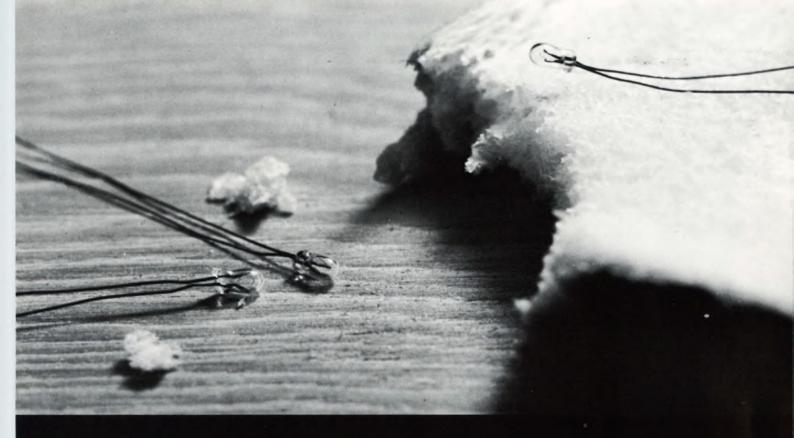
**Color TV space camera** withstands light from sun gun without damage.

diodes, making it immune to extreme sunlight.

The camera has a passive thermal control system that permits continuous operation on the moon. It operates from  $-250^{\circ}$ F to  $+250^{\circ}$ F.

Two cameras will be delivered to NASA this summer under a \$196,500 contract. Each camera weighs 10 pounds and measures 4 by 6-1/2 by 16-1/2 inches, including the lens. The camera will transmit a 525-line picture at 30 frames per second.

The tube's low-light-level performance is better than that of silicon vidicon, RCA says. In fact "it is the best now available."



Chicago Miniature's new low current, fine wire lighting bugs need only a fraction of the current normally required for sub-miniature lamps.

These T-1 and T-3/4's have an average current drain of only 8-21 ma., and are specifically designed for applications requiring illumination from low current level circuits.

A new process developed by Chicago Miniature gives our bugs well shaped, stress-free fine wire filaments which result in superior reliability and life performance.

Their ability to be driven directly from low output integrated circuitry eliminates the need for separate driver circuits. And, all of these lamps are aged for a minimum of 16 hours to insure long lamp life and dependable operation.

For complete information on these low current, fine wire Lighting Bugs, circle the reader service number or write for catalog CMT-3A. For application assistance contact your Chicago Miniature Sales Representative. For off-theshelf delivery, contact your local authorized Chicago Miniature Electronic Distributor.



CHICAGO MINIATURE LAMP WORKS 4433 N. Ravenswood Ave. Chicago, Illinois 60640 (312) 784-1020

a GENERAL INSTRUMENT company

## THE LIGHTING BUGS

# This bug feeds on practically nothing.



This fiberglass case, designed and manufactured by H. Koch & Sons to house the instruments shown in front of it, was shipped from Dayton, Ohio, in October, 1951, and arrived back in Dayton in June, 1952. During this eight months it travelled a total of 19,000 miles by rail, air, boat and truck including three months storage in Panama. (The route is shown on the map.) At the end of the odyssey, both the instruments and the case were in perfect condition.

# STORAGE TRANSIT OPERATIONS

Kuch fiberglass cases for delicate instrumentation have been designed to withstand high impact . . . to be watertight . . . to serve as an operating cabinet for the instruments . . . to register humidity, temperature and pressure inside the case. And they do all this in handsome, durable fiberglass that doesn't dent, scratch or lose its finish because fiberglass color permeates throughout. Write today for our "H" brochure or call Ray DuYore about your immediate requirements for cases protecting valuable, delicate instruments.



G

H. KOCH & SONS DIV. Global Systems A Systems Division of GULF + WESTERN INDUSTRIES

Koch Road, Corte Madera, CA 94925 • Phone: 415/924-3510 TWX: 415/457-9131

FROM

# Now read this...



Actual Size

# 14 digits in 14 centimetres with the new Philips PANDICON\*!

Putting numbers into electronic calculators, computers and data terminals isn't so difficult these days. But getting numbers out — legibly and economically — can be another matter.

#### Unless, of course, you've heard about Philips' new PANDICON fourteen-decade integrated readout tube, type ZM 1200.

Its legibility you can see for yourself. No more unnatural spaces between digits. Decimal points and punctuation marks where you expect them to be. Coherent numbers instead of 14 separate digits — all in a space less than the width of this page. But there are other advantages too. *Economy* for example. All 14 digits in one and the same tube. To provide this display with ordinary single tubes, somebody would have to make 168 external connections. The PANDICON needs only 27. Interconnections are inside — protected from damage. You save on drive components because only one decoder-driver is needed for the full 14-digits display. You save on power too — it consumes only 1.5 to 2 W.

Best of all is the *reliability*. We're not ready to quote Mean-Time-Between-Failure figures yet, because, after hundreds of thousands of life-test hours, we haven't had enough failures to make statistically significant conclusions. It may take some time yet, as we anticipate an MTBF of 500.000 hours.

INFORMATION RETRIEVAL NUMBER 38

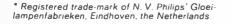
Meanwhile, we've given you a full one-year guarantee on this tubewith the strong suspicion it will live 10 times as long! After all we have over 60 years experience in gasdischarge physics.

If 14 digits are too much, we can offer you 8, 10 and 12-digit tubes soon.

Our engineers have also developed a Dynamic Drive Module type DDM 14 to go along with the PANDICON. Everything is described in our new PANDICON data file, which is yours for the asking.

Philips Electronic Components and Materials Division, Eindhoven, the Netherlands.

Distributed and sold in the U.S. by: Amperex Electronic Corporation, Providence Pike, Slatersville, R. I. 02876.



# An indispensable design tool...

# the inaugural volume in the Hayden Series in Materials for Electrical and Electronics Design!

# MATERIALS FOR CONDUCTIVE AND RESISTIVE FUNCTIONS

G. W. A. DUMMER, Formerly Superintendent Applied Physics Royal Radar Establishment, British Ministry of Technology

Written by an internationally recognized authority, this volume satisfies the need for a comprehensive, applications-oriented reference on conductive, superconductive, contacting, and resistive functions. It is exceptionally broad and detailed in coverage, setting forth the basic phenomena for each specific function, describing how the materials for each are used in component parts, and providing sufficient basic data to prepare the reader for problems which may be met in specific applications.

In cases where combined materials are part of the design, such as cables and wires, brief data is given of dielectrics, etc. in order that reasonably complete coverage is available. More than one-hundred-forty charts, tables, and diagrams provide rapid access to properties of materials for a specific requirement. Extensive references are included to facilitate further study.


#### Thorough descriptive coverage ... more than 140 charts, tables, and diagrams.

Conductive Functions. Introduction to the Principles of Conduction in Low- and High-Resistivity Metals. Tables of Physical Properties of Conducting Materials. Materials, Applications, and Characteristics of Hook-up Wires, Covered Wires, Bus Bars, Transmission Cable, and Microwires. Materials, Applications, and Characteristics of Magnet Wires. Materials, Applications, and Characteristics of RF Cables, Materials Applications, and Characteristics of Printed Wiring Conductors. Materials, Applications, and Characteristics of Integrated Circuit Conductors. Superconductive Functions. Phenomena and Environments Associated with Superconductivity, Superconducting Switching Devices, Materials with High Field Superconducting Capabilities. Contacting Functions. Contact Functions and the Physics of Contact Phenomena. Contact Materials, Applications, and Tables of Properties. Basic Connection Methods in Electronics. Make and Break Contacts, Plug and Socket Functions, Switching Functions, Relay Functions, Sliding Contacts, Wear, and Noise Phenomena. Resistive Functions. Conductivity, Resistivity, Resistance, and Temperature Coefficient of Resistance, Materials, Applications, and Characteristics of Fixed and Variable Resistors. Materials, Applications, and Characteristics of Resistive Films. Index.

**G. W. A. Dummer,** author and co-author of scores of books on all aspects of electronics, presently devotes all his time to writing and consulting activities. A pioneer in reliability, thin-film circuits, and semiconductor integrated circuits, he initiated much of the British Government's research in microelectronics. His earlier contribution to the development of radar and radar synthetic trainers earned him Britain's award, Member of the British Empire, and America's Medal of Freedom. Mr. Dummer is a Fellow of the I. E. E., the I. E. And the I. E. R. E.

#### Subscribe at 15% savings, or order individual volumes on 15-day free examination ... mail this coupon today!

□ Subscription terms: Please enter my sub- scription to the Hayden Series in Materials for Electrical and Electronics Design. Each title will be automatically shipped as published, and billed at 15% discount. This subscription may be cancelled at any time.	Name Firm Address	
□ Single volume order: 15-day Free Examina- tion. Please send #5636, Materials for Con- ductive and Resistive Functions, \$13.95, on a 15 time I will remit payment, plus postage, or retu enclosed. (Hayden pays postage with same return	5-day Free Exam rn the book wi	MW-5 the end of that
Send further information on the series.		5640
On all overseas orders payment i HAYDEN BOOK COMPANY, IN		N.Y. 10011



326 pages, 6" x 9", illustrated, clothbound, #5636, \$13.95

Save 15% on this volume! Enter your subscription to this valuable new series today!

# Hayden Series in Materials for Electrical and Electronics Design Alex E. Javitz, Editor-in-Chief

A series of integrated engineering books designed to meet the practical needs of all who design electrical and electronic components, devices, equipment, and systems. Offering a unified approach which treats materials according to functional classes, the books provide an essential background in fundamental principles, combined with immediately workable data and techniques for both conventional and advanced applications. Each volume also discusses the relationship between the fundamental nature of materials (microscopic properties) and their functional performance (macroscopic properties).

Forthcoming volumes in the series:

Materials for Semiconductor Functions, #5638, E. G. Bylander

Materials for Structural and Mechanical Functions, #5637, G. Koves

Materials for Magnetic Functions, #5635, F. N. Bradley Materials for Electrical Insulating and Dielectric Functions, #5634, H. L. Saums and W. W. Pendleton Materials for Combined Functions, #5639, E. Scala An interdisciplinary volume in the series, Materials Science and Technology for Design Engineers, #5640, edited by Alex. E. Javitz, provides an advanced exposition of the basic structure and molecular behavior of all relevant materials. Approximate price of each forthcoming volume, \$18.00.

Alex. E. Javitz, Editor-in-Chief of this series, is currently a technical consultant to industry. Formerly an editor of electrical and electronics magazines, Mr. Javitz is widely known in materials and related fields.

Add these valuable references to your library automatically — enter your subscription today!

# The best power supply for driving operational amplifiers is one specifically built to drive operational amplifiers. We make it. We call it our OA series.

(In case you missed the connection, that's short for operational amplifier.)



When you're designing a power supply that will only be used to drive op amps, there are a lot of things you can do to make it better than "general purpose" dual output power supplies. You can start by "zeroing in" on  $\pm 12$  and  $\pm 15$  VDC and offer 0.01% regulation at either of those voltages. You can

You can start by "zeroing-in" on  $\pm 12$  and  $\pm 15$  VDC and offer 0.01% regulation at either of those voltages. You can build in a common reference to assure absolute tracking of both the positive and negative outputs so they won't drift independently. You can design a 0.5 amp unit that weighs a mere 4 pounds and measures only 5.0" x 2.5" x 4.38".

(Incidentally, a 5" height dimension is standard on all OA power supplies, making them all rack mountable.)

You can tackle price next and offer the same 0.5 amps unit for as little as \$107. Then, of course, you can build them by the hundreds for immediate delivery . . . anywhere. Our new OA series is available from 500 mA to 3.7 amps

Our new OA series is available from 500 mA to 3.7 amps with optional overvoltage protection available in all ratings. Get one tomorrow...or five...or ten...or a hundred. They're on the shelf.

#### acdc electronics inc.

Oceanside Industrial Center, Oceanside, California 92054, (714) 757-1880

# **OA** Dual Output Power Supply Modules for OP Amps /

## Specifications

acdc electronics, inc. oceanside Industrial Center, Oceanside, California 92054, (714) 757-1880

Nominal Output Voltage	Voltage Current Range Rating			Maximum Dimension (inches)		Weight approx.	Case	Model (Add — 1 for Overvoltage	
(VDC)			H	W	L	(lbs.)	Size	Protection)	Price
±12	11-13	0.350 @ 71°C	5.00	0.50	4.20			OA12D0.5	119.00 Add \$20 fo
±15	14-16	0.425 @ 55°C 0.500 @ 40°C	5.00	2.50	4.38	4	J2 —	OA15D0.5	overvoltage protection
±12	11-13	0.750 @ 71°C	5.00	3.12	4.37	5	Al	OA12D1.1	149.00 Add \$20 fo
±15	14-16	0.900 @ 55°C 1.1 @ 40°C	5.00	3.12	4.37	5		OA15D1.1	overvoltage protection
±12	11-13	3.0 @ 71°C 3.5 @ 55°C	5.00	5.25	6.00	11	C1	0A12D3.7	195.00 Add \$20 for
±15	14-16	3.7 @ 40°C	5.00	5.25	0.00	11		OA15D3.7	protection

\*See also new IC line of 5 volt power supplies

Input	105-125VAC, 47-63Hz (usable also to 400Hz — consult acdc for derating).
Output	Voltage range shown in table is continuously variable between limits by externally accessible screwdriver adjustment of multiturn pot. Output is floating. Current: zero to full load as shown in tables.
Regulation	0.01% or $0.001$ volt for line changes of $10%.$ $0.01%$ or $0.002$ volt for NL to FL changes.
Ripple	0.5 mV or $0.001%$ max. RMS (whichever is greater).
Stability	Maximum $0.1\%$ or $10mV$ for eight hour period after initial warmup.
Transient Response	Output voltage returns to within regulation limits within $50\mu$ sec in response to a $50\%$ step change in load current.
Remote Sensing	Terminals are provided to maintain regulation at the load, compensating for the DC voltage drop in the load cable.
Ambient Temperature	Operating: Full rated output at operating temperatures of 0° to 71°C without forced air or heatsinking. Storage, $-55^\circ\mathrm{C}$ to $+85^\circ\mathrm{C}$ .
Mil Specs	The listed catalog models are constructed with the highest quality components and have MTBF ratings in the neighborhood of 50,000 hours per MIL-HDBK-217. acdc will also build supplies to meet specific MIL specs such as MIL-E-4158A, MIL-E-16400, MIL-T-21200, and meet environ- mental requirements such as MIL-E-5400, MIL- E-5272, MIL-E-4970, and RFI specs MIL-I-26600 and MIL-I-6181. acdc's own environmental lab- oratory is able to perform qualification testing

	when required and is used extensively to prove out designs. In order to provide the most effi- cient design, customer inquiries are invited, out- lining exact specifications and environmental conditions required for the end product.
Weight	See table.
Mounting	Unit can be mounted in any position on either one of two sides. Mounting faces have threaded mounting holes.
Dimensions	H-W-L dimensions for individual models are given in the table.
Overload Protection	All models are inherently protected against over- load and short circuits of any duration. No fuses or reset buttons are used — automatic recovery is electronically accomplished.
Overvoltage Protection (Optional)	Overvoltage protection "crowbars" both voltages to near zero in the event of a rise of one or both of the voltages of 20% or 4 volts (whichever is greater).
Connector	Solder hook terminal header.
Construction	Modules are constructed of heavy gage alumi- num with integral extruded heatsinks; color is black. Removable covers of perforated steel have a light gold enamel finish. Regulating circuitry is mounted on a PC board.
Output Impedance	$DC = -1 KHz \ 0.0001 \ R_L \ or \ 0.001 \ ohm \ max.$ 1-10KHz $0.0003 \ R_L \ or \ 0.01 \ ohm \ max.$ 10-100KHz $0.006 \ R_L \ or \ 0.3 \ ohm \ max.$ (whichever is greater). $R_L = rated \ load.$
Temperature Coefficient	Maximum .015% or 1mV/°C.

# Technology Abroad

# Rapid growth reported in Israeli electronics

After Japan, what industrial country has one of the fastest growing electronics industries in the world? Answer: Israel.

Figures just released by the Government of Israel reveal that since 1960 the tiny industry there has been growing at an average annual rate of 17%. (The Japanese are out of sight, enjoying a 44% increase in factory sales in 1968 over 1969.)

Even more impressive is the fact that Israel's electronics output accounts for 8% of its Gross National Product—about \$4.6-billion. In the advanced countries of the world, the electronics industry's share of the GNP is usually 2 to 3%.

Avner Tal, scientific consultant to the Government of Israel Investment & Export Authority, notes that most of the country's electronics output goes for defense needs. There's little left for export. There are now 4000 workers in the Israeli electronics industry, he said.

#### Electronic 'eyes' help run new supertanker

A 227,000-ton supertanker launched earlier this year at the Götaverken shipyard in Sweden has an advanced electronic system that continuously monitors 160 of the engine room's vital parameters. The parameters include engine pressures, temperature and propeller speed.

Developed jointly by Götaverken and Saab, the aircraft and car manufacturer, the equipment provides for indication, alarm and recording. Analog signals for all parameters are displayed on a compact central panel. By pressing one of the 160 buttons, the operator can read the desired parameter instantly in the appropriate units, kg/cm<sup>2</sup>, degrees C, etc. Alarm signals are provided for parameters that do not require constant monitoring. A printer-readout for selected analog signals is also available.

#### Parisian movie camera runs on solar power

A solar-powered movie camera, with batteries that are recharged by built-in, flexible cadmium telluride solar cells, has been developed by La Radiotechnique Compelec of Paris. Several panels, each containing from 20 to 24,  $15 \times 18$ mm solar cells, are attached to the surface of the camera housing. With normal sunlight of 1 kW per square meter, about 7 to 8 V and 30 mA is supplied by the solar cells—sufficient for recharging the movie-camera batteries.

#### 'Noiseless' lamp built

Conventional discharge lamps, including fluorescent and mercury, sometimes create static that interferes with television and radio reception. Now Toshiba, in cooperation with the Japan Broadcasting Corp., has developed what it calls the world's first "noiseless" mercury lamp. The noise level has been reduced to 1/20th that of conventional lamps, Toshiba says.

#### **ATS-1 telephony tested**

The Australian Post Office and NASA are concluding tests this month with the ATS-1 satellite over the Pacific to determine the feasibility of using satellites for telephone service to thousands of subscribers in the remote "outback" regions of Australia.

INFORMATION RETRIEVAL NUMBER 26

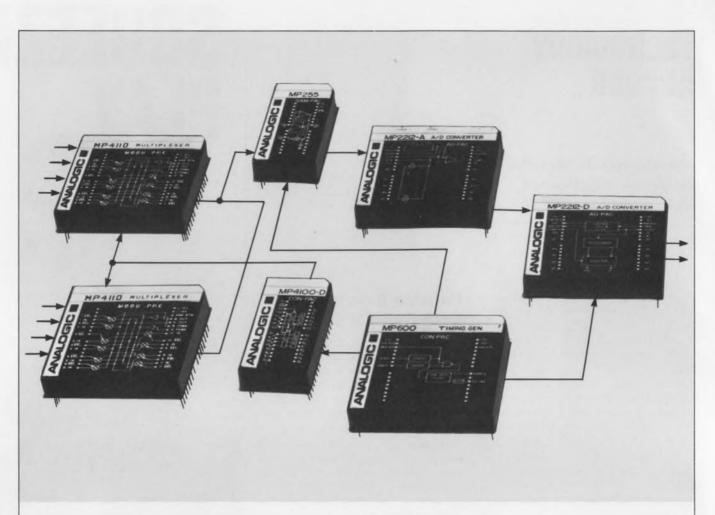
When every available inch on your circuit board is critical, bulky trimmers just won't do. Johanson's new Vertical Mount series allows you to "squeeze in" the added capacitor punch of an air trimmer, in less than half the space. Four basic models, all with high Q and low temperature coefficients, are available with both single and double leads. Before you get caught in a squeeze, send for full details on Johanson Vertical Mount capacitors.

SQUEEZE PLAY



MANUFACTURING CORPORATION

400 Rockaway Valley Road, Boonton, N.J. 07005 (201) 334-2676



# ANALOGIC INTRODUCES

Analogic's new **Modupac**<sup>™</sup>line is the first complete "building block" family of signal conversion modules. We've engineered them with fifthgeneration techniques to handle virtually all A/D and D/A applications. They're available as independent single units, or in any combination. And they're easily interconnected to form all or part of a limitless range of systems. However you specify them, Analogic **Modupac**<sup>™</sup> modules offer you the following advantages:

- □ Pre-system engineered for maximum performance and high M.T.B.F.
- □ Both electrostatically and electromagnetically shielded for complete freedom of module positioning ... yet easily repairable.
- Standardized terminal arrangement insures ease of interconnection.
- ☐ Totally compatible with high-density, pluggable-card structures — 0.1" pin spacing insures compatibility with "DIP" sockets.
- 3 plan sizes: 1" x 2", 2" x 2", and 2" x 4"; most are 0.39" high.

Function for function, Modupacs have the best price-performance ratio available.

Audubon Road, Wakefield, Massachusetts 01880 Tel. (617) 246-0300 TWX (710) 348-0425

# Jid you know?

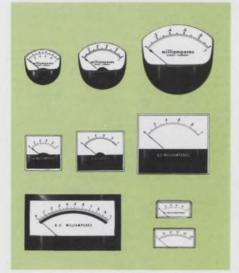
General Electric AC VOLTAGE STABILIZERS respond instantly to give you voltage that is constant... constant, constant

Send in this coupon for free bulletin giving complete details on GE AC Voltage Stabilizer features, ratings and application data; or see your GE sales representative today.


\* Output voltage is stabilized in less than 2 cycles for transient line drop of 30%.



ection 413-35 Jeneral Electric Company chenectady, New York 12305		
lease send me free bulletin tabilizers.	GEA-7376 on AC Line	Voltage
SAME		
OMPANY		
TITLE		
ADDRESS		- i North
	STATE	_ZIP
and the second second second	State of the state of the	1.



Honeywell's versatile line of precision meters.



# Now that versatile line of precision meters is **Jewell**

Same plant. Same people. Same meters that were made popular by superior styling, design and quality. Only now they're Jewell. Everything else is the same—including the compact, frictionless movements and self-shielded, low-cost construction. So, when you need a meter for your application, the best place to find it is still Manchester, N.H. Write for our spanking new catalog... or get in touch with our nearest sales representative, distributor or mod-center.





INFORMATION RETRIEVAL NUMBER 29

# Washington BUREAU DON BYRNE, WASHINGTON BUREAU

#### **B-1** avionics expected to be off-the-shelf systems

The \$1.4-billion B-1 bomber contract has gone to North American Rockwell, but the half-billion-dollar avionics contracts for the airplane are still very much up for grabs. Although the Air Force has not said what it wants yet, an effort to cut cost overruns and hold the line on prices may be pointing the way to off-the-shelf electronics, updated to fit the needs of the bomber. This is expected to hold total spending for electronics at or below early estimates.

#### **FAA tightening procurement procedures**

While the Federal Aviation Administration will remain a lucrative market for R&D contracts (an estimated \$600-million in the next 10 years) don't look for procurement contracts to follow R&D awards automatically, as in the past, unless the equipment performs well. Successful R&D bidders will have to prove that their production electronic equipment will work as well as that built under the R&D programs. Recent Congressional hearings and press criticism of the agency have stressed the poor delivery records of contractors whose costs have exceeded the original procurement contracts, and the agency is getting shy of such criticism.

#### Congress weighs entry into the computer age

The computer is going to Congress, but the how and when of its arrival will be determined by politics. The proposed Legislative Reorganization Act of 1970, scheduled for floor action soon, carries a provision in Title IV that would establish a Joint Committee on Data Processing. Practically every member of Congress agrees that computers are needed to handle the ever-increasing mountain of legislative data, files, mailing lists, federal grants and contracts, voting analyses, Congressional documents and scores of other jobs. But the disagreement is over who will run and control the system. The act calls for a joint House-Senate committee. Many members of the House feel that it should have its own system, because of the difference in scope of the two bodies; other members think the entire process should be run by the Library of Congress's Legislative Reference Service. Many Republicans are likely to oppose any computer system for at least two years, believing that installation of the machines would give the Democratic majority a leg up on the 1972 elections. The proposed Reorganization Act, while setting up the joint committee, would also establish a director of data processing at \$40,000 a year-or just \$2,000 less than a Congressman's salary. His assistant would be paid \$36,000. Meanwhile the Clerk of the House of Representatives is proceeding with plans to let a contract for the study of just how House members would use computers. There are other undertones in the bill: Congressional committees and individual members would

## Washington Report CONTINUED

no longer be at the mercy of such executive agencies as the Bureau of the Budget for information and research on which to base policy decision. And there is some belief that a properly equipped Appropriations Committee could take back the job of drafting the Federal Budget, something it gave up 50 years ago. While the argument boils, the old timeconsuming, laborious and ineffective practices continue—the Senate, for instance, still pays its 4,500 employes in cash.

#### NASA moves toward establishing a moon base

The National Aeronautics and Space Administration has awarded a \$320,000 contract to North American Rockwell Corp.'s Space Division in Downey, Calif., to study all aspects of establishing a base on the moon. The company was one of 18 aerospace contractors invited to submit bids on the 11-month study.

The North American team will define and analyze the kinds of lunar exploration missions that are desirable and possible. It will establish the major requirements for the missions and develop conceptual descriptions of the base itself.

Moon bases with and without orbiting lunar vehicles will be described, plus mobile systems for the moon's surface, both roving and flying.

NASA's Marshall Space Flight Center, Ala., will monitor the study.

#### Western Union bids to supply computer services

The Western Union Telegraph Co. has asked the Federal Communications Commission for permission to sell computer services to dataprocessing suppliers when the company's computers are not being used to switch messages.

Permission would result in FCC's waiving its preliminary determination that required companies furnishing data-processing services to do so through separate affiliated corporations.

Full utilization of its computers, Western Union contends, will permit lower costs to users of both communications and data processing.

In another move to expand, Western Union has already scored. FCC has granted it permission to buy the Bell System's Teletypewriter Exchange (TWX) Service. Cost of the system is approximately \$90-million. Working capital will bring Western Union's total TWX investment to about \$118-million.

#### DCA to get 15 computer systems instead of 34

The Defense Communications Agency's long-awaited authorization for 34 new standardized computing systems—with an option to buy 53 more—has been cut. DCA will now get 15 systems for sure, with an option to buy 20 more at a later date.

Software, which is now handled locally at each of the agency's 16 IBM/360 computer centers, will be provided by a newly-created centralized office called the Joint Technical Support Activity in Washington, D.C.

Requests for proposals to bid on the computer contract will be issued soon by the Air Force Systems Command's Electronic Systems Div., Hanscom Field, Bedford, Mass.

# tektronix expands the 7000 series

#### New Three-Plug-In Mainframe New Dual Time Base Plug-In

A third mainframe and a fifth time base are added to the growing 7000-Series. The *NEW* 7503 THREE-PLUG-IN OSCILLOSCOPE offers bandwidths up to 90 MHz, depending on the plug-in selected. The *NEW* 7B52 Dual Time Base features four sweep modes: Main, Intensified, Delayed, and Mixed. The Mixed Sweep is CALIBRATED, allowing you to MEASURE . . . not just MONITOR.

Simultaneous measurements can be made by multiple plug-ins with widely different features. Some of the features of the fourteen plug-ins currently available are: dual-trace, 75 MHz at 5 mV/div (four-trace, 75 MHz with two units) • differential, 100,000:1 (100 dB) CMRR at 10  $\mu$ V/div • differential comparator, 75 MHz at 1 mV/div and comparison voltage accurate to 0.1% • random or sequential sampling, 25-ps risetime (depending upon the sampling head) • two single-trace amplifiers, 75 MHz at 1 mA/div.

For faster and easier measurements, Auto Scale-Factor Readout, which is exclusive to Tektronix, labels the CRT with time/div, volts or amps/div, invert and uncal symbols, and automatically corrects for 10X probes and magnifiers. All the data is on the CRT, where you need it, for faster measurements with fewer errors. And, looking into the future, the readout system is designed to meet needs other than of today's plug-ins.

The CRT display above is just one example of the flexibility and measurement ease that is YOURS when you use an oscilloscope that features Auto Scale-Factor Readout and dual vertical amplifier plug-ins. Pulse width, period, amplitude, and aberrations are all quickly measured in ONE display by applying the same signal to both amplifiers. With the 7B52 Time Base in the MIXED mode, two different



sweep speeds are displayed simultaneously—the first 4 div at 100  $\mu$ s/div, the last 6 div at 10  $\mu$ s/div (the delay time multiplier control can be rotated to start the faster sweep at any point on the main sweep). The DC offset feature of the 7A13 Differential Comparator Amplifier is used to obtain the bottom trace. With a deflection factor of 100 mV/div, the pulses are effectively 100 divisions high, giving the resolution needed to detect aberrations and precisely measure pulse amplitude of —9.91 V (accurate to 0.1%).

For even greater versatility, 2 four-plug-in mainframes are available, the 7704 (150-MHz) and 7504 (90-MHz) Oscilloscopes. The 7000-Series does not require a full complement of plug-ins, you can start with only one horizontal and one vertical plug-in and add more as your measurement requirements change. When your plans call for the purchase of a new oscilloscope, evaluate the Tektronix 7000-Series . . . it's EXPANDABLE.

Your Tektronix field engineer will gladly demonstrate the complete VERSA-TILITY of the New Tektronix 7000-Series Oscilloscope System, in YOUR lab with YOUR signals. Contact him locally or write: Tektronix, Inc., P. O. Box 500, Beaverton, Oregon 97005. See your 1970 Tektronix catalog for complete specifications.

Prices of instruments shown:

7503 — 90-MHz, Three-Plug-In Oscilloscope	\$1775
7A16 — 90-MHz, Single-Trace Amplifier	600
7A13 — 75-MHz, Differential Comparator Amplifier	1100
7B52 — Dual Time Base	900
U.S. Sales Prices FOB Beaverton, Oregon	
Available through our new leasing plan.	



ELECTRONIC DESIGN 14, July 5, 1970

INFORMATION RETRIEVAL NUMBER 31

# FROM THE USA BALANCE AND A DEALER STRUCTURE ST

Krohn-Hite pioneered the development of reliable, variable electronic filters. These filters can offer a variety of functions such as low pass, band pass, high pass and band reject in a single instrument. They also provide complete flexibility of adjustment for both high and low cutoff frequencies over a frequency range of six decades. Since both cutoff frequencies can be independently varied over wide limits, the center of the pass band or rejection band can also be placed at any desired frequency.

Since Krohn-Hite filters are active, they provide an overall gain of unity (no insertion loss). They offer very high input impedance, require no appreciable signal power and are

#### THE FINEST IN VARIABLE ELECTRONIC FILTERS

not sensitive to the value of source impedance. Their low output impedance makes the frequency response independent of the load impedance. Lowering the load impedance merely reduces the maximum output voltage obtainable, due to maximum current limitation of the output stage.

Every Krohn-Hite filter provides a choice of Butterworth or Low Q (transient free) transfer characteristic. These filters represent the optimum



New multifunction Tunable Filter, Model 3750.

practical approach to ideal filter characteristics, combined with versatility to give unsurpassed performance.

Yes, Krohn-Hite, innovators in filter design for over twenty years, is making waves again!

The table below lists all of the important features of the complete Krohn-Hite variable electronic filter line.

Frequency Range	Filter Model*	B	В	ictia H P	n L P	Add. Fealure	Freq. Acc. %	Attenuation Slope db_octave	Hum and Noise (RMS)	Max. Atten- uation	Output Volt Amps (RMS)	3 db Points	Approx. Shipping Weight Ibs kgs	Price U.S.A Only
.001 Hz - 99.9 kHz	3320			X	X	Batt. Op.	2%	24	0.5 mv	80 db	5v/50ma	dc-1 MHz	24/11	\$ 725
.001 Hz - 99.9 kHz	3322	X	X	X	X	Batt. Op.	2%	24/48	0.5 mv	80 db	5v/50ma	dc – 1 MHz	34/16	\$1395
.001 Hz - 99.9 kHz	3340			X	X	Batt. Op.	2%	48	0.5 mv	80 db	5v/50ma	dc - 1 MHz	27/12	\$1075
.001 Hz - 99.9 kHz	3342	X	X	X	X	Batt. Op.	2%	48/96	0.5 mv	80 db	5v/50ma	dc – 1 MHz	40/18	\$2075
.01 Hz - 99.9 kHz	3321			X	X	Batt. Op.	2%	24	0.5 mv	80 db	5v/50ma	dc - 1 MHz	24/11	\$ 635
.01 Hz - 99.9 kHz	3323	X	X	X	X	Batt. Op.	2%	24/48	0.5 mv	80 db	5v/50ma	dc – 1 MHz	34/16	\$1225
.01 Hz - 99.9 kHz	3341			X	X	Batt. Op.	2%	48	0.5 mv	80 db	5v/50ma	dc – 1 MHz	27/12	\$ 995
.01 Hz - 99.9 kHz	3343	X	X	X	X	Batt. Op.	2%	48/96	0.5 mv	80 db	5v/50ma	dc-1 MHz	40/18	\$1825
.02 Hz - 2 kHz	330B	X					5%	24	0.1 mv	80 db	10v/1ma	1 1 1 1 1 1 1 1 1 1 1 1 1 1 1 1 1 1 1	35/16	\$ 595
.02 Hz - 20 kHz	3750	X	X	X	X	Batt. Op.	5%	6, 12, 18, 24	0.2 mv	80 db	10v/2ma	dc - 1 MHz	26/12	\$ 850
.2 Hz - 20 kHz	3700	X		_		Batt Op.	5%	24	0.2 mv	80 db	5v/lma		19/9	\$ 550
2 Hz - 200 kHz	3550	X	X	X	X		5%	24	0.2 mv	60 db	5v/10ma	.2 Hz - 3 MHz	15/7	\$ 525
10 Hz - 1 MHz	3100	X					5%	24	0.1 mv	80 db	3v/10ma		17/8	\$ 590
10Hz - 3 MHz	3103	X					5%	24	0.15 mv	80 db	3v/10ma		17/8	\$ 640
20 Hz - 200 kHz	3500	X	-				10%	24	0.2 mv	60 db	5v/10ma		14/7	\$ 395
20 Hz - 2 MHz	3200	-	-	X	X		5%	24	0.1 mv	80 db	3v/10ma	dc - 10 MHz	16/8	\$ 450
20 Hz - 2 MHz	3202	X	X	X	X		5%	24/48	0.1 mv	80 db	3v/10ma	dc - 10 MHz	22/10	\$ 795

BP - Band Pass BR - Band Reject HP - High Pass LP - Low Pass \*Add suffix "R" for Rack mounting

For complete details, write: The Wavemakers: Krohn-Hite Corporation, 580 Massachusetts Avenue, Cambridge, Mass. 02139 U.S.A.



INFORMATION RETRIEVAL NUMBER 32

## How the Wizard of Barnes saved the little bug.

NCE UPON A TIME there was a little electronic bug. "I can flip-flop, I can gate, and do a lot of miraculous little numbers," he said modestly. "You see, however, people have a tendency to bend and break my arms and legs. Unintentionally, of course." "I see," said the Wizard. "I.C. is, in fact, what they call me," said the bug. "Ouch!" cried the bug, as the kindly Wizard broke one of his 14 arms. Uninten-

tionally, of course. "Thanks Dummy, you just rendered a but vital

but vital portion of my electronic function useless."

"Sorry," said the Wizard, waving his magic wand. "I shall devise a magic carrier to protect you and the millions like you on your travels across the land. And a magic 'contactor' to see you safely through burn-in and test equipment. The cost is exceedingly low, too." "Sensational!" cried the bug. "You've saved my life. How can I ever thank you?" "Easy," said the Wizard, taking out his order pad.

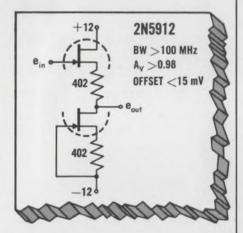


LANSDOWNE, PA. 19050 E (215) MA 2-1525

# VIDEO SOURCE FOLLOWER

**Problem:** You want a zero offset source follower, operating from DC to 100 MHz.

**Solution:** One Siliconix 2N5912 and two matched resistors as shown.



Half the device acts as a current generator for the source follower. Since the FETs are matched to less than 15 mV,  $V_{0S1} = I_D R_1 = I_D R_2 = V_{0S2}$  and near zero offset is achieved.

We have more applications information on this and other FETs. Just write or call!



2201 Laurelwood Rd. • Santa Clara, Calif. 95054 (408) 246-8000 Ext. 201 • TWX: 910-338-0227 In Europe: Siliconia Limited. Saunders Way. Sketty. Swamea, Great Britain

#### SIDELIGHTS

#### Our Management man goes to Washington

Have you ever visited your Congressman in Washington? Or taken a ride on the Congressional subway to the Capitol Building? Or had your lunch at next to wholesale prices in the Old Senate Building? Our Management Editor, Dick Turmail, hadn't until he took part, recently, in a series of interviews in the nation's capital.

To gather data for the cover story on p. 60, Turmail talked to a number of Congressmen located in various House office buildings, including the Rayburn, Longworth, and Cannon.

"To locate a legislator," Turmail says, "all you really need is his name. The building lobby guards supply the rest of the data—offhand."

"Congressman Ed Foreman of New Mexico moved yesterday, sir. He is now in Suite 1721," a Longworth Building guard replied to Turmail's query. He had neither paused in his answer nor checked a list. He has simply memorized the names, states, and suite numbers of 435 U. S. Representatives.

Although Congressional suites are similar in size and basic floor plan, each one displays the personality of its occupant. While some offices are festooned with state pennants and sports trophies, others might be mistaken for the local library. Most of the offices are staffed by pleasant people who seem happy to serve you.

A secretary on Sen. Mansfield's office staff was unhappy, however, when she was unable to supply a campaign button that Turmail had requested. "Oh," she said, "I'm sorry, but the Senator hasn't used a campaign button in his 28 years in Congress."



Management Editor Dick Turmail keeps posted on capital news while waiting for an interview in Washington.

# Now true precision in thin film networks.

Resistance networks for A/D and D/A conversion, digital volt meters and numerical control systems demand extreme precision. Allen-Bradley can deliver. Precision that starts with a patented chromium-cobalt resistive material vacuum deposited on a substrate made to Allen-Bradley specifications. Precision based on exclusive computer drawn grids. Precision backed by extensive design and testing facilities. Precision on a continuing basis assured by Allen-Bradley's 14 solid years of experience.


Add the reliability of a single substrate, uniform temperature characteristics, much lower attachment costs and you see why AllenBradley thin film networks are the logical replacement for discrete precision resistors.

SELECTED	SPECIFICATIONS
RESISTANCE RANGE	1K ohms to 2 megs, standard 25 ohms to 50 megs, special (Single substrate range – 10,000 to 1)
TCR LEVELS -55°C to +125°C	土 25 ppm/°C 土 10 ppm/°C 土 5 ppm/°C
TCR TRACKING	$\pm$ 5 ppm/°C standard to $\pm$ 1 ppm/°C special
TOLERANCES	Absolute to ± .01% @ +25°C Matching to ± .005% @ +25°C
RESOLUTION	Line width and spacing to 0001 inch
ENDURANCE	Exceeds MIL-R-10509F Characteristic E Procedure: MIL-STD-202D

Investigate the superiority of Allen-Bradley thin film networks. Write: Marketing Department. Electronics Division, Allen-Bradley Co., 1201 South Second Street, Milwaukee, Wisconsin 53204. Export office: 1293 Broad St., Bloomfield, N. J. 07003, U.S.A. In Canada: Allen-Bradley Canada Ltd., 135 Dundas Street, Galt, Ontario. Several standard networks are available through your appointed A-B industrial electronic distributors.

#### **ALLEN-BRADLEY**





Mellonics offers new automated diagnostic tools for detecting functional logic faults in sequential digital circuits. These computer programs have already cured test headaches in dozens of circuits, some with more than 400 logic elements.

Specifically, we have programs for: Logic Simulation which certifies design correctness; Test Sequence Validation which verifies that all potential func-

tional faults in a logic design will be detected by your test procedure; Automatic Test Sequence Generation which produces a test procedure assuring that all testable functional faults in a logic design will be detected.

These services are economical and easy to use with guaranteed full data security. For more information contact Test Systems Marketing.

#### MELLONICS SYSTEMS DEVELOPMENT DIVISION LITTON INDUSTRIES 1001 WEST MAUDE AVE., SUNNYVALE, CALIFORNIA 94086 (408) 245-0795



THIS IS A RELAY

#### A MERCURY-WETTED RELAY THAT OPERATES IN ANY POSITION

Don't be fooled by the dual-in-line package. It's a Logcell<sup>®</sup> mercury-film relay that is completely compatible with DTL/TTL power driver IC's. It operates in any mounting position without contact bounce. And you can mount it into DIP-drilled printed circuit boards or DIP sockets without special handling.

Logcell relays are quiet, too. Thermal noise is less than 1 microvolt; AC noise is below instrumentation levels. Load switching range is 10<sup>-6</sup> amperes to 1 ampere. And you can alternately switch low-level and power loads without contact degradation. Other features include bi-stable or mono-stable configurations, 0.05 ohms maximum contact resistance and an open-circuit resistance in excess of 10,000 megohms. Looking for reliability? Logcell relays have been tested to billions of cycles. Shock and vibration resistance add dependability to airborne, marine and other mobile equipment.

Need fast operation? A 2.5 millisecond speed meets switching requirements in automatic test equipment, A/D and D/A converters, low-level multiplexers and other computer peripheral equipment where high speed and low noise are important.

Logcell DIP relays open new vistas of switching system operation and packaging. For more information, write Fifth Dimension, Inc., Box 483, Princeton, New Jersey 08540. Or call (609) 924-5990.



# Letters

#### 'Unsung hero' sings praises of the ME

#### Sir:

Having just read your survey, "Engineers Want More Challenges," in the May 24, 1970, issue (ED 11, p. 96), I have some comments

Change "challenges" to "respect." Engineers have the respect of only intelligent management, which the survey indicates is lacking.

Also, your survey indicates that the electronics industry consists solely of electronics engineers. Unfortunately, most of management thinks so, too. But it is the mechanical engineer who is the unsung hero in the electronics field. Not only must he evolve designs into producible practicalities but he must contend with bad managers and egotisical EEs.

Remember, when it comes to the packaging of electronic devices, there is no such thing as an electrical part.

George Franklin

Scottsdale, Ariz.

#### Accuracy is our policy

It was incorrectly stated on page 32 of the June 21, 1970, issue (ED 13) that Duriron was developed by Engineering Development Corp. of Tempe, Ariz. Actually, Duriron was developed and first introduced in 1912 by the Duriron Co. of Dayton, Ohio. Furthermore, Duriron is but one of several materials which can successfully be used in a cathodic protection system.

In the Ideas for Design item, "Voltage Window Detector Provides Logical Output" (ED 10, May 10, 1970, p. 114) diode  $D_2$  is shorted. The connection between the  $R_2/D_2$  junction and  $D_3$  should be removed.

#### Get your free C103 SCR from your authorized **GE semiconductor distributor**

#### ALABAMA

Birmingham Forbes Distributing Co. (205) 251-4104 Muntsville Cramer/Hunstville, Inc. (205) 536-4493 Electronic Wholesalers, Inc. (205) 534-2461 ARIZONA

Phoenix Hamilton Electro of Arizona (602) 272-2601 Kierulff Electronics, Inc. (602) 273-7331

ARKANSAS Little Rock Cariton-Bates Co. (501) 375-5375

#### CALIFORNIA

Culver City Hamilton Electro Sales (213) 870-3301 El Mente G. S. Marshall Company (203) 686-0141 S. Marshall Company (203) 686-0141 Les Angeles Klerulf Electronics, Inc. (213) 685-5511 Mauntaln Viet Elmar Electronics (415) 961-3611 Hamilton Electro Sales (415) 961-3610 Obland Elit Electronics (415) 834-5888 Pela Alte Nervill Electronics, Inc. (415) 968-6292 Klerulf Electronics, Inc. (415) 968-6292 Klerulf Electronics (415) 968-6293 Riverside Electronic Supply (213) 683-8110 San Diege Hamilton Electro Sales (714) 279-2421 Klerulff Electronica, inc. (714) 278-2112 G. S. Marshall Company (714) 278-6350 Western Radio & TV Supply (714) 239-0361

#### COLORADO

Derver Electronic Parts Co. (303) 266-3755 Hamilton Electro Sales (303) 443-8551 L. B. Walker Redio Co. (303) 935-2401

#### CONNECTICUT

North Naven Cramer/Connecticut (203) 239-5641 Narwalk Arrow Electronics (203) 838-4851

Arrow Electronics (203) 838-4851 Waterbury Bond Radio Electronics, Inc. (203) 753-1184 DELAWARE

Wilmington Aimo Industrial Electronics (302) 656-9467

FLORIDA Lauderdale amer/Florida, (205) 566-7511 Hallywood Schweber Electronics (305) 927-0511

ILLINOIS

Addisen Namilton Electro Sales (312) 543-8500 Chicage Electronic Distributors, Inc. (312) 283≺ Chicage Electronic Distributors, Inc. (312) 283-4800 Newark Electronics Corp. (312) 638-4411 Semiconductor Specialists, Inc. (312) 279-1000

INDIANA Evansville lley Sound (812) 425-6173 Ohio Valley Sound (812) 425-6173 Indianagelis Graham Electronics, Inc. (317) 634-8486 Semiconductor Specialists Inc. (317) 243-8271

IOWA

Cedar Rapids Deeco, Inc. (319) 365-7551 KANSAS

Wichita Interstate Electronics Supply Corp. (316) 264-6318

KENTUCKY Leuisville P. I. Burks Co. (502) 583-2871

LOUISIANA

Lafayette Raiph's of Lafayette (318) 234-4507 New Orleane EPCOR (504) 486-7441 Sterling Electronics, Inc. (504) 522-8726

MAINE

Pertiand Holmes Distributors, Inc. (207) 774-5901

#### MARYLAND

Dedham Gerber Electronics (617) 329-2400 Nawian Cramer Electronics, Inc. (617) 969-7700 Springfield T. F. Cushing, Inc. (413) 788-7341 Schwaber Electronics (617) 891-8484

#### MICHIGAN

Detreit Radio Specialties Co. (313) 491-1012 Grand Ragide Newark-Industrial Electronics (616) 452-1411 Resterd

emiconductor Specialists, Inc. (313) 255-0300 MINNESOTA

Edina Lew Bonn Company (612) 941-2770 Minneapelis Checialists Inc. Semiconductor Specialists, Inc. (612) 866-3434

St. Paul Gopher Electronics Co. (612) 645-0241 MISSISSIPPI

Jackson Ellipsi llington Electronic Supply, inc. (601) 355-0561

#### MISSOURI

Kansas City Radio Lab. Inc. (816) 421-0171 Nerth Kansas City ECI Semiconductors Inc. (816) 421-8400 ECI Semiconductors Inc. (816) 421-8400 University City Olive Industrial Electronics (314) 863-4051

#### NEBRASKA

Linceln Company Difference Company Corp. (402) 434-8308 Electra Distributing Co. (615) 255-8444 Manahul Radio Equipment Co. (402) 341-7700 TEXAS

#### NEW JERSEY

 
 Schwarzer Electronics (Jub) 527-0311
 NEW JERSEY
 Data

 Schwarzer Electronics (Jub) 527-0311
 Camadan
 Filestronic Wolesalers, Inc. (Job) 666-1620
 Camadan

 Orianda
 Electronic Wholesalers, Inc. (Job) 864-1560
 Camadan
 Filestronic Wolesalers, Inc. (Job) 841-15601
 Supply Co., Inc.
 Stanitor Electronics (J214) 237-93131

 Harmond Electronics (J05) 241-5601
 General Radio Supply Co., Inc.
 Stanitor Electronics (J214) 237-93131
 Wholesalers, Inc. (J05) 841-5601

 GEORGIA
 Mamilton Electronic Scippi (J214) 424-3001
 Electronic Scippi (J214) 824-3001
 Electronic Scippi (J214) 824-3001

 Atlanta
 GeoRGIA
 Mit Electronic Scippi (J214) 935-9355
 Mit Electronic Scippi (J214) 937-93555

 Mit Electronics Co. (404) 355-2223
 Mit Electronics (G09) 933-3800
 Starting Electronics (713) 526-4661

 Mit Electronics Co. (404) 355-2223
 Almenter inductrial Electronics (G09) 933-3800
 Starting Electronics (713) 526-4661
 amer/Pennsylvania, Inc. (215) 923-5950 Tetewa Arrow Electronics, Inc. (201) 256-7331

#### NEW MEXICO

Albuquerque Kleruiff Electronics, Inc. (505) 268-3901 Sterling Electronics, Inc. (505) 247-2486

#### NEW YORK

 
 Buffals
 Refroits
 Refroits
 Restored

 Standard Electronics, inc. (716) 685-4330
 Peoples Radio & TV Supply Co. (703) 3-Prove Electronics, inc. (516) 694-6800
 Mashbar
 WASHINGTON

 Arrow Electronics, inc. (516) 694-6800
 Santia
 Santia
 Santia
 Santia

 Arrow Electronics, inc. (516) 694-6800
 MampAuge
 Santia
 Santia
 Santia

 Carmer/Jong Island (516) 231-5600
 Machaster
 Carmer/Jong Island (516) 231-5600
 Hamilton Electronics, inc. (206) 763-Tacema
 Rechester
 C205) 753-Tacema

 Rochester (716) Supply Co. (715) 454-7800
 C&G Electronics Co. (206) 272-3185
 Tacema
 Rome Rome Electronics, Inc. (315) 337-5400 Syracuse Syracuse Cramer/Syracuse (315) 437-6671 Westbury, L. I. Schweber Electronics (516) 334-7474 Yerkeille (315) 736-3393

#### NORTH CAROLINA

NORIN LARULINA Dixie Radio Suppiy Co. (704) 377-5413 Rateigh Southeastern Radio Suppiy Co., inc. (15) 822-2311 Winston-Jail Winston-Jail Winston-Jail Winston-Jail Winston-Jail Winston-Jail Winston Jail Stratter State State



#### OHIO

 
 MARYLAND
 OHIO

 Atron
 Atron

 Kann-Ellert
 Electronics, Inc. (301)
 889-422
 Sun Radio Co., Inc. (216)
 434-2171

 Manever
 Marcen
 Cincinnati
 Cincinnati
 Cincinnati
 5000

 Manever
 Marceville
 Mulphs-Peters, Inc. (513)
 531-2000
 Cievelser

 Cramer/Washington, Inc. (301)
 424-2700
 Pioneer-Standard
 Electronics, Inc.

 Sallaberg
 Electronics (301)
 427-4970
 Cievelser
 Cievelser

 Almo
 Industrial
 Electronics (301)
 427-4970
 Cievelser
 Cievelser

 Marou
 Industrial
 Electronics (301)
 742-1393
 Electronics (614)
 294-4161

 MassachUserts
 Prinn
 Prinn
 Prinn
 Prinn
 Prinn
 Dayten Pioneer-Dayton (513) 236-9900 Tolede Warren Radio Co. (419) 248-3364

OKLAHOMA Okiahoma City Trice Wholesale Electronics (405) 524-4415 Tuisa Oli Capitol Electronics Corp. (918) 836-2541

OREGON Portland Hamilton Electro Sales (503) 255-8550

PENNSYLVANIA Philadelphia Almo Electronics Corp. (215) 676-6000 Almo Electronics Corp. (215) 676-6 Pittaburgh R.P.C. Electronics (412) 782-3770 Semiconductor Specialists, Inc. (412) 781-8120. York Rosen Electronics Co. (717) 843-3875

RHODE ISLAND Providence W. H. Edwards Co. (401) 781-8000

#### SOUTH CAROLINA

Columbia Dizie Radio Supply Co., (nc. (803) 253-5333 TENNESSEE

Chattaneega Harpe Electronic Distributors, Inc. (615) 267-2381 Radio Electric Supply Co. (615) 247-8111 Mamphia Bluff City Distributing Co. (901) 276-4501

Dallas Arco Electronics (214) 239-9123 Arco Electronics (214) 638-0900 Ministal Electronics (214) 357-9131 Winessale Electronic Supply (214) 624-3001 McNicol, Inc. (915) 566-2936 Midiand Speciality Co. (915) 533-9555 Neartien Armition Electro of Mousten (213) 556-4651

UTAH

Salt Lake City Kimball Electronics (801) 328-2075

#### VIRGINIA

Charlottesville Virginia Radio Supply Co. (703) 296-4184 Richmond Meridian Electronics, Inc. (703) 353-6648 Ronnake Peoples Radio & TV Supply Co. (703) 342-8933

Seattle Aimac/Stroum Electronics (206) 763-2300 Hamilton Electro Sales (206) 624-5930 Kierulff Electronics, Inc. (206) 763-1550

#### WEST VIRGINIA

Charleston Mountain Electronics (304) 342-8151

#### WISCONSIN

Milwaukee Electronic Expeditors, Inc. (414) 374-6666 West Allis Marsh Radio Supply Co. (414) 545-6500

CANADA

Terente Canadian General Electric Co., Ltd. 537-4481

# GENERAL ELECTRIC wants to GIVE you an SCR

#### BECAUSE WE KNOW YOU'LL BE BACK FOR MORE

We're so confident that our C103 will meet your low current SCR needs that we'd like to give you one so you can try it in your circuit. Just fill out the coupon below and we'll send you, free, a new 800 ma SCR.

This new C103 features the same pellet structure as the performance-proven C106 (4-amp SCR).

Epoxy-encapsulated in the TO-18 plastic package, GE's C103 is available in peak reverse voltage ratings from 30 to 200 volts. The C103 combines high surge capability (8 amps) with a low forward blocking current (1 $\mu$ A) and offers a very sensitive gate (200 $\mu$ A). The C103 low-cost low current SCR is so versatile that it can

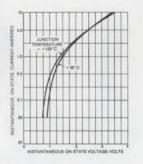
replace more than 200 existing SCR's and is easily interchangeable in both package and electrical characteristics. And because it's rugged, it's ideal for use in industrial and military as well as consumer applications such as motor controls, indicator drivers, off-the-line regulators for appliance and electronic equipment, light, heat and proximity detection, temperature and pressure control, counting or switching and as gate amplifiers for larger devices. GE's C103 is now available from distributors' stock via wolves.

or in volume from the factory. To get your sample C103 SCR, fill out the coupon below and present it (or mail it) to your authorized General Electric distributor.

and series

For more information, write General Electric Company, Section 220-89, 1 River Road, Schenectady, N. Y. 12305. In Canada: Canadian General Electric, 189 Dufferin Street, Toronto, Ont. Export: Electronic Sales, IGE Export Division, 159 Madison Avenue, New York, N. Y. 10016.

manut ya man



C103 RATINGS							
Peak reverse voltage	200 volts max.						
RMS On-state current							
Gate trigger current							
Peak surge current							
Peak reverse and off-state current	1.0 µ amp. max.						

GENERAL 🛞 ELECTRIC

#### FREE SCR SAMPLE

Present (or mail) this coupon to your authorized GE distributor (see listing on opposite page).

Attn: Indu	strial Sales	Mgr. Please	e furnish 1 C	103 SC	R.	
Rating:	🗌 30V	□ 60V	□ 100V	2	200V	
Name						
Firm:			Posit	ion:		
Street	·					
City			S1	ate	Zip	
Distributor	Name					

Offer surface 1.1 at 100

# The fille of the second second

Our seven basic AT toggle switch assemblies are made up of precision snap-action basics under a single toggle actuator.

They offer hundreds of design options. All right off the shelf.

Like multiple circuits. Get up to eight or more SPDT precision switches under a single toggle. Or take your pick from a wide selection of circuit combinations.

> Get them with two and three position toggles, maintained and momentary lever positions, or pull-to-unlock levers.

> There are also sealed switches and "electric memory" switches. And a choice of high capacity or dry circuit capabilities.

> As we said, literally hundreds of design options. And MICRO SWITCH can supply them all. For more information, call your Branch Office or Authorized Distributor (in the Yellow Pages under "Switches, Electric").



HONEYWELL INTERNATIONAL: Sales and service offices in all principal cities of the world.

# The mind easer...

#### You never worry about what it's doing to the circuit

d digilin

PE 340

#### You forget about zero adjusting forever

The Digilin Type 340 Digital Multimeter eliminates the two major causes of multimeter fretting in one low-cost, highperformance meter. First, the exclusive new Digilin Input Amplifier Technique (patent pending) does away with circuit loading *throughout* the test function. Forget about transient noise creeping in when impedance drops during the measurement cycle — a worry that always nags you when such input techniques as dual slope integration and chopper-stabilized amplifiers are used. The 340 never disturbs the circuit ever. And with a 340, you'll never short another lead and adjust for zero again. Before every measurement cycle, the 340 does it for you — automatically, precisely, leaving no doubt about whether it was done right.

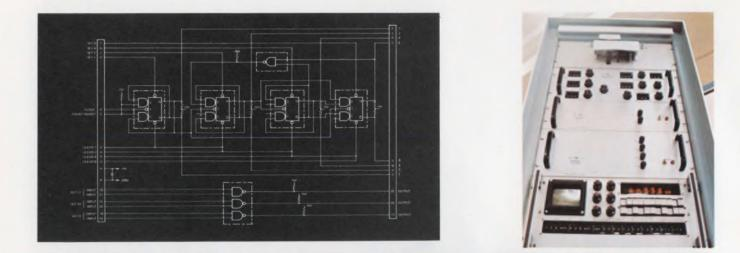
Only with Digilin do you get these features, and the 3<sup>1</sup>/<sub>2</sub>-digit, 0.1%-accuracy Digilin 340 gives you lots more: Award winning design (1969 WESCON Industrial Design Competition) • Automatic



polarity • Pushbutton ranging • High visibility, no-blink display • only 3 pounds • Assured reliability by Digilin 100-hour burn-in and factory test. \$375 complete in single units. Need battery-powered flexibility? Digilin 341 with same features plus battery supply at \$445. Digilin Type 340. The mind easer. It's an eye pleaser, too.

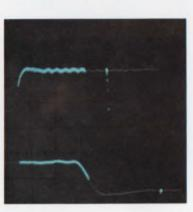
Get more information—or no-obligation demonstration. Call or write Digilin today. Digilin Inc., 6533 San Fernando Rd., Glendale, California 91201. Tel. 213-246-8161.

INFORMATION RETRIEVAL NUMBER 47





# E-H the systematic solution



dyw Boon Mory Fool Fool Ecale Boon Reale Boon Reale Boon Reale Boon Livel Boon Boon Livel Boon Livel Boon

MEASUREMENTS

TED

Whether you need a complete dynamic test system or the ideal components to integrate with your present system, look no further. E-H Research Laboratories, Inc. and its subsidiary, Automated Measurements Corporation, offer you the perfect solution.

For example, the **E-H 1139/1420 programmable timing unit and pulse driver combination** is a new generation in pulse instruments that fits the needs of any systems designer. These two rack-mounted units are so completely programmable that there are no front-panel knobs to twist. They're ideal for any systems applications requiring pulses from 1kHz to 10MHz. And they offer the designer such features as complete waveform control, with programmable width and delay from 10ns to  $100\mu$ s, amplitude from  $\pm 3V$  to  $\pm 10V$  with programmable attenuation from X1 to X40 and rise and fall times programmable from 5ns to  $13\mu$ s.

The perfect mate to the E-H 1139/1420 is the **AMC Model 1000 Waveform Analyzer.** The AMC 1000 was designed specifically for programmed systems application. It combines in one compact box the functions of sampling oscilloscope, digital counter and digital voltmeter to provide time and voltage measurements of sampled waveforms. The AMC 1000 is the most advanced instrument of its kind, with features including  $\pm$ 1% time measurements all ranges, fastest measurement rates, 10 remote sampling channels, all solid-state construction, serial-by-character or parallel programming, built-in program memories, stored BCD outputs, built-in floating DVM, and digital readout.

This is just a sample of the broad line of E-H and AMC equipment available from your E-H representative. He can offer you a complete system or the most advanced components to give you the systematic solution to your problems today. And tomorrow.

EH E-H RESEARCH LABORATORIES, INC.

515 Eleventh Street • Box 1289, Oakland, California 94604 • Phone: (415) 834-3030 • TWX 910-366-7258 In Europe: E-H Research Laboratories (Ned) N.V., Box 1018, Eindhoven, The Netherlands, Telex 51116 In Japan: Iwatsu Electric Company, Ltd., 7-41, 1-Chome Kugayama Suginami-Ku, Tokyo 167, Japan

#### Publisher

Hugh R. Roome

#### Editors

New York Office 850 Third Ave. New York, N.Y., 10022 (212) 751-5530

Editor: Frank Egan Managing Editor: Ralph Dobriner Managing Editor: Raymond D. Speer Microelectronics, Steven A. Erenburg Computers, Milton J. Lowenstein Circuits, Don Mennie Microwaves, Michael J. Riezenman Management, Richard L. Turmail News, John N. Kessler Military-Aerospace, John F. Mason New Products, Roger Allan New Products, Lucinda Mattera Directory Manager, Greg Guercio Copy, Marion Allen

#### **Field Offices**

Massachusetts Jim McDermott P.O. Box 272 Easthampton, Mass. 01027 (413) 527-3632

#### San Francisco Elizabeth de Atley 2051 Wellesley St. (Suite D) Palo Alto, Calif. 94306 (415) 321-7348

Los Angeles David Kaye 2930 Imperial Highway Inglewood, Calif. 90303 (213) 757-0183 Washington

Don Byrne 1425 N St. NW Washington, D.C. 20005 (202) 667-6568

#### **Editorial Production**

Dollie S. Viebig Richard D. Grissom

#### Art

Art Director, Clifford M. Gardiner Assistant, William Kelly Rita Jendrzejewski JoJo Miskimmon

#### Production

Manager, Thomas V. Sedita Helen De Polo Kathleen McConkey Leslie Stein

#### **Circulation**

Manager, Nancy L. Merritt

Information Retrieval

#### Genate Piccinettl

#### EDITORIAL



# How about a 'breadboard' to solve ecology crisis?

In the last few months we've been deluged with newspaper and magazine stories, television specials and oratory, all dealing with the "discovery" of a new crisis that mankind faces—environmental pollution. In the torrent of words, even elementary-school pupils have become aware of the word "ecology" and the fact that it is somehow threatened. But one thing has been overlooked: Before we can embark on a technological crusade to stem the threat, we need first to identify all of the problems. We need a sort of "breadboard model" from which we can pinpoint data before we can design solutions.

Dr. William B. McLean, technical director for the Naval Undersea Research and Development Center, San Diego, said recently: "We can all see many of the important survival test problems such as population density, energy requirements, pollution of the air, the sea and the earth by waste, insecticides and heat. I don't however believe that we are smart enough to see all of the important problems without some appeal to the experimental approach."

Dr. McLean proposes the establishment of closed communities "which must learn to survive within a limited environment with only basic chemical elements as raw materials."

"Such a procedure," he says, "will allow us to test solutions to waste processing, atmospheric control and energy conversion on a limited scale.

One such test setup, he suggests, is already indicated by our voyages to the moon: A minimum community could be set up on the lunar surface, using the basic raw materials there plus sunlight for the prime source of power. Another easier and less expensive site for a closed experiment, says Dr. McLean, is to carve caves out of the rock at the bottom of the ocean: The source of power in this case would probably be nuclear energy or the earth's thermal energy, with the ocean as the heat sink.

Far-fetched, maybe. But as engineers trained in using the scientific method and analytical approach to solving design problems, we can see sense in Dr. McLean's rather unique concepts. Before attacking man's ecological problems on a haphazard scale, we need much more data. Information on the problems arising in the closed-ecology concept and the solutions developed could supply this information.

RALPH DOBRINER

## Synthesize logic with exclusive-OR ICs.

Decomposition maps provide a systematic approach to reduce the number of logic variables.

Logic circuits using exclusive-OR gates are difficult to synthesize by means of conventional Karnaugh maps. However, decomposition maps, which are similar to Karnaugh maps, can lead directly to exclusive-OR implementation, and thus help to decrease the count of integrated circuits needed for a given function.

While Karnaugh maps are examined for characteristic patterns of AND, OR and inversion, decomposition maps are investigated for simplification in terms of functions of fewer variables. The Karnaugh map is unique, but several decomposition maps can be drawn for a given function, and all are used in the synthesis. The best way to describe the procedure is to work through some examples.

#### Rearrange the Karnaugh map

For the logic function in Fig. 1a, the usual Karnaugh map synthesis would yield the map of Fig. 1b and the corresponding logic circuit of Fig. 2a.

By contrast, the decomposition maps take the variables and switch them around, so that all possible two-variable by two-variable maps are formed: AB vs CD, AC vs BD and AD vs BC, as seen in Figs. 1b, c and d. (One-variable by three-variable maps can also be drawn, but these are omitted here, since three variables cannot be related by an exclusive-OR.)

The map of Fig. 1d has two sets of two matching columns: 01 is the same as 10, and 00 is the same as 11. The rows of this map can be divided into two groups. The first group is 00, 01 and 10 —all identical—and the second group is 11.

To begin the decomposition procedure, the logic functions of the rows are written independently of the functions of the columns. The function that describes the columns of 01 and 10 of BC is  $f_1 = \overline{BC} + B\overline{C} = B \oplus C$ , the exclusive OR. There maining columns are inverse of  $f_1$ ,  $\overline{f_1} = BC + \overline{B} \overline{C}$ , The function for row 11 is  $f_2 = A D$  while  $\overline{f_2} =$ 

Bruce A. Twickler, Technical Staff Member, Mitre Corp., Bedford, Mass.

 $\overline{A} \ \overline{D} + \overline{A} \ D + A \ \overline{D}$  covers the remaining rows. After plotting  $f_1$  vs  $f_2$  on a one-by-one map, we find that the output is ZERO only when  $f_1$  and  $f_2$  are ZERO. This establishes that  $f_1$  and  $f_2$  are an OR combination. Therefore the results are  $f = f_1 + f_2 = \overline{B} \ C + B \ \overline{C} + AD =$  $B \oplus C + AD$ , as shown in the logic circuit of Fig. 2b.

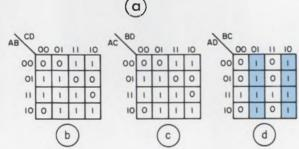
The synthesis procedure followed in the example can be formalized as follows: Plot all possible maps for the given function. Look for matching columns or rows and group them in sets. When there are only two sets, the function is decomposable. The best choice for decomposition is the map with the greatest number of matches. Designate one set of columns (or rows) of this map as  $f_1$  and the remaining set of columns (or rows) as f<sub>1</sub>. Plot all possible three-variable maps of  $f_1$  and the two remaining variables, of which  $f_1$  is not a function. Now reduce the three-variable map, which has the most repetitions of columns or rows either directly or by using an auxiliary two-variable map. Sometimes steps can be omitted. The example skipped the three-variable map and went directly to the auxiliary two-variable map.

#### Exclusive-OR functions may be simpler

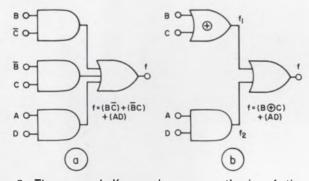
Another example of the procedure is shown for the function mapped in Fig. 3. The AB vs DC map (Fig. 3a) has two sets of matching columns: 01 is the same as 10, and 00 is the same as 11. First, designate  $f_1$  to be columns 01 and 10:  $f_1 = \overline{C}D + C\overline{D} = C \oplus D$ . The function for the remaining columns, CD + CD, is  $f_1$ . Now plot all possible three-variable maps, using  $f_1$ , A and B as the variables (Fig. 4). The map of Fig. 4b has three matching columns and can be reduced by designating column 11 as  $f_2 = f_1 B$ . Plotting  $f_2$  vs A on a two variable map (Fig. 4d) gives the transmission function  $f = f_2 A + \overline{f_2} \overline{A}$ . Thus  $f = f_2 \oplus A$ , where  $\oplus$  symbolizes the exclusive-NOR. If this expression is expanded,  $f = [(C \oplus D)B] \oplus A$ . The logic current is shown in Fig. 5a.

If the Karnaugh map of Fig. 3a had been used with only AND and OR gates,  $f=\overline{A} \ \overline{B} + A \ B \ \overline{C} \ D$ 

f(A, B, C, D)	ABCD	Decimal equivalent
0	0000	0
0	0001	1
1	0010	2
1	0011	3
1	0100	4
1	0101	5
0	0110	6
0	0111	7
0	1000	8
1	1001	9
1	1010	10
1	1011	11
1	1100	12
1	1101	13
0	1110	14
1	1111	15
	-	



1. The truth table of a typical logic function "a" can be represented in the Karnaugh map forms: "b," "c," "d." The matching columns of "d" make it useful for decomposition.

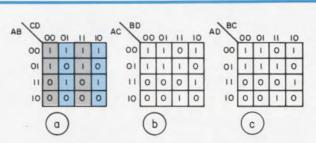


2. The normal Karnaugh map synthesis of the table of Fig. 1a results in the circuit "a." The exclusive-OR implementation reduces this to the circuit in "b."

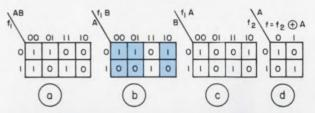
+ A B C  $\overline{D}$  +  $\overline{A}$  B C D +  $\overline{A}$  B  $\overline{C}$   $\overline{D}$ . The circuit implementation of this equation shown in Fig. 5b uses many more gates.

If the function is not decomposable, a simple correcting function can be placed on the map. Then the AND of the complement of the correcting function, with the decomposable function, is formed. The correcting function is usually simpler than the original function, since it has "dont cares" for every zero on the decomposable map.

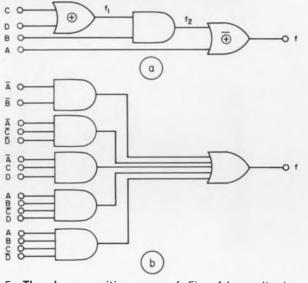
The number of decomposition maps increases

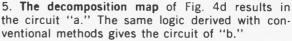


3. Three possible four-variable maps can be drawn for a given logic function. The AB-CD map of "a" is chosen for additional study because it has two sets of matching columns.



4. The map of Fig. 3a can be decomposed into three maps of three variables each: "a," "b" and "c." There are three matching columns in "b" that permit further decomposition into the twovariable map of "d."





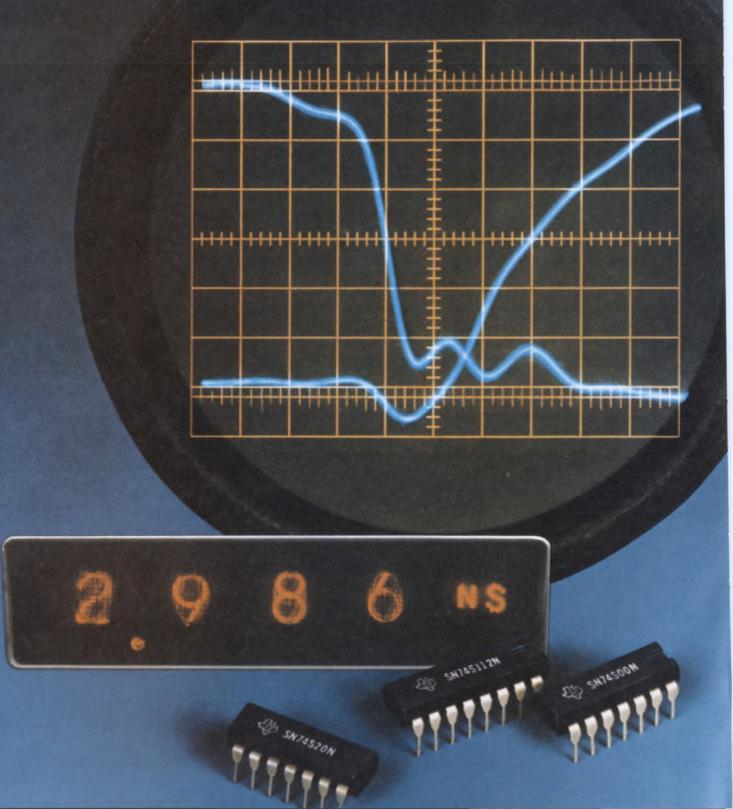
with the number of variables.<sup>1,2</sup> For seven or more variables, a computer is necessary to generate the maps and to investigate decomposability. For large numbers of variables, the logic function usually can be implemented more economically with read-only memories.

#### References

1. Curtis, H. Allen, The Design of Switching Circuits, D. Van Nostrand Co.

2. Sze-tsen Hu, Mathematical Theory of Switching Circuits and Automata, University of California Press.

# TI's quiet revolution in TTL



# **3ns at 20 mW.**

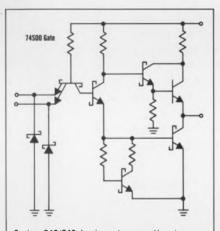
# A new technology is born with TI's Schottky-clamped 54/74 TTL.

Until now, speeds below 5ns could only be achieved with current mode (unsaturated ECL-type) technology.

Now, TI has built integrated Schottky-barrier diode clamped transistors\* into its popular Series 54/74 integrated circuits. Our new 54S/74S family combines the high speed of unsaturated logic and the low power of saturated TTL logic. The best speed/power combination yet – and priced below competitive ECL logic families.

You gain these advantages, compared to conventional TTL integrated circuit technology:

- Typical gate propagation delay: 3 ns.
- Power dissipation: 20 mW per NAND gate at 50% duty cycle.
- 100 MHz typical flip-flop clock input frequencies.
- Smaller device geometries reduce internal capacitance – and increase speed.
- Schottky-barrier diode input clamps provide fast clamping protection.
- Active pulldown network squares transfer curves and raises logical '1' output level.



Series 545/74S basic gate operation is compatible with existing 54, 54H and 54L families. All active transistors which saturate are Schottky clamped. Schottky input-clamped diodes offer superior input protection because of low forward voltage drop and fast recovery time.

And you also gain these advantages, compared to current mode logic technology:

- Lower power dissipation.
- Better noise immunity. Typical d-c noise margins more than 1V.
- Conventional PC boards may be used due to smaller line reflections with unterminated lines.
- Direct interface with all popular TTL and DTL families—same 5 V power supplies (critical regulation not required), same logic functions, same packaging.

Broad applications. Series 54S/74S Schottky TTL circuits are ideal for applications in all high-speed digital systems:

- Computer central processor units.
- Peripheral controls.
- Digital test and measurement equipment.
- Digital communications systems.

Now available in plastic dual-inline packages are the SN74S00N – Quadruple 2-input positive NAND gates. The SN74S20N – Dual 4-input positive NAND gates. And the SN74S112N – Dual J-K negative edge triggered flip-flop (separate preset, clear and clock).

More are coming in 1970. TI is developing 13 circuits in the revolutionary 54S/74S series, including other standard TTL gates (NANDs, AND, HEX inverter, AND-OR-IN-VERT), dual J-K and D flip-flops, as well as MSI counters and shift registers. Ceramic DIPs and flat packs will be available soon.



For more information on the most significant TTL advance in four years, getour new Bulletin CB-118. Circle 275 on the Reader Ser-

vice Card or write Texas Instruments Incorporated, P.O. Box 5012,

MS 308, Dallas, Texas 75222. Or call your nearest authorized TI Distributor.



TEXAS INSTRUMENTS

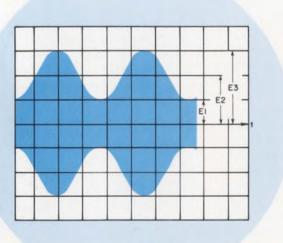
<sup>\*</sup>Texas Instruments has patented this technique in U. S. Patent number 3,463,975 titled "Unitary Semiconductor High Speed Switching Device Utilizing a Barrier Diode" issued August 26, 1969 (originally filed in 1964).

# **Time or frequency?** Convert from one domain to the other with these graphs, and get more data from amplitude-modulated signals.

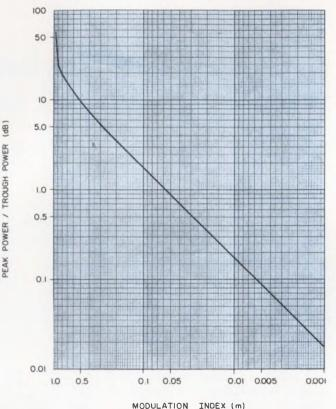
Although a frequency-domain measurement of an amplitude-modulated signal explicitly describes the signal's bandwidth, it's not of much help in determining the dynamic-range requirements of, say, an amplifier that has to handle the signal. Conversely a time-domain measurement gives the dynamic-range information easily enough, but does not explicitly describe the bandwidth.

Since it's not always possible to make both types of measurement on a particular signal, what's needed is a simple means for converting from one type of description to the other. The conversion is easily accomplished by using a pair of graphs that plot modulation index against an easily measured parameter for each type of display. The other parameters needed to describe the signal—carrier frequency and modulation fre-

John M. Davis Jr., Research Assistant, Microwave Division, Hughes Aircraft Co., Los Angeles.

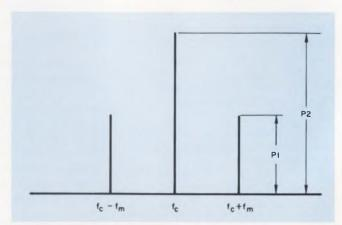


1. **Dynamic range information** is given explicitly in the time domain. Oscilloscope or power-meter measurements are particularly valuable at low-modulation rates when carrier and sidebands are very close together.



2. When a power meter is used to make time-domain measurements, this plot of peak-to-trough power ratio vs modulation index is a convenient tool. The power ratio

is measured in decibels.



3. Bandwidth data stares at you from the face of a spectrum analyzer display. This frequency-domain measurement is probably the easiest to perform as long as the sidebands are clearly separated from the carrier.

quency—are easily read from either type of display.

#### Low rates in the time domain

For low-modulation frequencies, the AM sidebands are too close to the carrier to be measured with precision in the frequency domain. An oscilloscope display (Fig. 1) of the signal as a function of time is a better bet. Or, for extremely low rates, a power meter may be used. (It would be used, for example, to measure signal fading.)

Referring to Fig. 1, we see that the modulation index, m, is given by

 $m = (E_3 - E_1) / (E_3 + E_1).$ (1)

If a power-meter measurement is made, the graph of peak-to-trough power ratio vs m (Fig. 2) should be used. Note that  $E_3 = E_2(1+m)$ , and  $E_1 = E_2(1-m)$ . The peak-to-trough power ratio is therefore

 $(E_3/E_1)^2 = [(1+m)/(1-m)]^2;$ in decibels the ratio becomes 20 log [(1+m)/(1-m)].

#### High rates in the frequency domain

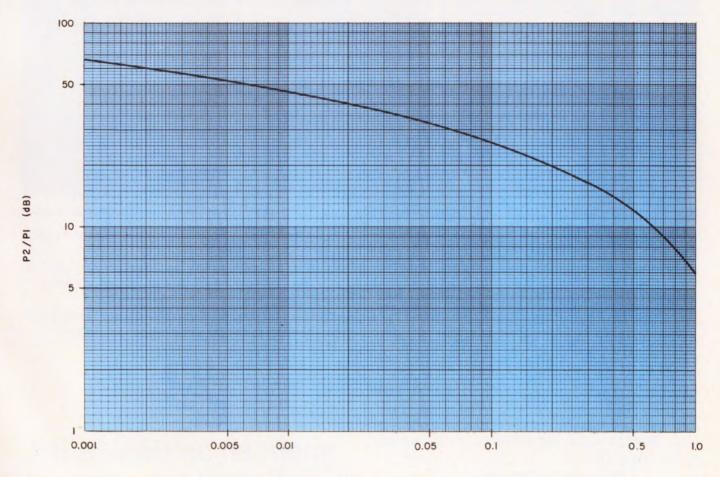
For high-modulation rates, frequency-domain measurements are probably the easiest to make.

A spectrum-analyzer display (Fig. 3) clearly shows the power of the carrier and the sidebands. To extract the mod index from this data, merely check the plot of carrier-to-sideband power ratio vs m (Fig. 4).

The amplitude modulated carrier is represented by  $F(t) = \cos \omega_c t + (m/2) \cos (\omega_c - \omega_m) t + (m/2) \cos (\omega_c + \omega_m) t$ , in which each sideband has voltage amplitude m/2. The power difference between the carrier and each sideband, in decibels, is 10 log  $(m^2/4)$ .

An example of the application of these graphs is in the specification of a limiter to reduce fading in a satellite communication system. The fading may be regarded as low-rate AM superimposed on the normal satellite FM wave. Let's say that the maximum expected fade is 5.3 dB and that we want to limit it to 0.1 dB. From Fig. 2, we see that 5.3 dB corresponds to an AMmod index of 0.3. This, according to Fig. 4, means that the power of each of the sidebands is 16.5 dB below that of the carrier.


To reduce the fade to 0.1 dB, the mod index must be lowered to 0.006, corresponding to a sideband level 50.5 dB below the carrier. To achieve this performance, a limiter is required that can provide (50.5 - 16.5) = 34 dB of dynamic limiting.



MODULATION INDEX (m)

4. Find m from frequency-domain data with this plot of carrier-to-sideband power ratio vs modulation index.

# A to D converter problems?



You may have tried to solve one or more of these problems. We have solved them for you. Satisfy your requirements with an extremely fast, accurate but stable and dependable Analog-to-Digital Converter. You can rely on them to consistently provide the conversion necessary for accurate and reliable system performance.

The American Astrionics 10 MHz Family of Analogto-Digital Converters—6 bit, 7 bit and 8 bit versions —has the following characteristics:

Conversion Rate:	0 to 10 MHz
Aperture Time:	<100 p sec

Overvoltage Recovery:

50 nsec typical without loss of output words. Temperature Stability:

Output stable over full  $0-50^{\circ}$  temp range to  $\pm 2$  LSB uncompensated;  $\pm 1$  LSB compensated

Video Response:

up to 12 MHz

Data Ready:

Size:

90 nsec after leading edge of Hold pulse Call or write today for detailed specifications.

2<sup>3</sup>/<sub>8</sub> x 14 x 11 without power supplies

 $3\frac{1}{2} \times 19 \times 22$  with power supplies



Standard Units

### american astrionics, inc.

A Subsidiary of Technicolor, Inc.,

855 N. Cahuenga Blvd., Hollywood, Calif. 90038 (213) 466-9741 1300 Frawley Drive, Costa Mesa, Calif. 92627 (714) 540-4330

# Cutler-Hammer extends its Rockette Switch line with the first totally illuminated rocker.

Totally visual indication of operation. It's Cutler-Hammer's new illuminated Rockette Switch. Another example of how we go just a little further to meet your design and functional needs.

The little *extras* that are part of every Cutler-Hammer Rockette Switch, like the entirely translucent rocker, are what has made us Number 1. The switches people specify when designing commercial appliances and business machines—because quality equipment demands the best.

Our 9 rocker shapes, each in a

wide variety of colors, offer the finest in design flexibility and distinctive appearance. And, the legend is hot stamped.

AC-rated. AC/DC. Printed circuit terminations. Single pole. Two pole. Four pole. Dry-circuit capability, or up to 20 amps. 125 and 250 volt service. Single-, double-, and triplethrow contacts. You name it.

So, on the next piece of quality equipment you design, brighten it with a Rockette Switch from Number 1. Call your Cutler-Hammer Sales Office or Stocking Distributor. Or write for new full-line catalog LD-110-217



Quality switches for quality equipment. Check with your distributor for our Rockette Line of switches. AC. AC/DC. Low energy. Dry circuit. Up to 20 amps.



INFORMATION RETRIEVAL NUMBER 50



Switch boost of the system of

### Seven engineers help design our laws.

How do they think on issues of importance to you? One point is clear - there is no stereotyped engineer in Congress.

#### Richard L. Turmail, Management Editor

Nineteen seventy is one of those off election years when the President doesn't have to run for his political life. With the Chief Executive on the sidelines, Congressional candidates will be running on the key issues. Although it's still too early for the pollsters to tell us how the challengers and the incumbents are running, it's never too early for us to find out how they're thinking on the more important issues—specifically those of special interest to the engineer.

Since it would be impractical to try to talk to every Congressman in Washington, we decided to limit our interviews to only those members who have engineering backgrounds.

#### The engineer as a legislator

Before deciding on that tack, we had no idea how many Congressmen we'd be seeing. As it turned out, most of those we interviewed were as surprised as we were to find that of the 535 seats in the U. S. Congress, only 1.3 per cent are filled by legislators who've had engineering training, experience, or both.

Two of 100 Senators, Mike Mansfield of Montana and Stuart Symington of Missouri, were manipulating slide rules before they were manipulating committees. Correspondingly, five members of the House of Representatives were drawing up designs long before they were drawing up bills, John M. Murphy of New York; Clarence E. Miller of Ohio; Ed Foreman of New Mexico; George E. Brown, Jr., and George P. Miller, both of California.

A breakdown of this group provides better insight into its makeup:

Affiliation: Democrats, 5; Republicans, 2.

Average age: 57 (average in Congress, 54).

Youngest: Ed Foreman (36).

Oldest: George P. Miller (79).

Veteran: 6 (Army, 4; Navy, 1; Army, Navy and Marine Corps, 1).

Engineer type: electrical, 2; mining, 1; civil, 4. Other occupations: business or banking; public service; teaching. It doesn't take a statistics expert to figure out that engineers are definitely in the minority in Congress. There are only seven in all. Except for law enforcement, medicine, science and the ministry, engineering is the least represented occupation in Congress. More frequently, members have been lawyers, businessmen or bankers, educators, farmers, and journalists.

#### Engineering—a help or a hindrance?

The engineers generally agreed that lawyers predominate in Congress not so much because they are versed in the law, but because they run for public office from the first day they hang up their shingle. Since lawyers can't advertise, becoming a candidate is one of the few ways they can publicize their abilities.

Whether or not they felt the need of a legal background when they first came to Congress, the engineer-Congressmen generally agreed that although a lawyer knows the law, the engineer knows how to think out a problem logically, even a legal one. Typical of the comments they offered to back up their belief that their engineering background has been helpful to them in Congress, is this one by Sen. Stuart Symington:

"I believe my experience in the electronics industry has been valuable to me throughout my service in the Senate. It has helped me to understand many of the more technical matters which come before the various committees on which I serve. In addition, it has aided me in making my recommendations as to defense and other federal projects designed to save the taxpayer money."

Rep. Clarence Miller of Ohio said that, when he first came to Washington, he had to do "a little adjusting" to fully understand the legal maneuvering that goes on in Congress. But he observed that his engineering background had taught him logical sequence. "That training," he said, "always helped me determine what should be done to solve any problem that would come up."

Rep. George P. Miller of California, although he claims to have no quarrel with lawyers, said, "We engineers are at a slight disadvantage be-





New York's Rep. John M. Murphy congratulates one of his appointees to Annapolis upon the officer's graduation.

As an engineer, Rep. Clarence Miller of Ohio had two electrical devices patented. He is shown in his Washington office.

A member of the House Committee on Armed Services, New Mexico Rep. Ed Foreman, center, inspects Camp Pendleton, Calif., with base commander Gen. D. J. Robertson, and Rep. Richard C. White of Texas.





California Rep. George P. Miller, second from right, chairman of the House Committee on Science and Astro-

cause we think in straight lines, while lawyers tend to think in curves and circles."

#### No stereotyped engineers

What, if anything, do these seven members of Congress have in common, besides varying backgrounds in engineering? Have their careers operated, in their time, on a parallel course? To find out what makes the legislators tick, and how they think, we asked them:

How did you get into Congress?

• From an engineering point of view, is the Safeguard antiballistic missile system feasible?

• Have you introduced any bills to help curb pollution?

• What would you do about the underemployment of engineers?

• Do members of the Administration have a solid feel for technology and where it's taking us?

What follows are the highlights of the answers: Sen. Stuart Symington (D-Mo.)

Senate Committee membership: Armed Services; Foreign Relations; Aeronautical and Space Sciences; Joint Economic; Appropriations; Democratic Policy; and Democratic Steering.

Senator Symington came into public service in 1945 when he was appointed to the first of six successive high executive positions by President Harry S. Truman. He was the first Secretary of the Air Force. In 1952 he resigned the post of Administrator of the Reconstruction Finance Corporation and eventually decided to run for one of the Missouri Senate seats.

Symington said that he had studied metallurgy and electrical engineering by correspondence after he had earned an A.B. degree at Yale in 1923. He had started in business at the age of 14 as a machine-shop apprentice. From 1923, he was highly successful in radio and electronic manufacturing. He was so successful, in fact, that he was called upon to serve as president of the Emerson Electric Manufacturing Co. in St. Louis in 1937. He turned the company around from a loss to a profit. He also established one of the earliest profit-sharing plans in the country.

Aldrin and Collins after the first Apollo moon landing.

The Senator believes that employment in the engineering community would improve with the end of the Vietnam war. Since most of the research and development for weapons has been completed, the war is not stimulating the the economy. He thinks that the challenge to engineers now is to help us resolve our critical domestic problems, such as transportation, urban development and conservation.

As far as Symington is concerned, the military hasn't proved that the Safeguard antiballistics missile system is a feasible one. He believes that the Department of Defense research program responsible for the ABM project has been conducted by theory rather than by engineering methods. There have been too many cost overruns, and delays have been created, in his estimation, by a tendency to skip from research to production with not enough emphasis in between on engineering.

#### Sen. Mike Mansfield (D-Mont.)

Senate Committee membership; Chairman of Democratic Conference; Foreign Relations; Appropriations; Policy; and Steering.

Senator Mansfield is the only member of Congress to have served in all three branches of the military before he was 20 years old. He served in the Navy at the age of 14, then enlisted in the Army, and later in the Marine Corps. He returned to Butte, Mont., in 1922, to work for the next eight years in the mines and as a mining engineer. At that time he also attended Montana School of Mines in Butte.

Mansfield is the only one we talked to who denied that his experience in engineering had helped him in Congress. Part of the reason for this, perhaps, is that after he received both B.A. and M.A. degrees from Montana State University, he was a professor of Latin American and Far Eastern history at his alma mater.

In 1942 he was elected to Congress to serve five terms as a representative. He was elected to the Senate in 1952. In 1961, he was elected Majority Leader of the Senate and has been reelected to that post each succeeding session to the present time.

Of the ABM system, Mansfield said, "The radar is vulnerable, because it's too large and too scattered." He further warns, "If the radar is hit, the whole system is out. The radar should be built on a smaller scale, be better protected, and be completely computerized.

"The military," he added, "is prone to move too quickly on such projects without having all the facts."

#### Rep. John M. Murphy (D-N. Y.)

House Committee membership: Interstate and Foreign Commerce; Merchant Marine and Fisheries.

Murphy came to Congress by way of the United States Military Academy at West Point, N. Y., where he majored in civil engineerng. Never actually employed as an engineer, Murphy served in the infantry in Korea for six years on the general staff. He was discharged as a captain in 1956 and organized a highly successful trucking firm in Staten Island, N. Y. Partly due to his success in business and partly because he was engaged in many public works, the Democratic Party in Staten Island asked him to run for Congress in 1962. He was elected and re-elected for the last three terms.

Of his engineering training, Murphy said, "It has given me a mental discipline to reason through to a conclusion—with no shortcuts—for every problem that comes up in Congress."

As to the question of whether or not the Administration has a solid feel for technology and where it's taking us, he said, "The government



Senator Symington of Missouri offers a word at a meeting of the Senate Foreign Relations Committee.

always has a problem getting top men because the men have to take a pay cut and there are conflicts of business interests."

In Congress, Murphy has been a strong advocate of environmental-quality legislation. He spearheaded the drive for the Clean Air Act of 1965. In 1967 he succeeded in invoking the provisions of the Air Quality Act to reverse the tide of pollution in New York City. Far from satisfied with progress in this area, he says he continues to battle for strong and responsive antipollution controls and enforcement.

#### Rep. Ed Foreman (R-N. M.)

House Committee membership: Armed Services.

"I became interested in becoming a member of Congress," Foreman said, "when I became more and more concerned about the control and size of government, the high taxes and the red tape. I thought that it was up to me to do something about these problems."

Foreman graduated from New Mexico State University in 1955 with a B.S. degree in civil engineering. After a two-year tour of duty in the Navy, he served as company officer in land companies, farms and related businesses. Foreman was active in numerous social, civic, county and state organizations. In 1960, for example, he was the campaign chairman of seven counties for President Nixon and for Sen. John Tower of Texas. In 1962, Foreman was the youngest member elected to the 88th Congress. Although he



Montana Sen. Mike Mansfield opens a meeting of the Democratic Caucus composed of the Democratic Sen-

was defeated later by Rep. Richard C. White of Texas, he was elected again to the 91st Congress as a Representative of New Mexico. He is the first individual in this century to be elected to the U. S. Congress from two different states.

Foreman said that the government needs more advice and help from engineers who've been taught a logical sequence of thinking.

"Government," he said, "needs less help from the consultant and more help and advice from the guys who've had to meet a payroll."

#### Rep. George E. Brown, Jr. (D-Calif.)

House Committee membership: Veterans Affairs; Science and Astronautics; Education and Labor; Foreign Policy; Environmental Affairs.

Brown was employed by the city of Los Angeles (except during service in World War II and while on leaves of absence) from 1940 to 1957 as a civil engineer, and in management of engineering personnel with the Department of Water and Power. While still a student at UCLA, where he earned a B.A. in physics, Brown was a powerstation operator, and became a member of the International Brotherhood of Electrical Workers. For a number of years he served as a public member of the Mayor's labor Management Committee for Los Angeles. He was also busy in business and financial circles.

In 1954, Brown was elected a city councilman and Mayor of Monterey Park, and in 1958 was elected to the State Legislature as an Assemblyman. Four years later he was elected to repre-

ate membership to discuss the legislative program. Shown are Senators Russell (Ga.), and Byrd (W. Va.).

sent California's new 29th Congressional District.

Brown suggested, in a speech given in Washington last year, that it is of extreme importance that the structure of local government be made "more efficient, administratively, so that the mayor (for example) can make decisions that are important" and "that the people have a greater voice in the policies under which he acts."

#### Rep. Clarence E. Miller (R-Ohio)

House Committee membership: Agriculture; Public Works.

Miller's career began in 1957 when he was appointed to fill an unexpired term as a member of the Lancaster, Ohio, City Council, and was elected to a full term in 1961. Two years later, Miller was elected Mayor of Lancaster. Highly praised for his work in that office, he was elected to the U. S. House of Representatives in 1966.

Prior to public service Miller was an electrical engineer employed by the Ohio Fuel and Gas Co. for 30 years. He has two patents, including: "Magneto Having Auxiliary Pole Piece," and "Remote Control and Alarm System for a Compressor Station and Compressor Engines Thereof."

Miller said that he thinks the ABM system is feasible because he has faith in the nation's ability to build it correctly.

He is working on a number of antipollution bills that he said would offer a tax break to those companies that would help curb water and air pollution. Of his political philosophy, Miller said that it does not fall into any particular category. He believes in the individuality of man and that the community and state should make every effort to solve its problems before calling on the federal government for assistance.

#### George P. Miller (D-Calif.)

House Committee membership: Chairman of Science and Astronautics

"Civil engineering was equated with surveying when I was young," Miller said. "I surveyed railroads and property around Sacramento until I got my first engineering job as inspector of concrete construction and repair. We were building monolithic sewers at the time," he smiled.

He said that when there was no engineering work, he looked for a job in politics.

"To get elected to the state legislature in those days," Miller said, "all you needed was \$20 and 20 names on a petition. The salary was \$100 a month. I stayed for four years and quit in 1940. I just couldn't afford it. Now the legislators make \$19,000 per year and \$25 per diem when they're in session."

In 1941 Miller became Executive Officer of the California Division of Fish and Game, a position he occupied until he took his seat in Congress in 1945. He holds a degree in civil engineering from Saint Mary's College in California.

Referring to student dissenters who confronted him on clearing up pollution immediately in California, Miller said, "They just don't know what they're talking about. You pollute no matter what you do. These things take years to turn around."


As an example he pointed out the problem caused by polluted streams in the San Joaquin Valley. "The Valley can't be drained," Miller said, "because the polluted water would stagnate San Francisco Bay the only real outlet for Valley streams." In his opinion, the only answer that makes any sense is reconstructed water—filter water that's used over and over again.

Of the ABM Miller said, "I think it's a feasible system because I have faith in our ability to build it. Even if the system is only 50% efficient, it's worth the building because it'll put us that much further ahead of our enemies."

Miller has been one of the primary backers of the space program. In 1967 he was the recipient of the Goddard Award, a trophy awarded annually for the greatest achievement to advance space flight programs contributing to U. S. leadership in astronautics. In 1970 he was given a similar tribute by the American Business Press.

#### What can you do for technology?

With a sizeable chunk of the national budget being meted out to technology each year, the



In a Washington speech, Rep. George E. Brown, Jr., of Calif., tells the SANE organization how academics can influence the Congress. The Director of SANE, Sanford Gottlieb, is shown seated.

engineer legislators mostly agree that it is incumbent on the engineering community to echo their opinions in the halls of Congress on matters that concern defense and space projects.

Most of the legislators say that they rarely hear from the engineers of their constituency.

"They just don't seem to take time to write," said Representative Miller of Ohio.

Senator Symington hears from engineers only when the big technical projects such as the ABM are being discussed.

"It's so important," Representative Foreman said, "for engineers to participate in local government, particularly those who are in business for themselves."

"Engineers should be active in the community," Representative Murphy said, "on the school board, for example. They should go to hearings and speak with authority on technical issues. I don't hear from engineers," he said, "probably for the same reason I don't hear from dissenting engineering students—apparently, they're too busy to take the time."

Senator Mansfield's best advice for engineers is, "Tell the truth! If you think a system is good or bad, say so!" As the Seantor from Montana was called back to the floor for a vote, he further advised with a weary smile that, although more engineers should be heard in government, "They'll be a lot better off if they stay in engineering and not get into politics."

# E/M Leads In 5 Significant Specifications Power Supplies

TYPICAL EXAMPLE 10-KW	WATTS PER CU. IN.					
E/M	2.15		SIZE (CU. IN.)	WEIGHT	My/RIPPLE	CONST CURRE REGULA
			4,655	365	5	0.29 Tota
CHRISTIE	1.07		11,221	400	30	1.59 Tota
onnone	1.07		10,374	485	160	0.49 Tota
			11,221	420	220	1.09 Tota
SORENSEN	.96				ed from t cification	
H-P	.96	1				

st

Focusing Coils for Accelerators Burn-in & Life Testing Semiconductors CW Lasers Capacitor Forming & Aging General Purpose

Write today for your free Quick-Selector Guide to our complete line of power supplies offering detailed specifications, application notes, accessories and prices.



ELECTRONIC MEASUREMENTS INC. 405 Essex Road. Neptune, New Jersey 07753

## Get low-cost transient protection in a microcircuit package.

Capable of deflecting overvoltage transients in

50 nano-seconds or less, the new TRANSTECTOR\* Circuit Protector Hybrid Crowbar can operate in circuits carrying up to 10 Amps. Standard overvoltage trip points from 5 to 200 VDC.



Conveniently packaged in standard dual in-line integrated circuit and DO-27 diode cases — it permits you to save space on your printed circuit or multi-layer boards by 3 to 1 over the old method of using discrete components.

Find out about Transtector Systems from M&T Chemicals Inc., 1161 Monterey Pass Road, Monterey Park, Calif. 91754. Tel. (213) 264-0800. \*Trademark of M&T Chemicals Inc.

M&T Chemicals Inc.

## M&Tcan make you look good.

INFORMATION RETRIEVAL NUMBER 52



# All Microglass Zeners Look Alike...

Our 1, 3 and 5 watt microglass regulators look just like the "other" manufacturers' product. And ours meet all the same specs as the "others." But that's where the comparison ends!

ALL Centralab Semiconductor 1, 3 and 5 watt microglass zeners:

- are oxide-passivated to insure high parameter stability and protect against contamination
- have low leakage characteristics and reliability inherent in mesa construction
- have 1¼ leads to facilitate automatic insertion and reel tape operation, an important feature in high volume packaging.

And these days you have to be cost conscious. In small quantities our microglass zeners sell for as much as 60 cents less than the "others." And in large quantities we can and will meet or beat any competitive price.

If you design circuits, you should have our complete technical manual. If you don't, write for one today! CENTRALAB SEMICONDUCTOR Division • GLOBE-UNION INC. 4501 NORTH ARDEN DRIVE EL MONTE, CALIFORNIA 91734

zeners, temp.-compensated devices, tunnel diodes, rectifiers, scr's, semiconductor chips, hi-rel hybrids and photovoltaic products

## **Ideas For Design**

#### Perform large-value factorial computations on a computer

Mathematical expressions involving the binominal coefficient  $\binom{n}{k} = \frac{n!}{k! (n-k)!}$ are frequently encountered in probability theory problems or in error-detecting and correcting codes.

To compute  $\begin{pmatrix} n \\ k \end{pmatrix}$  directly requires computing three factorials. This can be time-consuming and cause overflow in computers for large value of n. A better method that prevents overflow unless the final answer itself causes overflow is as follows: If  $n \ge 2k$ :

Start with  $\binom{n}{1} = n$ Recursively compute  $\begin{pmatrix} n \\ i \end{pmatrix}$ for j = 2, 3, 4, ..., k. Then  $\binom{n}{j} = \binom{n}{j-1} \binom{n+1-j}{j}$ If n < 2k: Initialize I = lStart with  $\binom{k+I}{k} = \binom{k+1}{k} = k+1$ Recursively compute  $\binom{k+I}{k}$ for  $I = 2, 3, 4, \ldots, n$  $\binom{k+I}{k} = \binom{k+I-1}{k} \binom{k+I}{I}$ 

The time-sharing program in the figure is writ-

the second se		
10 PRINT " N"." BINOMIAL"		
20 PRINT " K"." COEFFICIENT"		
30 PRINT		
40 READ N.K		
50 DATA 9.4		
60 DATA 11.6		
70 DATA 100.70		
80 IF N<2°K THEN 180		
90 LET BO=N		
100 FOR J=2 TO K		
110 LET B1=80*((N+1-J)/J)		
120 LET 80=81		
130 NEXT J		
140 PRINT N.B1		
150 PRINT K		
160 PRINT	RUN	
170 GO TO 40		
180 LET L=N-K	N	BINOMIAL
190 LET S0=K+1	К	COEFFICIENT
200 FOR I=2 TO L		
210 LET S1=S0*(K+I)/I	9	126.
220 LET S0=S1	4	
230 NEXT I		
240 PRINT N.SI	11	462
250 PRINT K	6	
260 PRINT		
270 GO TO 40	100	2.93723E+25
280 END	70	
$\bigcirc$		(b)
$\bigcirc$		

A listing of the program for computing the binominal coefficient is given in (a), and some examples of the results obtained are in (b).

ten in extended BASIC language. Computation of $\begin{pmatrix} 9\\4 \end{pmatrix}$ , $\begin{pmatrix} 11\\6 \end{pmatrix}$ and $\begin{pmatrix} 100\\70 \end{pmatrix}$ are included. $\begin{pmatrix} 100\\70 \end{pmatrix}$
has the largest value of these binominal coeffi-
cients. To compute $\begin{pmatrix} 100\\ 70 \end{pmatrix}$ conventionally would
have caused an overflow on the computer avail-
able. The new method computed it easily.
Ronald Lambert, Design Engineer, General

Electric Co., Utica, N.Y.

VOTE FOR 311

#### Improved IC fires SCRs used in auto ignition

An integrated circuit specifically designed for firing SCRs (Fairchild  $\mu$ A742) has become available. When connected as shown, it provides all of the desirable features for firing the SCR of a capacitor discharge (C/D) automobile ignition system.

The 742 IC has a built-in 21-V dc diode voltage regulator section. A current of approximately 10 mA is supplied from the C/D inverter through the dropping resistor  $R_{DR}$ . The 742 supply voltage will drop to zero while the SCR is on, but the 742 is designed for such operation. Sequential functioning is as follows:

1. During the dwell time when the distributor

points are closed, pin 3 is more positive than pin 2. This biases a differential amplifier to trigger an internal thyristor "on" and charges the SCR firing storage capacitor, Cst, to approximately 19 V dc with a time constant of approximately 1 ms.

2. When the points open, the voltage at terminal 10 rapidly rises toward +12 V. At about +2V an internal thyristor-transistor combination triggers on and dumps the C<sub>st</sub> stored charge through an internal 10 ohm resistor into the external SCR firing gate, via terminal 11. This provides a peak current of nearly 2 A, which is adequate to fire any SCR likely to be used, yet

# iters Damon shapes up fast!

Whether your signal shaping need is a sharp rejection notch, a band-pass or a single side-band filter – call Damon. Choose from dozens of computerassisted standard designs including Butterworth, Chebyshev, Gaussian or Bessel. Or let Damon create a custom filter to your specs. Either way, you're sure of the exact crystal filter you need. A production run or a prototype, Damon meets your schedule. Try us. Damon/Electronics Division, 115 Fourth Ave., Needham, Mass. 02194. Phone: (617) 449-0800.

#### **Band-Pass Filters**

PARAMETER	RANGE
Center Frequency10 Kha	z-75 Mhz
Bandwidth	of C.F.
Phase Linearity	<±5%
Transient Overshoot	>40 db
Shape Factor	<1.25:1
Differential Phase Shift	<±2°
Group Delay Uniformity	

#### Band-Reject Filters

PARAMETER	RANGE
Center Frequency	0 Khz-35 Mhz
Reject Bandwidth	o .5% of C.F.
Pass BandwidthUp to	100% of C.F.
Shape Factor	<1.8:1
Notch Rejection	
Insertion Loss	
Ripple	<0.25 db

#### Single Side-Band Filters

PARAMETER		R	ANGE
Center Frequency	10	Khz-35	Mhz
Pass Bandwidth	to	2% 01	C.F.
Carrier Rejection		>4	0 db
Shape Factor Carrier Side		<1	.15:1
Shape Factor Side-Band Side		<1	.25:1
Insertion Loss		<	(3 db
Ripple		<	(1 db



the energy available from  $C_{st}$  is low enough not to damage even the most sensitive SCR. During the  $C_{st}$  discharge, an internal inhibit action blocks the charging route of  $C_{st}$ .

3. When the voltage at terminal 10 reaches about 7 V, an internal zener diode allows an internal thyristor to fire, bringing the terminal 10 trigger voltage down to 1 V. This prevents false or repeated firing while the points are open.

4. The 12 V from the open points places the terminal 2-3  $C_{st}$  charging system in an "inhibit state," preventing recharging of  $C_{st}$  while the points are open.

5. The firing of the C/D SCR dumps  $C_p$  into the ignition coil, firing the plug and simultaneously shorting the inverter, stopping its regenerative oscillations. At this time the voltage supply to the 742 drops below required internal active circuit operation levels, further assuring that  $C_{st}$  will not be recharged while the plug is firing. Oscillatory action of the coil and  $C_p$  attempt to reverse the current though the SCR and it turns off, allowing the inverter to restart.

Mechanical points usually make multiple contact during opening and closing. This problem is worst at very low (cranking) and very high speeds. Such "bounces" are normally separated by a few microseconds. Attempts to solve this problem account for most of the variety in published C/D ignition system circuits. The 742 firing action in the 1-2-3-4-5 sequence redundantly prevents such point bounce from causing multiple firing.

Reputable life studies establish the optimium distributor point current in the 0.25-to-0.5 ampere region; higher values cause erosion and pitting, while lower values are inadequate to keep the points clean.

One source of oily point coatings is crankcase vapor entering via the distributor shaft bearing. Thus minimum point current adequate to remove such coatings determines the value of  $R_1$ .

Point condition is not critical; points can develop a closed series resistance of more than 1 ohm and an open leakage path of lower than 100 ohms without firing malfunction. Exact dwell time is not important, because  $C_{\rm st}$  accumulates adequate firing energy in less than 0.5 ms. However, crankshaft angle at distributor point opening remains significant for correct ignition timing. Timing checks and rubbing block lubrication are still needed.

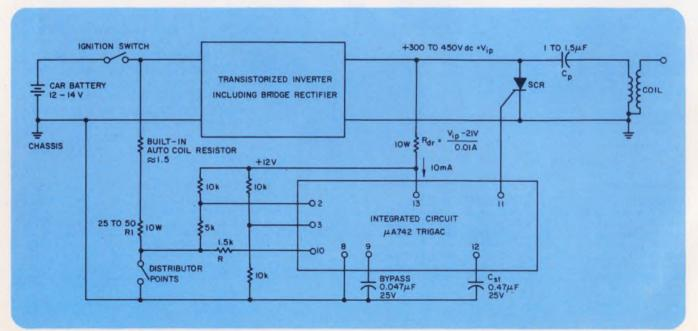
Use of the  $\mu$ A742 integrated circuit provides simple, low-cost firing with a minimum of external components.

#### **Bibliography:**

R. VanHouten & John C. Schweitzer, "A New Ignition System for Cars," *Electronics*, Oct. 5, 1965, p. 68.

W. L. Brown, Design Consultant, San Diego, Calif.

VOTE FOR 312



IC provides a peak current of 2 A, adequate to fire almost any SCR, yet the energy available from SCR


firing storage capacitor,  $\mathbf{C}_{\mathrm{st}},$  is low enough to prevent SCR damage.

Handy by virtue of its operating convenience and its small size, Triplett's Model 310 V-O-M is no miniature when it comes to rugged capability on the job.

With outstanding readability from 0.05 to 1200 V DC in 5 ranges at 20,000 ohms per volt . . . 0.05 to 1200 V AC in 5 ranges at 5,000 ohms per volt . . . 5 ohms to 20 megohms in 4 ranges . . . 10  $\mu$ A to 600 mA DC . . . 0.1 to 300 A AC with the optional Model 10 clamp-on adapter . . . the Model 310 can handle practically every electrical measurement you'll need to make. Accuracy on the DC ranges is 3%—4% on AC.

For all its conveniences and features, this great Triplett instrument . . . the World's most popular miniature V-O-M . . . is only \$44 suggested USA user net. If you'd rather have a high voltage range of 600 V (AC and DC) and an AC sensitivity of 15,000 ohms per volt, ask for the Triplett Model 310-C at \$56 suggested USA user net. See them both at your local Triplett distributor or, for more information, call him or your Triplett sales representative. Triplett Corporation, Bluffton, Ohio 45817.





- 1. Hand size V-O-M with provision for attaching AC clamp-on ammeter.
- 2. 20,000 Ohms per volt DC sensitivity 5,000 AC.
- One selector switch minimizes chance of incorrect settings and burnouts. Shown actual size

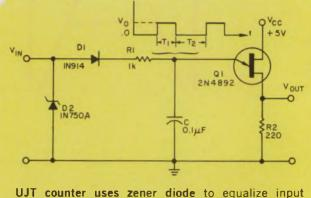
#### Divide-by-n counter uses unijunction transistor

The accompanying unijunction transistor (UJT) circuit is a simple counter that can be used as a divide-by-2, 3, 7, 13—or any number within the design limits. It simply charges a capacitor in steplike fashion until the UJT firing potential is reached, discharges the capacitor and starts the cycle again.

The input pulse length,  $T_1$ , and the time between pulses,  $T_2$ , determine the value of the circuit components. The base resistor  $R_2$  is chosen first and should be less than 100 ohms for reasonable UJT temperature compensation. However, it must be large enough to give a sufficiently long output pulse when the capacitor discharges through it. The zener diode  $D_2$  voltage  $V_z$  should be slightly less than the lowest input pulse amplitude so that all input pulses charge the capacitor in identical increments.

The capacitor must fully discharge during  $T_2$ , which should be about four or five time-constants long. This condition requires that  $4R_2C = T_2$  or  $C = T_2/4R_2$ . The charging resistor  $R_1$  must then be chosen to give the desired counting capacity. If n is the number of pulses to be counted in one cycle,

 $nT_1 = R_1C [- ln (1-V_p/V_o)]$ 



UJI counter uses zener diode to equalize input pulses. Capacitor C must be selected to allow complete discharge during pulse spacing period  $T_2$ . Component values are for a divide-by-7 counter.

where  $V_p$  is the firing potential of the UJT, and  $V_o = V_z - V_{D1}$ , the pulse voltage that the capacitor sees. Values shown are for a divide-by-7 counter with an input pulse rate of 10 kHz and a 20% duty cycle.

E. Lee Bell, Design Engineer, Sangamo Electric Co., Springfield, Ill. VOTE FOR 313

#### IC compatible monostable has wide linear range

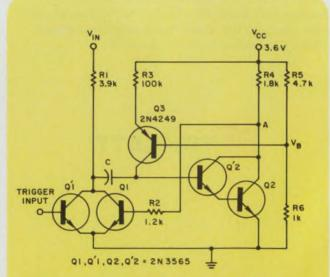
This voltage-controlled monostable is compatible with low-voltage ICs and has excellent linearity. The circuit is similar to collectorcoupled monostable design, the difference being that  $Q_3$ , along with the "hard" voltage source,  $V_B$ , provides a constant-current source to discharge the timing capacitor C. The constant current is

$$I_{c} = (\alpha_{q_3}) \left( \frac{V_{cc} - V_{be} q_3 - V_{B}}{R_3} \right)$$

The quasi-stable state defined by the compound transists  $Q_2 - Q'_2$  is easily found to be of duration

$$\begin{split} T &= \left[\frac{R_{BB}C}{\alpha_{Q_3}}\right] \\ & \left[\frac{(V_{in} - V_{ce \ SAT \ Q_1}) - (V_{be \ SAT} - V_{be \ CUT \ IN})_{Q^2,Q^2}}{V_{cc} - V_{be \ Q_3} - V_B}\right] \\ \text{which is of the form} \\ T &= K \ V_{in} \ - \ T_o. \end{split}$$

The deviations from linearity are due to transistor voltages  $V_{\rm be}$ ,  $V_{\rm ce}$ , etc., varying nonlinearly with  $V_{\rm in}$ . Poor linearity at low  $V_{\rm in}$  is also due to difficulty in precisely locating the leading and



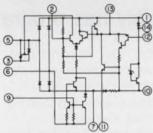
**Constant-current source**  $Q_{\pi}$  discharges timing capacitor C in this monostable. Over the full input range (V<sub>in</sub> = 0.2 to 25 V) linearily is  $\pm 1\%$ .

# General Electric's parade of power control IC's

## Voltage, phase, temperature and threshold detector IC's for industrial control

General Electric—long a leader in power semiconductor devices—now offers a broad line of monolithic integrated circuits for power control tasks. Because they're monolithic, these devices provide better thermal coupling and stability. This means increased reliability which is essential to your industrial control applications.

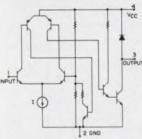
#### PHASE CONTROL



PA436—Phase-control

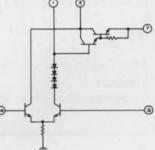
- controls loads up to 15A and 280V
- internal compensation for temperature and voltage changes
- induction motor speed control

#### PRECISION THRESHOLD DETECTION



PA494—Threshold detector

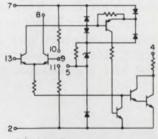
- Schmitt trigger action
- 10% hysteresis
- Iow voltage operation (to 2.3V)
- high sensitivity (typ.1nA)



PA264/PA265----Five-watt voltage regulators

- 25- and 37-volt ratings
- 5-watt dissipation for
- on-card regulation
- Up to 1.25 amperes

#### TEMPERATURE CONTROL



PA424—Zero-voltage switch

- a-c line operation
- eliminates RFI

triggers power triacs/SCR's

For more information about General Electric integrated circuits, call or write your GE sales representative or authorized distributor, or write General Electric Company, Section 220-87, Room C-2, Northern Concourse Office Bldg., North Syracuse, N.Y. 13212. In Canada: Canadian General Electric, 189 Dufferin Street, Toronto, Ont. Export: Electronic Sales, IGE Export Division, 159 Madison Avenue, New York, N.Y. 10016.

GENERAL 🏽 ELECTRIC

INFORMATION RETRIEVAL NUMBER 57

falling edges of the output pulse. The power limit of  $V_{\rm in}$  occurs when it approaches  $V_{\rm be\ Q1}$  and is about 0.3 V.

The upper linearity limit is caused by the incomplete recovery of the voltage at the base of  $Q_2$  to  $V_{he\ SAT\ Q^2}$  and the collector voltage of  $Q_1$  to  $V_{in}$ , when the next trigger pulse is applied. However, these recovery transients are short, providing good linearity up to 97% of duty cycle.

The upper limit for  $V_{in}$  is determined by  $BV_{ebo}$ of  $Q_{u}$  because the initial OFF voltage appearing at the base of  $Q_{u}$  (at the trigger pulse instant) is

$$\mathbf{V}_{\text{be SAT O2}} - |\mathbf{V}_{\text{in}} - \mathbf{V}_{\text{ce SAT O1}}|$$
 ,

then

$$\label{eq:Vin MAX} \begin{split} V_{\text{in MAX}} & \equiv BV_{\text{ebo } Q2} + V_{\text{ce SAT } Q1} + V_{\text{be SAT } Q2}. \end{split}$$
 The Darlington connection doubles the effective value of  $V_{\text{in MAX}}. \end{split}$ 

During the quasi-stable state,  $V_{cc}$ ,  $R_4$  and  $R_2$ 

provide adequate base current for  $Q_1$  to saturate up to  $V_{in MAX}$ . From these conditions  $R_1$  can be obtained.

During that stable state it is required that  $V_{\text{be Q1}} \leq V_{\text{be CUT IN}} (\approx 0.4 \text{ V})$ .

For a known  $V_{oc}$ ,  $R_{4}$  and  $R_{2}$  can be obtained.

With a full range of  $V_{\rm in}$  from 0.2 through 25 V, the linear range (±1%) is the order of 100:1. For the widest range,  $V_{\rm B}$  is kept to a minimum; this value can be obtained from

 $V_B + V_{be Q3} = V_{ce Q3} + V_{be SAT Q2, Q2}$ 

The output amplitude is a constant in the order of 1.7 V for the component values shown. It is obtained by superposition of the voltages  $V_{cc}$  and  $V_{beQl}$ .

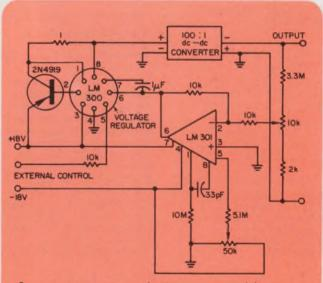
Victor C. Sobolewski, Research Student, The University of Adelaide, Adelaide, Australia.

VOTE FOR 314

### Stable voltage supply has programmable output

A small dc-to-dc converter can be combined with two ICs to provide an inexpensive highvoltage supply that has good regulation and small temperature drift. In addition the output can be programmed with an external signal.

The supply shown in the figure uses an LM 300 voltage regulator and a Venus Scientific Model K15U 100:1 dc-to-dc converter. An IC op-amp LM 301 compensates for temperature drifts in



Op amp compensates for temperature drift in the dc-to-dc converter and voltage regulator. At an output of -500 V, temperature stability is 0.02% / °C from 20°C to 60°C.

the dc-to-dc converter and the voltage regulator; it also improves temperature stability.

By changing the output ground and the input polarity to the op amp, the designer can reverse the output polarity of the power supply. The output may be adjusted from about -400 V to about -1500 V with a 10-k $\Omega$  potentiometer. When the potentiometer is set for an output of -800 V, the output can be adjusted from -500 V to -1100 V by applying  $\pm 1.5$  V through 10 k $\Omega$  to pin 5 of the voltage regulator.

For an output at -500 V, the line and load regulation are better than 0.1% for line voltages from 10 to 24 V and load currents from 100  $\mu$ A to 1 mA. At this voltage, the temperature stability is 0.2%/°C from 20°C to 60°C.

L. E. Wood, Physicist, U.S. Dept. of Commerce, Boulder, Colo.

VOTE FOR 315

**VOTE!** Go through all Idea-for-Design entries, select the best, and circle the appropriate number on the Reader-Service-Card.

SEND US YOUR IDEAS FOR DESIGN. You may win a grand total of \$1050 (cash)! Here's how. Submit your IFD describing a new or important circuit or design technique, the clever use of a new component or test equipment, packaging tips, cost-saving ideas to our Ideas-for-Design editor. You will receive \$20 for each accepted idea, \$30 more if it is voted best-of-issue by our readers. The best-of-issue winners become eligible for the Idea Of the Year award of \$1000.

## Product Source Directory

## **Display Devices**

This Product Source Directory covers numeric and alphanumeric display devices.

For each table, display devices are listed in alphabetical order by manufacturers name.

The following abbreviations apply to display devices

ina-information not available

req-request

n/a—not applicable

All notes used in this table are in letter series and defined at the end of the section. Manufacturers are identified by abbreviation. The complete name of each manufacturer can be found in the Master Cross Index below.

Abbrev.	Company	Information Retrieval No.
Amperex	Amperex Electronics Corp. Semiconductor & Microcircuits Div. Providence Pike Slatersville, R.I. 02876 (401) 762-9000	465
Burroughs	Burroughs Corp. Electronic Comp. Div. Box 1226 Plainfield, N.J. 07061 (201) 757-3400	466
H-P	Hewlett-Packard Co. 1501 Page Mill Rd. Palo Alto, Calif. 94304 ( <b>4</b> 15) 326-7000	Contact local sales office
ICE	Integrated Circuit Electronic, Inc. Box 647 Waltham, Mass. (617) 899-0160	468
Monsanto	Monsanto-Electronic. Special Products 10131 Bubb Rd. Cupertino, Calif. 95014 (408) 257-2140	469

Abbrev.	Company	Information Retrieval No.
National	National Electronics Div. Varian Corp. P.O. Box 269 Geneva, III. 60134 (312) 232-4300	470
Pinlites	Pinlites Inc. 1275 Bloomfield Ave. Fairfield, N.J. 07006 (201) 226-7724	471
RCA	RCA Electronic Components 415 S. 5th St. Harrison, N.J. 07029 (201) 485-3900	472
Sylvania	Sylvania Electric Products, Inc. Electron Tube Div. Seneca Falls, N.Y. 13148 (315) 568-5881	473
Tung-Sol	Tung-Sol Div. Wagner Electric Corp. 630 W. Mt. Pleasant Ave. Livingston, N.J. 07039 (201) WY 2-1100	474

## Display devices (numeric)

Manufacturer	Model	Character Size (Inches)	Viewing Distance (Feet)	Light Output ft-L	Supply Valtage (V)	Current (mA)	Notes	Price/Unit S
Amperex Amperex Amperex Burroughs Burroughs Burroughs Burroughs Burroughs Burroughs Burroughs	ZM1020/22 ZM1000/5 ZM1200 ZM1005 SSD 1000-0020 Super 8-6091 8-4032 B-5750 Lorge 8-8091 8-5991	0.6 0.55 0.4 0.551 0.5 0.8 0.3 0.5 1.4 0.6	25 25 ina 24 38 14 24 65 30	200 200 ina 50 200 200 200 200 200 200	170 170 175 5-12, 250 170 170 170 170 170 170	2.5 2.5 9 6-20 650-135 30 2.5 1 2.6 4.5 2	ac cde cf ce gh a a i e a a k	9.50 5.70 51.80 5.70 132 19 6.75 22.50 15.75
Burroughs Burroughs Burroughs Burroughs Burroughs Burroughs ICE ICE ICE	8-5853 SSD 1000-0010 8-5092 8-4998 8-7037 85855 D103 C103 P\$103 C\$103	0.5 0.5 0.6 0.03 2.0 0.5 0.55 0.55 0.55 0.55	24 24 30 14 100 24 40 40 40 40	200 50 200 200 200 200 150 150 150 150	170 5-12, 250 170 170 170 170 200 200 200 200 200	14 140-75 30 2 1.5 5.0 14 4.5 4.5 4.5 4.5 4.5	em gh a e em t t t t	7.15 500 15.75 21.35 26 7.15 30.25 44.55 44 55.55
ICE ICE ICE ICE ICE ICE ICE ICE ICE ICE	D200 C200 D5200 C300 C300 D4000-3 D4000-4 D4000-5 U-4000-3	0.43 0.43 0.43 0.552 0.552 0.62 0.62 0.62 0.62	30 30 30 50 50 40 40 40 40	150 150 150 150 100 100 150 150 150 150	200 200 200 5 5 27 27 27 27 27 27	3.9 3.9 3.9 3.9 60 60 45 45 45 45	u u v v w w w w w	30.25 43.50 43 53.50 31.25 48 49.50 66 82.50 99
ICE ICE	U-4000-4 U-4000-5	0.62 0.62	40 40	150 150	27 27	45 45	w	132 165
National National National National National National National National National	NL-7977/4032 NL-934 NL-863 NL-7037 NL-825 NL-7094 NL-887 NL-8091 NL-6034 NL-8423/6091	0.31 2 2 2 2 1.375 1.375 0.808 0.808	14 100 100 100 100 65 65 38 38	ina ina ina ina ina ina ina ina ina	170 200 200 200 200 200 170 170 170 170 170	0.7-1.4 6-10 6-10 4-7 4-7 3-6 3-6 1.5-4 1.5-4		19 26.75 26 45 45 22.50 22.50 19 19
National National National National National National National National National	NL-821 NL-807 NL-907 NL-906 NL-905 NL-904 NL-908 NL-903 NL-902 NL-901	0.808 0.808 0.61 0.61 0.61 0.61 0.61 0.61 0.61 0.61	38 38 30 30 30 30 30 30 30 30 30 30	ina ina ina ina ina ina ina ina ina	170 170 170 170 170 170 170 170 170 170	2-4.5 2-4.5 1.5-3 1.5-3 1.5-3 1.5-3 1.5-3 1.5-3 1.5-3 1.5-3 1.5-3	e e e e e e e e e	11 11 10.25 10.25 10.25 9.50 9.75 9 9.75 9.75
National National National National National National National National National	NL-900 NL-848 NL-843 NL-842 NL-841 NL-8754/840 NL-5442A NL-5441A NL-5440A NL-5442	0.61 0.61 0.61 0.61 0.61 0.61 0.61 0.61	30 30 30 30 30 30 30 30 30 30 30	ina ina ina ina ina ina ina ina ina	170 170 170 170 170 170 170 170 170 170	1.5-3 1.5-3 1.5-3 1.5-3 1.5-3 1.5-3 1.5-3 1.5-3 1.5-3 1.5-3 1.5-3	e e e e e e e e e	9 8.75 8 8.40 8.40 8.40 8.40 8.40 8.40 8.40 8.
National National National National National National National National National National	NL-5441 NL-5440 NL-5091 NL-8421/5092 NL-809 NL-5992 NL-8422/5991 NL-918/5560 NL-941 NL-940	0.61 0.61 0.61 0.61 0.61 0.61 0.61 0.61	30 30 30 30 30 30 30 25 25 25 25 25	ina ina ina ina ina ina ina ina ina	170 170 170 170 170 170 170 170 170 170	1.5-3 1.5-3 1.5-3 1.5-3 1.5-3 1.5-3 1.5-3 1.5-3 1.2-2 2.3-5 2.3-5	e e a a a e e e e	8 8 15.75 17.35 15.75 15.75 15.75 17.75 7.15 7.15
National National National National National National	NL-951 NL-950 NL-8502/4021 NL-7009 NL-4031 NL-4998	0.515 0.515 0.31 0.31 0.31 0.31 0.31	25 25 14 14 14 14 14	ina ina ina ina ina ina	170 170 120 170 170 170 170	2.3-5 2.3-5 0.7-1.4 0.7-1.2 0.7-1.2 1.2-2	e a a a	7. 15 7. 15 33 19 19 19 req

#### **Display devices (numeric)**

Manufacturer	Model	Character Size (Inches)	Viewing Distance (Feet)	Light Output ft-L	Supply Voltage (V)	Current (mA)	Notes	Price/Unit S
Pinlites	0640	5/16	20	7000	4	16.5		req
Pinlites	0850	0.5	20	4500	5	18		req
Pinlites	0630	5/16	15	1400	3	8		req
Pinlites	1050	5/8	30	3000	5	18		req
Pinlites	1250D	0.75	40	4000	5	43		req
Pinlites	0430	0.25	20	2000	3	8		req
Pinlites	0315	3/16	15	700	1.5	8		req
Pinlites	0650	5/16	20	4500	5	15		req
RCA	DR2000	0.6 × 0.35	ina	7000	3.5-5	24/seg	yz	2.95
RCA	DR2010	0.6 × 0.35	ina	7000	3.5-5	24/seg	yz	3.05
RCA	DR2020	0.6 × 0.35	ina	7000	3.5-5	24/seg	yz	1.75
RCA	DR2030	0.6 × 0.35	ina	7000	3.5-5	24/seg	yz	1.75
RCA	DR2100	0.4 x 0.23	ina	7000	3.5-5	24/seg	yz	3.20
RCA	DR2110	0.4 x 0.23	ina	7000	3.5-5	24/seg	yz	3.30
RCA	DR2120	0.4 x 0.23	ina	7000	3.5-5	24/seg	yz	2.00
RCA	DR2130	0.4 x 0.23	ina	7000	3.5-5	24/seg	yz	2.00
Sylvania	8843	0.57 × 0.36	1-10	200	25	90	ev	req

### Display devices (numeric, solid-state)

H-P	5082-7000	0.27	15	200	5	100	rs	25/1k
H-P	5082-7200	0.1	5	200	1.6	5/seg	qr	7.05/1k

#### Display devices (alphanumeric)

Manufacturer	Madel	Character Size (Inches)	Viewing Distance (Feet)	Light Output ft-L	Supply Valtage (V)	Current (mA)	Notes	Price/Unit \$
Amperex	ZM 1001	0.55	25	200	170	2.5	bà	7.36
Burroughs	SSD1000-0030	0.5	24	50	5-12,250	160-50 30	gh	165
Burroughs	medium 8-8971	1.4	65	200	170	14	ł	28.25
Burroughs	Large B-7971	2.5	100	200	170	21	ei	15.85
Burroughs	SSD 1000-0040	0.5	24	50	5-12,250	700-150 30	gh	190
Burroughs	B-5971	0.6	30	200	170	12	٥	30
Pinlites	43	0.25	20	2000	3	8		req
Pinlites	63	5/16	20	1400	3	8		reg
Pinlites	64	5/16	10	7000	4	16.5		req
Pinlites	1050A	5/8	30	3000	5	18		req
Pinlites	12-50A	0.75	40	4000	5	43	1.1.1	req
Pinlites	65	5/16	20	4500	5	15	1 1 1 1 1 1 1	req
Tung-Sol	DT 1704	0.57 × 0.36	40	225	25	0.5/seg		2.55/k

## Display devices (alphanumeric, solid-state)

H–P	5082-7100	0.27	15	200	1.6	100	pr	30/1k
Monsanto	MAN2	0.35 × 0.25	ina	300	1.7	200	r	100
Monsanto	MAN1	0.27 × 0.187	ina	200	3.4	20/seg	rx	8.75
Monsanto	MAN3	0.115 × 0.066	ina	200	1.7	5/seg	qr	12.45

End view display α.

b. Displays +, -, X, Y, Z, N
c. Cold cathode

- d.
- Includes decimal point

- e. Side view display
  f. Up to 14 digits available
  g. 20-1 contrast ratio
  h. 16 digits/unit character or
- 16 digits/unit character generator, drive electronics and bezel included 15 segment
- i.

i. Standard rectangular nixie <sup>R</sup> tube

m. Timesharing application

n. Miniature rectangular nixie <sup>R</sup> tube

Complete alpha numeric capability p.

q. Monolithic

Solid state r. .

s. Includes decoder driver

t. Cald cathade, gas filled u. Seven segment nean, cald cathade

v. Seven segment incandescent readout

w. Seven segment fluorescent readout x. Seven segment

y. Incandescent, segmented DR2100 DR2110 DR2120 z. DR2000, 0-9; DR2010, 0-9 with decimal; DR2020, ±, and DR2130

numeral 1; DR2030, ±. Unlimited color filter capability

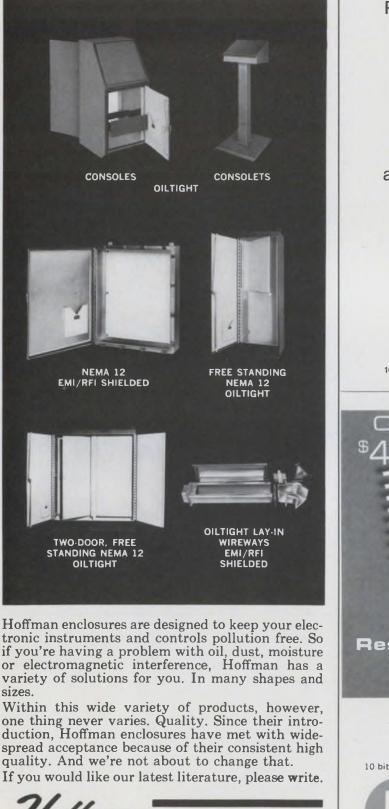
**ELECTRONIC DESIGN 14, July 5, 1970** 

98

99

100

## Hoffman's **Pollution Solutions**






INFORMATION RETRIEVAL NUMBER 58

#### How'd you like to get fixed up with a good looking model?

Our Range Rider Model 1100 Pseudo-Noise Transmission Test Set that is! This portable model will ride herd on your testing problems. It simplifies the testing of both synchronous and asynchronous digital data transmission systems, modems, digital multiplexers, error control systems and advanced communication techniques. Compatible with our Model 2000 Programmable Digital Printer for permanent record of all test data. So why spend your time trying to trace a foul-up in your communications link-up when you can relax.



ADVANCED TECHNICLES IN DATA COMMUNICATIONS 100 Nashua St., Prov., R.I. 02904/Phone 401-274-5100/Cable: INTERDATA INFORMATION RETRIEVAL NUMBER 59



10 bit and 8 bit ladder networks also available as standard units



146 MAIN STREET, BOX 250

(617) 897-4578

MAYNARD, MASSACHUSETTS 01754

INFORMATION RETRIEVAL NUMBER 60 ELECTRONIC DESIGN 14, July 5, 1970

# **New Products**

# Digital 24-bit filters sample up to 500 kHz



Rockland Systems Corp., 131 Erie St. East, Blauvelt, N.Y. Phone: (914) 359-1818. P&A: \$5000 to \$20,000; Fall of 1970.

Using building-block modules, the 4000 series of programmable digital filter assemblies features accuracies up to 24 bits at sampling rates up to 500 kHz.

Each assembly is composed of four basic parts: adders, multipliers, shift-register delays and a memory. These basic components are combined into second-order building blocks (two poles and/or two zeros).

Assemblies can be combined or multiplexed in a number of ways to realize any number of any desired filter order functions.


For instance, each filter assembly may be multiplexed among several inputs, or on one input for higher-order filter functions. Both a single input and several multiplexed inputs can also be used together.

The use of recursive (poles and zeros) filter assembly structures permits the realization of extremely sharp frequency-domain cutoffs. Non-recursive structures can be used to give finite impulse response, precise linear phase and other special characteristics.

Sampling can be varied with either an internal clock or with an external clock via a front-panel connection.

Standard accuracies are 16 and 24 bits. Arbitrary arithmetic accuracies are also available. A/d and d/a conversion accuracies are limited to commercially available converter accuracies of 8 to 12 bits. Word lengths can be modified in four-bit bytes.

# Chopper amplifier is non-inverting



Analog Devices, Inc., 221 Fifth St., Cambridge, Mass. Phone: (617) 492-6000. P&A: \$49 or \$64; stock.

Because it is a non-inverting chopper-stabilized operational amplifier with an input impedance of 1000 M $\Omega$ , model 260 op amp can hold peak-to-peak noise to 0.4  $\mu$ V and 4 pA. Two versions are available—one (the 260J) with a voltage drift of 0.3  $\mu$ V/°C, and the other (the 260K) with a drift of 0.1  $\mu$ V/°C. For both versions, offset voltage is 25  $\mu$ V.

# High-speed amplifier gains out to 100 MHz



Optical Electronics Inc., P.O. Box 11140, Tucson, Ariz. Phone: (602) 624-8358. P&A: \$57; stock.

Offering a slew rate of  $\pm 100$  V/µs, the model 9694 generalpurpose operational amplifier delivers a gain-bandwidth product of 100 MHz. Other features of the device include: a typical open-loop gain of 80 dB, a typical offset voltage drift of 20 µV/°C, and a typical bias current of 60 nA. Power dissipation is typically 210 mW, and output voltage is  $\pm 10$  V.

CIRCLE NO. 253


#### CIRCLE NO. 251

## Miniature regulator can handle 100 V



Space Age Microcircuits, P.O. Box 426, Chatham, N. J. Phone: (201) 635-8484. P&A: \$15; stock.

Featuring remote sensing and programmability, a miniature hybrid power supply regulator can stabilize dc voltages ranging from 1 to 100 V. Model UR-1 can handle very low currents, as well as currents in excess of 100 A when used with suitable external power transistors. Regulation is better than 10 mV for zero to full-load changes and 5 mV for input changes of  $\pm 10\%$ . Multiplier for \$35 covers 1.5-MHz band



Burr-Brown Research Corp., International Airport Industrial Park, Tucson, Ariz. Phone: (602) 294-1431. P&A: \$35; stock to 4 wks.


Costing only \$35 in single-unit quantities, a new analog multiplier provides an accuracy of better than  $\pm 1\%$  in all four quadrants, a bandwidth of 1.5 MHz, and a maximum supply rejection of  $\pm 100$ mV/V. Model 4094/15C has less than  $\pm 2\%$  amplitude error due to frequency effects up to 500 kHz and an output slew rate of 40 V/ $\mu$ s.

79


## Readout tube for \$27 displays 14 digits



Indicator lights snap into place



Variable capacitors use chips as shunts



Silicone capacitors achieve Q of 5000



Amperex Electronic Corp., a North American Philips Co., Semiconductor and Microcircuits Div., Slatersville, R.I. Phone: (401) 762-9000. Price: \$27.

In only 7 in. of panel space, the Pandicon ZM1200 gas-filled coldcathode readout tube displays 14 digits. The unit requires only 27 external connections instead of the 168 required for conventional readouts. Priced at \$27, the tube offers floating decimal-point location.

#### CIRCLE NO. 255

AMP Inc., Harrisburg, Pa. Phone: (717) 564-0101.

Completely pre-assembled, Ampillume nylon-encased neon and incandescent indicator lights snap into panels that are 0.032 to 0.062in. thick. Standard lens styles include top-hat and flush versions. Available colors are natural, red, orange, yellow, blue, green, and purple. Life expectancy is 25,000 hours for the neon lights and 50,000 hours for the incandescent indicators.

#### CIRCLE NO. 256

Johanson Manufacturing Corp., 400 Rockaway Valley Rd., Boonton, N.J.

Designed for uhf, vhf, microwave and stripline applications, series 505 variable capacitors are shunted with chip capacitors to improve Q, and current and capacitance capabilities. The variable capacitor with a chip in parallel is said to be a trimmable fixed device since it eliminates the need to trim by means of interchanging closetolerance chips. Working voltage is 250 V dc, and insulation resistance is  $10^6 M\Omega$ .


#### CIRCLE NO. 257

American Technical Ceramics, 1 Norden Lane, Huntington Station, N.Y. Phone: (516) 271-9600. P&A: 76¢; stock.

Encapsulated with a tough silicone epoxy body insulation, series ATC-AY01 capacitors provide a Q of greater than 5000 at 1 MHz. The units are 1/8-in. squares with silver ribbon leads. Capacitance values range from 0.5 to 470 pF and working voltage is 300 V dc. The units have a temperature coefficient of 95 ppm/°C.

CIRCLE NO. 258

## Thick-film arrays use infrared LEDs



HEI, Inc., Jonathan Industrial Center, Chaska, Minn. Phone: (612) 448-3510.

Providing an infrared light for opto-electronic applications like paper-tape reading and shaft encoding, a new line of thick-film arrays use solid-state light-emitting diodes as the light source. Series LEA 400 arrays combine LEDs with thick-film packaging to provide small size, high reliability, long life, and low power requirements. They contain from 2 to 12 LEDs.

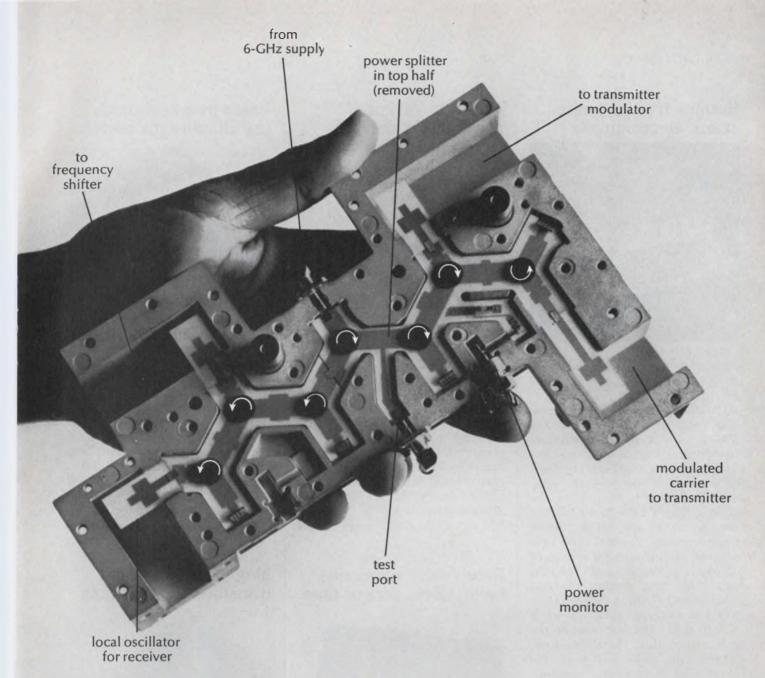
CIRCLE NO. 259

#### Silicon storage tubes hold image one month



Thomson-CSF Electron Tubes, Inc., 50 Rockefeller Plaza, New York, N. Y. Phone: (212) 245-3900.

Two new silicon-target storage tubes can store a full TV grayscale image for 15 minutes with constant refreshing, and a blackand-white image for half an hour with the power on. If the power is turned off, storage capability is at least one month. Model 1238 provides 800-line resolution, while model 1239 has 1200-line resolution. The stored image can be edited.



#### Miniature crossroads for microwaves

At every repeater station of a microwave relay system, there's a microwave distribution network a circuit assembly that combines, divides, and directs the signals of one transmission channel. It interconnects the waveguides with coaxial cables that distribute microwave power to frequency mixers, modulators, and amplifiers.

Now, engineers at Bell Laboratories' Allentown, Pennsylvania, location have developed an integrated-circuit version. This one structure, smaller than a cigar box, has only a tenth the weight and a fifteenth the volume of the previous assembly. And, it costs less.

The network is shown above with its top half removed. The paths for

the microwave signals are "stripline" -small rectangular channels with a copper-strip center conductor, electrically much like coaxial cable. The conductor strip is plated over an evaporated thin gold film on a ceramic substrate. Terminations and resistors are made by depositing tantalum nitride on the substrate. The four cross-shaped stubs (at the ends of the stripline) are stripline-towaveguide transducers.

The seven black disks on the center conductor are ferrite microwave circulators, three-port devices which let microwave power flow from any port to the next one in the indicated direction only. This controls signal flow and isolates circuitry. The power splitter in the conductor feeds the test port.

Bell Laboratories engineers and their colleagues at Western Electric carefully selected this combination of modern materials and the techniques for working with themincluding precision aluminum die casting and tantalum and gold thinfilm technology. Analytical studies defined the geometry of the various circuit components to meet the rigorous standards of long-distance communications. This resulted in a superior component for our radio relay system and, at the same time substantial reductions in cost, size, and weight.

From the Research and Development Unit of the Bell System:



#### Bounce-free keyboard scans electronically



Cherry Electrical Products Corp., 1650 Old Deerfield Rd., Highland Park, Ill. Phone: (312) 831-2100. Price: \$250.

Continuously scanning all possible codes every 256 µs, a 52-key ASCII-coded keyboard completely eliminates contact bounce since the code does not come from the keys. When a key is depressed, the scanning processed is stopped at the selected code. The keyboard encoder consists of an eight-page clocked ripple-through counter, two 16channel multiplexers, a one-of-16 decoder, a monostable multivibrator. and gates. The counter operates continuously from a 1-MHz clock which is controlled by a four-input NAND gate. Any low input to the gate, other than the clock input, inhibits the clock and stops the counter at a particular eight-bit eppo

CIRCLE NO. 261

## Tape search system logs time codes too

Systron Donner Corp., 888 Galindo St., Concord, Calif. Phone: (415) 682-6161. Price: \$3500.

Consisting of a time-code generator and tape search unit, the model 8154 tape search system can accept a serial time code input and search the recorded data during a preset time interval. As a time code generator, the system is a precise digital clock which also generates a serial modulated and dc level shift code for use in time indexing during data acquisition.

CIRCLE NO. 262

## Numeric keyboard augments Teletypes




IDM Corp., 87 Pierce Rd., Watertown, Mass. P&A: \$495; 6 wks.

An auxiliary numeric keyboard advances the speed and accuracy of data entered through Teletype and ASCII terminals. The compact portable unit is configured as a standard office calculator with terminal control keys. It attaches through a quick connect/disconnect provision leaving the main terminal keyboard fully operational. The unit's input is buffered for greater operator convenience.

#### CIRCLE NO. 263

## Read/write memories have 12-ns access time



Advanced Memory Systems, Sunnyvale, Calif. P&A: \$1230 or \$1380; 3 to 4 wks.

Organized as 128 words by eight bits (model 1288E) or 128 words by nine bits (model 1298E), two new high-speed fully functional read/write memory cards offer typical access times of 12 ns. Both cards have a power dissipation of only 7 mW per bit. Inputs are fully buffered and unterminated emitterfollower outputs permit wired-OR operation for word expansion.

CIRCLE NO. 264

#### Noise-free keyboards use diaphragm switch




Datanetics Corp., 2828 Spreckels Lane, Redondo Beach, Calif. Phone: (213) 542-4355. P&A: \$1 per position; 10 days.

Two new 16-position keyboards incorporate a wafer-thin (0.15 in.) elastic diaphragm switch configuration for long life and noise-free operation. They are available in both standard-key (model DC-16K) and low-profile touch (model DC-16P) versions. An integral PCboard plug mates with commercially available 18-pin connectors.

CIRCLE NO. 265


## Single-card data set transmits 1800 bits/s



Rixon Electronics, Inc., div. of United Business Communications, Inc., 2120 Industrial Parkway, Silver Spring, Md. Phone: (301) 622-2121.

The FM-188 data modem, which operates at speeds up to 1800 bits per second, can be supplied in two different versions—as a single printed circuit card for OEM applications or as a full-duplex standalone modem in a compact desktop cabinet. The unit can be used on either the DDD network or on private leased lines.

#### Dual preamplifier needs but one supply



General Electric Co., Integrated Circuits Project, Northern Concourse Office Building, North Syracuse, N.Y. P&A: \$3.42; 30 days.

Designed for amplifying lowlevel signals in low-noise applications, the PA239 dual preamplifier operates with only a single power supply and as few as two external components. It consists of two identically matched 68-dB-gain amplifiers fed from an internal powersupply filter. Power supply voltages can go to 16 V.

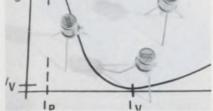
CIRCLE NO. 267

## 10-bit current source is for d/a and a/d use



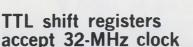
Precision Monolithics, Inc., 1500 Space Park Dr., Santa Clara, Calif.


The monoDAI-01B is a monolithic 10-bit precision current source for current-summing d/a converters that can also be used as a feedback element in successiveapproximation a/d converters. The unit has a settling time of 150 ns and can operate from  $\pm 6$  to  $\pm 15$ V. Its absolute error is 0.2% of full scale, and output current is 2020 to 2080  $\mu$ A. Operating temperature is -25 to  $+85^{\circ}$ C. UJTs for only 53¢ come in TO-18 cans



Unitrode Corp., 580 Pleasant St., Watertown, Mass. Phone: (617) 926-0404. P&A: 53¢; 2 to 3 wks.

Costing only  $53\phi$  each in quantities of 100, a planar family of programmable unijunction transistors is now available in a hermetically sealed TO-18 package. Series U13T1 units are functionally equivalent to standard unijunction devices but have the added flexibility of programmable parameters. Primary applications are pulse, timing, and SCR trigger circuits. CIRCLE NO. 269





Texas Instruments Inc., Components Group, P.O. Box 5012, Dallas, Tex. Phone: (214) 238-2011. P&A: \$7.28; stock.

Two new eight-bit TTL MSI shift registers are the SN74198, a parallel-access left-shift/right-shift register, and the SN74199 a parallel-access type. Both circuits have 87 equivalent gates and a maximum input clock frequency of 32 MHz. Average power dissipation is only 47 mW per bit. Their operating temperature is 0 to 70°C.

CIRCLE NO. 270





Lawrence, Massachusetts 01843


## **If speed** drives you wild, we've got the control.

**Our precision Adjustable-Speed** Drives will give you precise control over the speed of your application with constant torque regardless of load change. They're infinitely adjustable from 24 to 3600 rpm (150:1 speed range) with load regulation of better than 1/3 of 1% of rated speed. The Remote Control Head provides precise speed adjustment and continuous monitoring. Built for long service life, the modular plug-in design requires only a screwdriver for servicing. Over 250 models from 1/8 to 2 hp, with or without gear reduction or braking and reversing.

SERVO-TEK PRODUCTS COMPANY 1086 Goffle Road, Hawthorne, New Jersey 07506.



Write for our 500/600 Series catalog and get back in control.




#### **DIP** opto-isolator can handle 1.5 kV



Monsanto Electronic Special Products, 10131 Bubb Rd., Cupertino, Calif. Phone: (408) 257-2140. P&A: \$5.85; stock.

Supplied in a six-lead plastic dual-in-line package, a new optoisolator provides a voltage isolation that exceeds 1500 V and an isolation resistance that is typically 100 G $\Omega$ . The MCT2 photo-transistor coupled pair also has a current transfer ratio of 35% and rise and fall times of 2  $\mu$ s. Its base-emitter resistance can be varied externally. CIRCLE NO. 271

#### Quad diode chips isolate to 1000 V



Dionics Inc., 65 Rushmore St., Westbury, N.Y. Phone: (516) 997-7474.

A new line of multi-diode chips for use in hybrid circuits contain four non-gold-doped 1N914 diodes, dielectrically isolated from each other and from the bottom of the chip, with more than 1000 V of isolation between individual diodes. Types 914-1QM, -2QM, -3QM have a 1-mV forward matched characteristic; types 914-1Q, -2Q, and -3Q have a characteristic of 30 mV.

CIRCLE NO. 272

#### Transistors in TO cans sell for 75¢ to 82¢

Fairchild Semiconductor, 313 Fairchild Dr., Mountain View, Calif. Phone: (414) 962-3563. P&A: 75¢ to 82¢; stock.

Metal-can equivalents of four popular plastic-packaged transistors, types 2N3903 through 2N-3906, are now available for 75¢ to 82¢ in quantities of 1 to 99. Models FT3903 and FT3904 are npn general-purpose amplifiers and switches, while models FT9305 and FT9306 are their respective pnp complements. They come in TO-18 packages.

CIRCLE NO. 273

#### Stable 250-mW diodes sense -50 to +125°C

CODI Semiconductor. div. of Computer Diode Corp., Pollitt Dr., Fair Lawn, N.J. P&A: 50¢; stock.

Ideal for temperature monitoring and sensing applications, a new line of temperature-sensing diodes feature a power dissipation of 250 mW and an operating temperature range of -50 to  $+125^{\circ}$ C. The devices have a stable forward characteristic that assures a stable temperature coefficient, which is linear with temperature. They are packaged in a single-ended metal case.

CIRCLE NO. 274

#### Hermetic SCRs cost under \$1

Transitron Electronic Corp., 168 Albion St., Wakefield Mass. Phone: (617) 245-4500. P&A: 32¢ to 75¢; stock to 4 wks.

Aimed at the computer market, a new line of hermetically sealed TO-18 SCRs are now available for 32cto 75¢ in quantities of 1000. Series RTC02 units offer voltage ratings up to 200 V, a gate sensitivity of less than 1 mA, and a holding current of under 10 mA. They will handle 0.4 A rms at 80°C and have a maximum operating temperature of 125°C.

## Pulse generator separates outputs



Hewlett-Packard, 1501 Page Mill Rd., Palo Alto, Calif. Phone: (415) 326-7000. P&A: \$1925; August, 1970.

With its two independent channels that can be combined in common output, the model 8010A pulse generator can also perform as a complex waveform generator. Individual control of rise and fall transition times makes it possible to generate ramps, trapezoids, triangles, and rectangular waveforms. Also independently controlled are amplitude, offset, and delay.

CIRCLE NO. 276

#### Low-cost IC generator pulses out to 50 MHz



Data Dynamics Div., 240 Humphrey St., Englewood, N.J. Phone: (201) 567-5300. P&A: \$475; stock to 3 wks.

Pulsing out to 50 MHz is the model 5102 pulse generator for TTL, RTL or DTL ICs. Single, g a t e d a n d manually-generated pulses and square waves are available. The output level is adjustable from 0 to 6 V and the base-line offset is adjustable from 0 to 2 V. The output level and base-line offset voltages can be remotely programmed.

CIRCLE NO. 277

#### MICROWAVES & LASERS

## AM video detector takes 1-GHz carriers

Avantek, Inc., 2981 Copper Rd., Santa Clara, Calif. Phone: (408) 739-6170. P&A: \$90; stock.

The UD-901 video detector provides AM detection and amplification of 1 kHz to 50 MHz modulation components on any carrier in the 100 to 1000 MHz passband. Tangential sensitivity is -50 dB when the unit is used by itself and can be improved with preamplification. Video gain is equivalent to 23 dB to provide up to 7 V of peak detected output voltage.

CIRCLE NO. 278

## Uhf transistors give up to 2 W

Kertron Inc., 7516 Central Industrial Dr., Riviera Beach, Fla. Phone: (305) 848-9606. P&A: \$9 to \$10.50; 2 to 3 wks.

Operating at 12.5 V, the model 3TX620 uhf transistor is designed to deliver 1 W at 470 MHz with a minimum of 7-dB gain. The model 3TX621 uhf transistor puts out 2 W at 470 MHz and has a 6-dB minimum gain. Both devices are available in either a molded or ceramic package (models 3TX820 and 3TX821).

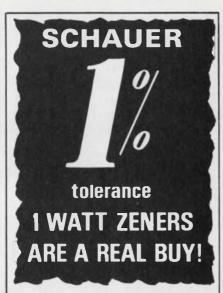
CIRCLE NO. 279

## Binary varactor has two states

Siliconix Inc., 2201 Laurelwood Rd., Santa Clara, Calif. Phone: (408) 246-8000. P&A: \$5.50; stock.

Designed for rf and microwave switching and tuning applications, the BV140 binary varactor is a variable-capacitance diode with two distinct capacitance states in the reverse direction. These two states are separated by a transition phase in which the capacitance is a rapid inverse function of the reverse bias voltage. Typically, the total voltage required to swing the device between 8.5 and 1.4 pF is only 7 V.

CIRCLE NO. 280



ANY voltage from 2.0 to 16.0 at the industry's LOWEST PRICES!

Quantity	Price each
1-99	\$1.07
100-499	.97
500-999	.91
1000-4999	.86
5000 up	.82

### THE HI-RELIABLE !

No fragile nail heads.

Silicon junction aligned between two, parallel, offset tantalum heat sinks . . . great lead tension strength.

All welded and brazed assembly.

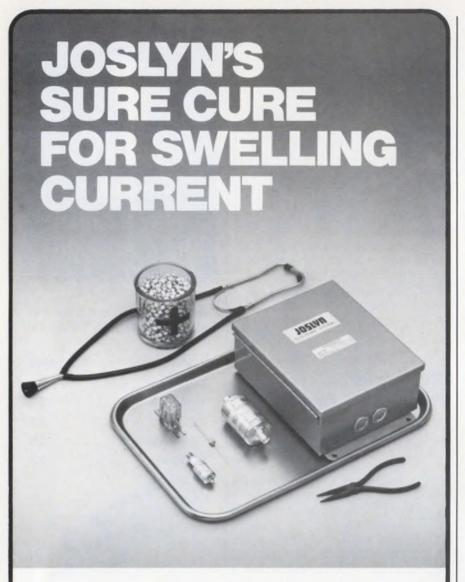
High pressure molded package.

Gold plated nickel-clad copper leads.

Write or phone for Form 68-4 for complete rating data and other tolerance prices.

#### Semiconductor Division

SCHAUER MANUFACTURING CORP. 4511 Alpine Avenue Cincinnati, O. 45242 Ph. (513) 791-3030



It comes as a single unit (a spark gap) or packaged with other exclusive properties. Either way, Joslyn's cure for swelling current (surge) is nanosecond quick, long lasting, and is sure to work. Again and again and again! True, your more devastating surges might possibly perhaps destroy a Joslyn protector. But your electronics will still go on working<sup>•</sup>. Over ten years of field use says so.

Don't experiment with other means when you can't afford a failure! For positive protection, Joslyn has the answer. Write or call today for facts on how to solve your protection problem for swelling current.

•when protector is properly selected and connected

When you can't afford a failure . . .



## Evaluation Samples



#### Dry transfer patterns

JotDraft patterns are tough plastic dry transfer patterns for PC drafting methods. They are printed on see-through polyethylene strips so they can be precisely positioned before transferring. Once in position, a pattern is transferred with a ballpoint pen or burnisher in 3 to 5 seconds. Included are  $1 \times, 2 \times$ , and  $4 \times$  PC pad clusters, TO and DO case, and resistor outlines. Samples are available. Datak Corp.

CIRCLE NO. 282

#### **PC-board interconnect**

The Modu-Con terminal, a printed circuit board-to-board interconnect, is now available as a free evaluation sample. It is designed to press-fit into 0.049 to 0.052-in.dia holes on printed circuit daughter boards, leaving an extended tapered male blade for insertion into corresponding-diameter holes on the mother board. This provides a wide variety of modular approaches in printed circuit packaging. The terminal adapts to modules with center-to-center spacings of 0.1 in. and to boards that are 1/32 to 3/32-in. thick. Malco Manufacturing Co. Inc.

CIRCLE NO. 283

#### Washers and spacers

About two dozen washers and spacers are included in a free evaluation sample kit. The assortment shows typical sizes and materials, both metallic and nonmetallic, for this universal type of hardware. Also available is a 48page list of stock dies. Boker's, Inc. CIRCLE NO. 284

INFORMATION RETRIEVAL NUMBER 68

## **Design Aids**

#### Thermocouple tables

Recently published thermocouple temperature millivolt tables are available to aid users of temperature instrumentation and thermocouples. Fahrenheit and Celsius charts conveniently cover the temperature ranges from -300 to  $+3270^{\circ}$ F and -200 to  $+1800^{\circ}$ C, with their respective reference junctions at 75° F and 25°C. Eight thermocouple calibrations, J, Y, K, T, E, S, R and B, based on Instrument Society of America and National Bureau of Standards tables, are provided. Thermo Electric.

CIRCLE NO. 285

#### **Relay chart**

Several types of relays are conveniently listed with their characteristic features in a handy relay locator chart. These include subminiature, microminiature, blueribbon, latching and terminal-junction types. Listed are their operating characteristics, series designations, electrical and mechanical specifications and corresponding military part numbers. Units covered include 2pdt, 4pdt and 6pdt models. Deutsch Relay Div. CIRCLE NO. 286

#### Audio recording guide

A handy reference guide to commonly used track configurations for audio recording is available in two formats: an 8-1/2-by-11-in. notebook-size chart or a 22-by-34-in. wall chart. The guide shows all configurations and dimensions generally used for the popular 1/4-in. tapes and 0.15-in. cassette tapes as well as 1/2, 1 and 2-in. studio tapes. Also provided in the guide are model number designations for recording heads that are applicable to each configuration. Nortronics Co., Inc.

CIRCLE NO. 287



Honeywell Series 40 Electronic Cabinetry offers 15 different frames . . . two week delivery . . . with hundreds of modular components that let you mix and match to a perfectly fitting and functionally modern cabineted system.

**MODU-MOUNT**<sup>®</sup> Cabinetry features a multi-formed frame to combine great strength with optimum space utilization and mounting convenience. Rails and supports are positionable for any equipment. Standard E.I.A. openings. Interchangeable panels and other options for maximum versatility. Full details . . . call or write Will McLaughlin or Ray Martin, Honeywell, Inc., Wabash, Indiana 46992. Telephone: 219 - 563-2161.

Honeywell


Comprehensive 28-page book available no charge to complement your cabinet design and specifying knowhow.



Complete 24-page price/ discount book provides total information. Available with Honeywell Series 40 Handbook on request.

**CABINET DESIGNERS FACTBOOK** 

INFORMATION RETREVAL NUMBER 69



# At last. A DC to 250 MHz Reed Switching Matrix. With 60 dB min. isolation. Available from Integral Data Devices.



Model SMR-55HA is a computer compatible 5 x 5 building block device. Permits hot switching to 3W and 100% random access. Hermetically sealed reeds are used in a broadband stripline matching structure.

The unit maintains effectiveness at lower frequencies, too. For instance, isolation is 80dB at 60 MHz.

**OTHER FEATURES** • Insertion Ioss: 0.5dB max. • VSWR: 1.5 max. • Operation time: 2 msec max. • Primary power: 5V, 40 ma per crosspoint • Operation life: to 100 million operations per crosspoint • Size:  $3\frac{3}{4}$ " x  $3\frac{3}{4}$ " x  $3\frac{1}{2}$ ".

Electronic or magnetic latching is optional. With magnetic latching, configuration is maintained under high power transient conditions or power failure.

**APPLICATIONS** • Antenna switching • Receiver Channel Selector • Broadband Data Switching • Communications Systems Multiplexing • IC Logic Circuit Tester • CATV Switching.

Call or write for details on both reed and solid state matrices and complete switching systems operating to 12 GHz.



INFORMATION RETRIEVAL NUMBER 71

## Application Notes



#### **Power supplies**

A new 68-page handbook provides comprehensive data on power supplies and programming accessories. In addition, it includes revised language by which performance characteristics are described and adapts the recommendations of NEMA and the International Electrotechnical Commission to speak of the influence of the load on the power supply's stabilized output quantity such as the load effect. Application notes and a glossary are included. Kepco, Inc.

CIRCLE NO. 288

#### LC-filter monograph

A 10-page illustrated monograph on how to specify LC filters is available. Written for engineers, and based on extensive computeraided filter design experience, it discusses a number of important specifications, including frequency response, impedance, passband ripple, shape factor, operating temperature range, packaging and environment. A two-page glossary of filter terms is provided for those not completely familiar with filter terminology. Cambridge Thermionic Corp.

CIRCLE NO. 289

#### Permanent magnet design

The "Do's and Don'ts of Permanent-Magnet Design" is the title of a handy 56-page booklet that discusses permanent magnets from their origin to their use in the design of circuits. It also includes tables of magnet properties, outline drawings of desirable and undesirable magnet shapes for design considerations, and a host of characteristic curves. A glossary of magnetic terms and symbols rounds out the discussion. Indiana General Magnet Products.

CIRCLE NO. 290

#### Data transmission

Wide-band vs narrow-band data transmission and how it affects supervisory control systems is discussed in a two-page application bulletin. It compares wide-band and multiple-channel narrow-band data transmission systems in terms of the need and time required for polling. It also discusses the interruption encountered when transmitting a station command, the adverse effect of differential delay distortion, and the consequence to system integrity with the loss of a channel. Quindar Electronics, Inc.

CIRCLE NO. 291

#### **Thyristor rectifiers**

The advantages, disadvantages and differences in performance of two basic thyristor circuits for three-phase controlled-rectification applications are listed and illustrated in a new brochure. The 12page brochure compares the threephase full-wave full-converter with the three-phase full-wave semi-converter circuit. Topics include rectification characteristics, delay angles vs system response, gate firing, double pulsing and inductive loads. Illustrations include circuit diagrams and curve traces of circuit responses. Westinghouse Electric Corp.

CIRCLE NO. 292

#### Chip capacitor book

The Ceramic Chip Capacitor Handbook is a handy 69-page handbook written to assist users of ceramic chip capacitors in their proper selection and application. Discussions include an introduction to chip capacitors, their design and manufacture, electrical properties, environmental characteristics and attachment and bonding techniques. An appendix follows with explanations of the piezoelectric effect, ion migration, and bonding effects. A glossary of capacitor terms is also included. San Fernando Electric Manufacturing Co., West-Cap Div. CIRCLE NO. 293

## New Literature

#### Scientific instruments

The latest edition of the 68-page Heath Scientific Instrumentation catalog is available. It is packed with instruments for industrial and academic laboratories such as the popular Malmstadt-Enke line, modular digital and spectroscopy systems, and chemical, biological and physical equipment. It also includes the regular Heath-kit line of instruments such as oscilloscopes, voltmeters, power supplies, generators, decades, transistor testers, impedance bridges and accessories. Heath Co.

CIRCLE NO. 294

#### **Power supplies**

A complete line of stock-delivery dc power supply modules including the latest miniaturized power supplies and rack assemblies is shown in a new six-page short-form catalog. The catalog is arranged to provide designers with the necessary specifications and prices for easy and proper power supply selection. ACDC Electronics Inc.

CIRCLE NO. 295

#### **Connection systems**

Completely revised and expanded to 16 pages, a guide describes how new contacts, staked and dipsoldered to perpendicular, parallel, or tandem PC boards, constitute a high-reliability low-cost connection system. The contacts are supplied with proper spacing for insertion in PC boards and are imbedded in disposable strips that facilitate installation. Elco Corp.

#### CIRCLE NO. 296

#### Instrumentation

Optical test instruments and data systems are outlined in a new series of data sheets. The equipment can make digital measurements of radiation and differential temperature from the far-infrared region to the ultraviolet. These systems can operate with or without an automatic on-line data processing calculator. Cintra Inc.

CIRCLE NO. 297

#### Data processing

"Stepping up Performance" is a 20-page catalog that describes 15 public electronic data processing training courses, and gives presentation schedules for major U. S. cities. Seminars and workshops described are presented at three levels: overviews of data processing for non-technical corporate executives, training in managerial and control techniques for data processing directors, and training in systems analysis and programming for technical personnel. Brandon Systems Institute.

CIRCLE NO. 298

#### Power supply kits

A new building-block concept in power supply design called "Power Kits" is described in a 12-page booklet. The concept involves putting together a series of major components and complete circuit specifications, which are designed to specific performance standards, for building power supply kits. Lambda Electronics Corp.

CIRCLE NO. 299

#### IC op amp applications

Two new application reports discuss the use of the SN72709 operational amplifier integrated circuit. Application report CA-149 describes in eight pages, two circuits which have logarithmic or exponential characteristics. Application report CA-151 covers in eight pages three methods of compensating amplifier frequency. Texas Instruments, Inc.

CIRCLE NO. 340

#### Metal film resistors

A 16-page designer's guide shows design engineers how to get the maximum benefit out of a line of ultra-precision high-stability metalfilm resistors. The guide contains a chart showing the performance of typical metal film resistors within the limits specified by MIL-R-55182C and MIL-R-93. Airco Speer Electronic Components.

CIRCLE NO. 341

# Costs less than 60° in volume...



# and what a **SOLENOID** for the money!

#### NEW MODEL C-6

- More Force · @ .100" stroke force is: AC CONT. · 7 ounces AC INT. · 11 ounces
- Molded nylon coil for fungus and moisture resistance.
- Terminals molded into coil for extra strength, virtually eliminating open coils.
- Ideal for applications where cost and performance are important (are there any others?), such as appliances, vending machines, automobiles and trucks.
- Push and pull types. Plungers suited to your application.
- Available with optional buzz trimmer that eliminates AC hum a patented exclusive (Patent No. 3,117,257).



2745 So. 19th St. Milwaukee, Wis. 53215 Phone (414) 671-6800 Telex 2-6871

# The next time postal service breaks down, it's your fault.

In 1966, the Chicago Post Office ground to a halt. For three weeks, the mail was almost at a standstill.

If you want that to happen in your town, just wait.

Today's U.S. Post Office is probably the most inefficient, most antiquated big business in the United States. Unless something is done right now—by people like you—the situation is going to get worse.

Are you interested in straightening out the mess?

Right now, there's a bill before a committee of Congress called HR 11750. HR 11750 is, in brief, the recommendations of a bipartisan committee for the reorganization of the U.S. Post Office on a business like basis (along the lines of TVA). HR 11750 is designed to take the Post Office out of politics, to apply modern business methods to its operation and, in the process, to save taxpayers the \$1,200,000,000 annual deficit that today's horse-and-buggy Post Office incurs.

You can help get HR 11750 out of committee and enacted into law by letting your congressman know how you feel. Tear out this column, pin it to your letterhead and mail it to your congressman today. Let your voice be heard.

If the Post Office in your city breaks down next, you can't say you haven't been warned.

#### Citizens Committee for Postal Reform 125 Eye Streel, N.W. Washington, D.C. 2000 Lawrence F. O'Brinen/Thruston B. Morton Lawrence F. O'Brinen/Thruston B. Morton Lawrence F. O'Brinen/Thruston B. Morton

#### NEW LITERATURE

#### **Semiconductors**

A comprehensive 32-page guide to a line of semiconductors is available. It contains charts, diagrams and complete specifications for both standard and industrial semiconductors. Among the standard types included are germanium and silicon diodes and transistors and NTC resistors. The industrial types covered include silicon chargestorage varactors, magneto resistors, and Hall-effect devices. Siemens Corp.

CIRCLE NO. 342

#### Modular enclosures

A complete line of modular enclosures for electronic instrument systems is available in a 28-page catalog. Four different frame configurations are featured. These are straight-front, slope-front, wedgefront and slope-front-wedge styles. Also featured are a wide range of accessories such as doors, panels, bases and casters. Complete outline dimensions are given. Honeywell Inc.

CIRCLE NO. 343

#### Photo-sensitive cells

A complete listing of lightsensitive devices with typical characteristic curves is included in an illustrated catalog. The listing includes silicon cells, solar power modules, readout arrays, cell standards and selenium cells. Technical discussions cover the theories of operation, response characteristics and circuit applications. A multitude of curves and circuits is included. International Rectifier.

CIRCLE NO. 344

#### **Product checklist**

A highly simplified checklist that highlights essential information about resistors, capacitors, microcircuits and edge connectors is available. It is organized to give engineers and procurement officers instant access to basic data covering each component. Mepco, Inc.

CIRCLE NO. 345

#### **Computer** manual

A 660-page systems manual for the Raytheon 706 computer is available. It provides the basic information required for programming and using the 706 computer and features detailed information on the computer's organization, addressing, instruction repertoire and classes, software, and detailed specifications. Raytheon Computer.

CIRCLE NO. 346

#### Graphic art supplies

A complete catalog of graphic art supplies for the draftsman, engineer, artist, architect, student and designer is available. It contains such items as drawing instruments, triangles, drafting machines, scales, templates, and many others that are fully illustrated with descriptive literature. Plasticoid Products Inc.

CIRCLE NO. 347

#### **Delay lines**

A four-page brochure containing a series of lumped-constant delay lines is available. It includes general descriptions, applications, mechanical details, electrical specifications and outline drawings. Engineered Components Co.

CIRCLE NO. 348

#### **Ceramic capacitors**

The complete line of Mucon subminiature ceramic capacitors are described in a 12-page catalog. These units cover a full range of temperature coefficients with capacitance values as low as 0.5 pF. Republic Electronics Corp.

CIRCLE NO. 349

#### **Television equipment**

A new folder about a 1970-1971 line of closed-circuit television equipment and video tape recording equipment is now available. Panasonic VTR/CCTC.

# **Bulletin board**

of product news and developments

DUAL (Dynamic Universal Assembly Language), a practical software program, is a new machine independent processor for creating user languages. Able to define languages for specific or general applications, DUAL makes it possible to communicate with a computer in the user's jargon, or in terms which are intended for a particular application. It is immediately operational on most major computers and can be adapted to run on any new computer in only one or two months. Dual was developed by Proprietary Software Systems, Inc., Los Angeles, Calif. a sub. of Image Enterprises Inc.

CIRCLE NO. 351

BASIC computer language is now available for use with Digital Equipment Corp.'s recently introduced PDP-11 small computer. The new package requires only 4096 words of core memory.


CIRCLE NO. 352

Plated-wire memory elements are now available from Nemonic Data Systems, Inc., Denver Colo. This NW-100 plated wire is expected to find application in high-speed, non-destructive readout, randomaccess and read/write memories. For 15-in. lengths, the cost will be 10¢ per inch for 100,000 wires.

#### CIRCLE NO. 353

At the flick of a switch, a new microphone from Ingenuics, Inc., Gaithersburg, Md., can either accept or reject environmental sounds. Through its switchable distance-discriminating network, the microphone can uniformly pick up all sounds, both near and far — or it can respond primarily to near sounds while greatly suppressing those that are distant. The unit, which has a "T" shape, contains two cartridges whose outputs either add or subtract, depending on the operation mode.

CIRCLE NO. 354



## How small are your EMI problems?

An EMI/RFI problem used to be one of the least appealing facts of circuit life. Add the requirements for a small unit with high attenuation characteristics and you were in trouble. Not anymore. Today, you'll find lasting happiness with two proven USCC series of miniature filters. Both provide up to 70 dB of attenuation.

Series 2000 suppresses conducted noise from SCR's, switches, relays, motor commutators, etc., in low voltage dc lines from 10 kHz to 10 GHz. Available in Pi, L or T section units for 50/100/200/300 WVdc and 115/230 Vac in 10 current ratings and 2 thread lengths.

Series 3000 subminiature units are for use where size, weight and reliable performance are critical as in microwaves, communications and airborne equipment. Available in Pi or multi-section units for 50/100/ 200 WVdc from 10 MHz to 10GHz.

Send for the complete details in a series of technical catalog sheets: U.S. Capacitor Corporation, 2151 No. Lincoln Street, Burbank, California 91504. Phone: (213) 843-4222. TWX: 910-498-2222.



Other reliable USCC EMI/RFI products: general purpose filters, signal line/communications filters, power line filters and cabinet assemblies, data processing filters, and special/custom filters.

**INFORMATION RETRIEVAL NUMBER 74** 

## **Electronic Design**

**ELECTRONIC DESIGN'S function is:** 

• To aid progress in the electronics manufacturing industry by promoting good design.

• To give the electronic design engineer concepts and ideas that make his job easier and more productive.

• To provide a central source of timely electronics information.

• To promote two-way communication between manufacturer and engineer.

Want a subscription? ELECTRONIC DE-SIGN is sent free to qualified engineers and engineering managers doing design work, supervising design or setting standards in the United States and Western Europe. For a free subscription, use the postfree application form inside the back cover. If none is included, write to us direct for an application form.

If you do not qualify, you may take out a paid subscription for \$25 a year in the U.S.A., \$35 a year elsewhere. Single copies are \$1.50 each.

If you change your address, send us an old mailing label and your new address; there is generally a prepaid postcard for this inside the back cover. You will have to requalify to continue receiving ELECTRONIC DESIGN free.

The accuracy policy of ELECTRONIC DESIGN is:

• To make reasonable efforts to ensure the accuracy of editorial matter.

• To publish prompt corrections whenever inaccuracies are brought to our attention. Corrections appear at the end of the Letters column.

• To refuse any advertisement deemed to be misleading or fraudulent.

Microfilm copies are available of complete volumes of ELECTRONIC DE-SIGN at \$19.00 per volume, beginning with Volume 9, 1961. Work is now in process to complete the microfilm edition of Volumes 1-8. Reprints of individual articles may be obtained for \$2.00 each, prepaid (\$.50 for each additional copy of the same article) no matter how long the article. For further details and to place orders, contact the Customer Services Department, University Microfilms, 300 North Zeeb Road, Ann Arbor, Michigan 48106; telephone (313) 761-4700.

Want to contact us? If you have any comments or wish to submit a manuscript or article outline, address your correspondence to:

> Editor ELECTRONIC DESIGN, 850 Third Avenue, New York, N.Y. 10022.

# Design Data fron


## **Terminal Block Selector**



A new 24-page, completely illustrated catalog contains photos, descriptions, ratings, engineering drawings, and prices of the complete line of Curtis terminal blocks. Included are printed circuit, insulated feed-thru, quick disconnect, track type, and high current terminal blocks. Handy selection chart quickly locates the perfect block for your particular requirements. Send today for your free copy.

Curtis Development & Mfg. Co. 3236 North 33rd Street Milwaukee, Wisconsin 53216 SEE US AT WESCON-BOOTH 1018

## FUNDAMENTALS OF INTEGRATED CIRCUITS



A practical guide to integrated circuits, their theory, manufacture, and applications. This new guide by Lothar Stern offers compete, highly readable coverage of the various techniques or circuit fabrication, and their effect on circuit de sign and performance. As to marketing considerations, it compares the characteristics of the numerous IC structures devised to date in terms of economics and logistics. A volume in the **Motorola Series in Solid-State Electronics.** 198 pages, 7 x 10, illustrated. \$8.95, clothbound. Circle the reader-service number below for 15day examination copies.

Hayden Book Company, Inc. 116 West 14th Street New York, N.Y. 10011

172

171

#### How To "Design-Your-Own" Precision Power Supply In Minutes.



Super/reg<sup>®</sup> miniature, pre-packaged, precision power regulators (series and shunt types) make possible design/fabrication of **custom** power supplies with virtually no engineering time or effort. Data Sheets S201A, S202A, S204 show how just a front end of raw DC or a transformer with rectifying diodes and filter capacitor — and a heat sink mounting area — are all that are needed. Single or multiple outputs easily accommodated. 104 models provide wide range of voltage levels, maximum layout flexibility, low output Z(0.01% regulation), temperature compensation 0.01%/°C, 125°C operation, output adjustability  $\pm 10\%$ , short circuit protection.

Trio Laboratories, Inc. 80 Dupont Street Plainview, N.Y. 11803

# **Manufacturers**

ertisements of booklets, brochures, catalogs and data sheets. To order use Reader-ServiceCard

(Advertisement)

## **Plastic Parts**



CUSTOM production to your specs from patented, low-cost tooling. Any size, any quantity in Nylon, Delrin, other thermoplastics. Let us quote. We have 20 years experience.

STANDARD gears, racks, bearings, sprockets, pulleys, washers, insulators, many other components available quickly from stock tools. Over 2,500 items described in our 48-page catalogue. Write today for a free copy.

**Nylomatic** 28 Nolan Ave., Morrisville, Pa. 19067

# 174

## Clamp or Tie Wire Bundles In Seconds!



Six-page catalog contains complete ordering information for CAB-L-TITE<sup>®</sup> clamps and BUND-L-TITE<sup>®</sup> straps, devices which provide a fast and reliable means of securing wires and wire bundles. Units withstand loadings greater than 50 G's, are removable in seconds for re-routing wires, and are selflocking-no tying, no knots, no hitches to come loose. Lightweight Du Pont Zytel meets MIL-P-17091 and MIL-P-20693. Proved in aircraft and missiles. Photos, dimensional drawings, tables, physical properties, specifications, price list. Request catalog A.

Dakota Engineering, Inc. 4315 Sepulveda Blvd. Culver City, California 90230

175

176

### **BISHOP CIRCUIT ZAPS**



PRE-ETCHED, PRESSURE-SENSITIVE C O P P E R COMPONENT PATTERNS FOR INSTANT PC BOARDS. Circuit Zaps® are 1 ounce copper circuit components patterns, pads, and conductor paths, precision etched on 5 mil (.005") glass epoxy base material, backed by a special pressure-sensitive adhesive. Circuit Zaps® completely eliminate the artwork, photography, photoprinting, touch up, etching, stripping, and other time-consuming steps in PC board development. Circuit Zaps® provide maximum flexibility.

Now you can save time and money in making designs, proving theories, checking circuits and densities — for all prototype PC work. Write today for the FREE TECHNICAL BULLETIN

1003 with FREE SAMPLE.

**Bishop Graphics, Inc.** 7300 Radford Avenue North Hollywood, California 91605 (213) 982-2000 Telex: 674672



Advertising Sales Staff Keith Aldrich Sales Manager

New York 10022 Robert W. Gascoigne Samuel M. Deitch 850 Third Avenue (212) Plaza 1-5530 TWX: 867-7866

Philadelphia 19066 William C. Repetto P. O. Box 206 Merion Station, Pa. (215) MA-3-5888

Boston 01945 Joseph F. Palmer 14 Peter Hobart Drive Hingham, Mass. (617) 742.0252

- Chicago 60611 Thomas P. Kavooras Berry Conner, Jr. 200 East Ontario (312) 337·**0**588
- Cleveland Thomas P. Kavooras (Chicago) (312) 337-0588 (call collect)
- Los Angeles 90303 Stanley I. Ehrenclou W. James Bischof 2930 Imperial Highway Inglewood, Calif. (213) 757-0183
- San Francisco 94022 Arthur R. Shields, Jr. 95 Main Street Los Altos, Calif. (415) 941-3084
- London W. 1

For United Kingdom and Holland Brayton C. Nichols 44 Conduit Street Tel: REGent 4714

Verviers, Belgium For Continental Europe Andre Jamar 1, Rue Mallar, 1 (087) 253.83 Telex 41563

Tokyo

Haruki Hirayama Electronic Media Service Rm. 601, Daini Miyauchi Bldg. 6-8-14, Roppongi, Minato-ku Phone: 402-4556 Cable: Electronicmedia, Tokyo



## **Advertisers'** Index

Advertiser	Page	Advertiser
ACDC Electronics, Inc Alco Electronic Products, Inc Allen-Bradley Co. American Astrionics, Inc.		General Electric Company
Analogic Company	34	Hayden Book Company, Inc32D, 4 Hewlett-PackardCover Hoffman Engineering Company
Barnes Corporation Bell Laboratories Bishop Graphics, Inc.		Hy Comp, Inc
Boonton Electronics Corp. Bourns, Inc. Burroughs Corporation		IRC Division of TRW, Inc. ITT Cannon Electric, A division of International Telephone and Telegraph Corp.
		Integral Data Devices, Inc International Data Products, Inc
Centralab, the Electronics Division o Globe-Union	67	
Chicago Miniature Lamp Works Curtis Development & Mfg. Co Cutler-Hammer Specialty Products D		Jewell Electrical Instruments Inc Johanson Manufacturing Corp. Joslyn Electronic Systems
Dakota Engineering, Inc. Dale Electronics, Inc. Damon Engineering, Inc.	Cover III	Koch & Sons, H. Krohn-Hite Corporation
Deltrol Controls		Lockheed Electronics, A Division of Lockheed Aircraft Corporation
E-H Research Laboratories, Inc		M & T Chemicals, Inc. Mellonics Systems Development Division
Edmund Scientific Company Electronic Measurements, Inc		Litton Industries MicroSwitch, A Division of Honeywell Molex Products Company Monolithic Dielectrics, Inc.
Fifth Dimension, Inc.	45	Monsanto Company Motorola Semiconductor Products, Inc.

Page	Advertiser Page	2
35, 46, 47, 73	North Atlantic Industries, Inc	5
32D, 48B, 92 Cover II, 6, 7 78 87 87 78	Philips Electronic Components and Materials Division	
n of elegraph 29 88 29 88 20 88 20 88 20 88	RCA Electronic Components and Devices	2
36 31 86 	Signation Corporation 27	
n of n 11 Division 44 eywell 44 66 66 1	Trio Laboratories, Inc. 92 Triplett Corporation 71	5
s, Inc 8, 9	U. S. Capacitor Corporation 91	



## Soshin's One Finger Speciality Mica Capacitors

The only mica capacitors to pass evaluation testing by Japanese Government equivalent to MIL-C-5D



# OUR ANGLE: four frequency phase voltmeters

# CAN YOU THINK OF A BETTER ANGLE TO AVOID OBSOLESCENCE?

North Atlantic's 214 FOUR-FREQUENCY PHASE ANGLE VOLTMETER introduces a new flexibility in AC voltage measurements. It enables direct reading of null balance, total voltage, fundamental voltage, in-phase voltage, quadrature voltage, and phase angle.

MODEL 214A

It's also pre-wired to handle four operating frequencies from 30Hz to 20kHz, which means extended longevity and broader application. Even if you only need one frequency, there are three extra spots to add other frequencies later. Frequency changes can be made rapidly and conveniently in the field with plug-in modules. The 214 can be completely recalibrated at the installation site by a single rear-panel adjustment. Harmonic rejection and high signal overload design of the unit screens out conventional distortion and errors in measurement and calibration. The all solid-state Model 214 offers full accuracy over  $\pm 5\%$  bandwidth, 1° phase measurement, adjustable meter scaling for go/no-go testing, and 300  $\mu$ V full-scale sensitivity. Priced from \$1215.00.

Options? Other models offer 0.25° phase accuracy, lower-cost single frequency operation, broadband phase-sensitive performance from 10Hz to 100kHz.

Whether your AC measurements are large or small, contact your North Atlantic sales engineering representative today. He'll show you a new angle to your AC voltage measurements.

#### NORTH ATLANTIC industries, inc.

200 TERMINAL DRIVE, PLAINVIEW, NEW YORK 11803 cable: noatlantic / twx: 510-221-1879 / phone: (516) 681-8600 INFORMATION RETRIEVAL NUMBER 77 It used to be that double-balanced mixers only came in large packages. But then, it used to be you couldn't get outstanding performance any other way.

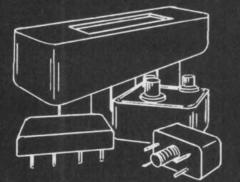
#### Now, RELCOM designers have changed all that!

RELCOM's new TO-5 packaged M6S and M6T Double-Balanced Mixers will give you the same modulation, attenuation, switching, phase detection and mixing capabilities you've depended on in larger units. They're small (less than 1/32 cu. in.); lightweight (1.4 gms.); and, only 0.4 in. high. What's more, we guarantee all specifications—and that includes noise figure—over the  $-54^{\circ}$ C to  $+100^{\circ}$ C temperature range. We even guarantee all specifications after exposure to the shock and vibration stresses of MIL-STD-202D!

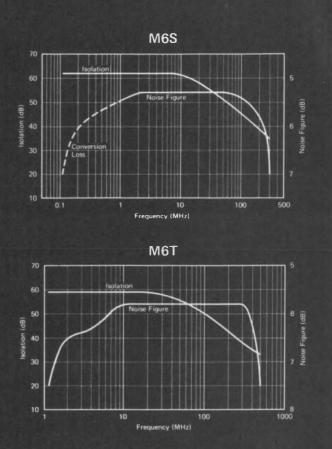
Need more information? Check the isolation and noise figure curves. Better yet, circle our number on the Reader Inquiry Card and we'll send you additional M6S and M6T data, plus a catalog of other RELCOM products. Or, call us collect. Ask a RELCOM sales engineer for your own evaluation unit. Delivery from stock.

Price: M6S \$52.00 ea. 1-4 units M6T \$55.00 ea. 1-4 units

# LOOK AT THE MIXERS WE MADE ....



RELCOM





## ... SMALLER!

2329 Charleston Road · Mountain View · California 94040 Telephone (415) 961-6265 · TWX (910) 379-6979 CUSTOM BOBBIN COILS

RF

TRANSFORMERS

AND

INDUCTORS

ROLL

AND

CHOKES

New High Q Toroids

DALE.

COIL

COUNTRY

Now PC-mount toroids designed to meet MIL-T-27C are part of Dale's growing standard inductor line. Two epoxy encapsulated styles: TE-2 (.437d x .270h) and TE-3 (.685d x .385h) conform to Type TF5SX20ZZ. Inductance range: .05 mh to 400 mh; Frequency: Audio to 5 mHz. And there are more styles coming to meet your applications for wave filters, frequency discriminators, DC power supplies and loading coils. Give Dale a shot at your next toroid requirement. Standard or special, you'll find there's plenty of time and money to be saved in Coil Country.

> CALL TODAY 605-665-9301

DALE ELECTRONICS, INC. Box 180, Yankton, South Dakota 57078 In Canada: Dale Electronics Canada, Ltd. A subsidiary of The Lionel Corporation INFORMATION RETRIEVAL NUMBER 113 INDUCTORS

SERIES

TRAPS

VARIABLE

PITCH

CUSTOM

# RCA Linear IC Arrays: performance, dependability, and versatility in application.

Here are ten important answers to some of your most pressing circuit design problems. These monolithic, active-device arrays combine the attributes of integrated circuits with the design flexibility and accessibility of discrete devices.

In this series of transistor and diode arrays, you get the economy and availability of mature devices. But you are in no way locked into a circuit configuration which may not meet the requirements of your application.

RCA IC Arrays offer four, five or six transistors in three package styles; six diodes in bridge configuration or as an array of independent diodes.

For new design freedom, for excellent device matching and temperature tracking, for significant savings—look into these RCA IC Arrays.

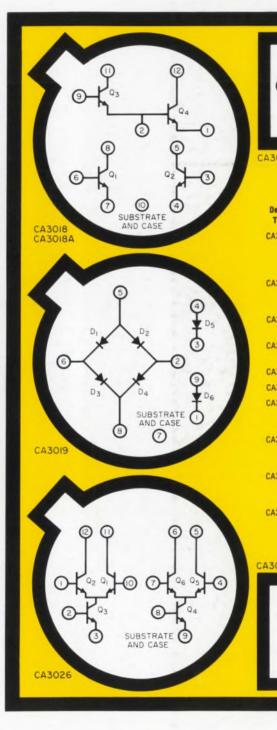
For further information, see your

local RCA Representative or your RCA Distributor. For a copy of RCA's Integrated Circuit Product Guide (or a specific technical bulletin by File No.) write RCA, Commercial Engineering, Section 57G-1 /CA37, Harrison, New Jersey 07029. International: RCA, 2-4 rue du Lièvre, 1227 Geneva, Switzerland, or P.O. Box 112, Hong Kong.

036

39

CA3049



3045SUBSTRATE3045CA3046evice TypeTechnical PackagePrice Bulletin (1000-unit File No. tevel)301812-lead T0-5 Darlington-connected transistor pair338\$.983018A12-lead T0-5 CA3018 (performance controlled)3381.35301910-lead T0-5Premium version of CA3018 (performance controlled)3381.25302612-lead T0-5Dual differential amplifier and three isolated transistors3481.25304614-lead DIL plasticDifferential amplifier and three isolated transistors3411.50304912-lead T0-5Dual independent differential amplifier and three isolated transistors3781.95304912-lead T0-5Dual independent differential amplifier amplifiers3781.25304912-lead T0-5Dual independent differential amplifiers amplifiers3881.25305414-lead DIL plasticDual independent differential amplifiers3781.95305414-lead DIL plasticDual independent differential amplifiers3781.25	୍ୟ			3 2	
evice TypePackageDescriptionBuilletin File No.(1000-unit level)1301812-lead T0-5Two isolated transistors and Darlington-connected transistor pair338\$.9813018A12-lead T0-5Premium version of CA3018 (performance controlled)3381.351301910-lead T0-5One diode-quad, two isolated diodes236.981302612-lead T0-5Dual differential amplifier3881.251303610-lead T0-5Dual differential amplifier3411.501304514-lead DIL plasticDifferential amplifier and three isolated transistors3781.951304912-lead T0-5Dual independent differential RF/IF amplifier3781.95	045	3		SUBST	
transistors and Darlington-connected transistor pairX3018A 12-lead T0-5Premium version of CA3018 (performance controlled)3381.35X301910-lead T0-5One diode-quad, two isolated diodes236.98X302612-lead T0-5Dual differential amplifier3881.25X303610-lead T0-5Dual differential amplifier343.98X303912-lead T0-5Six matched diodes343.98X304514-lead DIL plasticDifferential amplifier and three isolated transistors341.98X304912-lead T0-5Dual independent differential RF/IF amplifiers3781.95		Package	Description	Bulletin	(1000-unit
CA3018 (performance controlled) (3)-10-lead T0-5 (3)-12-lead T0-	3018	12-lead TO-5	transistors and Darlington-connected	338	S .98
two isolated diodesX302612-lead T0-5Dual differential amplifier3881,25 amplifierX303610-lead T0-5Dual Darlington array Dual Darlington array to 275.89 .89X303912-lead T0-5Six matched diodes343.98 .98X304514-lead DIL ceramicDifferential amplifier and three isolated transistors3411.50 .98 .98X304614-lead DIL plasticDifferential amplifier and three isolated transistors341.98 .98 .99X304912-lead T0-5Dual independent differential RF/IF amplifiers3781.95 .95 .9381.25	3018A	12-lead TO-5	CA3018 (performance		1.35
33026       12-lead T0-5       Dual differential amplifier       388       1,25 amplifier         33036       10-lead T0-5       Dual Darlington array       275       .89         33039       12-lead T0-5       Six matched diodes       343       .98         33045       14-lead DIL ceramic       Differential amplifier and three isolated transistors       341       1.50         33046       14-lead DIL plastic       Differential amplifier and three isolated transistors       341       .98         33046       14-lead DIL plastic       Differential amplifier and three isolated transistors       341       .98         33049       12-lead T0-5       Dual independent differential RF/IF amplifiers       378       1.95         33049       12-lead T0-5       Dual independent amplifiers       378       1.95         33045       14-lead DIL       Dual independent       378       1.95	3019	10-lead TO-5		236	.98
13036       10-lead T0-5       Dual Darlington array       275       .89         13039       12-lead T0-5       Six matched diodes       343       .98         13045       14-lead DIL ceramic       Differential amplifier and three isolated transistors       341       1.50         13046       14-lead DIL plastic       Differential amplifier and three isolated transistors       341       .98         13049       12-lead T0-5       Dual independent differential RF/IF amplifiers       378       1.95         13054       14-lead DIL       Dual independent       388       1.25	3026	12-lead TO-5		388	1,25
3045       14-lead DIL ceramic       Differential amplifier and three isolated transistors       341       1,50         3046       14-lead DIL plastic       Differential amplifier and three isolated transistors       341       .98         3046       14-lead DIL plastic       Differential amplifier and three isolated transistors       341       .98         3049       12-lead T0-5       Dual independent differential RF/IF amplifiers       378       1.95         3054       14-lead DIL       Dual independent       388       1.25	3036	10-lead T0-5	Dual Darlington array	275	.89
ceramic and three isolated transistors 13046 14-lead DIL Differential amplifier 341 .98 and three isolated transistors 13049 12-lead T0-5 Dual independent 378 1.95 differential RF/IF amplifiers 13054 14-lead DIL Dual independent 388 1.25	3039	12-lead TO-5	Six matched diodes	343	.98
plastic and three isolated transistors	3045		and three isolated	341	1.50
differential RF/IF amplifiers 13054 14-lead DIL Dual independent 388 1.25	3046		and three isolated	341	.98
3054 14-lead DIL Dual independent 388 1.25	3049	12-lead TO-5	differential RF/IF	378	1.95
ŤŤ	3054			388	1.25
054	054				



SUBSTRATE