

# Now...choose your vocational training!

#### new "choose-it-yourself" training system guarantees CHOICE, not chance



Now you can pick the vocational training you like! Under the Army's new "CHOOSE-IT-YOURSELF" Vocational Training System, you choose your vocational training

... and it's guaranteed *before* you enlist. Here's your opportunity to get valuable training and practical experience in the kind of work you *enjoy!* 

#### Choose your vocational training from many interesting categories like these . . .

Radar & TV Repair Atomic Weapons Surveying Military Intelligence Military Police Printing Physical Medicine Electronics Finance Construction Ballistic Missile Repair Combat Engineering Drafting & Cartography Metal Working Automotive Maintenance Machine Accounting

#### Here's how you "CHOOSE-IT-YOURSELF":

#### 1. CHOOSE

#### ... before enlistment!

Choose the vocational training you like from the categories currently available. Your Army recruiter will give you all information and advice you need.

#### 2. QUALIFY

#### ...before enlistment!

Take aptitude and physical examinations...to be eligible, you must have a qualifying aptitude score and meet minimum physical requirements for your choice.

#### 3. KNOW

#### ...before enlistment!

If you qualify, you know you'll get the vocational training you like! Your choice is written into your future Army record—guaranteed before you enlist.

choose, Qualify and KNOW... without the slightest obligation to enlist! You get the Army vocational training you like—guaranteed in writing—or you don't enlist! This week, ask your local Army recruiter for complete details about the new Army system which lets you do the choosing.

NEW "CHOOSE-IT-YOURSELF" VOCATIONAL TRAINING SYSTEM U.S.ARMY

# Make More Money Soon Fixing Electric Appliances



Actual Lesson

Fast Growing
Field Offers
Good Pay, Security
Interesting Work



TESTING APPLIANCES FOR ELECTRICAL TROUBLES

# earn at Home in Spare Time

Earn more money. Enjoy doing important, interesting work. Learn Electrical Appliance Servicing. This is a field of increasing opportunity. Today every wired home has many electrical appliances and millions and millions of new appliances are made and sold each year. Find out more about this great, growing field. Find out how NRI can train you, at home and in spare time to be an Appliance Service Technician. See how you can start soon to make extra money servicing appliances.

#### Add to Your Income Soon After Enrollment Opportunities Increasing for Service Technicians

NRI Training is practical, thorough. You get easy-to-understand lessons, and NRI supplies parts to build professional type Multi-Use Tester. Use it to get practical experience. Soon, you can add to your income by servicing appliances. Build a profitable sideline for your spare time—quality for a good job—develop a business and be your own boss. As an Appliance Service Technician, your opportunities are broad—your services wanted, gladly paid for, highly regarded in your community.

Appliances are necessary to comfortable, convenient living. Owners pay well to keep them in repair. The field is amazingly big. In addition to major appliances such as electric ranges, air conditioners, refrigerators, there are over 40,000,000 electric irons, 5,000,000 electric blankets, 15,000,000 coffee makers, plus more millions of vacuum cleaners, fans. toasters, mixers, etc.



Portable Appliance Tester you build. You use it to learn and do actual electric appliance repair jobs. For only \$3.00 with enrollment and \$6 per month, get training including Tester—a small price to pay for increased earnings. Mail coupon for Sample Lesson and Book—your first step toward more interesting work, bigger earnings. NATIONAL RADIO INSTITUTE, Dept. KB9. Wushington 16. D. C.



### Mail Coupon FOR LESSON FREE

National Radio Institute Dept. KB9, Washington 16, D. C.

Please send me Electric Appliance Servicing Lesson and Book FREE. (I understand no salesman will call.)

Name\_\_\_\_\_Age\_\_\_\_

City\_\_\_\_\_\_Zone\_\_\_\_State\_\_\_\_\_
ACCREDITED MEMBER NATIONAL HOME STUDY COUNCIL



# ELECTRONICS

- A Fawcett Publication

# ILLUSTRATED

Vol. 2 No. 2

Feb. 1959

#### Contents



A Message From the Editor	
Electronics in the News	10
How Soon Before Electronics Drives Your Car?	27
1-Transistor FM Radio	. 32
Listen To A Printed Page	36
X-Rays Safer Than Ever	40
Wireless Intercom	. 42
Further Notes On Adding A Stereo Pickup	. 46
A Time Delay Switch	. 49
Hi-Fi Clinic	. 52
New Way To Keep Food Fresh	. 53

A Metronome	
Antarctic Trailblazer	59
ABC's of Electronics	60
Those Amazing Masers!	64
El Assembles A VTVM Kit	68
Desert Into Oasis	70
El Picturescope	72
2 New Stereo Speakers	74
All About Shortwave-3	76
New Look In Tubes	81
A Stereo Amplifier Kit	82
How To Strip Wire	
The Electronic Brain	



HARLES TEPFER	Editor
Leonard Buckwalter	Associate Editor
Edward Nanas	Feature Editor
Murray Cooper	Art Editor
John M. Kane.	Art Associate
Lois Rignehi	Editorial Assistant

Larry Eisinger Editor-in-Chief	Ralph Daigh Editorial Director
Phyllis GoodmanProduction Editor	James BoyntonAdvertising Director
	Al AllardArt Director
Nancy Kay Assistant Production Editor	Ralph MattisonAssociate Art Director
John F. WebsterAdvertising Manager	Annette PackerProduction Director

ELECTRONICS ILLUSTRATED is published monthly by Fawcett Publications, Inc., Fawcett Place, Greenwich, Conn. W. H. Fawcett, Jr., President, Gordon Fawcett, Secretary and Treasurer; Roger Fawcett, General Manager; Roscoe K. Fawcett, Girculation Director. Editorial and Advertising offices: 67 West 44th Street, New York 36, N. Y. Entered as second class matter at the Post Office at Greenwich, Conn. under the Act of March 3, 1879 with additional entry at Louisville, Ky. Price 25s a copy. Subscription price, 12 issues for \$3.00 in U. S. and Possessions and Canada. Copyright 1959 by Fawcett Publications, Inc. Printed in the U.S.A. Permission hereby granted to quote from this issue of this magazine on radio or television pro-vided a total of not more than 1,000 words is quoted and credit is given to the title of the magazine and issue, as well as the statement, copyright 1959, by Fawcett Publications, Inc.



and trace the circuits of television receivers

This modern fire-proof building which is occupied entirely by Coyne, houses the NEW COYNE SHOP-LABS.

Instructor explaining operation and testing of a large Motor Generator.

OLDEST AND BEST

EQUIPPED SCHOOL OF ITS

KIND IN THE U.S.

Send Coupon or Write for

FREE BOOK

"GUIDE to CAREERS"

Whether you prefer

Electricity-Television

Electronics Training this book describes all

Information comes by mail and no sales-

write to address below.

training offered.

man will call.

Radio or Combined

#### TELEVISION-RADIO **ELECTRONICS**

Here at COYNE vou're trained for Testing, Trouble-Shooting and Servicing on AM and FM Radio, Auto Radio, Television, Color TV, etc. Thousands of COYNE trained men in good jobs or own well paying TV-Radio businesses.

#### ELECTRICITY **ELECTRONICS**

Big opportunities everywhere-city, town and country, in Power Plant Work, Motors, Industrial Electronics, Armature Winding, Home and Factory Wiring, Appliances, Refrigeration, Maintenance, Illumination, etc.

#### WE TRAIN YOU IN CHICAGO

Our famous Practical-Technical method gives you practical experience on a massive outlay of equipment - over a quarter of a million dollars worth - plus necessary technical training right here in the NEW COYNE Shop-Labs.

Training in Refrigeration and Electric Appliances can be included.

Training offered to VETERANS and **NON-VETS** alike

#### START NOW-PAY LATER

Graduation. Part time employment help for students. Lifetime employment service to Graduates. Starting dates, every six weeks.

B. W. COOKE, JR., President

ELECTRICAL

FOUNDED 1899

CHARTERED AS AN EDUCATIONAL INSTITUTION NOT FOR PROFIT 1501 W. Congress Parkway, CHICAGO, Dept. 29-8A

ELECTRICITY • RADIO • TELEVISION • REFRIGERATION • ELECTRONICS

Enroll now, pay most of tuition after

At no obligation to me send FREE book "Guide to Careers" and details of all the training you offer. Address\_ City-(I understand no Salesman will call.)

To get Free Book and information, mail this


Coupon in envelope or Paste on Postal Card, or

Dept. 29-8A. New Coyne Building 1501 W. Congress Pkwy., Chicago 7, Ill.

COYNE ELECTRICAL SCHOOL

February, 1959

# A Message From the Editor



The transistor revolution is over-long live the Maser! It seems that only yesterday we were learning to live and work with that startling minute chunk of rock called the transistor. You our readers were probably in the vanguard learning what it was and how to use it. Now the consumer is becoming accustomed to the word and to seeing the transistor in his portable radios, etc. Well, here we go again. Normally close-mouthed engineers and scientists are predicting great accomplishments for another unlikely looking device called the Maser. What it is, how it is used and what it may do in the future is explained in our article starting on page 64.

Shown here is the cover of the next issue of *EI*. Before deciding to do the story "How to Change TV Picture Tubes" (in our next issue) we obtained a new 17" Zenith portable TV set and actually removed the tube to see how difficult it would be. It's not an easy job, but it is one that can save you upwards of twenty dollars if you have some mechanical aptitude and can follow instructions carefully. (Zenith and some other manufacturers include instructions in the consumer booklet accompanying each set.) And you must observe some safety rules. For the complete story read the article in the March issue.

We have long had book clubs for book lovers and record clubs for record lovers, now we have a hi-fi club for—you guessed it—hi-fi fans. The Institute of High Fidelity has just been formed by the I.H.F.M. (Institute of High Fidelity Manufacturers) to serve the peculiar needs of hi-fi enthusiasts. The materials they offer and their program is interesting. Anyone wanting to find out more about them should write to the I.H.F. at 125 23rd Street, New York 10, New York. The annual membership fee is \$10.

Incidentally, our West Coast readers may be interested in learning that the annual High Fidelity Music Show will be held in San Francisco between February 7th and 10th and in Los Angeles between February 18th and 22nd. This is the show in which most hi-fi manufacturers display their latest wares for the approval of the consumer.

We have a report in this issue on an amazing new device called the Synchroreader. Developed in Japan, this may revolutionize the printing industry in the future. It is a method of combining sound with print in such a way as to give the reader-listener

three dimensional information at one time.

There is good news for radio-control model fans and for

# Men 17 to 55-GET FREE FACTS!

See How DeVry Tech Can Prepare You For A Profitable Future In Many Fields

# from Communications to Guided Missiles, etc.

#### No Previous Technical Experience Or Advanced Education Needed!

Laborers and bookkeepers, store clerks, shop men, farmers, salesmen - men of nearly every calling - have taken the DeVry Tech program and today have good jobs or service shops of their own in Electronics. You don't have to quit your present ob. If you are 17 to 55, see how you may get yourself recay for a future in the fast-growing Electronics field.

Whether you prepare at home or in our wellequipped Chicago or Toronto Laboratories, you get sound, basic training in both principles and practice. At home, you use educational movies. You build actual circuits and test equipment. You read simple directions, follow clear illustrations. When you finish, you are prepared to step into a good job in this excitingly different field. You may even start a service shop of your own. Mail coupon for free facts today.


#### Get FREE Booklet!

We'll give you a free copy of an interesting booklet, "Electronics and YOU." See for yourself how you may take advantage of the opportunities in this fast-growing field.





DeVry Technical Institute



Your Own Service Shop

Radar

**Automation** 

Electronics

Television

Micro-Waves

# Jechnical INSTITUTE

Chicago 41, Illinois

Formerly DeFOREST'S TRAINING, INC.

"One of North America's Foremost Electronics Training Centers" Accredited Member of National Home Study Council

tell me how I may prepare to enter one or more branches of Electronics as listed above.

4141 Belmont Ave., Ch cago 41, III., Dept. E1-2-P Please give me your FREE booklet, "Electronics and YOU," and

Check here if subject to Military Training. DeVry Tech's Canadian Training Center is located at 626 Roselaws Avenue, Toronto 12, Ontario

February, 1959

EREE EMPLOYMENT

SERVICE

Puts you in touch with job apportuni-

ties-or helps you

position in the plant

**Draft Age?** 

man of draft age; so if

tary service, be sure to

you are subject to mis-

We have valuable information for every

toward of before

wheresyou des now smployed

# Complete Training

FOR BETTER RADIO-TV SERVICE JOBS



Let these two great Ghirardi training books teach you to handle all types of AM. FM and TV service Johs by approved professional methods—and watch your efficiency and earnings soar!

Rach hook is a complete service training guide. Each contains complete data on modern methods and equipment—NOT a re-hash of old out-of-date material. Each is co-authored by A. A. Ghirardi whose famous RADIO PHYSICS COURSE and MODERN RADIO SERVICING were, for 20 years, more widely used for military school and home study training than any other books of their type:

#### THE NEW Ghirardi RADIO-TV SERVICE LIBRARY

Almost 1500 pages and over 800 clear illustrations show step-by-step how to handle every phase of troubleshooting and servicing.

#### 1—Radio and Television Receiver TROUBLESHOOTING AND REPAIR

A complete guide to profitable professional methods. For the key of the comprehensive training course, For bleekey develop improved techniques or to find fast answers to puzzling service problems. Includes invaluable "step-by-step" service charts. 820 pages, 417 illus, price \$7.50 separately.

#### **—Radio and Television Receiver** CIRCUITRY AND OPERATION

This 669-page volume is the ideal guide for servicemen who realize it pays to know what really makes modern radio-TV receivers "tick" and why Golesa a complete understanding of basic circuits and circuit variations; how to recognize them at a glance; how to eliminate guesswork and useless testing in servicing them, 417 illus. Price separately \$6,75.

Special low price . . . you save \$1.25

If broken into lesson form and sent to you as a "course." you'd
regard these two great books as a bargain at \$50 or more!
Under this new offer, you save \$1.25 on the prich the two
broks—and have the privilege of paying in a special inents while
you use them? No lessons to wait for. You learn fast—and right! Order from: Dept. PR-29, Rinchart & Co., Inc., 232 Madison Ave., New York 16, N. Y. (Price only \$13.00 plus postage for both books.)

#### HARRISTUDY 10 DAYS FREE ----

Dept. PR-29, RINEHART & CO., Inc. 232 Madison Ave., New York 16, N. Y.
Send books below for 10-day FREE EXAMINATION. In 10 days I will either remit price indicated (plus postage) or return books postpaid and owe you nothing.
Radio & TV Receiver TROUBLESHOOTING & REPAIR (Price \$7.50 separately)
Radio & TV CIRCUITRY & OPERATION (Price \$6.75)
Check here for MONEY-SAVING COMBINATION OFFER special price of only \$13.00 for the two. (Regular price \$14.25 you save \$1.25) Payable at rate of \$4 plus postage after 10 days if you decide to keep books and \$3 a month for 3 months until the total of \$13.00 has been paid.
Name
Address
City. Zone, State Outside U.S.A.—\$8.00 for TROUBLESHOOTING & REPAIR:
\$7.25 for CIRCUITRY & OPERATION: \$14.00 for both. Cash only, but money refunded if you return books in 10 days.

others who are thinking of using limited two-way voice communication such as between home and office, ship and shore, etc. The F.C.C. has just released new regulations opening parts of the 27 megacycle band (formerly the 11 meter ham band) to increased power and for voice operation. Now if you want to operate a radio-controlled model airplane, etc., on 27.255 megacycles you may use a power up to 30 watts input to the last stage of your transmitter. Of course your transmitter must be crystal controlled as previously and you must obtain F.C.C. approval for your equipment. Forms are available from the F.C.C. for this purpose. The previous maximum power permissible was 5 watts. For voice use there are a number of new frequencies now available close to 27 megacycles on which you can use crystal controlled equipment of up to 5 watts rating for two way communications. We plan to have a complete article on this subject in a future issue of EI.

Anyone with any mechanical aptitude at all has probably at one time or another thought up some idea which had possibilities as a useable invention. The difficulties in getting a patent and even more, in getting the idea into producible form are probably insurmountable to most. However, many of those who do develop their ideas and eventually market a product have been well rewarded. Next month EI presents an exclusive report on what inventions are needed and how you may follow through on some of your ideas to your eventual profit.

Also next month in EI you will read how electronics is used in the most advanced crime laboratories all over the country to apprehend criminals who formerly went scot-free, how to build a voice actuated switch and all about the new hi-fi tape cartridges which may make tape recorders as popular as record players.

Of course our regular features, the Electronic Brain, Hi-Fi Clinic and A B C's of Electronics will appear in this issue also.

## "HOW A 'CRAZY RUMOR' GOT ME PROMOTED!"



### What I overheard one morning shook me right out of a rut!

"Company's getting ready to cut back . . . bound to be layoffs," I heard them say. "Just another crazy rumor," I told myself.

Just the same, I took quick stock of myself that night. Came up with four good reasons why the company would keep me on:

Three years' experience
Getting along with foreman
Turning out acceptable work
Prompt and dependable

And four just-as-good reasons why they might let me go:

Making no real headway Others better qualified Still rated "semi-skilled" Needs special training

I wasn't in trouble. But I sure wasn't "in solid" like I should be. That's when I made up my mind to enroll for training with I.C.S.

I picked I.C.S. because it's the oldest and largest with 259 courses. The training is quick and thorough. It's recognized by my company and accredited by the National Home Study Council. You study in your spare time and get personalized, practical instruction—know-how you can apply next day on the job.

That was a year ago. There have been two layoffs since then. While some of the others were just hanging on or being released, I was moving up. My I.C.S. training started something. Not only did it get me promoted (with a fat pay hike), but it put me in line for real advancement.

Don't wait for a "crazy rumor" to set you straight. Take out your "job insurance" right now. Mail the coupon and get full, free details on how I.C.S. has helped thousands, how it can help you. No obligation—and you get three valuable books free! (1) How to Succeed; (2) Catalog of opportunities in the field of your choice; (3) Sample lesson (math).

For Real Job Security-Get an I. C. S. Diploma!

I. C. S., Scranton 15, Penna.

Accredited Member, National Home Study Council

#### INTERNATIONAL CORRESPONDENCE SCHOOLS BOX 73423A, SCRANTON 15, PENNA. (Partial list of 259 courses) Without cost or obligation, send me "HOW to SUCCEED" and the opportunity booklet about the field BEFORE which I have marked X (plus sample lesson): CIVIL ENGINEERING Civil Engineering Construction Engineering Highway Engineering ARCHITECTURE and BUILDING CONSTRUCTION Air Conditioning Architecture AVIATION Aero-Engineering Technology Aircraft & Engine Mechanic Good English High School Mathematics Short Story Writing ☐ Industrial Electronics ☐ Practical Radio-TV Eng'r'g ☐ Practical Telephony ☐ Radio-TV Servicing BUSINESS LEADERSHIP BUSINESS JAccounting JAcvertising Javertising Jusiness Administration Jusiness Managerient Jost Accounting Corative Salesmanship Jamanging a Small Business Professional Secretary JPublic Accounting Purchasing Agent ☐ Construction Engineering ☐ Highway Engineering ☐ Professional Engineer (Civil) ☐ Reading Struc. Blueprints ☐ Structural Engineering ☐ Surveying and Mapping ☐ Industrial Fo ☐ Industrial Si ☐ Personnel-Li ☐ Supe vision Industrial Foremanship Industrial Supervision Personnel-Labor Relations Arch. Drawing and Designing Building Contractor Building Estimator Carpentry and Millwork Carpentry RAILROAD Car Inspector and Air Brake Diesel Electrician Diesel Engr. and Fireman Diesel Locomotive Supe Vision MECHANICAL and SHOP Diesel Engines Gas-Fler. Welding Industrial Engineering Industrial Instrumentation Industrial Metallurgy Industrial Metallurgy Industrial Metallurgy DRAFTING Aircraft Drafting Architectural Drafting Drafting Machine Design Electrical Drafting Heating Interior Decoration STEAM and DIESEL POWER Combustion Engineering Power Plant Engineer Stationary Office Engr. Stationary Fireman Architectural Drafting Architectural Drafting Drafting Machine De Electrical Drafting Mechanical Drafting Sheet Metal Drafting Structural Drafting Painting Contractor Plumbing Salesmanship Salesmanship and Management Traffic Managemert Reading Arch. Blueprints Mechanical Drafting Sheet Metal Drafting ART Commercial Art Magazine & Book Illus. Show Card and Sign Lettering Sketching and Painting | Industrial Saiety | Mach ne Design | Mach ne Shop Practice | Mechanical Engineering | Professional Engineer (Mech) CHEMICAL Analytical Chemistry ELECTRICAL TEXTILE Carding and Spinning Cotton Manulacture Cotton Warping and Weaving Loom Fixing Technician ☐ Electrical Engineering ☐ Elec. Engr. Technician ☐ Elec. Light and Power ☐ Practical Electrician Chemical Engineering Chem. Lab. Technician Elements of Nuclear Energy Quality Control Reading Shop Blueprints Refrigeration and AUTOMOTIVE ☐ Automobiles ☐ Auto Body Rebuilding General Chemistry Natural Gas Prod. and Trans. Petroleum Prod. and Engr. Professional Engineer (Chem) Pulp and Paper Making ☐ Textile Designing ☐ Textile Finishing & Dyeing ☐ Throwing ☐ Warping and Weaving ☐ Practical Lineman ☐ Professional Engineer (Elec) Air Conditioning ☐ Tool Design ☐ Tool Making ☐ Throwing ☐ Warping and Weaving ☐ Worsted Manufacturing and Refinishing ☐ Auto Engine Tuneup☐ Auto Technician HIGH SCHOOL High School Diploma RADIO, TELEVISION ☐ General Electronics Tech ..... Home Address. City. -Working Hours -A.M. to P.M. Canadian residents send coupen to International Correspondence Schools, Canadian, Ltd., Occupation Montreal, Canada. . . . Special tuition rates to members of the U. S. Armed Forces.

# NOW the Columbia (4) Record Club offers BOTH

# STEREOPHONIC



1. Johnny sings What'll I Do, Warm, While We're Young, 9 more



2. This vivid musical painting has become an American classic

# SING ALONG WITH MITCH MITCH MITCH AND THE GANG

at Tremendous

3. 16 favorites—Sweet Violets, Down by the Old Mill Stream, etc.



4. Pianistic fireworks abound in these two romantic scores

# DUKE ELLINGTON MAHALIA JACKSON Black, Brown and Beige

9. The finest performance ever of the Duke's masterpiece



14. Cugi's greatesthits— Besame Mucho, Tico-Tico, Brazil, 9 more



 The most popular of Tchaikovsky's lovely, melodic symphonies

# FRE ANY 3

OF THESE SUPERB

## COLUMBIA and EPIC RECORDS

(AVAILABLE IN STEREOPHONIC SOUND OR MONAURAL HIGH FIDELITY)

If you join the Columbia (p) Record Club now—and agree to purchase 4 selections during the coming 12 months

Yes, now you can acquire the world's finest stereophonic AND high-fidelity monaural recordings—at truly substantial savings! And as a dramatic demonstration of the Columbia @ Record Club's moneysaving Bonus Plan — you may have, at once, ANY 3 of the sixteen records shown here, FREE available in your choice of stereophonic sound OR monaural high fidelity!

#### HOW THE CLUB SAVES YOU MONEY

Your only membership obligation is to purchase four selections from the almost 200 Columbia and Epic records to be offered in the coming 12 months. Thus you receive seven records for the price of four — a saving of more than one-third on your record purchases.

Furthermore, after buying four selections you receive your choice of a Columbia or Epic Bonus record (stereo or monaural) free for every two additional selections you buy.

#### HOW THE CLUB OPERATES

You enroll in any one of the six Club Divisions:
If you have stereo equipment you enroll in either

the Stereo Classical or Stereo Popular Division.

If you have monaural equipment you enroll in any one of four Divisions: Classical; Listening and Dancing; Broadway, Movies, Television and Musical

Comedies; Jazz.
Each month the Club's staff of musical experts selects outstanding recordings from every field of music. These selections are described in the Club Magazine, which you receive free each month.

You may accept or reject the selection for your Division, take any of the other records offered (stereo or monaural), or take NO record in any particular month. You may discontinue membership at any time after purchasing four records.

The records you want are mailed and billed to you at the regular list price: Popular Monaural Selections, \$3.98; Classical Monaural, \$4.98; all Stereo Records, \$5.98 — plus a small mailing charge.

To receive your three stereo or monaural records

FREE, fill in and return the coupon today!

COLUMBIA (P RECORD CLUB
Terre Haute, Indiana

# and MONAURAL RECORDS

# Savings!



5. Where cr When. The WayYouLookTonight, Be My Love, 9 more



6. 43 hits for listening and dancing-in the smooth Lanin style



11. The great tunes from Rodgers and Hammer stein's fabulous hit



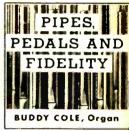
7. The ingratiating Miss Holliday in her biggest Broadway hit



8. Bernstein's exciting performances of two colorful scores




12. The two fiery Roumanian Rhapsodies plus 2 more works



13. Organist Buddy Cole plays 11 tunes—Mine, Caravan, Carioca, etc.



10. A truly magnificent performance of this majestic symphony



16. Available ir stereo only, 16 popular and classical selections

#### FREE - ANY 3 - MAIL COUPON NOW COLUMBIA (P) RECORD CLUB, Dept. 271-2 CIRCLE 3 NUMBERS BELOW: Terre Haute, Indiana

Please send me as my FREE gift the 3 records whose numbers I have circled at the right — and enroll me in the following Division of the Club: (check one box only)    Classical			
I agree to purchase four selections from phonic and monaural records to be offe 12 months, at regular list price plus For every two additional selections I ceive a Columbia or Epic Bonus record of my choice FREE.	ered during the coming small mailing charge. I accept. I am to re-		
Name(picase print)			
Address			

ameloase print)
ddress
tyState
ANADA: prices slightly higher, address 11-13 Soho St., Toronto 2B

scriptions, fill in below:	dealer,	authorized	to	accept	sub-
Dealer's Name					

				-
(Indicate	here	whether y	ou want	
Haur 3 sacces	4- :-	\$4	M	m.

STEREO MONAURAL L-50 1-49

- 1. Johnny Mathis Warm
- 2. Grofe: Grand Canyon Suite 3. Sing Along With Mitch Miller
- 4. Grieg Piano Concerto:
- Rachmaninoff Rhapsody 5. 'S Marvelous - Ray Conniff
- 6. Lester Lanin at the Tiffany Ball
- 7. Bells Are Ringing Original
- Broadway Cast
- 8. Firebird; Romeo and Juliet 9. Black, Brown and Beige
- 10. Beethoven: Eroica Symphony
- 11. Percy Faith Plays "South Pacific"
- 12. Roumanian Rhapsodies 1, 2;
- plus two more works
- 13. Pipes, Pedals and Fidelity
- 14. Cugat Cavalcade
- 15. Tchaikovsky: Pathetique Symphony
- 16. Listening in Depth (Available in stereo only)

© Columbia Records Sales Corp., 1959 '%''Columbia,'' (p. "Epic," P Marcas Reg.



# **BUILD 16 RADIO**

#### **CIRCUITS AT HOME**

with the New Deluxe 1959 PROGRESSIVE RADIO "EDU-KIT"®

#### A Practical Home Radio Course

Now Includes

- \* TRANSMITTER
- ★ SIGNAL TRACER
- **★ SIGNAL INJECTOR**
- ★ CODE OSCILLATOR
- \* No Knowledge of Radio Necessary
- \* No Additional Parts or Tools Needed
- \* EXCELLENT BACKGROUND FOR TV \* School Inquiries Invited
- \* SOLD IN 79 COUNTRIES

#### YOU DON'T HAVE TO SPEND HUNDREDS OF DOLLARS FOR A RADIO COURSE

The "Edu-Kit" offers you an outstanding PRACTICAL MOME RADIO COURSE at a rockbottom price. Our kit is designed to train Radio & Electronics Technicians, making use
of the more control of the complete price of sale and single traces of the complete price of sale control of the entire kit.

\*\*The control of the more control of the complete price of sale control of the entire kit.

\*\*The control of the more control of the entire kit.

\*\*The control of the more control of the entire kit.

\*\*The control of the more control of the entire kit.

\*\*The control of the more control of the entire kit.

\*\*The control of the more

#### THE KIT FOR EVERYONE

You do not need the sightest background in radio or science. Whether you are interested in Radio & Elictonics because you want an interesting locally, a well paying being the "Edukh!" worth while investment. Many thousands of a ndividuals of all

ages and backgrounds have successfully used the "Edu-Kit" in more than 79 countries of the world. The "Edu-Kit" has been carefully designed, step by step, so that the "Edu-Kit" has been carefully designed, step by step, so that Kit" shows not be mistake. The "Edu-Kit" shows not be mistake. The "Edu-Kit" shows not be successful to the work of the step o

#### PROGRESSIVE TEACHING METHOD

The Progressive Radio. "Edu-Kit" is the foremost educational radio kit in the world. and is universally accepted as the standard in the field of electronics training the "Edu-Kit" is the foremost educational radio kit in the world. The "Edu-Kit" is the standard in the field of electronics training the "Edu-Kit" clearn schematics, earn educational principle of "Learn by Doing." Therefore you construct, learn schematics would be a standard to the "Edu-Kit" converged to the provide an easily-tearned to the "Edu-Kit" course radio. You begin by examining the various radio parts of the "Edu-Kit" will consider the same that the you will enjoy listening to regular broadcast stations, learn theory, practice testing same techniques, the provided radio is the provided that the standard schematics and despined to the standard schematics, and doing work like a progressive manner, and at your own rate, you will professional Radio Technician.

Included in the "Edu-Kit" course are sixteen Receiver, Transmitter, Code Oscillator, Signal Tracer, and Signal Injector circuits. These are not unprofessional wiring and soldering but genuins radio circuits. Sondard professional wiring and soldering but genuins radio circuits. Sondard professional wiring and soldering the second profess

#### THE "EDU-KIT" IS COMPLETE

You will receive all parts and instructions necessary to build 16 different radio and electronics circuits, each quaranteed to operate. Our Kits contain tubes, tube sockets, variable, electrolytic, mica coarmanteed to operate. Our Kits contain tubes, tube sockets, socials, hardware, tubing, punched metal chassis, indicating Printed receives and parts of the sockets, bardware and instructions. You also receive a useful set of tools, a professional electric soldering iron, and a self-powered Dynamic Radio & Electronics in addition to E.C.C. the sold includes Code instructions and the Progressive Code Oscillator, will also receive lessons for servicing dinawers for Radio Amateur License training. You will also receive lessons for servicing dinawers for Radio Amateur License and the Progressive Signal Injector, a High Fidelity Guide and a Quiz Be Signal Tracer and the Progressive Signal Injector, a High Fidelity Guide and a Quiz Be Signal Tracer and the Progressive Signal Injector, a High Fidelity Guide and a Quiz Be Signal Tracer and the Progressive Signal Injector, a High Fidelity Guide and a Quiz Be Signal Tracer and the Progressive Signal Injector, a High Fidelity Guide and a Quiz Be Signal Tracer and the Progressive Signal Injector, a High Fidelity Guide and a Quiz Be Signal Tracer and the Progressive Signal Injector, a High Fidelity Guide and a Quiz Be Signal Tracer and the Progressive Signal Injector, a High Fidelity Guide and a Quiz Be Signal Tracer and the Progressive Signal Injector, a High Fidelity Guide and a Quiz Be Signal Tracer and the Progressive Signal Injector, a High Fidelity Guide and a Quiz Be Signal Tracer and the Progressive Signal Injector, a High Fidelity Guide and a Quiz Be Signal Tracer and the Progressive Signal Injector, a High Fidelity Guide and a Quiz Be Signal Tracer and the Progressive Signal Signal Tracer and the Progressive Signal Signa

#### UNCONDITIONAL MOMEY-BACK GUARANTEE

UNCONDITIONAL MOMET-BACK GUARANTEE

The Progressive Radio "Edu-Rit" has been sold to many thousands of individuals, schools and organizations, public and private, throughout the world. It is recognized in the progressive state of the progressive recognized in the progressive recognized in the progressive recognized re



#### FREE EXTRAS

#### SET OF TOOLS

- SOLDERING IRON

- SOLDERING IRON
   ELECTRONICS TESTER
   PLIERS.CUTTERS ALIGNMENT TOOL
   WHENCH SETISCOUNT CARD
   CERTIFICATE OF MERIT
   TESTER INSTRUCTION MANUAL
   HIGH FIDELITY GUIDE QUIZZES
   TELEVISION BOOK RADIO
   TROUBLE-SHOOTING BOOK
   MEMBERSHIP IN RADIO-TV CLUB:
   AMATEUR LICENSET TRAINING
   FRINTED CIRCUITRY

#### SERVICING LESSONS

You will learn trouble-abooting and servicing in a progressive manner. You will practice repairs on the set that and the servicing in a progressive manner. You will practice repairs on the set that and causes of troubles in home, portable and car radios. You will learn how to use the professional Signal Tracer, the unique Signal Injector and the Dynamic Radio & Electronics Tester. While you will be able to do many a repair job for your friends and nelphbors, and charge fees which will far exceed the price of the "Edu-Kitt." Our Consultation Service will may have.

J. Stataitis, of 25 Popier PI., Waterbury, Conn. writes: "I have repaired several sets for my friends, and made money. The "Edu-Kit" paid for itself, but I found your ad and sent for your Kit."

Ben Valerio, P. O. Box 21, Magns, Utah: "The Edu-Kits are wonderful. Here the Control of the American Control of the Con

ORDER DIRECT FROM AD-RECEIVE	FREE BONUS
RESISTOR AND CONDENSER KITS	WORTH \$7

- Send	"Edu-Kit"	Postpaid.	i enclose	full	Payment	of \$22.9	5
	"Edu-Kit"						

Send me FREE additional Information describing "Edu-Kit."

Address ...

#### PROGRESSIVE "EDU-KITS" INC.

1186 Broadway, Dept. 508AE, Hewlett, N. Y.

#### RESIDENT SCHOOL COURSES



Industry needs Electronic Technicians!

# Let RCA train you in **Advanced Electronics**

This is the college-level training you need to work with professional engineers on research, development or production projects in such fields as: automation, guided missiles, radar, television, computers and other advanced electronic appli-

RCA Institutes Resident School in New York City offers this comprehensive course that prepares you for any field of electronics you may choose. Other courses in TV & General Electron-ics, Radio & TV Servicing, and Radio Telegraph

Classes start four times each year. Applications now being accepted. Approved for Veterans.



#### RCA INSTITUTES, INC.

SCHOOL OF TELEVISION AND ELECTRONIC TECHNOLOGY

A Service of Radio Corporation of America



RCA INSTITUTES, DEPT. EIR-29 350 W. Fourth St., N. Y. 14, N. Y.

Please send me your FREE catalog of Resident School courses in New York.

NAME ADDRESS ZONE ..... STATE CITY

#### HOME STUDY COURSES


#### course

Electronic Fundamentals



#### course II

**Television** Servicing



#### course III

Color **Television** 

RCA Institutes offers you the finest of Home Study training. The equipment illustrated and text material you get with each course is yours to keep. Practical work with very first lesson. Courses for the beginner and the advanced student. Pay-as-you-learn. You need pay for only one study group at a time.

Complete Catalog FREE Send for Our




# RCA INSTITUTES proudly announces a new home study course...

## **ELECTRONICS for AUTOMATION**

Nucleonics, Photoelectronics, Digital Techniques, Synchros and Servomechanisms, Data Recorders, Automatic Process Controllers, Telemetering and Remote Control, Ultrasonics, and Automatic Control Systems . . . these are just a few of the many Industrial Electronics subjects covered in the new Electronics for Automation course.

RCA Institutes — now celebrating 50 years of electronic training — adds this new home study course to prepare you for a career as an electronic technician. Pay-as-you-learn. You need pay for only one study group at a time.



RCA INSTITUTES, INC.,	Home Study School E1-29
A Service of Radio Corporation of America	• 350 West Fourth Street, New York 14, N. Y.

Without obligation, send me the FREE catalog of Home Study Courses. No salesman will call.

PLEASE PRINT

CITY......ZONE STATE....

Korean Vets! Enter discharge date

CANADIANS Take advantage of these same RCA Courses at no additional cost. No postage, no customs, no delay. Send coupon to:

RCA VICTOR COMPANY, LTD. • 5001 Cote de Llesse Rd., Montreal 9, Que.

TO SAVE TIME, PASTE COUPON ON POSTCARD

#### ...News



Closed circuit TV contributes to railroad safety. Engineer sees switching engines approaching the main line half a mile away from the TV monitor. Equipment is from G.E.

This lady is receiving stereophonic sound tuned from the actual listening point. She's using General Electric's remote control unit for stereo amplifiers, which allows adjustment of both channel balance and volume as far as 30 feet from the amplifier. \$15.

## **NOW YOU CAN SECURE A** HIGH SAL ONLY ONE

ELECTRONICS is the fastest growing industry in America today, creating unlimited opportunities for high salaries, with rapid advancement in INDUSTRY AND THE ARMED FORCES for Bailey Trained electronic engineering technicians.

LARGE CORPORATIONS from coast to coast, and BRANCHES OF THE ARMED FORCES send recruiters to visit each graduating class at Bailey Tech, offering unusually high starting salaries.


BAILEY GRADUATES ARE BEING HIRED for such fascinating and interesting work as technical salesmen, research and development of guided missiles, electronic business machines and automatically controlled manufacturing plants, etc., also good RATINGS IN THE ARMED FORCES.

UP TO SEVEN TECHNICIANS are needed for every engineer . . . this, plus superior training is why Bailey Graduates are being paid more to start, and are advancing more rapidly than many men who have spent four years in training. MAIL TODAY--

Resident training is easier and costs less than you may think! We provide housing and parttime jobs while in school, plus free nationwide employment service for graduates. If you want to quickly enter America's fastest growing and most exciting industry, write for free booklet...no obligation.

#### VETERAN APPROVED BAILEY TECHNICAL SCHOOLS

1661 S. Grand \* St. Louis 4, Mo.

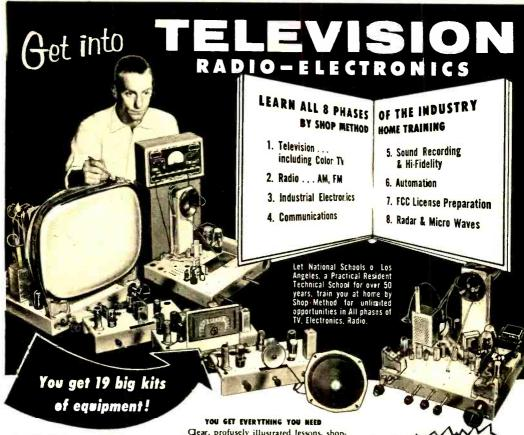


This Minneapolis-Honeywell system controls hundreds of automatic manufacturing operations. Experience on live equipment is emphasized at Bailey and is another reason for the tremendous backlog of high pay positions waiting BAILEY GRADUATES.

Please mail immediately this free booklet without obligation

AUTOMATION





#### GOOD JOBS . . . MORE MONEY SECURITY . . . ALL CAN BE YOURS

YOU are needed in the great modern Television Electronics industry. Trained technicians are in growing cemand, at excellent NEFD for outstanding success in Electronics. pay, ir sales and serrice, manufacturing, broadcasting, ielecasting, communications, research, and many other important branches of the held. National S-hools Master Shop-Method Training, with newly added lessons and equipment prepare: you in your spare time right in your own I ome for these fascinating opportunities. OUR OUTSTAND-ING METHOD IS PROVED BY THE SUCCESS OF GRADUATES ALL OVER

#### YOUR TRAINING IS ALL INCLUSIVE

We prepare you for a long list of job opportunities. Thousand: of TV and Radio receivers are being sold every day—more than ever before. And, 10w, Color TV is here. Applications of Electronics in industry -AUTCMATION-are growing in tremendous strides. The whole field is alive opening up new, important jobs rapidly. National Schools complete training program qualifies you in all phases of the industry.

#### YOU EARN WHILE YOU LEARN

Many students pay for their entire training and more - with spare time earning. We'll show you how you can, loo! Early in your course you receive material toat shows you how to earn extra money servicing TV and Radio receivers. appliances, etc., for friends and acquaintances.

Clear, profusely illustrated lessons, shoptested manuals, modern circuit diagrams, practical job projects-all the valuable equipment shown above-many other materials and services-consultation privilege with our qualified staff, and Graduate Employment Service. EVERYTHING YOU

#### INDUSTRY NEEDS YOU. NATIONAL SCHOOLS WEL TRAIN YOU. SEND FOR FACTS TODAY NO OBLIGATION.

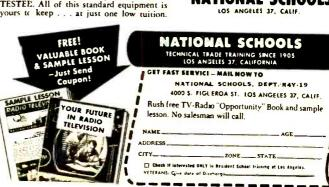
YOU LEARN BY SHOP METHOD you do servicing, circuit analysis, and do over 100 down to-earth experiments. You builc a Superhet Receiver and a modern TV Receives, from the ground up, including a new, big screen picture tube. You also receive a professional, factory-made MULTI-TESTEE. All of this standard equipment is yours to keep . . . at just one low tuition.

RESIDENT TRAINING AT LOS ANGELES

tranic equipment - professionally installed fliest, most complete facilities offered by sehool. Expert, friendly instructors, persona school. Expert, friendly instructors, persona sehool. Graduate Employment Service, left finding home near school - and part time while you learn. Check box in coupon to information.

Approved for GI Fraining

#### NTIONAL SCHOOLS



# **3 MONE**

#### in TELEVISION, RADIO, ELECTRONICS, RADAR, SONAR

ONLY CHRISTY OFFERS COMPLETE TRAINING!

Investigate the Christy Complete Course. Why be satisfied with less? CTS Shop Method. Home Training makes learning easy. You learn by working with actual equipment. You receive Comprehensive training from the start. Can EARN AS YOU LEARN. You become qualified to open your own Electronics Repair business or to gain high pay as a TV. Radio, Electronics, etc., Technician.



You receive a Multi-Tester, Oscillator, Signal Tracer, Oscilloscope, Signal Generator, Electronic Timer. Regenerative Radio, 24' TV set (optional) and other valuable testing equipment. FREE BOOK and TWO FREE LESSONS yours for the asking! No obligation.

CHRISTY TRADES SCHOOL



CITY\_\_\_\_\_ZONE\_\_\_STATE\_\_\_\_



RADIC MANS

### TELLS HOW TO ANSWER RADIO T.V. QUESTIONS SERVICE LIBRARY

HERE IS LATE INFORMATION IN A HANDY FORM FOR RADIO AND TELEVISION REPAIRMEN, SERVICEMEN AND STUDENTS

AUDELS T.V. RADIO SERVICE LIBRARY — Over 1500 Pages — 1085 Illustrations & Diagrams. 1001 Important Facts & Figures on Modern T.V. Radio, Electronic Devices at your fingers ends. Highly Endorsed.

#### **INCLUDES TRANSISTORS**

& Transiator Circuits, Rectifiers, Record Changers, P.A. Systems, Tape Recorders, Phonograph Pick-ups, F.M., Auto Radio: Radio Compass, Short Wave, Radar, etc. ASK TO SEE IT! IT WILL PAY TO KNOW—

The Basic Principles - Construction -The Basic Principles - Construction - Installation - Operation - Repairs - Trouble Shooting, Shows How to get Sharp, Clear, TV. Pictures. Install Aerials - How to Test. Explains Color Systems, Methods of Conversion, Terms, etc. Includes Ultra High Frequency Ready Reference and Home Study.


COMPLETE VOLUMES

#### ......MAIL ORDER.. AUDEL, Publishers, 49 W. 23 St., New York 10, N.Y.

Mail AUDELS T.V. RADIO SERVICE LIBRARY (2 Volumes) \$8 on 7 day free triat. If O.K. 1 will remit \$2 in 7 days and \$2 monthly until \$8, plus shipping charge, is paid. Otherwise I will return them.

Address	
Occupation.	
F-about d but	E1 2

...News



It looks like a cloth balloon, it's really a radar antenna. Made of ordinary drapery material interwoven with metallic threads, the Westinghouse Helisphere produces a rotating radar beam without the rotation of the antenna structure itself. Radar waves are reflected by helical patterned threads on one side of the cloth structure, emerge unaffected on the other side.

Two new products to facilitate printed circuit repairs are Silver Print and Copper Print, from the Walsco Electronic Manufacturing Company.



A college education has paid off for 2 students at U. of Southern Cal., who are marketing the Reel-Neat tape clip. 5 for \$1.00 from Toyco Prods., 1712 W. Florence Ave., Los Angeles 47, Cal.

# UPGRADE YOUR INCOME

#### through Grantham Training and an F.C.C. License!

#### What's in Your Future?

Are you planning your future or just drifting into it? Now is the time to get ahead in electronics—the world's fasteat growing major industry. Now is the time to add technical knowledge and an F.C.C. license to your practical experience. Now is the time to prepare for higher pay - time to make your future secure.

#### Grantham Training Prepares You

Grintham School of Electronics specializes in quality training in communications electronics, preparing students to pass F.C.C. operator license examinations. This training is available either by correspondence or in resident classes.

The Grantham Communications Course does not include actual work with practical kits or other equipment. That is, for example, it does not teach you how to solder or how to remove a TV chassis from the cabinet, etc. It is not a repair course but, instead, is bona fide technical training which teaches you to understand electronic theory—which teaches you the "why" of electronics.

If you are a beginner in this field, the Grantham course will give you the kind of detailed training in radioelectronics theory and operating practices that will enable you to obtain your first class F. C. C. license quickly. Then, this license plus your knowledge of theory will qualify you for certain types of employment, and you can improve your practical ability while on the job earning a salary.

If you already have practical experience in radioelectronics, the Grantham course can add a knowledge of theory and an F.C.C. license to that practical experience. This should qualify you for higher pay and greater job security.

#### Train by Correspondence or in Resident Classes

RESIDENT CLASSES-The Grantham Communications Electronics Course is offered in both DAY and EVENING classes in Washington, Hollywood, and Seattle. The DAY course meets five days a week, from 9 a.m. until 1 p.m., and prepares you for a first class F.C.C. license in 12 weeks. The E/ENING course meets two nights a week, from 6:30 p.m. until 10:30 p.m., and prepares you for a first class F.C.C. license in 30 weeks. All courses "begin at the beginn ng"-NO previous electronics training required or assumed.

CORRES ONDENCE TRAINING - The Grantham Communications Electronics Course is offered by correspondence from all Divisions of the School-Washington, Hollywood, and Seattle. The course has two major objectives -(1) to teach you a great deal of electronics, and (2) to prepare you to pass all F.C.C. examinations required for a first class license.

This course can prepare you quickly to pass F.C.C. examinations because it presents the necessary principles of electronics in a simple "easy-to-grasp" manner. Each new idea is jed in with familiar ideas. Each new principle is presented first in simple, everyday language. Then after you understand the "what and why" of a certain principle, you are taught the technical language associated with that principle. You learn more electronics in less time, because we make the subject easy and interesting.

#### Which License for Which Job?

The THIRD CLASS radiotelephone license is of value primarily in that it qualifies you to take the second class examination. The scope of authority covered by a third

class license is extremely limited.

The SECOND CLASS radiotelephone license qualifies you to install, maintain and operate most all radiotelephone

equipment except commercial broadcast station equipment.
THE FIRST CLASS radiotelephone license qualifies you to install, maintain and operate every type of radiotelephone equipment (except amateur) including all radio and tele-vision stations in the United States, its territories and possessions. This is the highest class of radiotelephone license available.

#### Here's Proof . . .

that Grantham students prepare for F.C.C. examinations in a minimum of time. Here is a list of a few of our recent graduates, the class of license they got, and how long it

	License	Weeks
Walter Mengel, Jr., 423 James St., Crystal Lake, III.		8
Serge G. Miller, 1315 W. 15th St., San Pedro, Calif.		12
John A. Hayes, 1519 Madison Ave., Memphis, Tenn.	1st	14
Robert A. Morgan, 25 Barrow St., New York, N.Y.	1st	9
Hal Moon, Cook Hotel, 1334 Central, Kansas City, Mo.	2nd	5
W. R. Smith, 1335 E. 8th St., Long Beach, Calif.	1st	12
Erskin D. Davis, 4220 Clay St., NW, Washington, D.C.	1 st	12
John R. Bahrs, 72 Hazelton St., Ridgefield Park, N. J.	1st	12
Earl A. Stewart, 3918 Modesto Dr., San Bernardino, Calif.	1 st	14
Robert H. Moore, 307 Grace St., Baldwin, L.I., N.Y.	1 st	12
Dtis A. Towns, 3638 Bates St., St. Louis, Mo.	1 st	12

THREE COMPLETE SCHOOLS: To better serve our many students throughout the entire country, Grantham School of Electronics maintains three complete schools-one in Washington, D.C., one in Hollywood, Calif., and one in Seattle, Wash. All schools offer the same rapid courses in F.C.C. license preparation, either home study or resident classes

MAIL COUPON FOR FREE BOOKLET: Our free booklet, Careers in Electronics, gives details of how you can prepare quickly for your F.C. C. license. For your free copy of this booklet, clip the coupon below and mail it to the Grantham School nearest you.

#### GRANTHAM SCHOOL OF ELECTRONICS

821-19th Street, NW. Washington 6, D. C. (Phone: ST 3-3614)

408 Marion Street Seattle 4, Wash. (Phone: MA 2-7227)

1505 N. Western Ave. Hollywood 27, Calif. (Phone: HO 7-7727)

TO: GRANTHAM	SCHOOL OF EI	LECTRONICS
821-19th, NW Washington	408 Marion Seattle	1505 N. Western Hollywood
Please mail me your	free booklet telling	how Coutham trainin
can prepare me quio I understand there is	ckly for my comme	rcial F. C. C. licensi
can prepare me quio	ckly for my comme	rcial F. C. C. licensi
can prepare me quio I understand there is	ckly for my comme	rcial F. C. C. licens no salesman will cal



#### ...News



Among the wonders of things to come will be this electronic window which automatically closes when rain or snow falls, when a strong wind blows against it, and when temperature inside the house gets below a pre-determined setting. Still in the experimental stage, this window was designed by the Truscon Division of Republic Steel.




The Model 6 Hi-Fi Stereo Adapter from the Marantz Co. will convert any 2 preamplifiers into a stereo control system, if they are equipped with tape monitor and recording output facilities. A master function switch selects phono, tuners, tape and TV in either stereo or monophonic modes. \$45.



# RADIO-TV and **ELECTRONICS TRAINING**

# . AT A PRICE YOU CAN AFFORD!



Get your free book on the

FAMOUS RTS BUSINESS PLAN

find out now you can open A REPAIR SHOP OF YOUR OWN

We supply and finance your equipment

When you are ready and qualified to operate one of our RTS-Approved TV Repair Shops
WE WILL SUPPLY AND FINANCE EVERY

WE WILL SUPPLY AND FINANCE EVER BIT OF EQUIPMENT YOU NEED TO GET STARTED plus an inventory of parts and supplies. In other words we will stake you ... AN OFFER NEVER MADE BEFORE BY ANY TRAINING ORGANIZATION. Under

the RTS Business Plan you receive:

Yes, this great course costs far less than any training of its kind given by other major schools! Radio-Television Training School will train you for a good job in Television or Industrial Electronics — AT HOME IN YOUR SPARE TIME.

hink of it — a complete training program including over 120 lessons, Eleven Big Radio-Television Kits, Complete Color-TV Instruction, Unlimited Consultation Service... ALL at a really big saving to you. How can we do this? Write to us today ... and find out!

> And what's more - you can (if you wish) OPEN YOUR OWN RTS-APPROVED AND FINANCED RADIO-TV SERVICE SHOP We Want 100 More Shops This Year

This 37 year old training organization called RTS, that's Radio-Television Training School — wants to establish a string of Radio-TV Repair Shops in principal cities throughout the U.S. So far, 36 such shops are NOW IN BUSINESS AND PROSPERING, We are signing contracts with ambi-tious men to become future own-ers and operators of these shops in all areas.

you build all these units



We must insist that the men we sign up be trained in Radio-TV Repair, Merchandising and Sales by our we know the require-ments of the industry. Therefore, we will TRAIN Therefore, we will IRAIN YOU ... we will show you how to earn EXTRA CASH, during the first month or two of your training period. YOU training period. YOU KEEP YOUR PRESENT JOB. TRAINING TAKES PLACE IN YOUR OWN HOME, IN IN YOUR



\*tubes excluded RADIO-TELEVISION TRAINING SCHOOL

# An electric sign for the shop front. Complete laboratory of test equipment. Letterheads, calling cards, repair tickets, cares, repair tickets, etc. Basic inventory of tubes, parts, supplies, Complete advertising and promotional material.

SHOP

6. Plans for shop arrangement.
7. Instructions on how to go into business.
8. Continuous consultation and help.
9. The right to use
RTS Seal of Approval. and the

Membership in The Association of Home Study Schools is your assurance of Reliability, Integrity, and Quality of Training.



CUT	OUT	AND MAIL -	- TODAY!

DAF	NO T	CLEVIE	ION	25 A 1411416	
KML	710-1	CLEA12	IUN	IKAINING	SCHOOL

5100 S. Vermont Avenue, Dept. El-29 Los Angeles 37, California

SEND ME FREE — all of these big opportunity books —
"Good Jobs in TV-Electronics," "A Repair Shop of Your Own"
and "Sample Lesson," I am interested in:

Radio-Television

3	Industrial	Electron
-	(Automa)	lion

	(
Name ———	Age .
Address	

300

#### ...News



An electronic measuring technique for providing daily, or even hourly, reports of corrosion attack, promises to sharply reduce cost of controlling internal corrosion in process equipment and pipe lines. Developed by the Crest Instrument Co., the equipment can detect as little as a millionth of an inch of corrosion. Two probes are used, one exposed to the corrosion, the other protected. As the exposed element corrodes its resistance increases.

-0-

## INVENTORS

WE recommend that you take the following preliminary steps toward patent protection. Make a disclosure of your invention; sign, date and have your disclosure witnessed by two people who understand your invention; authorize us to conduct a preliminary search among previously granted U. S. patents for similar types of invention. We give you a report on the probable patentability of your invention and our recommendation for further course of action.

Let us send you a copy of our instructive booklet, "Patent Protection for Inventors" and our convenient "Evidence of Invention" disclosure form. No obligation.

EVANS & Co. Merlin M. Evans
REGISTERED PATENT ATTORNEY


555-B MERLIN BUILDING, WASHINGTON 6, D. C.

PLACES THE WONDERFUL WORLD OF ELECTRONICS AT YOUR FINGERTIPS

# 1959 RADIO-ELECTRONIC

NOW AVAILABLE AT YOUR DISTRIBUTOR

WORLD'S LARGEST BUYING GUIDE OF TV-RADIO-ELECTRONIC-AUDIO PRODUCTS



1536 pages of complete descriptions, specs, illustrations, prices for 150,000 items including all latest products of 350 manufacturers systematically arranged in 18 product sections for eosy reference

#### KEY TO A PROFITABLE CAREER IN ELECTRONICS

The MASTER is an electronic education in itself. It fully describes and illustrates every radio-tv-audio-electronic product used in assembling, repairing and designing. When you rely on the MASTER, you are sure to get the right products to do the job because you are shopping in the electronic supermarket. Shows complete details and prices of latest ham gear, TV items, transistors, printed circuits, stereo components, sub-miniature parts plus thousands of hard-to-locate items not usually found in smaller, incomplete catalogs. No matter what electronic item you require. You'll find it faster in the '59 MASTER. At your local parts distributor, or write for list.

FREE. Valuable 24-page panel lamp chart at your MASTER distributor, or write direct enclosing 10c for handling.


THE RADIO-ELECTRONIC MASTER 56-E Madison Avenue, Hempstead, N.Y.

WE'RE MAKING IT EASIER THAN EVER TO BECOME A WELL PAID RADIO-TELEVISION SERVICE TECHNICIAN

# NOW - Just 5 Starts You Training in RADIO-TELEVISION

the SPRAYBERRY "Learn-by-Doing" Way.

# 25 BIG, COMPLETE KITS of PARTS & EQUIPMENT



Big New Sample Lesson FREE

\* \* \* \* This great industry is begging for trained men . . . to step into good paying jobs or a profitable business of their own! Our new plan opens the doors of Radio-Television wide to every ambitious man who is ready to act at once!

Men by the thousands... trained Radio Television Service Technicians...are needed at once! Perhaps you've thought about entering cians...are needed at once! Perhaps you've thought about entering this interesting, top paying field, but lack of ready money held you back. Now — just \$6 enrolls you for America's finest, most up to date home study training in Radio-Television! Unbelievable? No, the explanation is simple! We believe Radio-Television must have the additional men it needs as quickly as possible. We are willing to do our part by making Sprayberry Training available for less money down and on easier terms than ever before. This is your big opportunity to get the training you need...to step into a fine job or your own Radio-Television Service Business.

#### Complete Facts Free — Act Now; Offer Limited

Only a limited number of students may be accepted on this liberal and unusual basis. We urge you to act at once... mail the coupon below and get complete details plus our big new catalog and an actual sample lesson-all free. No obligation ... no salesman will bother you.

#### HOME STUDY TRAINING IN SPARE TIME

Under world-famous 27-year old Sprayberry Plan, you learn entirely at home in spare time. You keep on with your present job and income. You train as fast or as slowly as you wish. You get valuable kits of parts and equipment for priceless shop-bench practice. And everything you receive, lessons and equipment alike, is all yours to keep.

#### LET US PROVE HOW EASILY YOU CAN LEARN!

Radio-Television needs YOU! And Sprayberry is ready to train you on better, easier terms, that any ambitious man can afford. Just \$6 starts you! Mail coupon today...let the facts speak for themselves. You have everything to gain. Let us prove the kind of opportunity in store for you!

SPRAYBERRY Academy of Radio-Television 1512 Jarvis Avenue, Dept. 120-R, Chicago 26, Illinois

#### Mail This Coupon Now-No Salesman Will Call

#### Sprayberry Academy of Radio-Television Dept. 120-R, 1512 W. Jarvis Ave., Chicago 26, III. Please rush all information on your ALL-NEW Radio-Tele-vision Training Plan. I understand this does not obligate me and that no salesman will call upon me. Include New Cat-alog and Sample Lesson FREE.

ADDRESS

NAME

ZONE .... STATE

You build the You build the
new Sprayberry tester
—a complete
18-range
Volt-OhmMilliammeter test
meter.



# **INVENTORS**

Learn how to protect your invention. The U. S. patent laws were enacted for the henefit of the inventor to give him protection for the features of his invention which are patentable.

Unless the inventor is familiar with patent matters, he should engage a competent registered patent attorney or agent to represent him. We are registered to practice before the U. S. Patent Office and are prepared to serve you in the handling of your patent matters.

A specially prepared booklet entitled "Patent Guide for the Inventor." containing detailed information with respect to patent protection and procedure, together with a "Record of Invention" form, will be promptly forwarded to you without obligation upon request.

# CLARENCE A. O'BRIEN & HARVEY JACOBSON

Registered Patent Attorneys
910-A DISTRICT NATIONAL BUILDING
WASHINGTON 5, D. C.

#### ELECTRONIC COMPUTERS



SENSATIONAL MICROLOG

Solve advanced mathematics with "MICROLOG," a ready-built analog computer. Add, subtract, divide, solve calculus and advanced equations electronically. Perfect for training college students and engineers. For FREE information check MIC-2A.

REPLACES THE SLIDE RULE IN DYNAMIC PROBLEMS!
Three out of thirty home courses, kits in computers, automation, robots and electronics listed. For FREE catalog check 6-A.

C-14 COMPUTER MASTER: 50 lessons in circuits, design and operation. Diploma credited.

C-61P ANALOG COMPUTER: 15 lessons in circuits, design and operation. Microlog computer included with materials.

TR-1 DIGITAL COMPUTER KIT: Completely transistorized. Work 100 interesting projects. You receive transistors, sensitive meter, instruction manual, full set of plans.

JOIN THE THOUSANDS OF EBEX STUDENTS IN U.S. AND FOREIGN COUNTRIES

#### EBEX TECHNICAL INSTITUTE

Largest Manufacturer Of Low Cost Electronic Computers 1015 Atkin Avenue, Salt Lake City, Utah

	☐ MI	C-2A		6-A	
Name	**************************************		and annuality	,, ,,	,
Street				and programmer programmer.	
City	D POSTCARD	FOR FREE	CATALOG	TODAY!	E1-5

#### ..News



The world's largest manufacturer of TV antennas, Channel-Master Corp., now has two transistor radios on the market. The Model 6506, above, has 6 transistors, 1 diode, 1 thermistor. \$50 also gets you batteries, carrying case, extension antenna and earphone.

-0-

The light that dances—a chance to see music-and it's all done with mir-That's Colorobot, an electronic device that converts musical sound into abstract mobile color patterns. Any low impedance audio voltage from a record or tape player, radio, etc., fed into the sound input is amplified to actuate relays controlling various circuits: motors, lights, color filter, texture. The synchrometer, a 2-channel printed circuit controls the concave mirror systems that project dancing beams of colored light in rhythm with music fed to it. Smaller than a table model TV, which it resembles, this unit by Stereo-Color is under \$100.

A radio paging system for airplane crews is now being installed on jet airliners. The Selcal decoding system features fully transistorized circuitry and modular construction. Selcal, developed by Motorola, provides for in-flight alerting of an aircraft crew to an ensuing radio message, by transmission of a tone code which is received in the plane. When the right series of tones is present a chime and/or light in the plane is activated, signaling the crew that it is wanted on the radio. Pan-American World Airways is equipping its entire jet fleet with the Selcal.

-0-

## **NOW READY!** McGraw-Hill's New Train-Yourself Course

TELEVISION AND RADIO REPAIRING

REPAIRING RECORD CHANGERS PROFITABLE RADIO TROUBLESHOOTING PRACTICAL RADIO SERVICING

PROFITABLE **TELEVISION TROUBLESHOOTING** 

6 BIG VOLUMES Including Home Course Outlinel Shows how

to Get Ahead Fast.

THIS AMAZING OFFER SAVES YOU \$11.851

RADIO and **RECORD CHANGERS** 

even if you've never looked inside a set before!



AT LAST — at Amazing LOW COST — The Most Complete TV-Radio Repair Course Ever Published. TELLS and SHOWS How to Do Every Job Quickly and Easily -

Make GOOD MONEY, Full or Spare Time in the BOOMING Repair Business

FTER 10 YEARS OF PREPARA-TION — McGraw-Hill's new 6-Volume Course brings you everything you need to know to "cash in" on the TV-RADIO boom. Over 2,350 pages of money-making "know-how" by top factory engineer "know-how" by top factory engineers and electronic experts. THREE giant REPAIR MANUALS tell and show how to FIX every trouble the easy way. TWO huge TROUBLESHOOTERS tell exhuge TROUBLESHOUTERS tell exactly WHERE to begin, WHAT tools to use, HOW to "polish off" every job. Complete Home Study Volume guides you every step of the way, tells how to get ahead fast as a repairman—build up your own business, full or spare time, for BIG PROFITS!

#### EARN While You Learn

Tested -- and now used in top schools. and repair shops - Course volumes are and repair shops—Course volumes are simple enough for green beginners, amazed "pros" with new easy methods. Starts you doing simple repairs—and earning money—from very first chapter. AEC pictures and directions make tougher jobs a "snap." Before you finyou can earn many times its cost.

NO previous training needed. NO com-plicated formulas. PLAIN ENGLISH

pictures and directions cover ANY job on EVERY set — tubes, circuits, speakers, new a-c/d-c portables, Color TV, even what to charge for every job!

#### BIG MONEY - Spare or Full Time

Forget lack of experience. Forget your age. Over 40 MILLION TV sets, 130 MILLION radios—and the shortage of repairmen—mean big money for you. Course makes it easy to "cash in," spare time or full, start your own business, enjoy your work and a big bank account!

#### SEND NO MONEY

Try Course 10 days FREE. (We pay shipping!) If you don't agree it can get

you started in a money-making repair businessturn it, pay nothing. Otherwise keep it. Earn while you learn; and pay the low cost easy terms. Mai McGraw-Hill Book Co., Dept. El-2, 327 West 41st St., New York 36, N. Y.

Examine Entire Course REE for 10 Days!

#### PARTIAL CONTENTS

Television and Radio Repairing
Testing, repairing, replacing parts, 566 pages. 700 "This-Is-How" pictures, diagrams. By John Markus, Feature Ed., Electronics Magazine.

@ Practical Radio Servicing Easy-to-follow directions, diagrams, drawings — with job sheet for every repair job, 599 pages 473 illus By William Marcus, Alex Levy, Electronic Training Experts.

Prefitable Radio Troublesheeting
-WHERE to look and WHAT
to do for every trouble. How to
avoid costly mistakes, handle
customers profitably. 330 pages.
153 "how-to" Illus. By William Marcus, Alex Levy.

@ Profitable TV Troubleshooting Short-cuts to SPOT and FIX every trouble-fast, for big profits. By Eugene A. Anthony, Service Consultant, General Elec. Co.

Repairing Record (hongers — Step-by-step pletures and directions — how to set up serv-ice bench. etc. 278 pages. 202 A-B-C pretures. By Eugene Eck-lund, Eng. DuMont Lab., Inc.

Complete Home Course Outline
Getting started in television and radio servicing. How to
get the most out of your Course.
How to get ahead FAST. By
John Markus.

#### ALL THREE Valuable Repair Aids: TV, RADIO, and CIRCUIT Detect-O-Scopes (Total Retail Value \$3.00)



FREE — whether you keep the Course or not - THREE amazing DETECT-O-SCOPE Charts. TV and RADIO Scopes enable you to spot all tube troubles in a jiffy. CIRCUIT Scope spots all circuit troubles. Make fix-it jobs easier, faster. 16 x 21 inches. ALL THREE (worth \$3.00) yours FREE while they last on this introductory offer.

#### THIS COUPON SAVES YOU \$11.85

McGRAW-HILL Book Co., Dept. El-2
327 West 41st St., New York 36, N. Y.
Send me — postpaid — for 10 Days' Free trial the 6Vol. McGraw-Hill TV. Radio and Changer Servicing
Course. If okay, I'll remit only \$4,95 in 10 days; then
\$5.00 monthly for 5 months. (A total savings of \$11.85 on
the regular price of the Course and Detect-O-Scopes.)
Otherwise, I'll return Course in 10 days; pay nothing.
ALSO send FREE (to KEEF whether or not I keep the
COurse) the 3 TV, Radio, and CIRCUIT DETECT-O-SCOPE
CHARTS, — total value \$3.00.

Name . (Please Print Clearly) Address Zone No.

City Cif any) State.

[ CHECK HERE if you prefer to enclose first payment of \$4.95 with coupon. Same easy pay plan; same 10-day return privilege for full refund.



MAGAZINE — AMMUNITION CLIP — AUTOMATIC — SLIDE RETURN—MORE THAN 15 MOVING PARTS!— Barrel 8 inches long.

Barrel 8 inches long.

FIRES 8 ROUNDS AUTOMATICALLY


Now-an accurate full size model of a "45" callber automatic pistol that looks and feets just like the real thing and contains more than 15 moving parts. Louds more than 15 moving parts. Louds more than 15 moving parts. Louds more than the magnetic contains the magnetic contains the magnetic contains the magnetic contains the magnetic conditions the magnetic conditions to the magnetic conditions to the magnetic conditions to the magnetic conditions the magnetic conditions to the magnetic conditions th

Try it for 10 days free. If you are not completely delighted simply return after 10 days for refund of full purchase price. Don't delay. Rush order now. Simply send \$1.95 plus 25 cents shipping charge to—

BARGAIN (GUN) CO., Dept. EI-1 ONE PARK AVE.



#### News



At the press of a button on your dashboard, your garage door opens, the garage light goes on, and you can park your car. Press another button in the garage and the light goes off, two minutes after the garage door closes, allowing you to return to your house in safety. These conveniences are features of the Perma-Power Radio-Controlled Garage Door Operator, Model G-500. Simple to install. List price \$200.

New catalogs and bulletins are now available. From Harvey Radio, 103 W. 43 St., New York 36, N. Y., 304 pages listing industrial service, components and equipment. From Allied Radio, 80 N. Western Ave., Chicago 80, Ill., comes a stereo record and tape catalog. Write Dept. PR 832, for Stock No. 68 R566. A 48-page booklet covering basic information on transistor theory and circuit applications, "Transistor Fundamentals and Applications" can be obtained from RCA through tube and semiconductor distributors. The first two bulletins in a series called "Stereo-Talk" are now on hand at CBS-Hytron Advertising Service, Parker St., Newburyport, Mass. "An Introduction to Stereophonic Sound" is just what its name implies. The other 4-page bulletin describes the Columbia CD Stereo Cartridge and tells how to install and use it, besides discussing stereo systems in general.

EI offers congratulations to RCA Institutes, this year celebrating its Golden Anniversary of training in the electronics field

# Build the best...build knight-kits

Featured in ALLIED'S 1959 Catalog



#### with exclusive "CONVENIENCE ENGINEERING

Send for catalog describing in detail the complete KNIGHT-KIT line. See everything in Hi-Fi, Hobby, Test Instrument and Amateur kits. KNIGHT-KITS are lowest in cost, "convenience engineered" for easiest building, latest in design-the kits with guaranteed specifications that assure superior performance. Get the latest Allied Catalog—see the new, outstanding 1959 KNIGHT-KITS...

SAVE UP TO

#### send for it ... SEE DOZENS CF TYPICAL knight-kit VALUES LIKE THESE



#### Top Value 12-Watt Complete Hi-Fi Amplifier Kit

(less cover) \$2.00 down

Mode: Y-784 Never before has there been so much solid hi-fl value and quality performance at such low cost. Guaranteed specifications: frequency response, 30-15,000 cps  $\pm 1\frac{1}{2}$  db at half power; less than 1% distortion at full

power. Has 15 db of inverse feedback. With preamp stage equalized for magnetic cartridge; inputs for phono and tuner; separate bass and treble with boost and attenuation, 5 x 9\% x 7" with cover (cover \$3.95 extra), 7\% lbs.



#### Thrilling "Space Spanner" Receiver Kit

Model Y-259 Thrilling 2-band receiver, easy to build, fun to operate—a terrific value, Bandswitch selects exciting short-wave, including foreign broadcasts, amateur, aircraft, police

and marine radio (6.5 to 17 mc), and standard broadcast. Highly sensitive regenerative circuit. Built-in 4" PM speaker and beam power output for strong volume. Headphone jacks and switch to cut out speaker. Handsome cabinet, 7 x 101/2 x 6". AC or DC operation. 71/2 lbs.

#### there is a money-saving knight-kit for every electronic need

#### HI-FI KITS

60-Watt Stereo Amplifier Stereo Deluxe Preamp Stereo Control 18-Watt Amplifier 25-Watt Basic Amplifier 30-Watt Amplifier FM-AM Tuner FM Tuner HI-Fi Preamplifier

Speaker Systems, etc.

#### HOBBY KITS "Span Master" 4-Band Receiver

"Ranger" Radios Clock-Radio Radio-Intercom "Ocean Hopper" Radio 5-Transistor Portable 2-Transistor Pocket Radio 1-Transistor Radio Electronic Lab Kits

Photoelectronic System, etc.

#### INSTRUMENT KITS

Tube Checkers 5" Oscilloscopes VTVM VOM's RF Signal Generator Signal Tracer Audio Generator Sweep Generator Capacitor Checker R/C Tester

Transistor Checker Flyback Checker Battery Eliminator, etc.

#### AMATEUR KITS

Communications Receiver 50-Watt Transmitter Self-Powered VFO 100 kc Crystal Calibrator RF "Z" Bridge Code Practice Oscillator

#### 452 PAGE 1959 ALLIED CATALOG

Send for this value-packed catalog featuring the complete KNIGHT-KIT line, as well as the world's largest stocks of everything in Electronics. It's the leading, money-saving Buying Guide.

WRITE FOR YOUR FREE COPY TODAY!



#### ALLIED RADIO

ALLIED RADIO CORP., Dept. 133-89 100 N. Western Ave., Chicago 80, III.		
Ship the following KNIGHT-KITS		
	\$	Enclose
Send FREE 1959 ALLIED 452-Page Car	alog	

Address

The experts say ... in HI-FI and TEST **INSTRUMENTS** your best buy is

33-00 Northern Blvd., L. I. C. 1, N. Y. El-2

Show me HOW TO SAVE 50% on 63 models of top-quality equipment (in box I have checked

☐ HI-FI ☐ TEST INSTRUMENTS ☐ HAM GEAR Send FREE literature & name of neighborhood FICO dealer.

Name

Address....

City......Zone.....State.... Add 5% in the West.



**VACUUM TUBE** VOLTMETER #221 KIT \$25.95 WIRED \$39.95



PEAK-TO-PEAK VTVM #232 & UNI-PROBE (pat. pend.) KIT \$29.95 WIRED \$49.95



#### Newl

TRACER #145A

WIRED \$28.95

KIT \$19.95

1000 DHMS/VOLT V-0-M-#536 KIT \$12.90 WIRED \$14.90



5" PUSH-PULL SCOPE #425 KIT \$44.95 WIRED \$79.95

DC-5 MC 5" SCOPE KIT \$79.95 WIRED \$129.50



TUBE TESTER #625 KIT \$34.95 WIRED \$49.95



#### New!

Series/Parallel R-C COMBINATION BOX #1140 KIT \$13.95 **WIRED \$19.95** 1350 Combinations!



6V & 12V BATTERY ELIMINATOR & CHARGER #1050 KIT \$29.95 WIRED \$38.95 Extra-filtered for transistor equipt. # 1060 KIT \$38.95 WIRED \$47.95



R-C BRIDGE & R-C-L COMPARATOR #950B KIT \$19.95 WIRED \$29.95

#### IN TEST INSTRUMENTS

#### IN HI-FI... STEREO and MONAURAL

#### New! STEREO DUAL

AMPLIFIER-PREAMPLIFIER HF81 including cover: KIT \$69.95. WIRED \$109.95

STEREO DUAL PREAMPLIFIER HF85 KIT \$39.95, WIRED \$64.95



MASTER CONTROL PREAMPLIFIER HF65A: KIT \$29.95 WIRED \$44.95 with power supply HF65: KIT 33.95 WIRED \$49.95 Superb new design . . . new "low silhouette" look.



FM TUNER HFT90

KIT, less cover \$39.95\* WIRED, less cover \$65,95\* COVER. \$3.95 \*FET Incl.

"One of the best buys in high fidelity kits."—AUDIOCRAFT Kit Report



**ULTRA LINEAR** POWER AMPLIFIER HF60 with ACRO TO-330 Output Xfmr WIRED \$99.95 "excellent KIT \$72.95 buy" — Marshall, AUDIOCRAFT.



ULTRA-LINEAR INTECRATER AMPLIFIER HF52 KIT \$69.95 WIRED \$109.95 Excellent value"-Hirsch-Houck Labs.

50-WATT

20-WATT



**ULTRA-LINEAR** WILLIAMSON-TYPE INTEGRATED AMPLIFIER HF20 KIT \$49.95 WIRED \$79.95 "Well-engineered" - Stocklin, RADIO TV NEWS

12.WATT WILLIAMSON-TYPE INTEGRATED AMPLIFIER HF12 KIT \$34.95 WIRED \$57.95

"Packs a wallop" -- POPULAR ELECTRONICS "First rate" -- MODERN HI-FE




SPEAKER SYSTEM HFS1 complete with \$39.95

STANDARD SPEAKER SYSTEM HFS2: Completely factory-built \$139.95 "Unusual suitability for stereo . . . eminently musical - Holt. HIGH FIDELITY "Fine for Stereo"



Compare, take them home—right "off the shelf"—from 1900 neighborhood EICO dealers. Over 1 MILLION EICO instruments in use throughout the world.



how soon before

# Electronics Drives Your Car?

Outstanding scientist predicts highway of tomorrow will electronically relieve you of driving chores.

EXACTLY how important is the traffic and highway accident problem in America? It has been predicted that unless a major scientific breakthrough is made in safety research, by 1975 cars will kill over 150 men, women, and children each day! That's 55,000 people a year!

How far has this research progressed? How much further must it go before the human error factor is taken out of driving? The editors of *Electronics Illustrated*, believing that the science of electronics may provide many of the answers to the

Zworykin, left, is interviewed on tape by El Editor who asks...

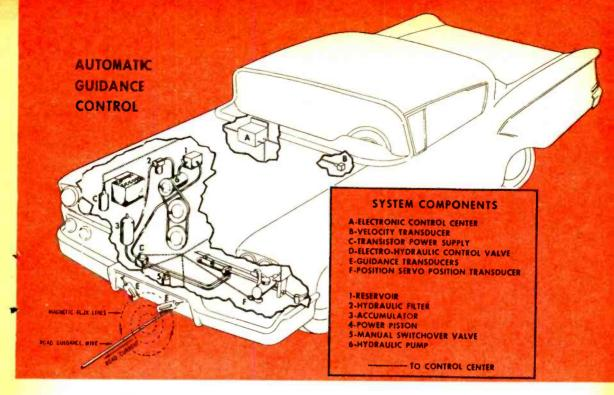


accident problem, interviewed via tape recording one of the electronic geniuses of our time, Dr. Vladimir K. Zworykin, Honorary Vice-president of RCA. Dr. Zworykin has conceived and directed the development of an electronic vehicle control system at RCA's research center in Princeton, N. J. The system is not based on any fantastic flights into the future, but upon feasible ideas presently being proved in experimental use. Dr. Zworykin talks about this system on the following pages, the essential functions of any electronic driving control system, the problems that have impeded its development, and what we might expect of electronics on highways of the future.

The questions and answers begin on the facing page.

A report on RCA's electronic highway was presented at a conference on electronic safety controls recently sponsored by Teachers College, Columbia University, and the American Automobile Association. For the first time experts in all fields concerned with electronic driving controls were brought together. Electronic scientists, highway and safety engineers, auto manufacturers and lawyers carefully examined what has been done, what can be done, and what should be done to reduce traffic accidents through electronics. The complete conference report may be purchased for \$1.00 from: Safety Education Project, Teachers College, Columbia University, 525 120th Street, New York 27, N. Y.

ment which, in turn, sends electronic commands to power steering unit keeping auto on magnetic path. In this system, driver must retain control of accelerator and brake. Oth automatic feature is the steering mechanism.



Above drawing of General Motors' electronic steering shows components in road, car.

Ques.

Ans.

Dr. Zworykin, what are the elements of an electronic highway safety system?

First of all, for full control, there must be reliable detectors in the road which indicate the presence of a particular car at a particular place on the road. Any car, equipped with electronic instruments or not, must produce information the road needs to control the traffic flow. This information may go to, and activate, the gates of a controlled-access highway and operate traffic lights, computers to evaluate road conditions, and warning signs along the side of the road. In addition, it can tell the individual driver, through indicators and in-car warning devices that he is going too fast or deviating from the proper lane. In complete control, it can take over the actual driving of the car.

Ques. Ans. What is involved in complete control?

In effect, there are three functions essential to any compatible electronic vehicle control system. First of all, the indicators in the road can be called simply detectors, and take care of the first function: detection. This is necessary to give the traffic control authority complete information on traffic conditions. Any auto on the road will produce information through the detectors to be used for the other two functions, which are: guidance and collision prevention. Guidance involves keeping the cars centered in a desired traffic lane, or changing lanes or routes when conditions warrant a change. Collision prevention means speed control and lane selection to avoid contact with other vehicles or objects.

Ques.

How are these three functions achieved in your system? Take the first phase, where the road alone is modified—what is the detection device?

Ans.

Buried in the roadbed are various induction loops in sequence. These loops, which are fed by high-frequency cable along the side of the road, establish a magnetic field above the highway lane. When an auto goes over a loop, currents induced in its body react on the loop circuit producing a signal. This signal may be used to light warning signs, or control traffic lights. It may also be propagated along antenna wires inserted in the roadway to the rear of the loops, so as to activate indicators, or eventually, automatic speed controls in cars following be-

Ans.

Is such a detection device currently in use?

We have installed a practical demonstration of transistorized equipment at the RCA laboratories in Princeton, N. J., which guards the entrance to the parking lot. This is not a complete system, just the beginnings of electronic control. The main purpose of this installation is to evaluate this transistorized equipment. We have over four months experience with it and have not had a single failure.

Ans.

What is the nature of this transistorized equipment?


A detector in the road senses cars passing toward the parking lot. We attached to this installation a refinement in the form of a car speed indicator. A sign is in sight which sets the speed limit at 20 miles per hour. This is in the nature of a psychological trick. We realize that everyone going past the detector will exceed 20 miles per hour just to see the system work, but of course that is exactly the reaction we want. So we set the detector for about 24 miles per hour and added an extra feature: If you exceed 24 miles an hour, an additional sign further down the road lights up requesting that you slow down. Both detector and sign work perfectly.

We understand that you had previously installed an auto detection system with the detectors on the side of the road along a strip of US Highway 77 in Lincoln, Nebraska. Was this installation with transistorized equipment?

No, it was with tubes. It was a demonstration installation and

Car moving over buried induction loops in RCA system produces "flying tail" magnetic field which varies in strength as car moves on.

Installation at Lincoln, Neb., uses vacuum tube car detectors in boxes on posts at side of road. Electronic detection unit lights warning bulb.





Electronics Illustrated

we were not concerned too much about power consumption. In addition, that installation, which was very successful, was done before we had completed a transistorized system.

Ques.

Ans.

Would you say now that transistorized equipment in the detectors at Princeton is stable under all conditions of weather and traffic? Yes, as far as we have been able to tell. But the temperature stability of the condensors for the speed measurement device proved somewhat less reliable. This has been corrected now for radical changes in temperature and we are ready to hold a complete road test. We would like a minimum of a mile of road for the complete test. But so far the money has not been forthcoming from the various parties interested in electronic driving controls. We were assured by automobile manufacturers that when a test road and additional control equipment is available, they will supply the cars. We finally decided to design a full scale test track ourselves at Princeton, an aspect of the work that we should like to have seen undertaken by others.

Ques. Ans. How much will this electronic test track cost in construction?
Under a million dollars. It will be equipped with all the features we would like to have in a completely automatic system.

Ques.


But the present installation at Princeton and the demonstration at Lincoln, Nebraska, only used detection and external warning equipment. They do not incorporate other desirable features. Yet you're ready to build a completely automatic control test road?

Ans.

That's right. We believe this system of ours has features which other systems do not have, primarily in detection of autos on the road. Treadles, electromagnetic devices, photocells and a great number of other things designed to detect cars on the road exist, but they all have their drawbacks. Already there are some 3,000 treadles in New Jersey, but they have to be replaced at the rate of 600 per year. Rubber tubes are not used because snow renders them useless. Our system, on the other hand, is designed to have the road equipment, detectors and loops, buried in the concrete where they cannot be affected by snow or weather. As a matter of fact, [Continued on page 98]


Transistors have replaced tubes in RCA detectors because they greatly reduce power consumption and vastly increase reliability.

When car exceeds speed limit on approach to RCA Princeton labs, signal from buried detector lights "Slower Please" sign in background.



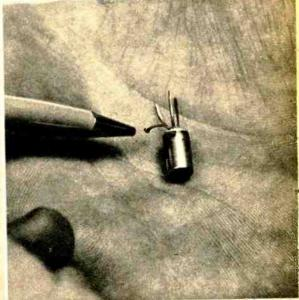


February, 1959



The extra large knob seen on the receiver case provides a gear reduction for tuning.

Bent wire on transistor is the internal shield lead (not used), kept clear of other wires.



Electronics Illustrated

# 1-Transistor FM Radio

By Herb Cohen

The first complete FM receiver using one low cost transistor may be built into a pocket size case.

FOR less than \$10 you can build an FM receiver that is almost half the size of a pack of cigarettes. It needs no external antenna and draws only a tiny amount of current from its single battery. This unit was made possible by the availability of a transistor that will operate in the high frequency range of the FM band at a cost within the reach of the home builder. Add the old principle of superregeneration and you have a 1-transistor circuit that will tune, amplify, and provide audio output to drive an earphone.

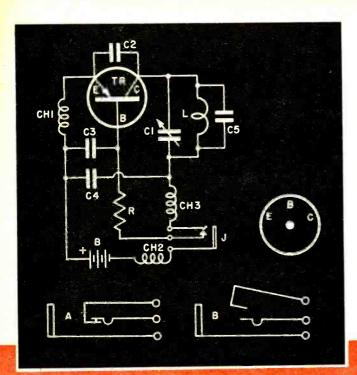
The sound quality is not in the hi-fi category but certainly suffices. High sensitivity makes it possible to receive stations in suburban areas without an antenna. Its ability to separate signals is also good. A brief word of caution before embarking on this project. This is not the kind of portable you can stroll down the street with, whistling to the music coming over the earphone. The extraordinary simplicity of the circuit imposes some limitations. After a station is tuned in, the case must be held in a fairly fixed position. Otherwise changing body capacity will detune it.

Lower left points out coil L. This loop is wound from solid, insulated wire and pushed down parallel to the tuning capacitor. Other photo shows earphone jack on side of case. After modification, it is also an on-off switch.





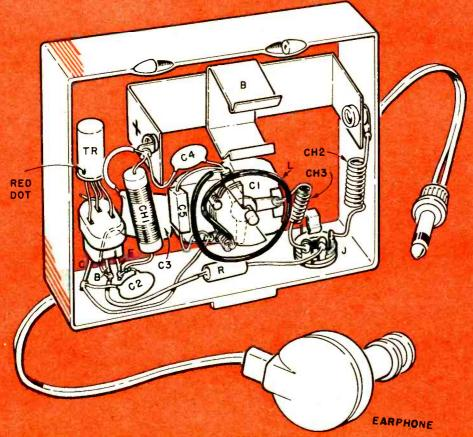
February, 1959



Next to schematic is base diagram of TR. White dot in the center is unused shield pin.

Below schematic is earphone jack modification. A is original, B, how top contact is bent.

On wiring guide below, note + side of battery holder. Red dot on TR indicates collector.





The plastic case will provide sufficient room for mounting parts without excess crowding.

A novel feature in the construction is that the complete receiver is built into the case that the earphone is packed in. Of course if you already have an earphone of 3000 ohms, any plastic case of the approximate dimensions will do. Don't use a metal one or the signal pickup will be cut down.

After accumulating all the necessary parts it's a good idea to physically arrange them in the case according to the position illustrated in the photos. This will serve as a guide for their final placement. The tuning capacitor is mounted first. The holes for its screws may easily be made with the tip of a warm soldering iron. This is a much safer process than attempting to drill it.

Make the one hole for the earphone jack in a similar manner. Before mounting the jack, modify it according to the diagram included in this article. Once this is done, the receiver will automatically go on when the earphone jack is plugged in, obviating the need for a

separate on-off switch.

The battery holder is simply glued into place with Duco or any similar household cement. Mark one end of it in some manner to indicate the plus side. As with any transistor circuit in-

correct battery polarity can prove disastrous to the transistor. The same precaution applies to inserting the transistor into its socket. A base diagram is included with the schematic. Check with it to make sure the emitter lead goes to the same socket pin as CH1.

Once you have mounted the tuning capacitor and earphone jack you'll notice that the lid of the plastic case will not close completely. The remedy for this is to clip the projecting lugs (three) of the capacitor until the lid snaps into place.

[Continued on page 104]

#### PARTS LIST

C1-25 mmfd. variable capacitor (Hammarlund APC-25B) C2-5 mmfd. disc ceramic C3-1 mfd. disc ceramic

C4-.001 mmfd. disc ceramic

C5-6.8 mmfd. mica L-Tuning coil, 1/4 turns # 20 solid insulated wire, approx. 1/8" diameter

CHI-10 microhenry choke CH2,CH3-About 10 turns of solid wire, %"

diameter —680,000 ohm

TR-RCA 2N384 transistor
B-9-volt battery (RCA V5309), with battery holder
Earphone-3000 ohm dynamic type. (Lafayette
AR-46 includes the earphone, plastic case, and

earphone (ack) lisc.—Transistor socket, plastic knob, two 4.40x1/4" machine screws for mounting CI

Your method of reading this magazine someday may be changed by new electronic device that lets you...

# Listen To A Printed Page


By Edward Nanas

Feature Editor

In THE not too distant future it is entirely possible that you will pick up a copy of *Electronics Illustrated*, turn to a do-it-yourself project and actually *hear* the author's voice explain that more-complex-than-usual wiring diagram while you follow along visually.

The communication of ideas is the basis of civilization, and man has always searched for new and better ways to communicate. We have come a long way from carvings on cave walls. We have printing presses, magazines, newspapers, radio and television. Now, from Japan, comes a new tool for the communication of ideas—the Synchroreader, which may well mark the birth of the talking page.

Just imagine being able to study a foreign language from a book that not only charts the grammar and vocabulary, but



Electronics Illustrated

actually lets you hear pronunciation and accent.

Picture yourself turning to the amusement section of a newspaper, reading the review of last night's concert, and hearing excerpts of the music as it was played! And when the morning mail arrives, the hometown news from Aunt Tilly (the woman with the world's worst handwriting) will be entirely understood because Aunt Tilly, no longer trusting her sentiments to her poor penmanship, has elected to record them on the back of her latest snapshot.

The name Synchroreader describes the instrument which makes it possible to record and play back sound on a printed page. The page itself is so unusual that it, too, has a special name: Synchrosheet. Both were developed by Professor Yasushi Hoshino, of Tokyo Institute of Technology. Although neither is available in this country as yet, prototype models were demonstrated at the Brussels World's Fair.

Originally, the *Synchrorecder* was designed to enable a person to read a printed, handwritten or illustrated page and at the same time hear accompany-

This model has Synchrosheet removed to reveal turntable containing recording heads.



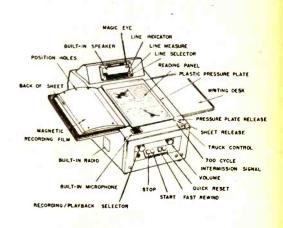
February, 1959

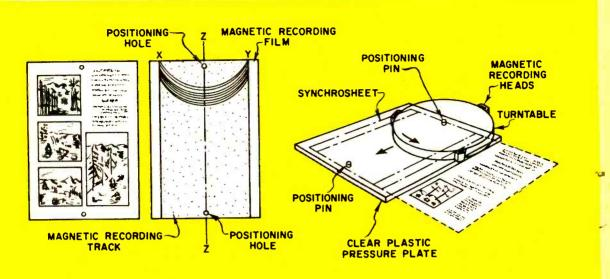
ing voice, music, explanations of diagrams, sound effects, or a reading of the actual printed text. However, there is nothing to prevent one from *only* listening, or *only* reading.

But when sight and sound join forces, the effect is likely to leave a never-tobe-forgotten impression. The action in a novel may be underscored with dramatic music much in the same way as action is highlighted by the background music of motion pictures. But unlike the movies (or television) the actual setting and character appearances are still left to the reader's imagination. A photo of Times Square on New Year's Eve might make a more vivid impression if one could hear the noise of the crowd. A complex series of mathematical and chemical formulas can be explained to the student by a sympathetic voice which takes him through the maze step by step.

In order to understand the operation of the *Synchroreader*, we must first examine the *Synchrosheet*. Very simply, it is any piece of paper, coated on one side with a ferrite magnetic material which produces a broad expanse of mag-

Diagram of basic Synchroreader points out external parts of the neat, functional design.





Both sides of Synchrosheet are shown above. Between X and Y is thin coating of magnetic film. As turntable moves down film, magnetic lines of force corresponding to sound are imparted.

netic recording film, such as that on the back of your recording tape. Text, photos, or whatever, are printed on the untreated side.

Now let's take a look at the Synchro-reader: The accompanying diagram of a prototype model points out many self-explanatory parts. But its most important feature is a turntable with three evenly-spaced magnetic recording heads on its perimeter, similar to those used in standard tape recorders. This turntable rotates counter-clockwise, and at the same time moves from the top of the page toward the bottom.


For recording, a Synchrosheet is placed magnetic film side down in contact with the turntable's recording heads. Position pins and a clear plastic pressure plate hold the sheet in place. As the turntable spins and moves slowly down the page, voice currents (or music, sound effects, etc.) are fed through a built-in microphone (or radio, or other sound source) to the recording heads. The contact of the recording head (one is always moving across the sheet) generates magnetic lines of force in an arclike pattern down the page.

In effect, instead of tape moving past

a recording head, as in a tape machine, the recording head is moving while the *Synchrosheet* remains stationary. When the recording is completed, the turntable is returned to the top of the page, or to any spot along the way as selected by a line indicator, the switch is set to playback, and the identical movement of the turntable down the magnetic film reproduces the sound much in the same way as a conventional tape recorder.

One of the big advantages of the Synchrosheet is its use of paper as a base. Magnetic recording tape, movie film and records involve the use of plastics which cannot be written or printed upon readily, cannot be folded or bound together, and are comparatively expensive. For basic person-to-person communications, the recorded Synchrosheet can be folded like regular letter paper and mailed in an envelope. In tests, crumpled sheets have been smoothed out to produce clear sound.

Mass production will probably bring the price of the individual Synchrosheet down to one cent or less, making it truly a mass medium of communication. Present recording times are either five or ten minutes per sheet, and the re-



Two of three recording heads, similar to tape heads, are visible on close-up of turntable.

cording of a particular sound or spoken passage can be spotted at any given place on the page.

The flat sheet of recorded and printed material has the distinct advantage of being easy to handle. It can be inserted into the *Synchroreader* in about three seconds, as opposed to the 30-odd seconds it takes to set up a reel of recording tape. But like the tape, the *Synchrosheet* can be used again and again, providing the printed text or photo (which can't be altered) is applicable to the new recording. Magnetic erasing can clear an entire sheet in less than a second, permitting the correction of mistakes.

In an effort to meet one of the major requirements of a mass communications medium, a way has been found to print the sound portion of a *Synchrosheet* by mass production. For instance, if the printing of one *Synchrosheet* took as much time as was required for the original recording, mass distribution would be impossible. Daily newspapers and magazines are printed with schedules that call for hundreds of thousands of copies to come off the presses in a matter of hours. To achieve speed, a magnetic sound printer has been developed.



Complex chemical formulas, diagrams lend well to simultaneous verbal explanation.

It involves a process similar to that of printing photographs from a negative The master sheet of recorded sound is placed on a blank Synchrosheet, film-coated sides facing each With the flick of a switch, the entire recording is "printed" on the blank in less than .01 second. sound printer can be linked with an ordinary printing press where the type is printed first on the roll of paper, the underside of the paper is automatically coated, the recording is printed on the film side, and the completed Synchrosheet is cut to size, folded and bound into magazine, book, newspaper, pamphlet or catalog.

Use of the Synchroreader need not be limited to Synchrosheets that are factory made. Say, for instance, you want to send a friend an article clipped from this magazine. You also want to add some verbal comments. Simply place a transfer sheet of magnetic recording film on the reverse page, go over it with a hot electric iron, and presto! you have a Synchrosheet. With these thin sheets of transfer ferrite film, any standard sheet of paper may be

[Continued on page 111]

# X-Rays.. Safer Than Ever

Your next X-ray exam may involve new techniques giving brighter images with less radiation dosage.

FLUOROSCOPIC X-rays, long an important diagnostic aid to your doctor, is not without its drawbacks. Examination by X-rays has to be short to prevent both patient and doctor being overexposed to possibly harmful radiation. In addition, some X-ray devices designed for viewing moving parts of the body do not provide bright enough images for doctors to determine what they need to know.

New developments by three major companies (RCA, Westinghouse, and Rauland) have increased the brightness of fluoroscopic X-ray pictures 100 to 350 times without increasing the X-ray dosage to the patient. These new viewing systems provide



Electronics Illustrated

Rauland's large X-ray image tubé is housed in regular Picker únit, (A). Note TV camera, (B). Stomach and other organs are seen with Rauland tube. Dotted circle is conventional view.





medical men with images that can remain on the screen even after the patient is removed from the device and the radiation discontinued.

The RCA image amplifier is a thin screen resembling a conventional fluoroscopic screen. Two special materials are sandwiched between transparent electrodes to form the screen. The first material is a photoconductive powder which conducts current only when it is exposed to X-rays or light (visible or invisible). The second material is an electroluminescent phosphor which emits a bright light when electric current is passed through it

rent is passed through it.

If no X-rays or light are present when a voltage is applied across the "sandwich" screen, the photoconductor becomes an insulator, blocking the passage of current and resulting in a blank screen. When an X-ray or light image falls on the photoconductor, the material becomes an electrical "valve" which permits current to move through the electroluminescent phosphor in the same pattern as that of the original X-ray image. What results is a brighter reproduction of the image as amplified

by the phosphor. Because of this amplifying action, only low X-ray dosages are required for examination.

A hundred times brighter than a conventional fluoroscope screen, this device can be viewed in a lighted room. The image will remain on the screen up to 30 seconds after the X-rays have been shut off. An electronic "erasing" technique permits the screen to be cleared in a fraction of a second for immediate viewing of a new part of the body.

In an effort to keep images on the viewing screen for longer periods without exposing the patient to excessive radiation, RCA has experimented with cadmium selenide (a photoconductive material) and has determined that its conductivity increases sharply and remains high for long periods after the X-ray or light source has been cut off. By using this material as the photoconductive layer in the amplifier panel, the physician may examine the image long after the patient has been removed from the device.

The Westinghouse "electroenhancement" fluoroscope screen works on [Continued on page 109]

# A Wireless Intercom

By Jay Hollander

Simply plug these units into any AC outlets and talk! No wiring between stations is necessary.

THESE two units have never failed to startle various friends seeing them in operation for the first time. The simple act of plugging them into any two AC outlets provides instant communications between two points in the home. The advantages over the conventional type are many; no wiring between stations, their portability permits the use of any two AC outlets, and new stations may be added easily at any time.

How do they work? Each unit is actually a transmitter-receiver that sends signals over the house wiring. An important feature is that no FCC license is required though radio frequencies are

used since the signal is confined exclusively to the lines.


The range of the signals is usually governed by the location of the large power transformer on the pole outside the house. It acts as a choke and blocks the path of the intercom signal. However, it freely flows in the house circuits and is available at each outlet. Of course it does not affect the operation of radios, lamps, or other appliances being used simultaneously.

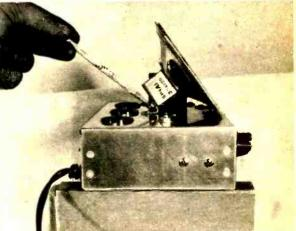
The circuit operates in this fashion. In the SEND position the speaker acts as a microphone. Its small voice voltage is built up by audio amplifiers V1 and V2 and then impressed on V1, the oscillator. Here, the audio and 180 kc RF are mixed (amplitude

On the facing page are the two complete units. The wooden cabinet is important since it acts as the speaker baffle, preventing a loss in volume.


Top chassis view. Along the upper edge, from left to right, are the tubes, V1, V2, and V3.

Two L-brackets hold speaker. Holes on front and rear of speaker frame are already drilled.






Electronics Illustrated



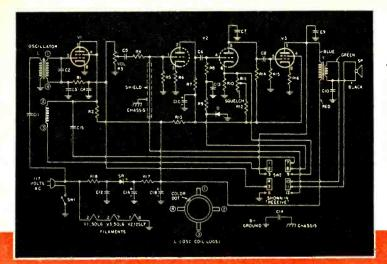
When mounting 5W2, be certain that lever (top center) operates in downward direction.

Building the second unit takes less time since the completed one serves as a guide.

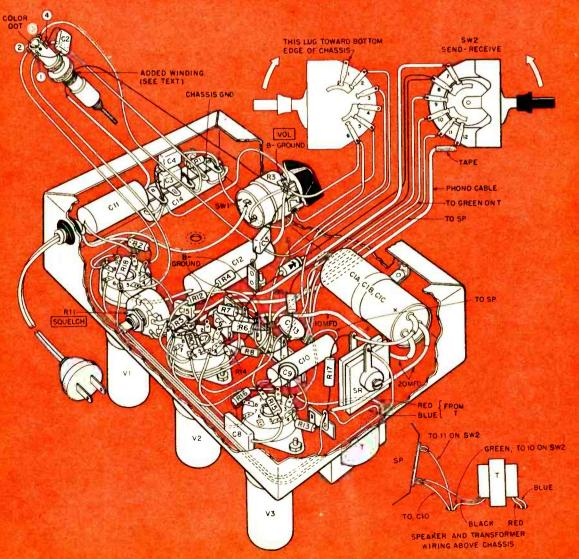





February, 1959



The schematic and wiring guide. Three units have been moved from their positions for clarity; oscillator coil, speaker and transformer, and SW2. Note that the two halves of SW2 have been spread apart and drawn to show lug connections.





Below chassis view of the wiring. Squelch certrol may be seen along the bottom edge.



A simple wood cabinet encloses the unit. It is anchored to speaker frame and chassis.

modulation) and coupled into the power line by C11. In the RECEIVE position, VI is a detector and reverses this process. The audio is demodulated from the RF and amplified through V2 and V3. The voice is then heard in the speaker.

The two units are identical in every way. After the first is completed, it may be checked out using a home broadcast receiver. Notice that coil L has a tuning screw. It is possible to raise the oscillator frequency sufficiently for it to be picked up on the radio. For this reason, one unit can be used as a wireless "baby sitter," the radio acting as the receiver.

Actual construction is started by prewiring the SEND-RECEIVE switch and terminal strip next to the volume control Study the wiring guide and see which components may be wired before actual installation in the chassis. This will avoid soldering in tight corners. Then mount the major parts on the aluminum chassis. It is of utmost importance that SEND-RECEIVE switch is mounted with the correct side up. Cut out the mounting holes and hold the switch in place with your hand. When you operate the lever it must move toward the bottom edge of the chassis and when released it must return to the center RECEIVE position. Double check this before soldering any wires or parts to it. Otherwise, your completed model will operate on SEND when the lever is pushed up. Also, the connections

will not conform to the wiring guide. The oscillator coil used in this circuit is originally intended for a low fre-[Continued on page 94]

#### PARTS LIST FOR EACH UNIT

All resistors 1/2 watt unless noted

RI,R4-47,000 ohm R2-100,000 ohm

R3-.5 megohm audio taper potentiometer, with

R5, R12—33,000 ohm R6—1000 ohm R7—200,000 ohm

-I meachm

R9-4.7 megohm

R10-10,000 ohm

RII—.5 megohm audio taper potentiometer RI3—4700 ohm, I watt

R14-240,000 ohm

R15-470,000 ohm

RI&—150 ohm, 1 watt RI7,RI8—100 ohm, 1 watt CIA,CIB,CIC—3-section electrolytic, 40-20-20 mid,

C2,C15-100 mmfd 400 volt C3,C4-47 mmfd 400 volt

470 mmfd 400 volt

C6 C8-.001 mfd 400 volt

C7-30 mmfd 400 volt C7-30 mmfd 400 volt C9-.01 mfd 400 volt C10,C11,C12,C14-...1 mfd 400 volt

C13-02 mfd 400 volt
L-Oscillator coil (see text), (J. W. Miller X 5495-C)

-Output transformer. 7000 ohm to 50 ohm

(Triad ASIX)

SWI—On-off switch, part of volume control SW2-4 pole-2 position spring return switch (Centralab 1457) part of volume control R3.

-Germanium diode IN34A

-Selenium rectifier 65 ma.

V2—12SL7


SP—4" speaker, 45 ohm voice coil (Utah SP4A1)

Misc.—Aluminum chassis 5"x7"x2", 3 octal sockets, one 5-lug with 2 lugs grounded, one 1-lug, one 4-lug terminal strips, about 8" plastic

insulated phono cable.



Sight the cartridge by viewing its reflection on the record. Any unevenness will show up.



The cartridge must be mounted squarely in the tone arm, or shell, as in the type above.

## further notes on

# Adding A Stereo Pickup

By Robin Lanier

Check the mounting and connections of your stereo cartridge with these hints for top performance.

IF you want that bundle of ultra-refinement, your new stereo pickup, to come up with all of the 3-D fidelity on your stereo records, you have to give it the right set of working conditions.

Luckily the stereo installation rules are fairly easy to follow, including just a few beyond those we've worked with for a long time with monophonic pickups. Here is the story in brief.

First, the cartridge must be closely parallel to the record surface in all planes when it is in operation. If the cartridge "rolls" on its long axis it will not get the right messages from the stylus motion. Each sound channel is represented by stylus motion along a line at 45 degrees to the record surface. If the pickup is turned at an angle to the record, 45-degree stylus

motions will no longer be at 45 degrees to the cartridge, which will then interpret them as a mixture of the two channels.

As little as 3 degrees of turn from a parallel position will produce measureable distortion and also loss of stereo separation. The sounds of the spreadout instruments will tend to bunch together in the center, between the speakers. So when you fasten your cartridge into a plug-in shell or arm housing, be sure it is seated squarely. Be sure the arm is so installed that when the stylus is resting on the record, the cartridge is "straight up and down."

Some hi-fi engineers believe that 4 or 5 grams is the absolute top vertical stylus force that should be used on stereo records. A lot depends, of course, on getting a pickup that has very low stylus mass and high stylus compliance. The pickup must "track" at the force you use. A good general rule (with


both monophonic and stereo cartridges) is to set the stylus force at the lowest value that will make the pickup play the heaviest passages on your records without distortion.

However, this rule may need amendment with some stereo pickups. Remember that the stylus must be centered in the vertical direction when the pickup is resting on the record, for low distortion. Follow the manufacturer's stylus force recommendations, rather than any you arrive at experimentally, if there is a wide difference.


The resistive load the pickup works into, the resistance across each of your two preamp inputs, must be right for the pickup you are using. With each moving iron and moving magnet pickup—GE, Pickering, Shure, Miratwin, etc.—the manufacturer recommends a load value, and you should follow it closely.

With magnetic pickups, the two cables from pickup to preamplifier must be of

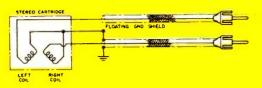
The 4-terminal cartridge features separate ground pins useful for preventing hum loops.



The 3-terminal cartridge has common ground pin for both channels. See diagrams page 48.




February, 1959



3-terminal cartridge feeding separate preamps. Upper shield grounds at plug end only.







Persistent hum may be cured by using two 2conductor shielded cables grounded at plugs.

low-capacitance type and fairly short, not more than three or four feet long. Your objective is to keep the total capacitance in each cable, between the outer shield and inner lead, below 100 mmfd, and the less the better. The specification on the cable, easily furnished by your hi-fi dealer will read "25 mmfd per foot." for instance.

The control of hum with stereo pickups is a subject worth an article all its own. We can give a brief summary here. First: never use the shields of signal cables from pickup to preamplifier as ground leads for pickup arm and motor. The pickup arm and the motor should each be grounded separately, by a separate wire, to a point at, or close to, the preamplifier input.

"Ground loops" are the most common cause of high hum with a stereo pickup. A ground loop is formed when the ground sides of the two channels are connected together at more than one point, with separation between, as, for instance, when you have a three-terminal cartridge (grounds together right at the cartridge) and two separate preamplifiers which are also grounded together at some other point.

Three rules which will cover most cases:

(1) Three-terminal cartridge and two preamplifiers on separate chassis: do not ground the preamps together at any point, at least ini-

tially (see below). Note that the shell of the phono plug grounds the shield to the preamp chassis.

(2) Three-terminal stereo cartridge and combined dual preamp on one chassis: The shield of one pickup cable should not be connected to ground at any point along its length, except right at the preamp input—it "floats" at the pickup end.

(3) Four-terminal stereo cartridge: avoid any connection between the two shields (grounds) at any point along their length, except right at the preamp input. With two separate preamps, ground them together right at the input.

With two separate preamplifiers, and various amplifiers, turntables, tuners, etc., complicated hum-bucking situations exist which may require modification of Rule 1. Try grounding preamps together; pull all plugs and reverse them. Use whatever reduces hum.

Further hum reduction methods: the two cables from pickup to preamp should be the same length, and should be twisted tightly together right up to the preamp connectors. The pickup, if it is a magnetic type, should be mounted so that it does not pass directly over the motor, in its travel across the record. Keep amplifier chokes and power transformers at least two or three feet away from magnetic pickups.


# A Time Delay Switch

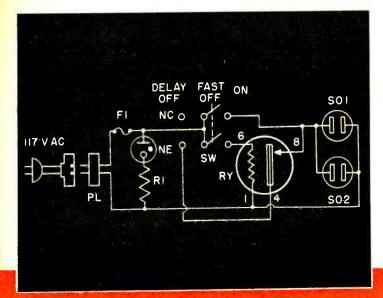
By Ronald Ives

Don't trip in the dark! This unit automatically keeps a lamp on 20 seconds after it's switched off.

In a wide variety of situations in the home, office, and shop, it would be most convenient if a lamp or other device could be made to remain in operation for a half minute or so after the switch was turned off. Several devices to perform this function have appeared on the market from time to time but most of them, due to high price or unreliable performance, are no longer available.

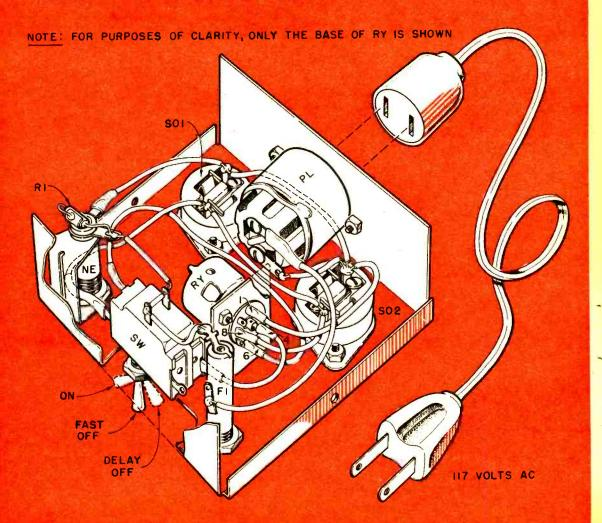
With easily acquired parts you can construct a thermal time delay unit that has proven highly satisfactory in daily use. The relay, switches, and connectors are quite inexpensive and perform well. The design is such that any lamp or appliance may be plugged in if the ratings of the relay contacts are not exceeded. The load limit is 220 watts, a figure that should accom-






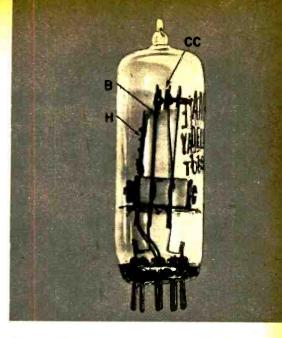
Schematic. Neon bulb NE remains lit constantly but draws little current.

The 9 pin tube base for RY is mounted on an L-shaped bracket.





Underside view of the chassis shows compact a-rangement of parts. Tube shield at center prevents the thermal relay from jerring loose.



Thermal delay relay. H is the heater that causes contact B to bend (like a thermostat) and touch the CC contact to close the circuit.

modate all but the most heavy-duty equipment.

The fundamental circuit is shown in the schematic. The wiring guide will serve to show the various connections while building. When the switch is thrown to the ON position the load (lamp, etc.) is connected to the AC line. Simultaneously, the heater of the time delay relay receives power and the internal contacts close. They remain closed as long as the switch is ON. Don't be concerned over the fact that the relay heater remains on while the appliance is in use since the amount of power it consumes is very low.

When the switch is thrown to the DELAY OFF position, current flows to the load through the contacts on the time delay relay whose heater is now de-energizec. When the heater cools in about 20 seconds these contacts open and break the load circuit.

Thermal time delay relays are made to operate ir various time periods from 2 to 180 seconds. A choice of operating veltages are also available. The one chosen here is a 115 NO 20 T which indicates 115 velt heater, normally open contacts, 20 seconds delay, and miniature 9 pin base.

Wiring of the unit is done with No. 14

stranded, insulated wire to allow an ample margin of safety in both current carrying capacity and insulation. All connections are soldered and sleeving (spaghetti) is used over most exposed lugs and socket terminals. Use of good wire, careful layout, and good workmanship in the initial construction will prevent blown fuses and trouble shooting later.

When the wiring is complete and checked, the top of the chassis box with all electrical components is slipped over the bottom which carries only the rubber feet. It is held in place with two 6-32 binding-head machine screws.

To put the unit into service first plug [Continued on page 111]

#### PARTS LIST

501,502—Chassis mounted AC receptacles Thermal time delay relay (Amperite 115

NO 20 1)
SW—Double-pole double-throw toggle switch
NE—Neon bulb NE51 with jewel and socket
RI—100,000 ohm ½ w
PL—Chassis mounted male AC plug
FI—2 amp. fuse (3AG type with panel mount

holder)

holder)
Misc.—Chassis box 4"x4"x2" (LMB-143), 9 pin miniature tube socket (shell-type for holding the tube shield), line cord with AC plug on one end and cable-mount female AC receptacle on the other, #14 wire



## Hi-Fi Clinic

Mail in any question on hi-fi—how to install, how to adjust, or how to repair. The clinic answers all of your queries.

### Conversion To Hi-Fi

I have an old jukebox amplifier that I would like to convert for use in a hi-fi system. Would many changes be required?

Samuel Menniti Johnsonburg, Pa.

I have an old console radio that I have removed from its cabinet. Would it be feasible to alter the circuits in order to achieve hi-fi?

> Robert B. Barton Holliday, Texas

A modern hi-fi amplifier is a precisely designed unit with all components operating in a specific relationship to all others. In effect, it is a "chain with no weakest link." Before attempting to redesign any particular radio or amplifier to bring it up to hi-fi standards it would be necessary to be thoroughly familiar with the circuits and to be able to check out your new design with tests every step of the way. You can see how difficult it would be to undertake such a project by remote control.

There is a simple change or addition you *could* make which would result in a decided improvement. Try hooking up a separate speaker in a baffle such as the two systems outlined in *EI* (May 1958,

and September 1958).

## Speaker Specs

Does frequency response specifications in speakers and tweeters mean anything any more? My catalogs list a \$3.95 tweeter that seems to have the same specifications as a \$25 model. Who's kidding whom?

Milton Grant, Bryant, Texas A statement that a speaker has a response of from 40 to 13,000 cycles, for example, tells very little about how it will sound. For all we know it may have a 10 db peak at 10 kc and drop im-

mediately beyond that frequency. The net result of that response curve is a "brilliance" of tone but with an emphasis of the distortion and noise from the associated equipment.

Down at the other end of the audio spectrum a large resonant peak at 70 or 80 cycles causes the speaker to sound like a jukebox. The fundamental sound of real bass would be missing.

In short, frequency response is not the whole story—it isn't even the most important part of the story. Unless the response is expressed in plus or minus so many db from the lowest to the highest frequency covered, it is meaningless. Other factors such as transient response, damping, dispersion, etc., in the final analysis will prove to be far more important to your ear in terms of listening fatigue over a long period.

## Tape Spillover

My tape recorder is a dual track type. As long as I use only one track for my recordings everything is fine. However, when both tracks are used, the sound seems to spill over from one track to the other. What is causing this?

Clude Stanton, South Orange, N. J. The probable cause of your difficulty is vertical misalignment of the tape heads. If the gap in the head isn't properly positioned with respect to the tape traveling over it, a portion of the other channel will either be overlappingly recorded and/or played back. A few recorders (usually those without pressure pads) show the same symptoms if the tape guides are improperly positioned. In either case, there is an easy way to eliminate the fault. First record one track of a blank tape; then play back the blank side and vertically adjust the playback head or guides for minimum pickup. Erase the tape or use a fresh portion of it and repeat the process.

## new ways to keep food fresh . . .

# Radiation Does The Trick

Harold McKay and Leo G. Sands


ROZEN foods and your deep freezer might very well become obsolete in two or three years. Research now being conducted at Walnut Creek and Palo Alto, Calif., is developing a food preservation system that will let you pick out your favorite cut of steak at your neighborhood supermarket from an unrefrigerated display counter. You will be able to buy fresh, unfrozen berries out of season. Canned soups will have that freshly made flavor, and dairies will be able to pasteurize milk right in the bottle or can.

Strong doses of energy generated through electronics already cooks meat in minutes and pops corn in the bag before your eyes in less than ten seconds. Now, much stronger electron beams irradiate foods so that they can be stored without refrigeration and without changing their natural flavor.

Ever since the aborigine hung strips of animal flesh to dry, man has been trying to preserve today's food supply for tomor-

Accelerator sends 10,000,000 electron volts into food, which does not become radioactive.

Lemons on conveyor to accelerator will receive dose of radiation to keep them fresh.





February, 1959

row's use. The American Indian had his pemmican; the Civil War soldier feasted on dried "meat biscuit"; and World War II soldiers ate "C" rations.

Foodstuffs decompose because of three factors—bacteria, enzymes and oxidation. Preservation of foods has been directed at removing one or more of these causes through salting, drying, smoking, banishing air and adding antiseptic chemicals. To this list must now be added radiation.


The idea of using radiation for preserving food is not new, but progress in atomic energy research has accelerated ideas that could be made practicable only with inexpensively obtainable radioactivity. The by-products of atomic bomb research promised a supply of cheap radioactive materials, but oddly enough, it was not cheap radioactive substances which made irradiation of

food possible. The instruments developed to study the general nature of the atom proved to be the answer.

By-products of atomic research are inexpensive enough. Some, in fact, must be buried because they are unwanted. However, because of special handling precautions, it is more expensive to transport these products to where they can be used than it is to generate radioactive rays electronically on the spot. A machine which generates radioactivity by accelerating electron particles has the added advantage of being able to be turned off when not in use, thereby presenting no hazard. A continuously radioactive substance, on the other hand, is always dangerous.

The machine used for irradiation of food is the linear accelerator, consisting of a klystron vacuum tube coupled to a wave guide. The klystron, which

In electron food processing plant, operators are shielded from radiation hazards by concrete.



Food may be sterilized right in the can through radiation, thereby preserving the flavor.



Console for ARCO accelerator permits operator to control irradiation from safe distance.



made modern radar possible, emits electrons. These are speeded to very high velocities, then released through a metal "window" at the end of the accelerating tube. Magnets focus the electrons into a beam which then can be used to irradiate food.

The already packaged food is fed into the powerful electron beam by a conveyor system. The beam is directed downward into the package. Some reflection of the rays occur, but the food itself does not become radioactive, because the dosage is not strong enough to be absorbed by the food; just strong enough to kill the bacteria. However, the reflected rays can be highly dangerous to humans. The amount of radiation required to adequately process food may be in the order of four- to fivemillion rads (units of radiation). As little as 400 rads can be fatal to a human. Therefore, accelerators used for food processing are being installed underground, surrounded by thick concrete walls, and furnished with a conveyor system which can be loaded and unloaded at a safe distance from the radiation source.

The linear accelerator used for this purpose is actually small compared to the huge atom smashers called synchrotrons and bevatrons. Originally designed only for governmental atomic research, this instrument is now a commercially manufactured product. For instance, a California wire manufacturer runs insulated wire from a huge spool through a particle accelerator. After irradiation, the wire is respooled and sold for a much higher price. By subjecting the wire's plastic insulation to irradiation, the plastic undergoes a chemical change which improves its insulating characteristics in high temperatures.

When foods are subjected to radiation, cooking or freezing for preservation is not necessary as all three methods accomplish about the same thing, the hindrance of bacterial growth on the food. Irradiation does not supply complete protection against spoilage. It stops only one of the three causes of spoilage—the action of bacteria.

Bacteria is perhaps the major cause [Continued on page 110]

# A Metronome

By Harvey Pollack

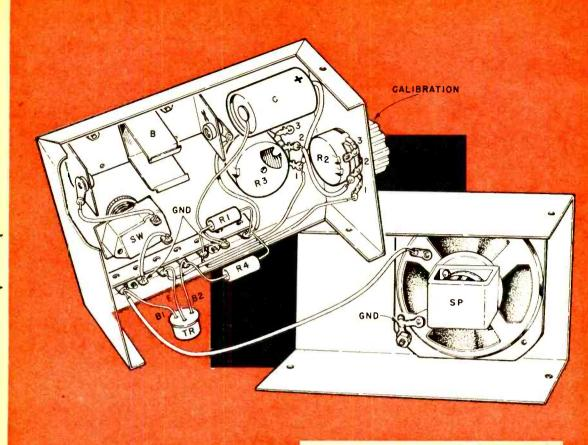
A helpful instrument for music students, this unit provides a range of clear, accurately-timed beats.

IF YOU play a musical instrument you will be interested in building and using this electronic metronome or, if you are not a musician yourself, it makes a wonderful gift for some talented relative or friend.

Look over these features and you will see why we are so enthusiastic about this new metronome. Its stability is so good that, after running for over two hours, its count rate did not change by more than 0.7%. The output from the little speaker is really loud enough to be heard over the tones of any musical instrument. Also it is more compact than any similar instrument previously described. Since it is battery operated it needs no line cord or AC receptacle for plugging in, yet the average current drain is only 5 milliamps during operation. This assures long battery life. Perhaps most important of all, it is so simple and foolproof that it can be completely assembled and calibrated in a single evening. The total cost is only a fraction of the price of commercial electronic or mechanical metronomes.

The metronome, requiring no AC line cord, is battery operated. The knob atop the case is for calibration. Front panel knob selects the beat rate.






Above, only one wire goes to speaker. Metal case serves as ground connection.

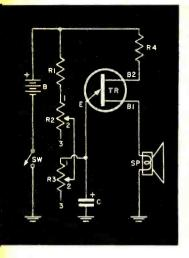
A miniature 21/4" speaker is used with this case to avoid obstructing other parts.


A piece of perforated board mounted on the rear panel (upright) protects speaker cone.





February, 1959





R2 is calibration control. R3 adjusts beats per minute.

Rear cover removed. Placement of wires isn't critical.

Terminal strip with R4 (upper resistor), R3, and TR.

Although the illustrations tell a rather complete story of parts layout and assembly here are a few suggestions A terminal regarding construction. strip having a minimum of five ungrounded lugs is used as the support for all of the small parts-R1, R4, and the unijunction transistor (TR). The terminal strip may be wired before mounting in the case with six-inch color coded leads brought out for later connections in the circuit. Leave the transistor leads at least one inch in length and, when soldering them to the lugs, grip the lead with a pair of long-nose pliers near where the joint is to be. This soldering method conducts heat away from the transistor and prevents damaging it by allowing the lead to pass its heat into the pliers.

Ground connections shown in the diagram are made directly to the metal case. Thus, only one wire lead is required from one half of the case to the other where the speaker is located. The second speaker connection is made directly to the minibox. It is important, of course, to observe polarities when installing both the electrolytic capacitor (C) and the battery (B). If you want your metronome beat speed to increase as the timing control is rotated clockwise, you must use the potentiometer lugs indicated in the wiring guide. Note that lug No. 3 is not used on either

the calibration or timing potentiometer.

Commercial metronomes have a range of 40 to 208 beats per minute. The electronic model has a slightly extended range (26 to 210 beats per minute) to permit its use as a slow-speed counter in the darkroom as well as a metronome. If you would like to reduce its range to the commercial scale, merely use a 75K linear carbon potentiometer in place of the 100K type shown as R3 in the drawing.

The calibration procedure is easy and straightforward. The calibration potentiometer has no appreciable effect on the beat rate at the low end of the range, hence all calibration is performed at the high end. Merely rotate R3 fully clockwise, and using a kitchen clock or wristwatch with a sweep second hand, adjust

[Continued on page 107]

#### PARTS LIST

-20 mfd electrolytic, 150 volt R1—10,000 ohm ½ w R2—10,000 ohm potentiometer, linear taper

R3—100 000 ohm potentiometer, linear taper

-1000 ohm ½ w -30 volt miniature battery (Burgess U-20 or

equiv.)
SW—SPST toggle switch
SP—Miniature 21/4" speaker with 3.2 ohm voice coil
(Lafayette SK-65)

TR-Uniquetien Transistor GE 2N489

Case-51/,"x3"x21/g" aluminum (Bud CU2106)

Misc. Battery holder, 7-lug terminal strip (2 lugs grounded), knobs

# Antarctic Trailblazer

Deep, uncharted crevasses in trackless snow might have blocked exploration except for this detector.

MOST terrifying hazard of all in the ice-covered area surrounding the South Pole is the unknown. What may look like solid footing from a few feet away or from the safety of a hovering helicopter in reality may be a thin bridge of ice or snow across a deep crevasse just waiting to swallow both man and machine. Navymen and IGY scientists now avoid these snow-hidden chasms with a crevasse detector designed to find safe trails. On the standard, snow-creeping "weasel" are mounted spars which support several pan-like electrodes. The electrode sleds move up and down independently as the boom array sweeps over irregular snow surfaces. An alternating current is imparted to the ice by two transmitting electrodes, producing a three dimensional current density pattern in the surrounding ice. An AC meter is connected between the two other electrodes, detecting current change in the volume of ice. When passing over the air space of a bridged crevasse, the voltage changes, actuating an alarm box and graph readout in the weasel's cab. When a crevasse is encountered, the signal rises from background of .1 milliampere to .6 or .8—a clear indication of nearby danger.



# The ABC's of Electronics-8

By Donald Hoefler

Our series continues with alternating current and how it is affected by inductance and capacitance.

WE have already noted that the flow of current through a DC circuit is limited by the amount of ohmic resistance in the circuit. This resistance is determined by the nature of the path through which the current flows. If it is copper wire, the resistance is relatively low and the current high. But if it is a carbon resistor, the resistance will be much higher and thus the current will be reduced.

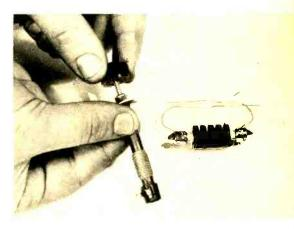
In AC circuits the behavior of pure resistance is the same as with DC, but in addition there are other effects that retard current. One is *reactance*. There are two types; inductive and capacitive.

Unlike resistance, which is determined mostly by the physical composition of the conductor, reactance is determined by the changing magnetic field of AC. Inductive reactance is due to a property of coiled conductors called *inductance*. This in turn results from the fact that every current-carrying conductor has a magnetic field surrounding it.

You can prove this by the simple experiment shown in the compass illustration. This is Oersted's famous discovery made in 1819 when he was trying to prove to a group of students that electro-magnetism did *not* exist. He proved himself wrong, for when current flows from the dry cell through the wire, the compass needle will immediately swing around at right angles to the



Straight wire leaves AC unaffected. Coil it and current is reduced by resulting magnetic field.



A variable inductor being tuned, and a fixed RF choke used for blocking high frequencies.

wire. When the polarity of the current is reversed, the needle will swing to right angles in the opposite direction.

While this is an interesting phenomenon with DC, it assumes much more importance with AC. Since the current is constantly changing in both intensity and direction, the magnetic field around the wire will similarly expand and contract. In a straight wire this is not particularly noteworthy, but when that wire is twisted into a coil, both the inductance and reactance increase tremendously.

The magnetic field is regarded as consisting of "lines of force." As they expand and contract around the coil they intersect the turns of wire in it. When the lines of force "cut" through these conductors, they induce a voltage in them. This induced voltage is a "back emf," or voltage, because it is always opposite in polarity to the applied voltage. Hence the induced voltage bucks the applied voltage and thus reduces it. Since the current flow is proportional to the voltage which drives it, the current will be less when the inductance is introduced into the circuit. This then is a new kind of voltage drop. Instead of being wasted in heat, it is actually a second opposing voltage which subtracts from the source voltage.

The inductance of an air-core coil is determined by the number of turns as well as the overall size and shape. If the turns are wound around an iron core, the inductance will increase many times, depending upon the permeability of the core material. The permeability of air is taken as 1, while the permeability of core materials may be many thousands of times greater. It is therefore a simple matter to increase the inductance of a coil many times simply by providing it with a high-permeability core.

The unit of inductance is the *henry*, defined as the inductance of any circuit in which a current changing at the rate of one ampere per second will induce an emf of one volt. The symbol for inductance is the letter L. The values of L encountered in electronic work vary from a few microhenries (millionths) up to perhaps 50 henries.

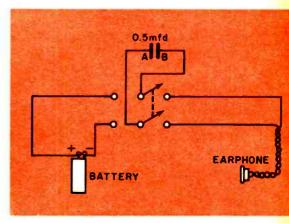
The unit of inductive reactance is the ohm just as in the case of resistance. Its symbol is X<sub>I</sub> and is determined by the inductance and the frequency of the current flowing through it, using this simple formula:

X<sub>L</sub>=6.28 x F x L
where X<sub>L</sub>=inductive reactance
in ohms.
F=frequency in cycles
per second
L=inductance in henries

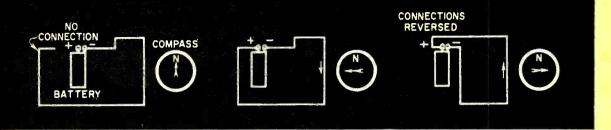
As an example of the application of this formula, suppose we have an RF choke coil rated at 8.2 microhenries and designed to operate at 79 megacycles. To find its reactance we must first con-



Opening a capacitor shows two plates (metal foil) separated by dielectric (wax paper).



As described in text, this set-up demonstrates apparent flow of current through a capacitor.



A flow of current produces a magnetic field that attracts or repels the point of the compass.

vert both the inductance and the frequency to the correct units, henries and cycles. Then:

$$X_L = 6.28 \times 79,000,000 \times 0.0000082$$
  
= 4,068 ohms

This formula can also be used to find some other unknown. Suppose, for example, your junk box turns up an audio choke rated at 8 millihenries and 75 ohms. At what frequency is it intended to operate?

$$75=6.28 \times F \times 0.008$$

$$F=\frac{75}{6.28 \times 0.008}$$
=1.493 cps

Still another reactive device often found in electronic circuits is the capacitor. This is usually an arrangement of two or more metallic plates, separated from one another by air or some other insulating material known as a dielectric.

When a DC voltage source is connected across the capacitor, electrons will be drawn away from one set of plates toward the positive battery terminal, and they will simultaneously be forced out of the negative terminal and into the opposite set of plates. This action will continue until the capacitor is fully charged. The amount of charge it can take is determined by the number, area, and spacing of its plates contributing to its capacitance.

Since there is no such thing as the perfect insulator there will be some leakage through the dielectric as the excess electrons try to get back to the opposite plates and fill up the deficiency. But for the most part the capacitor will remain charged until an external return path is

provided for the conduction of electrons.

This can be proved by the experiment illustrated with a single dry cell, an earphone, a 0.5 microfarad condenser and a double-pole double-throw switch. When the switch is thrown to the left, electrons from the negative battery terminal will pile up on plate A of the condenser while electrons from plate B will drain into the positive terminal of the cell. When the switch is thrown to the right, the charge will be equalized as the excess electrons on plate A will rush through the headphone circuit and back to plate B. At the same time, a distinct click will be heard in the phone, proving the momentary current flow.

The unit of capacitance is the farad, which a capacitor would have if its voltage were raised one volt by a current of one ampere for one second. Such a capacitor, however, would be physically huge so this unit is almost never encountered in practice. Electronic circuits use capacitors rated in microfarads, or even micromicrofarads.

Current doesn't actually flow through the capacitor but goes around the circuit, back and forth between the plates. Since the alternating current is impeded, depending on frequency, by this continuous charging and discharging there is a capacitive reactance to AC, while DC is blocked altogether. This is one important application, to block out DC from a circuit where it isn't wanted, while permitting AC to pass.

The formula for capacitive reactance is different from the one for the inductive type. Note that as the frequency is raised, it passes through the capacitor with less opposition.

[Continued on page 106]



February, 1959

# Those Amazing Masers!

<mark>By </mark>Harold S. Renne

Revolutionary new devices amplify almost negligible signals, reduce effects of noise.

THERE'S a revolution going on in electronic amplification. New, radically different types of amplifiers are being designed and constructed—so new and so different that if you saw one chances are you wouldn't recognize it as an amplifier. Yet modifications of these units may someday soon find their way into your home radio, TV and hi-fi sets—and make them play better than ever before. At present, however, these amplifiers have been limited in design for work with very weak, extremely high frequency microwave signals.

Noise is the arch-enemy of microwave receivers. It can completely obliterate a radar image, blank out a communications channel at a crucial moment, and make reception a general nightmare. We are talking about the noise generated within a microwave receiver itself—thermal noise, tube noise, etc., which can markedly limit receiver sensitivity. Design engineers are working hard in an effort to eliminate or minimize this noise, and thereby permit the receiver to utilize weaker and weaker signals. In radio astronomy, radar, and space communications, reduction in noise is a vital factor for success.

Bell Labs





SE Research Lab

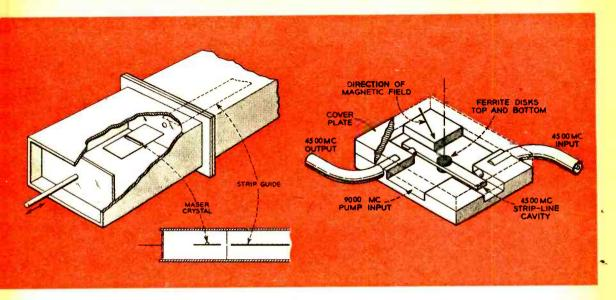
Above, the theory of maser operation is studied with complex equipment which includes magnetic resonance spectrometer, waveguides, cavities.

Let, a traveling wave type of paremetric amplifier is assembled for tests. This amplifies microwaves via variations in circuit reactance.

At right, cryostat containing liquid helium is adjusted. Similar apparatus beeps temperatures near absolute zero, a necessity for maser operation.



Bell Labs




Recent break-throughs in research on solid materials such as germanium, silicon, ferrites, etc., have provided new tools which have resulted in the design of new microwave amplifiers as revolutionary in concept as the transistor. These amplifiers minimize noise. No vacuum tubes or electron beams are employed—instead most of them rely on semiconductors, the stuff that makes transistors tick. Since some of the active materials used are not, strictly speaking, semiconductors, the general term solid-state is used to identify them.

The two new major types of solidstate amplifiers, "masers" and "parametric amplifiers," somewhat resemble each other in end result, but are quite different in the way they achieve it.

"Maser" stands for "microwave amplification by stimulated emission of radiation." In simpler language, the atoms in a chunk of enclosed solid-state material are forced into an excited state by a magnetic field and microwave radiation. When an incoming microwave radio signal strikes them they calm down somewhat. In the process of dropping to a lower energy level they emit radiation of the same frequency as the incoming signal. This adds to the incoming signal, producing amplification.

Not all solid-state materials behave this way. The element gadolinium does. For use, it is formed into a crystal network of separate atoms by mixing about ½% of gadolinium with a compound called lanthanum ethyl sulfate. To achieve the active condition, the crystals are placed in a magnetic field which sorts out and aligns the individual electron spins. These electron spins have a certain amount of energy associated with them. Strangely, it has been discovered that this energy can exist only in certain distinct levels, or steps.

Most electrons normally exist in the lowest of three energy levels, where their energy is at a minimum. However, because of stray radiation, thermal effects, etc., some electrons move up to the second energy level, some even to the third or higher. We will limit our attention to the first three levels, as has been done in the three-level maser. The magnetic field is adjusted so that the energy difference between the first and second levels is equal to the energy of the microwave frequency which we want to amplify-called the signal frequency. The incoming energy of this frequency causes shifting of electrons between first and second levels. If the electrons move from the first to the second level, energy is absorbed and the signal is likely to be lost. If the shift is from the higher to the lower energy level, energy is radiated. Normally. there are many more electrons in the first level than in the second, and there



Far left, we see how maser crystal is positioned in a cavity, part of a waveguide circult. It oscillates at microwave frequencies.

Center is diagram of experimental ferrite amplifier at Bell Labs. Cavity basically takes signal, adds to it with pump, then sends it out.

Completely assembled, microwave cavity resembles plumbing. Hollow tubes make efficient carriers of extremely high frequency signals.

would therefore be more absorption than radiation.

Our problem then is to produce a condition reversing this normal state of affairs, resulting in more radiation than absorption, thereby amplifying the signal frequency. This is accomplished by radiating the active material with a locally generated microwave frequency known as the "pump" frequency. This rump then becomes the source of power for the amplifier, much like the DC plate supply in a vacuum tube amplifier. The frequency of this pump is adjusted so that its energy is equivalent to the energy difference between the first level and the third level which is, of course, higher than the second.

To get the spin energies to drop from level 3 to level 2, an impurity is added to the maser material. The energy produced by this drop is then absorbed as heat.

We now have more atoms in energy level 2 than in level 1. Incoming radiation will stimulate transitions between 1 and 2, and since 2 is now more densely populated than 1, the net effect will be amplification of this incoming signal frequency.

One condition that must be satisfied for proper operation is that the material must be kept at temperatures near absolute zero, —459.6° F. This is generally [Continued on page 92]



Portable maser at GE labs is checked with an oscilloscope. Equipment still remains bulky.

Semiconductor diode (in right hand) is mounted in unit which tests amplifying properties.

Bell Labs



February, 1959

## EI assembles

# A VTVM Kit

The Paco V-70 is a sensitive instrument that will measure a wide range of voltage and resistance.

WHY a vacuum tube voltmeter? The perfect test instrument is one that does not change the operation of the circuit you are testing, but simply measures it. The VTVM is a good step in this direction due to its high sensitivity. Less expensive types will drop the circuit voltage somewhat and give inaccurate readings though they are excellent for many types of non-critical testing. They have the advantage of not requiring an AC outlet and are portable. The VTVM, however, is essential for checking out oscillators, automatic volume control (AVC), tube grids, and other high impedance circuits.


Another advantage of the VTVM is its meter protection feature. Though excessive voltages are applied, the vacuum tube will "saturate" and not pass sufficient current to burn out the fragile

meter movement.

The Paco V-70 VTVM incorporates these advantages. Its input resistance is 11 megohms, a fairly standard figure for most VTVM's. The operation of this unit centers around a 12AU7 tube acting as a "bridge." Your test voltage upsets the balance of this bridge and causes the meter to indicate. Note the knob labelled "Zero Adjust." It permits you to bring the needle back to zero in case of changes in line volt
[Continued on page 108]







All the parts supplied with the kit are first spread out and checked against the parts list in the manual.

To avoid the need of working in a crowded corner of the chassis, this range switch is wired first.

Underside view of chassis prior to wiring. Two tube sockets are along bottom. Note the 4 calibration pots.


Electronics Illustrated

The nine scales on the meter face indicate measurements of AC and DC volts, decibels, and ohms. The probe will connect to INPUT. Ground plugs in, below it.



In this top view the chassis is seen bolted to the front panel. Power transformer and battery are along top. Underchassis is now completed by adding the two function switches (left and center control panel knobs).

A resistor is wired to the thumb switch that fits into the body of the probe. This selects AC-ohms or DC.




Water from Arizona's Canyon Lake pours through spillway gates of remotely controlled Mormon Flat Dam toward what was once a desert miles downstream.

## new fields for electronics

# Desert Into Oasis

By Henry F. Unger
Unique dam in Arizona mountains has irrigation and power regulated by electronic remote controls.

Aerial photo shows rugged terrain surrounding Mormon Flat Dam. One man operates dam from 31 miles down road, right. Canyon Lake is behind dam.



In a small switching station at Mesa, Ariz., a man pushes a button and starts a chain of events that literally turns desert into oasis. Some 31 miles up the Salt River from that small building, nestled in a range of rugged mountains, huge Mormon Flat Dam arouses from its slumber. In response to the operator's touch, the dam's turbine valve slowly opens. Four minutes later a light flashes on the board downstream and the operator knows the valve is fully open.

A few more buttons are pushed to actuate water gates and load limit controls. Less than three minutes later the 11,000 kilowatt capacity Mormon Flat Dam is an operating part of the team of dams called the Salt River Project.

These huge dams have more of a mission than simply generating hydroelectric power for the vast Southwest. Water is scarce in this normally desert area. But thanks to the ability of these dams to store and properly distribute

irrigation water, one of the greatest reclamation projects in the country is well underway.

Mormon Flat Dam is unique in the string of four project dams which irrigate about 240,000 acres. Backing up Canyon Lake with its vast reservoir, Mormon Flat is the only dam operated by remote controlled electronic switching. Located 51 miles from Phoenix. Mormon Flat was recently singled out for the automatic and remote control conversion in an effort by project officials to reduce personnel at the remote dam and cut down operating expenses. In doing this, the officials placed deep faith in electronics to manipulate the huge, isolated dam from a closer-toheadquarters location.

Only one operator handles the dam, which is linked with two dams up-river (Roosevelt and Horse Mesa) and one dam below (Stewart Mountain) to funnel irrigation water into 1,400 miles of

[Continued on page 113]

Carrier cabinets behind control station switchboard feature relays, alarms and circuits to operate the dam. Small, simple control panel can govern huge water gates on the distant dam to meet irrigation schedules. Mesa switching station is surrounded by power lines. Remote control equipment is housed in this low building.








February, 1959

#### El Picturescope






First came pocket tape recorders and now, from Britain, comes this pocket battery operated record player. It handles 12" LPs or 45 rpm records and adjustments are automatically governed by size of record. A 4-ohm speaker is built right into 4-by-8 inch package, which will sell for about \$49 in U. S.





Do-it-yourself hypnotism is possible with this device called a "brain wave synchronizer" by its inventor, Sydney Schneider, of Skokie, III. He claims it will hypnotize half of those who gaze at flickering light and gives others feeling of tranquility.

The lieutement in the picture is 6'2" tall and is holding a 3,000 word message typed by a new Army teleprinter in one minute flat! Printer is 50 times faster than conventional teletypes. It has no keys in ordinary sense, but rather shoots beams from electrode "guns" at paper. Beams correspond to printed letters and numbers.



Patients in hospitals may now see and talk with youngsters not permitted beyond lobby thanks to Minneapolis-Honeywell's bedside control center's closed-circuit TV feature. Tuner-speaker may be placed under pillow. Other controls change room temperature, drapes, lights, bed adjustments.





## 2 New Stereo Speakers


You can use your present speaker with either of these to get stereo hi-fi—with no "hole" in the middle.

THIS special report concerns two new stereo speaker systems which are as ingenious in concept as the Electro-Voice "Stereon" and Jensen "Director" described in the November Electronics Illustrated stereo survey. These new entries are the Stephens "Stereodot" and University "Stereoflex Add-on" systems.

Like the "stereon" these two systems are "wooferless"; that is, they themselves do not contain a low frequency speaker, but make use of the woofer from any speaker system already in the room.

The "Stereodot" not only is "wooferless," but is also a three channel stereo speaker system. It consists of a pair of eight inch, free-suspension speakers in small cabinets ("Dots") each of which reproduces one channel of stereo music; the existing speaker carries the third channel. The two "Dots" make no attempt to reproduce any frequency below 600 cycles per second. Lower frequencies are carried by the woofer of the main or wide range system.


In order to appreciate how the system works, a bit of explana-



Above, closeup of two Stephens' Stereodot speakers flank the mixer and master level control unit for the novel stereo speaker system.

tion of "Sum and Difference" stereo is in order. Most of the sounds from the various musical instruments in an orchestra arrive at a microphone about the same time. At this point they are "in phase" and add together to form a Sum signal containing most of the musical content. At any other point the various sounds do not arrive in phase. For example, at the right side of the orchestra the sounds from the instruments on the right arrive before those from the left side, which are played at the same instant. These "out of phase" sounds form a Difference signal which is essentially the key to directionality. Thus, in the home, if a centrally positioned speaker reproduced only the Sum signals and two side speakers reproduced the Difference signals we would have realistic stereo.

The "Stereodot" system, in effect, connects two channel stereo signals into Sum and Difference signals and feeds the latter to the two "Dots." Within the Stereodot network, part of the output from two amplifiers or two channels of a stereo amplifier are fed to a mixer where all in-phase signals are combined and then fed to the center speaker. Most in-phase or Sum signals are low fre-



Here is a rear view of the stereo mixer and level control box showing connection points for various components of high fidelity rig.

quency or bass orchestral instruments.

The outputs of the two amplifiers are also connected to the two "Dots." These do not reproduce the in-phase low frequencies, only the high and upper middle frequencies (above 600 cycles), most of which are out of phase.

The level control of the "Stereodot" network is used to control the amount of "center" by adjusting the volume of


the center speaker.

The University system operates in a similar manner except that it was primarily designed for use with University dual voice coil woofers. The low frequency in-phase signals are mixed in the voice coils rather than in a mixer network. Choke coils are furnished to keep the high frequencies out of the woofer and are then fed to the two small "Stereoflex" speakers. University also makes a separate mixing network for those who wish to use the "Stereoflex" speakers with a woofer that does not have dual voice coils.

Both systems fill the "hole" that some listeners detect when listening to two channel stereo. Since they also make use of existing speaker systems and cost about \$50 each, they are certainly worth the serious attention of hi-fi listeners.

## All About Sho<mark>rt-</mark>Wave Listening-3

FROM your home listening post you can tune programs at all hours. How to tune, log and reply to stations was covered in the two previous issues of EI. Station power, time of day, the season and the sunspot cycle influence reception, for better or worse. Most SW stations are received in this country because their radio waves "skip" over long distances. Those frequencies within our broadcast band (1.6 mc and lower) will be difficult to pick up because their skip is usually under 1,000 miles. Tune carefully and note time, frequency and signal strength.



Listed on this and the following pages are the major locations in the world from which short wave broadcasts eminate. This list is not complete, no list ever can be. There are constant changes with regard to time of broadcasts and frequency. You may never hear some of the stations listed here, on the other hand, you may pick up some stations not listed, this is part of the excitement of short wave listening.

The times given are in GMT (Greenwich Mean Time). Subtract 5 hours if you are in the Eastern Zone, 6 hours if in the Central Zone, 7 hours if in the Mountain Zone and 8 hours if in the Pacific Zone. The frequencies are in megacycles.


COUNTRY	CITY	STATION	FREQUENCY	TIME (GMT)
Aden		Aden Broadcasting Service	7.17	1430-1500
Alghanistan	Kabul		18.64	1500-1630
			10.04	
Albania	Triana	Rodio Triana	6.9	2200-2230 0430-0530
Algeria	Algiers	Radio Algerie.	11,835	2000-2145
		Radio Andorra	5.978	2030-2230
		Radio Angola	9.765, 11.862	
•		Radio Clube de Benguela, CRóRF.	9.502	2300-2345 (Sat.) 1300-1700
Antigua		Radio Antigua	3.255	1000-1100
				(2100-2400
Argentina	Buenos Aires	LA	9.69	0400-0500
		Rodio Belgrano, VLA11, LRY1	9.76	0945-0415
Austrolio	Melbourne:	Rodio Australia	11.77	1215-1345
			11.81	1330 (Sun.)
Austria	Vienna	Osterreicher Rundfunk	7.245	0930-1030
		OEI20	6.0	2020
		CSA93	4.865	2230
		Bahrain Broadcasting Station.	0.61	1200-1430
echuanaland		2N8	8.23	0900-1000
				1500-1700
lelgian Congo	Leopoldville	Radio Congo Belge, OTM2	9.38	0500-0608
Selgium	Brussals	World's Foir Rodio	16 226	§1030-1100
J		THE PARTY OF THE P	15.335	2400-0100 (Mon.)
iermuda.	Howilton	Bermuda Broadcasting Corp.	9.655	2315-0100 (Sat.)
			1.235	1400-0800
		Radio Libertod, CP25	9.2	0104-0202
Prazil		Radio Cultura de Bahia	15.225	0225
	Porito Parito	Rodio Drago Mar R. Clube de Pernambuca, PRA8	4.775	0100
	Rio de Janeiro	Agencia Nacional, PSH.	6.01.5 10.22	0215 2215-2300
ritish Guiana		ZFY, Radio Demerara	5,981	
	griown	ZIT, ROUID DEMEIOR	6.035	0955-1017 0915
			9.44	2315-0245
ritish Handuras	Belize	BH8S	3.3	2400-0700
ritish Somaliland	Horgesia	Radio Somali, VQ6MI	7.126	0630-0700
				(0100-0130
lulgaria	Sofia	Sofia Calling	9.7	0400-0430
lurma	Rangoon		9.543	1500-1530
			7.117	1500-1515
Cambodio	Phnompenh	Radio Phnompenh	7.19	1200-1400
ameroon	Davala ,	Radio Dovala	9.27	2030-2230
anada		CKCX	15,190	0055-0145
		CHOL	11.720	0000
		CKNK	11.945	0255-0335
		CKIP.	9.585	
anary Islands	Los Palmas	Radio Atlantica, REM34	7.0	1300-1530
,		, delivery and the second seco	7.0	1900-2400
			9.49	1300-1530
anton Island		Rodio Station Kibs		2200-2400
		Radio Clube Mindelo, CR4AB	1.5	1100-2200 (TuesSui
			4.755	2030-2200
.,		Radio Ceylan	4.87	1600-1610
nue	Santiago	Rodio Nuevo Mundo, CE1174	11,755	2330
hina	Peking	Rodio Peking	17.745, 17.72,	0300-0330
			15.35, 15.118 (	
ook Island		Radiodifusora Nacional de Colombia, HJCA	4.955	2400-0500
		Rodio Raratanga	4.965	0400-0530
osto Rico	San Jose		6.037, 9.647	0400-0500
uba	Co	Radio Casino, TIQ.	5.952	0509-0600
vba	Camaguey		9.62	1800-0930
yprus			11.74	1800-1300
yprus	Nicosia		1.484	1730-1900
			1.086	0830-1900
zechoslovakia	Progue	Radio Progue	9.585, 6.170, 6.105, 6.055	0030-0100
			7.255, 9.55,	0300-0400
		Radio Prague	11,835	0200-0430
ahomey	Cotonou	Rodio Cotonau	4.9	2030
enmork	Lopenhogen	The Voice of Denmark, OZF	9.520	10200-0230

COUNTRY	CITY	STATION	FREQUENCY	TIME (GMT)
			( 170	2400-0105
Dominican Republic	San Cristobal	Voz de Fundocion, HIIR.	6.175	2230-2300
East Germany	Berlin.	Rodio DDR	9.730	2230-2300
Ecuador	Quita	Vaice of the Andes, HCJB	15.115, 11.915, 9.745	0200-0300
CCOOK		Radio Cotocochi	5.760	2400-0305
E E SUE		YSUA	6.188	0445
El Salvador	San Salvador	Rodio Addis Ababa	9.620, 15.080	1000-1100
Emiopia	Yasabasa	Faroe Radio	1.367	1830-1945
	Stonley.		3,958	2315-2400
Folkland Islands	c	Fiji Broadcasting Commission, VRH4	3.98	0630-2230
Fiji	H-lainhi	Finland Calling	17.800, 15.190	1200-1400
Formosa See "Yaiwan"	Helsinki			
THE RESERVE TO SERVE THE RESERVE TO SERVE THE RESERVE			9.492, 9.680, }	2255-0200
France	Paris	- * - **	11.845, 15.365	1730-1750
			17.85, 21.74 7.24	1400-1500
C 15 2 2 2 1 2 2 2 2 2 2 2 2 2 2 2 2 2 2				(0115-0200
French Equatorial Africa .	Brazzoville	Radio Brazzaville	11.970, 9.625	(0245-0300
Harris Market			11.970	0515-0530
			11.745, 5.97	2245-2255
French Guineo	Conakry	Radia Conakry	4.91	1830-1945
French Sonegal		Radia Mauritanie	6.045 11.895, }	2120 12230-2240
Republic For	Dokar	Radio Dakar	7.171, 5.96	(Tues, Thurs., Sat.)
CREEK STA			4.893, 1.304	0315-0325
French Sudge	Bamaka	Rodio Saudan	4.835	1900-2100
	Lome		5.038	1600-1630
THE COLUMN TWO SERVICES			5.98, 11.795,	0230-0500
Germany		The Voice of Germany	9.640	0415-0430
	Berlin	RIASNordwestdeutscher Rundfunk	6.005 6.075	0600-0700
を と	Munich	Bayerische Rundfunk	6.16	0600-0615
Ghano		Ghana Broadcosting System	4.915	2115-2215
		Radio Tarawa	6.05	1930-2100 (Fri.)
		Emissora de Goa	6.025	0930-1000
报告指 "第二人云"		North American Service	17.7	11500-1715
Great Britoin	London	North American Service	17.7, 15.31, }	1800-2100
MINESTED SUBJECT	London	General Overseas Service	9.008	2100-2215
IN THE REAL PROPERTY.			15.31, 11.93	2215-2315
OT NOT THE REAL PROPERTY.			11.93, 9.825	2315-0300 0945-1400
RATE CAS AVAILE			25.65 17.775, }	
Greece.	Athens	SVD2	15.345, 7.3	1730
Greenland	Anamaassalik	Rodio OZL	7.570	1400-1450
Guom	Agano	KUJ39	9.49	
March and Edition (1979)	Agana	Rodio Guam	0.61	1000-0400
Guatemale	Guatemalo City	TGNA	9.668, 5.952	0300-0445
Holfi	Cape Haitien	The Evongelistic Voice	15.39, 9.638	1300-1430
区区 经通知证 200			6.105	0100-0330
	Port-au-Prince	Radia Commerce, 4VC	9.482, 9.545	2200-2230 (Sun.)
	Port-ou-Prince	Radia Haiti, 4YHW	6.192	0230-0400 (Thurs.)
	Cape Haitien		9.625 5.75	1000-1100 (Sat.)
	Cayes	Lo Voix de Sud, 4VBS	6.075, 9.65,	
Hawail	Honolulu	Vaice of America	11.775	1900-0200
SECTION AND PROPERTY.	San Pedro	Radio Supaya, HRQ	6.125	0200
Honduras	Sulo			
1000 多。 1000 图 50	Tegucegalpa	HRN	5.875	1015 1045
Hong Kong		Radio Hony Kang	3.94	1315-1345 \0030-0100
Hungary	Budapest	Radio Budapest	11.910, 9.833	0400-0430
	Revkjavik	TFJ	12.175	1200-1315
				2000-2100
India	Bombay		11.95 17.72, 15.16	1 200 0030
	Delhi	All Índia Radio	17.83, 15.16,	
世界 经营销			11.71	0230
MET BENEFIT			15.25, 11.71,	1945-2045
			17.725, 15.17	- (1115
Indonesia	Djakarta	Vaice of Indonesia, YDF6	9.71	(1430
STATE OF THE STATE			4.91	1430-1530
Iran	Teheran	Radio Teheran	15.1	2015 2000-2030
A LIBERT OF			9.68 17.7	1830-2030
William Ton Ton			1.25	0100
			- 10	2040-2110
Iras	Baghdod	Radia Baghdad	7.18	
Iraq	Dublin	Radia Baghdad	1.25 9.008	1600-2230 2130-2220

COUNTRY	CITY	STATION	FREQUENCY	TIME (GMT)
Maria Control	On and			10015-0035
Italy			9.575, 6.01	0225-0245
	Rome	Radio Roma	9.57	0305-0325
talian Somaliland		Radio Mogadiscio.	4.978	1300-1500
vory Coast.	Abidjon	Radio Abidjan	4.94	2130-2230
amoica	Kingston	Voice of Jamaica	17.493	2145-2200
apon		JOA22	17.825	2300-2330
		JOB9	15,235	12300-2330
			13.233	0030-0050
		JOA4	11.705	10030-0050
		JOB24:	21.62	(0330-0400
ohnston Island.		Armed Forces Radia Service		0750-0820
ordon	Ramallah		1.25	0600-0800
oshmir			6.06	1130-1200
		Radio Kashmir.	3.277	1430-1730
		African Broadcasting Service	4.934	1500-1530
ivwait			5.0	1400-1700
The state of the s	· · · ·	Radio Lao	7.145	1330-1430
	Beirut		8.007	2110-2200
eeward Islands	Antigua	Radio Antigua	3.255	1400-1500
berig.	Monrovia	ELWA	9.65, 21.535	0100-0230
bye	Tripoli	Rodio Tripoli	1.052, 6.14	1700-2015
uxembourg	Luxembourg	Rodio Luxembourg	6.09	2300-0400
lacau		Emissara Vila Verde	1.005	1500-0800
Aadagascar.	Tananariya	Rodio Tanonariya		11930-2100
	ronunurive	Kodio Jananariya	7.155, 3.386	(0600-0900
Addeiro	Funchal	Radio Clube de Madeira	1.484	2100-0300
Aalaya.	Singapore	BBC Far Eastern Station	21.655	1600-1650
		ZHP3	7.2	1130-1143
Marionos Islands—See	Guam"		· · <del>-</del>	
Narshalf Islands	Eniwetok	WXLE	1.385	0600-0300
	Kwajelein	wxig	1.14	0600-0300
Corifius		Y3USE.	15.06, 15.09	0330-0415
lexico.	Mexico City	XEO	6.078	0300
	Chihuahua	Radio Universidad, XELULI	15.3	1800-2100
	Merido	XEQM	6.105	0300-0400
lidway Island		KMTH	0.9	0500-2200
lonaca.	Monte Corio		6.035	0530-0830
		3AM4	7.14	2205-2235
lorocco	Robat	Radia Sebaa-Aioun	5.968	0725-0830
ozambique	Lourenco Marques	Radio Clube of Mozambique	15.08	1930-2015
epol .	Kathmandv	Radio Nepol	7.1	1130-1250 (Wed.)
etherlands	Hilversum	Radio Netherlands	15.365, 11.95	2115-2145
			9.59, 11.95	0230-0310
	Milversum	The Hoppy Station	11.95, 9.159	0230-0400 (Sun.)
etherlands Antille	Oroniasted & Ar		6.025	0230-0300
	Oranjesida, Aruba	Radio Kelkboom.	1.435	2030-2230
ew Caledonia.	Diok	Radio Omroep Nieuw Guineo.	7.19	0900-1230
	Noumeo	Rodia Noumea	6.035	0800-0900
	Porl Moresby	VLT6	6.135	0900
ew Zealand	Wellington	Rodio New Zeoland, Z12	9.54	10930-1030
CONTRACTOR OF THE				0630-1045
COMMON SERVICE		Radio New Zealand, Zt7	6.08	10930-1030 10630-1045
STORY STORY		Radio New Zealand	11,78	0815-0845 (Sun.)
caragua.	Bluefields	Radio Atlantico	7.753}	
Company at the		Rodio Oriental, YNBX	7.675	0300-0400
igeria.	Koduno	Nigerian Broadcasting Corp.	3.326	0700
orth Bornes	Jesselton	Rodio Sobah	7.18	0300-0400
orth Korea	Pyongyang	Rodio Pyongyang	6.25	0500-0600
orth Vietnam	Honoi.	The Voice of Vietnom.	9.935	1330-1400
orthern Rhodesia.	lusako	Central Africa Broadcasting Station	3.914	1600-1700 (Thurs.)
orwey.	Oslo		15.175, 11.735,	
kiston			9.54	0200-0220
	Nordeni.	Radio Pakistan, APK	17.75, 15.335	0100
nomo	David	Circuito RPC, HOH7	9.685	0400-0504
raguay	Auncies	Voz del Baru, HOU31	6.045	0230-0300
U	Asuncion		6.025	1415-0700
rui e de la compansa	Limo.		5.98	0515-0600
ilippines	Manile	Radio Delcar, OAXIA	6.7	2400-0500
		The Call of the Orient.	11.855, 9.730	1400-1600
CAN DIVINE			17.805, 15.30,	0800-0915
ond.	Worsow	Podia Warraw	11.855, 9.730	
		Rodio Warsaw	17, 15.12	1100-1130
N 1877 - 1887			17.8, 15.12	1215-1315
			9.525, 6.025	10030-0130

Portugal	CITY	STATION		
Portugal			21 405 17 89	1315-1415
. 4.1094	Lisbon	Radio Lisbon	21.495, 17.88 9.636	0340-0400
			15.08	2100-0200
			3,975	2230-2400
Portuguese Guinea	BissauBissau	Emissora da Guine	1.59	
Puerto Rico		Guyama Broadcasting Co	7.17	0415
Reunion	St. Denis		11.937, 9.57	0300-0330
Rumonia	Bucharest	Bucharest Calling.	6.145, 11.83	0430-0500
Ryukyu Islands	Okinawa	VOA		0445-0730
Samoa	Apia	2AP	1.42	1230
Sao Tome		Radio Sao Tome	17.667	0400-0530
Sarowak		(*************************************	9.565 7.160, 4.95	0800-1430
			11.85	1100-1120
Saudi Arabia	Djeddoh		4.99	1115-1215
Seychelles	Make	Seychelles Broadcasting Service, ZCQ3		0645-0800
Sierra Leone		Freetown Calling	3.316	0100-0200
Salaman Islands	Honigra	VQO2	5.96	
Somaliland	Horgeisa	Radio Samali	7.126	1830-2115
Southern Rhodesia		Federal Broadcasting Service	9.505	1100-1110
		Korean Broadcast Service, HLKA	11.925	10800-0630 }1430-1500
South Korea			7.40	
South Vietnam		Radio Saigon	7.29	1330-1400
		The Vaice of Spain	9.36, 6.13	10515-0600; 0815-1100
Spain			9.59	0325
	Madrid	Radio Nacional Emissora, RNE	2.51	0340
	Volencia	Radio Alerta	6.95	2000-2100
		Emissora de Radiofusion Santa Isabel	7.16	2100-2300
Spanish Guineo		Rodio St. Vincent	3.305	
St. Vincent			6.2, 4.972	2100-2130
Sudon	Khartoum	PZC.	15.407, 4.752	0100-0130
Surinam	Paramoribo		15.406	0100-0105 (Mon.)
	a. 11.1-	Radio Sweden	17.64, 11.68	1315-1345
Sweden	Slockholm	Radio Sweden	9.62	0100-0130
			15.155	(0500-0530
				{1600-1615 {0130-0315
Switzerland	Berne	Switzerland Calling, HERS & HER4.	11.865, 9.535	0415-0500
JW1126Holld.		Switzerland Calling, HER3	6.165	0130-0315
		The Voice of France in the Pocific	6.135	0730-0745
Tahiti				10500-0530
Taiwan (Formosa)	Toipei	The Vaice of Free China	15.225, 11.815	(0630-0700
		BED67	15.345	1200-1300
Tanganyiko	Dar-Es-Salaam	Tanganyika Broadcasting Corp	1.25, 7.167	0015-0140
runganyiko	Jan 20 Gallanining		16 meter bands	
Tangier		Report from the U.S.A., VOA	19 meter bands	
Tolligion .			31 meter bands	2030-2300
		The Voice of Tangier, WTAN	9.418 7.126	1630-2300
		Radia Eurafrica	7.120	1000-1400
Thoiland	Bangkok	HSK9	6.085	1400-0200
Trinidad		Rodio Trinidad		1030-1230
Tunisio		Rodio Tunis	1.421	12315-2400
Turkey	Ankara	Radio Ankoro	9.515	2115-2145
			15.16	2100-2145
Harrida	Kompela	Uganda Broadcasting Service	5.026	2130-2215
Uganda			11.78	1550-1615
Union of South Africa.			25.8	1100-1800
United Arab Republic.	Caira	UABS	11.919	2030-2200
Ontred Arab Republic.	Damascus		15.165	1930-2030
United Nations	New York, U.S.A	***********	11.87, 17.83	0300-0400
Uruguay		Radio Sarandi, CXA71	9.515	0030-0230 (Tues. & Fri.)
U.S.A.		WRUL		
U.S.A	bosion		11.937, 11.89,	
		Budia Massaw	11.845, 11.825,	2300-0600
U.S.S.R	Moscow	Radio Moscow	11.805, 11.74, 11.7, 9.7, 9.665	
			17.865, 15.14	2300-0600
		Radio Tashkent	11.69	1230-1300
	Uzbec		0 444 11 485 )	
Votican City		Vatican Radia	15.12	2015-2030
		Radio Mil Cinquenta	_	
	Rorquisimeto	YYX5	9.505	0300
Venezuela			5.01	2230
		*************		/ name name
Venezuela				10100-0200
		Radio Sonaoh	5.985	1400-1500
Windward Islands	Sanaah		. 5.985 6.1	1400-1500 2215
Windward Islands	Sanaah			1400-1500

## New Look In Tubes





Military need for tough, small tubes has changed shapes from regular and miniature units (left) to subminiature and ceramic types (right).

In the face of a growing transistor market, tube manufacturers are going all-out to improve their products. Receiving tubes still out-perform transistors at high frequencies and power. The trend in tubes is toward smaller and smaller units—from miniature, to subminiature, to tiny ceramic triodes. New materials, such as special aluminums, carbons, leads, ceramics and glass are being incorporated into more reliable, longer-lasting designs. Where one tube previously performed one function, some of the newer designs stack "several tubes" in one casing for tube versatility. GE "service designed" features, such as tapered base pins, have been adapted to consumer tubes—at no extra cost to the consumer. New Westinghouse "match box" is ideal for printed circuit use, it hugs the board.

Sylvania's "stacked-tubes-in-glass" (here without glass envelope) feature all elements around one axis, ceramic spacers replace mica.


Westinghouse "match box" tube envelope has resulted in improved circuits. Tube stem is eliminated and all leads are in one plane.





## Stereo Amplifier Kit

The Arkay SPA-55 features two power amplifiers on single chassis, providing 30 watts per channel.



Above, rear of chassis. Power supply occupies center section. Along rear apron are Bias adjust (center control) and preamp power socket to the right. Photo at right shows all parts prior to assembly. First they are checked against parts list and then mounted on chassis.



THE SPA-55 is a basic amplifier. It must be used in conjunction with a stereophonic (or two separate) preamplifiers. The unit itself consists of two amplifiers with a common power supply, each amplifier capable of thirty watts of output. A third channel is available to fill the gap often heard in dual-channel stereo.

The kit is furnished with a prepunched and painted chassis and all necessary components. In preparing the material for assembly sort out all parts according to type and then remove the transformers from the boxes. While it is true that in the majority of cases the amplifier will be concealed, a professional appearance can only be achieved by professional techniques. Toward this end, cover the tops of the transformers with masking tape to avoid scratching the paint while the chassis is inverted on the table.

Take pains to follow the diagrams and instructions provided, which are clear and concise. A wise move would be to thoroughly study the manual and diagrams so you are familiar with them before starting the actual work. An important factor in the assembly of this kit is patience. Take care that all machine screws are tightened thoroughly, and the tube sockets are placed in the chassis with their keyways properly oriented.

When soldering, be sure that the solder has had sufficient time and heat to flow through the joint before removing the iron. Speaking of solder, the safest move would be the use of a standard core type of relatively small diameter. Under no conditions should you use an acid flux or even additional resin flux. The extra paste might interfere with a good electrical connection.

When the wiring is complete carefully recheck your work to insure that all steps have been taken and all joints are soldered. Inspect the chassis for loose bits of solder or wiring clippings which may cause trouble. When satisfied that the underside of the chassis is complete, put the bottom plate on and attach it with the sheet metal screws provided. Invert the chassis and install the tubes in their respective sockets, except the 5U4 rectifier.

Connect the AC line cord to a wall outlet. Without the 5U4, the filament power is applied without the high voltage going on. Check to see if the tubes light and if they do, remove the line cord from the outlet and plug in the 5U4. One objection to this kit is the lack of identifying labels on the input jacks and output terminal strips. It is inconvenient to pull out the large drawing each time the connections are changed. Decals or other type markings should be added.

Curved needlenose pliers aid in crimping lead to lug.

Underside view of completely wired 2-channel amplifier.

If all filaments light, then the rectifier is plugged in.







February, 1959

## How To Strip Wire

By Len Buckwalter

Associate Editor

One of the simplest operations in building a kit or project can be improved with these techniques.

A VARIETY of wire stripping aids are available to the home builder. They will not only help to speed up work but reduce the possibility of damage to the wire itself. The common practice of pulling the wire through a cutters will often result in uneven strands. In the case of solid wire, small notches inadvertently caused by the cutting jaws can contribute to early failure.

Perhaps the most unconventional means of removing the

1. The tough coating on enamel wire melts quickly and cleanly with this solvent. 2. With just one squeeze of the handle the Speedex both grips and strips the wire.



3A. The slider on this type permits fast adjustment to accommodate any wire size.

3B. The jaws will then cut through the insulation only as the wire is pulled out.

Electronics Illustrated

insulation from wire is shown in the first photo. Magnet wire, used extensively for winding coils, is coated with enamel. Since most coils call for wire ranging from thin No. 22 to hairlike No. 30, removing the enamel can be a tricky process. If it is scraped with a sharp knife or razor, bare copper is usually shaved off along with it. Then, as it is bent around a lug it often breaks.

The answer is a solvent. Dip the end of the wire in, wait about 10 seconds, and wipe it with a cloth. The result is a clean and shiny copper wire ready for soldering. The solvent is especially effective for Formvar insulation, a far tougher coating than enamel. Along with the other devices described here, the solvent is available at many parts

distributors and the mail order houses

One wire stripping technique not illustrated here is the "pushback" type. The insulation is designed so the tinned wire is exposed merely by pushing it back with the fingernails. It remains in this position without inching back. The convenience of this wire is slightly offset by its somewhat higher price per foot.

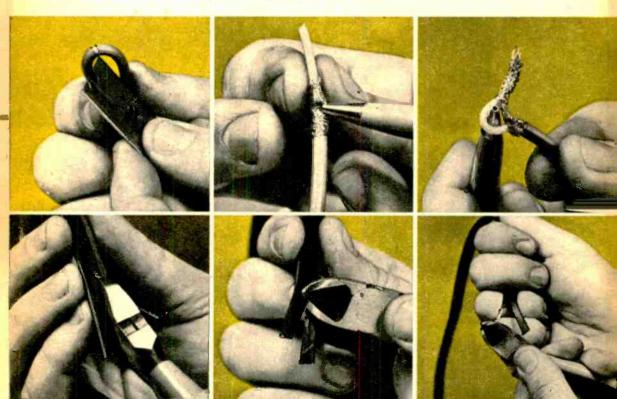
One of the most difficult wires to strip is the kind used in army surplus headphones. Many end up in either a nonstandard plug or just two wires. These leads consist of stranded enamel conductors, each of which is twisted with additional cotton insulation.

Each strand is unwound from the intertwining cotton so you end up with as

[Continued on page 106]

4A. Strip shielded cable this way. First remove plastic jacket carefully with razor. 4B. Push back the braid until it bulges. Gently work an opening in it as shown.

4C. Form a loop with the inner conductor and pull it out of the hole in braid.



5A. Strip TV twinlead with cutters. First cut an inch ap the center of the plastic.

58. Then make this crosscut being careful not to touch any of the copper strands.

5C. Pinch edge of plastic without cutting through and twist off. Bare wire remains.

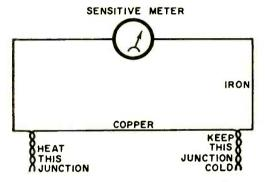
## The Electronic Brain

Have you any question on electronics? Send it in and the Electronic Brain will provide the answer.

#### Thermocouple and Solar Battery

What is the difference between a thermocouple and a solar battery? Is there any relationship between them at all?

Glen H. George, Littleton, Colorado



A thermocouple gives rise to a voltage when its temperature is changed. A solar battery produces voltage when the radiant energy falling on it is raised.

The only relationship between the two effects is that they both represent energy conversions due to changes that occur in their atomic or molecular structure.

Simple thermocouples can be made by forming junctions of twisted wires. A sensitive meter connected as shown will register a definite electric current when one junction is heated.

#### Crystal Set Interference

I have a crystal diode radio designed for the broadcast band but find that I can sometimes receive short-wave stations from foreign countries on it. Can you explain why this should happen?

John D. Miller New Kensington, Penna.

According to the schematic diagram that accompanied your question, you apparently have accidentally selected an antenna length which just resonates your coil to some of these powerful overseas short-wave stations. This is

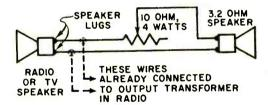
the equivalent of tuning the crystal radio to these frequencies.

A diode detector is characterized by very broad tuning. Coupled to an antenna accidentally chosen to resonate in a short-wave band your receiver behaves much like an unselective "funnel," catching any strong signal on either side of its central frequency. Such signals are detected and amplified just like the desired signal and appear simultaneously with it in the headphones.

#### Adding A Speaker

I have a 6-tube radio (RCA Model 66X2) to which I should like to add a 3-inch speaker (3.2 ohm voice coil, 2-watt rating). Can you give me instructions for this addition?

E. S. Wilkinson, Perth Amboy, N. J.

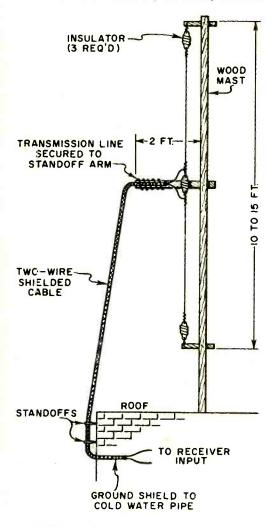


The radio you describe is already equipped with an 8 ohm voice coil speaker. In order to add a speaker with a 3.2 ohm voice coil and have both speakers provide approximately equal volume, it will be necessary to connect them as shown. The 10 ohm variable resistor should be a 4-watt wirewound type available at an electronics distributor. Merely solder the additional wires to the voice coil lugs on the speaker in the radio, insert the potentiometer in series using either end lug on the resistor and the center lug, and connect the 3-inch speaker as shown. Adjust the potentiometer for approximately equal speaker output and the radio volume control at higher setting.

#### Vertical Short-Wave Antenna

Circumstances prevent me from installing a horizontal antenna for short-wave reception on my roof. I have just purchased a new short-wave receiver and would like to know whether a vertical antenna would be satisfactory.

Charles P. Baurer, Toronto, Canada



Modern short-wave receivers are generally tunable from the broadcast band down to 56 mc. We shall start by assuming that this is the type you have.

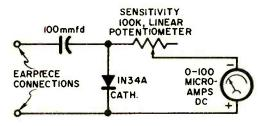
You should first examine your receiver specifications to determine whether or not the antenna input system is balanced to ground. Since most good receivers utilize this arrangement, we shall assume that your receiver

does, too. In that case, you will want a vertical doublet from ten to fifteen feet in length, located well away from metallic surfaces such as copper flashing and gutters, center-connected through a shielded two-conductor cable to your receiver. As the diagram indicates, a guyed wood mast would probably be the least expensive approach. Note that the transmission line should be led away from the antenna proper at right angles for a distance of at least two feet. This will prevent undesirable interaction between the line and the antenna.

#### Meter For Metal Locator

I have a metal locator having high impedance output that now feeds a crystal earpiece. Can you provide instructions for adding a meter to the locator for visual indications?

Guy Fischetti, Bronxville, N. Y.



Most metal locators that are designed to operate into an earpiece are of the beat-frequency type. That is, they contain two oscillators, one fixed in frequency and the other connected to the search coil of the locator. As metal is approached, the second oscillator frequency changes causing the beat note to rise or fall in pitch. The easiest way to add a meter indicator to equipment of this variety is shown in the drawing.

In use, the SENSITIVITY potentiometer is first adjusted so that the meter reads exactly half-scale when the search coil is isolated from metal. As the search coil is brought into the vicinity of a metallic mass, the meter needle will either dip downward or rise abruptly. The direction of movement will be determined by the tuning of the search coil oscillator; that is, whether the variable oscillator is initially higher or lower in frequency than the fixed oscillator.





Send for it . . . immediately!

Reveals how you can gain quicker success or turn your hobby into a well-paid career in . . .

**ELECTRONICS** 

TURN YOUR HOBBY INTO A HIGH-PAYING CAREER! Today thousands of electronics hobbyists have an opportunity to turn their hobbies into profits. It's the "Age of Electronics!" Trained men are in crucial demand! You may be "outside" the electronics industries now, working on a job you enjoy far less than experimenting, building, transmitting, receiving; working for less money than is being paid to electronics engineering technicians. But your "true love" is electronics. Why not awaken to your opportunities — now?

ELECTRONICS HAS GOOD PAYING JOBS FOR TRAINED MEN! — And only trained men can fill them. You can get your share, if you take time now to gain that indispensable technical knowledge.

Many of the men currently on the street are there for a reason. "As many as 8 out of 10 are deadwood," estimates the chief engineer of a medium-sized Philadelphia firm; the problem is to find the live ones.

#### - From ELECTRONICS MAGAZINE

If you're interested in an honest-to-goodness career in the vigorous young electronics industry, here's how you can step ahead of job-competition, move up to a better job, earn more money, AND BE SURE OF HOLDING YOUR TECHNICAL JOB, EVEN WHEN THE "DEADWOOD" IS BEING CLEANED OUT.

Sure you have some experience. But the fellows with only partial technical knowledge move slowly, or stand still while you — the man with advanced technical training — plunge ahead in the golden world of electronic opportunities.

BRAND NEW COURSE ADDED — AUTOMATION AND INDUSTRIAL ELECTRONICS ENGINEERING TECHNOLOGY A complete home study course covering all phases of automation with special emphasis on the theory, functioning, and applications of servomechanisms and computers. Also noteworthy are the lessons on machine control, instrumentation, data-processing, and telemetry.

FILL OUT AND MAIL POSTAGE FREE CARD FOR FREE BOOKLET...

Electronics Illustrated

Whether you're an amateur . . . a hobbyist . . . or already in electronics . . . let us show you how to have a bright career in ELECTRONICS—AUTOMATION—INSTRUMENTATION—INDUSTRIAL ELECTRONICS—AERONAUTICAL ELECTRONICS—GUIDED MISSILES—SERVOMECHANISMS—COMPUTERS—ASTRONAUTICS—TELEMETERING—COMMUNICATIONS—MANUFACTURING-TELEVISION—BROADCASTING

ACQUIRE NECESSARY TRAINING AT HOME — Use spare-time hobby hours for CREI Home Study as thousands of successful engineering technicians have done since 1927. Get concentrated training in minimum time, then step into a good job and enjoy good pay in the mushrooming electronics industry. CREI courses are being studied today on the DEW Line in the Arctic—in Alamagordo and in Munich—by electronics experts in guided missile development and by telemetering technicians on the missile ranges.

CREI TRAINS YOU IN MINIMUM TIME AT HOME — Thousands of men before you have benefited quickly from CREI Home Study training. Thousands of CREI graduates are now employed in industry here and abroad. Here is what one graduate has to say:

"In the time of less than two years, I have almost doubled my salary and have gone from wire-man to engineering assistant and now to junior engineer. I have CREI to thank."

> Frank A. Eckert, 22 Clover Lane Levittown, Pa.

CREI OFFERS RESIDENCE TRAINING at the same high technical level. Day and evening classes start at regular intervals. Qualified residence school graduates earn degree as "Associate in Applied Science." If you have had electronic education, or experience in electronics-and realize the need of a high-level technical knowledge to make good in the better electronic jobs - you can qualify for CREI home study training. (Electronic experience is not required for admission to CREI Residence School.) coupon if you prefer residence or home study information . . . or write, Capitol Radio Engineering Institute, Dept. 172-F, 3224 16th St., N.W., Washington 10, D. C. If eligible for training under the new G.I. Bill of Rights, check the coupon for full information.



## **ELECTRONICS**

CREI prepares you quickly for success. Electronic Engineering Technology, including Servomecnanisms; Computers: Radar; Automation; Aeronautical Electronies; Broadcasting; Communications and Manufacturing; and the Electronic prin-ciples associated with guided missiles, telemetering, astronautics and instrumentation. BENEFITS FELT RIGHT AWAY - Almost immediately, you feel the benefits of CREI training. Your employer, when informed of your step toward advancement (only at your request), is certain to take new interest in you and in your future. What you learn in CREI Home Study can start helping you do a better job almost from the first lesson. CREI HOME STUDY . . . QUICK WAY TO BOOST

YOUR EARNINGS—Since 1927, CREI has given thousands of ambitious young men the technical knowledge that leads to better jobs—better pay—greater security—promotions—better living for yourself and your family. CREI can help you, too—if you really want to be helped. CREI lessons are prepared by experts in easy-to-understand form. There is a course of instruction geared to the field in which you want to specialize. Study at your convenience, at your rate of speed.

INDUSTRY RECOGNIZES CREI TRAINING — CREI courses are prepared with an eye to the needs and demands of industry, so your CREI diploma can open many doors for you. Countless CREI graduates now enjoy important, good-paying positions with America's most important companies. Many famous organizations have arranged CREI group training for their personnel. To name a few: All American Cables and Radio, Inc.; Canadian Broadcasting Corporation; Columbia Broadcasting System; Gates Radio Company; Federal Electric Corp.; The Martin Company; Douglas Aircraft Co.; U. S. Information Agency (Voice of America); Canadair Limited; Trans-Canada Air Lines; United Air Lines. You can follow the choice of these great corporations with confidence.

PAYS FOR ITSELF QUICKLY — Your very first raise could repay your investment in CREI Training, and leave you a profit the very first year. Increases in pay thereafter are pure profit, and you'll be prepared for many more promotions and pay raises in the future.

#### Those Amazing Masers!

#### Continued from page 67

done by immersing the active elements in liquid helium. It may be possible to find materials for room temperature operation, but this has not been achieved as yet.

Another condition is that the maser active material must be placed in a microwave cavity, adjusted to match the pump and signal frequencies for optimum transfer of energy. A microwave cavity is usually a waveguide, which might resemble a round or rectangular

hollow pipe.

We have been talking about the "cavity" type of maser, whose bandwidth is somewhat limited because of the nature of cavities. To get around this bandwidth limitation, an entirely new type of configuration has been developed at Bell Telephone Laboratories. It is called a "traveling wave" maser, or TWM.

In the TWM, ruby is used as the active material. Ruby is aluminum oxide, or sapphire, to which a small amount of chromium has been added. Chromium provides the desired electron spins and the aluminum oxide is a diluting substance. Ruby in the TWM permits amplification in one direction only, so that a very stable, wideband amplifier results. An experimental TWM has been built with a bandwidth of 25 megacycles at a center frequency of 5900 mc and which can be tuned over a 350 mc range. The TWM can boost sensitivity of a microwave receiver 100 times over its vacuum tube counterpart.

Another type of maser worthy of mention is the gas maser. It was developed before the solid-state maser, and has an extremely narrow bandwidth. However, because of this narrow bandwidth, it makes an extremely stable oscillator. The gaseous maser utilizes the difference in electron spin energy between only two energy levels as opposed to the three-level solid-state maser. It is now being used as a primary frequency standard and for accurate clocks.

Parametric amplifiers, the second major new development in amplification, are so called because their basis of operation is the variation of a parameter or

circuit characteristic such as inductance (inductive reactance) or capacitance (capacitive reactance).

A microwave signal can be amplified by feeding it to a reactance which is being varied at roughly twice the signal

frequency.

Theoretically, a variable reactance amplifier would add no noise whatever to the signal frequency if a pure reactance were employed—that is, a reactance which had no resistance associated with it. In any practical device, however, some resistance is present, resulting in some noise. This noise can be reduced by careful design of the reactance element.

One approach has been to place a piece of ferrite material in a suitable waveguide structure and feed to it a pump frequency which causes its inductance to vary. This varying inductance can then be used to amplify the signal frequency.

Another approach is to use a variable capacitor semiconductor diode as the variable reactance element. This is a diode whose capacity varies as the volt-

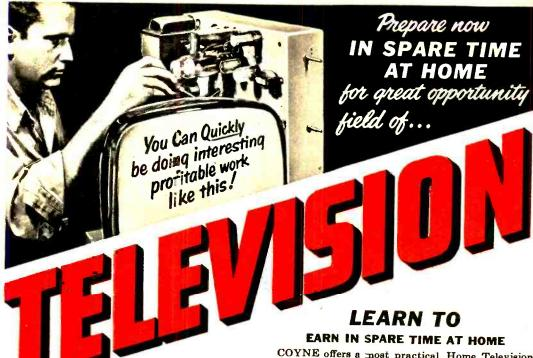
age across it is changed.

Again, the diode is placed in a suitable waveguide and fed with the pump frequency. This varies the capacitive reactance and permits amplification of the signal frequency. As with the maser, no DC power is required—the only power source is the pump frequency.

#### The Future

Both masers and parametric amplifiers have great potential in the future of electronics. The maser amplifier has the lowest noise but must be operated at a temperature near absolute zero. This means the setting up of a cryostat and a source of liquid helium. It also normally needs a magnetic field. Such a system will find its most logical use in large, fixed installations such as radio telescopes and space communications receivers. A ruby maser has already been used for radio astronomy, and a commercial ruby maser amplifier is on the market.

The variable capacitor parametric amplifier is not as low in noise as the maser, but neither does it require extremely low temperatures nor a strong magnetic field.



#### The future is YOURS in TELEVISION—RADIO—COLOR-TV!

A fabulous field—good pay—fascinating work—a presperous future! Good jobs or ind∋pendence in your own business!

#### Modern Training by Coyne RIGHT IN YOUR OWN HOME

Coyne brings you the first truly lower cost, MODERN—QUALITY Television Home Training; training designed to meet Coyne standards. Not an old Radio Course with Television "tacked on." Here is MODEF.N TELEVISION TRAINING including RADIO, UHF and COLOR TY. No previous experience needed. Personal guidance by Coyne Staff.

#### The Institution Behind this Training

Farsous for over a half century. COYNE occupies this entire building which is the new home of COYNE. COYNE'S modern resident training of mea for Television, Radia. Electronics and Electricity

has produced thousands of successful ora inates



B. W. COOKE, Jr., President

FOUNDED 1899

#### ELECTRICAL SCHOOL

CHARTERED AS AN EDUCATIONAL INSTITUTION NOT FOR PROFIT

1501 W. Congress Parkway, Chicago 7, Dept. 29-H8 MAIL COUPON NOW FOR DETAILS FREE

February, 1959

COYNE offers a most practical, Home Television Training. Easy to follow step-by-step instructions, fully illustrated with 2150 photos and diagrams. Practical Job Guides to show you how to do actual servicing jobs-make money early in course. Keep your present job while training.

## Low Cost-Easy Terms

We save you money because we don't send you-AND CHARGE FOR-a long list of parts or "put together kits," which you may not want or do not need. With Coyne Television Home Training you pay only for your training, no costly extras.

Let us show you that this is not only the newest, most up-to-the-minute Training in Television—but also it costs you much less than other leading home training courses. Send coupon today for details including Easy Payment Plan.

#### SEND COUPON OR WRITE TO ADDRESS BELOW

FOR FREE BOOK

and full details, including Easy Payment Plan. No obligation, no salesman

will call. **COYNE Television Home Training Division** COYN Dept. 29-H8-New Coyne Building 1501 W. Congress Parkway, Chicago 7, Illinois Send Free Book and details on Television Home Training. This does not obligate me in any way.

Name	
Address	
City	State

(It is understood no salesmen will call.)

#### A Wireless Intercom

#### Continued from page 45

quency receiver and requires one simple modification. It is the addition of ten turns of #24 enamel wire. Wind 10 turns (2 layers of 5 turns each) close wound, and adjacent to the large winding. See the wiring guide for its exact position. Do this before mounting the coil. Be certain to face the coil color dot in the correct direction so you solder to the right pin numbers.

Another feature of the wireless intercom is the squelch located on the rear of the chassis. It keeps the speaker silenced except when receiving signals from the other unit. Without the squelch you would hear the hash or other noise

on the AC line.

It is imperative that the B— ground and metal chassis ground be kept separated. In other words, make no wiring connections to the chassis except the two indicated. They are C14 and one end of the braid of the shielded phono cable. The chassis ground for the braid of the phono cable is not readily visible in the wiring guide. It connects to a ground lug fastened by one of the nuts and bolts that hold V1 socket in place. The other end of the phono cable goes to the switch (center conductor of shield). The shield at this end is insulated by tape.

After the first unit has been built and checked out for error, plug it into an outlet. Turn the volume control to maximum and the squelch to the side where a soft hum is heard in the speaker. Turn on a broadcast receiver and tune it to the lowest clear frequency, about 560 or 570 kc on the dial. Press the intercom switch to SEND and start turning the oscillator screw counter-clockwise until the radio picks up the signal. This should occur as the brass screw almost reaches the top of its travel. With the radio in another room have someone listen for your voice as you talk into the speaker. At this point the unit serves. if necessary, as a wireless baby sitter. Just strap the switch in the SEND posi-

The cost for the one unit should run approximately eighteen or nineteen dollars, less if you have some suitable

junkbox parts. The second chassis is identical to the first in every way.

The two units are adjusted in the following manner to get them on the same frequency. Turn one oscillator screw to its mid-position and talk. Tune the screw on the other one for maximum received volume. If an AC meter is available peak up the second unit to the first by placing the probe on the side of C11 that goes to the oscillator coil L. The ground lead of the meter goes to B— ground. The reading on the author's unit was a little under one volt (AC) when receiving a signal from the transmitting unit.

Adjust the squelch on one unit while someone talks in the other. Rotate the control at the rear of the chassis until the voice just cuts out. Then, reverse the squelch about an eighth of a turn so the voice is heard again. Leave it in this position and occasionally readjust it if

the volume changes.


It is a good idea to house the metal chassis in a wooden cabinet. Though the metal chassis is not connected to the AC line, the cabinet acts as double insurance against picking up leakage current.

If excessive hum is experienced try reversing the intercom AC plugs in their receptacles, one at a time. This should also be tried to achieve maximum volume and the best overall

performance.

The wireless intercom system illustrated here has worked between several floors of a 6-storey apartment house. As long as the two AC outlets are on the same distribution system with no intervening power transformers (usually on the pole outside) their range should cover most points in a particular building.—

Position of two L-brackets on speaker frame.



Electronics Illustrated

to build

yourself



## COMBINES BEAUTY, STYLE AND QUALITY "bookshelf" 12 watt amplifier kit

Build this high quality amplifier in a few hours of your spare time and enjoy true high fidelity performance for years to come. Provides full range frequency response from 20 to 20,000 CPS within ±1 db, and has less than 1% narmonic distortion at full 12 watt output over the entire range (20-20,000 CPS). Miniature tubes are used throughout the advanced circuitry, including EL84 output tubes in a pushbull tapped-screen output circuit. The special design output transformer has taps for 4, 8 and 16 ohm speakers. The model EA-2 has its own built-in preamplifier with provision for three separate inputs, mag phono, crystal phono and tuner. Features RIAA equalization, separate pass and treble tone controls, and a special num-balance control. Complete with instructions for easy assembly.



MODEL EA-2

**27**95



#### Whatever your hobby there is a HEATHKIT for you!



Model V-7A VTVM, \$24.50



Model SS-2 "Basic Range" Speaker System, \$39.95.



Model DX-20 CW Transmitter, \$35.95



Model FD-1 Fuel Vapor Detector, \$35.95

#### Send for FREE catalog

listing nearly 100 high quality dependable Heathkits for you to choose from.



#### HEATH

do-It-yourself electronics

COMPANY BENTON HARBOR 39, MICH.

a subsidiary of Daystrom, Inc.

I'm interested in the following type of equipment: □ TEST, □ HI-FI, □ HAM GEAR, □ MARINE.

name

address

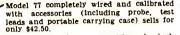
city & state

Superior's New Model 77

## CUUM TUBE VOLTMETER

WITH NEW 6" FULL-VIEW METER

Compare it to any peak-to-peak V. T. V. M. made by any other manufacturer at any price!



▶ Model 77 employs a sensitive six inch meter Extra large meter scale enables us to print all calibrations in large easy-to-

Model 77 uses new improved SICO printed circuitry.

Model 77 employs a 12AU7 as D.C. ampli-fier and two 9006's as peak-to-peak voltage rectifiers to assure maximum stability.

▶ Model 77 completely wired and calibrated ▶ Model 77 uses a selenium-rectified power supply resulting in less heat and thus reducing possibility of damage or value changes of delicate components.

> Model 77 meter is virtually burn-out proof. The sensitive 400 microampere meter is isolated from the measuring circuit by a balanced push-pull amplifier.

> Model 77 uses selected 1% zero temperature coefficient resistors as multipliers. This assures unchanging accurate readings on

**Specifications** 

• DC VOLTS — 0 to 3/15/75/15000/750/1,500 volts at 11 megohms input resistance.
• AC VOLTS (RMS) — 0 to 3/15/75/150/300/750/1,500 volts. • AC VOLTS (Peak to Peak) — 0 to 8/40/200/400/800/2,000 volts. • ELECTRONIC OHMMETER—0 to 1,000 ohms/10,000 ohms/10,000 ohms/100 megohms/100 megohms/1,000 megohms/1,000 megohms/1,000 megohms.
• DECIBELS: —10 db to + 18 db + 10 db to + 38 db. + 30 db to + 58 db. All based on 0 db = .006 watts (6 mw) into a 500 ohm line (1.73v). • ZERO CENTER METER — For discriminator alignment with full scale range of 0 to 1.5/7.5/37.5/75/150/375/750 volts at 11 megohms input resistance.

#### AS A DC VOLTMETER:

The Model 77 is indispensable in Hi-Fi Amplifier servicing and a must for Black and White and color TV Receiver servic-ing where circuit loading cannot be

Model 77-VACUUM TUBE VOLT-

METER . . . Total Price \$42.50 -

Terms: \$12.50 ofter 10 day trial,

then \$6.00 monthly for 5 months.

#### AS AN ELECTRONIC OHMMETER:

Because of its wide range of measurement leaky capacitors show up glaringly. Because of its sensitivity and low loading intermittents are easily found, isolated and repaired.

#### AS AN AC VOLTMETER:

Measures RMS values if sine wave, and peak-to-peak value if complex wave. Pedestal voltages that determine the "black" level in TV receivers are easily

Comes complete with operating instructions. probe-leads, and stream lined carrying case. Operates on 110-120 volt 60 cycle. Only

## Superior's New Model TV-50A GENOMETER

**Signal Generators in One!** 

**√** R.F. Signal Generator for A.M. **√** Bar Generator **√** R.F. Signal Generator for F.M. **√** Cross Hatch Generator **√** Audio Frequency Generator

**√** Color Dot Pattern Generator **√** Marker Generator

This versatile All-Inclusive GENERATOR Provides ALL the Outputs for Servicing:

A.M. Radio • F.M. Radio • Amplifiers • Black and White TV Color TV

R. F. SIGNAL GENERATOR: The Model TV-50A Genometer provides complete coverage far A.M. and F.M. alignment. Generates Radio Frequencies from 100 Kilocycles to 60 Megacycles on fundamentals and from 60 Megacycles to 180 Megacycles on powerful harmonics.

VARIABLE AUDIO FREQUENCY GEN-ERATOR: In addition to a fixed 400 cycle sine-wave audio, the Model TV-50A Genameter provides a variable 300 cycle to 20,000 cycle peaked wave audio signal.

Total Price \$47.50—Terms: \$11.50 after 10 day trial, then \$6.00 monthly for 6 months. CROSS HATCH GENERATOR: The Model

Model TV-50A GENOMETER . .

BAR GENERATOR: The Model TV-50A projects an actual Bar Pattern on any TV Receiver Screen. Patterns will consist of 4 to 16 horizontal bars or 7 to 20 vertical bars.

TV-50A Genometer will project a cross-hatch pattern on any TV picture tube. The pattern will consist of non-shifting, horizontal and vertical lines interlaced to provide a stable cross-hatch effect.

MARKER GENERATOR: The Model TV-50A includes all the most frequently needed marker points. The following markers are provided: 189 Kc., 262.5 Kc., 456 Kc., 600 Kc., 1000 Kc., 1400 Kc., 1600 Kc., 2500 Kc., 2500 Kc., 3579 Kc., 4.5 Mc., 5 Mc., 10.7 Mc., (3579 Kc. is the color burst frequency).

DOT PATTERN GENERATOR (FOR COLOR TV)
Although you will be able to use most of your
regular standard equipment for servicing Color TV,
the one addition which is a "must" is a Dot Pattern Generator. The Dot Pattern projected on any color TV Receiver tube by the Model TV-50A will enable you to adjust for proper color convergence.

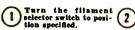
The Model TV-50A comes absolutely complete with shielded leads and operating instructions. Only

## EXAMINE BEFO USE APPROVAL FORM ON

#### Superior's New Model 82

# A truly do-it-yourself type

#### TEST ANY TUBE IN 10 SECONDS FLAT!



Insert it into a num-Insert it into a num-bered socket as designated on our chart (over 600 types in-cluded).

THAT'S ALL! Read emission quality direct on bad-good meter scale.

Production of this Model was delayed a full year pending careful study by Superior's engineering staff of this new method of testing tubes. Don't let the

low price mislead you We claim Model 82 will outperform similar looking units which sell for much more— and as proof, we offer to ship it on our examine before you buy policy.

• Texts over 600 tube types. • Text OZ4 and other gas-filled tubes. • Employs new 4" meter with sealed air-damning chamber resulting in accurate vibrationless readings. • Use of 22 sockets permits testing all popular tube types and preventa possible obsolescence. • Dual Scale

Model 82—TUBE TESTER . . . Total

Price \$36.50 -Terms: \$6.50 after 10

day trial, then \$6.00 monthly for

5 months.

**FEATURES:** 

meter permits testing of low current tubes. • 7 and 9 straighteners mounted on panel. • All sections of multi-element tubes tested simultaneously. • Ultra-sen-sitive leakage test circuit will indicate leakage up to 5 megohms.

Model 82 comes complete, housed in port-able, hand-rubbed oak cabinet with remov-able cover. Only

#### Superior's New Model TW-11 STANDARD PROFESSIONAL



Model TW-11 - TUBE TESTER . . Total Price \$47,50-Terms: \$11,50 after 10 day trial then \$6.00 per menth for 6 months.

- Tests all tubes, including 4, 5, 6, 7, Octal, Lock-in, Hearing Aid, Thyratron, Minia-tures, Sub-miniatures, Novals, Sub-minars, Proximity fuse types, etc.
  - Proximity fuse types, etc.
    Uses the new self-cleaning Lever Action
    Switches for individual element testing Because all elements are numbered according to
    pin-number in the RMA base numbering
    system, the user can instantly identify which
    element is under test. Tubes having tapped
    filaments and tubes with filaments terminating in more than one pin are truly tested
    with the Model TW-II as any of the pins
    may be placed in the neutral position when
    necessary.
- The Model TW-11 does not use any combina-tion type sockets. Instead individual sockets are used for each type of tube. Thus it is im-possible to damage a tube by inserting it in the wrong socket
- Free-moving built-in roll chart provides com-plete data for all tubes. All tube listings printed in large easy-to-read type.
- NOISE TEST: Phono-lack on front panel for plugging in either phones or external ampli-fier will detect microphonic tubes or noise due to faulty elements and loose internal connections.

#### **EXTRAORDINARY FEATURE**

SEPARATE SCALE FOR LOW-CUR-RENT TUBES Previously, on emission-type tube testers, it has been standard practice to use one scale for all tubes. As a result, the calibration for low-current

types has been restricted to a small por-tion of the scale. The extra scale used here greatly simplifies testing of low-current types.

The Model TW-11 operates on 105-130 Volt 60 Cycle A.C. Comes housed in a beautiful hand-rubbed cabinet complete with portable cover.

## D ON APP NO MONEY WITH ORDER — NO C. O. D.

Try any of the instruments on this or the facing page for 10 days before you buy. If completely satisfied then send down payment and pay balance as indicated on coupen. No Interest or Finance Charges Added! If not completely satisfied return unit to us, no explanation necessary.

MOSS E	LECT	RONI	C,	INC
--------	------	------	----	-----

Dept. D-551, 3849 Tenth Ave., New York 34, N. Y. Please send me the units checked on approval. If completely satisfied I will pay on the terms specified with no interest or finance charges added. Otherwise, I will return after a 10 day trial positively cancelling all further obligations.

Address City ......Zone .... State All prices net, F.O.B., N. Y. C.


- Model 77 .........Total Price \$42.50 \$12.50 within 10 days. Balance \$6.00 monthly for 5 months.
- ☐ Model TV-50A.....Total Price \$47.50 \$11.50 within 10 days. Balance \$6.00 monthly for 6 months.
- ☐ Model TW-11 ..... Total Price \$47.50 \$11.50 within 10 days. Balance \$6.00 monthly for 6 months.

#### **Electronics Drives Your Car**

# DETECTION OF TRAVEL DETECTION SYSTEM WARNING SYSTEM GUIDANCE SYSTEM GUIDANCE CAPAL GUIDANCE CAPAL GUIDANCE CAPAL GUIDANCE CAPAL

RCA system has wire loops embedded in road, detector units which respond to change in inductance when car passes. Each detector has control for a "flying tail" warning signal.

DET CONTROL DET CONTROL DET CONTROL



Curve in highway shows one application of RCA system. Car in center lane, moving right to left, activates lights which flash around curve to warn cars moving in opposite path.

burying the devices tends to minimize variations that may be caused by temperature changes.

Ques. Can the detectors be buried

in existing roads?

Ans. Yes, providing no existing metal reenforcement exists that will jam the magnetic loops. Diamond saws are used to cut slots in the concrete road.

Ques. What are some of the other

features of your system?

Ans. Highway engineers are interested in the middle lane of a three-lane highway, around a corner, on a curve, etc. They are also interested in the indication of slow speed and a device to remind the driver that he is going too slowly. From their point of view, the slow driver is almost as dangerous as the fast driver, especially on turnpikes and high speed roads. Another desirable feature would be a method by which law enforcement or highway authorities can talk to the individual driver or a group of cars, to impart some special information such as an ap-

proaching junction, light, fog condition, motel facilities, etc. Our system provides this feature because it would be very easy to add radio. When the entire system has been installed, traffic authorities will be able to control the space between cars and their speed according to road conditions.

Ques. Is this done through changing the magnetic inductance of the loops

buried in the road?

Ans. It is generally more convenient to vary the amplitude and wave shape of the currents fed into the supply cable. The antennas fed by the loops buried in the road radiate along a highway lane, the radiation fields of successive antennas overlapping to produce a "flying tail" of signals whose character changes with distance from the car. The length of the tail or the rate of change of the signals can be varied by highway authorities by controlling the currents fed into the supply cable. "flying tail," or the change in signal occurring when a car is present on the road results in a warning flashed to the car behind. Of course, if the car behind is not equipped with the proper gear, he will not receive that warning in the car, but will be able to receive it on a roadside sign. If an equipped car deviates from the center of the lane, a needle indicator, like those in airplanes, will tell the driver how far off course he is. In a completely automatic system, this same signal can be applied to the car's steering, which is already hydraulically operated in a great many of our cars.

**Ques.** Dr. Zworykin, in your experience in the development of RCA's electronic highway system, what are some of the problems you have had to keep in mind?

Ans. We must realize, of course, that it would be impossible to convert all the millions of miles of road in the United States overnight, just as it is impossible to compel all car owners to buy equipment to convert their cars. Therefore, we had to develop a system—a compatible system—in which conversion could be accomplished gradually. Elements of the system must be used for more than one purpose, such as measuring speed, governing crossroads, warning motorists of excess speed, warning



BATTERY ELIMINATOR and CHARGER

Continuously variable voltage output. Automatic overload relay self-resetting. Either 6 or 12 volt operation. Heavy duty rectifier. Continuous operation 6V. at 10A. or 12V. at 6A. Intermittent operation 6V. at 20A. or 12V. at 12A.

Model 905 (Wired)

\$37.50



VOLOMETER, Model 104. This 20,000 Ohms per volt instrument is the lowest priced, domestic made, unit of its kind in today's market. Uses large 4½" D'Arsonval, 50 mi-

MODEL 204 P
TUBE-BATTERY-OHM CAPACITY TESTER

An Emission Tube Tester, with a completely flexible switching arrangement. Test all tubes. Checks batteries under rated load on "reject-good" scale. Uses 25W line voltage control. Checks condenser leakage to 1 meg. Checks resistance up to 4 megs. Checks capacity from .01 to 1 mfd.

Model 204P (illustrated) \$55.90 Cathode Ray Tube Adaptor available \$ 4.50

croampere meter, accurate to 2%. Housed in polished, high impact, bakelite case . . . uses a durable, etched aluminum panel. 3 AC Current Ranges. Checks resistance accurately in 3 ranges to 20 megohms. 5 DC and AC Ranges to 3000 volts. 5 DB Ranges. Model 104 (wired) \$26.95 Net

MAIL THIS COUPON
TODAY! NO
OBLIGATION
TO BUY\_YOU
MUST BE
SATISFIED!

TE:	TMA	ISTER	i, in	Dept E1-2-5
102 14-	Chunch	Mana Manta	10 M W	

192 Mercer Street, New York 12, N. Y.

cancelling all obligations.

Please send me for approval the units checked.
If completely satisfied, I will pay on terms specified, with no interest or finance charges. Otherwise,
I will return after a 10 day trial, positively

Name\_\_\_\_\_

Address\_\_\_\_\_\_Zone\_\_\_State

All prices net, F.O.B. N. Y. C.

MODEL 905 . . . \$37.50 \$11.50 within 10 days. Balance \$6.50 for 4 mos. MODEL 905 KIT . . \$28.90 \$10.90 within 10 days. Balance \$6.00 for 3 mos.

MODEL 204 P . . . \$55.90 \$15.90 within 10 days. Balance \$8.00 for 5 mos.

MODEL 104 . . . \$26.95 \$6.95 within 10 days. Balance \$5.00 for 4 mos. MODEL 104 KIT . . \$19.25 \$5.25 within 10 days. Balance \$3.50 for 4 mos.

February, 1959



of the approach of cars and other dangerous road conditions.

**Ques.** Does a car have to have special equipment to benefit from this electronic highway?

Ans. At first none of the cars operating on our system will be equipped, yet all will benefit. Equipment on the cars is a refinement, wholly feasible, but in the future. When equipped, cars can then take full advantage of the system.

**Ques.** Your system is essentially an electromagnetic system. What about proposals of systems to use radar, infrared, ultrasonic or phototropic (light) sensing devices?

Ans. Our system uses none of these because they require immediate installation of equipment in the cars themselves and are not compatible—that is, only the equipped car benefits. Also, radar can be confused by objects on the side of the road, such as trees. Radar cannot bend around corners.

**Ques.** Is an electronic driving control system necessary in city traffic?


Ans. I would put it this way: It is more necessary on turnpikes and freeways. We are ready for that right now. Experience with the installations on turnpikes will pave the way for electronic driving controls in cities. Right now some electronic devices, such as radio-controlled traffic lights, are useful at intersections.

**Ques.** Aside from the test track to be built at Princeton, is there anything holding up the establishment of a test road?

Ans. New ideas are always slow to be accepted. Secondly, there is the financial aspect, which is slowing down several projects of highway engineers, electronic engineers, law authorities and auto manufacturers. Some of our highways under construction cost up to a million dollars per mile. Now, we don't expect that the installation of detection equipment in new highways will add more than \$5,000 or \$10,000 per mile. Compared to \$1,000,000, this cost is actually very small.

**Ques.** Of course, if you can save one life, the expenditure is worth it.

Ans. That's just the point! We sacrifice 50,000 lives each year with several hundred thousand accidents which cost a terrific amount. If this accident loss



## Are You Interested In **Electronics - TV - Radio?**

CARL E. SMITH, E. E., President

then you will want to know

#### What S The

It's amazing what the future holds for you in this modern world of electronics. Let me send you the entire story-FREE!

- How to pass the FCC Exam
- Successful Electronic Training

I can train you to pass the Valuable FCC exam in a minimum of time if you have any practical experience and a fair knowledge of mathematics.

CARL E. SMITH, E.E., President

## How You Can Get a Valuable COMMERCIAL

Your Passport to Future Security Get These Free



#### These Three Booklets Tell You

- Where to apply to take FCC Examinations. Scope of knowledge required.

- 3 Necessary FCC exam preparation. 4 Positive knowledge check. And additional data of great value.

### Get Your FCC Commercial License = or your money back

#### Your Guarantee

The Master Course in Electronics will provide you with the mental tools of the electronics technician and prepare you for a First Class FCC License (Commercial) with a radar endorsement. When you successfully complete the Master Course, if you fall to pass the FCC examination. you will receive a full refund of all tuition payments.

Start Building For a Lifetime **Profession** 

- Employers make job offers every month!
- Your FCC ticket is recognized by most employers in the Electronics field as proof of your technical ability.
- Pave the way for Your Share of the better things in life.

#### Cleveland Institute of Radio Electronics

Desk El-5, 4900 Euclid Ave., Cleveland 3, Ohio

Accredited by the National Home Study Council

Radio-TV Servicing Manufacturing	☐ Amateur Radio ☐ Broadcasting ☐ Home Experimenting	☐ Telephone Company ☐ Other
r. what kind of work are your what branch of Electronic	u now engaged? cs are you interested?	



#### ERECT IMAGE LOW POWER MICROSCOPE 5X. 10X. 20X

280,00 Value-Only \$19.95

Extremely sturdy with rack and pinion focusing, color corrected optics, turnable microscope body for inclined viewing, three different powers, long working

distance under objectives, sufficient eye relief for easy viewing. Made from war surplus optical instrument so that you actually get \$80.00 of value. Weighs 4 lbs. 13" high. 10-DAY FREE TRIAL1 Accessory objectives available for powers of 15X, 30X, 40X.

Stock No. 70,172-EB......\$19.95 Postpaid

#### CLOSE OUT! MECHANICAL DRAWING SET Regular Price \$18.00-Our Price Only \$6.00 Postpaid



American mfr. couldn't compete with foreign imports—thus you get a ter-rific bargain, even far below import rinc pargain, even tar below import prices. 10 handsome pieces in velvet-lined case. Nickel plated brass— precision American-made. We guar-antee you'll be satisfied or money refunded.

Stock No. 50,200-EB. Quantity Price:

....\$6.00 Postpaid 5 Sets for \$5.50 each Postpaid 10 Sets for \$5.00 each Postpaid

SPECIAL! INFRARED IP25A IMAGE TUBE
Stock No. 70.127-EB .\$9.95 patpd.

#### WRITE FOR FREE CATALOG "EB"!

Complete Line of Astronomical Telescope Parts and Assembled Telescopes, Satellitescopes. Also huge selection of lenses, prisms, war surplus optical instruments, parts and accessories. Telescopes, microscopes, binoculars, etc. Request Catalog "EB"!



ORDER BY STOCK NUMBER . SEND CHECK OR MORET ORDER . SATISFACTION GUARANTEED:
EDMUND SCIENTIFIC CO., BARRINGTON, N. J.

ASSEMBLE YOUR OWN

#### WALKIE-TALKIE RADIOPHONES



New Model for Citizens Band

Electronic chassis ONLY

- . Meets FCC requirements for new class "D" citizens band radio-telephone.
- License easily obtained on application by any U.S. citizen 18 years or over. No tests to take.
- Transmits and receives one to several miles depending on
- Transmits and receives one to several miles depending on obstructions and elevation.
   Assembled unit is completely portable and requires no external connections. Operates from self contained batteries obtainable at your local radio store.
   Electronic chassis is wired, tested, guaranteed and includes crystal controlled oscillator, R.F. power amplifier, aution modulator, receiver with R.F. stage, and a new transiatorized audio booster stage for extra loud reception plus a complete set of tubes and transistor.
- Radio receiver is tunable to any of the 22 channels by a single control knob. Features ultra-high amplification, automatic volume control and noise clipping.
- · Instructions and photographs are supplied with each chassis for completing the walkie-talkie as illustrated. Accessories are not included but are available at low cost.

  FREE R.F. power indicator kit with each order. SEND YOUR OPDER TODAY, INCLUDE POSTAL MONEY ORDER FOR FAST DELIVERY. C.O.D.'S REQUIRE \$5.00 DEPOSIT.

SPRINGFIELD ENTERPRISES

money could be collected in a lump sum, you could probably pay for the equipped roads in just one year! Whose problem is it? It is everybody's prob-

Ques. Do you feel that highways of the future actually will be set up with complete automatic electronic driving control?

Ans. Absolutely. But again I advocate gradual introduction of the electronic controls.

Ques. If a person wants to go from an electronically controlled lane to a lane that is not an automatic control highway, could he do so easily?

Yes. We visualize in our system that ultimate control will be left up to the driver. The moment he removes his hand from the steering wheel, the car goes on automatic control. he replaces his hands on the wheel, he has manual control. He will still be free to pass the car in front, unless it is dangerous to do so.

Ques. How soon can I as a driver expect to have electronic controls in my car?

Ans. Not soon. The safety devices in the road will come first. If we start now with an experimental road we will be able to get all the information we need in one year's time. After that I would allow three years more for construction of equipment and road, and it will probably be five years before an appreciable stretch of turnpike is fully equipped.

Ques. Dr. Zworykin, we know that you have been one of the leaders in the field of medical electronics as well as television. How does this present emphasis on electronic driving controls fit in with your work in medical electronics?

Ans. Why, it is just another branch of medical electronics. After all, the same purpose exists—to save human When I retired three years ago I decided that all of my electronic research would be for humanitarian purposes. I think we have a good system of electronic driving controls, one that is capable of saving many lives. We are not interested in gadgets, but in a complete, compatible system, and I think driving in the future will be safer because of it.

## FREE Lafayette 1959 CATALOG



## 260 GIANT-SIZED PAGES!

#### The Complete Catalog Featuring "The Best Buys In The Business"

Send for Lafayette's 1959 Catalog—the most complete, up-to-theminute electronic supply catalog crammed full of everything in electronics at our customary down-to-earth money-saving prices.

LEADERS IN HI-FI-The most complete selection and largest stocks of hi-fi components and systems—available for immediate delivery at the lowest possible prices. Save even more on Lafayette endorsed "best-buy" complete systems.

FOR THE NEWEST AND FINEST IN STEREOPHONIC HI-FI EQUIPMENT AND SYSTEMS

- TAPE RECORDERS
- PUBLIC ADDRESS SYSTEMS
- AMATEUR EQUIPMENT
- INDUSTRIAL SUPPLIES
- MICROSCOPES & TELESCOPES . RADIO AND TV TUBES & PARTS • EXCLUSIVE LAFAYETTE TRANSISTOR AND HI-FI KITS

EASY PAY TERMS Only 10% down—Up to 18 months to pay

CONTAINS HUNDREDS OF EXCLUSIVE LAFAYETTE ITEMS NOT AVAILABLE IN ANY OTHER CATALOG OR FROM ANY OTHER SOURCE - SEND FOR YOUR COPY NOW!

> "must" for the economy-minded hi-B enthusiast, experimenter, hob-byist, engineer, technician, student, sersiceman and dealer.



· ASSEMBLE THE STEREO AMPLIFIER

- AND SAVE REAL MONEY
- PLAYS STEREO AND MONAURAL RECORDS

REGULAR ONLY Z6.53 59.95



Romette "OV" Turnover Stereo cartridae

Enjoy fine stereo performance with this "easy-to-assemble" exclusive Lafayette package. The complete system consists of Lafayette KT-126 basic stereo phono amplifier kit, the renowned Collaro TSC-640 4-speed automatic record changer, the new Ronette "OV" Turnover Stereo cartridge with dual sapphire styli for stereo and monaural records, and two Lafayette SK-109 Miniature Hi-Fi Speakers and Enclosures. The amplifier kit has many fine features including 2 watts per channel with separate volume control, "stereo-reversal-monaural operation" switch, and isolation transformer to eliminate shock hazard. The 4" x 6" 5 watt speakers are housed in beautiful mahogany wood cabinets, work from either 4 or 8 ahm outputs and are supplied with 25 ft. of cable for hookup. You save 16.58 over regular catalog prices! over regular catalog prices! Stereo Phono Kit System KT-126 Stereo Amplifier Kit Only. Complete with all tubes, parts and instructions. Shpg. wt., 7 lbs.
Not 18.95



NEW!

BALANCE VU METER

STEREO

Removes guesswork in providing per-fect balance of the 2 amplifier or preamplifier channels in any stereo system. Can be used as record-level indicator with stereo tape recorders, and for balancing stereo tuners. Impedance 10,000 ohms; calibrated 20 db attenuators, capacitors for blocking DC. Calibrated in Volume Units and percent; highly damped, reads average voltage of voice or music capacitics. signals. Sensitivity 1.4 volts for 0 VU. Shpg. wt., 1 lb.

LAFAYETTE TM-40 Stereo Balance Meter

afayette Radio Dept. EIB-9

Send FREE CATALOG 590

Address CUT OUT AND

PASTE ON Zone\_ POSTCARD ! State

Name



What so impressed Mr. Elman? University's radically new single-cabinet stereo speaker THE 'TRIMENSIONAL' TMS-2

designed to utilize the acoustical properties of the surrounding walls to give you performance far beyond the scope of other single cabinet stereo speakers. Only the TMS-2 permits placement in a corner or anywhere along a wall sets you and any number of friends enjoy exciting stereo or monophonic sound from almost any position in the room. For a full description of the TMS-2...



Send for FREE 16 page brochure, Aninformative guide to high fidelity stereo and monophonic speaker systems and components. Write Desk E-6, University Loudspeakers, Inc., White Plains, N. Y.





ARMY GRENADE

IAS USED IN HAND COMBAT!

Get a real bang when you toss this replica of an Army grenade. Startle ex-G.I.'s. Explodes automatically 4 seconds after pulling pin as it strikes ground. Harmless. Can't break. Heavy-gauge steel firing mechanism. Uses standard caps. Can be exploded over and over. Comes complete with throwing instructions. Send \$1.98 plus 25¢ shipping charge—cash, check or money order.

STANDARD AMERICAN SUPPLIERS, INC.
Dept. El-1, One Park Ave., N. Y. 16, N. Y.

#### Transistor FM Radio

Continued from page 35

The rest of the construction is straightforward. If there is danger of any bare component leads touching, use spaghetti sleeving. Do all the wiring except for the resistor [R]. The recommended value of 680,000 ohms will work but the circuit may be refined even further. If you have a milliammeter, adjust the resistance by a 1 megohm potentiometer wired in temporarily. The meter should read under two milliamperes with the potentiometer rotated for a high pitched squeal in the earphone. If this condition is not present, recheck your wiring. When the circuit is operating properly, measure the resistance of the potentiometer and substitute a fixed resistor.

The circuit gets its sensitivity from the superregenerative detector principle. C1 and L select the station and it is amplified. C2 feeds back some of the

signal for reamplification.

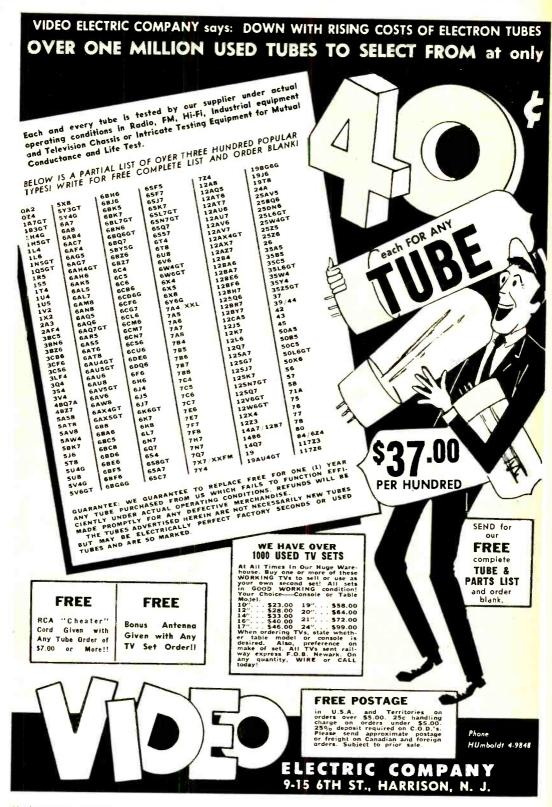
Battery life should be extremely good. The original unit used in the model pictured here has been going strong for 100 hours and shows no signs of decrease. Don't insert the battery into its holder with the transistor in its socket to avoid damaging surge currents. In fact, the last step in construction, after all soldering has been completed, should be to insert the 2N384 in its socket.

Several steps were taken to reduce the critical tuning of the receiver. Don't attempt any of them until you are sure the circuit is working properly on FM.

First, take a pair of needlenose pliers and gently twist off one of the rotors (moving plates) of the tuning capacitor. Rotate the plates to an open or unmeshed position before doing this to prevent damage to the stationary ones. The remaining two rotor plates will "bandspread" the tuning.

Another modification is to add an extra turn on coil L. This is easily done though the receiver construction is complete. Instead of starting with 1¼ turns, try another complete loop for a total of two turns. Cut and try different lengths until an improvement in tuning

is noted. -



## SHOOT TV TROUBLE FAST

#### With H. G. Cisin's Copyrighted RAPID "TY TROUBLE SHOOTING METHOD"

Without experience or knowledge, this guaranteed new method of servicing TV sets enables you to DIAGNOSE TV troubles as rapidly as an expert. NO THEORY—NO MATH—you can locate all faults in record-breaking time regardless of make or model.

"TV TROUBLE SHOOTING METHOD" is the most valuable aid to TV servicing ever written. Be a TV Trouble Diagnostican. Increase your present earnings. Open your own Profitable Business or get a high-paying skilled job.

#### it's all in this book .

It's all in this book . . .

Nothing more to Pay—Nothing else to Buy
Alphahetically listed are 85 picture troubles, over 58 raster and
17 sound troubles. By this unique copyrighted method you know
EXACTLY WHERE the trouble is: plus step-by-step instructions, including 69 RAPID CHECKS, help to find faulty part.
13 IMPORTANT PRELIMINARY CHECKS NEED NO INSTRUMENTS! Or the 69 Rapid Checks, OVER 65 ALSO
REQUIRE NO INSTRUMENTS! Rapid checks include emergency checks for distorted pictures, defective tubes including
PIX tube, plus 57 others. ALL EXPLAINED IN SIMPLE
LANGUAGE. PEFFORMED WITHOUT INSTRUMENTS,
MANY CHECKS USE THE PICTURE TUBE AS A GUIDE.
H. G. Cisin, the author, is the inventor of the AC/DC midget
radio. He licenses RCA, AT&T. etc. He has also trained thousands of technicians now owning their own prosperous TV service
organizations or holding highly paid TV positions. His years of
experience are embodied in this remarkable new book.

Guaranteed Money Back in 5 Days if Not Satisfied!

Guaranteed Money Back in 5 Days If Not Satisfied!

#### RUSH COUPON NOW!

H. G. CISIN, Consulting Engineer—Dept. El-6 Amaganeett, N. Y. Enclosed find 81. Rush Trouble Shooting Method and free book marked above (if not marked Basic Elec. will be sent).

	□ Send all 3 books. Enclosed find \$1.50	
Name		
Address _		-
City	Zone State	



#### for SERVICING DO-IT-YOURSELF

INDISPENSABLE—FOR TV, RADIO, HI-FI

Appliances, Autos, Electrical Tools. Used in Home, Shop and Farm, Checks Radio and TV Tubes, Components, Voltages and Circuits, etc.

INEXPENSIVE TO OWN, EASY TO USE

Anyone can do servicing with this wonderful instrument, pays for itself the first time you use it. Best value for money, nothing else like it.

COMPLETE TRAINING COURSE AND SERVICE MANUAL INCLUDED FREE WITH EACH INSTRUMENT

INCLUDED PRI			JME III	
Send Today	APPARATUS Wethersfiel	DEVELOP d 9, Conr	MENT C	O. El-1
0 95	NAME .			- 1
COMPLETE	ADDRESS			
	CITY	LONE	STATE	
ADDADATIIS	DEVEL	OPME	NT C	· o .

#### **ABC's Of Electronics**

Continued from page 62

$$X_C = \frac{1}{6.28 \times F \times C}$$

where X<sub>c</sub>=capacitive reactance in ohms

> F=frequency in cps C=capacitance in farads

As an example of its use, suppose we have a resistance-coupled audio amplifier with an interstage coupling condenser of 0.01 microfarad. This condenser must block the DC plate voltage from the succeeding grid, but it should permit the low bass frequencies to pass with ease. What is the reactance of this condenser to 16 cps?

$$X_c = \frac{1}{6.28 \times 16 \times 0.00000001}$$
  
= 10 megohms (approx.)

Obviously this is out of the question for a hi-fi amplifier, and a larger condenser would have to be used.

#### **How To Strip Wire**

#### Continued from page 85

many free enamel ends as possible. Then they are dipped in the solvent to clean away the enamel. Since these wires are fragile it is best not to use them directly under the terminal screw of the phone plug. Tightly wrap about 5 or six turns of tinned wire (No. 20 solid or stranded will do) on the clean headphone wire and flow on some solder. The new end now connects to the plug. For physical strength, start wrapping the new wire on the cotton insulation of the headphone lead for two or three turns before contact is actually made with the clean wire.\_\_\_\_

A razor blade in this rotary type stripper neatly cuts through coax outer insulation.



#### A Metronome

#### Continued from page 58

R2 until 210 beats per minute are obtained. Work your way back from the maximum speed setting of R3 without touching the calibration potentiometer after making its initial adjustment. R2 has been placed where it is readily available only because you may want to change the calibration for different applications. After many sessions with the metronome, the voltage of the battery may begin to drop. This will not affect the calibration of the instrument until the voltage has diminished to possibly 25 volts or less. Even then you can get many more useful hours of life from the battery by recalibrating.

The heart of the metronome is the unijunction transistor. This tiny control device displays a relatively high resistance between base 1 and base 2 (B1 and B2 in the schematic) when the emitter (E) is at zero potential with respect to B1. Under these conditions. the current flowing through the 3.2 ohm speaker coil is very small (about 3 ma) and steady so that no sound is heard. As time passes, the top of capacitor C charges positively through the resistors R1, R2, and R3. The potential of the emitter with respect to ground is, of course, the same voltage as that which appears across C at any instant. When E becomes positive enough, a very fast rise-time regenerative current flows from the emitter to ground, reducing the resistance between B2 and B1 so that a sudden surge of current flows through the voice coil of the speaker. This produces a sharp and very distinct click. The moment C discharges through the E—B1 circuit, the condition is restored to normal, there is no sound, while C proceeds to charge once again at the same rate as before. In this action, the unijunction transistor is very similar to a thyratron. The tremendous advantage over a thyratron in this application is that virtually no heat is produced to cause changing beat-rate. In addition, the unijunction transistor, being battery operated, is not subject to line-voltage transients. Such transients often cause gas thyratrons to trigger at the wrong time. —



#### It's easy to master BASIC ELECTRICITY BASIC ELECTRONICS

The Rider 'picture-book' way

Fabulous illustrated training course now used by U. S. Navy-No Other Books Like Them!

#### A Complete Idea on Every Page

Here's how this easy, illustrated course works: every page covers one complete idea! There's at least one big illustration on that same page to explain it! What's more, an imaginary instructor stands figuratively at your elbow, doing "demonstrations" that make it even easier for you to understand. Then, at the end of every section, you'll find review pages that highlight the important tonic you've just covered Vou build a thorough tant topics you've just covered. You build a thorough, step-by-step knowledge at your own pace—as fast as you yourself want to go! Sponsored by the Navy to turn out trained technicians in record time, this modern course presents Basic Electricity and Basic Electronics in a simple way that everyone can grasp - regardless of previous education!

#### 10 Complete Volumes

BASIC ELECTRICITY—Volumes 1 and 2 cover DC components and circuits; Volumes 3 and 4 cover AC components and circuits; Volume 5 covers AC and DC motors and machinery,

BASIC ELECTRONICS-Volume 1 covers Diodes and Power Supplies; Volumes 2 and 3 cover Amplifiers and Oscillators; Volumes 4 and 5 cover Transmitters and Receivers.

#### Home Study Without Correspondence

This course is so different, so complete-there's no need for the usual letter writing, question and answer cor-respondence! Learn at home—at your own pace!

#### 10 Day Examination — Money Back Guarantee

Send today for these exciting new training courses—you risk nothing! When you receive the volumes, examine them in your own home for 10 full days. If, at the end of that time, you're not completely satisfied, simply return the books to us and we'll gladly refund your plu purchase price! Total cost for either 5-volume course is only \$10.00! In Canada, prices approximately 5% higher.

FOR A CAREER IN ELECTRONICS-MORE HOBBY FUN

HIGH FIDELITY SIMPLIFIED (3rd Edition) by Harold D. Weiler, #142, \$2.50

STEREOPHONIC SOUND by Norman H. Crowhurst, #209,

HOME AIR CONDITIONING—Installation & Repair by J. Derman, F. Makstein, H. Seaman, #211, \$3.50

GETTING STARTED IN AMATEUR RADIO by Julius Berens, W2PIK, #199, \$2.40

HOW TO TROUBLESHOOT A TV RECEIVER (2nd Edition) by J. Richard Johnson, #152, \$2.50

HOW TO SELECT & USE YOUR TAPE RECORDER by David Mark, #179, \$2.95 ORDER TODAY!

Available at electronic parts jobbers, or use coupon.

	JOHN F. R		SHER. IN	BACK GUARANTE IC., Dept. E1-2 1, N. Y.	E -
BA Cli	SIC ELECTION SIC ELECTION SIC ELECT	RICITY, 5 vo \$11.50 Ronics, 5	ol. soft o	Please send recover set, \$10.5 t cover, \$10.5 \( \begin{array}{cccccccccccccccccccccccccccccccccccc	00; 00; .50
Name Address					

City ....Zone.....State..... In Canada 5% higher; add city and state sales taxes where applicable.

GUARANTEE: Satisfaction guaranteed. All books returnable within 10-days for full refund.

#### AMAZING ELECTRONIC DISCOVERY!

#### PORTABLE, TRANSISTORIZED TAPE RECORDER COSTS LESS THAN THE DOWN PAYMENT ON MANY STANDARD RECORDERS

Here's the new, low-priced, battery-operated tope recorder you've been waiting for! Powered by ordinary flashlight batteries and transistors — a finely engineered instrument — not a toyl It is multi-staged utilizing transistors for superb tone clarity. Truly portable — weighs less than 2 lbs.

CAN SAVE YOU MANY TIMES ITS COST THE VERY FIRST TIME YOU USE IT.

Complete with Microphone-Listening Device. Private Listener.
Sample facel of Tabe.
Deluxe Fitted Attache
Type. Simulated
Leather Carrying
Case. Set of Batteries.
FREEI Extra 225 ft.
Reel of Recording
Tape!

You'll find a thousand and one uses for this amazing tope recorder. Use it as a dictoting machine - to cut your office and home work in half. Use it to record and home work in halt. Use it to record sales meetings, interviews, group discussions, on the spot reactions wherever you go! Use it for wonderful new fun with your children and family — to store up memories that will never grow diml It makes the perfect gift to give or getl

#### WHAT LEADING MAGAZINES SAY

Cosmopolitan — "The Last Word! . . . Capture boby's first words or a memorable family occasion. Dictate letters, reports, speeches. You can even re-record phono discs and radio and TV shows!"

Popular Mechanics - "Provides low cast, variable speed recording and playback."

V.F.W. Magazine - "Imagine a precision-made, batteryoperated tape recorder that weighs only two paunds, yet sells for this amazing low price.

Send Check or Maney Order. If COD — send \$3.00 deposit

FILMOR PRODUCTS INC., Dept. M-67, 101 W. 31 St., N. Y. 1. N. Y.

#### IF IT'S EXTRA MONEY

YOU NEED-

Start A Spare Time Business With a 3¢ Postal Card As Your Only Investment

Hundreds of men and women of all ages are earning extra money as part time subscription sales representatives for ELECTRONICS ILLUSTRATED and other leading publications. You need no experience to earn steady profits and you keep a cash commission on every sale. You operate in your own community by phone or personal calls. You will be authorized to sell new and renewal subscriptions along with special offers made by the publishers.

To get started immediately-send us your name (on a 3c postal card) requesting free supplies and selling materials. You're under no obligation and you'll be your own boss.

Write to: Electronics Illustrated Subscription Dept. DE Fawcett Bldg., Greenwich, Conn.

#### A VTVM Kit

Continued from page 69

age or tube aging. A 6AL5 completes the 2-tube lineup. It serves to rectify, or change to DC, any AC voltages measured with this meter before applying them to the bridge tube.

The meter face is calibrated in two ways; RMS and P-P. RMS (root mean square) is the most common way of identifying AC. For example, your 117 volt house current is really 117 volts RMS. If you measure it with this meter the scale just below 117 volts reads 331 volts P-P. This is a "peak-to-peak" value, often used in TV and allied types of servicing.

The other scales are marked in decibels for running frequency response curves on hi-fi gear, and a zero center feature necessary for aligning FM tuners.

Although this is the kind of meter a beginner usually doesn't acquire until he graduates from the "crystal set" class, Paco has geared the construction manual to him. Soldering techniques are extensively described along with hints on mounting components.

The quality of components in the kit is excellent. Avoid damaging the more delicate ones, mostly precision resistors, by too much heat or solder. A hot iron quickly touched to the lug appears to be the best method—as long as the solder becomes hot enough to flow and dries shiny.

Total construction time ran five and a half hours with about 45 extra minutes for the simple calibration procedure.

At \$31.50, the Paco V-70 represents a good buy for the hobbyist or serviceman in need of a sensitive meter.

Probes are shorted to zero-in the ohms scale.



Electronics Illustrated

#### X-Rays . . . Safer Than Ever

#### Continued from page 41

basically the same principle of electroluminescence. With this device, the physician can fluoroscope his patient, remove him from the apparatus, then make the image reappear on the screen simply by turning on the X-ray again. The retentive quality of the screen can last for 17 hours, but in that time the image can only be re-viewed once for 30 seconds.

In another electronic departure, the Rauland Corporation has introduced an X-ray image amplifier tube which provices a picture 350 times brighter than conventional fluorescent screens. The image is not only brighter, but larger, permitting the physician a view of, for example, an entire adult heart, or a complete stomach, or the entire colon while radioactive barium salts are moving through the various parts of the body. Its exceptional brightness eliminates the problems involved in viewing portions of the human body which are too thick to penetrate.

The Rauland image tube has a pickup screen of 41 square inches, whereas ordinary medical X-ray image tubes have viewable fields of only 16 square inches. The increased viewing area permits the doctor to quickly locate the region he wants to examine and orient himself to other parts of the body. The dosage of X-rays to the patient can be cut with this image tube to one-tenth of what was previously required. This allows longer examination under X-rays and may be used to observe the heart or other organs while the patient is undergoing surgery.

Various methods of X-ray presentation are possible with this extra-bright tube, such as direct viewing of the magnified image through an optical system built into the X-ray equipment, viewing via closed circuit TV, consultation between doctors in different cities, and the taking of movies of the image.

These new X-ray devices will keep medical radiation at a level which is harmless to doctors, patients and the future of the human race, yet at the same time give your physician a tool more efficient than ever before.

#### QUALITY CUT QUARTZ FOR EVERY SERVICE

3744 KC TEXAS CRYSTALS RIVER (8) GROVE

All crystals made from Grade "A" imported quartz—ground and etched to exact frequencies. Unconditionally quaranteed! Supplied in: FT-243 holders. Pin spacing ½". Pin

diameter .093. HC/6U metal sealed holders. Pin spacing .486". Pin diameter .050 or

DC-34 holders. Pin spacing 34". Pin diameter .156. MC-7 holders. Pin spacing ¾". Pin diameter .125. FT-171 holders. Pin spacing 34".

#### Banama pins. MADE TO ORDER CRYSTALS

.01% Tolerance\$2.00	.0	05%	Tolerance	\$2.75
.01% Tolerance\$1.50	.0	05%	Tolerance	
9001KC to 12,000KC: Specify h				\$3.00

3500 KC hermetically sealed frequency marker \$1.75 crystal .005% tolerance fits octal tube socket

ANY AMATEUR, NOVICE, TECHNICIAN BAND CRYSTALS
.01% Tolerance \$1.50 each—80 meters 3701-3749 KC,
40 meters 7152-7198 KC, 15 meters 7034-7082 KC, 6 meters
8335-8650 KC (within IKC)

8335-8450 KC (within IKC)

NEW CITIZEN BAND CLASS D CRYSTALS \$1.50

Following Frequencies in Stock. (Frequencies listed in megacycles) 26.965, 26.975, 26.955, 27.005, 27.015, 27.025, 27.035, 27.055, 27.065, 27.075, 27.085, 27.105, 27.105, 27.115, 27.125, 27.135, 27.155, 27.155, 27.155, 27.155, 27.155, 27.165, 27.105, 27.205,

SEALED OVERTONE CRYSTALS supplied in metal 110/06 holders—pin spacing .486, diameter .050.

10 to 30 MC .005 tolerance \$3.85 ea.

30 to 54 MC .005 tolerance \$4.10 ea.

55 to 75 MC .005 tolerance \$4.25 ea.

FUNDAMENTAL FREQ. SEALED CRYSTALS

In HC/6U holders from 1400KC-10,000KC any frequency \$3.50 ea.

TEXAS CRYSTALS, TRANSISTORIZED 100 KC MARKER OSCILLATOR
Compact, portable, in attractive metal carrying case with handle.
Size: 4"H x 3"W x 6"D. Connects to any receiver to get 100 KC markers from 100 KC to 50 MC. Factory wired with two transistors, one 100 KC crystal, self-contained battery. Shipping weight, 10 oz. Add 50c for prepaid parcel post.

MARINE FREQUENCY CRYSTALS All marine frequencies from 2000-3200KC

.005 tolerance \$2.50 (Supplied in either FT-243, MC-7, or FT-171 holders.)

RADIO CONTROL CRYSTALS
In Stock For Immediate Delivery. (Frequencies listed in megacycles) Sealed Crystals 26.995, 27.045, 27.095, 27.145, 27.195, 27.255.

T5.241 lattice crystals in all frequencies from 370KC to 540 KC (All except 455 KC and 500 KC.)

Matched pairs +15 cycles \$2.50 per pair.

200 KC Crystals, \$2.00; 455 KC Crystals, \$1.50; 500 KC Crystals, \$1.50; 1000 KC Frequency Standard Crystals, \$3.50; 100 KC Frequency Standard Crystals, \$4.50; Dual Socket for FT-243 Crystals, 15¢; Ceramic socket HC/6U Crystals, 15¢.

(Add 5¢ per crystal for postage and handling.)
WRITE FOR CATALOG AND QUANTITY PRICES.

#### Texas Crystals

The Biggest Buy in the U.S. 8538 W. GRAND AVENUE . RIVER GROVE, ILL. ALL PHONES - GLADSTONE 3-3555

Terms: All items subject to prior sale and change of prige without notice. All crystal orders MUST be ac-companied by check, cash or M.O. WITH PAYMENT IN FULL NO C.O.D.s. Postpaid shipments mode in U.S. and possessions only. Add Sc per crystal for postage and handling charge.



Make over 150 Small Computing and Reasoning Machines with

#### **BRAINIAC®**

A BETTER ELECTRIC BRAIN CONSTRUCTION KIT



A BETTER ELECTRIC BRAIN CONSTRUCTION KIT

ONLY \$17.95—WHY PAY MORE?

EQUALS OUR ORIGINAL GENIAC®
: insertic brain construction kit (Decided in the property of the partners of

#### Radiation Does The Trick

Continued from page 55

of spoilage, but if an electron beam is strong enough to kill all bacteria, the flavor of some foods may suffer. Too much radiation will change a steak's flavor and color. The taste of pork and chicken, on the other hand, is not changed by radiation, no matter how strong the dose of electrons. Some foods, such as berries, require only surface treatment to kill spoiling bacteria. However, since it is impractical to rotate each berry under the beam of an accelerator, the beam must be strong enough to penetrate an entire package.

The future of irradiated foods may lie in pasteurization (the killing of some bacteria) rather than sterilization (the killing of all bacteria). Spoilage will be retarded, not indefinitely of course, but flavor will be retained. Using this process, fresh food can be kept for a few weeks instead of only a few days without cooking or refrigeration. Enzymes—chemicals occurring naturally in food—can be destroyed where necessary by partial cooking, scalding or

blanching.

Irradiation of foods is bound to result in better and cheaper foods due to the lower transportation costs (no refrigerated cars necessary), less spoilage en route, on the grocer's shelves, and in the consumer's home. Some foods may be held long beyond the normal season without expensive cold storage. housewife who habitually forgets to thaw her frozen hamburger for the evening meal need never worry if her hamburger is irradiated. It wouldn't have been frozen in the first place.

When will irradiated foods be available to the public? Not for a couple of years yet. Under United States food and drug laws, food which is processed by any new method cannot be placed on the market until "feeding tests" have been made for several years. In these tests, the irradiated foods are fed to rats and results are observed for several generations of these animals. Tests of this sort were made over the past two years and two more years of tests and evaluation are required before irradiated foods may be used in trade.

#### A Time Delay Switch

Coatinued from page 51

the AC supply cord into the rear connector and the lamp or other load into either of the top connectors. When the switch is thrown to ON the load is connected. Throwing it to FAST OFF cuts the power immediately. after the load has been connected for a short while, the DELAY OFF position is used, the load will turn off automatically after 20 seconds. Of course the delay time may be changed by plugging in another thermal delay relay of the same heater voltage but different delay period.

The life of the device is estimated at more than 10,000 operating cycles. The load limit, as constructed is approximately 220 watts. As long as the electrical circuit remains unchanged the physical format may be modified to fit

any individual needs.

#### Listen To A Printed Page

Continued from page 39

converted for use with the Synchroreader. Work is being done to develop a transparent magnetic recording film to permit both printing and sound on both

sides of the paper.

The possibilities for Synchroreader use are limitless: Photograph albums that talk, blueprints with spoken directions, talking letters, international picture magazines with texts spoken in many languages, school textbooks that talk, written music with orchestral accompaniment on the back for home practice, newspapers that achieve their impact by recording news sounds on the spot, etc., etc.

The Synchroreader has been recognized as a significant invention in the audio field. Canon Camera Co., Inc., one of Japan's leading export manufacturers, is collaborating in the manufacture and distribution of the Sunchroreader. Tokyo Electrochemical Industries, Ltd., is developing the Synchrosheet. Their introduction on the world market will be another step, a giant step, toward better, more interesting communication between the peoples of the world. -

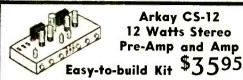
See the New Easy-to-Build

## ARKAY STEREO



Award Winning

HIGH FIDELITY KITS AT LOWEST PRICES!



Arkay CS-12 12 Watts Stereo Pre-Amp and Amp

Enjoy the latest in High Fidelity listening—Stereophonic repro-duction the new ARKA low-cost Stereo Pre-amp, and amb Bodeds. The new ARKA low-cost Stereo Pre-amp, and Bodeds. Stereophonic library and beautiful and bodeds. Selects are controls all Stereo or Bionaural program material. Operates from any ceramic or crystal cartridge, high output tape decks, tuners and other auxiliary equipment. All inputs are of the dual variety for the rendering of full Stereo reproduction.

#### ARKAY SPA-55 STEREO AMP

Priced for everyone's budget, here at last is a STEREO amp which is almost a must for every STEREO fan! Housing two identical 27½ watt distortion-free amplifiers the SPA-55 is unsurpassed in quality and performance. The SPA-55 may be used as a STEREO amp, a bi-amp, and as a 55 watt Monaural unit.

Wired and tested \$79.95

Easy-to-build kit \$64.95

SPA-35 35 watt \$62.95

Easy-to-build kit \$49.95

#### ARKAY SP-6 STEREO CONTROL CENTER

The SP-6 is a completely self powered sensitive dual pre-amp with dual inputs and outputs. Engineered to fit your requirements today, as well as unparalleled flexibility. Output of both amps is individually adjusted by one control, reverse position, hi lo filters, etc.

SAVEL Easy-to-build kit \$39.95

Prices less cover-for panel mounting



#### ARKAY ST-11 AM-FM STEREO TUNER

Here, for the first time, is an AM-FM STEREO Tuner within the reach of every audiophile. Unmatched by one featuring 4 NV. for 20 db quieting. Variable AFC, Single front panel switch controls AM, FM or STEREO selection.

Wired and tested \$74.50

SAVEL Easy-to-build kit \$49.95



#### ARKAY SA-25 STEREO PRE-AMP PLUS ONE 25 WATT AMP

Here is the finest dual channel pre-amp and amp on one precisely engineered and designed chassis . . . an economical, practical way to convert to STEREO. When the SA-25 is attached to your present power amplifier it reproduces two separate channels of sound for STEREO from tape, records, and AM-FM. One easy, inexpensive step brings you the realistic, breathtaking magic of STEREO with Arkay's SA-25.

Wired and tested \$89.95

SAVEI Easy-to-build kit \$59.95

All prices 5% higher west of Mississippi NOW AT YOUR LOCAL DEALER!

FREE! Arkay Hi-Fi Stereo, with detailed specifications of Radio and Test equipment. Write today for your free copy.

122 CEDAR STREET **NEW YORK 6** 

February, 1959



Your advertisement can reach this mail-buying audience for only 25¢ per word . . . payable in advance (Check or M.O. please) . . . minimum 10 words. Closing dates are the 20th of 3rd preceding month i.e. copy for the April issue must be in our office by January 20th. Mail to ELECTRONICS ILLUSTRATED, 67 West 44th St., New York 36, N. Y. Word count: Zone number free. Figure one word: Name of state (New Jersey), name of city (New York); sets of characters as in key (14-D); also abbreviations as 35MM, 8x10, D.C., A.C.

#### **SAVE MONEY • ORDER BY MAIL**

#### . . FOR SALE

WORLD'S LARGEST Electronic Parts Catalog—New 1959 edition. Over 150, 1500 standard items sold through parts distributors at your fingertips. Complete product descriptions, specifications, prices: II,500 illustrations, 1,536 pages. Used by hams, hobbyists, experimenters everywhere. Only \$3.50 from local radio-TV parts distributors, or send check/money order direct. Radio-Electronic Master, 58 Madison Avenue, Hempstead, N. Y. Free 24-page Panel-Flashligh: Lamp Chart with Direct Order.

BUILDER-EXPERIMENTERS: WE want you on our mailing list. Send name and address to: Radio Workbench Magazine, Carlsbad, N. M.

MONEY SAVING Prices on tubes. TV, Radio, Transmitting and Industrial Types. New, 1st quality, guaranteed. Top name brands only. Government surplus and commercial test, lab and communications equipment in stock. Sell us your excess tubes and equipment. Unused, clean tubes of all types wanted. Send specific details in first letter. Write for "Green Sheet" catalog 25¢. Barry Electronics Corp., 512 Broadway, (Dept. El.), WA 5-7000, New York 12, N. Y.

RING-VALVE JOB while driving, \$6.00. Literature. Motaloy, Grantham 6, Penna.

PLASTIC LAMINATING Press. Also Book on Plastic Laminating for Profit and complete source of supplies. Write Harvey Kessler, Box 34, Madison, Minn.

TRADEIN TV \$6 Up. Also color. Write Justis, Newport, Del.

#### . . . BUSINESS OPPORTUNITIES

GROW MUSHROOMS. We buy mushrooms and pay high prices. Use cellar, shed and outdoors. Spare, full time, year round. We sell 100% pure Cultured Mushroom Spawn. Free Book. Mushrooms. Dept. 315, 2954 Admiral Way, Seattle, Wash.

VENDING MACHINES—No selling. Operate a route of coin machines and earn high profits. 32-page catalog free! Parkway Machine Corp., Dept. 33, 715 Ensor St., Baltimore 2, Md.

\$200. MONTHLY POSSIBLE, Sewing Babywear! No house selling! Information Free. Send name to Cuties, Warsaw 168, lad.

FREE "FRANCHISE Profit Letter" describes nationwide opportunities. Exclusive distributorships, dealerships, agency operations. Write today. National Franchise Reports, EI-528, 333 North Michigan, Chicago I.

LIFETIME INCOME! Free home business catalog. Guthries, 5123E Eagle Rock Boulevard, Los Angeles 41, Calif.

MAIL TRADE Magazine has moneymaking opportunities galore. Sample 25¢. Donovan, 79-E Greenbelt, Levittown, N. Y.

MAKE \$25-\$50 WEEK, clipping newspaper items for publishers. Some clippings worth \$5.00 each. Particulars free. National, 81-EX, Knickerbocker Station, New York City.

609 ODD SPARE-TIME Businesses.
Institute, Box 1001-EIA, Evanston, III.

\$1,000. MONTHLY POSSIBLE, raising Earthworms—African Giants. Backyard, Garage, Basement. Complete Illustrated Booklet, explains raising, feeding, packing, marketing. Only 25¢1 Ozark Worm Farm-E, Willow Springs, Mo.

MAKE MONEY mailing. Literature Free. 8007-E SE 65th Ave., Portland 6. Ore.

#### · · · HI-FI

TRANSISTORIZED POCKET Stereophonic Radio, AM-FM Short Wave. Information. Send stamped self-addressed envelope. Ekeradio, 650 N. Fair Oaks, Pasadena, Calif.

UNUSUAL VALUES. Hi-Fi components, tapes and tape recorders. Free catalog El, Stereo Center, 51 W. 35 St., NYC I.

PHONOGRAPH RECORDS cheap, postpaid. Catalogue. Paramount, Box 242-E, Williamsport, Penna.

CROSSOVER NETWORK Kits. Write Watson Industries. 110 Mildred Avenue, Venice, California.

#### . . EMPLOYMENT OPPORTUNITIES

COPYRIGHTED REPORTS. Best paying jobs with travel, adventure, promotions. Construction, aviation, shipping, oilfields, laborers, clerical, trades, supervisory, factory, unusual opportunities. Skilled — unskilled. Foreign — stateside, Men-Women. Only \$2.00 (\$2.25 Airmail) (COD'S Accepted), including registration-advisory service. Satisfaction guaranteed. Included free: Special reports on Alaska—Venezuela—South American opportunities—husband & wife foreign jobs. Research Services, Suite 514-El, Meramec Building, St. Louis 5, Mo.

PRINTING - ADVERTISING SALESMEN. Excellent moneymaking sideline selling Decalcomania Name Plates. Advertising Specialties. Sign letters, Automobile initials. Free Samples. "Ralco"-EI, Box L, Boston 19, Mass.

GUARANTEED HOMEWORK! Cash Commissions! Free Outfits! Hirsch, 1301-25 Hoe, New York City 59.

JOBS-HIGH Pay: USA, So. America, The Islands. All trades. Many companies pay fare. Write Dept. 72S, National Employment Information, 1020 Broad, Newark, N. J.

JOBS OVERSEAS. Reply to X-109, Hub Station, New York 55, N. Y.

EARN BIG Money. Be A Success. Tremendous Opportunities. Don't dream of success. Be one. Grasp your opportunity now by sending \$1.00 for U.S.A. Overseas Job List and Guide Book aiding you to get the job you want. Futures Unlimited, Dept. E, 222 West 33 Street, New York City I.

HIGH EARNINGS in electronic, electromechanical drafting, designing. Degree unnecessary. Technical Guidance, Box 1653, Boston 5, Mass.

#### . . . TAPE RECORDERS

THE AMAZING Electronic Educator offers exciting new concept in education. Free details. Sleep-Learning Research Association, Box 24-EI, Olympia, Wash.

TAPE RECORDERS, Hi-Fi Components, Tapes Unusual Values. Free Catalog. Dressner, 69-02 Z, 174 St., Flushing 65, N. Y.

#### . . . RADIO & TV

GIANT REPAIR Kit! For Radio and TV. Terrific for Servicemen, Experimenters, etc. Includes 5FP7 Test Tube, Service Hints, Schematics, Huge Parts Assortment, etc. Fabulous Buy At Only \$6.99. Allkit, Box 98, Midwood Station, Brooklyn 30, N. Y.

TRANSISTORIZED POCKET Stereophonic Radio, AM-FM Short Wave. Information. Send stamped self-addressed envelope. Ekeradio, 650 N. Fair Oaks, Pasadena, Calif.

DIAGRAMS FOR repairing radios, amplifiers, \$1.00; television \$2.00. Give make, model. Diagram Service, Box 672-EI, Hartford I, Conn.

TRANSISTOR EXPERIMENTERS: Amazing original circuit. Ciardi, 1119-C Luzerne, Scranton, Penna.

#### . . . EDUCATION & INSTRUCTION

ENGINEERING DEGREES Earned through Home Study. Electronics, Electrical, Mechanical, Civil, Physics. When writing, specify course desired. Pacific International College Of Arts And Sciences primarily a correspondence school. Resident classes also carried. 5719-E Santa Monica Blvd., Hollywood 38, Calif.

ATOMIC ENERGY Career—Home study, small monthly cost. Organize school club, 50¢ weekly per member. Atomic Energy Institute, (Signal Mtn. 2,) Tenn. IEARN ELECTRONICS, Radio, TV, Sonar, etc. at home in spare time with Christy's Complete Training Program. Valuable test kits, illustrated lesson manuals—Pay Later Plan. Christy Trades School, 3214 W. Lawrence, Dept. T-413, Chicago 25.

COMPLETE YOUR High School at home in spare time with 62-year-old school. Texts fernished. No classes. Diploma. Information booklet free. American School, Dept. X237, Drexel at 58th, Chicago 37,

"HYPNOTIZE . . ONE word . . . One fingersnap," on stage. Satisfaction—or refund. \$2. Hypnomaster, 846-L9 Sunnyside, Chicago 40.

LEARN WHILE Asleep. Exciting details free. Sleep-Learning Research Association, Box 24-El, Olympia, Wash.

#### ELECTRICAL SUPPLIES & EQUIPMENT

APPLIANCE PARTS Wholesale, Catalogue 25¢. Simelco, 26 South 20 Street, Birmingham 3, Ala.

ELECTRIC PENCIL: Engraves all Metals, \$2.00. Beyer Mfg., 10511-El Springfield, Chicago 43.

#### . . . PLASTICS

NEW, DO-IT-YOURSELF casting and molding Plastics! Make Beautiful and Unusual items. No Experience or Machinery Necessary. An Exciting Hobby, a Profitable Profession. Send 25¢ for Big 64 page Catalog listing Hundreds of Materials, Molds, Jewelry, Accessories and Complete Outfits. Castacraft Corp., Dept. E-72, P. O. Box 555, Palo Alto, Calif.

NEW LIQUID Casting Plastic clear, colors. Embed real flowers, minerals, biological specimens, delicate instruments, electronic parts. Also cold setting resin and fiberglass for laminating, casting, molding, coating. Manual 25¢. Castolite, Dept. 8-116, Woodstock, III.

#### . . . INVENTIONS & INVENTORS

INVENTIONS WANTED for manufacturers. Free details. Write Allen, 712 Davis Bldg., Dallas 2, Texas, Dept. J.

#### . . MISCELLANEOUS

SAYE 50% ON Vitamins. New, free catalogue lists all brands, formulas, prices. Compare and save. State vitamins now using. Vitamin Specialties, Box 4435-E, Philadelphia 40, Penna.

"RULE OTHERS with thoughts." (Telepathy.) Details—stamp. Clarion, 846-L9 Sunnyside, Chicago 40.

PENNY PRINTING, Letterheads, Envelopes, penny each. Minimum 50, 109 North Adams, Burlington, Iowa.

FREE CATALOG, postpaid printing, rubber stamps. DM Press, Sebastopol, Calif.

"COBRA. DEFENSIYE street-fighting tricks." Designed to help peaceful adults. \$2. Gaucho, 846-L9 Sunnyside, Chicago 40.

#### . . . STAMPS & COINS

100 LARGE U.S. commemoratives—only 25¢ with approvals. Wm. Rice, 87 Washington Ave., Kingston 37, N. Y.

INDIAN CENT plus Bargain Lists 10¢. Hutchinson's, Box 4747, Philadelphia 34, Penna.

FREE POSTAL Zoo! U. S., Australian Animal Stamps. Approvals. Barnes, 920 SW 28, Oklahoma City 9, Okla.

BEAUTIFUL STAMP albums and stamps. Send 20¢ for catalogue. New-Way Stamp, Lawrence 6, Mass.

UNITED NATIONS. Five different 10¢. Approvals. Anderson, 1112 Harrison, San Francisco 3, Calif.

TERRIFIC U.S. Price List Free! Bailey, 45 Bromfield, Boston 8-X, Mass.

#### . . DETECTIVES

DETECTIVES—WORK Home—Travel. Experience unnecessary. Detective Particulars free. Write, Wagner, B-125 West 86th, New York 24.

#### . . . MUSIC

SONGPOEMS AND Lyrics Wanted! Mail to: Tin Pan Alley, Inc., 1650 Broadway, New York 19, N. Y.

#### **Desert Into Oasis**

#### Coatinued from page 71

canals and onto farms once barren desert. Thanks to this controlled water supply, this desert is now producing multi-million dollar cotton, citrus and grape crops. Drought, a nasty word in the Southwest, is not the destructive ogre it once was.

Mormon Flat is tied to the distant Mesa switching station by a 25-cycle carrier current in a power line. At his duplex switchboard, the Mesa operator can make periodic checks on how the dam is functioning simply by glancing at a set of meters and dials. A loud alarm or a flashing light signals emergency trouble that can be rectified by other remote controls.

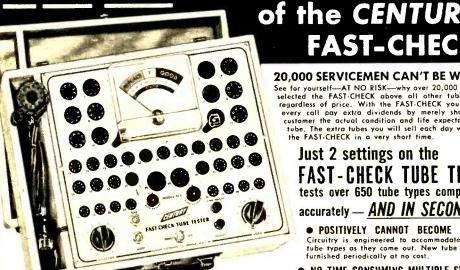
Once the operator has pushed the starting switch, electronics takes over through multitudes of relays to guide pre-set amounts of water from Canyon Lake into the main turbine penstocks through several lesser penstocks and water gates. After power has been generated, the water drops into the tail race and then flows on to Saguaro Lake of Stewart Mountain Dam, where it is again used for hydroelectric generation. From there it's used as irrigation water.

To put into operation the vast conversion at Mormon Flat, engineers had to install end devices on the multi-purpose line connecting the dam with the switching station to select out the carrier current. They had to install load limiting controls, synchronizing motors for the water gates, vast numbers of switches, relays and circuit breakers to actuate temperature, oil flow, air pressure and emergency shutdown equipment. Alarms of every description had to be placed where they would provide fail-proof operation.

Salt River Project officials are convinced that the conversion of Mormon Flat Dam to automatic remote control contributes greatly to its high efficiency, and plans for the conversion of another dam are now on the drawing boards.

Now, with this Salt River Project, the Arizona farmer can pick up his telephone and order water without waiting for uncertain rainfall. And from his position before the small switching panel in Mesa, the dam operator is not only controlling the 224' high Mormon Flat Dam 31 miles away, but in a sense he is controlling the destiny of thousands of persons living in an area which without irrigation water would soon return to desert.

## NO OTHER TUBE TESTER MADE-TANY PRICE-can MATCH the VALUE



Dimensions: Width: 145%" Height: 111/4" Depth: 43/8"

Special compartment accommodates line cord and Picture Tube Test Adapter

#### Picture Tube Test Adapter Included With Fast-Check

Enobles you to check all picture tubes (including the new shortneck 110 degree type) for cathode emission, shorts and life expectancy...also to rejuven-ate weak picture tubes. This feature eliminates the need of carrying extra instruments and makes the FC-2 truly an allaround tube tester.

FAST-CHECK'S low price is made possible because you are buying direct from the manufacturer.

in sturdy wood car rying case complete with CRT adapter...

**CN**50

Guaranteed for

One Full Year

#### 20,000 SERVICEMEN CAN'T BE WRONG!

FAST\_CH

See for yourself-AT NO RISK-why over 20,000 servicemen selected the FAST-CHECK above all other tube testersregardless of price. With the FAST-CHECK you will make every call pay extra dividends by merely showing your customer the actual condition and life expectancy of the tube. The extra tubes you will sell each day will pay for the FAST-CHECK in a very short time.

> Just 2 settings on the FAST-CHECK TUBE TESTER tests over 650 tube types completely, accurately - AND IN SECONDS!

- POSITIVELY CANNOT BECOME OBSOLETE Circuitry is engineered to accommodate all future tube types as they come out. New tube listings are furnished periodically at no cost.
- NO TIME CONSUMING MULTIPLE SWITCHING Only two settings are required instead of banks of switches on conventional testers.
- NO ANNOYING ROLL CHART CHECKING Tube chart listing over 650 tube types is conveniently located inside FAST-CHECK cover. New tube listings are easily added without costly roll chart replacement

## COMPARE FAST-CHECK WITH OTHER TESTERS RANGING FROM \$40 TO \$200

#### RANGE OF OPERATION

- Checks quality of over 650 tube types, which cover more than 99% of all tubes in use taday, including the newest series-string TV tubes, auto 12 plate-volt tubes, OZ4s, magic eye tubes, gas regulators, special purpose hi-fi tubes and even foreign even foreign tubes.
- Checks for inter-element shorts and leakage.
- Checks for gas content. Checks for life-expectancy.

## IMPORTANT FEATURES

- Checks each section of multi-section tubes and "Bad" on the meter scale • Less than 10 seconds required to test any tube • 41 long lasting phosrequired to test any tube • 41 long lasting phosphor-bronze tube sockets accommodate all present and future tube types . . . cannot become obsolete • 7-pin and 9-pin straighteners mounted on panel • Large D'Arsonval type meter is extremely sensitive yet rugged — fully protected against accidental burn-out • Special scale on meter for low current tubes • New tube listings furnished periodically at no cost • Compensation for line voltage variation.
- age variation.

Other testers may have some of the above features . . . but only the FAST-CHECK has them all!

#### SHIPPED (0)

Try the FC-2 before you buy it! No obligation to buy.

#### PAY IN SMALL MONTHLY PAYMENTS

Easy to buy if you're satisfied. Pay at net cash price . . . no financing charges.

NO MONEY REQUIRED WITH ORDER . . .

Y ELECTRONICS CO., Ir	IC. 111 ROOSEVELT AVENUE Dept. 402, Mineola, N. Y
	the state of the s

Rush the FAST-CHECK for a 10 day trial period. If not completely satisfied I will return the instrument within 10 days without further obligation. If fully satisfied I agree to pay the down payment within 10 days and the monthly installments as shown. No financing charges are to be added.

MODEL FC-2 . . . \$69.50 — Pay \$14.50 within 10 days. Balance \$11.00 monthly for 5 months.

Name	
Address	
City	F.O.B., Mineola, N.Y.







#### **NRI** Trained thes



"I knew pract about Electronic sons I started rej future looks f ACKERMAN Minn

"Thanks to NRL I operated successful Radio Repair sho Then not a job with WPAS now I am an engineer i WHPE." V. W. WORKMA Hagh Point, N. C.



"Have good jo shop plus a si my home. In from lowest pa man." V BAR Mail Post Card Below For SAMPLE LESSON

FREE

Shows how easy it is to Train at Home for Good

RADIO-TV JOBS

Find Out What NRI— Oldest, Largest Home Study Radio-TV School Can Do For You

The ABC's of SERVICING

Since 1914—NRI has been training ambitious men at home. Thousands have found NRI's training the way to higher earnings.

**← See Inside** 

NATIONAL RADIO INSTITUTE
3939 Wisconsin Ave.
Washington 16, D.C.

3¢ STAMP

# BIG NEWS!



# A RONDINE TURNTABLE IN KIT FORM

only \$39<sup>15</sup>

Fiso see the all-new, improved factory assembled Roodines at your dealer!

A fevolutionary presisting in the industry! A stereo turntable kit with traditionally superior Fek-O-Kut performance! It's engineered to give Rek-C-Kut's famous stient operation, attaining all traces of recommendation operation, attaining all traces of recommendations of the properties.

The kit contains the same exclusive, precision-machined turniable and benting-well used or all Rondine models. Assembly, easily and suickly to be deck plate. The motor installs on a specially-made recurring plate. A minimum number of workin parts go together accurately, in 30 minutes or less suffecting the simplicity and proble-free operation of Rek-O-Kut design. This how Rondine offers you superbounding, unmatched performance, the kind you need for better monaural reproduction, the kind you must have for steroef.

## ADVANCED FEATURES OF NEW RONDINE K-33 STERED TURATABLE!

e Single-speed (3345) Crown:Spindle Belt Drive: Custons-made endless-we'ves fabric belt with thickness held to \$\preceden 001. Adjustment for belf tension.

- \* Assembly, times, about 30 miliures, with simple tools, St. Noise levels 47,4b.
- # Motor: 4-pore, induction, designed and, built to Rek-O-Kut specifications.
- . Built-in strobs disc; for checking speed
- e Turntable: Heavy Cast Aluminum, lathe-braed. Tapered for easy-disc handling.

PERFECT TURNTABLE .MATE ... AUDAX FINEARM the only stereo tonearm in kit form!



Assembles in just 15 minutes, no mechanical skill reeded! A professional tonearm precision-engineered tashighest broadcast standards. You save over 50% emply because you assemble it yourse! It geniously sample for footproof speration, dependable performance, Takes all stereo cartridges. 127 mm—KT-12—25.50, 188 arm—KT-16—318.50.

#### **REK-O-KUT**

HIGH PUBLITY TURNTABLES - TURNTABLE AREA Engineered for the Studio - Designed for the Home



Fek-O-Kut Co.,	Inc.,	Dept.	EI-1,	38-19	1C8th	٤t.,	⊊orona	6 <b>8</b> ,	N.

Flease send me your new 1958 Catalogs.

PAME

ADDRESS

ZONE STA