


Wide Range LCR Measurements can be this quick and easy...



Just touch and read.

The new HP 4261A Digital LCR Meter brings you the accuracy and wide range of an impedance bridge, plus the speed of an automated digital test set. Eliminating bridge balancing and dial reading reduces the chance of human error significantly. Just set the FUNCTION switch and take the reading from the auto-ranging 3¹/₂-digit LED display. HP's auto-balance circuitry eliminates the tedious knobturning and ambiguous meter reading of manual impedance bridges.

The 4261A's auto-ranging feature gives you almost instant readings: inductance from 0.1 microhenries to 1900 henries; capacitance from 0.1 picofarads to 19.00 millifarads; resistance from 1 milliohm to 19.00 megohms; and dissipation factors from zero to 1.9. And you get all this measurement capability for only \$1,740.*

Options add computing power. The 4261A gives you a wide choice of optional configurations too, such as back-panel inputs and outputs that are compatible with the HP Interface Bus (conforming to IEEE 488-1975), for automated testing or data gathering under calculator or computer control. You can also order the HP 4261A with optional BCD outputs, and remote control features.

And it's versatile. The HP 4261A offers you the choice of two test-signal levels (50 mV or 1V), and

internal, external, or manual trigger. You can select DC Bias levels of 0, 1.5, 2.2, or 6V (or external) and test frequencies of 120 Hz or 1 kHz. You can make two-terminal measurements for general applications and three-terminal measurements, using a guard terminal, for high impedance measurements. Or, for extremely low-impedance measurements such as a very small inductance or a large capacitance, you can make four-terminal measurements.

Contact your local HP field engineer. He can show you many additional features and benefits that the HP 4261A offers.

*Domestic U.S.A. price only.





Sales and service from 172 offices in 65 countries. 1507 Page Mil Road, Palo Ato California 94304

THE SPECTRUM ANALYSIS SPECTRUM

The HP 140 family covers it. Precisely. Conveniently. Completely. From 20 Hz to 40 GHz.

Select normal or variable persistence display or choose

economy or high-resolution IF module. Then pick or change your frequency range by simply plugging in the appropriate tuning module.

20 Hz to 300 kHz

The 8556A tuner covers 20 Hz to 300 kHz and comes with a built-in tracking generator. It's calibrated for measurements in both 50 and 600 ohm systems, with accuracies better than ±1 dB.

1 kHz to 110 MHz


The 8553B takes you from 1 kHz to 110 MHz with -140 dBm sensitivity. Signals can be measured with ±1¼ dB accuracy. Choose the companion tracking generator/counter for wide dynamic range swept frequency measurements and precise frequency counting.

100 kHz to 1250 MHz

Use the 8554B tuning section to cover the 100 kHz to 1250 MHz range. Measure with ±134 dB accuracy. Its companion tracking generator (500 kHz to 1300 MHz) also works with the 8555A tuning section.

10 MHz to 40 GHz

For 10 MHz to 40 GHz, choose the 8555A. Its internal mixer covers to 18 GHz, accessory mixer for 18-40 GHz. Maximum resolution is 100 Hz. Measure with ±13⁄4 dB accuracy to 6 GHz, ±23⁄4 dB to 18 GHz. For wide scans free from unwanted response between 10 MHz and 18 GHz, add the automatic preselector.










No matter what range you're working in, you need reliable unambiguous answers. HP's spectrum analyzers give you accurate measurements over wide, distortion-free dynamic ranges, time after time. Easy operation too, with front panel markings that really help reduce the possibility of operator error.

But there's much more. Call your nearby HP field engineer or write for the full story on HP's spectrum analyzer spectrum.



Sales and service from 172 offices in 65 countries. 1501 Page Mill Road Palo Alto California 94304

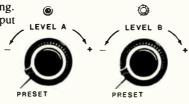


Everything you're likely to need. The HP 5328A.

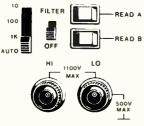
Here's a counter so versatile, it can really be called universal. You get high accuracy, operating ease and a low price tag of just \$1300* It's modular so you can buy the capability you need. Not more. Not less. Start with the basic 8-digit instrument with 100 MHz frequency range and 100ns single shot T.I. resolution. You also get period, 10 ps time interval averaging, ratio, scaling and totalizing. Then you can add more: 512 MHz with 9 digits and 15 mv sensitivity; time base aging \leq 5 x 10 ¹⁰/day; and 10 ns single shot time interval with improved averaging. But look what else you get:

UNIQUE TRIGGER LIGHTS


tell you what's happening. They're on when the input is greater than trigger level and vice versa. And they blink when the input channel is triggering from 0 to 100 MHz. Standard.



UNIQUE BUILT-IN DVM gives an instant accurate digital



display of trigger levels. Or use this option to measure external voltages 10 μ v to 1100V auto-ranged, integrating, full floating, high common-mode rejection with switchable input filter. Optional. HIGH SPEED MARKERS show just what your counter is



doing with your input waveform. Use the markers on the second channel of your scope to see where the counter is triggering. Really useful thanks to the 5328A's 100 MHz ECL outputs. Standard.

EASY SYSTEMS INTERFACE with the HP Interface Bus

simplifies integration of the counter into a system. You get this programmability plus standard format



data output with a single connector. Optional.

ARMED MEASUREMENTS solve difficult dynamic



measurement problems. The counter goes to work when your command tells it to. Ideal for burst frequency or sweep generator linerarity measurements. Standard.

These are just a few things, of course. There are many more thoughtful engineering innovations that combine to give you everything you're likely to need in a general purpose, medium-priced counter for a long time to come. We talk about them in our 12 page booklet. Write for one or ask your nearby HP field engineer for a copy. We want you to find why we call this universal counter universal.



Sales and service from 172 offices in 65 countries. 1501 Page Mill Road Palo Arto California 94304

Tror

31 Electronics Review

PERIPHERALS: Magnetic heads to be built with thin films, 31 CITIZENS' BAND: Transceiver sets flunk FCC tests, 32 PHOTOVOLTAICS: Thin-film silicon cells reach 5% efficiency, 33 Silicon ingots going to 6 inches in diameter, 34 INDUSTRIAL: Lasers grade lumber, monitor oil spills, 36 Numerical-control system uses microprocessor, 40 CONSUMER: I²L chip decodes Teletext for Texas Instruments, 40 PACKAGING & PRODUCTION: New case adjusts to fit instrument, 42 NEWS BRIEFS: 42

PACKAGING & PRODUCTION: Test system stores crystal data, 44

53 Electronics International

JAPAN: In-house data link uses two wire pairs, 53 AROUND THE WORLD: 53

65 Probing the News

COMMUNICATIONS: Congress delays action on AT&T bill, 65 Tri-Tac switch stays in step, 68 YOU AND YOUR CAREER: EE job market improves gradually, 70 COMPANIES: Giant Philips flexes muscle, 72 MICROPROCESSORS: The 8080 looks like a bandwagon, 76

89 Technical Articles

CONSUMER ELECTRONICS: The winning ways of video games, 89 SOLID STATE: MOS moves into higher-power applications, 98 DESIGNER'S CASEBOOK: Auto intrusion alarm uses C-MOS, 104 Hardware helps in tracing microprocessor program, 105 One-op-amp oscillator keeps sine-wave amplitude constant, 107 MICROPROCESSORS IN ACTION: 110

8-bit chip can control data networks, 110

Controller has high-speed bit-manipulation capability, 112 Engine-temperature monitor warns pilot of danger, 114 Soot blowers respond to orders of CPU chip, 115

ENGINEER'S NOTEBOOK: Converting voltage to inverse square, 118 Four-function calculators time chess matches, 119

125 New Products

IN THE SPOTLIGHT: Probe button holds multimeter display, 125 COMPONENTS: Circuit board rotates with switch's shaft, 126 INSTRUMENTS: Voltage, current source is programable, 132 SUBASSEMBLIES: Rms-to-dc converter spans 8 MHz, 143 DATA HANDLING: Tape cartridge holds 10 megabytes, 150 MATERIALS: 160

Departments

Publisher's letter, 4 Readers' comments, 6 News update, 8 Editorial, 12 People, 14 Meetings, 20 Electronics newsletter, 25 Washington newsletter, 49 Washington commentary, 50 International newsletter, 55 Engineer's newsletter, 122 New literature, 162

Highlights

The cover: Electronic games flourish, 89

It looks as though games will be the next major consumer electronics market. Expansion to include more home video games and more arcade and pinball machines is being fueled by large-scale integration. And new companies aimed at the market are vying with established firms.

Cover illustration is by Bob Clarke.

The crowd gets bigger around the 8080, 76

Does the addition of National Semiconductor to the camp of 8080 second sources mean that the Intel family is on its way to becoming the standard in the general-purpose 8-bit microprocessor market?

MOS finds a new home in power applications, 98

A family of field-effect transistors with the V-groove MOS structure brings the pluses of metal-oxide-semiconductor technology to power applications up to 25 watts. Solid-state power switching and linear power designs should benefit from this move beyond low-power circuitry.

Microprocessors solve design problems, 110

Four descriptions of the applications of microprocessors inaugurate our new series of designers' reports on how they tackled specific engineering problems with specific devices.

And in the next issue . . .

A compact data-acquisition system in a single package . . . an approach to microprocessor programing . . . a new family of dedicated microcontroller chips.

Electronics

EDITOR-IN-CHIEF: Kemp Anderson

EXECUTIVE EDITOR: Samuel Weber

MANAGING EDITOR: Arthur Erikson, International

SENIOR EDITORS: Laurence Altman, Ray Connolly, Lawrence Curran, John Johnsrud, H. Thomas Maguire Stephen E. Scrupski

ART DIRECTOR: Fred Sklenar

ASSOCIATE EDITORS: Howard Wolff, Gerald M. Walker, Alfred Rosenblatt

DEPARTMENT EDITORS Aerospace/Military: Bay Connolly Circuit Design: Don Blattner Communications & Microwave Richard Gundlach Components: Lucinda Mattera Computers: Stephen E. Scrupski Consumer: Gerald M. Walker Industrial: Margaret A. Maas Instrumentation: Andy Santoni New Products: H. Thomas Maguire Michael J. Riezenman Packaging & Production: Jerry Lyman Solid State: Laurence Altman

CHIEF COPY EDITOR: Margaret Eastman

COPY EDITORS: Everett C. Terry, Ben Mason

ART: Charles D. Ciatto, Associate Director Patricia Cybulski, Assistant Director

EDITORIAL SECRETARIES: Janet Noto. Julie Gorgoglione, Penny Roberts

FIELD EDITORS

Boston: Lawrence Curran (Mgr.), Pamela Leven Los Angeles: Larry Waller (Mgr.) Midwest: Larry Armstrong (Mgr.) New York: Ron Schneiderman (Mgr.) San Francisco: Bernard Cole (Mgr.) Judith Curtis Washington: Ray Connolly (Mgr.) Frankfurt: John Gosch London: William F. Arnold Paris: Arthur Erikson Tokyo: Charles Cohen

McGRAW-HILL WORLD NEWS Director: Ralph R Schulz Brussels: James Smith Madrid Dom Curcio Milan: Andrew Heath Moscow: Peter Gall Paris: Joel Stratte-McClure Stockholm: Robert Skole Tokvo: Colin Gibson

PUBLISHER: Dan McMillan

DIRECTOR OF MARKETING: Pierre J. Braudé MARKETING ADMINISTRATION MANAGER: Wallis Clarke

CIRCULATION MANAGER: Nancy L. Merritt MARKETING SERVICES MANAGER: Tomlinson Howland

RESEARCH MANAGER: Margery D Sholes

With all the action in the microprocessor area these days, it's a tough job keeping track of all the members of the ever-growing microprocessor families. Trying to stay abreast of all specifications, characteristics, applications, and the like for each and every microprocessor is a heavy burden.

So we're expanding our coverage of applications with a new design series-Microprocessors in Action. You'll find the first installment on page 110, where, in the initial four articles, we detail how individual designers or design groups successfully applied a microprocessor to solve a particular circuit need.

We invite contributions to this new series. If you are tickled with the way you and a microprocessor surmounted an engineering problem, let us know about it, so we can share the details with other readers.

Things are looking up again in the job market-and not just for those graduating from engineering school. But, while there are indications that hiring of EEs in general is expanding, there are still disappointments for the EE with 15 or 20 years of experience. Those, in a nutshell, are the conclusions of a recent survey of schools and companies conducted by *Electronics*.

Associate editor Jerry Walker, who conducted the survey, says that the general business upturn has generated the rosier hiring picture. "A burst of job openings has come since May, a sign that electronics companies had hedged their confidence in the strength of business recovery until they got a look at second-half projections. Nevertheless, engineering schools from coast to coast re-

port that newly minted bachelors, masters, and Ph.D.s are now getting jobs."

Publisher's letter

For a complete rundown of what qualifications are in demand and where salaries are going, turn to our Probing the News story on page 70.

The issue of competition in the telecommunications industry is an explosive one. Giant AT&T and numerous independent telephone companies are lined up on the side of renewing or even stiffening the old noncompetitive telecommunications ground rules. The Federal Communications Commission, the White House Office of Telecommunications Policy, and a number of common-carrier and equipment companies are lined up on the side of increasing competition. Both sides say their approach is more truly in the public interest.

The Congress, which is inundated by bills relating to the issue, has decided that an election year is not the time to sort out the complexities of the problem. Instead, serious consideration of legislation that would reestablish AT&T's noncompetitive position has been put off till next year, when another Congress will be in session.

But, while the debate may become muted for the next few months, the hot potato is still very much on the fire. For a summary of the controversy over monopoly vs competition in telecommunications, read our Probing the News article that starts on page 65.

June 24, 1976 Volume 49, Number 13 93,584 copies of this issue printed

Published every other Thursday, by McGraw-Helt Inc. Founder James H McGraw 1860-1948. Publication oftice 1221 Avenue of the Americas. N.Y. N.Y. 10020. second class postage paid at New York N.Y. and additional mailing offices Executive editorial circulation and advertising addresses Electron-ics. McGraw-Hell Building 1221 Avenue of the Americas. New York N.Y. and additional mailing offices Executive editorial circulation and advertising addresses. Electron-Stell-4879 Cable address M.C. G.R. A.W. H.L.L. N.E.W.Y.O.R.K. Subscriptions limited to professional persons with active responsi-bility in electronics technology. Publisher reserves the right to reject non-qualitied requests. No subscriptions accepted without complete demitication of subscriber name title oposessions 512.00 one year \$30.00 three years Canada and Newco \$14.00 one year \$32.00 three years. Europe \$35.00 one years \$37.50 000 per year Limited quota of tiblscriptions available at higher-than-basic rate for persons outside of tield service as follows U.S. and possessions and Canada \$25.00 per year Europe \$40.00 Japan Israel and Brazil \$85.00 all other countries \$50.00 Single copies \$40.00 Please allow four to eight weeks for shipment


Officers of McGraw-Hill Publications Company Gordon L Jones President Paul F McPherson Executive Vice President J Etion Tuo-ing Executive Vice Presidenti-Administration, Gene W Simpson Group Vice President Senior Vice Presidents Jahes Backburn, Circulation John B Hoglund Controller, Ralph R Schulz Editorial, David G Jen-sen Manulacturing Vice Presidents James E Boddort, Planning & Development Edward E Schirmer Marketing Administration Officers of the Corporation Harold W McGraw JP President Chiel Executive Officer, and Chairman of the Board, Robert N Landes Sen-ior Vice Presidenti and Secretary, Ralph J Webb, Treasurer Title registered in U.S. Patient Office Copyright O1976 by McGraw Hill Inc All Inghts reserved The contents of this publication may not be reproduced in whole or in part without the constin of Lopyright owner. Subscribers The publisher upon written request to our New York of the from any subscriber. Agrees to refund that part of the subscription price applying to copies not yet mained Please send change of address orficulation Manager Electronics at address below Change of address orficulation for change to become effective Postmaster Please send form 3579 to Fullyillement Manager Electron-ics P O Box 430 Hightstown N J 08520

All function generators need WAVEGUARD[™] because nobody's perfect!

Accidents happen! With the high density of today's circuit boards, it's easy to damage your present generator by accidentally touching a voltage source with the output probe.

WAVEGUARDTM protects against this kind of accident. Without WAVEGUARD it costs you both valuable design time *and* money to repair.

When you invest \$495 in our Model 5100B, you have 15 waveforms at your probe tip, protected by WAVEGUARD — the only sure way to keep your generator functional. Remember, The WAVEMAKERSTM from Krohn-Hite are the only guys who offer WAVEGUARD. Call (617) 580-1660 or any of the offices listed below.



Avon Industrial Park, Avon, Mass. 02322 • (617) 580-1660, TWX 710-345-0831

SALES OFFICES ALA., Huntsville (205) 534 9771 ARIZ., Sccrtsdale (602) 957 9110 CAL, San Jose (408) 292 3220 Inglewood (213) 674 EB50 COL., Denver (303) 773 1218 CONN., Glastonbury (203) 633 0777 FLA., Ortando (305) 894 4401 GEO., Atlanta (404) 448 2365 HAMAII, Honolulu (808) 941 1574 ILL, Des Plaines (312) 298 3600 IND., Indianapolis (317) 244 2456 MD., Baltimore (301) 321 1411 MASS., Lexington (617) 851 8620, MINN., Minneapolis (612) 884 4336 MO., Kansas City (816) 454 5836 St Louis (314) 423 1234 N.C., Burlington (919) 227 3639 N.J., Cherry Hill (609) 482 0059 N.M., Albuquerque (505) 255 2330, N.Y., E Syracuse (315) 437 6666 Rocrester (716) 282 220 Vestal (607) 785 9947 Elmont (516) 488 2100 OHIO. Cresterland (216) 729 222 Dayton (513) 434 8993 OKLA., Tulsa (918) 299 2676, ORE., Portland (503) 297 2248 TEX., Addison (214) 610 400 Houston (910) 881 552 VA., Falls Church (703) 573 8787 MAS4., Bellevue (206) 454 3400 CANADA, Montreal Quebee (514) 341 7630 Ottawa Ontario (613) 235 5121 Toronto Ontario c416) 445 9900 Vancouver British Columbia (604) 253 5555 Halitax. Nova Scotia (902) 454 8321 St John s Newtoundland (709) 726 2422

5



New PuriTan[™] all-tantalum capacitor from Tansitor.

Qualified to MIL-C-39006/22A (CLR79)

Developed for the most stringent conditions in aerospace applications, the PuriTan all-tantalum capacitor is a major advance in capacitor capability.

The new PuriTan capacitor solves your problems with:

- Superior AC ripple characteristics
- Reverse voltage capability
- Excellent capacitance stability
- True glass-to-tantalum hermetic seal
- Low ESR
- Low DC leakage

For complete information on the PuriTan all-tantalum capacitor and/or other Tansitor capacitors, call your local Tansitor representative, or contact:



West Road, Bennington, Vermont 05201 Phone: (802) 442-5473 TWX: (710) 360-1782

Specialists in Tantalum Capacitors

TM Trademark of Tansitor Electronics

Readers' comments

Updating Ispice's results . . .

To the Editor: In "Choosing the right programs for computer-aided design" [April 29, p. 102], Fig. 1 shows execution time for the central processing unit versus the number of inverter stages for different programs running on an IBM 370 computer. The data displayed for the Ispice program is, in actuality, virtual processing units, a measure of computational capacity used by National CSS. To obtain a reasonably accurate estimate of actual CPU time on an IBM 370, one should divide the VPUs by 10. This means that Ispice actually is considerably more efficient than implied by the figure.

Alan W. Schwartz National CSS Inc. Norwalk, Conn.

• "Ispice is a good program and very cost-competitive," says Prof. James C. Bowers, who directed the study on which the article was based. "However, the VPU is a fictional unit used by National CSS in marketing the program. Conversion of VPUs to CPU time is not meaningful, and hence no validated time comparison of Ispice to other programs is possible. A note to this effect appears in the final report, now at the printer."

. . . and revising Uccap's figures

To the Editor: Since we performed the circuit analyses upon which the Uccap graphs in Fig. 2 of the April 29 article on computer-aided design are based, we accept the blame for the large errors shown. But the circuits we analyzed are not the circuits shown.

The trouble occurred because the Uccap capacitor model contains built-in series and shunt resistors. The default value for the series resistor is 0.1 Ω , which, for most applications, is a reasonably small value and causes no problems.

The two circuits used in the study, however, contained only $1-\Omega$ resistors. Thus the $0.1-\Omega$ resistor became a significant factor in the circuit analyses. When the two circuits were reanalyzed using $0.001 \ \Omega$ for the series resistor, the results improved dramatically. One of the early time points showed a 16% error, and the other errors in both circuits were under 3%.

In all fairness, several other programs evaluated in the study also contain capacitors with built-in resistors. This probably accounts for most of the large errors shown for these programs.

A computer run of the two circuits analyzed with and without significant values for the series resistor can be obtained by writing me.

Ed Lewis

University Computing Company Dallas, Texas

It's all in the sharing

To the Editor: I take issue with the statement that our Telecommunications Management and Control System has application only for users with monthly toll billing of \$12,000 or less [April 15, p. 30].

The inherent cost advantages of sharing the most expensive and complex portion of the telecommunications-control system—the central computers—allows TDX to price services competitively with any stand-alone system.

In addition, other service features—including 24-hour central-facility maintenance, TDX-generated call-detail reports, automatic updates on tariff changes, modular expansion capability, and ongoing facilities-management support—make our services an attractive alternative to any customer, regardless of size, who needs to control long-distance communication expenses.

William E. Richards TDX Systems Inc. McLean, Va.

Correction

The AMD bipolar microprocessor described in "Designers gain new freedom as options multiply" [April 15, p. 99] uses 11 types of chips, not 11 single chips. The 16-bit system in Fig. 10 would take 34 devices (not including interrupt-control and businterface chips), compared to about 200 TTL packages.

Our thanks to Gopal Ramachandran of Intersil Inc. and Dan Wilnai of Fairchild Semiconductor for pointing out this error.

For optimum powering of 1" spaced PC boards—and shipped with the pronto challenge

Here are the first flat power transformers for your high density PC board packaging problems—from Signal, the world leader in off-the-shelf transformers and chokes. **Flat**, LP's deliver 6VA in less than 0.85" height or, you can squeeze 12VA into 1.06" of head room.

Field-Free: LP's use Signal's split-bobbin, balanced-coil, hum-bucking construction. This semi-toroidal configuration significantly reduces magnetic field radiation which can cause havoc with sensitive IC's or low-level circuits. And the LP's split-bobbin provides unprecedented insulation and isolation. Minimal electrostatic coupling suppresses line noise and prevents false triggering of digital circuits. Ideal for medi-

cal, industrial or other low leakage applications!

dual primaries

are standard. Each of the 22 standard designs

Flexible: 115/230V 50/60Hz

INDICATES LIKE POLARITY



provide dual secondaries for either dual isolated DC ouputs, series connected for dual complementary supplies with common return, or paralled for double current rating.

The Pronto Challenge: We ship your prototypes (up to 4 pcs.) in 48 hours or you get Polaroid's new Pronto[™] camera, free! But don't get your hopes up too high—we rarely miss! That's why thousands of companies swear by Signal, for quality, value and complete satisfaction. Free— Our complete catalog with over 1,000 standard transformers and chokes, from 1 to 10,000 VA. All are available from stock, and all at low, factory-direct prices—prices made even lower by our enormous volume. Contact— Signal Transformer Co., Inc., 1 Junius Street, Brooklyn, N.Y. 11212; (212) 498-5111. Telex 12-5709.






Circle 7 on reader service card

RELEADED

Get the scope you need-Now!



Our "Instrument Professionals" will tell you which scope will do the job best, at the lowest cost, make immediate delivery and guarantee performance.

Write or call for data on our other specialties: Instrument Leasing • Computer Peripherals • Equipment Sales • Instrument Service. Circle 8 on reader service card



Div. Continental Leasing Co., Inc. 175 Middlesex Turnpike, Bedford, MA, 01730 (617) 275-0850

Metuchen, NJ (201) 549-8500; Gaithersburg, MD (301) 948-4310; TX (214) 357-1779; Elk Grove, IL (312) 439-4700; Costa Mesa, CA (714) 540-6566; Santa Clara, CA (408) 735-8300; Los Angeles, CA (213) 477-7521

News update

SMC Microsystems Corp. of Hauppauge, N.Y., is still in the throes of developing a synchronous data-link control for Digital Equipment Corp., the Maynard, Mass., minicomputer maker. DEC is funding the device's development program [Electronics, June 26, 1975, p.25]. Arthur Sidorsky. SMC vice president for sales, says his firm is still pushing the program hard and is not far from making circuits. "We are still in the design stages, as we more or less have been trying to hit a moving target," he says. One of the changes in the program that has caused a delay is the switch from a fixed to a variable information control field. Initial deliveries to Digital are expected in the near future, says SMC.

The whole concept of synchronous data-link control, pioneered by IBM, is backed by the makers and purchasers of data-transmission equipment, not to mention semiconductor manufacturers who would like to sell SDLC devices. Simply, it is a bit-oriented, fully duplex protocol; most present protocols are half duplex and character oriented. It also promises to overcome propagation delay and improve line utilization by permitting more frames to remain temporarily unacknowledged.

While the Air Force has been forced to put off its study of emitterfollower logic [Electronics, Jan. 22, 1976, p. 35], TRW's Defense and Systems Group is going full speed ahead. It is marketing a 16-bit multiplier that uses EFL to achieve a 200-nanosecond multiply time. The bipolar LSI device, with compatible TTL inputs and outputs, is described by the firm as a "very ambitious logic chip," incorporating some 5,000 logic gates. It is capable of replacing 50 equivalent MSI parts, says a spokesman, and is intended for minicomputers, aerospace dedicated signal processing, and specialized instrumentation. The multiplier is the first of a bipolar LSI line to be introduced in the next few months by the TRW group.







AN/USM-341

The only multimeter designed and tested to MIL-T-21200, Class II - for flight line operation at sea or on land; from the originator of the Digital Voltmeter.

Outstanding Features Include:

- Operates from -40°C to +71°C!
- Measures DC volts in five ranges (100 mV to 1000V), AC volts in four ranges (1V to 1000V), ohms in five ranges (1 k Ω to 10 M Ω) and ratio in three ranges (1V to 100V).
- Four and one-half digits with 0.01% accuracy.
- Automatic polarity.
- Automatic and manual ranging.
- Overload indication.
- Bright digital display for direct sunlight reading.
- Self-test feature for function and digital displays.
- Operates from 115 VAC, 50/400Hz.
- Includes EMI and RFI shielding.
- With few exceptions, the electronic components are contained in plug-in modules to permit fault isolation and repair in a minimum of time.
- Case is watertight, explosion proof, dustproof, vibration and shock resistant, and virtually indestructible.
- Size: 7" H x 10.3" W x 10.5" D.
- Weight: 13 lbs.




Non-Linear Systems, Inc. Originalor of the digital voltmerer. Box N, Del Mar, California 92014 Telephone (714) 755 1134 TWX 910-322 1132

Circle 169 on reader service card

PRECISION.

The mark of a Pro. Like P&B. Time delay relays with up to \pm .05% repeatability. And delay times to a year or more.



That's the kind of precision you get with Potter & Brumfield CG Series relays. And there are many more P&B time delay relays to meet virtually any requirement. Including ... R12, R13, R14, R15 Series. Sophisticated circuitry usually found in more expensive

relays. Repeatabilities to ± 3%; time delays to 600 sec.

Low cost R16 Series. Easily mounted p.c. board module. Delay on operate ranges: 0.2 to 2, 2.0 to 30, 5.0 to 100 sec. Potentiometer or resistor adjustable.

R52 modules. Inexpensive way to make all but a few 6,12 or 24 VDC P&B relays into time delays. Resistor adjustable timing ranges from 0.2 to 100 sec.

Also low profile, solid state hybrid, adjustable and non-adjustable-even dry reed. With every type of termination, too!

Design for precision. Specify P&B. See your P&B sales representative, or P&B Pro Shop Distributor. Or, contact Potter & Brumfield Division AMF Incorporated, Princeton, IN 47671. Telephone: 812-386-1000.

European address: Electrical Products Group, AMF International Limited, AMF House. Whitby Road, Bristol BS4 4AZ, England. Telephone: (0272) 778383, Telex: 449481, AMMAFOCO, BRSTL.

Go with the Pros and you can't go wrong.



Circle 9 on reader service card

Microprocessing becomes a buyer's market.

If you're a MOS microprocessor customer, the last few years haven't been a whole lot of laughs.

One supplier had all the good stuff, made all the rules, told you what you could buy. And when. And for how much.

But something happened to change all that: Advanced Micro Devices.

We make the best microprocessor in the world, the Am9080A, and we make all the support circuits you need. They're yours now, off the shelf, at competitive prices. That's right. Competitive.

But we make more than microprocessor products. We make you a promise:

We'll sell you any part, in any quantity, bundled or unbundled. You're the customer.

So, if you suddenly find yourself having an easier time buying microprocessors, just remember why. And who. If you're shy, and you're just not sure how to say thank you, an order would be really nice. Write or phone Advanced Micro Devices.

The Buyer's Market.

Our	s and Theirs.					
Specification	AMO	Intel				
Minimum Instruction Cycle Time	1 microsecond	1.3 microseconds				
Maximum Power Dissi pation (at 1.3 microsec						
070)	829 milliwatts	1307 milliwatts				
Output Drive Minimum Input High	3.2mA 4V	1.9mA 45V				
Voltage	3.0V	4 3 V				
MIL STD 883	Standard	Special				
Price per 100	\$21.00 Am9080A	\$40.00 (C8080A)				

Ours and Ours.

(Am9080A System Circuits)

AMO Part Number	Oescription	Availability	AMO Part Number	Oescription	Availability	
	CPU			Mask Programmable Read-Only Memor	ies	
Am9080A/-2/-1/-4	Speeds to 250 nsec. 0 to 70°C	in Dist. Stoc «	Am9208/B/C/O	1K ×8 Speeds to 250 nsec.	Available Now	
Am 9080A/-2	Speeds to 380 nsec. - 55 to + 125°C	In Dist Stock	Am9214 Am9216B/C	512 x 8 500 nsec. 2K x 8 300 nsec.	Available Now Available Now	
Sta	tic Read/Write Random Access	Memories		Erasable Read-Only Memories		
Am9101A/B/C/O	256×4 22 Pin Speeds to 250 nsec.	P Dist Stock	Am1702A	256 x 8 1.0 usec.	in Dist, Stock	
Am91L01A/B/C	256 × 4 22 Pin Speeds to 300 nsec,	In Dist. Stock	Am2708	1024×8 450 µsec.	3rd Q. 1976	
Am9102A/B/C/O	"K x 1 16 Pin	In Dist. Stock	Processor System Support Circuits			
	Speeds to 250 nsec.		Am8212	8 bit I O Port	In Dist Stock	
Am91L02A/B/C	"Kix1, 16 Pin Speeds to 300 risec.	In Dist, Stock	Am8216	Non-Inverting Bus Transceiver	3rd Q 1976	
Am9111A/B/C/O	256 x 4 18 P h Speeds to 250 nsec.	In Dist Stock	Am8224 Am8226	Clock Generator Inverting Bus Transce ver	In Dist_Stoc⊬ 3rd Q, 1976	
Am91L11A/B/C	256 × 4 18 Pin Speeds to 300 nsec.	In Dist, Stock	Am8228 Am9557	System Controller Direct Memory Access Controller		
Am9112A/B/C/O	256 x 4 16 Pin Speeds to 250 nsec.	In Dist. Stock	Am9559 Am25LS 138	Priority Interrupt Controller	Ist Q. 1977 In Dist Stock	
Am91L12A/B/C	256×4 16 Pin Speeds to 300 nsec.	In Dist. Stock	Am25LS139 *Am25LS240	Dual 1 of 4 Decoder 8 bit Inverting Bus Transceiver	In Dist. Stock	
Am9130A/B/C/O/E	1024 × 4 22 Pin Speeds to 200 nsec.	In Dist. Stoc+	'Am25LS241	8 bit Non Inverting Bus Transceiver	3rd Q, 1976 3rd Q, 1976	
Am9140A/B/C/O/E	4096x1 22 Pin Speeds to 200 nsec.	in Dist. Stoce	*Am25LS273 *Am25LS374 *Am25LS377	8 bit Common Clear Latch 8 bit 3 state Latch 8 bit Common Enable Latch	3rd Q, 1976 3rd Q, 1976 3rd Q, 1976	
Oyna	mic Read/Write Random Acces	s Memories		o on common enable calch	310 Q. 1976	
Am9050C/0/E	4K x1 + 2 P n Speeds to 200 risec,	In Dist, Stoc+	-			
Am9060C/0/E	4K x 1 18 Pin Speeds to 200 nsec .	In Dist, Stock	"All compine high perio	prmance and low power in space saving 2	20 ріпіраскаде	

Advanced MOS/LSI

Advanced Micro Devices • 901 Thompson Place, Sunnyvale, California 94086 • Telephone (408) 732-2400 • Distributed nationally by Hamilton/Avnet, Cramer and Schweber Electronics.

Editorial

Facing up to corporate responsibilities: to the public . . .

To hear some people talk, the free enterprise system is on its last legs. One of the biggest symptoms, they say, is the sudden and rapid decline in public confidence in business. David Packard, chairman of Hewlett-Packard Co., for example, told the recent Spring Conference on Consumer Electronics that "the confidence and the respect of the people of this country in business and industry is at the lowest level that I can recall."

But, where other observers are content to cite outside influences, from excessive Government regulations to hyperactive consumerism, Packard moves an important step further. He says of the crisis: "American business managers have not lived up to their responsibility to our society." Had business taken the lead in some crucial areas, such as equal employment, safety in the workplace, and consumer protection, there would have been no pressure on the legislators to force a change in corporate attitudes. The flood of illegal payoffs, of course, has served to confirm the public's poor opinion of business.

Yet despite the best intentions of the more responsible corporate leaders, a decision or action somewhere down the organizational chart can damage the company in the public's eye. Therefore, to be fully responsible, management must go all out to convey its sense of what is expected of all its employees. It is essential for the code of ethics, often unwritten, that guides a corporation's top management to be communicated to—and constantly and consistently applied by—all a company's members.

. . . and to the employees

Once again the pace of hiring engineering graduates has followed the pickup in the pace of business in the electronics industries. But as the newly minted EEs move out into industry it's worth pausing to wonder if their choice of career will offer a lifetime of employment. There's a familiar pattern at work. Increased recruiting and more job offers for the degree winners, at slightly higher salaries than last year, are accompanied by enthusiastic reactions among the representatives of the engineering education industry. Job prospects for EEs with less than five years' experience improvement, although the veteran engineer still meets a cold reception.

Indeed, what about those engineers in the upper wage brackets who each year see the new flock of graduates as a potential threat? The employment structure seems designed to have the older, experienced EEs either leap onto management career ladders or else drop out in order to make room for the newcomers.

Only in recent years has it become clear that EEs face a mid-career crisis and that this year's enthusiastic graduate may be another year's frightened veteran. The solutions offered do not seem to be immediately workable. There are those who say forget the lifetime career, engineering is an excellent preparation for other livelihoods. Still others have responded with calls for more training and job counseling. Some would put limits on number of EEs entering the field. And others want to increase the employment base by expanding Government spending on technology-related programs.

More and more EEs are coming to the idea that an engineers' union would provide enough muscle to guarantee seniority in holding jobs. On the other hand, a good number believe that the present system is selfregulating, albeit with a certain amount of oscillation in supply and demand, and should not be altered artificially.

It is one of the responsibilities of top management to take a hand in this career dilemma. It's time for top management to review hiring and firing policies, not just because of the legal implications, but simply because it's right to do so—not a bad way to improve industry's image.



the series 400 Array Processor from DATAWEST can make a world of difference

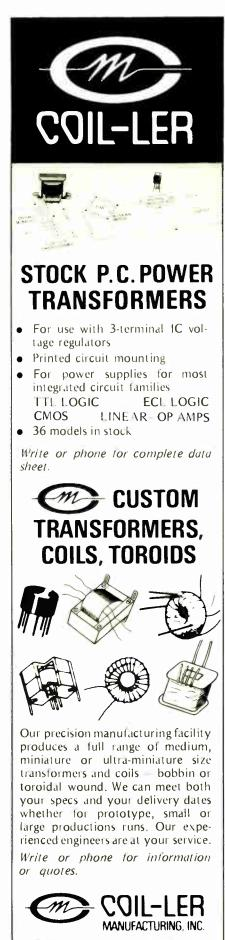
Yes, there is ONLY ONE - the **DATAWEST REAL** TIME Series[™] Microprogrammable Array Transform Processor (Patent Pending) which provides the level where the sophisticated array processor user can work within "Tomorrows Technology". Because DATAWEST REAL TIME Series[™] Microprogrammable Array Processors are the most advanced array processors available, your computer can now do the work of larger and more costly facilities, at higher speeds. It's like having several computers working for you at once. No matter what the application, Fourier Analysis, Convolution, Vector Multiplication, Recursive Filtering, Deconvolution, Auto and Cross Correlation, Auto and Cross Power Spectral Density, Signal Averaging, etc. A DATAWEST REAL TIME Microprogrammable Array Processor makes it feasible to do array processing on site or in your data processing center. All this, plus the fact that DATAWEST puts the whole **REAL TIME System**

rogether for you in the field of Sophisticated Signal Processing with its **standard product line.** To receive more information on this exciting new concept, MATP and the DATAWEST systems capability contact our Technical Marketing Dept.



7333 EAST HELM DRIVE SCOTTSDALE, ARIZONA 85260 602/948-3280

> TWX-910 950 1289 DATAWEST SCOT



2-E Town Line Circle – Rochester, N.Y. 14623 716/442-6630 Representatives in Principal Cities

People

The package and the design go hand in hand for Malk

Industry lore holds that hard-nosed product-development engineers look down on industrial designers as "artsy" types who only put a pretty package around the important hardware that's inside.

This is certainly not the case at Beckman Instruments Inc., says David J. Malk, who manages corporate industrial design. "We're so highly regarded that we report directly to the director of R&D," he explains. The close cooperation between industrial and electronic design that results finds an excellent illustration in Beckman's metabolic-measurement cart, A mobile unit for testing the body functions of athletes and hospital patients, it integrates into a single package the instruments for making 19 measurements of nine body variables. The cart will be used at the upcoming summer Olympic games in Montreal. Malk's team took part in each major design decision.

"We want Dave's group to see our products at the very beginning from our customer's point of view." says Malk's boss, R&D director Richard Nesbit. "Our philosophy is to mold marketing into design and manufacturing, not make a product and then hand it to somebody to sell."

Early involvement. To carry out this mandate, Malk and his staff of 10 are involved in every new product developed throughout Beckman's 11 divisions. "We're integrated at every level of development," says the 20-year Beckman veteran. In fact, because his participation often takes the form of challenging how new product functions are carried out, the industrial-design element enters technical decisions early in the development cycle.

Malk points out that it was his group's probing several years ago into how best to take pH measurements that led to the development of a brand-new type of electrode with detachable leads. In turn, this formed the basis for Beckman's line



Challenger. David Malk's industrial designers question product decisions at Beckman.

of cordless Futura electrodes.

The enthusiastic Malk, who holds a bachelor's degree in art from UCLA, looks forward to more contributions in the future. In fact, it would describe his staff's jobs better if they were called "product architects," he maintains.

Hilford sees microprocessors boost numerical control

A proposed job for the microprocessor, serving at the center of numerical control systems for machine tools, could be its most important use yet.

That's the view of Michael H. Hilford, who designed such a system for Rockwell International's Microelectronic Device division, Anaheim, Calif. "It will make possible labor savings and big gains in efficiency." he says, "and give our industry a towering lead over the rest of the world that doesn't have this technology."

Mini replacement. Hilford has been leading the design of a system built around Rockwell's PPS-8 microprocessor for a major machine-

Don't redraw. Restore.

Suddenly you need copies of that old battered drawing — the one with the dirt, creases, and yellowed background. You don't have to redraw to get a like-new second original. One fast, easy way is to have the old drawing reproduced on Kodagraph film or paper.

You'll be amazed at the results...the dense black lines, the clean background, the overall improved legibility—and at the time and money you save. For more information write: Eastman Kodak Company, Graphics Markets Division, Dept. R6839, Rochester, New York 14650.

Kodagraph films and papers Versatility in reprographics

11

MERX

LDER



20

Circle 15 on reader service card

If you really need a high performance low cost Tracking S/D Data Converter

... DDC's new SDC-520 series is the second generation tracking S/D converter and is a pin-pin replacement for the current industry standard, the ESDC. It is available in 10, 12 or 14 bit version. Utilizing the latest in component technology, the SDC-520 represents a significant increase in performance and reliability. The units accept either 3 wire synchro or 4 wire resolver information and provide continually updated digital angle data without velocity lag. Their high input impedance, transformer isolation and transient protection insure trouble free system integration. Standard options include all the normal synchro and resolver format inputs, 0 to $+70^{\circ}$ C or -55° C to $+105^{\circ}$ C, and a choice of TTL, CMOS or low power Schottky logic. The SDC-520 series is a true type II servo loop converter having a Ka = 40,000 and featuring a 10 rps full accuracy tracking rate at 14 bits (tracking rate increase with lower resolution units). Due to the ratiometric conversion technique used, signal and reference voltage or frequency variations do not affect accuracy.

Encapsulated construction makes these units extremely rugged, meeting the requirements of MIL-STD-202D. They are ideally suited for ground support, avionics, fire control, radar tracking, navigation and collision avoidance systems. The dynamics of this series make them suitable for machine tool and table positioning control systems.



We're Number One in High Performance Data Conversions.

LC DATA DEVICE CORPORATION A Wholly Owned Subsidiary of ILC Industries, Inc. A Wholly Owned Subsidiary of ILC Industries, Inc. AIRPORT INTERNATIONAL PLAZA BOHEMIA, LONG ISLAND, N.Y. 11716 (516) 567-5600 APPLICATIONS AND SERVICE CENTERS CALIFORNIA: 2750 Bellflower Blvd., Long Beach 90815 (213) 597-5744 EUROPE: England: The Sanctuary, Oakhill Road, Surbiton. Surrey Tel: 01-399-7262 Interested engineers, write or call Steve Muth or send for our 164-page product line catalog.

16 Circle 16 on reader service card



People

Booster. Microprocessors make machine tools more efficient, says Rockwell's Hilford.

tool manufacturer (see p. 38). At about \$100 in quantity, the microprocessor-based system is intended to replace \$2,000-and-up minicomputers that are used in many of today's numerical control systems. Complete systems, with sensors and input/output devices, sell for upwards of \$20,000.

But the \$100 microprocessor could have a sizeable effect on machine-tool operations, according to Hilford. "The tools will operate much more efficiently," he predicts, and it will be possible to install the microprocessor-based controllers on tools used in the ever-smaller machine shops.

Hilford is a true believer when it comes to microprocessors; that's useful, since his job as applications engineer is to find ways to put the processor to work. He worked on systems for several companies earlier this year, and it took only about a month to put together the first, which uses the 4-bit PPS-4, he says. "It is comparatively easy to upgrade to the (8-bit) PPS-8, because of the similarity between the two."

The lean, well-conditioned 41year-old Hilford not only designs and develops hardware for Rockwell's line of p-channel processors, he also conducts classes to teach industrial customers how to use them. Besides being fun, he says, these training courses themselves contribute to better design. "The processors are so easy to work with, that even the new users see ways to do something in a simpler fashion."

ଡଡଡଡଡ

THE TRIMMER CAPACITOR YOU NEED APPEARS SOMEWHERE IN THIS SPOTLIGHT

MORE THAN 1,000 VARIATIONS TO CHOOSE FROM ... AND ERIE DELIVERS ON TIME

When engineering and purchasing people need Trimmer Capacitors, most look to ERIE first. And for good reason. It's easy to find the trimmers they need. The price is right the quality is typically ERIE . delivers on time to meet production schedules. and they know ERIE

ERIE Trimmer Capacitors range in size from the tiny new "Vari-Thin" 515 Ceramic Trimmer for quartz watches and other miniature circuits . variety of larger sizes and assemblies. Whether you need ceramic, air, glass, . up to a quartz or plastic, we have the dielectric, capacitance range and mounting arrangement to meet your requirements. If you have the application ERIE has the Trimmer Capacitor. In the spotlight above, can you find the Trimmer best suited to your current bread-board circuit?

Let ERIE serve as your one-stop source for quality Trimmer Capacitors.

ERIE TECHNOLOGICAL PRODUCTS, INC. Erie, Pennsylvania 16512

WRITE TODAY FOR OUR TRIMMER CAPACITOR CATALOG ... 500 OR CALL 814/453-5611



No. Galileo is not the little old Napa Valley winemaker.



Galileo Electro-Optics Corporation isn't little nor relatively old. We're located about 3,102 miles this side of Napa Valley. (That's Sturbridge, Mass. to be exact.) And no, we don't make wine either.

Galileo is simply the world's largest producer of fiber optics. We realize that fiber optic technology may sound new, but we've already produced trillions of feet of optical glass fibers for technical use in the last fifteen years!

One of the uses of our fiber is for optical communications. You see, Galileo's communication fibers offer distinct advantages over copper wire and eliminate most of copper's limitations. Extremely pure, very strong glass fibers combine the wide bandwidth of waveguide systems with the small size and great flexibility of wire at a substantial weight savings. And because light waves are being transmitted, there's no spark or fire hazard.

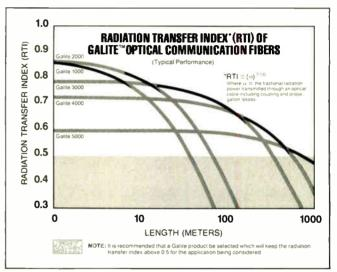
You'll also realize other benefits over coaxial and twisted pair cable. Fiber optic cables have high information carrying capacity, and are immune to electromagnetic interference (EMI/RFI). All virtually eliminate cross talk between communication channels. These advantages are particularly important for use in computers, ships, aircraft and high rise buildings.

As an innovative leader in optical communication cables, Galileo operates a completely integrated fiber manufacturing facility, from glass melt-

ing to cable jacketing. This means we carefully control quality at each critical manufacturing step. And because we utilize five completely different glass making processes, plus possess the largest production capacity of any optical communication cable facility, you can obtain the broadest range of cables anywhere. Promptly. From current stock. And at the best price.

Our new family of Galite[™] optical communication cables is a most significant breakthrough in the ability to supply the optimum cable for your specific application. Galite 1000, 2000, 3000, 4000, and 5000 span the widest spectrum of communication cables available from one manufacturer. And with more to come. The Galite family's numerical apertures range from 0.2 to 0.66 with attenuation levels that permit increasingly longer communication systems. Examples of current applications are inter-and-intracomputer data transfer, secure phone and video lines, military communication centers, medical monitoring, industrial controls, and many, many more.

Galileo also manufactures a broad range of fiber optic components, Channeltron[®] electron



Radiation Transfer Index (RTI) is a simple, easily-memorized measure of fiber optic cable performance. Write for "Tech Memo 201" for detailed explanation.

multipliers and microchannel plate multiplier arrays, miniature high voltage power supplies, and silicon diodes and rectifiers.

So no matter if you're faced with a supply problem requiring large production quantities for immediate delivery at very economical prices. Or a design problem demanding a truly unique solution, Galileo can help you right now with both. And on a nondisclosure basis. For more information, write: Galileo Electro-Optics Corporation, Galileo Park, Sturbridge, Mass. 01518. Or call us at (617) 347-9191. You'll soon discover all our products are of the finest vintage.

Imagine what we could be doing for you right now.



Galileo Electro-Optics Corp. Galileo Park, Sturbridge, Massachusetts 01518, (617) 347-9191

Thin-Trim capacitors

Tucked in the corner of this Pulsar Watch is a miniature capacitor which is used to trim the crystal. This Thin-Trim capacitor is one of our 9410 series, has an adjustable range of 7 to 45 pf, and is .200'' \times .200'' \times .050'' thick.

The Thin-Trim concept provides a variable device to replace fixed tuning techniques and cut-and-try methods of adjustment. Thin-Trim capacitors are available in a variety of lead configurations making them easy to mount.

A smaller version of the 9410 is the 9402 series with a maximum capacitance value of 25 pf. These are perfect for applications in sub-miniature circuits such as ladies' electronic wrist watches and phased array MiC's.



Johanson Manufacturing Corporation Rockaway Valley Road Boonton, New Jersey 07005 (201) 334-2676 TWX 710-937-9367

Meetings

Computer Simulation Conference, IEEE *et al.*, Sheraton Park Hotel, Washington, D.C., July 12–14.

Sixth Annual Intersociety Conference on Environmental Systems, ASME, AIAA, *et al.*, Town and Country Hotel, San Diego, July 12–15.

Power Engineering Society Summer Meeting, IEEE, Portland Hilton Hotel, Portland, Ore., July 18–23.

International Omega Association Meeting, IOA (Arlington, Va.), Sheraton National Motor Hotel, Arlington, Va., July 27–29.

Nuclear and Space Radiation Effects Conference, IEEE, University of California, San Diego, July 27–30.

International Microwave Power Symposium, International Microwave Power Institute, (Edmonton, Alberta, Canada), Louvain, Belgium, July 27–30.

1976 Joint Automatic Control Conference, IEEE *et al.*, Purdue University, Lafayette, Ind., July 27–30.

International Conference on Computer Communication, International Council for Computer Communication, Royal York Hotel, Toronto, Canada, Aug. 3-6.

Symposium on Control in Transportation Systems, IFAC, IFIP, and IFORS, Ohio State University, Columbus, Aug. 9–13.

20th Annual SPIE Technical Symposium and Instrument Display, Society of Photo-Optical Instrumentation Engineers, Town and Country Hotel, San Diego, Aug. 23–27.

Compcon 76 Fall, IEEE, Mayflower Hotel, Washington, D.C., Sept. 7-10.

International Machine Tool Show, National Machine Tool Builders' Association (McLean, Va.), International Amphitheatre and McCormick Place, Chicago, Sept. 8-17.

Is our new HP-27 an engineering work of art? Or simply the most powerful preprogrammed calculator we've ever built?

It depends whether you consider versatility artistic.

The HP-27 offers you all the log, trig and exponential functions we've preprogrammed into all our scientifics. Plus new stat and financial functions, new storage capacity, new clearing operations and engineering notation.

That's why we've dubbed it our "Scientific/Plus'

It lets you forecast, allocate resources, analyze costs.

The combination of stat functions, storage registers, selective clearing and RPN logic system with 4-register stack takes the time and trouble out of sophisticated stat calculations.

It performs valuable time-valueof-money calculations.

Whether you're looking to figure your mortgage or build a capital budget, the HP-27 makes the task easy. You might even be able to do both at the same time, thanks to its exceptional storage capacity.

19 memories simplify complex

calculations.

You can store constants in 10 addressable storage registers, financial data in five financial registers. And you have four operational registers in the stack for easy data manipulation.

Six clearing operations let you do multiple calculations without destroying data.

You can clear all 10 addressable registers, or just the six used for stat calculations. You can clear the entire stack, or just the "X" register. Or you can clear the prefix keys only, or you can clear the status of the financial registers.

You get uncompromising design, assembly, support.

Three things that have made believers of the million + people who own personal-sized HP calculators. Three prerequisites for a potential engineering work of art.

800-538-7922 (in Calif. 800-662-9862). The toll-free numbers to call for

ALC: NO

7

4

×

÷

8

5

2

World Radio History


complete specs on our new \$200.00* HP-27 Scientific/Plus and a nearby dealer. Or send the coupon.



Sales and service from 172 offices in 65 countries Dept. 214C 19310 Pruneridge Avenue, Cupertino, CA 95014

Hewlett-Packard
Dept. 214C
19310 Pruneridge Avenue
Cupertino, CA 95014
Please send me HP-27 specs
Name
Company
Street
City
State/Zip

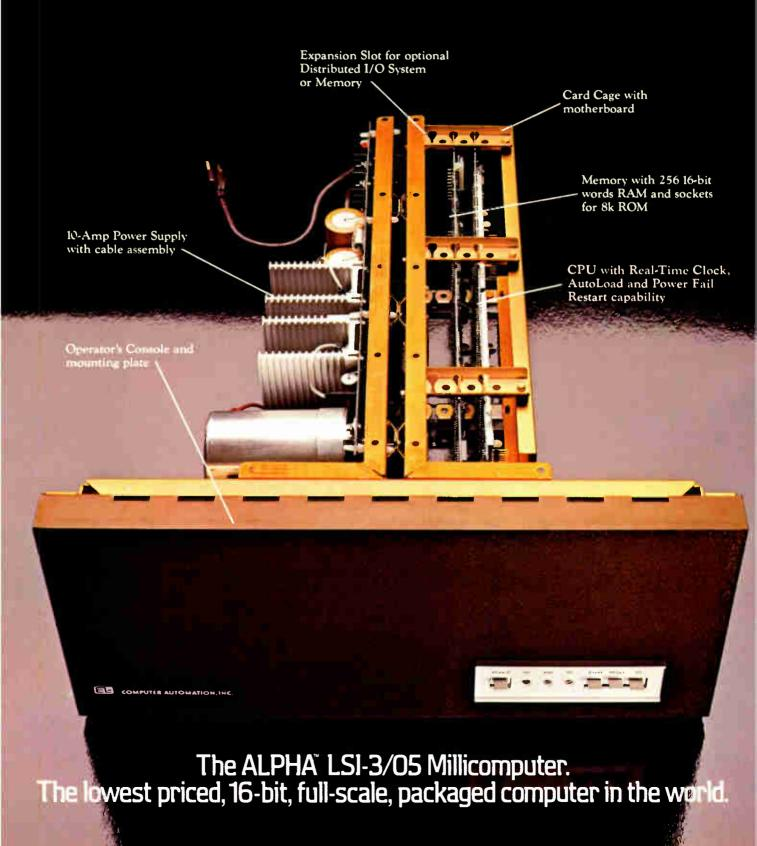
Suggested retail price, excluding applicable state and local taxes Continental U.S., Alaska & Hawaii 616/ 616/06



Financial functions

Number of periods Interest/period Payment amount/period Present value Future value Net present value NEW Internal rate of return for up to 10 different uneven cash flows NEW

When you can buy all this for a total of $^{\circ}701^{*}$



building your own just doesn't add up.

Sum and substance. An unbeatable combination even for our competition, so you needn't feel too badly.

Especially when you consider everything we've got going for us.

Specialization, of course. OEM computers - low-cost OEM computers – are our only business. The NAKED MINI[®] people, remember? And when you do only one thing, you do it better.

Experience, too. Over 10,000 up-and-running, field-proven computers successfully integrated into all kinds of sophisticated OEM products.

Also, some things Henry Ford would have appreciated Buying in volumes most OEM's can't manage. Building the same way.

Where all that gets you is on the down-hill side of the learning curve...where we get our pay-off and you get the lowest-priced, most reliable computers around.

That explains why we can, but not necessarily why you can't. Here's the rest of the rationale:

The chip shot: a hit or a myth?

The fallacy of the microprocessor is that a chip set isn't a computer. Even if you got your chip sets free you still couldn't build a computer equivalent to our ALPHA LSI-3/05 for \$701.

Price out the subassemblies shown in the picture and see what we mean. CPU, memory, card cage, power supply and console. All of that design and development time. Amortized over maybe a few hundred systems?

Heart of the ALPHA LSI-3/05 shown at left is this NAKED" MILLI central processor and memory for \$395!

ComputerAutomation will build thousands of ALPHA LSI-3/05 systems.

Then there's the packaging and fabrication. Cable assemblies, too,

Just think about the procurement activity alone. The lead time. Getting our picture?



The ALPHA LSI-3/05 is offered in three series featuring a choice of card cages, consoles, memories and power supplies.

Computers vs. computerization

How do you talk to a computer?

Mostly with money, it turns out. Interface money. And mostly a lot of it.

Interfacing a computer to one or two peripheral devices can easily cost as much or more than the computer itself.

Which is why we invented the Distributed I/O System. An

optional interfacing system that simultaneously interfaces up to 32 peripherals and special devices, serial or parallel in any combination. for less than \$200* per interface

What you see is not exactly what you get

Here's what else you get when you buy an ALPHA LSI-3/05 millicomputer:


- □ 95 powerful instructions
- □ Individually vectored interrupts
- □ Direct Memory Access
- □ Memory expansion to 32K
- □ Maxi-Bus interchangeability for easy upward expansion to our full line of compatible

minicomputers Plus full-fledged mini-

computer software.

From the people who brought you the NAKED MINI

The people with the largest line of compatible computers in the world.



Maxi-Bus compatible ALPHA LSI-3/05 achieves unprecedented cost-effectiveness with Computer-Automation's new Distributed I/O System.

The people with the lowestpriced computers in the world.

The people with the first and only Distributed I/O System in the world.

The people who've been simplifying OEM build versus buy decisions for years.

ComputerAutomation NAKED MINI Division

U.S.A. 18651 Von Karman, Irvine, CA 92715 (714) 833-8830

EUROPE Hertford House, Denham Way, Maple Cross, Rickmansworth WD3 2XD, Hertfordshire, England; Telephone: Rickmansworth 71211

*All prices shown are for lots of 100 (U.S.A. only) Patent Pending

For further information circle 22 Please have a salesman call circle 23

First polarized coil connector. One of Detroit's better ideas, the polarized connector for ignition coil systems was conceived in VALOX resin. Unlike nylon, VALOX resin offered superior electricals and dimensional stability in both high heat and moist environments plus outstanding chemical resistance and excellent flexural strength for the unique snap-fit design.

First mil-spec thermoplastic polyester. Hughes switched from DAP for its connector as VALOX resin became the first thermoplastic polyester to meet military specifications. It provided unsurpassed chemical resistance, excellent dimensional stability and a 40% cost savings without sacrificing high heat resistance.

First portable hot lather

dispenser. The Hot Shave Capsule[™]. a Clairol first, is another appliance first for VALOX resin. VALOX resins offered a unique combination of excellent properties including chemical and heat resistance, UL Bulletin 94 V-O performance, electricals and glossy appearance. All at attractive costs.

The Hol Share Case

For more data, write VALOX Products Section 266. General Electric Company One Plastics Ave., Pittsfield, MA 01201.

YOUR FIRSTS MAKE US FIRST.

WHAT THE WORLD IS COMING TO: GE PLASTICS LEXAN® NORVL® VALOX® GENAL®

GENERAL 🏀 ELECTRIC

Electronics newsletter

Raytheon decides to use sapphire for fault-tolerant computer

Raytheon Co. has opted for C-MOS on sapphire for the arithmetic logic unit of the fault-tolerant spaceborne computer being built for the Air Force Space and Missile Systems Organization [*Electronics*, Dec. 25, 1975, p. 36]. Raytheon's C-MOS on sapphire work isn't new, but like that of Hewlett-Packard Co. [*Electronics*, June 10, p. 34] **it's surfacing as a means of attaining more computer speed.** Raytheon's Equipment division expects to deliver a brassboard to the Air Force in November.

Jack Stiffler, consulting scientist for the computer, which must have 95% probability of operating in space for five years, says the C-MOS sapphire is being used to achieve the specified speed of 200,000 operations per second. Complexity of the LSI arrays is about 300 gates using some 1,700 transistors per chip in a standard array designed by the Raytheon Missile System division Microelectronics Laboratory. The Bedford, Mass., lab provides masks from which Solid State Scientific Inc. of Montgomeryville, Pa., fabricates the arrays. A brassboard is functionally equivalent, but not necessarily built to the same size constraints, as a prototype, which will be the next step in the fault-tolerant computer program.

Interdata 5/16 joins one-board minicomputers

Interdata Corp. is the latest manufacturer to offer a microprocessor-based one-board minicomputer, which it is calling the 5/16. The unit joins a group of such machines, including Digital Equipment Corp.'s LSI-11, Data General's microNova, and General Automation's GA-16/11. But the 5/16 is about twice as fast as its competitors, says Interdata, because it has bipolar bit-slice microprocessors (Advanced Micro Devices 2901), rather than MOS, parts in its central processing units.

Interdata, of Oceanport, N.J., adds another twist to the product by giving users access to an input/output bus that can interface directly with the new families of I/O peripheral-control chips now coming out to work with the Intel 8080 and Motorola M6800 microprocessors. Simultaneously, Interdata is introducing a model at the upper end of its 16-bit series, the 8/16, that it claims is faster and less expensive than its prime competitors, DEC's PDP 11/35 and Data General's Nova. 3.

Motorola to build solar-cell arrays for battery chargers

Motorola's Semiconductor Products Group plans to enter the commercial solar energy field this fall with cell arrays for powering battery-charging equipment. The firm apparently is the first of the major semiconductor houses to get into this business, until now largely the domain of smaller specialty companies.

Michael Coleman, who manages process-technology development for the solar-energy department in Phoenix, says the first samples of the panel arrays will produce from 1 to 25 W, suitable for trickle charging of remote communication and lighting equipment. While the present market is dominated by the Energy Research and Development Agency's ambitious solar program, run by the Jet Propulsion Laboratory, Motorola sees a "long-term market of significant size." But this will not become a commercial reality before five years or so, Coleman says.

Electronics newsletter

HP lists programable, nonvolatile memory calculator models

Hewlett-Packard Co. in July and August will start selling two portable 224-step programable calculators, the hand-held HP 67, retailing for \$450, and the thermal printer/display HP 97, priced at \$750. The latter will be programed with a new type of card pack designed especially for the internal processor, **but these cards will not be compatible** with the HP 65 program cards now on the market.

In addition, HP has announced a version of its scientific calculator, the HP 25C, with a nonvolatile memory, which will sell for \$200. It uses a C-MOS memory, refreshed by a trickle drain from the battery pack. Finally, the company has dropped the prices on two other calculators—the HP 25 is now \$145 and the HP 21 is now \$80—to be more competitive with scientific calculators from Texas Instruments and others.

Watch prices: now a \$13.95 model surfaces After straining since January to get the \$19.95 digital LED watch in its plastic case to market, U.S. semiconductor watch makers were confronted at Chicago's Consumer Electronics Show (June 13-16) with the specter of a \$13.95 version coming out of Hong Kong. A company called Promoters Ltd., among others, showed a few samples that it says will be assembled with Japanese watch chips and displays. The immediate result: by show's end, the prediction of a \$9.95 digital watch by the end of the year hardly fazed anyone.

Motorola to offer 1-chip microcomputer 1-c

Siemens to get
 \$iemens AG has landed an order worth approximately \$1.6 million from
 \$1.6 million for
 auto testers
 Siemens AG has landed an order worth approximately \$1.6 million from
 Bavarian Motor Works in Munich, West Germany, to develop and supply
 an estimated 1,000 units of a new automobile diagnostic test system.
 Designated the model 451, the timing tester will use a Motorola M6800
 8-bit microprocessor to diagnose ignition systems in late-model BMW
 vehicles. The testers are being built by Siemens Corp. in Cherry Hill,
 N.J., with initial deliveries to BMW set for later this year.

LMT simulators win international sales The Simulator and Electronics division of France's le Matériel Téléphonique is making substantial headway in the international market. Britain's Civil Aviation Authority has approved use of LMT's Concorde simulator for accreditation purposes by British Airways pilots. The firm also expects the U.S. Army to purchase a prototype of an M60 tank-driving simulator, with prospects for sales of more than 300 simulators during the next five years. Unless the "buy American" doctrine is invoked, LMT is expected to win the Army contract, despite a strong bid by Singer Link.

A chip off the old block.

As you can see, this chip is housed in ceramic and mounted in a forty pin, dual in-line package. As you can't see, it's a NOVA® computer. Inside that packaging sits a full 16-bit, silicon

gate, NMOS microNOVA CPU. The mN601. The mN601 is the first microprocessor de-

signed and manufactured by a minicomputer company. And it's the highest performance NMOS microprocessor on the market. With our 160 nanosecond RAM, it has a memory cycle time of 960 nanoseconds and the fastest instruction times going. Like an Add of 2.4 microseconds. And a Load of 2.9 microseconds.

The mN601 has the 16-bit NOVA instruction set including hardware stack for easy programming. And 16-bit data for efficient memory use.

It also has hardware multiply/divide for fast program execution. Integral data channel logic for easy interfacing to high performance peripherals. Control and timing for high density RAM memories. Integral hidden refresh logic that overlaps instruction execution timing. Plus a unique I/O encoding scheme for efficient easy interface design. Even the real-time clock is included. All of which reduces the chip count. And all that computer is in a single chip. And because the mN601 is a NOVA, it uses the most mature, field-proven software you can get with any micro. So you can cut back on development time and cost by using compatible software like our diskette-based Disc Operating System and our Real-Time Operating System.

Also, the mN601 comes with the full documentation support you'd expect from a minicomputer company like Data General.

If you want more than a chip, you can get it. There's a whole chip set, a 4K computer-on-aboard and a fully-packaged 9-slot microNOVA MOS mini. And there's more.

Don't stop here.


Sign up for a technical seminar on the micro-NOVA. They'll be held in major cities around the country from New York to Los Angeles. They'll last a half-day. And they're free.

For more information call our toll free number, 800-225-9497 (Unless you're in Massachusetts. In which case, call 1-617-485-9100 Ext. 2509.)

microNOVA: A giant reduction in the NOVA line.



I Data General, Route 9, Southboro, Mass. 01772 (617) 485-9100. Data General (Canada) Ltd., Ontario. Data General Europe, 15 Rue Le Sueur, Paris 75116, France. Data General Australia, Melbourne (03) 82-1361 NOVA is a registered trademark of Data General Corp.



The perfect fit. Between MSI and MOS microprocessors, Fairchild's Macrologic" delivers som

Fa rchild Macrologic ™ isn't for everyone. Or everything. But for what it's for, it's sensational.

The practical mid-point.

You might say Macrologic is the practical midpoint *between* MSI and MOS microprocessors

This Bipolar microprocessor chip set is larger, simpler and more economical than MSI

But faster and more flexible than MOS microprocessors. And it's microprogrammable.

In fact if you're designing certain kinds of peripheral systems or controllers. Fairchild Macrologic can actually save you design time, package count, board space, circuit cost, assembly cost, system speed. Or all of the above

How to tell if Macrologic is really for you. If any of the *ollowing

	48.		·	12-	2.50	-1	11.25		
	Fint and	- Dr	and a ster	the share is	ier in	Arran	a sta	100	a we
LS/TTL	94 03		94 01	9405	9404	9406	94 07	9410	
CMOS	4703			4705	4.04	4706	4707	4710	4702
1 ³ L TTL Compatible	To Be Announced 4th Qtr	9408	_	1	M:	are to Co	me ~		1


propositions sound personally meaningful to you, you should definitely look further into Macrologic

With Fairchild Macrologic you can

1. Emulate existing TTL processors at higher speed and lower cost

2 Emulate existing microprocessors at higher speed or lower power.

3 Design peripheral controllers with reduced package counts and at lower cost than



ery practical advantages.

previously possible 4 Reach for a 'ow-cost single-package solution for 3 specialized functions – FIFOs, C RCs and Bit Rate Generators

Presenting 15 Macrologic devices in CMOS, 1³L and LS/TTL.

What's more. Fairchild Macrologic offers you more devices in more technologies than you'll find anywhere else. First in LS/TTL. And now, 8 new GMOS and I³L devices as well. Everything for putting together, say, a bus-oriented microprogrammed processor operating at 10 MHz – ALUs, stacks, FIFOs, registers et cetera.

A few more things to remember about Fairchild Macrologic.

Compared with equivalent devices. Macrologic comes in a smaller package, needs less board space, is easier to program and requires less ROM for program storage.

And a Macrologic microassembler package is available_ through a worldwide timeshare service.

Details, details.

For complete details on Macrologic, write or call your Fairchild Sales Office, Distributor or Representative today.

Fairchild Camera & Instrument Corp., Bipolar Memory & ECL Division, 464 Ellis St., Mountain View, CA 94042. Tel: (415) 962-3541. TWX: 910-379-6435.

Macrologic from Fairchild.



WHO ELSE?

\$795 never bought a system DMM like this...

until now.

- Fully programmable in function, range and even autorange
- Full remote control up to 12 conversions/sec
- Complete interface capability
- 0.007% Basic accuracy for 6 months

Until now, you'd pay \$2000 to get what the Model 3400 gives you and even then, you might come up short.

The Data Precision Model 3400, at just \$795^{*}, is the world's most accurate systems/lab 4½-digit multimeter. It is the only DMM in this price range designed with digital data interface as a true system multimeter as well as a highly versatile stand-alone unit. It is completely and independently programmable from its rear terminal digital interface for both range, function and even autorange.

The Model 3400 features include TRI-PHASIC[®], the Data Precision exclusive conversion cycle for drift-free overall system performance; up to 12 complete full-scale conversions per second providing printer-compatible data throughput rates; overload protection to 1000 Volts peak on all Volt and Ratio ranges, plus 270V on all resistance ranges; and optimum utilization of 4½ digit resolution through 100% overrange.

And there is still more. The Model 3400 implements "overlap mode" for interlacing MUX advance and sampling, so that system throughput rate equals instrument conversion rate, without MUX settling errors; BCD output is fully printer-compatible; accurate, stable, repeatable 10 μ V resolution DC and AC; and it provides full function versatility: DC Volts; AC Volts; Ohms; DC/DC and AC/DC Ratio. IEEE Standard 488 BUS optional.

In the Model 3400, Data Precision has put complete system-implementing control within reach of many new customers. It's just part of our on-going commitment to provide the most accurate and reliable instrumentation at the lowest possible price. *Price U.S.A.

For complete information or a demonstration, contact your local Data Precision representative or Data Precision Corporation, Audubon Road, Wakefield, MA. 01880, (617) 246-1600. TELEX (0650) 949341.

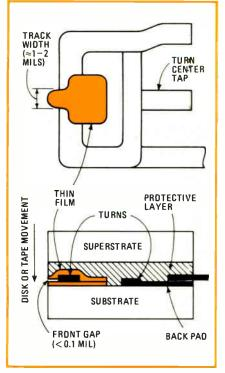




Magnetic heads to be built with thin films

Applied Magnetics building product prototypes; densities of 8,000 b/in., frequencies to 7.5 MHz have been obtained

Thin-film technology is finally making it into the production of magnetic read/write heads. Applied Magnetics Corp., Goleta, Calif., says that prototypes of the heads, based on transducer technology it licensed last year from the French firm of Cie. Internationale pour



Sensor. Thin laminated films of permalloy make up the magnetic sensing element in batch-fabricated read/write head. Track width can be held to less than 2 mils.

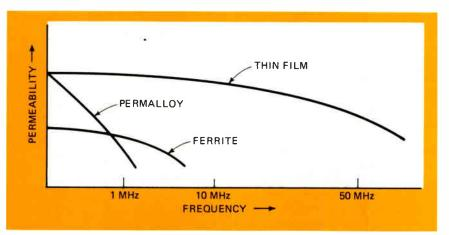
l'Informatique, are to be delivered to a major manufacturer of disk drives by September. And Burroughs Corp., Detroit, also says it is offering a head-per-track disk file that uses thin-film heads.

With its small, batch-fabricated structures and high frequency response, the thin-film technology has looked promising for several years as an improvement in the cost and performance of the read/write heads used in magnetic tape and disk storage units.

Vacuum deposition. According to O.M. Fundingsland, marketing and sales manager for heads at Applied Magnetics, tests now are being run on units made with production-type vacuum-deposition equipment that could easily be cranked up for fullscale production. The company says it has demonstrated heads that allow bit-packing densities of 8,000 bits/in. and frequency ranges up to 7.5 megahertz, using the same electronics packages as in conventional ferrite heads. Within two years, says Ray Freeman, vice president of marketing, "we expect our heads to enable bitpacking densities of over 10,000 bits/in. and a frequency range above 10 MHz. These results will be accomplished with conventional media and electronics."

Technology limits. Present head technology based on mu-metal and ferrite materials has just about reached the limit in terms of costperformance, according to Fundingsland. The heads used in disk drives such as IBM's 3350, for example, are ferrite and operate at about 6,400 bits/in. and 4.8 MHz.

Fundingsland's firm sells such heads to other manufacturers and he says improvements can only be achieved now at what would probably be prohibitive costs. (In fact, he notes, most improvements in head technology in recent years have not been in electrical performance, but rather in aerodynamics, allowing the heads to ride closer to the media surface.) Thus, he sees the thin-film



Response. Permeability of thin-film material used in the read/write head stays fairly constant out to very high frequencies, unlike that of more conventional head materials.

Electronics review

heads as opening up a new era of head designs that will extend the performance to new levels at acceptable costs.

Heads of permalloy. The heads are built by depositing magnetic material—"in the permalloy family," according to the firm—and conductive material—"in the copper family"—on a substrate. The magnetic material is deposited in layers to create laminations, which are necessary to avoid formation of domain walls that create noise due to the Barkhausen effect, according to the company. One pole piece is about 4 to 8 micrometers thick.

The conductors are similarly deposited in layers, with glass-like insulation in between, to create multiturn structures. Generally, about 10 to 30 turns are used, whereas Burroughs' thin-film heads may be using a single-turn and thus require more complex electronics.

Overall, the completed head is about 2 mils thick, while conventional heads are about 50 to 200 mils thick. The head is designed with the aid of a computer, which solves a complex equation taking into account fringing fields and the depth of penetration of the magnetic field into the media. The curve at the bottom of p. 31 show the thinfilm head's permeability, which determines the signal output, remaining at an acceptable level out to 50 MHz, far beyond that of bulk permalloy and ferrite.

Citizens' band

Transceiver sets tested by FCC flunk interference requirements

The Federal Communications Commission is not happy with the electromagnetic interference it's seeing from citizens' band transceivers, so earlier this month it took a step toward tighter control of manufacturers and importers seeking the type acceptance needed to market equipment.

The score so far: FCC: 25; CB: 0.

"We took hardware samples, and we found that 25 out of 25 failed type acceptance upon examination of the equipment," says Ray Spence, the FCC chief engineer. The 25 sets that the FCC tested were from about 20 different manufacturers, both domestic and foreign, and much of the equipment was already on distributors' shelves awaiting the go-ahead to be sent out to retailers.

"Before we started, I guessed about 50% would pass," Spence says. "Now I'm not so optimistic; I'm afraid to look any further."

All to be checked. Nevertheless, he will. "And, until we start seeing a 100% compliance rate, we'll continue looking at 100% of the equipment that's submitted for type acceptance." Previously, the FCC handled CB type acceptance by reviewing only the documentation that was submitted. However, it always reserved the right to screen equipment. Based on documentation filings alone, all but one of the 25 would have passed.

More failures expected. Spence's disclosures-made to dealers attending last week's Consumer Electronics Show in Chicago-are bound to send manufacturers back to their drawing boards. The commission has received 80 or 90 applications for CB type acceptance since it started screening the initial 25. And there's bound to be more: an FCC report and order is expected next month that will probably expand the 27-megahertz class D citizens' band service from 23 to 40 or 45 channels by early next year.

"We expect to see a couple of hundred applications within the first couple of months after the rule making," Spence says. "After all, most manufacturers already have the expanded 27-MHz equipment designed. All that equipment will be reviewed also."

As for transceivers that are already out in the field or waiting to be sold on dealers' shelves: "There is no way to recall a CB. But we'll start looking at equipment already

CB exhibitors top 100 at consumer show

Despite the FCC's crackdown on out-of-spec citizens' band gear, the mood of the industry remains ebullient. Last week's noisy, bustling Consumer Electronics Show in Chicago found over a hundred manufacturers and importers of CB-related gear lining the aisles, with no firm signs of the inevitable shakeout in sight.

Estimates of 1976 factory sales were as volatile as ever—ranging from \$500 million to over \$1 billion—even though backlogs have begun to soften for low-end transceivers. On the high end, however, it's still a seller's market, with much fanfare about such features for the hobbyist as noise blanking, squelch, automatic noise limiting, and standing-wave-ratio meters included in the equipment.

The appeal to the hobbyist will also spark the growth of in-dash and combination (a-m/fm/CB) units and hasten the trend to digital synthesis and channel display. Digital controls also make remote units possible: all user controls are mounted on the mike, and the radio is relegated to the trunk, alleviating the problems of theft and dashboard clutter. And increased use of phase-locked loop circuitry with which the various channel frequencies are derived has eased the crystal shortages prevalent a year ago, although some manufacturers remark that signal/output meters are now in short supply.

For those makers and sellers that survive the shakeout—which consensus puts a year or so away—business should remain strong for another four years. Or perhaps seven, some say, figuring 50% saturation of a total potential market of 230 million units. on the market as soon as time permits," he says.

Not all of the applications were rejected; manufacturers of units which might go over 100% modulation were given 60 days to correct the problem. "But we're going to reject the others," he says. Overmodulation—usually at high voice levels—causes splatter into adjacent channels, and the interference stays within the CB band.

Serious problems included high levels of spurious harmonics due to poorly designed filters, and transient emissions occuring between the time that talk starts and the modulation limiter is applied. Both generate frequencies outside the CB service; the latter, he adds, is difficult to measure, as well.

"I suspect that many people don't have the necessary equipment to test their own product to make sure it complies," Spence says. "I'd guess that less than 50% of the sets sold are tested to our specs by the manufacturer." That's especially true of imported units, which are tested under contract by independent labs. "But we were surprised to find U.S. manufacturers in the lot that was rejected. They should have known better."

Photovoltaics

Thin-film cells reach 5% efficiency

A technique being developed for building polycrystaline, rather than the usual single-crystal, silicon solar cells is promising production devices by 1980 that will sell for less than 50 cents per peak watt.

"We're making faster progress than we expected," says Ting L. Chu, head of the research team at Southern Methodist University in Dallas. Conversion efficiencies of greater than 5% for the thin-film photovoltaic cells measuring 30 square centimeters are being achieved, and many smaller cells exhibit more than 6% efficiency.

"This time last year, we were

Magnavox tries built-in games

While most of the video games competitors have claimed that no U.S. television receiver company would put a game chip inside a set, Magnavox Corp., the maker of Odyssey games, has now done it. At the Consumer Electronics Show in Chicago last week the firm unveiled one 19-inch colorreceiver model that contains three games.

Designed around a General Instrument Corp. chip, the game/receiver combination will retail for \$499 starting in September. The games, hockey, tennis, and handball, add between \$70 and \$80 to the price of the 19-inch model.

To play the games, the user pushes a button on the front of the set that deactivates the broadcast reception. Paddle controls are plugged into sockets at the rear. With the GI chip, the games have vertical paddle control only, rather than both vertical and horizontal control as in the separately packaged Odyssey games that have Texas Instruments devices. The two detachable controls have 12-foot cables to permit players to sit well back from the screen.

seeing a 2½% efficiency level," Chu says, "and that was only on smallarea cells, of about 10 square centimeters." Efficiencies aren't yet as high as with single-crystal silicon solar cells for terrestrial use, which run from 10% to 12%, he admits, "but we're doing it with less expensive material and fewer process steps. We're shooting for a production price of 50 cents per peak watt by 1980, and we hope to be less than 30 cents per peak watt by 1985," he says.

Commercially available singlecrystal solar cells built from 2- or 3inch diameter wafers (about 20 and 46 cm²) now sell for about \$20 a peak watt in purchases of 1 to 10 kilowatts, and often as high as \$40 a watt for smaller buys.

Thin-film funds. The Energy Research and Development Administration's short-term goals in its photovoltaic energy-conversion program are centered around cutting the price of the silicon devices to about 50 cents a watt by 1985. But ERDA concedes that it must consider other solar-cell configurations in addition to singlecrystal approaches if photovoltaic devices are to be used economically.

The Washington, D.C.-based agency published a request for proposals in March, and, in the next few months, it is expected to fund several programs, aimed at developing low-cost thin-film solar cells. Besides polycrystaline silicon, candidate materials include gallium arsenide, indium phosphide, and copper indium selenide—all thin films on suitable substrates.

"The SMU work has been the prime thrust in the thin film area to date," concedes an ERDA official, "and we think it shows a lot of promise." Chu is confident that he will have solar cells with 8% efficiencies within two years, maybe even as early as next summer. "And by the time we get to 8%, manufacturers will be interested in setting up pilot-production lines to demonstrate production feasibility," he says. "An 8% cell won't be suitable yet for very-large-scale [power] generation, but it will work in specialized applications, such as highway call boxes, remote military equipment, and pleasure applications, like recharging the batteries on a boat."

Metallurgical grade. Chu's group starts with metallurgical grade silicon, the 98%-pure material used in the aluminum and steel industries that sells for about \$1 a kilogram. To get the larger silicon grains that yield higher conversion efficiencies, the silicon is first melted and recrystalized on an inexpensive graphite substrate, and chlorine gas is run through the molten silicon to remove some of the impurities, such as boron and aluminum.

Then, to get the pn junction that

Electronics review

makes the solar cell, Chu uses chemical-vapor deposition to deposit a layer of semiconductor-grade silicon 20 to 30 micrometers thick, changing the dopant gases in midstream to get a 20- to 30-µm p-type layer and a 0.5-µm n-type layer. A titanium-silver contact, used on singlecrystal solar cells, is applied to the top surface, and the graphite substrate serves as the second contact. (ERDA is also funding work at NASA's Lewis Research Center, in Cleveland, to get thick-film contacts that can be painted on the solar cell.)

"We think our devices can be manufactured using current techniques with a few modifications," Chu says. "We'll have to develop a process for the recrystalization, but chemical-vapor deposition is a common technique."

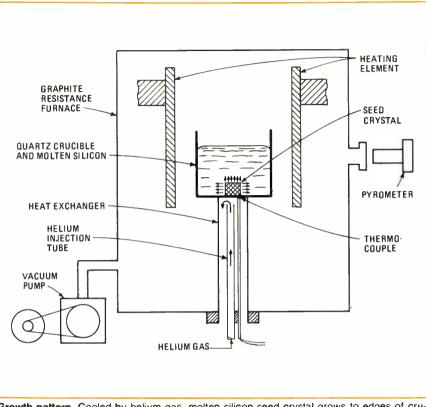
Silicon ingot going to 6 inches

Frederick Schmid was confident enough in his heat-exchanger method for growing single-crystal sapphire ingots to found Crystal Systems Inc., in Salem, Mass.

With the firm profitable after five years, he is convinced the same method can be used to grow largediameter single-crystal silicon. These ingots could yield solar cells with conversion efficiencies of at least 10%, close to what is being produced today from silicon generally 2 or 3 inches in diameter, Schmid believes. However, he wants to at least double the diameter.

The company has a contract from the Energy Research and Development Administration to demonstrate the feasibility of its technique for producing silicon ingots 6 inches in diameter. Schmid delivered a paper detailing the process this week at the 1976 Electronic Materials Conference of AIME, the American Institute of Mining, Metallurgical and Petroleum Engineers, at the University of Utah in Salt Lake City.

Crystal Systems' contract is part



Growth pattern. Cooled by helium gas, molten silicon seed crystal grows to edges of crucible. Six-inch-diameter single-crystal silicon ingot is initial goal of Crystal Systems.

of the low-cost silicon solar array project at ERDA [*Electronics*, March 6, 1975, p. 29]. Schmid says that after six months of effort he feels "very positive. We've been able to handle silicon nicely in a vacuum and we have good control of the whole system. We haven't seen anything that indicates trouble."

No pulling. The heat-exchanger method differs from the Czochralski crystal-growing technique chiefly in that the crystal grows, without being pulled, upward and outward from a seed at the bottom of a crucible. It assumes the shape of the crucible. The crucible is in a graphite resistance furnace, and the whole system is in a vacuum. The Czochralski process does not use a vacuum, and the boule or ingot is pulled from the top of a melt as the crystal rotates.

Schmid calls the actual growing process "directional solidification." It has produced sapphire ingots 10 inches in diameter, and Crystal Systems has an Air Force contract to extend that to 14.5 inches. The ERDA contract also covers techniques for slicing the ingots (see "Getting the most from the ingot," p. 36).

Crystal Systems starts with a seed crystal centered on the bottom of a quartz crucible loaded with lowpurity silicon stock, as shown in the drawing above. The furnace's heating elements surrounding the crucible melt the silicon, so that some nucleates around the seed crystal. At this point, the flow of cooling helium gas through the heat exchanger on which the seed rests is increased, the temperature of the furnace (and the molten silicon) is lowered, and the crystal starts growing in all directions.

A thermocouple at the top of the helium-injection tube allows close control of the temperature of the growing solid crystal. A simple feedback loop permits independent control of the molten silicon temperature. Once crystal growth is completed, the ingot is annealed in place just below the melt temperature to relieve solidification stresses.

During growth, there is no move-

35

They mastered new design concepts with Motorola's M6800 Family.

HONEYWELL

Vehicular traffic management is recognized as one of the great practical transportation problems. Honeywell attacked this problem head-on, with the programmable, multi-purpose, Type 140 controller for both intersection and freeway ramp applications. It has the speed, capacity, and versatility for uses from simple, fixed, time control to sophisticated, traffic responsive, centrally directed operation, yet it's low cost. The central processing unit is Motorola's MC6800 microprocessor.



HYCEL

It's a desk-size, 30-channel, automated blood analyzer for medical laboratories. It performs over 3,000 tests per hour, selectively and sequentially, while continuously tracking patient identity and sample status. It's fast. Maximum test time is ten minutes, from sample pickup to completion. The HYCEL M is big news in the medical test instrument field, and HYCEL calls it the "ultimate analyzer." All machine functions are automatically controlled by the instrument's Motorola's MC6800 microprocessor.

CHRYSLER

Chrysler developed the lean burn system to permit engines operating in their cars to meet emission standards without catalysts, while giving improved fuel economy on either leaded or unleaded gas. Servicing this innovative system also called for an innovative new concept in diagnostic testing. Chrysler has called the MC6800 microprocessor based portable diagnostic tester they designed to meet this challenge "an ideal service tool," for its versatility and economy.

Master your design problems the M6800 way.

Whether you are pioneering new concepts or simply trying to do an old job better, the M6800 Family can help. Motorola Sales Offices and Authorized Motorola Distributors will respond positively to your inquiry.





Electronics/June 24, 1976

Getting the most from the ingot

Besides delivering silicon ingots, Crystal Systems will also report on an improved way to slice them as part of its ERDA contract. The company has modified a Varian Associates wafer-slicing saw to work with closely spaced diamond-impregnated wires. The goal is to get 100 wafers per inch-2½ times as many wafers as is now possible, says Crystal Systems president Frederick Schmid.

Only 10 mils of silicon will be used for each wafer, leaving a wafer about 6 mils thick after each cut consumes 4 mils. Schmid, who has used the cutting technique experimentally to slice sapphire, says it should be possible to have thousands of wire blades per machine.

ment of the crystal, crucible or furnace, an important advantage Schmid cites over the Czochralski method. In addition, the crystal is protected from contaminants by being in a vacuum and from vibration by the liquid mass above it as it grows. The Czochralski method also employs expensive argon gas flowing over the melt to carry off silicon monoxide impurities.

The biggest problem with the Crystal Systems technique, Schmid

notes, is in the initial growth stage where "it's a bit difficult to see the position of the crystal or the shape of the solid-liquid interface. There's a lot of trial and error until we see that we have a good start, and we throw away a lot of crystals." Even so, he expects to produce singlecrystal ingots in the last quarter of the one-year contract.

"We're seeding back into the crystal now, determining meltback rates and proper temperatures."

Industrial

Lasers are applied to grade lumber and monitor oil spills automatically

Neither lumber inspection nor oilspill monitoring has yet been automated. But both tasks appear ready to succumb to laser technology, according to speakers at the recent IEEE/Optical Society of America conference on laser and electro-optical systems in San Diego.

Bendix Research Laboratories, Southfield, Mich., is field-testing a laser system that inspects rough planed boards. Installed at a lumber mill belonging to American Forest Products Corp., a San Franciscobased subsidiary of Bendix Corp., the system locates and identifies cracks, knots, holes, edge flaws, and other imperfections in the board, all despite a confusing background of varying grain sizes, board colors and color markings. The system then calculates the best way to cut the board to eliminate the defects while marking the wood for later cutting

so it will yield its greatest market value.

Contrast. "We must be able to see cracks as narrow as 4 mils, and to get this resolution we needed a laser," says Raymond T. Hebert, former project engineer for scanner development at Bendix and now with laser manufacturer Spectra-Physics Inc., Mountain View, Calif. "Spectral analysis showed that a heliumneon laser offered the best contrast between flaws and the wood."

Light reflected from a board, traveling at 100 feet per minute under a scanning laser beam, strikes photomultiplier tubes whose outputs are processed through two filters—a high-pass filter to detect small flaws like splits, and a lowpass filter for gross imperfections like knots. Filter outputs that exceed a threshold adjusted automatically for wood colorings are digitized and processed by a 16-bit minicomputer.

The computer looks for anomalies in the reflected signal and stores the scan in which they appear. Each side of the board, which can be from 1³/₄ to 6 inches wide, is scanned 24 times per inch. Each type of flaw produces a characteristic signature which, the computer compares against models stored in its memory. Eventually, the system will be connected to an automatic saw, Bendix says.

Oil detector. To replace manual sampling as the chief means of detecting oil spills, Texas A&M University, College Station, has developed an automatic inspection system that will be delivered to the Coast Guard this summer. The system uses an 8-10-mW helium-cadmium laser with a repetition rate up to 500 kilohertz. The beam is expanded to a 2-in. diameter, wide enough to lower the power density below the level dangerous to the human eye.

"With the high repetition rate and synchronous demodulation techniques, we can recover very, very small signals," points out William Hulse, director of the Electrooptics Systems Laboratory at Texas A&M. "This makes the system extremely sensitive—we can detect oil films 100 nanometers thick from a range of 1,000 ft under varying sunlight conditions. But sensitivity can be adjusted, depending on the waterway, to prevent false alarms."

The laser, on a motor-driven mount, scans the waterway automatically. Light reflected from the water is focused through spatial and spectral filters, then divided by a polarization tube into horizontal and vertical components.

Each component is picked up by a photomultiplier tube, and its output is converted to a voltage by a transresistance amplifier, scaled, and then mixed with the laser frequency to compensate for fluctuations in laser output that occur with time and temperature changes.

The mixing stage produces a dc component for the horizontal and vertical channels, which is again scaled, digitized, and delivered to an Intel 8080A microprocessor as 12-

SORENSEN IS THE SOURCE: FOR RELIABLE OPEN-FRAME POWER SUPPLIES.

SOC, our new line of open-frame power supplies:

- Standard voltage and package sizes
- 115/208/230 Vac input standard
- Made in U.S.A. with quality components
- No overshoot with turn-on, turn-off or power failure

			Ou			
Model No.	Series	Voltage**	@ 40°C	@ 50°C	@ 60°C	Price
SOC 2-3	A	2V	3.0	2.4	1.8	\$32
SOC 2-6	B	2V	6.0	4.9	3.8	54
SOC 2-10	C	2V	10.0	8.0	6.5	67
SOC 5-3	A	5V	3.0	2.4	1.8	32
SOC 5-6	B	5V	6.0	4.9	3.8	54
SOC 5-10	C	5V	10.0	8.0	6.5	67
SOC 12-1.6	A	12V	1.6	1.3	1.0	32
SOC 12-4.0	B	12V	4.0	3.0	2.5	54
SOC 12-6.0	С	12V	6.0	5.0	4.2	67
SOC 15-1.5	A	15 V	1.5	1.2	1.0	32
SOC 15-3.0	В	15V	3.0	2.6	2.2	54
SOC 15-5.0	С	15V	5.0	4.2	3.5	67
SOC 24-1.0	A	24V	1.0	.75	.55	32
SOC 24-2.2	В	24V	2.2	1.9	1.6	54
SOC 24-3.5	C	24V	3.5	2.9	2.4	67
SOC 28-0.8	A	28V	0.8	.64	.45	32
SOC 28-2.0	В	28V	2.0	1.7	1.4	54
SOC 28-3.1	С	28V	3.1	2.6	2.0	67

* Free-air rating - no external heatsink. ** ±5% adjustable.

- Stocked for immediate delivery
- Conservatively designed and rated
- Low heat dissipation, high temperature stability
- One-year warranty, backed by a worldwide service organization

Common Specifications:

AC Input Power: Vac 105-125 (190-226). (210 to 250 available by using taps on transformer.) Frequency 50 to 63Hz. (Derate 10% at 50Hz.) Voltage Regulation (comb. line and load): $\pm 0.15\% + 6mV$ for 105 to 125 Vac and 100% load change.

Voltage Ripple and Noise: 1.5mVrms, 5mVpp. Temperature Coefficient: 0.03%/°C. Drift (24 hours): 0.2% after 1-hour warm-up. Remote Sensing: 100mV maximum drop in

each leg. Operating Temperature: 0°C to 60°C. Storage Temperature: -20°C to +85°C. Overvoltage Protection: Available on all models except 2 volt. Specify by adding "VP" suffix to model number and add \$8 to unit price. Current Foldback: Automatic, factory-set to 140% of rated (40°C) output current. Cooling: Convection. Finish: Black anodize.



Call us for OEM discounts: (603) 668-4500. Sorensen 676 Island Pond Rd., Manchester, N.H. 03103.

A Raytheon Company

POWERSU

J. J.

Electronics review

bit serial data. The microprocessor calculates such parameters as the data's mean and variance and handles the decision algorithms that are solved to determine oil thickness and turbidity. The results are read from a hexadecimal display, recorded on magnetic tape, or used to sound an alarm.

If the Texas A&M model meets the Coast Guard's expectations, the next step will be to open bids for a production version. Tentative plans are to place the scanners on ships and around harbors and along waterways.

Numerical control uses MPU chip

In minicomputer-based numerical control systems, the high speed of the general-purpose devices has been needed to handle the simultaneous and complex tasks, such as position control and curve generation, that must be carried out. Microprocessors, on the other hand, are just too slow. Until now, at least.

Matching mini throughput. By using parallel "processing" techniques that overcome the speed problem, Rockwell International's Microelectronic Device division, has built for a machine-tool maker a microprocessor-based system for numerical control. Based on the PPS-8 microprocessor, its system not only matches the performance of minis in total throughput, but offers a big price advantage, claims Michael H. Hilford, the Rockwell applications engineer directing the project.

"The system will sell for about \$100 in quantity, compared with \$2,000 to \$3,000 for the minicomputers it replaces," he says. "And that doesn't take into account its simplicity and the flexibility that permits varied configurations." While the PPS-8 offers a considerable savings over minis in numerical control systems that themselves cost from \$20,000 up, this is just the beginning in Hilford's opinion. "As microprocessors penetrate the machine-tool business, the total N/C system cost will come down."

The Anaheim, Calif., division of Rockwell built a prototype system this spring for a customer described as "a major vertically integrated machine-tool company." This company is likely to be aiming at announcing a tool using the Rockwell system at the 1976 International Machine Tool Show in Chicago next September. In the meantime, Rockwell is offering its system to other machine-tool and numericalcontrol manufacturers.

Rockwell's first system incorporated its 4-bit, p-channel PPS-4 processor because the customer wanted to start out simply, Hilford says. But design has already been completed for an improved system using the 8-bit PPS-8, which also is off-theshelf hardware.

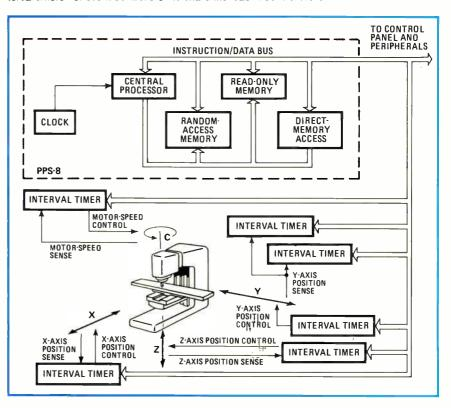
Distributed elements. In developing the system, Rockwell banked on its experience with parallel processing techniques developed to keep the speed of systems using its slower p-channel devices close to the speeds possible with its n-channel competitors. Thus, logic elements are distributed as peripherals called interval timers but actually real-time event controllers—where they each perform part of the total processing task.

An interval timer, built on a large-scale-integrated chip, consists of four binary counters that receive input from tool sensors such as the one for monitoring position, for example; three 12-bit and one 8-bit buffer memories that hold the data needed to operate the tool, and two discrete output ports and a 4-bit bidirectional input/output port.

In a typical numerically controlled milling machine, for example, these timers would control the overall motor speed, while sensing and adjusting the positioning of the tool along three axis as shown in the diagram.

"The limits of each operating parameter are programed from the microprocessor into each timer," Hilford explains. "Then, in real time, the timers perform the individual

Shared chores. Numerical controller built around Rockwell PPS-8 microprocessor uses interval timers—or event controllers—to share the load in control tasks.



The programmable low cost frequency synthesizer that lets you get on the bus without being taken for a ride

The Model 802 Frequency Synthesizer takes its place between the highly sophisticated (and highly expensive) synthesizers and the less versatile RC and LC oscillators. Now at a reasonable cost, you can have a signal source with crystal controlled stability, high frequency accuracy and resolution, and the capability of remote control programming, either BCD or ASCII compatible with IEEE STD 488-1975, the standard ASCII "BUS".

simple

Simple to operate, simple to calibrate, simple to maintain. Just six plug-in circuit boards plus a plug-in power supply perform all frequency synthesis functions.Convenient test points make location of faulty cards quick and easy. And, in case of trouble, you can substitute a new card without extensive recalibration



Frequency range: 0.01Hz to 20MHz plus 30MHz to 50MHz offset frequency output

Note: Exact also has a line of ASCII Programmable **Function Generators.**



BOX 160 HILLSBORO OREGON 97123 (503) 648-6661 TWX 910 460 8811

stable and

accurate

The Model 802 offers frequency stability of 10 ppm/ year and accuracy of .001% of setting. Bandswitching by decade ranges maintains a constant 6-digit resolution throughout the frequency range. Outstanding signal purity with low phase noise and low harmonic and nonharmonic spurious outputs permit accurate measurement of narrow band communications circuits. Amplitude is controlled with 0.01db resolution from -69.99dbm to +26.99dbm with 0.05 db flatness.

versatile

In one instrument, the Model 802 offers frequency coverage from 1 Hz to 20 MHz, or 0.01 Hz to 20 MHz as an option, for an extremely stable source of signals more typically requiring than one instrument. Frequency accuracy is $\pm .001\%$. or by using the Model 802's phase lock input, it can be slaved to an external frequency standard for even higher accuracy. Options include BCD programming, ASCII programming (compatible with IEEE STD 488-1975), several output impedances, low frequency extender (to 0.01Hz), and rack mounting adapters.

Electronics review

control tasks without intervention of the central processing unit." However, the MPU communicates with the timer, updating the numbers for positioning and control. The timer chip itself controls the electromechanical elements—such as stepping motors and tool speeds—of the machine tool.

The amount of time spent by the microprocessor on control-related operations is 8% on average, 12% for the most extreme case—as against about 50% for a minicomputer, according to Hilford. The time freed up is then available for non-real-time functions such as calculation of curve data, data manipulation, and housekeeping jobs. In this way, Rockwell compensates for the relatively slow speed of the PPS-8–4-microsecond add/subtract time versus 1 μ s for a minicomputer.

The \$100 PPS-8 system in a configuration for milling operations comes with 2,048-bits of read-only memory and 256 by 8 bits of random-access memory. Included are six time-interval counters. Programing is in an assembly language using simple mnemonics like add, subtract, and store. The system permits varied configurations of floppy disk memory, printers, and displays for virtually any numerical-control task, Hilford says.

Consumer

I²L chip decodes Teletext for TI

Now that Britain's digitally transmitted television "magazine" is operational, set makers there are gearing up to include the decoding and display logic in their receivers. And it looks as if the early business will go to Texas Instruments Ltd., still the only firm that's announced decoding circuitry, called Tifax, to meet the ambitious specifications of the data service called Teletext [*Electronics*, Feb. 5, p. 68].

The first modules will be used in an add-on decoder to be introduced later this year by Labgear Ltd., a

Teletext in the U.S.? Not soon

It is doubtful that the decoding circuitry developed for the UK and Europe can be easily converted for use in the U.S. Besides the basic display differences—625 lines in Europe (except France) vs 525 lines—there is not enough bandwidth available in the U.S. broadcast standard to allow transmission at 7 megabits per second. The Public Broadcasting Service, however, is trying to set a standard for data transmission in its proposal to the Federal Communications Commission for digitally encoded transmission on the signal retrace to be used for captioning programs for the deaf.

There is, however, probably more concern by U.S. broadcasters for the concept, rather than the details, of Teletext. Unlike the British Broadcasting Service, which is supported by an annual license fee for television receivers, U.S. broadcasters depend on advertising revenues. They may not wish to offer their audiences an alternative to commercial-filled programing.

Philips-owned firm. Other sets with a built-in TI decoder probably will be announced next year by ITT and by Thorn Consumer Electronics, the largest British set maker.

Heading for \$50. TI's Tifax will sell for just under \$230 when shipments begin this summer; set manufacturers, however, may add their own markups. In volume, the firm has quoted prices below \$180, says Bryan Norris, applications manager for the company's Advanced Technology Centre in Bedford, England, "and we expect to have it down to \$50 by 1980."

Teletext decoders must capture, decode, and display pages of data, transmitted at about 7 megabits per second during the blanking interval between the analog TV pictures. The Teletext requirement is complex: it requires alphanumerics and graphics, flashing and boxed characters, and seven colors. It has the capability for keyboard addressing, mixed text and TV-picture displays, and more. Details of the module were first disclosed at the IEEE's Spring Conference on Broadcast and TV receivers in Chicago this month.

Fourteen chips. The company has implemented the decoder in 14 chips powered by a single 5-volt supply and connected to the TV receiver by not more than six connections. Input to the modules is handled by a bipolar linear IC that separates the 7-megahertz data signal from the composite video signal, and squares up the pulses to be compatible with the transistor-transistor-logic levels in the decoder.

To get the TTL waveforms, the gain-bandwidth product of the chip's linear section must be greater than 500 MHz, and, to get that speed, TI used a non-saturated, lowimpedance design. That, together with power dissipation limits, results in an optimum supply voltage of 5 volts. The linear chip also performs clock generation and synchronization separation for the system.

But the key to the approach is a large 1,300-gate computational chip built with integrated injection logic. It decodes and stores the keyboardentered page number, decodes the incoming information for that page, and generates the random-accessmemory addresses for both loading and displaying. The company went with I²L because of its high packing density, along with its high speed and electrical compatibility with the low-power Schottky TTL in the module, Norris notes.

Character rounding. Surrounding the linear and I^2L chips on a 4-by-6inch board are four low-power Schottky chips used for converting the incoming data into 8-bit parallel form and for clock control, output logic, and character rounding, which adds half-dots to the 5-by-7-dot matrix to improve legibility.

A modified Schottky process is also used for the character generator—a 5,670-bit read-only memory containing 128 characters. The other seven chips are 1,024-bit static nchannel random-access memories. They store a full Teletext page until

Custom IC's cost \$50,000 and take a year to develop.

BALDERDASH!

With Interdesign's simple yet elegant approach, you can get your circuit integrated for \$1,800 in three weeks. No headaches.

Reduce production costs. Shrink size. Increase reliability. Protect your design from nosey competitors.

Production quantities from 1,000 to 100,000 or more in eight weeks.

Do you want to know more?

Call **800/538-1730** toll-free for our brochure.



1255 REAMWOOD AVENUE SUNNYVALE, CALIFORNIA 94086 408/734-8666

Electronics/June 24, 1976

Electronics review

the transmission is complete; the 24 rows of 40 characters require 6,720 bits of RAM organized as 960 words of 7 bits each and operated from the single 5-volt supply.

Packaging & production

New case adjusts to fit instrument

Nearly every piece of electronic equipment requires a specially designed and tooled case to house its circuit boards and hardware. But, perhaps taking their cue from the stretch-sock manufacturers who promise "one size fits all," designers at Ballantine Laboratories Inc., a Boonton, N.J., instrument maker, have developed a case that's stretchable.

"The basic case will be applicable to a whole family of new instruments we're going to introduce in the coming year," says Ballantine president Fred Katzmann. "It will cut our tooling costs drastically." Ballantine has developed a halfrack-size, metal-plated plastic case that can be set to heights between 2½ and 3½ inches. In its other dimensions, the case is 8½ inches wide and 8 11/16 inches deep, and it can be tapered to different heights at front and back.

Push together. The molded case is made of shock-resistant and flameretardant acrylonitrile butadiene styrene (ABS). Its top and bottom are identical flat pieces with two curved up sides resembling a long, flat letter C in cross section. The ends fit into identical side pieces, as shown on page 44, to form the instrument box.

Four threaded spacer pins, pushed up through holes in the bottom, slide through receiving tubes molded into the sides and then screw into threads in the top. The length of the spacer pins determines the height at which the case is locked.

To accommodate different printed-circuit-board configurations, a series of card guides, bosses

News briefs

Zider to head National's Consumer Products

LeRoy S. "Roy" Zider last week was named a corporate vice president and general manager of National Semiconductor Corp.'s Consumer Products division, Sunnyvale, Calif. The 34-year-old Zider, most recently chief operating officer at Iowa Beef Processors Inc., fills the post held for the last nine months by National president Charles E. Sporck. The division markets hand-held electronic calculators, digital watches and clocks. "It's the kind of job in which a chief operating officer has to use and understand innovative merchandising," says Sporck, discounting Zider's newcomer status to the electronics industry.

New word processors from Wang

Wang Laboratories Inc., Tewksbury, Mass., this week introduced three new word-processing systems ranging in price from \$12,000 to more than \$75,000. Each cathode-ray-tube work station in the new line is micro-processor controlled. The low-end Word Processor 10 is a stand-alone, single-diskette system for typical office applications. The Word Processor 20, a dual-diskette unit, supports up to three work stations and three printer stations, and the Word Processor 30 is a large disk and diskette-based mul-tiprocessor system supporting up to 14 work stations and printer stations.

NCC Attendance Sets Record

The National Computer Conference and Exposition held in the New York Coliseum surpassed the expectations of its sponsors, AFIPS, with a final attendance tally of 35,085. But it fell far short of the bullish 50,000 hoped for by conference chairman Carl Hammer. The figure made the show the largest computer conference ever held in the U.S., topping the previous high of 34,500 at the 1969 Spring Joint Computer Conference. Of the total, less than 8,000 were paid, and a like amount included exhibitor personnel and program participants. The bulk of the attendance, about 19,500, represented exhibitor guests, complimentary passes, and press. Conference officials felt they met all their objectives. Next year's conference will be in Dallas, where some 200 exhibitors already have booked over 800 booths.

Single board holds most TV set circuits

Quasar Electronics Corp. has put 75% of the circuitry of its new 19- and 25inch television chassis onto a single printed-circuit board. The original "works-in-a-drawer" chassis introduced by then-owner Motorola Inc. in 1967 had 11 modules. Called Super-Module, the new board performs most of the signal and picture functions and holds user-accessible front controls. Parts count has been reduced to 550 from the 640 on four modules in the older chassis from the Franklin Park, III., subsidiary of Matsushita Electric Corp. Price is less than \$100; less than \$40 when exchanged for a defective board. Prices for the new receivers start at \$460.

TI introduces games chip

Texas Instruments is making its play in the booming market for video game chips by aiming at the low end with an integrated-injection-logic device that will handle only two games—tennis and hockey—in black and white. It will sell for a mere \$4 in quantity, starting in the fourth quarter. The chip is likely to end up in games retailing for about \$30. It does not provide on-screen scoring, but this can be had by adding another I²L chip that TI will be making. The firm also is said to be developing more expensive chips that could play more games and operate in color.

and pins are molded into the top and bottom. As an example, the case could house one large pc board horizontally, five vertically mounted pc boards locked in the guides and held by the pins, or a large horizontal motherboard with up to five boards plugged into it.

Along with its special mechanical features, the Ballantine case has its

FORGET EVERYTHING YOU EVER KNEW ABOUT IMAGE PROCESSING AND DISPLAY

"You want to process electronic information. You need an image display.

You're thinking of using digital scan converters, direct view storage displays, or computer memories"

"Don't."

A revolutionary new instrument will help you solve virtually all of the problems associated with processing electronic information for image displays. From ultrasound scanners. Computers. Nuclear gamma cameras. Telephone lines. X-ray sources. 0r outer space.

After eight years. Making thousands of earlier versions of this new instrument. For hundreds of different applications. Princeton Electronic Products introduces the **PEP 500** Lithocon[®] Solid State Image Memory.


Pull it out of the carton. Plug it in. Knock it around. Heat it. This is a field-tested workhorse. Not a laboratory device.

It's the first beam-addressed, solid-state image memory and scan converter that has been designed for industrial and commercial use. In the field. Under extreme operating environments. In tropical heat. In sub-zero temperatures. Anywhere. Everywhere. A new dimension in electronic imaging. It's a revolution.

For about \$4,000. Call: 201-297-4448. Write:

PRINCETON ELECTRONIC PRODUCTS, Inc. Box 101, North Brunswick, New Jersey 08902

Circle 43 on reader service card



Thinking about custom hybrids? Collins has a lot to offer.



If you *are* considering *hybrids*, consider *Collins*. Our capabilities include:

For Conventional Hybrids:

- Thick Film
- Thin Film
 Laser Resistor
- Laser Resistor Trim
- Low and High Density
- Multiple Packages

• Beam Lead For RF Hybrids:

- Microstrip (UHF and Microwave)
- Up- and Down-Converters
- Power Amplifiers
- Low Noise Amplifiers (LNAs)
- Local Oscillators

• Integrated RF Systems They are proven in Aerospace and Aviation Applications. We meet MIL-STD-883/MIL-M-38510. Our combilities include Analog/

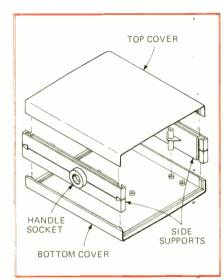
Our capabilities include Analog/ Digital Auto Test at Temperature, Custom Design Implementation, and Design Specification. Our production facilities are among the most advanced in the world. Collins has, in its more than 12 years of hybrid experience, built over 4,000 hybrid designs. They're all in our database. Our technical teams are eager to work with you.

Put us to your test. For more information contact: Hybrid Microelectronics Marketing, Collins Radio Group, Rockwell International, Dallas, Texas 75207. Tel. 214/690-5937.



...where science gets down to business

Electronics review



Case in point. Height of plastic case from Ballantine is adjustable as top and bottom pieces are slid into side pieces.

inner surfaces coated with a 5-milthick aluminum conductive layer. This provides shielding against radio-frequency interference that meets MIL STD 462, Katzmann says. Additionally, the conductive coating can be used as a guard shield for high-performance voltmeters.

Ballantine's first instrument to be sold in the new case is the model $3028A 3\frac{1}{2}$ -digit digital multimeter, and the next will be a counter. Patents are pending on the design and Ballantine has already licensed other companies to use some aspects of the enclosure.

Test system stores crystal parameters.

Few crystals are exactly the same, so when it comes to precision applications a lot of data has to be known about each and every crystal. Burdened with the increasing documentation-3.3 million data points by the time its crystal output reached 50,000 per month-McCoy Electronics Co. turned to a minicomputerbased data-acquisition system. Being time-shared, the system also opened the door to a wide variety of crystal-related computer-aided design work, as well as more conventional accounting and production-control uses.

Each crystal is customarily supplied complete with data on its frequency-versus-temperature and frequency-versus-resistance characteristics. Because McCoy was handling this data manually, it was swamped with numbers, handwritten test sheets, and analog plots. Early this year, to cut through this paperwork and to reduce operator errors caused by the sheer volume of work, the Mount Holly Springs, Pa., company put in a special test interface and a 24-terminal time-shared minicomputer from Basic Timesharing Inc. of Sunnyvale, Calif.

The test interface, a microprocessor-controlled automatic crystal-test system from Saunders and Associates, Phoenix, Ariz., can test 24 crystals over a specified environmental range. The system runs unattended and handles a new group of crystals every 2½ hours. Unprocessed digital data from the tester is fed into the BTI 3000 minicomputer and stored in a 50-megabyte disk drive. The stored data is available for quality control, engineering design, and even crystal inventory maintenance.

Multiple use. McCoy is using 21 terminals out of the 24 available for both its crystal operation and for accounting. Some of the terminals used in a data-acquisition system allow an operator to retrieve stored data on a crystal in hard-copy form, eliminating the reams of paper formerly used to record all tests. Other terminal stations use a program that allows engineers to use stored crystal data to solve temperature-compensation equations. These equations set the component values for crystal temperature-compensation networks. Before the time-shared system these equations were solved, only approximately, by manual calculations.

Still other stations are used for design of crystal-filter networks and of temperature-compensated volt-age-controlled crystal oscillators. The rest of the terminals are used for accounting and production-control programs.

Sticles Sticles Sticles



Preassembled LED displays cut price per digit and save labor

Big Sticks are what's new in LED packaging. And naturally Litronix is coming on first and strongest with eight different preassembled displays of 1'' and $\frac{1}{2}''$ digits.

Price per digit is 20% to 25% less than earlier single-digit mounts. Add to that the saving in assembly and inventory costs and you've found the best LED display bargain of the year.

Inch-high displays come in modules of 2, 3, and 4 digits—the last with a colon for clocks and indicator lamps for AM, PM and alarm.





Half-inch displays are available with 2, 3¹/₂, 4 and 6 digits per stick. The 3¹/₂ digit module has plus and minus signs, and can be combined with the other modules to create instrument displays of almost

any length. There are two half-inch 4digit modules, one for general use with closely spaced digits, and one for clocks with a colon, built-in multiplexing, and indicator lamps for AM, PM and alarm.

If you need big digits, you'll prefer Big Sticks. Can we throw some your way?

Litronix, 19000 Homestead Road, Cupertino, California 95014. Phone (408) 257-7910.



Electronics/June 24, 1976

MOTOROLA introduce

$\boxed{1080}$

System microcycle times under 100 ns Versatile "slice" approach Share MECL Memory compatibility Bus-oriented architecture State-of-the-art packaging

ANALASA

Standard MECL* LSI

Microprogrammable

LSI processor family.

Loout Bus LouBits

Output Bu

Speed...Figured at more than twice as fast as any earlier LSI. Flexibility...Inherent in the expandable building block approach of the slice concept. System density...Concentrated with the space-saving 48-pin QUIL* package. All enhanced by bus-oriented architecture.

Whether you're after improved performance for existing slower SSI-MSI designs or a package reduction in ECL systems, whether it's in signal processing, communications, or instrumentation, whether you're designing high performance peripheral controllers or high-end minis, when speed is the object, M10800 is your LSI.

The MECL Heritage

The M10800 Family inherits its superior performance naturally. Motorola originated ECL, and developed it over the years to the present MECL 10,000 level. M10800 is the LSI extension of this high speed logic line. With MECL memories, it's a high performance team.

The industry's first standard ECL LSI device is the MC10800 4-bit ALU slice, available now through all Authorized Motorola Distributors and Motorola Sales Offices. Sampling and introduction of additional defined family units are scheduled in the order of each part's general system significance.

MC10800

The MC10800 performs the logic, arithmetic, and shift functions required for execution of machine instructions. The slice is 4 bits wide and parallel to data flow. It is fully expandable to any practical word size in 4-bit increments. The MC10800's data processing power and versatile I/O structure allow the advantages of LSI in high performance systems without restricting word size or processor architecture.

MC10801 -

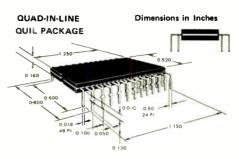
Microprogram Control

M10800 Family n-Bit Processor

Control of the microprogram storage is a vital function, and the MC10801 provides powerful sequencing and addressing control without restricting storage size or organization. Microprogram sequencing similar to machine level addressing techniques helps reduce system development time.

MC10803 & MC10802 — Memory Interface and Timing

The MC10803 Memory Interface Circuit brings MECL LSI technology to system I/O functions, memory addressing, and data transfer. For maximum speed, data routing and memory overhead operations are performed in parallel with the rest of the system. The MC10802 Timing Circuit combines the complex start — stop control and clock phase generation logic in one LSI device, and also provides diagnostic capability.



The QUIL Package

Introduction of the M10800 Family also introduces a brand new package tailored to meet the exacting requirements of a new generation of LSI designs. Among many features, this 48-pin package maintains the desired in-line configuration, offers a 30% density improvement over the standard 40-pin type, and offers excellent thermal characteristics, all at low package costs.

Brochure Available

The new M10800 Family brochure, M10800 High Performance MECL LSI Processor Family, is a full description of the family, the package, and system design-performance information. Circle the reader service number, or send your request to Motorola Semiconductors, P.O. Box 20912, Phoenix, AZ 85036.



Should you buy your calculator chips from National or General Instrument?

No, you're not seeing wrong.

NOVUS is a calculator made by National Semiconductor. And this is an ad made by General Instrument. The point is, we don't make a "General Instrument" calculator.

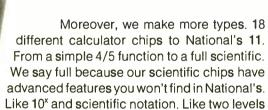
We make calculator chips. Millions of them.

We've made more of them for more independent calculator makers than any other company.

We'll repeat that.

General Instrument has made more calculator chips for more independent calculator manufacturers than any other company.

That includes National and all the others.



of parenthesis, x² and change sign.

So, if you're a calculator manufacturer who competes with the family NOVUS, or others like them, there's one name you would do well to remember.

That's the name you won't find on any calculator. It's the biggest name on no machine.

It's General Instrument Microelectronics, at 600 West John Street, Hicksville, N.Y. 11802, 516-733-3107.

We help you compete.

GENERAL INSTRUMENT CORPORATION MICROELECTRONICS



Washington newsletter

Navy ELF expansion slowed by fund cuts in Seafarer

Navy plans to expand use of extremely low frequencies beyond projected use in shore-to-ship communications with submerged missile-firing submarines will be curtailed by fiscal 1977 budget cuts by Congress. Reports to industry by the Navy that it will have to hold back R&D on broader applications of ELF were confirmed in the Pentagon after the House Armed Services Committee cut \$15 million from the Navy's Seafarer program, halving the money for the submarine communications system.

ERDA signs three to design new electric cars

The electric car is back in the Government's good graces following a flurry of interest during the Middle East oil embargo [*Electronics*, March 7, 1974, p. 70]. The Energy Research and Development Administration says that, by the end of June, **it will sign design contracts worth about \$500,000** for three electric cars with Garrett Corp.'s AiResearch Manufacturing Co., Torrance, Calif., AMF Advanced Systems Laboratory, Goleta, Calif., and General Electric Co., Schenectady, N.Y.

The six-month design contracts call for a four-passenger car with a top speed of 55 mph and a range of 75 miles on one charge. At least one test car based on these preliminary designs will be built within $2\frac{1}{2}$ years. Other goals are a mass production potential by 1981, at a cost to consumers of not more than \$5,000 in 1975 dollars.

Senate action on FCC vacancies seen keyed to Fogarty

Two vacancies on the Federal Communications Commission seem likely to go unfilled **until after the inauguration of a new President in January**, according to both congressional and commission sources. The reason: the White House is having trouble finding a nominee for the Republican vacancy of a two-year term that will be created by the July 1 resignation of Charlotte T. Reid following her marriage. Nor is the Administration anxious to nominate Democrat Joseph R. Fogarty to the full seven-year term of departing Glenn O. Robinson.

Unless one nomination is of Fogarty, counsel to the Senate Commerce communications subcommittee and protége of retiring chairman John O. Pastore (D., R.I.), no confirmation is expected. Confirmation of Illinois lawyer Thomas J. Houser as director of telecommunications policy is not expected to become part of the political problem, however, since the post has no fixed term and its holder serves at the pleasure of the President.

Addenda Dollar value of new orders for electronic parts rose 56.7% in the first five months of 1976 from the January to May level last year, according to the Electronic Industries Association. The data from 23 manufacturers reflects order changes for capacitors, coils, connectors, filters, relays, switches, resistors, sockets, transformers, reactors, and loudspeakers. . . EIA also says a 7.3% May rise in color TV sales to dealers pushed volume to nearly 474,000. The first five months' sales of 2.5 million color sets put volume 12.7% ahead of 1975. Monochrome sales of 1.76 million, however, were up less than 1%. . . . The Postal Service has awarded \$2.2 million to RCA Corp., Camden, N.J., for a two-year feasibility study of an electronic message service system that will explore communications satellites, terrestrial networks, facsimile, optical character readers, and word-processing equipment.

Washington commentary

Why AT&T brought in the Congress

Since the 1968 Carterfone decision, American Telephone & Telegraph Co., along with its Bell System operating companies, has been steadily losing ground before the Federal Communications Commission and the courts in its efforts to stem competition and maintain its control of the American telephone system. With the introduction of its Consumer Communications Reform Act before Congress, the issue began coming to a head [Electronics, March 4, p. 33]. Although final congressional action on that legislation will not come before 1977 (see p. 65), AT&T's executive vice president Thomas S. Nurnberger made his company's case earlier this month before the Electronic Industries Association. Significant excerpts from the Nurnberger argument follow. -Ray Connolly

One of the concepts we use in our planning looks at the evolution of our industry—and our company—as the working out of interactions among technology, structure, and doctrine. Change in any one causes changes or pressure on the other two, requiring a constant process of adaptation.

When there are several different ways to carry out a specific task like the bridging of a river or furnishing of communications, to determine which of several alternate plans is "best" depends on the weight one gives to various subjective criteria. For example, is the "best" arrangement that which gives: maximum access and use, lowest first cost, lowest long-run cost, highest reliability, concentrated accountability, highest quality, a close matching of individual prices and costs, or maximum technological innovation?

The political process

Selection of the criteria of effectiveness is a preference for one doctrine over others and has great influence on the selection of the technical and organizational means most appropriate for their achievement. This process of choosing priorities and selecting preferences is rooted in human motivation, not scientific deduction. In short, it is a political process and demands the use of political methods.

For openers, I believe that everything we know or think we know about the effect of competition on this industry and its customers should be considered before final and irreversible decisions are made. What is happening in our industry is no mere tinkering with rate schedules or marginal jurisdictional disputes, but goes to the ultimate foundations of national policy.

Let me set out succinctly the foundations of the universal-service doctrine which originated in the minds of our founders, but which was politically and socially ratified by innumerable hearings and orders of Governmental bodies for nearly a century. The idea that every home and business in the country should have access to a telephone at as reasonable a price as possible drove our technological development and dictated the structure and pricing policies of the Bell System.

This structure and concept have stood the test of time, have "delivered the goods," and been strong and flexible in adapting to emerging service needs and opportunities. We in the industry know that if any of the fears we have for the integrity of the service or its pricing should actually occur, we will be the target for public hostility, not those who originated the policies. For this reason the telephone industry urgently needs to be assured of the intent of Congress toward the place and role of competition in the industry.

Competition or con game?

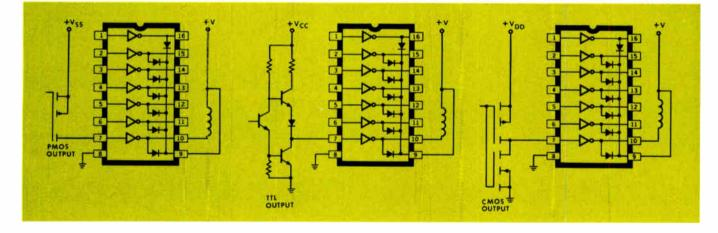
The conditions and rules developed for the competitive areas should be fair to all. Our worst fear is that a competitive policy may degenerate into one of "regulated competition," a contradiction in terms which has had such a melancholy record in transportation. To use competition as a cosmetic label, to use it in a contrived way, to fragment markets artificially into cartelized segments to protect socalled "infant" industries, will be to work a gigantic confidence trick on the public.

These are only some of the aspects of the large questions attending a radical shift in telecommunications doctrine, and we believe they should be addressed in open debate at the congressional level, where the public can be made aware of the options open to them.

Up to the recent past, this nation has embraced a policy encouraging the widest access to basic telephone service by supporting it from profitable lines of business. Under competitive doctrine, that support will either have to come from somewhere else, or the current terms of access will be limited by increased prices. That is the central question we hope will be clarified by the legislation supported by the telephone industry, and we are eager for a definitive and early resolution.



For High-Voltage, High-Current Interface with PMOS, CMOS, TTL, DTL ... Sprague **Darlington Transistor Arrays Have No Equal**



new exclusive Sprague development, Series 2000 Transistor Arrays are high-voltage, high-current integrated circuits comprised of seven silicon NPN Darlington pairs on a common monolithic substrate. They feature open collector outputs and integral suppression diodes for inductive loads.

Supplied in 16-pin dual in-line plastic, these devices greatly reduce the number of discrete components used to

interface between digital logic and highvoltage and/or high-current loads. In some applications, all discrete com-ponents can be replaced by a single DIP, resulting in substantial space and cost reduction.

With broad commercial/industrial application, these unique arrays are an excellent choice for interfacing to LEDs, solenoids, relays, lamps, and small stepping motors in printing calculators,

cash registers, and control equipment. Type ULN-2001A is a general-purpose array, pinned with inputs opposite out-puts to facilitate circuit board layout. Type ULN-2002A is designed for use with 14 to 25 V PMOS inputs. Type ULN-2003A interfaces with TTL or CMOS operating at a 5V supply voltage. ULN-2004A has series input resistor to allow operation directly from CMOS and PMOS outputs utilizing 6V to 15V supplies.

For more information, write or call George Tully, Semiconductor Division, Sprague Electric Co., 115 Northeast Cutoff, Worcester, Mass. 01606. Tel. 617/853-5000.

For Engineering Bulletin 29304, write to Technical Literature Service, Sprague Electric Co., 35 Marshall St., North Adams, Mass. 01247.

For the name of your nearest Sprague Semiconductor Distributor, write or call Roger Lemere, Sprague Products Company, North Adams, Mass. 01247. Tel. 413/664-4481.

THE BROAD-LINE PRODUCER OF ELECTRONIC PARTS



with unsurpassed reliability

ECL BIPOLAR RAM MEMORIES FUJITSU MB7042-MBM10415/A SEMICONDUCTOR

By now, just about everyone's read about our great lineup of MOS semiconductor memories – they're the talk of the industry. So we're equally proud to announce bipolar ECL devices offering excellent speed and high device reliability via the application of the most advanced fabrication techniques. Yes, Fujitsu is fast making your present devices obsolete by offering newer, faster, and more reliable products to meet your semiconductor needs. So take a good look at these outstanding new Fujitsu state-of-the-art products.

World's fastest 256-bit memory While other makers can only claim, Fujitsu can deliver the world's fastest 256-bit read/write bipolar RAM—The fantastic Fujitsu MB 7042. It offers a typical access time of only 9ns. And the MB 7042 offers more, like full compatibility with the industry-standard 10kseries ECL logic in an improved device with full on-chip voltage compensation for improved noise margin. Yes, the MB 7042, fabricated using Fujitsu's patented DOPOS (doped polysilicon) process for shallower junctions that mean higher speed, delivers the top performance others can't.

World's smallest ECL 1k RAM chip The new Fujitsu MBM 10415/A chips offer unbeatable speed (typ. access times of 35 and 25ns) in the world's smallest ECL 1k chip. Perfect for high-speed scratch-pad, control and buffer storage applications, these devices feature top performance via DOPOS and IOP (Isolation by Oxide and Polysilicon) processing. And, they're fully compatible with your present 10kseries ECL families. Great second sources at prices that can't be beat.

World Radio History

Proven reliability and available now

The Fujitsu MB 7042 and MBM 10415/A bipolar RAMs are built by Fujitsu, a maker with proven reliability. Our stringent production and testing standards and our capability to meet your requirements, all add up to savings and performance that can't be beat. So, contact Fujitsu now for the MB 7042, MBM 10415/A, or any of your other semiconductor requirements (including our MB 7047, 128-bit RAM). Availability is NOW!

Write or call for more information to Fujitsu California, Inc., Laboratory Division, 1280 East Arques Ave., Sunnyvale, California 94086, phone: 408-735-0735 telex: 346393.

FUJITSU LIMITED

Communications and Electronics Tokyo, Japan

Circle 52 on reader service card

In-house data link made in Japan uses two wire pairs and is PCM-compatible

The Universal Link developed by Nippon Electric Co. is a digital highway designed to simplify installation and maintenance of in-house data systems without coaxial cable. The link normally transmits through two twisted pairs of standard voicegrade telephone cable within a plant or other facility. A large volume of data can be transmitted two kilometers or more between repeaters, and a complete link may be as long as 100 kilometers.

A system controller and a synchronizer are located at a convenient point, and terminal data stations are placed near data-terminal equipment or the central processing unit.

These terminal data stations include a number of line units to connect to terminals, much as peripheral equipment is connected to computer line units. Line-unit interfaces of the standard communications type connect data terminals to modems so that the system is plug-compatible with conventional data terminals.

PCM-compatible. The new system operates at the same 1.544-megahertz clock rate as the 24-channel pulse-code-modulated systems commonly used for public communications and can use components developed for PCM installations. Although the basic signal format is the same as in PCM voice communications, it is used in a different manner.

Each frame consists of 24 channels of 8 bits each and a single synchronizing bit, for a total of 193 bits each. The frame rate is 8,000 a second for a total bit rate of 1.544 megahertz and an information rate of 1.536 MHz, the same as voice PCM communications. To obtain a large number of channels easily, 20 frames are handled as one superframe, which is repeated at intervals of 2.5 milliseconds. This technique gives a total of 480 separate subchannels with individual bit rates of 3.2 kilobits per second.

The actual capacity of the system is somewhat smaller, though. The first bit of each subchannel is used for off-hook operation, and the last bit is used for carrier detection, leaving a data capacity of only 2.4 kb/s. What's more, since 20 of the subchannels are used for error prevention and synchronization, 460 basic subchannels operate at 2.4 kb/s. Synchronous signals are sent at the basic 2.4-kb/s rate or multiples of it, including 4.8, 9.6, and 48 kb/s. Asynchronous signals are sent by a multibit sampling technique with at least eight sampling bits for each input bit. In that way, the basic 2.4-kb/s channel can carry a single 300-baud or slower asynchronous signal. There are no limits to the combinations of different-speed channels—any combination within the overall capacity limitation can be used.

Around the world

French simulator trains tank gunners

France's le Matériel Téléphonique has developed a simulator that duplicates actual tank-gunnery and battlefield conditions. LMT, the former ITT subsidiary recently sold to France's Thomson-Brandt group, expects European and American armies to snap up its new \$1.1 million simulator.

The simulator's artificial display system projects a combination of slides, televised pictures, and computerized images into the gunner's aiming optics. At the gunner's side is a full-size copy of a tank's turret controls, electrical equipment, and aiming and firing system. A recoil simulator subjects the gunner to movements, smoke, and noise.

The simulator is constructed around a CII Mitra-15 minicomputer that coordinates operations of the simulated movements. The computer is programed to vary the target tank's speed and movement through any of 20 landscapes and many exercises chosen by the instructor, who monitors a color-television screen. Both the instructor and gunner observe shell flight, follow the trajectory of the tracers, and compute trajectories that comply with ballistic laws of elevation and dispersion.

German nonimpact printer is fast and quiet

Speed and quiet operation are the prime characteristics of an AEG-Telefunken nonimpact printer that the company says can fill the gap between expensive, super-fast printers and the small impact versions. The DSM 48 uses a nonmoving print head with electrodes that burn the characters into metalized paper by emitting short, 50-microsecond electrical discharges.

The unit produces 20 lines of 80 characters per second—a speed that Telefunken says is more than adequate when the DSM 48 is used for fast printouts. In general, the equipment is applicable wherever the use of continuously operating high-speed printers costing \$40,000 and more would be uneconomical, says Telefunken. The new printer is expected to sell for less than \$4,000, if it goes into full production.

The nonmoving print head, a flat comb-like device, is about 190 millimeters wide, roughly the width of standard-format paper. With its 480 chromium-nickel-steel electrodes arranged in one line, the head produces alphanumeric characters in a five-by-seven-point matrix as the paper moves past the head. By varying the speed of the paper, it is possible to produce characters of different height. The close spacing of the electrodes also allows graphic data to be printed. The DSM 48 uses paper from AEG-Telefunken's paper-capacitor production facility in West Berlin costing less than \$5 for a 100-meter roll.

e's why REI can rent you what

Our inventory. It's the biggest in the industry, with over 8,000 items of electronic test equipment in stock and ready to go. And it's getting better all the time, because we add more state-of-the-art equipment every month. This means we can deliver one special instrument ... or a dozen ... within hours of the time you place your order.

Now, more than ever, renting makes sense ... to stretch your equipment budget, to fill temporary needs, and to avoid the long delivery lead times associated with purchasing. And renting from REI makes even more sense ... because we're better equipped to fill your needs than any other rental company.

REI is backed by the tremendous resources of the PepsiCo organization, which gives us the financial strength to keep on hand whatever test equipment you may need. And renting from us helps *your* financial strength, too. Since you may only for the time you have your instruments, you'll never have to spend your money on idle equipment.

Send for our catalog today for a description of our rental, rental/purchase and leasing plans, and for our low rental prices. Or call the instant inventory center nearest you for immediate assistance.

Rental Electronics, Inc., 99 Hartwell Avenue, Lexington, Mass. 02173. Please send me your free instrument rental catalog:				
Name	Title			
Company				
Address				
City	StateZip			
Tel. Number				

Rental Electronics, Inc.

Burlington, MA (617) 273-2770 • Gaithersburg, MD (301) 948-0620 • Oakland, NJ (201) 337-3757 • Ft. Lauderdale, FL (305) 771-3500 Des Plaines, IL (312) 827-6670 • Dallas, TX (214) 661-8082 • Mountain View, CA (415) 968-8845 • Anaheim, CA (714) 879-0561 Rexdale, Ontario (PLC Leasing Ltd.) (416) 677-7513

International newsletter

Japanese develop 65-kilobit RAM for computers In the race to keep ahead of IBM Corp. in the computer market, Fujitsu Ltd. has developed an experimental 65-k kilobit random-access memory for use primarily in large machines, even as U.S. makers are trying to get 16-k devices into production. However, Fujitsu will not confirm or reveal any details.

The new memory was developed in a joint project to provide advanced technology for the next generation of time-shared computers installed as part of the Nippon Telegraph and Telephone Public Corp.'s DIPS information-processing system and also for next generation of NTT's Dex electronic exchanges. Other companies participating in the project are Nippon Electric Co. and Hitachi Ltd., which have reached a similar level of development. The project is run by NTT's Musashino Electrical Communications Laboratoes.

Thomson managers to continue thrust of late president

The new management of France's Thomson Electronics group intends to continue the policies of its late president, Paul Richard, who died June 7. However, the death of Richard, who spearheaded Thomson's acquisition of le Matériel Téléphonique, has materially altered the structure of the Thomson group itself. Rather than maintaining a single head of all Thomson activities, two presidents have been appointed. Michel Walhain heads Thomson-Brandt, and Jean-Pierre Bouyssonnie heads Thomson-CSF. The new officials plan to concentrate on establishing substantial international telecommunications sales, as well as renovating France's domestic telephone system. Thomson, which has concluded the takeover of former ITT subsidiary LMT, will also use LMT technology and personnel to

Philips launches Signetics line of D-MOS devices

. **.**

Philips Gloeilampenfabrieken in the Netherlands is about to launch in European markets a family of Signetics-developed subnanosecond devices made with double-diffused MOS (D-MOS) technology. Designed for variety of switching and driver applications, the family includes the SD5000 series of four-channel switch arrays, the SD5100 series of four-channel multiplexers, and the SD5200 series of 30-volt drivers.

help penetrate markets throughout the world.

The devices have a propagation delay of only 600 picoseconds and an input capacitance of only 2.4 picofarads. Among the potential applications are analog switching up to very-high-frequency ranges, and multiplexing.

Microprocessor shifts automatic truck transmission A prototype microprocessor-based module, is designed as a plug-in replacement for conventional controllers of automatic truck transmissions. Built by British Leyland's Bus and Truck division, it is potentially cheaper than either solenoid-relay systems or controllers built with integrated circuits. Commands derived from the driver and vehicle sensors are multiplexed through simple interface circuits from an Intel 8008 microprocessor to the transmission actuator. However, a microprocessor with better noise immunity than the 8008 may be needed as development continues. The developer, the University of Manchester Institute of Science and Technology, says the controller's use of software programs for selftesting with the aid of digital readout equipment as well as for control is its advantage.

International newsletter

Matsushita's 30-in. color-TV tube gets 170 characters in line . . .

Japan's Matsushita Electronics Corp. has added a 30-inch color-picture tube to the top of its high-resolution line, which includes tubes that measure 22, 20, 16, and 14 inches on the diagonal. The company, profiting from the experience of other makers, has increased the width more than the height so that the effective width is 24.8 inches and height is 15 in. for an aspect ratio of 3:5. And since the CRT has a capacity of 170 7-by-9-dot-matrix characters per line, the number on most available printers, its first applications will probably be for graphics and character displays. However, the tube was first demonstrated at the laboratories of NHK, Japan's public-service broadcast network, to show the quality possible in a 1,125-line television system that might be broadcast in the future on super-high-frequency channels.

VTR for \$700 After successfully test-marketing its half-inch video-tape recorders last fall on Shikoku Island, Matsushita has begun selling VTR for \$700 in the Osaka/Kyoto area. The price is low on the single-head machine in part because it needs no loading to extract the 100-minute tape from the relatively large cassettes. Sony's Betamax sells for \$1,000 in Japan.

Intertechnique scope displays 5-GHz signals

Intertechnique, a French instruments and minicomputer maker that did some \$55 million of business last year, maintains it has edged ahead of French electronics giant Thomson-CSF in fast oscilloscopes with its 5-gigahertz IN-100 model priced "around \$43,000." Like Thomson's 4-GHz TSN 660, Intertechnique's new scope was developed for the French atomic energy agency and built around a special helix tube that contains a channel-electron multiplier.

The edge, explains project engineer Jacques Guillard, comes from vertical-amplifier circuits that take advantage of parasitic resonances in the deflection plates and employ transistors working in an avalanche mode to get a rise time faster than 80 picoseconds.

BPO buys first high-speed digital telephone links

The British Post Office, beginning a vast program to upgrade Britain's trunk telephone network, has awarded production contracts totaling about \$1 million to GEC Telecommunications and Standard Telephones and Cables Ltd. for 120-megabit-per-second digital transmission equipment.

Europe's first civilian high-speed phone digital links are to be operational by January 1978 to connect eight Midlands communities, capped by Birmingham. For example, STC's portion, connecting Coventry with Birmingham, Northampton, and Leicester, includes six terminals, three power-feeding generators and 67 dependent repeaters. The contracts follow field trials, between Guildford, Portsmouth, and Southampton.

Philips introduces two new products at Swedish plant

Svenska AB Philips introduced two new products—an electronic teletypewriter and an on-line cash-dispensing unit—when it dedicated the \$10 million addition to its industrial-electronics plant outside of Stockholm. The teletypewriter, called the PACT 200, is undergoing tests by the Swedish telecommunications administration, and Philips hopes to win its first orders for the Swedish-made machine by year-end. The price was not revealed. **The quiet, modular machine, which contains a Philips microcomputer, can be equipped with tape or electronic memory.**

The era of personal programming is here.

DO DO P/A Ean FROD SUM

C Ban Ins DIF Ces RC

SR-56 Key programmable

A INO LAN LAL GTO FM SBR Jai NS SST SST WIT SR-52 Card programmable

> Now you can make better decisions. More decisions. Faster.

You can put personal programming to work now. It's easy and economical.

Economical programmable calculators may well be more significant to business and industry than were slide rule calculators introduced just a short time ago. They represent a step function increase in computing capability. Capability you can use for: Optimization. Projections. Forecasting. Data reduction. What-if matrices. Iteration. Risk analysis. Probability. Mathematical modeling. Worst case analysis.

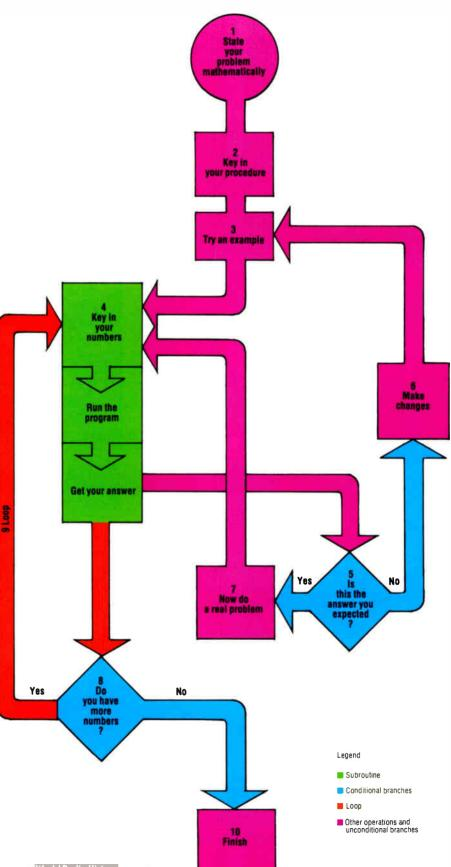
You may already be using these techniques, assuming you have the time. If not, you get in line to go on the computer. Or settle for something less.

Now personal programmables can help you cope with more data, explore with more insight, far more successfully than ever before. So you make better decisions chosen from more options-better decisions founded on a broader data base. More decisions. Faster. On the spot.

Programming is just logical thinking. Every problem has a logical flow. There may be constants to inject and variables to be put in. You have to compensate for these. The same is true when you program.

Let's follow the flow chart and step through a program on how to program:

- 1. State your problem mathematically. Gather the equations and determine how you want it done.
- 2. Key in your procedure. List the keystrokes required to do the problem manually. Key them in. The programmable remembers.
- 3. Try an example. Before you do a real problem, be sure of your program.
- 4. Key in your numbers. Let the programmable try it. Making the calculations keyed-in in Step 2.
- 5. Is this the answer you expected? If not, you'll want to re-examine what you keyed-in and...
- 6. Make changes. Step forward or backward through the program to edit it. Try your example again. At Step 5 the answers should look good.
- 7. Now do a real problem. Your program is structured and tested-ready for your numbers. No need to key-in the program again. Only the variables. The programmable does the work.
- 8. Do you have more numbers? Here you can explore options: Ask what-if? Optimize. Or, determine what happens under worst-case conditions-take the Yes path.
- 9. Loop. Here's the real value of a true programmable. The work is done. From here on you get answers—all the answers you need. Automatically.
- 10. Finish. With an SR-52 you can record your program permanently on magnetic cards to use again and again. Or, with the optional PC-100 you can print the full contents of your program memory.



Due to the difficulty of photographing calculator readouts displays represented in this brochure are simulated.





A card programmable that offers twice the capability of the only other programmable in its class at half the price. † TI's advanced technology and start-to-finish quality control are the keys to this exceptional value. You can process data or

perform complex calculations automatically. Select a prerecorded program from one of the optional libraries or from the Basic Library. Load the card and put its contents into program memory. Key-in variables directly into the program. Or into one or more of the 20 data memory registers.

Or both. Run a program as often as needed. Change values of variables if you wish. The stored program is unaffected.

Learns your way of solving problems. In just a few hours, you could be writing programs. Using its 224step program memory, the SR-52 will handle programs you may have thought required a computer. Press LRN to store each following keystroke. Press it again and the SR-52 has learned your program. It's ready to RUN. Record your program on a blank magnetic card, and make it part of your personal library.

Computer-like branching. Offers three types of unconditional branching: Go to. Subroutine. Reset. And 10 conditional branches: Six display tests, Two flag tests, Two looping tests. Also, 10 user-defined keys.

Direct or indirect access to 20 data memories. Store numbers directly in memory registers. Or, store a number in a data memory specified by another register (indirect addressing). Add, subtract, multiply, divide within registers. Exchange display with memory.

Edit and debug. Move through a program a step at a time. Forward or backward. Insert. Delete, Or write over steps.

Basic Library of 22 prerecorded programs. Twentytwo prerecorded program cards come with an SR-52. You can put them to work right away. You also get a 96-page Basic Library manual. Each prerecorded program card is supported with sample problems, user instructions and program listings. See optional libraries on the back cover.

• Conversions (1,2) • Solution of Quadratic Equation • Hyperbolic Functions • Prime Factors of an Integer • Complex Arithmetic • Checkbook Balancing • Compound Interest • Ordinary Annuity (1,2) • Trend Line Analysis • Permutations and Combinations • Statistical Means and Moments (1,2) • Random Number Generator • High Pass Active Filter • Low Pass Active Filter • Dead Reckoning • Lunar Landing Game • Diagnostics



🍓 TEEAS INSTRUMENTS

GTO

sin COS

7 8 9

2

5 6

3

• +/- =

STO RCL

LRN

bst SST #=T

NOP

R/5 RST **x***

CE

4

1

0

Easily becomes an integral part of your work. As a powerful slide rule calculator that also does double-duty as an economical, powerful keyprogrammable. Capable of solving many problems handled by com-1/1 puters with its: 100 protan gramming steps. Eight-CM& EXC PROD register stack (handles SUM up to seven pending \$/7 7* operations). Nine levels of parentheses. And 10 data memories. × Branches like a com-

puter. Capable of direct addressing, which includes: Go to. Reset. Subroutine (4 levels). And six conditional branches: Two for loop

control. Four test register comparisons.

+

Unique independent test register. Compare the value in the display with a value in the t-register - without interfering with processes in progress. If your test conditions are met, then a conditional branch takes place. Otherwise the sequence continues.

10 memories to do your tough problems. Store and recall data. Add, subtract, multiply or divide within a memory register. Without affecting the calculation in progress.

A unique pause key works two ways. Using this key in a program will display any step you designate for a ¹/2-second. Hold the key down and you'll see the result of every step in the program for ^{1/2}-second.

Easy editing. Single-step and back-step keys let you sequence through program memory to examine what you've done. If you pressed a key incorrectly, you can go back and write over it (NOP).

Also a powerful slide rule. 74-pre-programmed functions and operations. Handles basic math. Logs and trig. Advanced statistical problems. Polar/rectangular conversions.

An applications library, too. A 192-page collection of programs. All pre-written. Select a program. Follow the listing (putting in your own data, of course). And, you'll immediately begin using your SR-56's computing power to solve your own problems.

Every program in the Applications Library was chosen specifically on the basis of occupational demands. Each program contains a thorough description of how it works and the conditions under which it operates. There are also extensive examples of each program in typical problem solving situations.

• Math (10 programs) • Statistics (12 programs) • Finance (11 programs) • Electrical Engineering (11 programs) • Navigation (7 programs) • Miscellaneous and games (5 programs)

*Suggested retail price.

A new unique Algebraic Operating System helps make TI programmables easy to use.

With the introduction of the SR-50 slide rule calculator a few years ago, Texas Instruments had a choice: algebraic entry or Reverse Polish Notation (RPN). TI chose algebraic entry because it's the most natural and easiest to use.

Now, with the new SR-52 and SR-56 programmable calculators, TI takes another major step forward in power and ease of use-the unique Algebraic Operating System.

What is AOS?

Actually, it's easier to use than to explain. AOS is more than just algebraic entry. It's a *full* algebraic hierarchy coupled with multiple levels of parentheses. This means more pending operations, as well as easy left-to-right entry of expressions both numbers and functions.

Algebraic hierarchy.

This is the universally recognized order of performing calculations. Functions first. Powers and roots. Multiplication or division. Then addition or subtraction. AOS performs calculations in this order. But you have the option to change the order whenever you wish by using the parenthesis keys.

Why pending operations are so important. Because you can compute complex equations di-

rectly. For example, a seemingly simple calculation like this:

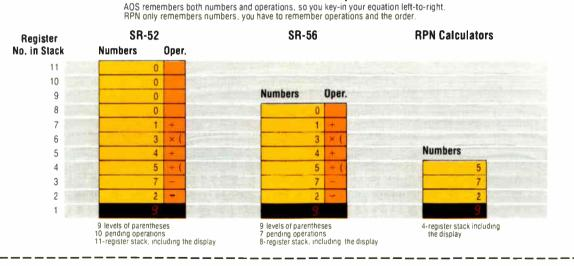
$$1 + 3 \times \left[4 + \frac{5}{\left(7 - \frac{2}{9}\right)}\right] = ?$$

contains six pending operations as it's written. An SR-52 or SR-56 programmable calculator with full AOS easily handles it just as it's stated, left-toright. You don't have to rearrange the equation, or remember what's in the stack as with RPN.

A calculator with "full AOS remembers both the numbers and functions in its register stack. And performs them according to algebraic hierarchy. As more operations become pending, the stack fills up (as shown in the diagram). Finally, when the equals key is pressed, the operations in the register stack are performed to give you the answer (15.21311475). Automatically.

AOS makes the calculator part of the solution. Not part of the problem.

The case for AOS is strong. That's why TI uses it. Whether you own a calculator with ordinary algebraic entry, or RPN or no calculator at all, we think you'll prefer AOS. Because you begin using it immediately. There's no new language to learn. Even if you are conditioned to RPN, the added value and power of TI's programmable calculators with unique AOS is well worth the easy transition.



Here's how AOS stacks up.



TIIRDSAMDE

Texas Instruments Incorporated P.O. Box 5012 M/S 98 Dallas, Texas 75222

Mail the coupon and we'll send you a new 16-page brochure that delves deeply into the features of the SR-52, SR-56 and PC-100. We'll also send you a prerecorded program card and instructions so you can try an SR-52 at your TI retailer.

Charles and Send may TI EE program good TI Statistics TI Singara

CHECK ONE	Send me cc program card _ Statistics _	Fillance	
Name			
Title			
Company			
Address			
City		State	Zip

Based on suggested retail prices of Wedels Radio

And when people put programmables to work, they discover how immensely useful they can be.

Some of the early users of hand- any relationship I want. held programmables were at Texas Instruments. Their goal - stock options using statistical like yours-to make increasingly better decisions. Programmables helped them. They can help you too.



"A programmable can iterate 10, 20, or as many times as you want it to. The more you iterate the better your accuracy. Ken Davis.

Circuit Design Engineer. "I've developed a program that evaluates the output voltage of a saturated transistor buffer amplifier. It's a calculation that has to be iterated many times. The programmable can do it in seconds. It would take a good halfhour to do it by hand.

"I've got another program which is a real help in designing MOS transistors. I input the process parameters and the DC operating point. The programmable calculates the dimensions. We often use it in the lab to evaluate a prototype circuit. If we find out that one of the components is not up to spec, we can check the numbers and make an on-the-spot evaluation of the design."



"I think its greatest value is the 'sensitivity' it gives you for variables.'

Wally Rhines. **Research** Project Manager. "I save trips to the computer, At my desk, I can say, for example, 'Ok, if I double the oxide thickness, what does it do to the capacitance?' Once I have a for things at home-from photog- range of mobile units-extremely World Radio History

"Off the job I use it to evaluate modeling. I define my risks more accurately, then I can decide if I am willing to take them. I increase my sensitivity for the way stocks move-seeing instantly what would happen to my option if the stock should move up or down several points."



"All I have to do is put in sales dollars. Then it computes: local tax, state tax, total tax." Robbie Askew. Accounting Supervisor.

"I used to figure these taxes manually. It took a good eight hours if I didn't have any interruptions. Now in an hour-and-ahalf I am finished. The programmable does all the work.



"I have instant turn around ... examining different alternatives very rapidly...replacing intuition with insight. Tony Barlow.

Systems Designer. "In systems design you depend on how rapidly you look at alternatives. That's what determines your effectiveness. In one case cost control in software development-I was able to examine more alternatives than I would have been able to examine in a week's time-or even a month's time. The result was the best understanding we ever had of the factors that influence software costs."

methometical model I can make reanhy to games and nuzzles"



'Now, because I can track complex contours with equations that generate NC tape data, we can develop more advanced tooling techniques.

Harold Larsen. Tooling Engineer. "The advantage is that you can work with the numbers instead

of going to the model shop for mockups, which are expensive, Writing a program cuts down turn-around time, since you don't have to go through all this. And with reduced lead time and longer tool life we can cut our costs dramatically without cutting back on quality."




"We're getting yield improvements and therefore cost reductions. Because we can spot what's causing the problem quicker." Bob Wolters.

Production Engineer. "We're constantly running data reductions, evaluating yield and related process parameters. Before, it was all done by hand or on a big computer. Now, we're finding a lot more answers that are useful to us. Because the programmable calculator is right here. It's available. It's quick. A technician can do statistical correlations in a couple of hours where it used to take me all day.

"I also use a programmable in my hobby-amateur radio. I am technical director of the state VHF-FM relay league. We've de-"And I'm having a ball using it veloped test tables to increase the

valuable in emergencies'

PC-100 printer. Turns an SR-52 or SR-56 into a quiet, high-speed printing calculator \$295.*



Imagine the convenience of getting a hard copy printout of: Data. Intermediate results. Answers. Imagine the efficiency of listing your entire program at the push of a key. Or, printing the calculator's entire data memory contents with a simple program. And now imagine seeing every step of your program as it's executed-both the number and the function. Imagine no more. TI's exclusive PC-100 printer is here. Ready to print ballistic trajectories or unit conversions. Complex tax analyses or simple cost/price margins.

Optional libraries of prerecorded programs for the SR-52.^{\$}29.95*

Math Library, Hyperbolic functions, quadratic and cubic equations, simultaneous equations, interpolation, numerical integration, differential equations, matrix operations, base conversions, triangle solutions, complex functions, and more. 34 program cards.

Electrical Engineering Library. Active filters, resonant circuits, T- π networks and transformations, transmission lines, phase-locked loops, transistor amplifiers, Fourier series, coils, power transformers, controlled rectifier and power supply circuits, and more. 25 programs. Statistics Library. Means, moments, standard deviations, random numbers, permutations and combinations, t-statistics, analysis of variance, regression analysis (linear, power curve, exponential, logarithmic, quadratic), multiple regression, histograms, 12 distributions (normal, chi squared, Poisson, Weibull, hypergeometric, etc.) 29 programs.

Finance Library, Ordinary annuities, compound interest, accrued interest, sinking fund, annuity due, bond yield and value, days between dates, annuities with balloon payments, interest rate conversions, add-on rate installment loans, loan amortization, interest rebate, depreciation (SL, DB, and SOYD) and crossover, variable cash flows, internal rate of return, capital budgeting, and more. 32 programs.

More libraries on the way. Navigation. Surveying. Aviation.

*Suggested retail price

Compare the SR-52 and SR-56 with other programmables in their class.

Programming capability	SR-56	HP-25	SR-52	HP-65
Program steps	100	49	224	100
Merged prefixes		•		
Merged register ops. & comparisons	_	٠		
Program read/write on mag. cards	-	-	200	•
User defined keys	-		10	5
Possible labels	-		72	15
Absolute addressing	•	•	•	-
Subroutine levels	4	-	2	1
Program flags	-	-	5	2
Decrement & skip on zero (loop)	•	-		500
Conditional branching instructions	6	8	10	7
Unconditional branching	3	1	3	2
Indirect branching		2 . —8		-
Editing: Step		•		•
Backstep			- 30	
Insert, delete	-	-		
NOP	•	•	-	
Single step execution		•		(
Pause		٠	-	_

Operating characteristics	SR-56	HP-25	SR-52	HP-65
Logic System	AOS	RPN	AOS	RPN
Maximum number of pending operations	7	31	10	31
Parentheses levels	9	- -	9	
Memories	10	8	20	9
Store & recall	(•)	•		(1)
Clear memory	•	•	۲	۲
Sum/Subt to Memory		•	٠	•
Mult/Div to Memory		•		•
Exchange display with memory	100	1		-
Indirect memory addressing	-	- -	(•)	
Exchange x with y	-	•	-	•
Exchange x with t	•	- 	-	-
Fixed decimal option	۲			۲
Calculating digits	12	10	12	10
Angular mode Deg/Rad		•		100
Grad angular mode		•	-	
Digits displayed (mantissa + exponent)	10 + 2	8 + 2	10 + 2	10 + 2

IRPN Calculators only store numbers, while AOS stores both numbers and functions in its star

Calculating characteristics	SR-56	HP-25	SR-52	HP-65
Log, inx	•	•	•	
10*, e*	•	٠	•	
X^2, \sqrt{X}	•	•	•	•
1/Χ, π	•	•		
y*		•	٠	
∜ y	۲	-	•	
X!				
Int X (integer part)	•	•	•	•
Fractional part		•		
Trig functions & inverses	1.0	•		- Bec
Hyperbolic functions & inverses				
Deg/min/sec to decimal deg & inverse	37	•	•	•
Deg to Rad conversion & inverse		•	•	
Polar to rectangular conversion				
& inverse	•	٠	٠	۲
Mean, variance & standard deviation	- 1991 - 1992	•	•*	
*Programmable functions				

Be sure and send coupon to get your 16 page brochure and free preprogrammed magnetic card Circle reader service number 200

TEXAS INSTRUMENTS

Reliability test results:

Watrix Reliability Test: "TRW' 5 2,000 VDC - 16,000 VDC metallized polyester capacitors indicate MTBE (90% confidence limit) Breater than 260,000 hours at tated voltage."

TRW Capacitors

TRW's X675HV series is designed to meet the requirements of voltage multipliers and high voltage filters in high density, high voltage power supplies, instrumentation, data displays, pulse modulators and copiers.

They're smaller, lighter, self-healing and eliminate wet components which can bleed, crack and wreck a board.

The standard design is metallized polyester with axial leads, tape wrap and epoxy endfill case. Insulation resistance is 30,000 megohms x MFD and the dissipation factor is less than 1% at 1000 Hz.

The X675HV series can replace traditional dielectrics in many applications with substantial savings in size at comparable lower costs. On quantity orders, modifications can be made to your specifications.

Want to know more? Use the coupon for complete specs on the X675HV series — or information on any dielectric you require.

Firm Name		÷				
Firm Name		•				
Name						
Please have someo	one contact me.					
I'd also like a copy of the matrix test results.						
301 West''O''Street, Ogallala, Nebraska 69153. Please send me specs on your new X675HV capacitors.						



ANOTHER PRODUCT OF A COMPANY CALLED TRW

TERADYNE'S J401: THE FULL CAPABILITY IC TEST SYSTEM EVERY ENGINEER CAN USE.

Until now, the complexities of test programming have kept all but a few specialists from using IC test systems. Everyone else had to queue up at the programmer's desk or do without the kind of information that was really needed.

Now there's a J401. A fully programmable test system for T^2L ICs with up to 24 pins, complete with built-in CRT, printer, and mag tape unit, that any engineer can learn to use in minutes.

For IC producers this means immediate access to vital process control information. For IC users it means the data necessary to choose components and vendors intelligently. And the ability to extract from field returns the information needed to improve product quality and yield.

The performance and flexibility of a large, computeroperated test system.

The J401 delivers the flexibility ordinarily associated only with larger, more expensive systems. It can datalog any forced or measured function and it can generate an x-y plot of any two parameters. The system also operates as a high throughput go/no-go tester for the production line or incoming inspection.

Product data fast. Higher product yield.

For the semiconductor manufacturer, the easy-to-use J401 allows errors to be spotted before they can begin to multiply. QC engineers can use it to evaluate devices, determine test margins, and check device lots.

The electronic equipment manufacturer will find the J401 useful in monitoring vendor-tovendor and lot-to-lot variations. It enables him to spot device characteristics that could be contributing to problems. And QC personnel can use the system to analyze failures and reduce service costs.

A system for meeting the real objectives of incoming inspection.

The J401 gives you fast go/no-go testing with an important difference. It gives control over the *way* devices are tested. By pushing a few keys you can change test conditions, bin out top-quality ICs, or have datalogging to support returns. All in seconds. This is incoming inspection as it should be.

It's a Teradyne.

Each J401 is built for hard use on the factory floor. Each is supported by Teradyne's tenyear circuit module warranty, a 24-hour telephone troubleshooting service, and a worldwide field service backed up by local parts stocking centers.

For complete information on the J401, write: Teradyne, 183 Essex Street, Boston, Massachusetts. In Europe:

Boston, Massachusetts. In Europe: Teradyne, Ltd., Clive House, Weybridge, Surrey, England.





CHICAGO (312) 298-8610/DALLAS (214) 231-5384/NEW ENGLAND (617) 458-1256/NEW YORK (201) 334-9770 SUNNYVALE (408) 732-8770/LONDON (0932) 51431/PARIS 073 16 98/ROME 59 47 62/MUNICH (089) 33 50 61/TOKYO (03) 406-4021

Action put off on phone measure

Debate heats up as OTP and FCC back competition for AT&T and independent carriers in specialized areas

by Ray Connolly, Washington bureau manager

Despite a large and increasing number of sponsors in the House and Senate, congressional leaders have put off until next year any meaningful consideration of the telephone industry's Consumer Communications Reform Act. Thus, the hot potato of monopoly or competition in America's telecommunications industry will land in the lap of the 95th Congress that will convene in January with new leaders at every level.


With new chairmen of the Commerce communications subcommittees in each chamber both facing reelection, the postponement was not unexpected. But the decision was hastened as the complex and explosive nature of the issues became apparent. As a concession to the more than 128 sponsors on the House side, however, chairman Lionel Van Deerlin (D., Calif.) is scheduling three days of "exploratory" hearings on the bill for late September. But Sen. Vance Hartke (D., Ind.), in line to succeed chairman John Pastore (D., R.I.), who is retiring, has called only for a committee staff study of the issues during the remainder of this year.

Softening? The study proposed by Hartke, first senator to introduce the bill in the upper chamber earlier this year, is widely viewed as a softening of his strong support for the telephone industry's proposal that would effectively stifle competition for telecommunications-terminal equipment and such specialized carrier services as value-added networks and domestic satellites. "We must prepare ourselves carefully and thoroughly with an open ear to all sides," he explains.

But postponement of congressional hearings has failed to deter industry criticism of American Telephone & Telegraph Co., key sponsor of the bill along with the U.S. Independent Telephone Association [Electronics, March 4, p. 34]. In separate actions, Litton Industries Inc., and the MCI Communications Corp. have charged AT&T and its affiliates with illegal political contributions and payoffs to maintain its dominant industry position (see Pressure on AT&T intensifies," p. 66).

On the Government side, the FCC, led by chairman Richard Wiley, wants competition for AT&T. And the White House Office of Telecommunications Policy has called the proposed legislation "a deceptive bill" and charged AT&T with using "totally unsubstantiated scare tactics of rising costs and technical harm."

The blast by OTP's John Eger, soon to resign as acting director, was



Adversarles. John Eger, left, head of Office of Telecommunications Policy, opposes bill pushed by AT&T chairman John deButts, right.

unquestionably the strongest Government criticism thus far of the telephone-industry bill. (President Ford has nominated Illinois lawyer Thomas Houser, who served briefly as an FCC commissioner, to take over at OTP.) Eger, addressing a June communications seminar of the Electronic Industries Association, also labeled "sheer folly" the bill's premise that "development of telecommunications might best be

Probing the news

served by a single vested interest, free to regulate the pace of technological growth and unencumbered by the stimulating effect of aggressive competition."

The attack on AT&T came on the heels of a New York meeting between company chairman John de-Butts, who is the bill's principal advocate, and Eger. The AT&T chairman's adamant opposition to compromise led to a redraft and sharpening of Eger's speech.

Six points. Eger urged deregulation by the FCC of telecommunications-terminal hardware as one means of encouraging increased innovation through competition. "We must also insure that services determined by the commission not to be 'natural monopoly' common-carrier services [such as phone service] should nonetheless be offerable by common carriers," he added, "provided that they establish for that purpose subsidiary corporations with separate accounts and records. This would involve, for example, detariffing [seller to determine price] of all terminal equipment."

Beyond those two points, Eger

offered four others for congressional consideration in regulatory reform. To assure a basic commitment to a free market where competition is workable, Eger said carriers opposing a new market entry should bear the burden of proving it, rather than placing the burden on entrants as the telephone-industry bill proposes. He also called for new interjurisdictional separation procedures, as well as revision of cost-allocation procedures and accounting principles to eliminate possible crosssubsidies and predatory pricing.

Defending the proposed legislation, AT&T executive vice president Thomas S. Nurnberger says that the future direction of national telecommunications "doctrine" is a job for Congress, not regulators. "This process of choosing priorities and selecting [technological and organizational] preferences is rooted in human motivation, not scientific deduction," the AT&T executive says.

Fragmentation. To limit AT&T's "universal service doctrine and rate averaging," Nurnberger argues, would fragment the large-volume market needed to stimulate high technology, slowing its introduction since "economic cross-over points recede as volume declines."

Pressure on AT&T intensifies

"It is getting rougher and it's going to get dirtier," contends one Government telecommunications official of the dispute over competition between AT&T and the independent carriers on one hand and the Federal Communications Commission, the Office of Telecommunications Policy, specialized carriers, and hardware suppliers on the other. That conclusion gained support in early June as Litton Industries Inc. and MCI Communications Corp. separately charged AT&T and some of its Bell System subsidiaries with illegal actions to preserve their domination of U.S. telecommunications markets.

Two Litton subsidiaries have filed a \$111 million antitrust suit in a New York federal court against AT&T, Western Electric, Bell Laboratories, and seven AT&T operating companies. The suit alleges Bell System has monopolized the telephone-terminal-equipment market. Sixteen other AT&T operating companies were cited as nondefendant conspirators. The four-count suit, which seeks treble damages, also alleges that the defendants, in restraint of trade, conspired to prevent subscribers from connecting their own terminals to the Bell system.

Coincident with the Litton suit, MCI in Washington called for a new investigation of AT&T by the FCC, the Justice Department, the Securities and Exchange Commission, the U.S. Senate and House of Representatives. MCI based its petition on an investigatory report of the Southwestern Bell Telephone Co. by the Texas senate subcommittee on consumer affairs. Southwestern, the 147-page report says, "squandered time, energy and brainpower on a continual quest for political influence, when it might have better employed such energies in economizing its own operations."



Seeks competition. FCC chairman Richard Wiley wants to open AT&T's markets.

"Our worst fear," he says, "is that a competitive policy may degenerate into one of 'regulated competition.' We fear this outcome because we have already encountered indications of it. We are told 'you can't go into that business at all because it's already reserved for others,' or 'you can't tariff that device because it isn't priced right'."

The AT&T executive says he is concerned that OTP's Eger "obviously wants to keep Congress out of this debate," a charge that the OTP has subsequently rejected, saying it merely wants the debate to involve all relevant issues, not just the telephone industry bill.

The AT&T position, reiterated by Nurnberger, that consumer telephone service is subsidized by business rate-payers was challenged by OTP. It cited recent state studies in New York and Massachusetts in opposition. A larger question on the subsidy issue, OTP said, is the need to determine "if, in fact, it is ultimately determined that the public interest is served by subsidizing particular classes of users, is the telephone rate structure the means whereby the desired subsidies ought to be brought about?"

Announcing a BIMUS breakthrough...

For the price of a 741, the CA3140 is a lot more op amp. One that is often far more cost effective, considering circuit and component savings, than BI-FET and other higher priced op amps.

MOS/FET input makes the difference.

In fact, CA3140 is a giant step closer to the ideal. It gives you the big advantages of MOS/ FET input...plus bipolar speed and high supply voltage operating capability: 4 to 44 V. dual or single supply. MOS/FET input means very high input impedance: $1.5 T\Omega$ typ. Very low input current: 10 pA typ. at \pm 15 V. Low input offset voltage: as low as 2 mV max. Wide common-mode input voltage range - can be swung 0.5 V below negative rail. In addition, output swing complements input common-mode range, permitting full utilization of low supply voltages (down to 4 V). When it's driving power transistors, the out-

rail. And

put swings com to within 0.2 V of the negative PMOS input devices are

MOS

CA3140 vs. 741 at a glance				
	CA3140T,S	CA741CT,S		
Input Resistance $R_1(M\Omega)$	1,500,000	2		
Input Current I ₁ (pA)	10	80.000		
Slew Rate, SR (closed loop) (V µs)	9	0.5		
Gain-Bandw dth Product, f _T (MHz)	4.5	1.0		

protected by rugged bipolar diodes.

Versatile building block

The CA3140 can perform standard and many other applications. Such as groundreferenced single-supply amplifiers. Sample and hold amplifiers. Long-duration timers/ multivibrators. Photocurrent instrumentation. Peak detectors. Active filters. Tone controls. Function generators. Power supplies. Intrusion alarm systems.

Send for 13 useful circuits.

To show you how useful the CA3140 is, we've designed it into 13 typical circuits. To get these circuits plus other information, contact your RCA Solid State distributor. Or RCA. Write: RCA Solid State, Box 3200, Somerville, N.J. 08876; Ste. Anne de Bellevue H9X 3L3, Canada; Sunbury-on-Thames, U.K.; Fuji Bldg., Tokyo, Japan.

RCA. Full house in Linear ICs.

BIPOLAR

FET

Bimos



by Lawrence Curran, Boston bureau manager

Visitors to this month's Washington meeting of the Armed Forces Communications and Electronics Association got their first look at the U.S. Army's AN/TTC-39 switch, a kind of telephone central office, at least in mockup form. But the Army's prime contractor for the tactical communications trunking and switching system, GTE Sylvania Inc., has gone well beyond the mockup stage. Installation of some hardware in shelters began in April, and subsystem components are also moving along in development at Needham Heights, Mass., where Sylvania's TTC-39 effort is concentrated in the Electronic Systems group's eastern division.

The TTC-39 performs two primary functions—electronic circuit switching and message switching. It is analogous to a commercial telephone system's central office, except that the computer-controlled TTC-39 has difficult size and weight constraints: it has to be at the same time completely redundant and small enough to fit into a two- or three-man shelter, transportable by air, capable of surviving nuclear attack, and able to accommodate subscribers using both analog and digital data and voice terminals. Those terminals include voice telephones, teletypewriters, other switching systems, and exchanges—such as the Autovon and Autodin exchanges and data adapters that provide the interface with radio links.

Sylvania has made widespread use of low-power Schottky TTL medium-scale integration to conserve power and make the module smaller and lighter in weight than earlier military communications-switching gear. It has also incorporated Sylvania-designed large-scale-integrated p-channel MOS to help in reducing size and weight. MOS LSI has been employed for functions ranging from simple repetitive ones, such as shift registers and large gate arrays for decoding, right up to modems, Golay encoders and decoders, and data-synchronization logic.

Sylvania won a contract worth some \$48 million in April 1974, calling for delivery of these major items in Phase II of the TTC-39 program: nine circuit switches or switching centers accommodating 300 to 2,400 lines or subscribers; seven message switches, each handling 25 to 50 lines; two communications security shelters housing Government-furnished cryptographic equipment; operational maintenance software; ancillary equipment; training support; technical manuals, and maintenance kits.

The system is presently conceived as a corps- and division-level switching system, but Resnick says it could ultimately serve smaller units. It's intended to become operational in the 1980s and is the first major hardware development under the direction of the Defense Department's Joint Tactical Communications (Tri-Tac) Office. The Tri-Tac organization provides system definition and engineering of tactical communications equipment and coordinates its development and production.

There will be five configurations of the circuit-switching part of the TTC-39, two using single shelters and seven employing dual shelters. Each shelter is designed to fit on a 2¹/₂-ton truck. Phase II calls for five configurations of the message switches. The circuit-switching function connects one subscriber to another via hard wires. Message switching transmits a message between subscribers when the "called" subscriber is ready to receive and therefore employs a computer-controlled store-and-forward technique

to hold on a disk any message for a busy or unavailable line.

Each single-shelter circuit switch, Resnick says, handles up to 300 digital or analog lines or a combination of both, with at least 150 of them digital. This configuration also includes redundant L3050 computers supplied by the Data Systems division of Litton Industries, the biggest subcontractor in the TTC-39 program.

The two-shelter circuit-switch cluster includes the same processors, cryptographic equipment, and operator stations as the single-shelter version, all built into a control shelter. Added to that is the circuitswitching shelter, which will accommodate up to 600 analog or digital lines with their switching matrixes.

The message switch is a two-shelter configuration-one a messageprocessing shelter, and the other a communications-interface shelter. The processing shelter houses three operator stations and some of the same modules as the circuit switch, including the L3050 computers and a 67-million-bit disk system to help with the store-and-forward function. "The communications interface shelter has some of the same kind of hardware," Resnick says, "except that it's full of modems, but we've replaced several hundred pounds of modems in several racks with printed-circuit-card modems in one rack."

The modems interface the switch to standard strategic and tactical communications lines from the various types of terminals. While the aim is to use off-the-shelf components as much as possible to keep costs down, the varying data rates feeding into the switch dictated the design of a data-adapter terminater unit that does all the complex rate correcting and compensation. Philip Schleuter, chief electrical and hardware designer for the message switch, says eight of the p-channel MOS metal-gate custom LSI chips on that terminator board replace about 50 TTL packages.

Similarly, Sylvania-designed custom p-channel MOS LSI is used on at least two key portions of the circuit switch: its space-division adapters and NATO interface terminals, which are required to interface switchboards and instruments that are special in the system, says John Condon, circuit-switch electrical task manager. The circuits were designed to shrink pc boards. In all, about 12 custom MOS devices have been designed by Sylvania for the system, with masks furnished to the Nitron division of McDonnell Douglas Corp., Cupertino, Calif., for fabrication.

Resnick points out that all of these size and weight reductions lead to economies in the life-cycle cost of the system, adding that there could be more if the TTC-39 were all digital. "But we have to accommodate all of the instruments in today's communications inventory, and a lot of them are analog, so we'll go to the field as a hybrid, although some of the modules can be used for all-digital secure communications now."

Milestones in the TTC-39 program

GTE Sylvania Inc.'s Eastern division has been working on the Phase II AN/TTC-39 contract for 24 months and is scheduled to deliver major portions of the system in December 1977 for developmental testing. Officials at the Army's TTC-39 program office at Fort Monmouth, N.J., say that, after the latest bimonthly review, there's every indication that Sylvania can deliver developmental hardware to Fort Huachuca, Ariz.

The Fort Huachuca tests will last nine months. The first six or seven will consist of developmental testing, the rest of operational testing, an Army source at Fort Monmouth says. The TTC-39 elements will then remain at Fort Huachuca for continuing tests with other elements of Tri-Tac hardware as they become available.

After a high-level review of all test results, including a Defense System Acquisition Review Council study, production of the system would begin at a low rate, in three successively larger stages about one year apart and fullscale production a long way out in the future.

World's first and only dual-band Microwave System Analyzer

Just flick this switch.

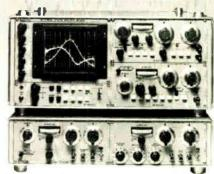
70MHz 1800CH



141MHz ME525A/B/C

 The new revolution in microveave telecommunications instrumentation
 Fully meets INTELSAT measurement specifications and other international standards

- Lightweight and compact for spacesaving installations
- Simultaneous measurement of characteristics i visite and duraids tank



Precision measurements: Group Delay Mod/Demod Linearity - Differential Phase - Differential Gain - IF Amplitude Response -IF Return Loss-BB Return Loss-Spectrum - Mod/Demod Sensitivity - AM-PM Conversion Coeff cient - AM Suppression - Power Gairr and Attenuation



MEASURING INSTRUMENTS DIVISION SALES DEPARTMENT: 4-12-20. Minami-azabu, Minatoku, Tokyo 106, JAPAN

Phone (03) 446-1111/Tiele 0:242-2353 Cable ANRITOENELTOKYD

You and Your Career

EE job market improves gradually

June graduates are finding positions more easily than last year; salaries are up, and demand is good for computer specialists

by Gerald M. Walker, Associate Editor

Although far from a stampede, the hiring of electrical engineers, both recent graduates and experienced practitioners, appears to be increasing across the country. A spot check of electronics companies, engineering schools, and employment agencies indicates that the general business upturn has generated a cautious expansion in engineering departments, as well as a movement to fill vacancies left open by attrition and previous layoffs.

However, it's not yet clear whether the influx of new graduates is being absorbed entirely by this expansion or at the expense of older, higher-salaried EEs forced out of their positions. On the positive side, more and more unemployed engineers seem to be finding positions that suit their previous experience and incomes. On the other hand, none of the companies questioned by *Electronics* reported any particular need for EEs with 15 to 20 years of experience.

A burst of job openings, the sampling indicates, has come since May, a sign that electronics companies had hedged their confidence in the strength of the business recovery until they got a look at the secondhalf projections. Nevertheless, engineering schools from coast to coast report that new bachelors, masters, and Ph.D.s are now getting jobs.

Optimism. "It's a very nice year to be in electrical engineering," observes John G. Young, director of the engineering-placement service for the college of engineering at the University of Michigan. "People have been much more serious about hiring. Last year, there was very much pessimism, and companies

were hiring only a bare minimum. This year, things are looking up."

Concurring with that assessment, Robert K. Weatherall, director of placement for Massachusetts Institute of Technology, adds, "Firms came out of the woods at the end of the recruiting season. We're back in the same sort of numbers as 1969–1970." In that academic year, 256 companies sent respresentatives to the MIT campus. That number dropped to 179 in 1972–73 and increased to 203 last year. This year, 220 firms sent recruiters to MIT.

A good indication of the rapidly growing importance of microprocessor applications is the increasing demand for EEs specializing in digital electronics, computer hardware and software, and semiconductor technology. This increasing need is not only true for recent grads, but also for engineers with three to five years' experience in industry, according to company personnel directors. In addition to computer-mainframe manufacturers, instrument companies and consumer firms are swelling the demand for EEs to work with microprocessors.

Increases. Salary offers are up too, though there are several \$1,000to-\$2,000-a-year discrepancies between what companies say they are paying newcomers and what university placement offices say their graduates have been offered. Personnel directors want to keep the lid on pay checks, while engineering-school officials want to inflate the value of a degree from their institutions. For what it's worth, here's what the schools are reporting for beginning salaries:

• University of California at Los Angeles. Bachelor EEs, average, \$14,700 a year; masters, \$16,275; and Ph.D.s, \$21,000. All are 5% higher than last year.

■ MIT. BS degree, \$14,400 a year;

Self-help helps, too

There's been improvement in the demand for experienced EEs, as well as for June graduates. The San Fernando Valley section of the IEEE, using institute funding, last year started a program to find jobs for out-of-work engineers, and this year it's paying off.

With a three-man team working part-time, the program has been steadily placing unemployed EEs, Larry Matonak, a Litton Data Systems division employee, reports. One problem is that many who got jobs through the program didn't bother to report back. However, he says that many more than 15 known placements have been made. Presently, 60 to 80 resumés are on file, and the staff is trying to match these with about 40 openings. This year, calls advising of job openings are coming in about twice weekly. Many involve up to six individual positions, compared to one a week last year.

"Our first priority is for the unemployed; then we would help those looking for a job change, says Matonak, who is heading the program. Nonmembers also may request assistance, but would be asked to join the chapter. MS, \$16,380; and Ph.D., \$22,020. In 1975. offers were \$12,900, \$15,300, and \$18,800. respectively.

 Cornell University. BSEE, average, \$1,158 a month; median, \$1,170; highest, \$1,325; and lowest, \$967.
 MSEE, average, \$1,293 per month; median, \$1,334; highest \$1,520; and lowest, \$1,083. No comparable figures were available for 1975.

• Northeastern University. BS, average, \$13,800 a year, compared to \$12,600 in 1975.

• University of Michigan. BS, averages \$1,135 per month, compared to \$1,076 last year.

• Cooper Union. BSEEs, \$12,500 to \$13,000 per year, 5% higher than in 1975.

• Polytechnic Institute of New York. BSEEs, average, \$13,300 a year, compared to \$12,800 in 1975.

Decisions. Recruiting for women and minority engineers was definitely on the upswing this year to fulfill Federal hiring mandates. However, one engineering-school placement official notes that women and minority EEs seem to get preferential treatment only in the initial contacts. In follow-up interviews, in which the decision to hire is based on technical ability, these groups are evaluated the same as the majority of white males. Therefore, the official points out, sex or race does not seem to be a determining advantage either way.

"It's tough to find top recent grads," states William Benning, manager of personnel administration for Rockwell Corp.'s electronics operations. "The competition is keen." The company expects to hire 250 to 300 new EEs this year, a few more than in 1975. "Minorities are in a good spot currently for job consideration anywhere in the engineering or computer-sciences field," he declares. But in contrast to the peak years of the electronics boom, an offer of a job in Southern California does not mean certain acceptance.

The same holds true for most electronics companies across the country, as they carefully hire engineers while keeping an eye on the sales charts. The personal director for an East Coast computer firm remarks, "There's no national jump in hiring that we can detect."



Our Micro-J capacitors exceeded even our own expectations.

Not long after we introduced our sub-miniature ceramic disc trimmers, some customers began calling our attention to an error we made. It seems our Micro-J Capacitors actually perform better than we said they would.

The Quality Factor is typically greater than 1000 at 1 MHz. And the temperature coefficient of capacitance is typically better than ±150 PPM/°C over the entire operating range from -55° to 125°C. This has prompted a number of people to call our Micro-J the best ceramic disc trimmer available at any price. And one customer even suggested that we could probably start charging more for it.

We must admit we were tempted. But we decided to continue selling Micro-J's at the original price.

We don't think you'll mind.

 E. F. Johnson Company/ Dept. EL, Waseca, MN 56093 I'd like more information about your Micro-J's. Please send me your specifications. I desire test samples. Please call me at
Name
Title
Firm
Address
C:+
StateZipJOHNSON
For fact and the second

For fast service, contact your local Johnson Distributor.

Companies

Giant Philips flexes semiconductor muscle

by John Gosch, Frankfurt bureau manager

If a European company wants to make good in the world semiconductor market, it must establish an American base. By following that dictum and taking over Signetics Corp. in Sunnyvale, Calif., last year, Philips Gloeilampenfabrieken in the Netherlands has catapulted itself into a front-running position among the world's leading semiconductor suppliers.

Not that the Dutch company was in the minor leagues before the Signetics acquisition. While ranking semiconductor makers is less than an exact science, its 1974 sales in Europe of nearly \$400 million probably make Eindhoven-based Philips the Continent's largest non-American supplier of solid-state components, and it trails only Texas Instruments Inc. and Motorola Semiconductor. In integrated circuits alone, the company's 1974 European business totaled about \$100 million-almost two thirds more than the sales of Siemens AG, the second-ranking European semiconductor firm.

But with Signetics under its wing, Philips' performance must be compared with those of the biggest of U.S. producers. In fact, Philips now claims the No. 1 spot among the world's makers of discrete semiconductors. That's the view of Tony Opstelten, manager of solid-state activities at the Electronic Components and Materials division—Elcoma, for short.

There also has been a major shift in worldwide standings in ICs. With combined Philips and Signetics IC sales of almost \$160 million in 1975, "we are on a par with Fairchild and National Semiconductor, sharing



with them the No. 2 position after TI," Opstelten says. By 1980, he adds, Elcoma's semiconductor sales will exceed those of television-picture tubes, which account for most of the division's \$1-billion-plus components sales.

More products. The Signetics takeover has also triggered an explosion in the Philips product mix. The company's forte has been in linear circuits, mainly for TV and audio applications, but it is now strong in digital devices as well, Opstelten notes. The Elcoma-pioneered Locmos (for local-oxidation complementary MOS) family and its large array of emitter-coupled-logic circuits has been augmented by Signetics' families of industrial and transistor-transistor-logic military devices of all kinds and by the U.S.

firm's broad line of analog circuits. The only product line that needs strengthening, the Elcoma manager says, is n-channel MOS.

Overseer. Tony Opstelten, as

manager of El-

coma division's

solid-state activi-

ties, oversees

Philips' semicon-

ductor operations. The aerial

photo is an overall view of the

sprawling Philips

at

complex

Eindhoven.

During the next few years the cross-Atlantic tie will benefit Philips most in microcomputers. "This is where our current marketing efforts are concentrated," Opstelten says. Elcoma is banking heavily on the Signetics 2650 microprocessor system to give it a fast European start.

The Philips-Signetics force has ambitious microprocessor-sales goals for the next few years. "We are aiming for a 50% share of the world's bipolar microprocessor market by 1980," Opstelten says. And in MOS versions, "our goal by the end of this decade is a position equal to that of Intel."

Opstelten cites several factors to



Most new instrumentation products are built around custom integrated circuits. Most of them are made by Micro Power Systems.

Our sole business since 1971 has been helping original equipment manufacturers exploit advanced CMOS and Ripolar LSI technology to improve product performance and reduce production costs. We've helped design and produce numerous proprietary LSI circuits for our customers in the fields of instrumentation, digital timekeeping, communications, and medical electronics.

Applications for this type of LSI in industrial instrumentation products have increased dramatically in the past few years. Custom LSI has produced major technical improvements in the products themselves and has enabled many companies to achieve dramatic market advantages.

Because of our experience, we now have an unusually extensive capability for development and production of specialized ICs for use in virtually all types of instrumentation equipment, particularly A-to-D and D-to-A converters. If you're considering total integration of any of the following products, we urge you to write or phone us immediately:



Portable Multimeters
 DVMs
 Frequency Counters
 LED
 Decoder/Drivers
 Leak Detectors
 Ph Meters
 Diagnostic
 Testers
 Chemical Monitors
 Gas Analyzers
 Portable Tachometers
 Cur knowledge of the custom

Our knowledge of the custom LSI approach to instrumentation products can help you to evaluate its potential benefits in your own terms. This can lead to your acquisition of a protectable, fully proprietary circuit. If your need is immediate, we invite you to contact Rich Koury, Manager, or ask for Instrumentation Product Marketing at (408) 247-5350.

We sell more than circuits. We sell solutions. 3100 Alfred Street, Santa Clara, California 95050

Probing the news

support his confidence. For one thing, "together with our American affiliate, we have the world's strongest semiconductor research and development capability," he says. Elcoma can tap six Philips research labs in Europe—one each in the Netherlands, Belgium, France, and England, and two in Germany. For another thing, "there's Signetics' proven microprocessor-manufacturing know-how and our combined marketing capability," he points out. In Europe, Philips commands a components sales force that blankets virtually every country. Elsewhere in the world, its affiliates and network of distributors ensure good coverage.

"And then, of course, we have the financial resources," Opstelten adds



with a smile. Philips, the largest electronics company outside the U.S., had 1974 sales of more than \$10 billion.

Opstelten predicts that the West European microprocessor market will double each year from its 1976 level of an estimated \$10 million to about \$170 million in 1980, with about one fifth of the market for bipolar systems and two fifths each for standard 8-bit MOS and dedicated systems. What Elcoma is gunning for is about half of Western Europe's bipolar and roughly one quarter of its MOS-microprocessor markets.

Looking beyond what Philips and Signetics already have on the microcomputer market, Theo Holtwijk, Elcoma's group leader for semiconductor systems and memories, cites the 2650-1 and the 2650A-1 microprocessors. Both are redesigned versions of the 2650 and will be introduced by September. The chip is 50% smaller than the original, and the cycle time is 1.5 microseconds instead of 2.4 μ s.

In addition to microprocessors, the Philips-Signetics catalog lists more than 100 semiconductor memories. And coming this year is a variety of new devices. Among them are Schottky TTL and ECL parts, erasable programable read-only memories, and low-power Schottky circuits. There also will be an 18-pin 4,096-bit random-access memory compatible with T1's 4050. And early next year, the company will introduce a dynamic 16,384-bit, a static 4-k-by-1-bit, and 1-k-by-4-bit MOS RAMS.

The Signetics acquisition also adds a strong line of linear circuits and a broad range of 560 logic parts—in standard TTL, low-power Schottky TTL, Locmos, and ECL. Holger Beckett, Elcoma's group leader for linear devices, promises a strong Philips push into European military markets, while Pieter Fitters, group leader for logic circuits, says 50 low-power Schottky versions will be introduced this year.

Philips claims 6% to 7% of the European TTL market, but Fitters is convinced that by 1979 or 1980, his company can overtake the 23% of the No. 2 Fairchild. Texas Instruments leads with 40%.

SEVEN NEW PRODUCTS SAY WE'RE IN DIGITAL THERMOMETERS. WITH BOTH FEET.

Last month, we couldn't say it. Now we can.

As of right now, Fluke offers as full and complete a line of digital thermometers as anyone.

Before, we were offering a well received line of 0.1° resolution digital thermometers. And a lot of people asked us to build the same quality digital thermometers in 1° and 0.2° resolution.

Well, here they are.

The 2160A series of panel-mount and portable 1° digital thermometers. And the 2170A series of panel-mount and portable 0.2° digital thermometers.

Both will handle all your thermocouple needs. In fact, we can't think of a single standard thermocouple capability that Fluke digital thermometers can't handle—J, K, E, T, R, S, B and C included. And that's across a temperature range of -200° C to $+2327^{\circ}$ C or to 3999°F.


And for user convenience, the portable instruments are truly portable and the panel instruments are truly designed for industrial environments. Our bench model is really a bench model, not just an adapted panel meter with legs. And our panel meters conform to DIN Standards.

Ease of use hasn't been forgotten. For example, temperature scale selection (°F or °C) is easily accomplished with a pushbutton on the bench models and front panel access on the panel models. A further convenience is being able to calibrate panel mount instruments in place, without removal from the panel.

Here's a quick look at the new instruments priced from \$299*:

2160A is a panel-mount, 4-digit thermometer capable of resolving 1°C or 1°F over the entire temperature range of any of eight thermocouple types (J, K, E, T, R, S, B, C). 2165A is the portable, bench-top version of the 2160A.

2166A expands the basic capabilities of the 2165A to include monitoring of up to ten thermocouples of the same



We don't go into a new product line halfheartedly.

type with a front panel selection switch.

2168 is another portable, 1° singlepoint instrument. It can, however, accept any one of eight thermocouple types as input.

2170A is a panel-mount, 4-digit thermometer capable of 0.2° (°F or °C) resolution over a temperature range of -99.8° to $+999.8^{\circ}$, for four thermocouple types (J, K, T, E). 2175A is the portable, bench-top version of the 2170A.

2176A expands the basic capabilities of the 2175A to include monitoring of up to ten thermocouples of the same type with a front panel selection switch.

Options for the new series of instruments include rechargeable battery power, an isolated parallel BCD output, an isolated analog output, a multi-point switch unit, and a Hi-Lo set point comparator.

And if you're wondering what the reaction to these new products has been, well, it's pretty typical.

Users are happy to see Fluke quality and technology in a full line of laboratory and industrial digital thermometers. And the competition's awfully grumpy.

For data out today, dial our toll-free hotline, 800-426-0361.

John Fluke Mfg. Co., Inc., P.O. Box 43210, Mountlake Terrace, WA 98043 Fluke (Nederland) B. V., P.O. Box 5053, Tilburg, The Netherlands. Phone: (013) 673-973 Telex: 52237 *U.S. price only.



INTRODUCING 2160A/2170A DIGITAL THERMOMETERS. FLUKE

For demonstration on 2160A, circle 219 For literature on 2160A, circle 220 For demonstration on 2170A, circle 221 For literature on 2170A, circle 222

Microprocessors

The 8080 looks like a bandwagon

Addition of National to second sources pushes Intel family toward status of standard in market for general-purpose 8-bit machines

The 8080 microprocessor family has won another convert: National Semiconductor is beginning to make the full line of Intel Corp. parts.

As a result, industry observers see a quickened movement forming around the family. With such major suppliers as Texas Instruments, Advanced Micro Devices, and National, as well as Japan's Nippon Electric Co., West Germany's Siemens, and others joining the Intel bandwagon and in some cases making their own innovations in the family of parts, those observers speculate that the 8080 is fast becoming the closest thing the industry has yet seen to a standard in the general-purpose 8-bit microprocessor market.

According to Bill Baker, who directs National's microprocessor operations, the company has already begun stocking distributors' shelves with the central-processing-unit group—the 8080A-CPU, clock-generator, and system-controller chips. Production has started on the 8-bit input/output port and communications and peripheral interface chips, he says. The other parts will follow over the next six months.

National now has four microprocessor families on the market: PACE, a 16-bit CPU chip for industrial process-control applications; the 8080; SC/MP, for low-cost controller applications, and the calculator types, such as the 5799, for very-high-volume, very-low-cost consumer applications. What National's decision means to its exchange agreement with Rockwell International is still unclear. Neither firm appears to be seriously working to supply the other's products.

THE 8080 FAMILY

8-bit central processing unit, 2-µs cycle Clock generator System controller

CPU OPTIONS

1.3-µs cycle 1.5-µs cycle 2-µs cycle (-55° to +125°С)

INPUT/OUTPUT

8-bit I/O port (15-mA drive) Programable communication interface Programable peripheral interface

PERIPHERALS

1-out-of-8 binary decoder Dynamic RAM driver (8107B) Priority interrupt control unit Bidirectional bus driver, noninverting (50 mA) Bidirectional bus driver, inverting (50 mA) Dynamic RAM refresh controller (8107B) Programable interval timer Programable DMA controller Programable interrupt controller

The cross-fertilization represented by the long list of 8080 second sources can benefit users. An example is TI's recently introduced 5501 multifunction input/output controller—a single chip that performs the asynchronous communications interface, data I/O buffer, interrupt control, and interval-time functions spread out over three chips in the standard family.

Indeed, the expansion of the 8080 family by several sources strikes some as analogous to the early days of the standard transistor-transistorlogic family, where cross-fertilization among several suppliers of the 54/74 logic family accelerated its popularity at the expense of other versions.

Intel's microcomputer marketing manager, Dale Williams, already sees it happening, calling the 8080 family "the 54/74 of the seventies." But he also points out that any supplier of 8080 parts had better be willing to invest in the whole family and not just in the CPU and a few peripherals. "The CPU is quickly becoming the \$10 part of a \$100 problem," he says.

But such cross-fertilization is unlikely, according to a spokesman for Motorola's Semiconductor Products group, where the 6800 is the major competitor of the 8080 in the 8-bit market. Colin Crook, group operations manager for microproducts in Austin, Texas, recalls the days when the TTL logic families were growing, but points out, "The name of the game then was to come out with about 100 parts, which was easy to do since they were SSI and MSI. But with LSI, you don't have that capability, and trying to second-source a whole variety of peripheral chips can be costly."

Thus, Crook opines, there will be a wide variety of peripheral chips coming from different people that no one will second-source. In fact, rather than a bandwagon, he says, "We're seeing a fragmentation of the 8080 market."

It would have been more interesting, he says, if the second-sources for the 8080 had done enhancements, such as Zilog's Z-80. "That would have been fascinating, and to that extent, I'm glad there's not a Z-6800." Crook does note however, that Motorola does have such an enhancement program.

SHOULDN'T YOUR FREQUENCY COUNTING DOLLARS BUY TIME, TOO?

It used to be that to get time and frequency measurements you paid extra. No more.

For about what you would pay for frequency measurement only, Fluke's 1900A counter gives you multi-function capability.

And for \$375^{*}, some features you just wouldn't expect.

We give you a broad frequency range from 5 Hz to 80 MHz with sensitivity of 25 mV, typically 15 mV.

Four manually selected gate times give resolution down to 0.1 Hz.

Then, true to its name, the 1900A multi-counter gives you a period mode. With it you can measure the duration of a single input cycle, useful for high resolution of low frequencies.

For finer resolution, the 1900A has a period average mode for averaging cycle times over 10, 100 or 1000 cycles.

You can't do that with "frequency only" counters.

Another extra built into the 1900A is the totalize mode. With six-digit LED display, the 1900A will totalize 10⁶ events and provide overflow indication after that. And annunciation in MHz, kHz, ms or µs is automatic.

We've also built ease of operation into the 1900A. For times when training is a bottleneck, you get autoranging.

This feature automatically selects the most suitable gate time (or period averages) for the highest signal resolution without overflowing.


Simple to use.

And the 1900A has autoranging hysteresis that makes it easy to measure signals full of a lot of frequency or phase modulation.

Redundant up- and down-ranging is eliminated.

And to ensure that initial measurements are correct, the 1900A has autoreset. With it a new measurement sequence begins every time a front panel switch is activated.

Of course, you can expect Fluke quality in the 1900A. LSI/MOS circuitry design is standard. That means



We think anything less would be a waste of money. high performance with low power consumption.

And leading zero suppression will give you an unambiguous display.

The 190CA's dependable 10 MHz timebase is extremely temperaturestable and well-specified over time, too.

And don't fear that operating a 1900A in electrically noisy environments will detract from its good specs.

We planned for that.

A selectable 1 MHz low-pass filter provides input signal conditioning for accurate low-frequency measurements in the presence of noise.

And because we know that you need to make measurements away from the bench sometimes, we've provided an option that the competition doesn't. Battery operation.


For \$50 you can get a rechargeable battery pack. It's good for up to 5 hours of operation away from line power.

The 1900A also comes with a data output option with 8-4-2-1 BCD output from each digit.

So, if you want to get a lot of function for your dollar, get a 1900A multi-counter.

You'll find that economy counts.

For data out today, dial our toll-free hotline, 800-426-0361. John Fluke Mfg. Co., Inc., P.O. Box 43210, Mountlake Terrace, WA 98043 Fluke (Nederland) B. V., P.O. Box 5053, Tilburg, The Netherlands. Phone: (013) 673-973 Telex: 52237 *U.S. price only.



MULTIFUNCTION 1900A COUNTER.



For literature circle 77 on reader service card

BEFORE YOU GO BACK TO THE BENCH, TAKE A LOOK AT WHAT YOU SHOULD FIND THERE.

Fluke spends a lot of time paying attention at test and measurement benches across the industry.

Out of what we hear, we develop new products.

Not just DVM's. Not just counters. But also frequency synthesizers, automatic test systems, signal generators, calibrators, logic board testers, power supplies, data loggers, digital thermometers, ac and dc standards, and differential voltmeters.

A company that listens so carefully, probably has what you've been looking for.

Smart, but friendly.

The Fluke 6010A Signal Generator incorporates a microprocessor for free-form entry of frequency in Hz, kHz, or MHz. The unit stores and recalls up to ten frequencies, modulation, and attenuator settings by pushing a single button-a feature unique in signal generation.


The microprocessor plays a part in several other operations, including automatic range selection and automatic justification. You can automatically justify the frequency entry on the 7-digit LED readout to give the greatest possible resolution.

But for all its sophistication, the 6010A is friendly. It's easy to use. For example, you've got continuous tuning with the Frequency Edit control-the bright digit denotes the tuned decade. The bright digit can be incremented and decremented with complete carryover and borrow capability across a 10 Hz to 11 MHz coverage.

Put this intelligent, amiable fellow to work for you for only \$2495*.



6010A Signal Generator



"I'll take one of those. And one of those, too!"

Keep up the standards on the bench.

From Fluke. A fully programmable ac cal setup with range, stability and accuracy that's hard to beat for the price.

Together, the 5200A Precision AC Calibrator and the 5205A Precision Power Amplifier can calibrate ac devices up to 1200 volts rms. Frequency range is dc to 1.2 MHz. DC output of 1600 volts is available. Maximum output current is 200 mA and will drive a 1500 pF capacitance load. Long-term stability is 200 ppm/ 6 months, midband accuracy is 0.02% overall, and response is a fast 0.5 sec.

Both instruments are short-circuit proof, fully guarded and interlocked. Phase lock availability and quadrature output are standard features.

The system interfaces easily with almost any system. Field installable serial and parallel isolated programming options are available. This unbeatable team goes to work for you for \$8990*.



5200A AC Calibrator and 5205A Power Amplifier

Basic counting.

A new Fluke multi-function counter, the 1900A features autoranging in both frequency and period modes, with 20% hysteresis to eliminate annoying range switching. There's leading zero suppression and autoreset in all functions for easy and correct readings every time. A large 6-digit LED display with automatic range of 5 Hz to 80 MHz. Exceptional sensitivity of 25 mV (typically 15 mV). Event counting to 10⁶ counts. Signal input conditioning. Frequency. Period. Totalize.


At only \$375*, you could say we've staved close to the basics.



1900A Counter

Shhhhhhhhh.....

Are you doing NMR or microwave spectroscopy? Be quiet about it. Use the new Fluke 6160B Frequency Synthesizer with the best signal-to-noise ratio available and a guaranteed spurious spec of greater than -83 dB. A range of 1 to 160 MHz with 1 Hz resolution, and from 1 to 20 MHz the spur spec is -100 dB. BCD programmable frequency control. Switching speeds less than a millisecond. Modular construction for custom tailoring to your needs. And all of this quiet costs \$5895*.



6160B Frequency Synthesizer

For information on the 5200AAC circle 231 For information on the 5205A circle 233 For information on the 6160B circle 235 For demonstration on the 5205A circle 234 For information on the 6160B circle 235 For demonstration on the 6160B circle 236 World Radio History For information on the 1900A circle 229 For information on the 6010A circle 227 For demonstration on the 6010A circle 228 For demonstration on the 1900A circle 230



3010A/3020A Logic Board Testers **Common sense logic** board testing.

With the Fluke Trendar 3010A/3020A testers, you can perform logic board testing without software. programmers and lots of money.

The 3020A is a console for high-volume production applications. It comes complete with 128 pins for under \$30,000*. The 3010A is a compact version for field service and low-volume production at less than half that price.

The test engineer doesn't program in the conventional sense. He simply develops a test plan which consists of selecting the appropriate stimulus algorithm for each input.

And once the test program is

51/2-digit DVM extravaganza.

Whatever you need in a DVM-Fluke has it. We're the leader.

Let's say you need resolution to 51/2 digits. Look at these three instruments.

The 8800A is $a \pm 0.005\%$, 200,000-count bench DVM with 1 µV sensitivity. It's light and small, has full guarding and autoranging, and sells for \$985*. Accuracy is a guaranteed $\pm 0.01\%$ for 90 days over a temperature span of 18° to 28°C. Five ranges of dc volts from +200 mV to +1200V. Four ranges of ac volts from 2V to 1200V. True 4-wire resistance measurements on all ranges. 200 ohms to 20 megohms, with 3.3V maximum open post voltage. 10,000hour MTBF. And overload protection of at least 1000V on any ac or dc range, 250 V rms or dc on any ohms range—the best in the industry. A wide range of accessories includes high-frequency probes, high-voltage probe and clamp-on ac current probe. An isolated printer output option is available.

For systems applications, Fluke offers the 8375.A. Standard unit measures 5 ranges of dc volts and 4 ranges of true-rms ac volts. Basic dc accuracy is $\pm 0.003\%$. Basic ac accuracy is $\pm 0.1\%$. Resistance measurements are made in 7 ranges from 10 ohms to 12 megohms with 100 micro-ohms sensitivity. Fluke's

entered into memory, you can record it easily on a handy little magnetic credit card that looks exactly like those credit cards in your wallet. The programmed card will function interchangeably with the production Model 3020A, or the field service 3010A.

Write Don Allen and ask for "The Economics of Logic Board Testing." Everything you need to get you into logic board testing is there. Economically, for a change.

For data out today, dial (415) 965-0350. Fluke Trendar, a subsidiary of John Fluke Mfg. Co., Inc., 500 Clyde Avenue, Mountain View, CA 94043.

Digital thermometers, with options.

Fluke's new series 2100A digital thermometers offer temperature range of -320° F to $+3200^{\circ}$ F with 0.1° resolution in three models.

And they've got options for maximum versatility.

Like an analog output in four offset ranges, both linearized and isolated. The linearized feature gives direct temperature readings on a strip chart recorder with no

patented Recirculating Remainder A-to-D conversion technique with autozero circuit provides reliable longterm accuracy and linearity. A quick check of all measurement functions is provided by the unique self-test feature. Field-installable systems options include remote control, data output and dc external reference.

The 8400A is the same basic box as the 8375A, with some different features. To the capabilities of the 8375A add ±0.002% basic dc accuracy, plug-in ac, resistance and ac or dc ratio options,



2100A Digital Thermomerer

interpolation. And because it's isolated. there's no worry about ground loops.

The 2100A has a digital BCD output that monitors six thermocouple types (J, K, E, T, R and S) and two millivolt ranges: 40 and 400 mV. The unit operates from line, 12V dc or self-contained battery pack (7 hours off-line). And you can expand up to 100 points with the 2150A option.

In addition, these units are rated for a minimum 10,000-hour MTBF, have excellent noise rejection and come in tough, all-metal cases. Prices for the three basic models are \$795* (2100A-03, single-point type), \$995* (2100A-10, multi-point type), and \$1095* (2100A-06, multi-thermocouple type).

switched filter for dc, ac resistance and ratio, automatic settling or time-out delays and serial or parallel data output.

Both instruments, the 8375A and 8400A, offer full autoranging, autopolarity, 20% overranging, pushbutton selection and 10,000-hour MTBF.

Both sell for \$2195*.

*Domestic price only. For data out today, dial our toll-free hotline, 800-426-0361. John Fluke Mfg. Co., Inc., P.O. Box 43210, Mountlake Terrace, WA 98043 Fluke (Nederland) B.V., P.O. Box 5053. Tilburg, The Netherlands. Phone: (013) 673-973 Telex: 52237



8800A, 8375A, and 8400A Digital Voltmeters



For information on the 8800A circle 237 For demonstration on the 8800A circle 238 For information on the 8375A circle 239 For demonstration on the 8375A circle 240

For information on the 2100A circle 243 For information on the 8400A circle 241 For demonstration on the 8400A circle 242 World Radio Ristory aton on the 3010A circle 245

For demonstration on the 3010A circle 246 For information on the 3020A circle 247 For demonstration on the 3020A circle 248

Our 8.257 **N A** 7)rand-i VO lators: regu

The LM-117.



We proudly announce the world's first and only 3-terminal adjustable regulator.

Our ubiquitous LM-117.

With this one product, you can eliminate a whole mitful of fixed-regulator problems. The designing-in, the multiple specs, the overwhelming inventory. Because this one product can be any regulator you want it to be.

But it's not just a substitute for fixed regulators. It'll give you 5 times the performance. It'll supply in excess of 1.5A over a 1.2V to 37V output voltage range (or up to infinity, using precautions) with ripple rejection of 80dB. For the QA guys, it features 100% electrical burn-in. There's full overload, safe area, and thermal protection.

And for the dazzlement of everyone, you can use it as a programmable output regulator, or an adjustable switching regulator, or as a precision current regulator, or a high-voltage regulator, or whatever.

Mail the coupon for our free booklet on the LM-117. And see for yourself what it — er, they — can do.


National Semico 2900 Semicondu	nductor ctor Drive, Santa Clara, C.	E624 A 95051
Gentlemen: Send me your LM	1-117 book.	
NAME		ē
COMPANY		
ADDRESS		
CITY	STATE	_ZIP
National	Semiconduc	tor#

:

DELCO'S NEW FAS HIGH-GAIN TRANSIS

MAJOR PARAMETER LIMITS

TYPE	h _{ге} @ 10А	V _{сво}	V _{CEO} (sus)	V _{CE (sat)} @ 7A	tf (typical @ 5A)
DTS 515	3.5	300V	250V	5.0V	0.25 µsec
DTS 516	4	400V	250V	1.9V	0.25 µsec
DTS 517	5	500V	250V	1.6V	0.25 µsec
DTS 518	5	600V	275V	1.4V	0.25 µsec
DTS 519	5	700V	300V	1.4V	0.25 µsec
2N6573	5	500V	250V	1.5V	0.25 µsec
2N6574	5	600V	275V	1.5V	0.25 µsec
2N6575	5	700V	300V	1.5V	0.25 µsec



NPN triple diffused silicon transistors. Packaged in solid copper cases conforming to JEDEC TO-3 outline dimensions.

Our newest high-energy silicon power transistors have increased capabilities over our earlier types in current ratings, gain and switching speeds. These improvements were achieved without sacrificing the useful peak power handling capacity that is characteristic of Delco's transistors.

Fall time of these transistors is typically 0.25 microseconds. Their biggest advantage, however, is their high current gain as shown on the accompanying beta curves.

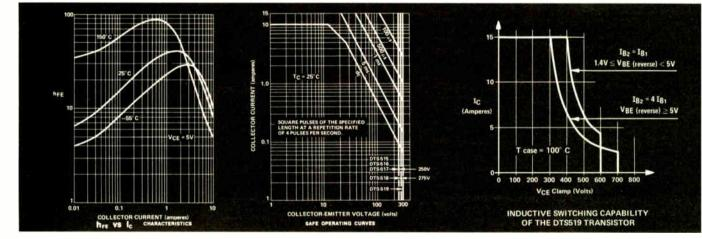
A new characterization feature offered with the DTS-515 series is a graph of capabilities for reverse bias clamped inductive switching. Parameter variables, dealt with in the graph, are voltage, collector current, temperature, and forward and reverse base current. As can be seen in the "VBE(reverse) \geq 5V" notation, emitter diode avalanche is recommended under certain conditions.

And, of course, these high-energy silicon power transistors come in Delco's solid copper TO-3 packages to ensure low therma resistance.

The accompanying curves, charts and circuits tell part of the story. Prices, applications literature and electrical data from your nearest Delco sales office or Delco distributor can supply another part.

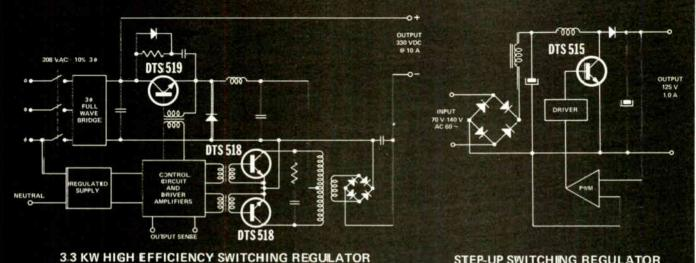
But the most important part of the story is how well these new transistors function in your applications.

You can order them today; they're in stock at your Delco distributor's.



Electronics/June 24, 1976

TER SWITCHING, DRS NOW IN STOCK.



NOW AVAILABLE FROM THESE DISTRIBUTORS IN PRODUCTION QUANTITIES.

ALABAMA, Birmingham forbes Distrikuting Co., Inc 205) 251-4104

ALABAMA, Huntsville 'owell Electronics 205) 539-2731

ARIZONA, Phoenix (terling Electioni, s, 1 ic. 602) 258-4531

CALIFORNIA, Gardena Sell Industrie Sectronics Distributers Div. 213) 321-580.

CALIFOR NIA, Goleta R.P.S. Electronics Inc. 805) 964-6825

CALIFORNIA, Los Angeles Gerulff Electronics, Inc. 213) 685-5511

CALIFOR NIA, Los Angeles U.P.S. Electronics, Ire 213) 748-1271

CALIFORNIA, Palo Alto Iterulif Electronics, Inc. 415) 968-629.'

CALIFORNIA, San Diego lierulff Electronics, and. 714) 278-2112

CALIFORNIA, San Diego U.P.S. Electronics Inc. 714) 292-5611

CALIFORNIA, Sunnyvale Jell Industrie 408) 734-8570

OLORADO, Denver Gerulff Electronics, Inc. 303) 371-650th

CONNECTICUT, Norwalk Norwalk farvey Electronies 203) 853-1515

LORIDA, Clearwater Diplomat /Southland 813) 443-4514

LORIDA, Miami Springs 'owel' Electrente /Fierida 305) 592-3260

LLINOIS, Elk Grove Village Gerulff Electronics, Inc. 312) 640-02080

LLINOIS, Skokie Sell Industrie Electronics Distributers Div. 312) 282-5409

INDIANA, Indianapolis Graham Electronics Supply, In-(317) 634-8202

MARYLAND, Baltimore RESCO Baltimore (301) 8:3-0070

MARYLAND, Beltsville RESCO Washington (301) 937-5590

MASSACHUSETTS, Billeri, a Kierulff Electronics, Inc (517) 935-5134

(517) 667-8331 MASSACHUSETTS, Newton The Green-Shaw Co., Inc.

(517) 969-8400 MICHIGAN, Livonia Honeer - Michigan (+13) 525-1400

MINNESOTA, Minneapolis Stark Electionics Supply Co. (612) 332-1425

MISSOURI, Kansas City Walters Radio Supply, Inc (\$16) 531-7915

MISSOURI, St. Louis LCOMP-St. Louis (114) 647-5505

NEW JERSEY, Cinnaminson Wilshire Electronics Philadelphia (509) 786-8490 (215) 6-27-1920

NEW JERSEY, Clifton Wilshire Electronics New Jersey (201) 340-1900 (212) 244-8930

NEW MEXICO, Albuquerque Sterling Electronics (505) 345-64-01

NEW YORK, Binghamton Harvey Electronics (507) 748-8.211

NEW YORK, Buffalo Summit Distributors, Inc. (716) 884-3450

NEW YORK, Farmingdale Wilshire Electronics/Long Island (516) 293-5775

NEW YORK, Freeport Milgray /New York (516) 546-6400

NEW YORK, Woodhury Harvey Electronics (516) 921-8700 (212) 895-9250

OHIO, Cincinnati +513) 761-4030

OHIO, Cleveland Pattieon Supply Co Industrial Electronics Division

OHIO, Dayton Pionerr Dayton (513) 236-9900

(216) 441-3000

OREGON, Portland Almae Stroum Electronics 503) 292-3534

PENNSYLVANIA, Philadelphia Alma Electronics (215) 598-4000

PENNSYLVANIA, Pittsburgh CAM RPC Electronics -412) 288-2600 (412) 782-3770

SOUTH CAROLINA. Columbia

Divie Radio Supply Co., Irc. (803) 779-5333

TEXAS, Dallas Sterling Flectronics +214) 357-9131

TEXAS, Houston Harri on Equipment Co., Inc. 713) 552-4700

TEXAS, Houston Sterling Flectronics 713) 527-9800

> Delco Electronics GΜ

> **Division of General Motors**

STEP-UP SWITCHING REGULATOR

WASHINGTON, Seattle Alma, Stroum Electronics (206) 763-2300

WASHINGTON, Seattle Kieru'ff Electromes, Inc (206) 763-1550

WASHINGTON, Spokane Alma Stroum Electronics (509) 928-0679

IN CANADA: Zentronics Ltd. Torosto (416) 787-1271 Ottawa 613) 238-6411 Montreal -514) 735-5361

OVERSEAS EUROPEAN INQUIRIES: European Parts & Ac-essories Marketing Group General Motors Contriental Plant 2, Noorderlaan, Postbus 9 B-2030 Antwery, Belgum

ALL OTHER OVERSEAS General Motors Oversus

Operations Parts & Accessories Dept. 767 Fifth Avenue New York, N.Y 10022 (212) 486:4412

Delco Electronics Regional Sales Offices Charlatte, North Carclina 28209 4600 Fark Road (704) 527-4444 Van Nuys, California 91404 Box 2368 (213) 988-7550

General Sales Office 700 E. Firmin, Kokome, Ind. 46901 (317) ‡59-2175

The ITT Sem

Published by ITT Semiconductors, Commerce Way, Woburn, MA 01801

SECOND

ITT now has 44 MIL-M-

TOP QUALITY MIL IC'S FROM HI-REL FACILITY



(Left) Rigatous inspection and testing procedures insure compliance with Mil Specs. (Right) ITT Semiconductors dedisated High Rel Tacility in West Palm Beach. Flarida

Continuing its commitment to MIL-M-38510 JAN microcircuits, ITT Semiconductors introduces 3 new qualified products. They are the 54H00 high speed quad 2-input positive NAND gate, the 54H04 high speed inverters, and the 5408 quad 2-input positive AND gate.

Results of life tests performed for the Defense Electronic Service Center show that these circuits met all demanding military requirements.

ITT also has received JAN TXV approval for its 2N718A transistor, used in the Dragon missile.

ITT was the first IC supplier to receive full part I approval for MIL-M-38510 by the Defense Electronic Supply Center. ITT now has 44 approvals for TTL, DTL, driver/interfaces, and linear devices – one of the broadest lines c hi-rel digital bipolar ICs in the industry. ITT also has class A certification for digital ICs from NASA, and makes a wide series of JAN TXV and JAN TX transistors and diodes that meet MIL-S-19500.

ITT adheres strictly to these MIL standards at its dedicated hi-rel facility. Circuits and devices are manufactured in West Palm Beach, Florida, starting with raw material and going through packaging, burn-in, and test. Inspections are performed to military standards and methods. There are facilities for government and customer source inspectors as well.

And because ITT realizes that it is important for military contractors to be on schedule, its customers receive weekly open order status reports. These keep the customer up-to-date on all phases of his military device orders and give accurate delivery dates.

In addition to the high level of technical competence, ITT strives to keep its military products price competitive.

Circle #1 for more information. (Or reader service #210)

Transistors available in volume.

Need an alternate source for transistors, in volume, now? ITT Semiconductors can meet the demand. It makes a wide variety of small signal planar transistors, in both chip and finished package forms. And they are available in volume, many of them off-the-shelf, an important consideration in this era of extending lead times.

The line of silicon transistors includes general purpose NPN and PNP amplifiers, NPN core and film drivers, NPN high speed switches, and PNP switches and drivers. ITT also offers a wide range of EIA registered and standard plastic transistors in TO-92 pack

ages with lead forming capability. Transistors are also available in TO-18 and TO-5 metal cans.

ITT transistors are suited for applications in the consumer, industria., automotive, and computer industries.

In addition, popular types are also available to JAN TXV specifications from ITT's hi-rel facility, for use in military applications.

Circle #2 for more information. (Or reader service #211)

World Radio History

ITT makes long term commitment for germanium diodes.

High efficiency, low power devices will never go out of style. That's why ITT Semiconductors continues its long-term commitment to produce 100% US-made germanium diodes in quantity. With over 200 different devices, ITT has the most complete line of 80 milliwatt germanium gold bonded diodes available. It is the number one supplier in the field.

Diode features include inherently low capacitance, low forward voltage drop, and switching time as fast as 10 nanoseconds. Maximum power dissipation is 80 milliwatts and input voltage can range up to 200 volts. The diodes are hermetically sealed in DO-7 glass packages.

The low forward voltage drop means low power consumption – improving available power output – perfect for battery applications. And the diodes' high efficiency characteristics are useful in RF detection applications up to 800 MHz. JAN approved versions are available for military applications.

Circle #3 for more information. (Or reader service #212)

ITT makes linear and digital consumer circuits for televisions, automobiles, clocks, and audio equipment.

NEW DEDICATED MICROPROCESSOR FOR INDUSTRIAL CONTROL SYSTEMS

Coming soon to the U.S. – a unique dedicated microprocessor developed by ITT Semiconductors. Intended as a programmable controller for industrial controls and appliances, it controls a number of machine events sequentially with much less complexity and cost than general purpose microprocessors.

> Circle #4 for more information. (Or reader service #213)

conductor Rews

TO NONE

Dial (800) 225-1153 for a quote instead of a quarrel

38510 part 1 approvals.

New ITT memory drivers are fast, Intel-compatible.

Two new high speed MOS memory drivers have jcined ITT Semiconductors' line of hi-rel industrial interface circuits. The ITT3207A bipolar-to-MOS level shifter and driver, and the high-voltage version ITT3207A-1, are both second sources far Intel devices.

The circuits are fast; maximum delay plus transition time over temperature with a 200 pF load is 45 nsecs. Both operate from standard bipolar and MOS supplies and have TTL and DTL compatible inputs. Input breakdown voltage is a high 19 volts.

High output current and voltage drives MOS circuits. The 3207A is compatible with Intel's 1103 and 1103A memory chips, and the 3207A-1 with the 1103-1. Both ITT devices come packaged in hermetically-sealed 16-pin ceramic DIPs.

Included with ITT's complete inventory of 86 other interface circuits, these devices represent the company's commitment to continued expansion of the interface line. Samples are available now. All offer superior performance at competitive prices.

Circle #5 for more information. (Or reader service #214)



INTERFACE IC CHOICE MADE EASY BY ITT.

.TT Semiconductors' pocket-sized selectc: card makes it easy to choose the correct interface circuit for any application. The card g.ves a complete list of ITT's 88 interface circuits, plus part numbers, descriptive information, and type cross-references.

In addition, a chart shows which ITT circuits to use in the four major applications areas. Applications internal to a digital system include semiconductor logic or memory and core memory interface. External application: include line transmission and peripheral interface.

Cricle #6 for more information. (Or reader service #215)

Special Bulletin

ITT has T²L. Available now. Off-the-shelf.

Experiencing T²L back-log problems? Sh:pment delays? Call ITT. We have over 160 T²L devices, in plastic or ceramic packages, available off-the-she**f**. Direct from ITT or its local franchised distributor.

Act now to ensure delivery. All ITT T²L devices are pin-to-pin compatible with competitive devices, at competitive prices.

With the wide variety of circuit functions available, both SSI and MSI, and with four different product categories, the designer can find the right device for his application.

The 107 devices in the ceramic/plasticpackaged 5400/7400 series are intended for high-speed, general purpose digital applications.

Higher speed applications call for one of the 37 ceramic/plastic-packaged devices in the 54H00/74H00.

The 9000 series includes 15 different devices supplied in hermetically sealed ceramic packages. There are 10 devices in the complex function devices 9300 series MSI.

Circle #8 for more information. (Or reader service #217)

ITT TAKES LEAD IN I²L TECHNOLOGY



An example of the anodized silicon isolation process an used in the new generation of 1-L devices.

Integrated injection logic, fast, dense, and simple to build, is emerging as among the most important bipolar LSI processes. And ITT Semiconductors is leading the way in I²L development by extending its capabilities through anodized silicon isolation.

The anodized silicon process, unique to ITT, promises even faster, simpler and denser devices and lowers the cost of production. Its use should extend I²L performance to compete with TTL. ITT is now matching its technology to product needs. Sil.con anodization is a low-temperature process that produces the dielectric to isolate the active elements on a chip in one step. This eliminates the usual, and more costly, two or three step high-temperature deviceisolation process.

Performance is improved by lowered capacitance between elements and increased transistor gain and speed. Typically I²L devices with anodized silicon will be significantly taster than n-channel devices.

Anodized silicon I²L devices will have important applications in memories, microprocessors, and many other areas of digital equipment, signal processing, and combined linear and digital applications. Conventional I²L is already being used in products with low current and low voltage applications such as watch circuits with integrated segment and digit drivers.

Ar: I²L design kit for low current applications is now available from ITT. It includes a booklet and a 15 building block product set. *Circle #7 for more information.*

(Or reader service #216)

World Radio History



ITT Semiconductors

74 Commerce Way, Woburn, Massachusetts 01801 We'd be delighted to provide you with additional information on any of the stories os products appearing in the ITT Semiconductor News. Simply circle the appropriate number.

12345678

State

 I have an immediate need. Please have your sales representative call me for an appointment.
 My area of interest is

Name	Title
Company	Telephone
Address	
City	





Buy our ASCII programmable function generators and you'll be ready for the bus.

If you've been looking for a function generator that plugs into an automatic system about as easily as it plugs into the wall, Wavetek is your stop. Our Models 152 and 159 are both ASCII coded and are fully compatible, which means they can be used with the new IEEE Std. 488 instrumentation bus...and just about any computer. They also have pushbutton manual controls if you'd rather keep them on the bench. Either way, you'll be able to see what's happening with the LED digital display panels.

Model 159 is a generalpurpose low-cost function generator with programmable frequency, amplitude, offset and waveform. Its frequency range is 1 Hz to 3 MHz.

Model 152 provides two to

eight separate outputs, each with individually programmable phase, amplitude, waveform and offset. Frequency is programmable from 1 Hz to 100 kHz. For more information, contact Wavetek, P.O. Box 651, San Diego, CA. 92112. Telephone (714) 279-2200, TWX 910-335-2007.



Electronics/June 24, 1976

88 Circle 88 on reader service card

Technical articles

By using large-scale integrated circuits as the basis for ever more exciting video versions of tennis, volleyball, and other games, manufacturers plan to create products with the same huge popular appeal as digital watches

by Gerald M. Walker, Consumer Electronics Editor

□ Yet another large, broad-based market may be opening up in consumer electronics. Following the successful application of LSI technology to calculators and digital watches, the manufacturers of electronic games are about to launch a major drive with more interesting LSIbased video games for both the home and the amusement arcade.

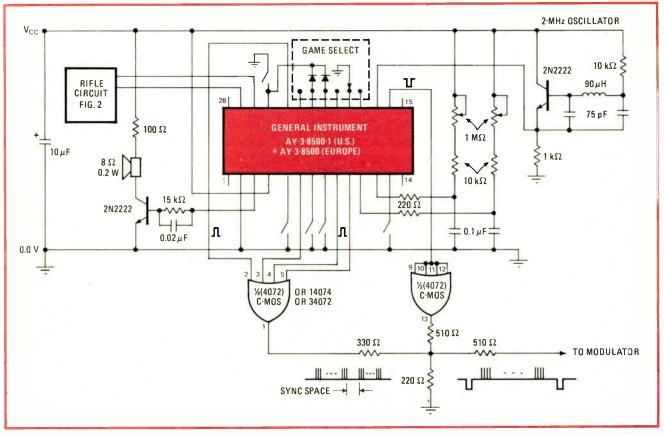
Semiconductors have already begun their invasion of these markets. They're the basis for an entirely new range of products used in conjunction with the home television receiver and costing anywhere between \$60 and \$120. They have also revolutionized the traditional arcade business by replacing electromechanical functions with electronic ones and by creating new forms of coin-operated amusements. Prices of these games range from \$1,200 to \$3,000.

Participating companies include both newcomers to the field and established firms, much as in the watch industry since the arrival of the digital watch. The new are the semiconductor houses plus the electronics firms that have sprung up in the last few years specifically in response to the electronic-games market. The old include coin-op pinball- and slot-machine firms and toy companies that are adopting electronics as a tool to serve their traditional interests. Not surprisingly, a couple of TV-receiver companies are using their regular sales networks to sell these new video products, too.

Of the semiconductor firms getting into the game arena in the U.S. and overseas, four in particular stand out. The leading supplier of metal-oxide-semiconductor large-scale integrated circuits for games is undoubtedly General Instrument Corp.'s Microelectronics division in Hicksville, N.Y. National Semiconductor Corp. of Santa Clara, Calif., will also have a game chip in production. and Novus, its consumer-product marketing arm, will have a home video game built around the chip. Intermetall, ITT's West German subsidiary, is coming out with a chip for the European market. And Texas Instruments, Dallas, will enter later this year.

In addition, all of the microprocessor makers stand to benefit from the popularity of video games. Some coinop machines already contain microprocessors, both 4-bit and 8-bit types, and a few microprocessor-based home games are due in the stores shortly.

In the front line of the battle for the consumer dollar are the new firms grounded in electronics know-how. Some concentrate on home video sales, others are taking on the established arcade- and pinball-machine firms, and still others are setting their sights on both the home and the arcade. However, the makers of the electromechanical arcade and pinball machines have reacted faster to the changes created by electronics than



1. Play chip. With General Instrument's n-MOS chip, it is possible to build a six-game video display unit with only a few outboard circuits: an oscillator for clock pulse, two pots for paddle control, loudspeaker, and video processing circuits, plus a video modulator not shown.

happened in the last two semiconductor invasions of consumer markets, both of which took the electromechanical-adding-machine companies and the analogwatch makers by surprise. Perhaps forewarned by this, the established games companies have added electronic R&D and design engineering departments well before they could be swept aside. So between the determined old-timers and the aggressive newcomers, there's going to be quite a contest, one just as interesting as any electronic game available today.

Games people play

What are these games that are causing all this stir? The arrival of the video display games in bars and amusement centers did a lot for getting the business off and running. The first of the solid-state arcade games were basically transistor-transistor-logic machines. In the case of the trivia questions game made by Ramtek Corp., Sunnyvale, Calif., the "software" was a standard audio-tape-cartridge player, "playing" questions and answers on a Motorola television screen.

Atari Inc.'s first paddle-type arcade game was also TTL. Its uniqueness lay in its sound generator, which the Los Gatos, Calif., firm put together from basic computer-generated sound effects. (This kind of electronics expertise has since enabled Atari to snare a large share of both the arcade and the home video game market.)

Other early attractions were the "feel" of the controls and the introduction of two-, then four-, and eventually eight-player contests. Then color was added to the display, and the challenge of the contest increased by programing the game electronics to adapt to the players' skills. With the microprocessor, players will also be competing against the computer in card games and the like, as well as against each other.

Now, besides the paddle and racquet arcade games, there are auto racing games, games of aggression such as sea battles, tank skirmishes, and cowboy shootouts, and games that are just plain wacky such as swimming past a video shark or launching a space ship through a shower of electronic meteors. Another factor affecting this business, unrelated to electronics, is that arcades have been shaking their sleazy reputation and are becoming more respectable hangouts. Many are family amusement centers modelled after the shopping mall.

The first home video game, Odyssey, was introduced in 1972 for a price of over \$100 by Magnavox Consumer Electronics Co., Fort Wayne, Ind.—still the only U. S. television manufacturer directly in this business. (Philips, the European TV maker, also has a home video game and later this year will be selling games from its U.S. subsidiary, Magnavox.)

Today, Odyssey is no longer the only game on the block. By the beginning of this month, half a dozen companies had won the Federal Communications Commission's approval of their video games, and applications for over a dozen more were pending (see "Video game makers often outpointed by the FCC," p. 91).

But Odyssey hasn't stood still either. Last year's 200 model added the sound and on-screen scoring that

Video game makers often outpointed by the FCC

A manufacturer's enthusiasm for the lucrative new market in home video games has one tough obstacle to overcome—the Federal Communications Commission. Games that link on to a TV antenna must have approval from the FCC, or else, says FCC chief engineer Ray Spence, they "cannot be turned on—much less sold which makes them kind of hard to demonstrate, even." Moreover, games for which type approval is still pending must bear labels to that effect.

A few would-be companies have already been sidelined by the commission-two just prior to this month's Consumer Electronics Show in Chicago. According to the FCC, those companies that have had trouble have been careless and failed to follow the established test procedures.

There were more than a dozen new games awaiting a go-ahead a month ago at the FCC's Laboratory division, in suburban Washington. They must be approved as Class I TV devices, conforming to specifications set down in Part 15 of the FCC rules.

For manufacturers, the approval process "is an arduous one," comments John Robinson of the Laboratory division, "since most devices don't comply the first time around." While unwilling to discuss problems specific to individual makers, Robinson says that the commonest fault is excess rf radiation, particularly rf output of the game at the isolation switch box located at the TV antenna.

FCC rules call for a maximum field strength of 15 mi-

nowadays are essential for sales, and its six ICs produce all the moves needed for the games of hockey, tennis, and smash (handball). Magnavox has maintained from the start the importance of having both vertical and horizontal paddle controls, and its three models for 1977 which are built around integrated-injection-logic circuits, will continue to offer this feature. Like most recently developed games, the new Odyssey line has full color, and the ball or puck is automatically put in play after each point. In addition, the top-of-the-line model 500 generates player figures on the screen, instead of just the usual paddle lines.

Games chips play

It doesn't take much of an investment today to get into the home video games business (though it may take considerable ability to stay in). With the introduction late last year of a single dedicated LSI chip, the guts of a multi-game unit are only a purchase order away, although chip availability is presently limited.

Besides the chip, the would-be games maker needs an oscillator-modulator and a handful of potentiometers and capacitors, plus a case of some sort to house the electronics. A power supply is also needed, whether a battery, a battery plus regulator to extend battery life, or an ac adapter. In addition, the FCC won't approve a game unless it is equipped with an antenna switch to decouple it from the TV antenna when it's not in use. (Home video games have to be attached to the regular TV antenna terminals, in order to play on the screen, but this arrangement makes them a source of rf radiation crovolts per meter at a distance of 1 meter from the receiver. "It is difficult to keep rf off the connection," Robinson explains, "since there is usually a load mismatch between the game and the set. There are usually standing waves on the control cables themselves, even in the outside braided shielding in some cases. Then there is often leakage around the switch, making the output greater and affecting the required 60-decibel isolation."

Applicants could make the type-approval process far less time-consuming, Robinson suggests, by paying more attention to and increasing their shielding, grounding and bypassing of a cable out of the receiver, as well as tightening their bonding processes. "These changes usually are fairly minor and not very difficult to accomplish, but take some work," he adds.

As of mid-May, chief engineer Spence's office had issued 13 approvals for home video games, most operating on channels 3 and 4 at 60 and 72 megahertz. Magnavox now has six type-approved units. Two approvals each have been granted to Coleco Industries, Hartford, Conn., and Universal Research Laboratories, Elk Grove, III., while Executive Games, Boston, and First Dimension Corp., Nashville, Tenn., have each received one type approval since the first of the year. Atari Inc. also was issued an approval in April for one game model.

Initial filing fee is \$1,500, and subsequent filings are \$1,125. Each new model of a home video game requires type approval, even if previous models have met the requirements.

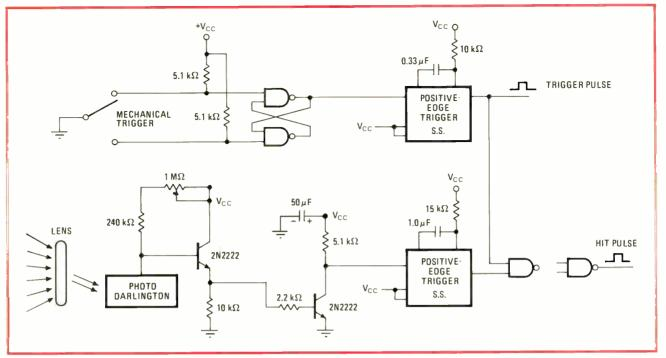
and therefore subject to FCC regulation.)

A big stride toward getting the home video game market off and running came late last year when General Instrument Corp.'s Microelectronics division announced a dedicated n-channel MOS chip originally designed at its facility in Glenrothes, Scotland. The company now has two versions of the chip, one for use with the 525-line, 60-half-frames-per-second NTSC system in the U.S. and Japan, and the other for the 625line, 50-half-frames-per-second PAL system in Europe.

The 165-by-175-mil chip contains the logic and controls for six games: tennis, hockey featuring a goalie and a forward for each side, squash, practice (one-man squash), and two types of rifle shooting. It provides automatic scoring and on-screen score display from 0 to 15, and it operates with a real-color generator. A major design demand was that the chip be able to vary the difficulty of the games.

GI has therefore made it possible to select bat (or racquet) size and ball speed and to choose between four different angles of return off the racquets—two at sharp angles at the extreme top and bottom and two at flat angles toward the center of the racquets. In addition, ball service may be automatic or manual—players can control how the on-screen generated ball is put in play after each point—and the device also generates a sound signal, a major feature in today's games.

The chip operates at a 2-megahertz output rate, which is fast for TV but provides better resolution on screen than did the original TTL-based games. Because most game consoles run off batteries, this MOS chip also



2. Bang, bang. One of the circuits available for the GI game chip is a "rifle" for the shooting game. It must be connected to a trigger pulse pin of the chip package to count the number of shots taken and to a hit pulse pin to score the number of shots on target at the screen.

had to be able to maintain this output speed over the wide voltage range typical of any battery-powered instrument.

Once the game chip was designed, testing proved to be "the real challenge in getting it to the market in volume," observes Bernard J. Rohbacher, vice president and general manager of the Microelectronics division at Hicksville. "A game is played in a random fashion, but when you want to test six different games, plus all the variables, with an organized computer-controlled system, you've got a big job." GI's test-equipment supplier, Microdata Corp., Irvine, Calif., designed and built six special test systems and even made them programable so that they will be able to adapt to the next two or three generations of chips.

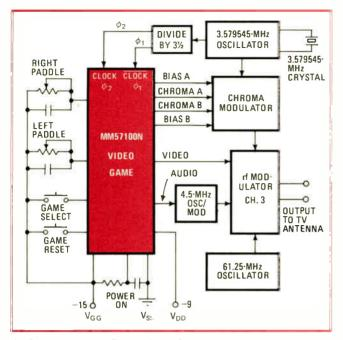
Production of the chip involves all of GI's facilities at home and abroad—not only the ones in Scotland and New York but also the operations in Chandler, Ariz. (purchased originally when Bowmar's calculator business bombed) and on Taiwan, where most of the laborintensive work is done. Even so, GI admits that it is unable to meet the demand booked.

The games manufacturer who buys the chip has to interface it with other components. He only needs a few, even if the game is quite elaborate. Figure 1 shows how the chip could be used to provide a very simple blackand-white picture game. An oscillator supplies the chip with a 2-megahertz clock pulse. An external loudspeaker and amplifier may be provided for the sound effects or, alternatively, the audio generated by the chip can be used to modulate the carrier transmitted to the TV set. To the right of the chip are two 1-megohm potentiometers used by the players to control the paddle positions. Below the chip, to the left, is a C-MOS OR gate that takes the four video signals from the chip and combines them into one monochrome TV signal. Next to it is a C-MOS inverter for summing the low-impedance sync output of the chip with the video signal before the combination is transmitted to the receiver. Not shown is the required video modulator.

In the rifle shoot, a large target, initiated by the serve switch, bounces randomly about the screen. A photocell in the rifle (Fig. 2) is aimed at the target. When the trigger is pulled, the shot counter is incremented. If the rifle is on target, the hit counter is incremented, a hit noise is generated, and the target is blanked for the duration of the hit pulse. After 15 shots the score appears on screen-total shots and number of hits-but the game can still continue without additional scoring. The rifle circuit must be connected to two rifle pins on the control chip. The trigger pulse is connected to a shot input pin to count the total attempts up to 15, and the photo Darlington sight is connected to the hit pin to record the number of times the rifle was on target when the trigger was pulled. The only other circuits required for the six games are a very-high-frequency modulator-the game chip is designed to operate on either channel 3 or channel 4--and the antenna decoupling switch.

Built-in economies possible

Such a chip could be built into a TV receiver from the start, although American TV set makers are currently showing little interest in doing so. Yet there would be several economies in going this route, says Les Penner, head of MOS design at GI Hicksville. The set maker could eliminate the crystal oscillator, the modulator, the power supply, and the antenna decoupling switch. More importantly, there would be no need for FCC approval, the cause of so much hassle at present, since no rf radiation would be generated outside the set.



3. Colorful player. The National Semiconductor three-game chip due next month has a simple interface with the television receiver. The chroma information phase modulates the 3.58-MHz burst signal before going to the video modulator for transmission to the set.

The game chip designed by National Semiconductor Corp., Santa Clara, Calif., plays three games-hockey (or soccer) plus tennis and handball. It, too, includes a feature that enables the player to adjust the game's complexity to keep the game interesting. Besides the automatic scoring, sound, and serve, this MOS chip is designed to produce true color, has eight-segment paddles to determine the angle at which the ball will rebound upon incidence, and has independently adjustable paddle sizes to provide a handicap if one player is better than the other. In addition, after four successive volleys-determined by the times the ball rebounds off the paddles without hitting the sides-the ball's speed automatically doubles. The ball is always served by the player who has won the last point. It comes 1.6 seconds after a score and is served from the paddle.

The inputs are game select, game reset, left and right paddles, clock time generated by a 3.579545-megahertz crystal through a divide-by-3½ circuit, and power supply voltage. There are just three outputs: a composite video signal (consisting of black and white, blanking. and syncing information), audio information, and chroma information for color (Fig. 3). With the addition of modulators for chroma, radio, and rf, the device interfaces directly to the TV antenna terminals.

Full color is transmitted to the receiver in the same way as in broadcasting, except that the LSI circuit first processes the chroma information in a unique way. Basically, the color signals are treated as two vectors defined by B (blue) – Y (luminance) and R (red) – Y (luminance) labeled A and B respectively. As indicated in Fig. 4, the chip includes a series of field-effect-transistor switches and a resistor matrix. The chip logic is programed to produce the appropriate colors in any portion of the line being scanned. By controlling the switching resistor matrix, it sets up the proper voltage across two output points, which then creates the vectors A and B to produce the desired color signal. Whatever voltages are at A and B, they are fed into a chroma modulator having a stable color transmission frequency provided by the 3.58-MHz crystal oscillator shown in Fig. 3. The signal is then phase-modulated and transmitted to the receiver.

Like the GI chip, the National Semiconductor device could be built directly into a television receiver. In addition, the games maker can choose whether to make a simple or a deluxe model. For example, a high-priced unit could have a separate audio speaker rather than tying into the TV set. For a low-priced unit, the color portion could simply be eliminated to provide a monochrome game. The 3.58-MHz clock could then be replaced by a less expensive R-C 1-MHz oscillator.

Add steeplechase and volleyball

In Europe, ITT's West German subsidiary, Intermetall, has developed a home video game chip that produces soccer, steeplechase, volleyball, and table tennis. TV sets with built-in games are probably going to be made in Europe, and this chip is well suited for this application. Instead of the vhf signal transmission to the TV set, the receiver and the game control box would be connected via cables that transmit dc signals only. For controlling the games, Intermetall is also working on a digital ultrasound command system to execute the functions performed by conventional potentiometers, thus eliminating the dc-signal cables entirely.

In the soccer game, the IC automatically switches between the offensive and defensive roles. But to make the game seem realistic, the ball travels at a horizontal speed that decreases logarithmically until it's returned.

For volleyball, the on-screen field appears as a side view so that the players observe the ball's altitude. A trajectory generator (Fig. 5) controls the ball's path both horizontally and vertically. To add variety to the game, the ball's initial velocity and trajectory may be altered.

The control circuitry for table tennis is the same as that for volleyball, although certain inputs of the signalgenerating circuitry must be switched. Triggering then occurs with a vertical synchronization pulse, since the players move in a vertical direction. The IC is also programed to require that the ball bound in the opposing court to be in play.

Ferranti Semiconductor in Great Britain is "very close" to developing yet another game chip using uncommitted-logic-array (ULA) technology—a method of processing a chip leaving unconnected devices that can be interconnected into custom logic patterns with only one layer of metalization. "While other companies are designing custom sets of chips or microprocessors for this market, we've already been delivering ULA-based products to one sector," states Brian Down, sales and marketing manager for Ferranti. This chip, which measures 145 square mils with 187 unconnected cells, allows a designer to connect his own logic cheaply. This device would be for low-volume arcade-type games rather than mass-market home units.

As consumer demand for more sophisticated games

Ping pong or tennis anyone?

The TTL-based video game of tennis or ping pong has hardly changed since the first arcade machines became popular.

Inside the Atari Pong game, for instance, a power supply provides the correct voltage, and an oscillator produces the master timing signal for the entire system. A horizontal sync circuit divides this clock frequency into clock submultiples, which are variously combined to generate horizontal reset, blanking, and sync. A vertical sync circuit divides the horizontal reset into vertical submultiples for combination into vertical reset, blanking, and sync. The two sync signals are usually combined into a composite sync, the signal that synchronizes the TV monitor with the game logic.

On screen, the stationary images that make up the background are generated by a playfield display section. All other images are generated by an object display circuit and moved around at various speeds by horizontal and vertical motion circuits, which are closely related to the sync circuits.

As for scoring, a storage circuit counts each "unreturned ball," stores the information, and directs a display circuit to present the correct score on the CRT. Some sort of game length circuit—either a timer or a score-counting arrangement—determines when the player is finished and outputs a signal that disables the game.

A sound circuit is operated whenever a point is scored and by such other occurrences in the game as the ball striking a paddle. The sound signals are amplified before entering a speaker although, in the case of a home video game, they could be transmitted to the TV set. All the video signals come together in a video summing network before entering the TV monitor.

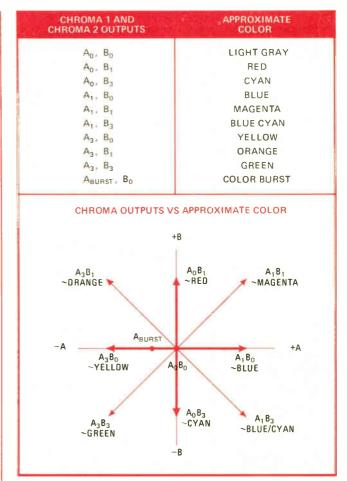
has increased, the use of microprocessors has become more and more appealing, despite the cost premium. Initially, in the commercial machines whose prices can justify it, and now in home games, the microprocessor is moving into the competition.

Games microprocessors play

Among the first home games with a microprocessor is one that does not necessarily require a video display. To be marketed by Cardinal Industries Inc., Brooklyn, N.Y., the game is a chess simulator. It's built around a Fairchild F-8 microprocessor with a program that stores a chess algorithm developed by second-source Mostek Corp., Carrollton, Texas. The prototype demonstrated earlier this year was packaged in a unit that looked very like a hand-held calculator (Fig. 6).

This prototype is a 2.5-by-4-in. printed-circuit board with the F-8 3850 microprocessor, a 3853 static-memory interface device, a 2,048-by-8-bit read-only memory, a 256-by-4-bit random-access memory, two 7-segment drivers, and an 8-digit, 7-segment light-emitting-diode display that shows the chess moves. (It's also possible to interface the game with a television display showing the board and chess pieces.)

The chess set uses a standard chessboard with each



4. Coloring chip. To get true colors with the National chip, the program logic uses vectors A, representing blue minus luminance, and B, representing red minus luminance, so that the proper voltage value appears at the chroma output as each line is scanned.

square identified by eight ranks, numbered 1 through 8, aligned vertically along each row of the chessboard, and eight files, lettered "a" through "h," aligned horizontally along the bottom of the board. The keyboard shown in Fig. 6 has eight buttons, each labeled for a letter and a number.

To enter a move, the user presses control keys specifying the from-to squares in terms of ranks and files, giving the letter and number of each square, and then he depresses "Enter." To extract a countermove from the microprocessor, he depresses the "Play" key from 1 to 8 times, thus instructing the processor to analyze the move at ever-increasing levels of complexity-out to a maximum of nine moves and countermoves. The higher the level, the more time the processor requires to come up with a countermove. At the first level, its countermove response is instantaneous. At the second, it may take three seconds. A fourth-level response comes back in about 30 seconds. And at level eight, in the middle of the games, when the number of alternative moves is greatest, the response may take over three hours. If the game were started at the most sophisticated level, it might take two months to complete, says Van Lewing, microcomputers marketing manager for Mostek.

The entire chess game program is executed in 1,000

bytes of memory and was developed by Mostek to demonstrate how easy it is to program the F-8 microprocessor. The chess algorithm is skewed in such a way that the moves are not repeated in exactly the same way from game to game.

"We have not tried to compare the F-8 level of play with that of a minicomputer or a medium-scale computer," Lewing remarks, "but I'll bet the other computers could not play chess using just 1-k of memory."

For children, too

Fairchild Camera & Instrument Corp.'s Exetron division, Santa Clara, Calif., has announced a home video game based on its two-chip F-8 microprocessor. The first five-game console has a digitally encoded tape cartridge containing the game programs. In the complete system, it will be possible to change the games by plugging any of 10 program cartridges into the console—a more flexible arrangement than having a fixed group of games on a dedicated chip. The programs play "Doodle." a drawing game for children, "Shooting Gallery" for adults, and Tic-Tac-Toe, besides the same paddle-and-ball games, complete with sound and color, as are available with the hard-wired LSI-based games.

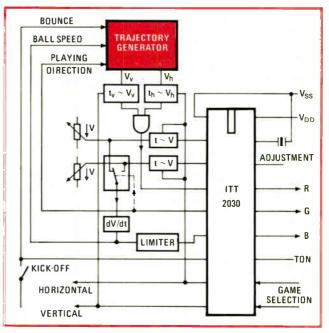
Fairchild plans to pursue the consumer market only, according to E.R. Williams, manager of the games program, because the company "already has channels of distribution in the consumer area." The company will continue to sell components to coin-op manufacturers, however. Also, Fairchild semiconductor components division has already agreed with Mirco Games Inc. of Phoenix, Ariz., to develop a video game for the home, with Fairchild providing a dedicated chip and Mirco designing and marketing the end product. It will be a home version of Mirco's highly successful "Challenge," a tabletop coin-op video game.

Mirco, meanwhile, is using a Motorola MC6800 microprocessor as the brains of its "Spirit of '76" arcade pinball machine. "The microprocessor provides features far in advance of the traditional electromechanical machines." says Mirco president Tom Connors, who was formerly head of Motorola Semiconductor Products Group. "These include all kinds of bonus setups, carrying scores between games, special audiovisual effects, and more."

The pinball machine was introduced in October and first shipped in November, but problems shelved further production until March. Connors attributes the delay to the usual kind of bugs, since ironed out. Mirco is shipping at peak rates now, he says.

Advantages all round

To Bally Manufacturing Corp., Chicago, the appeal of the microprocessor in a coin-op game has already been proven in three important ways. The company's Bally Alley, a bowling game designed around an Intel 4004, has had the largest manufacturing run of any game produced by Bally. Apparently that's because of the player appeal that the game derives from the microprocessor, the low cost of manufacturing due to the reduction in parts count effected by the microprocessor, and the outstanding after-sales service record contrib-



5. Video volleyball. The game chip from Intermetall displays the side view of a volleyball game, so that the trajectory generator is needed to establish the altitude of the shots. Table tennis is handled similarly, except the ball must hit the table before it is in play.

uted by the microprocessor's reliability. The 4004 provides the logic needed to make Bally Alley as close to real bowling as possible—the odds for hitting the pins and the hook of the ball as well as the ball's velocity.

"The heart of our product is the design for play appeal of the game. The public doesn't care if it's constructed with state-of-the-art electronics," Ross B. Scheer, director of marketing for Bally points out. "They just want to enjoy themselves."

"We evaluate microprocessors from the point of view of cost, availability, and functions performed for what we need," adds Frank Bracha, assistant engineering vice president. "The microprocessor itself is not the dominant cost in the games, but the added components that have to go along with it—the memory devices, the I/O devices, and so on—to achieve the total capability we need increase the costs."

Bally is going into 8-bit processors and is getting set to enter the consumer games field with a home version of the flipper pinball machine, which will also have an 8-bit processor. The firm's subsidiary, Midway Manufacturing Co., Chicago, has moved into the 8-bit arena with an Intel 8080 used in its Gun Fight video display game. In this game, two figures are displayed on screen. and the players try to get them to "shoot" each other by maneuvering them on screen and pressing trigger controls. Also on screen are images of covered wagons for the figures to hide behind.

The microprocessor was adapted for use with the video display by storing the gunfighter and coveredwagon picture information in a large RAM and reading it out on the screen one bit at a time, while conventional horizontal and vertical deflection circuits generate the raster as in any home TV set. Since the pattern on the screen is 224 horizontal lines, each 256 dots long, the RAM must hold the 224 by 256 bits of information that determine whether the individual dots are bright or dark, thus depicting the figures moving on the screen.

"Changing to the microprocessor has cut development time by 75%," says T. George Blahuta, engineering manager, "and designing around the microprocessor has increased game complexity by two to five times."

Ramtek Corp., Sunnyvale, Calif., has had a similar experience in converting games from TTL to microprocessor control. To control one video game, for example, in which two airplanes each fired four bullets, used to require four TTL printed-circuit boards and one mother board. A similar but more complex game, built around an Intel 8080A microprocessor, has since been introduced on one pc board—it controls four war ships, four torpedoes and eight mines, plus two islands as obstacles on the playing field.

Now Ramtek is about to come out with another 8080based game, called Hit Me, in which three players compete against the processor in a game of Black Jack. Cards, randomly dealt, are shown on the screen along with totals, and players can be "hit" by pressing a command button. The processor plays out the game as the "dealer" and lights up the display of the winners.


The real payoff of the microprocessor, Charles E. McEwan, Ramtek president, explains, is that game programs can be worked out, field-tested, and changed before the product is released. In a business where variety and rapid changeover mean life or death, it's vital to be able to change a game's characteristics right up to the last minute before going to market.

With the microprocessor, summarizes Donald G. Swatek, president of Electronic Design and Assembly Inc., Tempe, Ariz., "we're limited only by our own imaginations." EDA has just finished designing a new coin-op game around a Motorola 6800 microprocessor. It will have three games in the same cabinet, and the user will be able to reprogram it to a different format.

Beginning two years ago, EDA started shipping its Tele-Tennis, which is a basic paddle-and-ball-type game. After stubbing its toe on a home video game that was far too expensive for consumers, the company has concentrated on coin-op machines. The new player-programable machine, set to sell for \$2,500 to \$3,000, is undergoing software shakedown for sales later this year.

A difference of opinion

Not every electronic-game company is completely sold on the microprocessor, however. John Chaundry, president of Project Support Engineering Inc., Sunnyvale, Calif., states: "It seems that the reason to use microprocessors is for changeable games. But it's not feasible to change games in the field; you need new controls and cabinets. I don't think you can market an unlimited number of games with the same controls." Therefore, he says, "the microprocessor of today is not really usable in today's games." What is needed, Chaundry claims, is a "semi-intelligent microprocessor—that is, a dedicated design with high speed." The advantage over a standard microprocessor is that "in games there are a limited number of things a microprocessor is required to perform." They don't require



6. Checkmate. Using a Fairchild F-8 microprocessor programed by second-source Mostek. Cardinal Industries plans to market a hancheld unit similar to this prototype that will let users play chess against the processor. Players may choose from eight levels of difficulty.

the capacity of general-purpose microprocessor, yet the game manufacturer still has to go through the time and expense of working up all of the software steps.

While most of the interest in using a microprocessor in coin-op game centers on how it will enhance the game itself, yet another factor is important to the manufacturers: controlling the coin operation. But, according to Wayne Koci, solid-state project engineer for Chicago Coin Corp., Chicago, the microprocessor has a tough time outperforming the tried-and-true electromechanical devices for coin control.

Cash validation

Coin control boils down to coin recognition-necessary to prevent coin-op players from cheating-and in coin recognition, relay circuits tend to be more stable than solid-state circuits. That's primarily because of the latter's inability to distinguish between a normal signal and a static charge, Koci explains. So transient noise protection must be designed into the solid-state circuits, tending to complicate the overall coin-op design for determining coin-drop duration.

Fortunately, the situation is improving. Games with solid-state coin controls that have been produced in the last six months are about 98% static-free, compared to 10% to 15% three or four years ago. Nevertheless Koci fears that coin-circuit reliability will still be less than 100% with a microprocessor.

Despite the reservations about the role of the microprocessor in today's games, the future appears to belong to them—not to the general-purpose types available now, perhaps, but certainly to a customized programable device. Chaundry of Project Support Engineering predicts: "The microprocessor will remove animation in games from its infancy. What we're headed for is a real picture on the screen."

PLASMA-LUX GAS DISCHARGE DISPLAYS from **CHERREN**



YOUR APPLICATION dictates the characters in the display panel

- Custom designs can include your company logo, symbols, fixed legends and numerals for complete message communication.
- Eleven standard panels up to 16 digits.
- Four standard character heights: .25", .40", .70" and 1.00".
- Rich orange/red color for eye appeal.
- High contrast ratio for readability.
- High luminance to attract attention.
- Easily readable in high ambient light . . . even sunlight.
- Consistent, balanced color from one character to the next.

Add a new dimension of eye appeal to your product with the new type of digital and fixed legend gas discharge displays from Cherry. These Cherry Plasma-Lux displays offer true format flexibility that lets you show and say precisely what you want to show and say ... for complete communication.

Cherry's monolithic plasma pane s provide increased brilliance and decreased cost per digit in sizes over .70" as compared with either LCD or LED type displays. Plus, Plasma-Lux panels look and function better . . . so your products look and function better, too.

That's Plasma-Lux: The new displays with format flexibility—that can be function-tailored to your application and your product at low, affordable cost.



Yous free for the asking: All the specs and application data on Cherry Plasma-Lux Gas Discharge Displays. Need information in a hurry? Just TWX 910-235-1572... or PHONE 312-689-7700.




Electronics/June 24, 1976





01.50 SALE 3.00



CHERRY ELECTRICAL PRODUCTS CORP. 3608 Sunset Avenue, Waukegan, Illinois 60085

MOS moves into higher-power applications

V-groove structure enables family of field-effect transistors to handle up to 25 watts with linear output and high impedance

> by Marvin Vander Kooi and Larry Ragle Siliconix Inc., Santa Clara, Calif.

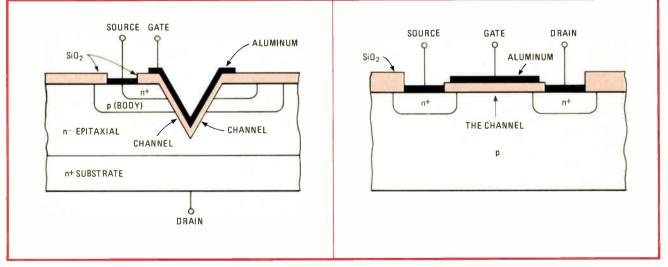
□ Metal-oxide-semiconductor technology, heretofore considered only applicable to small-signal, low-power devices is now ready to take on higher-power chores. Applied exclusively to low-power circuitry, it has provided a combination of performance advantages and low cost in logic and memory. Now a new version, V-MOS, for vertical metal-oxide semiconductor, brings these same advantages to power applications.

Families of V-MOS power field-effect transistors with 10-ampere current-handling capability, breakdown voltages of up to 200 volts, and on resistances of a fraction of an ohm will appear later this year. Right now power MOSFETs that can handle up to 25 watts and switch 2 amperes are available in TO-3 power transistor packages, TO-39 cans, or a ceramic flange-mounted stripline package for higher frequency use. They are available with typical breakdown voltages of 35 v with an on resistance of 1.4 Ω , 60 v at 2.2 Ω , and 90 v at 3.4 Ω . And advances in this technology will soon bring 400-v devices with much higher wattage ratings.

V-MOS gives high current density and linear transfer characteristics over a wide range of current, high source-to-drain breakdown capability, and low gate-todrain feedback capacitance—characteristics simply not attainable with conventional MOS transistors.

Added advantages

Bipolar transistors, which are current-controlled minority-carrier devices, have been the only solid-state linear power devices available. V-MOS power field-effect transistors, which are voltage-controlled majority-carrier devices, have many advantages. They have a much higher input impedance because of the lack of conduction path between the gate and the channel, fast switching speed because of the absence of minority carrier storage, and no secondary breakdown because their negative temperature coefficient limits excessive drain current. Moreover, their transfer characteristics are linear from 400 milliamperes to over 2 amperes—essen-



1. In the groove. Current travels vertically through the four layers (n+, p, n-, and n +) of a V-MOS transistor, whereas conventional metaloxide semiconductors are lateral structures having only three regions (n+, p, and n+). V-MOS current handling capability is much greater.

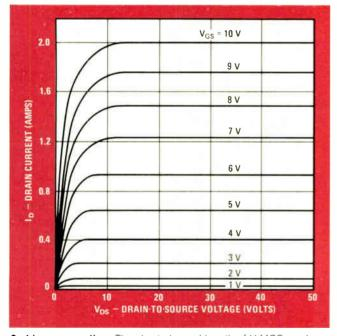
tial in linear power amplifiers. V-MOS technology combines these advantages in a practical power device and thus opens up a new degree of freedom for design engineers.

V-MOS technology results from knowledge of metaloxide semiconductors and bipolar processing. The first step is to diffuse channel and source regions in a fashion similar to the base and emitter diffusions in bipolar transistors. Then a V-shaped groove is etched through the channel and source regions, using an anistropic or preferential etchant to assure precise dimensions. These dimensions are determined only by the width of an oxide window and the crystalographic structure of silicon. The process is completed by growing silicon dioxide over the V-groove gate region and then applying metalization.

Vertical travel

Current travels vertically in the semiconductor chip; hence the "V" in V-MOS. A cross section (Fig. 1) shows the four layers— n^+ , p. n^- , and n^+ —whose critical dimensions are controlled precisely by diffusion processes. Conventional MOS transistors are lateral structures with less well-controlled dimensions, since a photolithographic fabrication process is used. Furthermore, such structures have only three regions— n^+ , p. and n^+ . The four-layer construction and vertical features of V-MOS provide power transistors with the tight tolerances needed for high-performance power devices.

The high density of V-MOS results partly from the short channel spacing, which is about 1.5 micrometers compared with 5- μ m spacing of state-of-the art conventional MOS transistors. In addition, each side of the gate groove increases the current density, because two current paths are available for a single gate finger. Still another factor aiding the high current capability is loca-

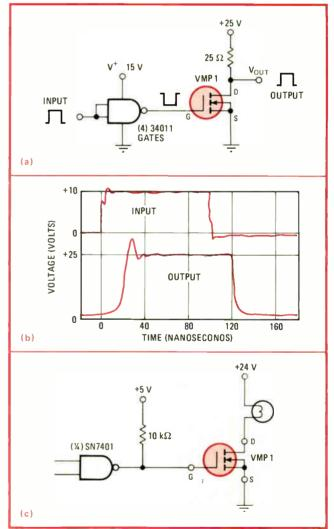


2. Linear operation. The short channel length of V-MOS produces a carrier saturation effect, which, in turn, results in a very linear drain-current versus gate voltage relationship.

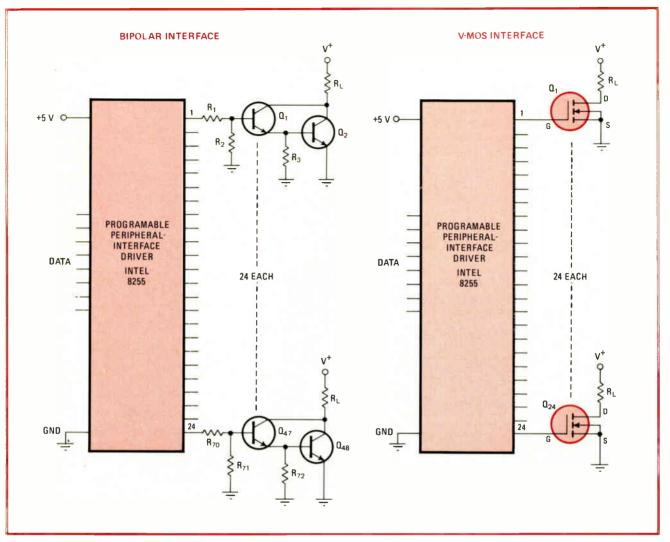
tion of the drain on the back of the chip, where it does not take up valuable silicon area.

The high breakdown voltage and low feedback capacitance of V-MOS result from the extra n region. The relatively low impurity concentration of that region allows the channel-drain depletion region to spread out into the drain, reducing the peak electric field across the junction and thereby increasing the breakdown voltage capability. The gate-to-drain capacitance of the V-MOS device is reduced by the buffering effect of the depletion region.

Still another important feature of V-MOS is the linear relationship of drain current and gate voltage over a wide range of drain current. Conventional MOS transistors are "square-law" devices in which the drain current is proportional to the square of the gate voltage. In V-MOS, however, a short channel length causes a carriervelocity-saturation effect, which, in turn, causes a linear relationship between the drain current and the gate



3. Logic compatible. Four paralleled C-MOS logic gates provide sufficient drive to turn on the 1-ampere V-MOS FET switch (a) in 20 nanoseconds (b). Using only a single logic gate increases switching time to about 50 ns. Open-collector TTL logic can easily turn on the V-MOS FET driving the lamp circuit in (c). In such applications the TTL pull-up resistor can range from 1 kilohm to 100 k Ω .



4. Cutting components. Twenty-four V-MOS FETs replace twice as many bipolar transistors and 72 resistors and cut power consumption from 240 milliwatts to 1.2 microwatts in the interface circuit used to drive power control devices such as printers, solenoids, and actuators.

voltage above about 400 milliamperes (Fig. 2).

With a vertical structure akin to the conventional bipolar transistor, V-MOS offers the advantages of high voltage breakdown, high-current capability, and highfrequency operation without the performance disadvantages of bipolars.

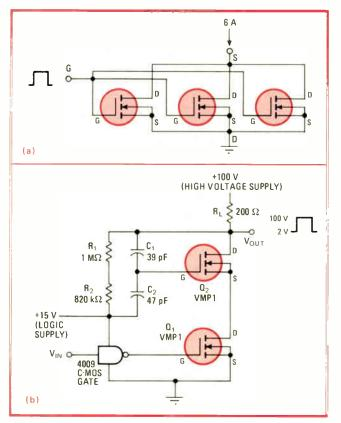
Better switch

The power MOSFET offers several significant advantages for high-power, solid-state switching. A typical device such as the VMP 1 can switch 1A in 4 nanoseconds, more than 200 times faster than a Darlington bipolar transistor of equivalent size. And with an input resistance of 1000 megohms, the V-MOS FET requires no special high-current drive circuits or amplifiers to buffer it from the complementary-MOS logic-gate drive circuits.

Since it is an enhancement-mode device, a 0-v input will turn off the device (leakage current is less than 0.5 microampere). With a 10-v gate voltage, it will support a guaranteed minimum drain-to-source current. I_{DS} of 1 A with a 2- Ω on resistance, r_{DS}. Switching on a bipolar transistor in less than 1 microsecond takes at least 200 mA, and then it must be driven with a negative voltage to turn off quickly. But the power FET with its high input impedance needs practically no current at all. Only microamperes of drive current are needed to charge the input capacitance of about 40 picofarads to turn it on in less than 1 μ s.

The simplicity of logic-compatible high-current switch designs (Fig. 3) using V-MOS FETs eliminates the need for external resistors usually required for input current limiting, pull-up, or leakage protection. The input waveform to the logic gate drives the output waveform full on in typically 20 ns (Fig. 3b). If a single 4011type C-MOS gate were used instead of four, the delay would increase to about 50 ns because of the reduced drive available to charge the 40-to-60-pf input capacitance of the VMP 1.

Open-collector transistor-transistor-logic circuitry can be used to drive the FET in much the same manner as in the lamp-driver circuit of Fig. 3c. Decreasing the value of the 10-kilohm TTL pull-up resistor will speed up the circuit slightly. However, for lamp applications such as these, any value would be adequate if enough power were available. A 1-k Ω resistor would draw 1 mA; a 100k Ω resistor would draw 50 μ A.



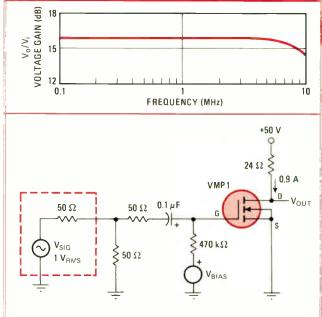
5. Up the power. Paralleling several power FETs for increased cur rent handling capability (a) requires no additional components to as sure equal current sharing. And two power FETs connected in series (b) greatly increased high-voltage capability.

Replacing bipolar transistors with power MOSFETS can greatly reduce the components needed, thus increasing reliability. Consider the circuit in Fig. 4, which uses an 8000 series programable peripheral-interfacedriver circuit designed for an 8080-type microprocessor to control printers, solenoids, displays, actuators, etc Seventy-two resistors and the 48 bipolar transistors can be replaced by 24 v-MOS devices.

The much higher $1.000\text{-m}\Omega$ input impedance of the FET cuts circuit power consumption. Each of the Darlington pairs of bipolar transistors requires 2 mA of drive current. At a supply voltage of 5 V, the bipolar circuit would draw 240 milliwatts of power. Assuming as much as 10 nanoamperes of leakage current in each of the FETs, the total circuit would draw 240 nA at 5 V, or only 1.2 microwatts.

Handling higher current

When more than 2 A must be switched, two or more power FETS can be paralleled. This is as easy as paralleling C-MOS gates for greater drive capability. Moreover, special precautions aren't needed to insure an even distribution of load current among devices. The positive temperature coefficient of the drain-to-source resistance limits excessive current by any one device effectively. The negative temperature coefficient of bipolar devices tends to do just the opposite. It increases current flow in the hottest devices because the resistance of bipolar transistors drops with increasing temperature.



6. Broadband linear gain. A single VMP 1 power FET provides a voltage gain of 16 dB from dc to 10 megahertz. Harmonic distortion varies from 0.075% at 1 V_{ms} to 0.8% at 10V_{ms}.

This causes a thermal runaway condition, which causes the device to fail very quickly.

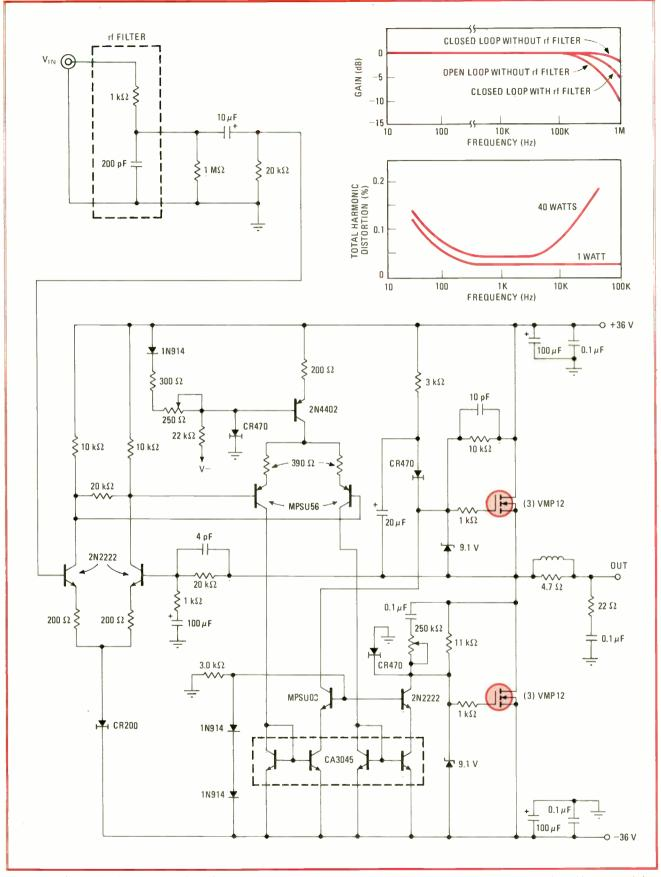
The circuit of Fig. 5a illustrates the simplicity of paralleling three VMP 1 2-A power FETs to form a 6-A switch without any external components. That circuit, or one paralleling six devices for a 12-A switching capability, could be driven from a single 4000-series C-MOS gate, sacrificing only switching speed.

In applications requiring higher-voltage operation than a single power FET can handle, several devices can be connected in series (Fig. 5b). In the on condition the gate of Q_1 is at +15 v with a drain voltage of about 1 v because of its $I_{DS} \times r_{DS}$ drop from drain to the source of Q_1 . Transistor Q_2 also is on because of its positive gate voltage. The voltage divider, resistors R_1 and R_2 , apply 55% of the +15-v supply to the gate of Q_2 and, considering the +2-v drain along with the 1-v on the source, produce a very adequate +8.15-v enhancement to Q_2 --turning it on hard. In the off condition, the gate of Q_1 is held at ground by the C-MOS logic gate and less than 1 μ A of current flows through Q_1 .

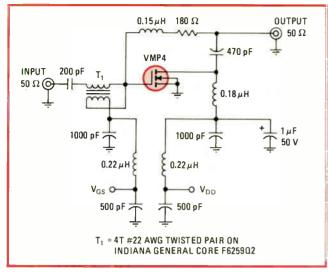
The resistive voltage divider now sees the 85-V differential between the high voltage supply and the logic supply. This places the gate of Q_2 at about +53V. Q_2 then acts as a source follower supporting only microamperes of drain-to-source current. Therefore its gateto-source voltage is essentially 0, which causes a 53-V drop across Q_1 , with the remaining 47 V dropped across Q_2 . This distributes the high-voltage fairly evenly between both FETS.

To assure this voltage division is maintained under transient conditions, the value of capacitors C_1 and C_2 is chosen to make the R_1C_1 and R_2C_2 time constants equal. And the values of these capacitors are large enough to balance the input capacitance of Q_2 .

The current-handling capability of a three-phase mo-



7. High quality audio. One channel of an 80-watt stereo amplifier uses six power FETs in a push-pull arrangement. A total harmonic distortion of less than 0.04% is achieved with only 22 dB of negative feedback, compared to about 40 dB usually used with bipolar transistor stages.



8. Wideband vhf amplifier. A single VMP 4 rf power FET delivers 12 watts into a 50-ohm load from 40 to 180 MHz and can work into an infinite-load voltage-standing-wave-ratio without damage and without the need for any special protection circuitry.

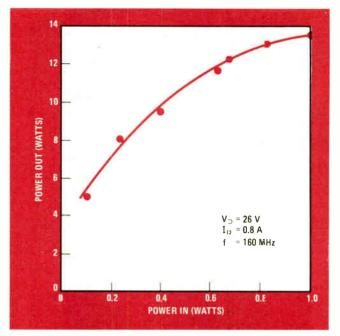
tor control may be extended simply by adding extra power FETs in parallel with the original ones. Since these power switches are directly logic-compatible and have high input impedance, it is quite feasible to have 2-, 4-, 6- or 8-A pulse-width-modulation constant-torque motor controls operating from a single 4000-series C-MOS gate driving each leg. And the low switch-drive requirements have the added benefit of allowing the upper legs to be driven with low power optoisolators rather than with bulky pulse transformers.

Linear applications abound

For analog circuits, the V-MOS FET has several advantages. Its current gain is essentially equivalent to that of an infinite-beta bipolar device because of the approximately 1,000 m Ω input impedance. It has a 600-megahertz unity-gain frequency response because of the majority-carrier field-effect mode of operation. The highly linear gain characteristic at drain-to-source current from 400 mA to 2 A make it useful in linear power applications.

Perhaps the simplest analog application of V-MOS FETs is as a switch. A low-resistance analog switch has from 1.5 to 3 ohms of on resistance, depending on device type, for signals of from 0 to 10 v. The off leakage current is less than 0.5 μ A. Since the body of a 3-lead power package must be connected to the source of the FET, the analog current should always be made to flow from drain to source. Reverse current flow would encounter the forward-biased pn diode existing from body to drain.

The test circuit and frequency response of the circuit in Fig. 6 show the simple circuitry needed for a dc-to-10-MHz broadband amplifier. The VMP I under test has a transconductance, $g_{\rm in}$, of approximately 0.27 mhos and, with a 24-ohm load, provides a circuit gain ($g_{\rm m} \times$ load resistance $R_{\rm L}$) of 6.5. The total harmonic distortion for this circuit varies from 0.075% at 1 v_{rms} output to 0.8% at 10 v_{rms}.



9. Drive dependent. The in-band power gain of the amplifier circuit of Fig. 8 is a function of input power to the stage. Although in the curve above, the power gain is plotted at a frequency of 160 MHz, it's typical for any frequency within the amplifier bandpass.

These devices make high-quality audio amplifier stages. An 80-watt stereo amplifier (one channel shown in Fig. 7) uses six power FETs in a push-pull arrangement. Harmonic distortion is as low as 0.04% using very little negative feedback for a frequency response within 3 decibels from 1 hertz to 800 kHz. Only 22 dB of feedback were needed with the FETs, whereas 40 dB are usually used with bipolar transistor stages.

The distortion, which depends on the output power, is shown for various combinations of open and closed loop operation, with and without rf filtering. An extra bonus when using the FETs is that the output of the amplifier is inherently short-circuit protected and free from secondary breakdown and thermal runaway.

Higher frequency use

The same chip geometry is available in an rf family, the VMP 4, which uses flange-mounted stripline techniques. Again, its very high input resistance and lower input capacitance, compared to an equivalent bipolar transistor, makes it useful in the design of vhf broadband power amplifiers.

For example, a single power FET used in the circuit in Fig. 8 has a power gain of 15 dB flat to within ± 1 dB from 40 to 180 MHz—not easily achieved with equivalent bipolar power transistors. The circuit can deliver 10 to 12 w into a 50- Ω load, depending on input (Fig. 9). A key feature is the circuit's ability to withstand infinite-load voltage-standing-wave ratios without any special circuitry power.

These V-MOS devices are the first in a growing family of power MOSFETs that should prove extremely useful in solid-state power switching and linear power designs. They should find use in both new designs and as retro-fits for older designs.

Auto intrusion alarm uses C-MOS circuits

by F. E. Hinkle Applied Research Laboratories. University of Texas. Austin. Texas

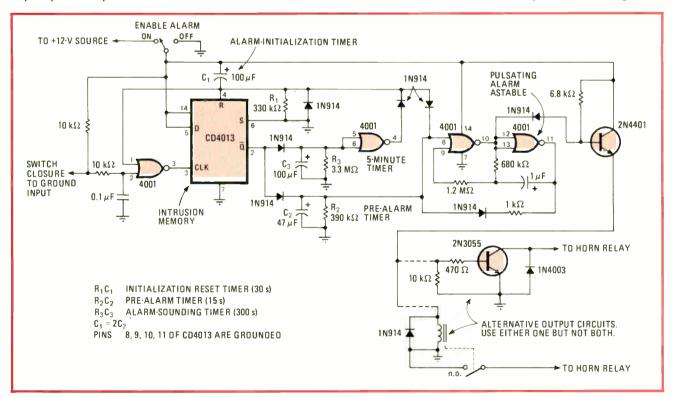
A sophisticated alarm circuit that uses the horn of the car and incorporates multiple time delays has been designed around two C-MOS packages—a natural choice for use in automobile intrusion alarm systems because of their extremely low power consumption.

The circuit, which is armed by a hidden switch located inside the car, has a short delay period after it is enabled, to permit the driver to leave the car without tripping the alarm. Thereafter, opening a door or trunk lid will trigger the alarm and, following another short interval (to permit the driver to enter the car and disable the alarm) the horn is pulsed approximately 60 times per minute, so as not to sound stuck. After several minutes, the alarm circuitry resets itself, ready for another intrusion. All of the time delays can be adjusted by changing resistor values.

The figure shows the schematic of the alarm circuit using a CD4001 quad NOR gate and a CD4013 D-type flip-flop. The input to the circuit is taken from the door switches that control the dome light and short to ground when any door is opened. The alarm's input signal is normally 12 volts and also goes to ground when the doors are opened. The driver enables the alarm by a hidden spdt switch connecting 12 v to the circuitry.

Resistor-capacitor combination R_1C_1 develops a reset command signal to the intrusion memory when the alarm is enabled. This time delay permits the driver and passengers to leave the automobile prior to the arming of the flip-flop. Once the reset time delay expires, the flip-flop is ready to detect a switch closure to ground at the input. When a closure to ground occurs, a positivegoing signal clocks the D-type flip-flop. Capacitors C_2 and C₃ were initially charged to 12 v during the reset interval, and they begin to discharge. R₂C₂ discharges below the NOR gate input threshold first, causing the 1hertz astable oscillator to turn on. This astable is used to drive a small relay or transistor that turns the horn relay in the car on and off. If C_1 equalled C_2 , the voltage on the reset of the CD4013 at turn-on would be half of the supply voltage, which is not a valid state. Therefore C_1 is made twice C_2 , giving a reset voltage of two thirds the supply voltage. R_3C_3 discharges below the NOR gate input at a much later time, generating a reset command to the intrusion memory. Thus, the complete process can repeat itself if another intrusion is detected.

When the driver enters the car, the alarm is turned off but will be initialized instantly if turned on again. In



Smart alarm, C-MOS intrusion detector for an automobile uses only two ICs, yet provides a high degree of flexibility. Delay times are provided to aid in the arming and disarming of the alarm. Once the pulsating-horn alarm is sounded, it resets automatically after several minutes.

practice, a time delay of 30 seconds was chosen for the R_1C_1 time constant. R_2C_2 was chosen to be 15 seconds, and R_3C_3 is 300 seconds. Either a relay or an npn transistor may be used to trigger the horn relay in the car, depending on how much current must be controlled:

both these alternative output circuits are shown in the diagram. Since only two C-MOS ICs are used, the circuit fits easily on a small circuit board and mounts under the dash. If the trunk or hood switch is paralleled with the door switches, then it too will trip the alarm.

Hardware helps in tracing microprocessor program

by Jeffrey L. Zurkow Hampshire College, Amherst, Mass

Debugging microprocessor programs can be especially difficult because most microprocessors lack full control panels and register displays. Software "debug packages" can of course be written, but they are complicated because they must continually modify the user's program in order to trace and control its execution. However, much of their complexity can be eliminated if hardware is added that triggers an interrupt after the execution of each instruction in the user program.

As with any interrupt, the computer saves the address of the next instruction and branches to an interrupt service routine. The service routine can recover this address and print it out along with the contents of the machine's registers, halt and accept operator instructions, set breakpoints, and modify registers before returning to program execution.

The two circuits shown here are for use with the Intel 8080 microprocessor, but a similar approach should work for other machines. Both circuits perform essentially the same function, but the first latches its interrupt request until the central processing unit responds, while the second saves one flip-flop on the assumption that request latching takes place in the external interruptvector circuit. The interrupt-vector circuit, assumed to be present in both cases, is responsible for strobing a restart instruction onto the data bus whenever the CPU outputs an interrupt-acknowledge signal; the restart

Ñ.

CONTROL

FF,

7474

R

0

G.

7410

causes the CPU to save the address of the next instruction (the return address) on its stack, and branch to the interrupt service routine.

An interrupt is requested by driving the 8080's interrupt line high. If interrupts have been enabled by the execution of an interrupt-enable instruction, the interrupt will occur upon the completion of the current instruction. Interrupts will automatically be disabled, and an interrupt-acknowledge signal will be output. The CPU interrupt-enable output line indicates whether interrupts are enabled (high) or disabled (low).

The beginning of each instruction is marked by a CPU status signal called M_1 , determined by the coincidence of the signals SYNC, ϕI , and D5. SYNC and D5 are 8080 output pins, while ϕI is a TTL-level signal representing phase 1 of the two-phase processor clock. The circuits of Figs. 1 and 2 cause an interrupt request on the *second* M_1 pulse following an interrupt-enable instruction. The next instruction should be a return or jump to the program being traced: an interrupt occurring on the return from the service routine would result in an infinite loop, so this instruction is intentionally not traced.

In the circuit of Fig. 1, the two flip-flops are held reset as long as interrupts are disabled. After an interrupt-enable instruction, which turns the line labelled INTE on, the first M1 pulse sets FF_1 . The next M1 pulse sets FF_2 , causing an interrupt request to be issued via Q_2 . Acknowledgment of the request turns INTE off, resetting the flip-flops.

In Fig. 2, the first M1 pulse after an interrupt-enable sets FF_1 . The next M1 pulse causes the output of NAND gate G_2 to go low, thus again requesting an interrupt. The line labeled control in both figures may be used to disable the instruction-interrupt feature: interrupts will not occur while control is held low. In practice, this signal comes from a latch which can be set and reset as an

5 V

10 kΩ ≷

5VQ

FF.

7474

R

 $1 k\Omega$

D

1. Instruction interrupt. When CONTROL is high and interrupts are enabled by the program, the circuit shown requests an interrupt at the beginning of each CPU instruction. The 8080 CPU completes the instruction before honoring the request. Flipflops FF_1 and FF_2 cause the first instruction following an interrupt enable to be ignored, thus allowing successful return from the interrupt-handling routine.

CLOCK GENERATOR

8080

CPU

INTERRUPT VECTOR CIRCUIT

DATA BUS

\$1

INTA

φ

INTE

INT

SYNC

05

\$2



iCOM's Frugal Floppy." At \$995, your microprocessor's best friend.

iCOM's proven CE360 controller



iCOM, the microperipheral[™] people have done it again! This time with a ready-to-go Floppy Disk Subsystem for your low budget microprocessor-based project.

You get everything from iCOM

Our Frugal Floppy includes:

- Interface cable to your
- microprocessorProven IBM compatible
- Disk drive with daisy ch
- Disk drive with daisy chain capability

Controller-to-disk drive cable

If you need a power supply and software, we've got that too!

iCOM's famous FDOS-II software

iCOM's FDOS-II software package is now available for the OEM or the hobbyist. Its super features, such as named variable length files, autofile create open and close, multiple merge and delete, help make your project a winner right away. Versions to run on any 8080 or 6800 based system are ready to ship. Use FDOS-II either in your development system or integrate it into your applications package. In either case, it's easy to do. And low cost too.

Easy interface

Real easy. Three 8 bit latches and you've got it. Just one ribbon cable (which we provide) handles the hook-up. What could be simpler?

Powerful controller

The dependable iCOM controller is already used in hundreds of different systems. It takes the load off your software, letting your microprocessor do its job



6741 Variel Avenue • Canoga Park California 91303 • (213) 348-1391 without getting bogged down. Auto track/sector seek and verify, full sector I/O buffers, auto CRC generation and checking, are just a few of the controller features. Handles from 1 to 4 drives with no changes in software or hardware. IBM compatible, too.

Cable to your Microprocessor

The clincher

iCOM's Frugal Floppy[™] sells for only \$995 in small OEM quantities. If you need just one it's still only \$1195.

Call us today. When it comes to microperipherals[™], iCOM has the answers.

Ask about our completely packaged systems too. We have complete development systems for:

- Intellec MDS-800
- Intellec 8
- Motorola M6800
- PCS Micropac[™]80
- Intellec is a trademark of Intel Corp.

2. Simplification. When the microprocessor system already includes hardware that latches the interrupt request, this simplified circuit can be used. The other flip-flop in the 7474 package is available for use as a control signal latch

output device under program control, allowing tracing to be turned on or off.

The only special requirements for the interrupt service routine are that it not re-enable interrupts until ready to return, unless it first turns off tracing. The return linkage is standard: interrupt-enable, immediately followed by return.

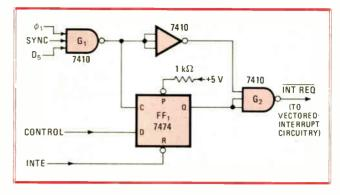
One-op-amp oscillator keeps sine-wave amplitude constant

by Dale Hileman Sphygmetrics Inc. Woodland Hills, Calif

A sine-wave oscillator needs precisely controlled feedback to keep its output amplitude constant. But this need complicates its design. A typical unit contains two or three operational amplifiers and perhaps a dozen other components, not to mention an awkward split-stator variable capacitor if a wide, adjustable frequency range is necessary, as in a laboratory sine-wave generator.

The circuit in the diagram, however, maintains a constant output amplitude over a 10-to-1 frequency range without being unduly complex. From only a single op amp, a half-dozen other parts, and just one variable resistor to adjust frequency, it generates a nearly perfect sine wave.

To produce this sinusoidal output waveform, the circuit includes a voltage divider consisting of R_{\pm} and negative-temperature-coefficient thermistor RT in the feedback loop to the noninverting input. The thermistor stabilizes the feedback: if the output increases, the resistance of RT decreases and thus reduces the regene-



ration. Resistors R_1 and R_2 in the negative-feedback path prevent oscillations from building up to become distorted.

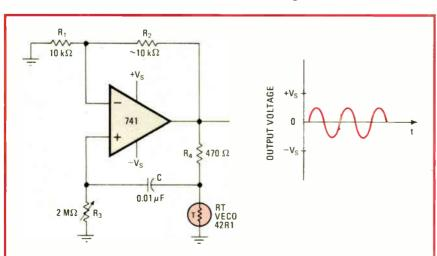
The amplitude of the output signal in this oscillator configuration is extremely sensitive to feedback variations. so only a small change in the thermistor resistance is required to stabilize the output signal. This principle has the same effect that a very high loop gain would have in any other servo-type system. As a result, the output level is held constant over a wide frequencyadjustment range.

The frequency of oscillation, which is an inverse function of the product R_3C , is controlled by varying R_3 . A clean sinusoidal output ranging from 2 to 20 kilohertz is generated as the frequency is varied. A resistor may be connected in series with R_3 to avoid distortion near the extreme low-resistance setting. A different value for C of course gives a different tuning range,

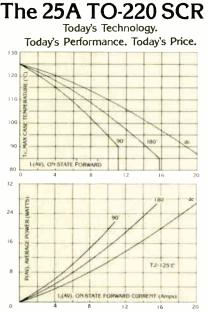
Supply voltage is not critical—values of $\pm V_8$ can be in the range from 3 to 18 volts. The amplitude of the output sine wave, which must be substantially less than V_8 to avoid distortion, is set by selection of R_2 . If this resistor is a potentiometer, it must not be a noisy one because noise in the feedback loop produces a disproportionately noisy output. A ± 10 -v supply typically allows an output sine wave of 10 v peak to peak.

Designer's casebook is a regular feature in Electronics. We invite readers to submit original and unpublished circuit ideas and solutions to design problems. Explain briefly but thoroughly the circuit's operating principle and purpose. We'll pay \$50 for each item published

> Watch the sines. Voltage divider, consisting of R₁ and NTC thermistor RT, controls the positive feedback in op-amp oscillator circuit to produce clean constant-amplitude sine waves over the 2-to-20-kHz frequency range. Resistors R₁ and R₂ in negative-feedback path hold overall amplifier gain near unity; amplitude is set by value of R₁.



MOTOROLA Semi



That's right, it's finally been done — a 25A (RMS) plastic SCR with 300 A surge at prices you can't pass up. How about a 30% saving in any quantity over metal equivalents!

The new 2N6504-09 series is a natural-born replacement for those goodie-but-oldie 2N681-series sockets where you're operating up to max limits set by 681 data sheet ratings. That could be most anywhere: motor and heating controls, power supplies, battery chargers. crowbars, ad infinitum.

Unlike the power-wasting '681 stud, the TO-220 has super-low 1.8 V max Vr at 50 A peak. That translates to just 26 W Po at full-rated current...you can heat sink it to an allowable 85° C case and that means lower thermal excursions and potentially longer life.

Reliability's super, too, because it's rooted in improvements like glassivated junctions, gate-cathode passivation, improved copper piece parts, void-free encapsulant, in-process and outgoing QC and reliability verification (see story in New Literature).

Try the 2N6504 series where up-to-25 A metal parts are now used. See how far plastic SCRs have come to give you what you need in

today's optimized designs.



Two-fisted stuff for you! 250 V power tabs for just 60¢!

Duowatts* do the job between TO-92 and TO-220. They're the only devices in their class with an honestto-gosh, conservatively-rated in-free-air 2 watts capability. Not 1.67. Not 1.75. TWO watts.


And 250 V fits line-operated drives for dc motor controls, relays and solenoids. HV linear amps and linear and switching amps are possible for less than you pay for an over-spec'd TO-220.

You can push em to higher power levels because of second-generation epoxy molding with lower heat resistance, high thermal cycling capability, heavyduty 2-mil gold wire and the lowest Θ JC in the industry: 62.5° C/W.

Enough technical brilliance. Here's the 100-ups for 150, 200 and 250 V types: 58¢...60¢....63¢. 2N6591-93.

It's the only 2N series around.

*TRADEMARK MOTOROLA INC



Drop LCDS into Your PC Boards

Off the drawing board and into digital clocks and instruments are LCDs with integral connector pins you plug right into standard PC boards.

The MLC201 clock LCD and MLC250 instrument LCD offer ¹/₂" high numbers. One has a.m./p.m. designation, the other + and - prefixing. Both offer superreliable hermetic glass frit plate sealing, advanced LCD compounds, sharp character definition, dc excluding passivation, (dc in the drive signal, if unblocked, can cause failure) and 3 V operation. Or, you can have $0.38^{\prime\prime}$ high characters in 3^{5}_{2} digit with the MLC400, a

popular "straight-up" for instruments. Customs, too – plus MLC400T for

backlighting with less current drain than LEDs. Good Show, what?



For just \$2.95 one of the most accurate DACs in the industry is yours... the MC3408 with relative +0.5% error max and 300 ns typ settling time.

It consists of a ref current amplifier, R-2R ladder and eight high-speed current switches. For many applications only a resistor and reference voltage need be added. It may be used in multiplying mode with good accuracy when V_{ref} is varied over a 256:1 range.

Now you can plug an accurate DAC into those super low-cost applications like successive approximation . . . waveform synthesis . . . programmable gain & attenuation . . . CRT character generation . . . programmable power supplies . . . ad infinitum.

Suffice to say, it's a bargain and a good one. Other features include noninverting TTL/CMOS-compatible digital inputs, +0.4 to -5.0 V swing and 4 mA/ μ s slew rate.

It's a DAC you can afford today.

Small Signal Transistor Costs Take Whopping Cuts

Big news here is ECONOMY.

If you don't need metal cans' hermeticity, you can reduce small-signal transistor costs sensationally just by specifying our plastic MPS-types instead of 2N-metal and plastic units...and get the same performance!

For instance, the metal 2N929/A family is industry listed all over the map...some high as \$1.35. Our plastic

conductor Report


MPS929 is 26¢, 100 up. Same specs, mind you, just plastic packaging.

Or take our MPS2222. For only 20¢. Average 2N2222 list runs 35-40¢. Or the 27¢ Motorola MPS2907A vs. the 40¢ metal type.

We even replace low-cost plastic with still lower-cost plastic: the popular MPS-3903-06 PNP/NPN switch/amplifiers can be had for lists of 18¢-23¢... far less than the average 30¢-35¢ price for plastic 2N's. The only spec difference is relaxed switching speeds.

Contact factory or distributor. ALL PRICES 100-999

New Literature Dept.



HYBRID DESIGNER

Available Mid-August

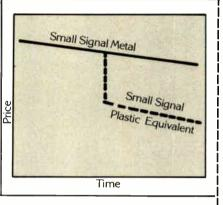
Look!—hundreds of see-all, tell-all pages on Motorola's complete line of chips... unencapsulated semiconductor to the word-conscious.


All here — no parts left out. Linear, digital, discrete, beam-lead, flip-chip defined according to stock, standard and special.

See geometries laid bare. Metallizations described. Dimensions listed. Electrical and handling info for more than 2,000 of Motorola's popular devices on all lines examined. "Must" reading for the mature hybrid designer.

Also included are passive component passages and an appendix bursting with definitions and other do it yourself criteria.

Order this sensational exposé through authorized distributor or factory bookstore. Even the pictures look good.





Plastic Thyristor RELIABILITY FIRST-TIME DOCUMENTED

In the dumps about power control climate?

Read how to beat it — or at least ignore it — with reliable Motorola plastic thyristors who, despite all odds, rise above every obstacle to a better, long-lasting life.

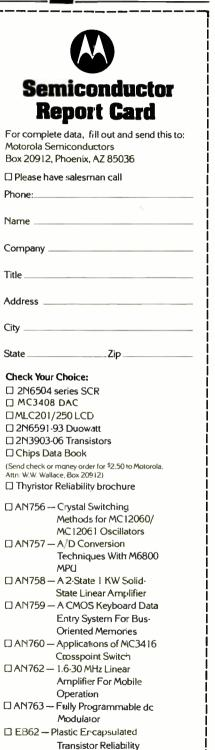
They can take almost anything you can throw at them.

Like worst-case, full-on, full-off power cycling with junction temps reaching the breaking point. Our units survived 43 MILLION cycles at $\triangle T_{\rm J}$ of 30° to 125°C with just 15 failures. An MTTF of 3 million cycles.

Or full-reverse rated voltage at 90° to 100° ambient, gate open or 1 k Ω R_{GK} shunt. Our units combined 459,000 hours with just one failure.

Or 200 days at Mil-S-750 conditions - 92% to 98% relative humidity (practically underwater) with units alternately drenched, then dried, during 24-hour cycles. Again, just one failure.

Raise your SCR and Triac standard of living. Start with this new brochure. The best always beats being better.



MICPOPPOCESSOPS in action

hile it is possible to write down general rules and procedures for designing with microprocessors, the continuing proliferation of component families, each with their own unique characteristics, puts an extra burden on system designers. They must make appropriate choices and then engineer the result.

On the theory that nothing is as instructive as the success (or failure) of others, *Electronics* is initiating this continuing series of articles describing how microprocessors have been successfully applied to a wide variety of problems. The series actually had its genesis in our April 15 special issue on microprocessors, with 14 case histories.

Readers who have applied microprocessors to engineering problems are invited to describe them for this series. Show briefly the aspect of the design that only a microprocessor could successfully implement, give the reasons for choosing the specific microprocessor, describe the system configuration, and indicate relevant programing details and any design problems that had to be overcome.

8-bit microprocessors can control data networks

by G. D. Forney and J.E. Vander May Codex Corp Newton Mass

□ It generally pays to concentrate the traffic of a datacommunications network into the smallest possible number of linking lines. That was a stumbling block for the earliest microprocessors: they were too slow to control such a network, even at modest data rates like 2,400 or 9,600 bits per second.

However, 8-bit microprocessors of the 8080 and 6800 types can pass full-duplex data at these rates and still have enough time over to perform some useful communications processing. This has permitted the development of a microprocessor-based network processor that fills the gap between time-division multiplexers-generally inexpensive, hard-wired devices with limited capabilities—and concentrators—typically realized in large computer or minicomputer programs and more expensive than TDMs.

A major design goal for these communications processors was to meet the varying speed requirements within a network while employing a common, modular architecture. Within one network, there may be small nodes supporting only a few ports over a single link, as well as large backbone nodes passing traffic from many sources over multiple, high-speed links. Trunk speeds commonly range from 2.400 to 9,600 b/s, but links of 19.2 and even 50 to 56 kilobits per second may be justifiable in larger networks.

Another design goal was to achieve transparency in the data network. That is, replacement of existing communications subsystems must have no hardware or software impact on the associated terminals and computers. Transparency implies minimal delays within the network, which required the development of an efficient character-oriented link protocol to handle trunk speeds as low as 2,400 b/s. Individual characters have to be assembled, buffered, encoded for data compression, and routed to the appropriate link, with the reverse processes taking place at the network's receiving end.

Studies showed that a 6800-type microprocessor, with some hardware assists, could perform these functions with full-duplex throughputs in the 4,800-to-9,600-b/s range. Thus, a single-microprocessor machine could handle many point-to-point applications, but more than one microprocessor would be required for multinode networks without a constriction on capacity.

Linking the processors.

The next decision involved interconnecting the microprocessors. Typical multiprocessor architectures dedicate each microprocessor to a subset of the tasks that have to be performed. Instead, a parallel, or symmetric, multiprocessor architecture was chosen. Every microprocessor is equally capable of picking up any task so that any number of the devices from one to the maximum physical limit (chosen here to be eight) can be used. This yields a modular machine whose power can be tailored from single-processor systems adapted to typical small-node applications to eight-processor systems that approximate the communications-processing power of two mid-size minicomputers and can support on the order of 50 to 56 kb/s of full-duplex throughput.

The desire for high bus-transfer rates and compact physical dimensions made a high-speed synchronized mainframe bus the natural choice to link the devices with each other, with the program and data memories, and with the microprogramed master controller. Communications with the external ports, on the other hand, are handled as an asynchronous and lower-speed process taking place over greater physical distances, so a separate input/output bus with its own asynchronous protocol seemed desirable.

In the resulting network processor (see figure), the mainframe bus supports up to eight microprocessor modules and a mixture of up to six random-access and read-only memory modules, with any microprocessor able to access any memory. The I/O bus connects the mainframe to the individual ports-external data sources and sinks. Up to 32 ports can be accommodated in a port nest, which is a separate subassembly. Up to eight port nests can be attached to one mainframe.

A master controller module controls the I/O bus, interfaces it to the mainframe bus, and performs other functions. An option module interfaces an operator's console to the master controller and supports other optional features.

Adding memory

The design of the memory system is critical to getting effective utilization of all the microprocessors. A single global memory is attractive on grounds of simplicity and of facilitating interprocessor communication. However, there must not be excessive interference between accesses of the memory by the microprocessors, or else speed will be unduly degraded.

A typical instruction mix for the 6800 requires a memory access on the average of two out of every three microprocessor cycles. At a 1-megahertz processor cycle time, eight microprocessors will generate five to six million memory accesses per second.

Therefore, a system bus with a 6-MHz transfer rate was designed. The bus has separate 16-bit address and 8-bit data lines and is pipelined, in the sense that an address presented on one cycle will result in data being returned on a subsequent cycle. For fast memories (access times less than 200 nanoseconds), the data returns on the next cycle, while, for slower memories (access of 200-367 ns), it returns two cycles later. The bus operates from the same clock as the memories and microprocessors so that the entire mainframe system is effectively synchronized.

The bus will accommodate various types of memory. There are two types of RAM modules, accommodating either 8,192 or 16,384 bytes. The former uses 22-pin 4,096-bit dynamic n-channel metal-oxide semicon-



microprocessors

ductor RAM circuits, and the latter uses 16-pin 4-k circuits. The access time of these memories is in the 200-367-ns range, and their cycle time is 500 ns. Each module is partitioned into two banks, to which there can be independent access in an interleaved fashion. In addition, two adjacent RAM modules on the bus jointly do a four-way interleave—*i.e.*, four cycles can be in progress at once. This gives an effective cycle time of 125 ns, substantially faster than the bus cycle time.

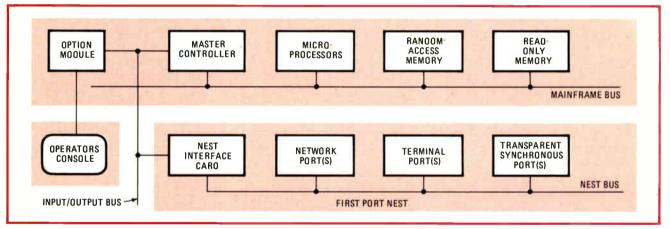
Two types of ROMs

There are also two types of ROM modules. One type accommodates up to 24 kilobytes of a memory that is erasable by ultraviolet light (Intel 2708), a type used for software development. A second module accommodates up to 16-k bytes of a conventional fusible-link programable ROM used for program memory in standard systems. Software can be executed directly out of the PROM, thus avoiding duplicate RAM memory. The ROM modules have access and cycle times less than 200 ns.

The master controller handles all input/output transfers and implements the task-dispatching procedure. It also executes such functions as real-time clock generation, memory refresh, operator-console control, and configuration control. The controller, a microprogramed minicomputer using the Intel 3000 series of bipolar 2bit slices, operates at the 6-MHz cycle time of the system bus. It uses 8-bit data words and 32-bit microinstructions. It also executes a variety of "superinstructions," which augment the 6800 instruction set and unload considerable processing overhead from the microprocessors.

The network processor communicates with the outside world via a number of port types. The principal type is the terminal port, a programable device that can support either asynchronous start-stop protocols or character-oriented synchronous protocols. It performs character assembly/disassembly and buffering, character parity checking, insertion and deletion of idle fill, control of interface signals, and other similar functions. The principal component is a Western Digital Astro, which requires little augmentation for this application.

The second port type is the network port, which is designed to support the intranetwork protocol which was developed for this family of processors. The third port type is the transparent synchronous port, which merely combines external synchronous data streams by timedivision multiplexing at a half or a quarter of the trunk rate with network-port intranetwork data, thus allowing piggybacking of such data within the network.



Lots of support. The mainframe bus of this network processor can support up to eight microprocessor modules and a mixture of up to six ROMs and RAMs. Up to 256 input/output ports can be accommodated, since the I/O bus can support eight port nests of 32 ports each.

Controller has high speed, bit-manipulation capability

by W. H. Seipp Eagle Signal, Industrial Controls Division, Davenport, Iowa

Microprocessors can stand up to the rough and tumble environment of industrial controllers, but they present several serious problems of their own in such applications—slow response time, limited applicability of the instruction set, and complicated communication between the user and the controller.

In a real-time environment, a microprocessor-based

controller must be able to respond to input changes in a matter of milliseconds. To minimize the controller's response time, the microprocessor should require a minimum number of instructions for a given operation and be able to execute them at high speed.

However, a large number of instructions in itself is not useful. Industrial logic calculations like relay and Boolean logic are generally single-bit manipulations, so the microprocessor should preferably have high-speed bit-manipulation capability.

At the same time, users of programed-logic controllers often do not understand computer technology and have no desire to learn it simply to program a controller. To overcome these problems, the controller should use Boolean-logic and relay-logic ladder-diagram programing. With such software, the user doesn't know that he is using a computer device.

In the Eptak control system, these requirements are met by combining an Intel 8080A—a high speed device with a comprehensive instruction set—with external logic that adds bit-manipulation capability. In the bit mode of operation, bits are always fed to the 8080A in the D_0 (data zero) position of the 8-bit data word, and the remaining seven bits are forced to logic 0. The standard 8080A instructions then become bit-manipulation instructions.

This maximizes the efficiency of input- and outputaddress allocation and eliminates the need for software subroutines to shift and mask data in order to obtain bit information. It significantly increases calculating speed in logic-intensive industrial systems and reduces software costs.

Three languages

To simplify communication for the user, the Eptak process-control system is programable in four languages: relay diagram or Boolean logic, Eptak control language, assembly language, and Eptak process control language. These languages and appropriate hardware configurations make the Eptak system a family of controllers for the range between programable logic controls and microcomputers.

The circuitry for each Eptak module was designed with software requirements in mind. An example of this is in the analog-input scanner. This consists of an analog-to-digital converter module and several analoginput modules, each having eight inputs. Software is necessary to scan the input circuitry, but the input module that has been selected automatically starts the a-d conversion. The real-time clock independent of the user's logic program controls the scanning. This method allows the system to control up to 100 analog loops per second—each loop using the three-mode proportionalintegral-derivative technique—with about 11% of the total 8080A computation time used. Almost 90% of the microprocessor's time is available for other functions such as the user's logic program.

The a-d converter can also be operated under interrupt control so that a minimum of software overhead is required for input scanning. The analog system was implemented within the chassis and under software control of the central processing unit to reduce the cost of the system and to simplify its implementation for programable-logic-controller use. Analog capability is realized by adding appropriate input modules in much the same way as selecting an external analog plug-in controller. Simple software statements are used to operate the analog subsystem.

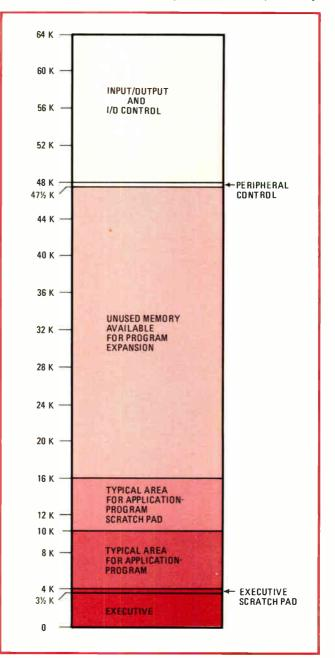
The CPU module incorporates all the basic features necessary for a control system. These include an eightlevel priority-interrupt system (which can be expanded

Memory map. Reserving a section of the memory for input/output and I/O control speeds these functions. The lower area stores the executive, as the algorithm is called that has the function of transforming the user program into machine language.

externally by an additional 255 levels), an internal realtime clock with user-selected 1- or 10-millisecond interrupt rates, power-fail restart circuitry, direct memory access, and expandability of the system.

A control system's primary task is to monitor and control the process. Operator interaction occurs only a small percentage of the time. Therefore there's no need to continuously poll peripherals to other 1/O devices such as keyboards. Instead, action is taken when the specific device interrupts the processor, indicating that a problem has arisen. The external interrupt system creates fast response with minimum system overhead.

High-speed I/O capability was achieved by using a memory map (see figure). The upper 16,384 of the possible 65,536 total memory addresses available are reserved for I/O circuits. This memory may be a semiconductor random-access memory with a battery backup



microprocessors

for memory retention, an ultraviolet-eraseable programable read-only memory, or a magnetic core.

Three of the address bits are control bits. One selects I/O circuits within the chassis. The second selects the bit mode as opposed to the standard byte mode of the 8080A. The third determines whether data is brought into the CPU in the true or inverted state, thereby increasing the instruction set to include such instructions as AND/INVERT, OR/INVERT, etc.

The 1/O modules generally may operate in either bit or byte mode. Some, such as the data-display module, may be operated only in a byte mode because this module contains more than one eight-bit data word.

Engine-temperature monitor warns pilot of danger

by Michael Cope, Interphase Associates. Richardson Texas and Wayne L. Pratt, Avicon Development Corp. Richardson. Texas

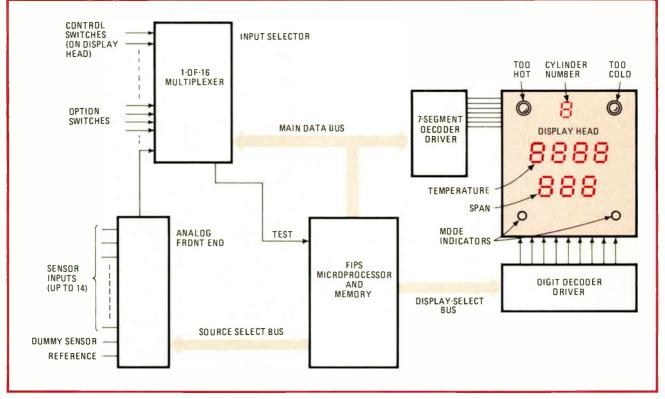
Nothing is so chilling to the hearts of light-plane flyers as the sound of an engine missing—so pilots tend to spend a lot of air time looking at the instrument panel. Three address bits are reserved for selection of bits or bytes of data on 1/0 modules. Chassis 1/0 modules also include such modules as thermocouple or other analoginput modules, a-d converter modules, digital-to-analog output modules, and other special function modules.

Strictly bit mode

The external or remote 1/O system operates in a strictly bit mode. It consists of individual input/output blocks, each with a unique address. Each of the up-to-2,048 blocks may be mounted remotely from the CPU by as much as 500 feet of interconnecting cable. Because of the line delays of the cable and the logic delays in the interface logic circuits, the remote system will not operate at speeds as high as the CPU module. However, the interface seems local to the CPU, since signals from this system are buffered through a scanner. Thus, the advantages of remote 1/O are obtained with the advantages of high-speed local 1/O.

A newly developed microprocessor-controlled system makes life easier by advancing the monitoring of cylinder temperatures to a level of sophistication previously precluded in most general-aviation aircraft by constraints on size, weight, and cost.

Cylinder temperatures, measured in the cylinder head or in the exhaust system, are vital to safe and efficient operation of reciprocating engines. SAFE, for Smart Automatic Flight Engineer, automatically scans thermocouples in each exhaust stack or cylinder, digi-



Inside the SAFE. The microprocessor-controlled Smart Automatic Flight Engineer instrument for monitoring aircraft engine temperatures converts thermocouple voltages to digital temperature values, displays them, and flashes warnings if they lie outside the prescribed range. The 0.14-ft³ module uses only about one tenth as many components as would be required in a hard-wired version.

tizes the analog readings, and indicates them on a cockpit light-emitting-diode display.

Based on the National Semiconductor FIPS (Four-bit Integrated Processing System) microprocessor, the system occupies a standard 2¹/₄-inch hole, takes up less than 0.142 cubic feet, and weighs under two pounds. The cost is roughly comparable to a manual system that shows the temperature of only one cylinder at a time. Since production began in June 1975, 80 units have gone out into the field, with orders for another 90.

10 checks a second

The system samples a different probe every tenth of a second, which means the entire engine is checked every 0.4 s if it has four cylinders or every 0.6 s if it has six cylinders. This cycling rate is faster than necessary for accumulation of meaningful data, so the relatively slow 4bit processor is more than adequate for the job—and it's inexpensive.

Not only does the system indicate individual readings, but it makes comparisons among readings and displays temperature relationships. Moreover, its program allows adaptation of a single model to various configurations of engines and cylinders commonly found in light planes.

In the automatic mode, the instrument displays the highest temperature among the cylinders, as well as the span between this and the lowest temperature. Using either preset or pilot-selected temperature limits, it flashes warning lights whenever any cylinder exceeds the maximum or drops below the minimum. In the manual mode, the instrument allows the pilot to get temperature readings for diagnosing potential engine problems.

In addition to the FIPS microprocessor, the processing

system (see figure) consists of two read-only memories of 256 8-bit words each, a random-access memory of 80 4-bit words, and a clock-generator—all in 16-pin packages. Output is via the integrated RAM and ROM input/output ports. All input is via a single test input fed from a 1-of-16-lines multiplexer.

Analog-to-digital conversion employs an unusual combination of hardware and software. Analog switches select any one of 14 signal sources, a reference source, or a dummy sensor. The only other hardware is an operational amplifier serving as an integrator and a comparator serving as a zero-signal detector. Software handles the actual conversion.

Data processing

After data collection, the system compiles the data, and, under ROM-program control, computes the information to be displayed and drives the multiplexed LED display on the instrument panel.

When the data-collection sequence is finished, the microprocessor determines the mode in use (automatic or manual), computes the data to be displayed from the raw collected data, and stores it in binary-coded-decimal form.

During both collection and computation phases, the multiplexed display is refreshed continually. Each display item is refreshed about every 3 milliseconds by putting the BCD information on the main data bus (the ROM output port) in coincidence with the digit to be refreshed on the display select bus (the RAM output port).

In addition, a slave display-head can be driven to show data for a second engine, as can a remote audible alarm and several other peripheral devices. Moreover, no interrupt is needed or desired for any of the functions.


Soot blowers respond to orders of CPU chip

by Richard G. Barnich PCS Inc., Flint, Mich

The insect-size microprocessor has established control over the gargantuan boiler-cleaning systems in modern power plants. Although the equipment is huge, the motors that drive it must be precisely controlled and continuously monitored.

The motors drive a large number of soot blowers, which are long steel tubes that blow air, steam, or water against the tubes inside the boilers to remove coal- or oil-soot build-up that reduces heat-transfer efficiency. These blowers, or lances, which may be 60 feet long and weigh several tons, are driven in and out of the boiler from various points in a variety of patterns.

Designing and building the hard-wired logic that has controlled these systems in the past has become too time-consuming and costly. Each customer's controller must be custom-designed, and, after a controller is installed, the system cannot be changed without the costly process of shutting down the boiler and rewiring the



enosessonquality

controller. Exactly such a process became necessary during the recent energy crisis when many customers had to change their controls to accommodate the change in the type of fuel they burned.

Easy field changes

However, these modifications are easy to make in the field with a microprocessor-based controller, which is also inexpensive to produce and test. The software package, which performs all the functions necessary to operate the controller, enables an engineer to configure a customer system in a matter of days. What's more, he can reprogram the system easily any time the fuel or any other variable is changed. With this package, the engineer simply specifies the customer's system parameters, such as the number and types of lances and traveltime limits.

Instead of 100 to 150 circuit boards of 15 different types, only 30 boards of only three types are required by the new controller. These three types, shown in the figure, are a microprocessor and memory board, a generalpurpose digital input/output board, and a "personality" board, which can be tailored to handle a variety of special I/O requirements.

For such flexibility, semiconductor memory, which is available from many sources, is much more cost-effective than core. Despite its low speed, semiconductor memory is used because of the system's small read/write requirement. The program requires approximately 8,000 bytes or 4,000 words of 16-bit memory.

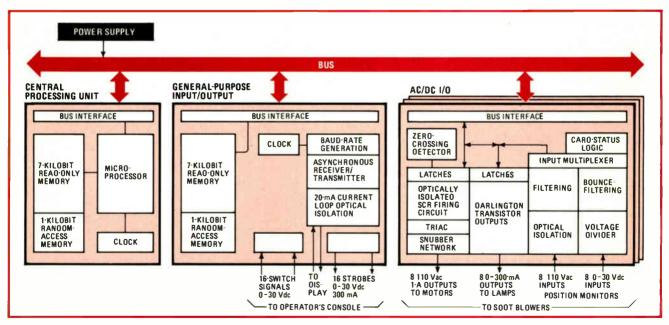
The central-processing-unit board includes an 8080type microprocessor, 7 kilobits of electrically programable read-only memory, and 1 kilobit of random-access memory. The general-purpose I/O board holds an additional 7 kilobits of E-PROM, 1 kilobit of RAM, 16 adjustable-threshold digital inputs (0 to 30 volts), 16 latched digital outputs that consume 300 milliamperes at 30 v, and a serial port for outside communications to the operator's console. Typically, each personality board includes eight 110-v/1-A ac outputs, eight 110-v ac inputs, eight 30-v/300-mA dc outputs, and eight 30-v dc inputs.

Because the microprocessor-based controller is installed in a sealed cabinet without fans or ventilation of any kind, system modules are made almost entirely of low-power complementary-metal-oxide-semiconductor logic. Each personality board, for example, draws less than 25 mA. However, because C-MOS is slowed down by the capacitive nature of a bus structure and the system must be bus-oriented to meet the need for a modular, easily expandable system, transistor-transistor logic increases the speed in the bus driver of the CPU card.

High bus speed

To provide bus speed as high as possible, individual I/O modules indicate to the processor their relative speeds so that the processor can adjust its bus speeds to compensate for the slower modules. Any type of peripheral can be used with the system because the 8080 microprocessor can operate asynchronously. The CPU generates a WAIT signal and requires a READY signal from each I/O or memory device. When the READY signal is high, the processor operates at its maximum speed, which is approximately 500 nanoseconds.

When an I/O or memory device is too slow to operate at maximum speed, the processor adjusts for those speeds by removing the READY signals for a predetermined period. The bus cycles are thus stretched from 500 ns to a microsecond to allow for longer propagation delays in the C-MOS logic.



Controls the cleaning. Microprocessor-based controller for boiler-cleaning system uses 30 boards, 28 of which are for ac/dc input/output, instead of the 100 to 150 boards required for hard-wired system. The boards are directly connected to a bus to facilitate communications.

Unmatched Performance and Selection in High Speed Data Acquisition

Ultra-high speed ADC's and DAC's, sampleholds, multiplexers, and super-fast op amps. Individually, they're outstanding — many without peer. Collectively, they are carefully matched to provide the fastest data acquisition systems available. Anywhere.

Ultra- High			Gtd Throughput	Add a 4550 Multiplexer	
Speed ADC's	Resolu- tion	Conv Time	Rate with 4855S/H*	Time per Channel	Through- put
4130	8-bits	$0.75 \mu s$	1.25 MHz	$1.10 \mu s$	909 kHz
4131	10-bits	$1.00 \mu s$	940 kHz	$2.12 \mu s$	471 kHz
4133	12-bits	$2.50 \mu s$	377 kHz	$3.30 \ \mu s$	303 kHz

*Model 4855 features 250 nsec acquisition time to 0.01% and an aperture time of 2 nsec max.

For high speed MIL-applications, our 4058, a true 12-bit microcircuit DAC, features ultra-fast, ultra-stable operation from -55° C to $+125^{\circ}$ C with 100% screening available to MIL-STD-883.

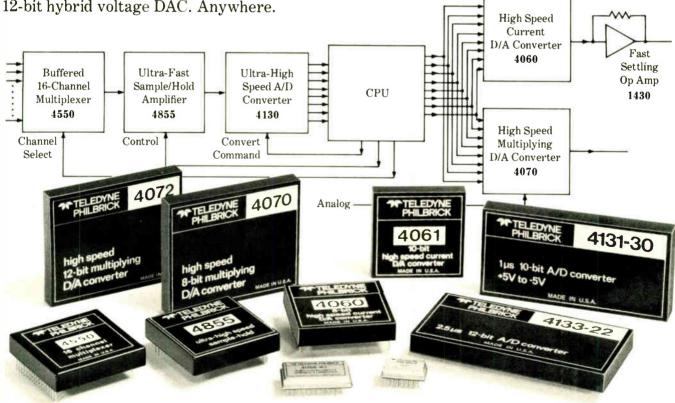
Settling at 200 nsec to 0.01% max and providing 10 V @ 50mA output, our 1430 IC op amp is still the performance leader. Combine it with 4058: without question the fastest 12-bit hybrid voltage DAC. Anywhere. The industry's fastest MDAC's — that's our 4070 series. 8, 10, or 12-bit resolution, 500 nsec settling to 0.1%, and inputs up to 7 MHz.

High Speed Current DAC's — our 4060 series give you a competitive and compatible selection, with a guaranteed settling of 85 nsec to $\pm 0.1\%$.

Radar pulse digitizing, video digitizing, FFT, simultaneous sample-hold systems, CRT displays, and waveform synthesis applications where only Teledyne Philbrick can give you the complete high speed solution. And, a new series of Application Bulletins will facilitate your high speed design. Just write for them.

Teledyne Philbrick, Allied Drive, Dedham, MA 02026 — Telephone (617) 329-1600. In Europe, Telephone 673.99.88, Telex 25881, or write 181 Chausee De La Hulpe, 1170 Brussels.

TELEDYNE PHILBRICK



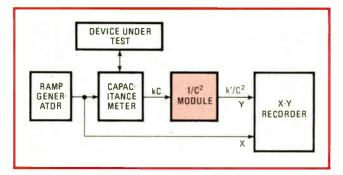
Electronics/June 24, 1976

Engineer's notebook

Module converts voltage to inverse square

by S. Ashok Rensselaer Polytechnic Institute, Troy N Y

Measurements of junction capacitance as a function of voltage are frequently used in semiconductor work to determine the doping profile of materials and the barrier potential of pn and Schottky junctions. The evaluation of these parameters actually requires a plot of the inverse square of the junction differential capacitance against reverse voltage, because the doping concentration is given by the slope of $1/C^2$ with voltage.



1. The secret is in the box. Block diagram shows arrangement for swept-voltage measurements of capacitance. The box that converts C to $1/C^2$ produces an X-Y plot that directly indicates the doping profile of a semiconductor junction

2. Here's what's inside. The $1/C^2$ module of Fig. 1 is a multifunction converter IC, with appropriate external resistors added to give an output signal that's proportional to the inverse square of input signal. The proportionality constant is adjusted by R₁. and the barrier potential is found by extrapolation of that line.

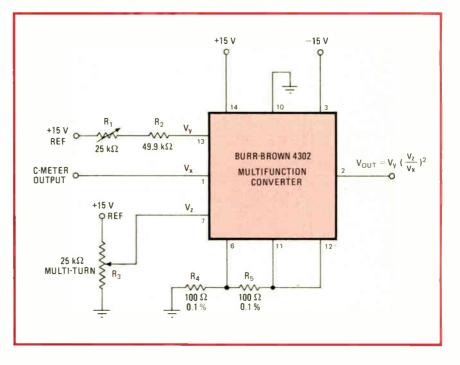
In the absence of sophisticated doping profilers, the plot of $1/C^2$ vs V is usually deduced point by point from swept C-vs-V data. However, the present availability of precision nonlinear-function modules at low cost enables one to obtain swept plots of $1/C^2$ against V directly by adding a simple circuit to the standard swept C-V setup.

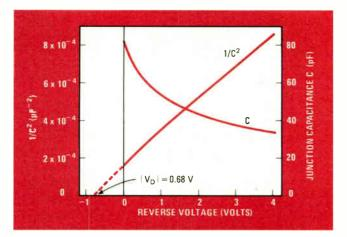
Figure 1 shows the block diagram of the setup to obtain swept $1/C^2$ -vs-V data. The ramp generator applies a linearly increasing reverse voltage to the device under test through the bias-input terminals of the capacitance meter. The recorder output of the meter gives a voltage that is proportional to the differential capacitance of the device. The $1/C^2$ module converts this voltage to its inverse square so that $1/C^2$ is plotted as a function of V directly on the X-Y recorder.

The schematic diagram of the $1/C^2$ module is shown in Fig. 2. It employs a Burr-Brown Model 4302 multifunction converter IC that gives an output voltage

$$V_{\rm out} = V_{\rm x} (V_{\rm z}/V_{\rm x})^{\rm m}$$

where the exponent m can be adjusted to any value from 0.2 to 5 by proper choice of R_4 and R_5 and their interconnection with the IC. The voltages V_x , V_y , and V_z should all be positive. For the $1/C^2$ plotter, V_x is the output of the C meter while V_y and V_z are constant voltages. Variable resistor R_1 controls the "gain" of the circuit and may be adjusted to give a V_{out} of ± 10 v for $V_z = V_x$. Since semiconductor-junction capacitance decreases with reverse voltages, V_z should be adjusted to equal V_x at the maximum sweep voltage. This is





3. The plot revealed. X-Y plots of C and $1/C^2$ vs reverse bias are shown for a GaAs Schottky-barrier diode. The $1/C^2$ plot calculated from the C-V curve is practically coincident with the output of the $1/C^2$ plotter; the discrepancy of about 1.5% seen at the extremity (4 volts bias) is simply due to scaling error. Extrapolation of the $1/C^2$ plot gives the diffusion potential V_D, and the slope gives the doping.

Four-function calculators time chess matches

by Steven Sutphen University of Alberta, Edmonton, Canada

Two 4-function calculators are the heart of a digital clock for chess matches. Really two decrementing clocks, this chess timer:

 Displays the time remaining from an initial two hours for each player.

- Allows the users to add extra time.
- Provides an accuracy to within 1/100 of a minute.

The clock is portable, runs on 9-volt rechargeable batteries, and costs less than 30 for parts. Almost any kind of 4-function calculator can be used; the only requirement is that pressing the = key must cause an operation to repeat.

The complete clock assembly includes two calculators, two extra 4½-digit displays so that the White player (playing the white pieces) can see the timing remaining on the Black player's calculator and vice versa, momentary-contact START WHITE and START BLACK switches, and a four-pole. double-throw RUN/STOP switch that also initially starts White's clock decrementing. An oscillator and some logic gates complete the hardware.

To set up the chess clock for a match, the RUN/STOP switch is placed in the STOP position. In this state, the two calculators operate normally, and each player makes the following keyboard entries: 120.01 - .01 =. This sets the initial time to two hours (120.00 minutes) for each player.

When the match is ready to begin, the RUN/STOP switch is placed in the RUN position, thus starting

achieved with the multiturn potentiometer R_3 .

Typically, capacitance meters give a full-scale output of about 2 v, so an accuracy in $1/C^2$ of better than 1% has been obtained for C-meter readings down to a tenth of full-scale. The accuracy may be enhanced by using the voltage trimming features of the tC. Sometimes it is desirable to obtain a plot of $1/C^3$, and this is readily achieved by changing R₄ to 50 ohms.

A sample swept-voltage X-Y plot of C and $1/C^2$ for a gallium-arsenide Schottky-barrier diode is shown in Fig. 3. The net doping concentration, in donors per cubic centimeter, is calculated from the expression:

$Doping = 1.1 \times 10^{7} / (A^{2})(slope)$

where A is the junction area in square centimeters and the slope is the rate of change of $1/C^2$ in picofarads with V in volts. Here A was 0.95×10^{-3} cm², so the doping concentration is 7.1×10^{16} per cm³. The extrapolated $1/C^2$ -vs-V plot yields a diffusion potential of 0.68 v. The deviation from linearity at low reverse voltages is due to traps in the material.

White's clock decrementing every 1/100 minute. After White has completed his move, he presses the START BLACK switch, which stops his own clock and starts Black's.

When additional time is to be added, the procedure involves simply STOPing the clock and ADDing in the additional time. For example, to add in one hour (60 minutes), the players enter: +60 = -.01. If mistakes are made, the normal calculator operations will correct them.

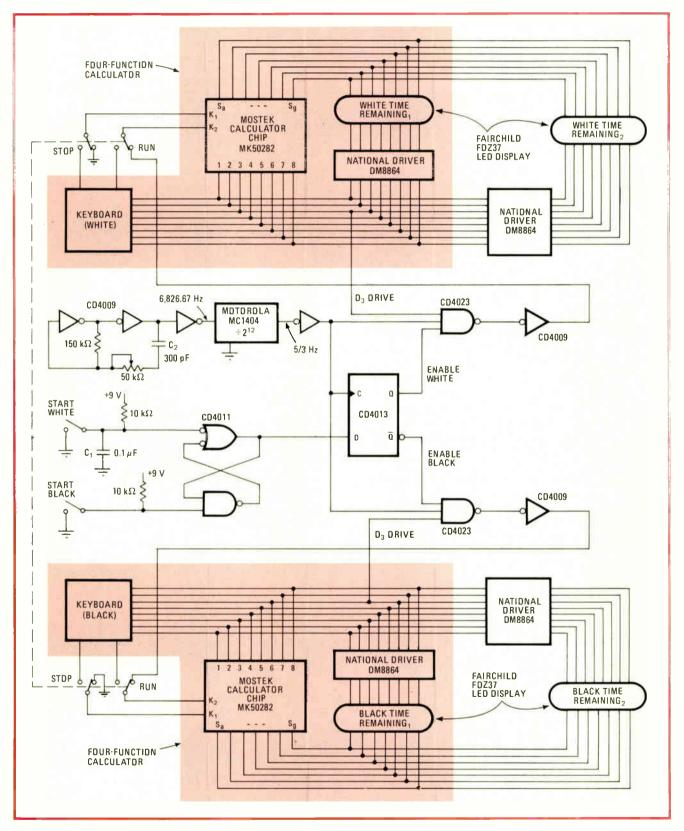
The calculators perform normally when the RUN/ STOP switch is in the STOP position. With the switch in the RUN position and the clock powered up, capacitor C_1 takes a while to charge, thus allowing the R-S flipflop formed by the two NAND gates to set. This action is the same as would have happened if Black had pressed the START WHITE switch.

The portion of the circuit consisting of four inverters, capacitor C_2 , and the MC14040 divide-by- 2^{12} integrated circuit form a (5/3)-hertz oscillator that generates a pulse every 0.01 minute. The output of this oscillator gates the D₃-digit drive-pulse from the calculator into the K₂ keyboard input of the calculator. This gating is done on whichever of the two calculators is currently turned on by the CD4013 D-type flip-flop. The effect of this gating is the same as pressing the = key one hundred times per minute, thereby causing the calculator to subtract .01 one hundred times per minute.

The D flip-flop synchronizes the clock and the enabling transitions. The FDZ37 light-emitting-diode displays are added, along with their 8864 drivers, so each player may see both his own and his opponent's time. It is assumed that the chess players will not depress the START buttons simultaneously; the rules of the game prohibit this.

For lower power consumption, liquid-crystal displays can be used instead of LEDs. The requirements of the display are 4½ signed digits. For a more accurate clock, Digital chess timer. Less than \$30 worth of parts, including two 4-function calculators and a duplicate LED display for each, make this portable timer with dual decrementing clocks. The assembly shown here uses APF Electronics Mark 40 calculators but, with minor modifications to the digit-drive/keyboard-input gating portion of the circuit, almost any type could serve. a crystal oscillator should be used, with more stages of division. Including an audio alert to indicate negative times is an obvious refinement.

Engineer's notebook is a regular feature in Electronics. We invite readers to submit original design shortcuts, calculation aids, measurement and test techniques, and other ideas for saving engineering time pricest. We'll pay \$50 for each item published.



Up until now, a thermal printer that printed 30 cps was considered fast. No more, Now there's the EM-T7

This mew NCR high-speed thermal printer has a printing speed of up to 120 characters per second, continuous or conversational. That's four times faster than previous thermal printing speed.

Applications . . .

Wherever you need high-speed, quiet, reliable hard-copy printing, that's where this new NCR printer works best. In CRT terminals. In telecommunications systems. In minicomputer I/O applications. In data communications systems. Or in any of the applications requiring a compact, quiet unit. Just use your imagination...

Reliable.

As an OEM systems or products designer and marketer, you have to be interested in reliability. This printer maintains the high reliability and integrity of its predecessor, the EM-T3 and EM-T4 thermal printer. With few moving parts, there's not much to wear-out.

Will it fit your system?

This printer has a parallel (IC level) interface. A special serial version is azailable in EIA, current loop, or I.C. intertace. Code for all printers is USASCII 7 level standard, with other formats available. Options include power supply, top-of-form sensing, 4K Byte buffer memory, and unitized cabinet.

If you'd like to exceed the speed limit . . .

Callor write Director of Marketing, NCR Corposition, Terminal Systems Division — thaca P: O. Box 490 Ithaca, N. Y 14850 507-273-5310

WANTED FOR EXCEEDING THE SPEED LIMIT.

EM-T7 NEW NCR 120 CPS THERMAL PRINTER

Engineer's newsletter

Two of SR-52's program memories are available for data

Monolithic converters could be the best d-a or a-d route William S. Morgan, of LeTourneau College, Longview, Texas, has a tip for users of the Texas Instruments SR-52 programable calculator. While most of its accessible memories are reserved for program storage, memories 98 and 99 are not. There is direct access from the keyboard, and they are not cleared by the clear-memory button. This makes them ideally suited for storing information that is to be retained as long as power is applied to the calculator. Storing new information automatically removes the old contents, or the memories may be cleared by storing 0.

If you're looking around for a data converter—digital-to-analog, or analog-to-digital—be sure to check out the monolithics. They've come a long way in the last two years and, in fact, complement the broad array of high-resolution hybrid units. Moreover, they often cost half as much.

But watch out: for the most part, monolithic converters are not selfcontained. They may require an out-board operational amplifier, a voltage reference, or both in the case of d-a converters, or an out-board reference, comparator, clock, or some combination of the three in the case of successive-approximation a-d converters. But the monolithics could be your best route, unless you're really pressed for board space, or need particularly tight linearity, or cannot tolerate moderately slow conversion times.

Moreover, they are generally available with resolutions of 8 and 10 bits, which are good enough for over half of today's converter applications. Hybrids still have the 12-bit area almost to themselves. But within the next 6 to 12 months, complete 12-bit d-a monolithic converters will start to become available, as well as almost-complete 12-bit a-d monolithic converters (minus the reference), and even LSI chips that incorporate a-d circuitry coupled to a microprocessor.

72-hour service offered for ion implantation Need fast turnaround on ion implantation? Simulation Physics Inc., Burlington, Mass., is offering 72-hour service on wafers up to three inches in diameter. Ion species from atomic masses 1 through 210 are available with energies of 5 to 200 kiloelectron-volts. The most commonly required ions—B¹¹⁺, P³¹⁺, and As⁷⁵⁺—at densities to 10¹⁴ ions per square centimeter are available at a charge of \$2 per wafer, subject to a minimum-quantity charge. Other ions are provided at a set-up cost plus a charge for running time.

Guide to buzz words aids nonspecialist in data communications Mired in a bog of communications jargon? An expanded edition of "Sherry's Guide to Data Communication Buzz Words" is available from International Communications Corporation. First published in 1972, the pocket-sized booklet is a good aid for the nonspecialist in the data-communications field. The updated version has 24 pages with hundreds of definitions. It now includes terms relating to terminals and data processing. Copies are free from Public Relations Department, International Communications Corporation, 8600 N.W. 41st Street, Miami, Fla. 33166.

is there a truly REVOLUTIONARY INDICATOR?

Yes. We call it the ULTRALITE.

These high-efficiency solid state indicator lights easily rival current conventional models for brightness and efficiency. Plus, they offer solid state longevity, durability, and low-power drain. Consider the advantages in applications where life, shock, vibration, and heat/ power consumption are crucial factors.

The key is a unique package we designed from the ground up ... from chip to functional chrome housing. The result takes real advantage of the LED light. In fact, our larger lamp puts out up to 13 mcd! And along with brightness comes an incredible field of indication up to 160°.

Three sizes are available: standard LED, .30-inch spot diameter, and .40 spot diameter. Order with or without resistors. Colors are red, amber and green. Options include voltage, current, lenses. and more.

ULTRALITE! You really have to see it to believe it. Contact us at Chicago Miniature Lamp Works, 4433 N. Ravenswood Avenue, Chicago, Illinois 60640. Phone (312) 784-1020.



CHICAGO MINIATURE LAMP WORKS

GENERAL INSTRUMENT CORPORATION

Electronics/June 24, 1976



They're gonna make you a star.

In just a very short while, we'll be giving static RAM users the same thing we've already given dynamic RAM users.

The fastest MOS device on the market.

Using the same super technology that gave you the world's first 150ns 4K dynamic RAM, we'll soon be giving you the μ PD410 series of 4K static RAMs with speeds down to 100ns.

So right now you can start

designing products where that kind of speed at that kind of density can really help make you a star.

For your present applications, we'll also have slower versions you'll want to use right away.

In addition to access times down to 100ns, our n-channel silicon gate 4K x 1 static RAMs will also feature cycle times down to 200ns, 12 μ W/bit maximum standby power, three-state output, proven cross-coupled FlipFlop storage cell structure to eliminate soft errors and the need for refresh circuitry.

And they'll be pin compatible with the industry standard 22-pin dynamic part.

The μ PD410 series of 4K static RAMS.

For people into terminals, add-on memories, mainframes, and minis, it's quite a coming attraction.

NEC Microcomputers, Inc., Five Militia Drive, Lexington, MA 02173. 617-862-6410.

NEC microcomputers, inc.

(Data sheets now at reps and distributors.)

REPS: East – C & D Sales 301-296-4306. Contact Sales 617-273-1520. Trionic Assoc. 516-466-2300; South – Merino Sales 214-233-6002. Perrott Assoc 305-792-2211, 305-275-1132, 813-585-3327. Wolffs Sales Serv. 919-781-0164; Midwest – K-MAR Eng. & Sales 816-763-5385. McFadden Sales 614-221-3363. R.C. Nordstrom 313-559-7373. 616-429-8560. R.F. Specialists 312-698-2044; West – Mike Duffy Assoc. 303-934-7392. Electronic Component Marketing 714-524-9899, 714-295-6122, 213-340-1745. Summit Sales 602-994-4587. Trident Assoc. 408-734-5900. Tri-Tronix 505-265-8409, 206-454-0940; Canada – R.F.Q. Ltd. 416-626-1445. 514-626-8324 DISTRIBUTORS: Century Electronics Diplomat (C hicopee Falls, Woxdbury. Mount Laurel, Little Falls, Newport Beach, Clearwater, Dayton, Elk Grove Village, Farmington, Minneapolis, St. Louis, Salt Lake City, Sunnyvale), G.S. Marshall (Sunnyvale). Harvey Electronics (Lexington, Norwalk, Woxdbury, Fairfield). Intermark (Santa Ana, San Diego, Sunnyvale, Seattle), Lionex Corporation, Mirco Electronics, R-M Electronics, Technico.

Button holds multimeter display

Probe switch simplifies tests; five-function, 3½-digit unit measures 20 ohms full scale; voltage, resistance ranges selectable manually or automatically

by Andy Santoni, Instrumentation Editor

Of all the varieties of portable digital multimeters, by far the most popular are 3½-digit units. This resolution is sufficient for all but the most exacting applications, without the expense of additional digits.

Hewlett-Packard's latest entry in the $3\frac{1}{2}$ -digit multimeter market, the model 3435A, has all five standard functions—ac and dc voltage and current, plus resistance—with automatic range selection when measuring voltage or resistance. An accessory probe allows an operator to make voltage measurements without keeping the probe on the test point while reading the meter.

With the model 34112A accessory probe, priced at \$40, the user presses the hold switch while the probe is in contact with the test point, removes the probe, then reads the multimeter display. In this way the probe cannot slip off to some other point or create a short on the board under test while the user is looking at the display.

The model 3435A multimeter, priced from \$335, automatically selects the appropriate voltage range, from 200.0 millivolts to 1,200 volts full scale. For dc voltage measurements, accuracy is within $\pm(0.1\%$ of reading + 2 digits) on the 200-mv range and $\pm(0.1\%$ of reading + 1 digit) on other ranges. For ac voltage measurements, accuracy is within $\pm(1.5\%$ of reading + 3 digits) from 30 to 50 hertz, $\pm(0.3\%$ of reading + 3 digits) from 50 Hz to 20 kilohertz, and $\pm(1.5\%$ of reading + 10 digits) from 20 to 100 kHz.

When making dc voltage measurements, maximum safe input level is 1,200 v dc plus peak ac. When the ac voltage function is selected, maximum safe input is 1,700 v dc plus peak ac or 10^7 volt-hertz, whichever is lower. Input impedance is 10 megohms $\pm 1\%$ on dc ranges and 5 M Ω across less than 50 picofarads on ac ranges.

Autoranging also operates in the resistance mode. Full-scale ranges from 20 ohms to 20 M Ω yield a resolution of 10 milliohms, low enough to measure the resistance of contacts or coil windings. Accuracy is $\pm(0.5\%)$ of reading + 6 digits) on the 20- Ω range, $\pm(0.2\%)$ of reading + 2 digits) on the 200- Ω to 2-M Ω ranges, and $\pm(0.8\%)$ of reading + 2 digits) on the 20-M Ω range. Maximum input is 250 v rms.

When measuring alternating or direct currents, ranges from 200 microamperes to 2,000 milliamperes can be manually selected. Accuracy is within $\pm(0.3\%$ of reading + 2 digits) from 200 μ A to 200 mA, $\pm(0.6\%)$ of reading + 2 digits) on the 2,000-ampere range, for dc. Accuracy is better than within $\pm(2\%)$ of reading + 3 digits) on all ranges for signals between 30 Hz and 10 kHz on ac.

The model 3435A is available in three configurations. The standard model, priced at \$400, includes rechargeable batteries and a recharger. The 001 version (3435A-OPT001), priced at \$335, is for operation from ac lines only, and the 002 version, priced at \$365, is a linepower unit in a case designed for rack-mounting.

The batteries of the standard version are leakproof lead-acid cells and provide more than 10 hours of continuous use with a full charge. When a quick recharge is needed, they can take a charge for four hours, then operate for eight hours.

An automatic shut-off circuit is activated when battery power is low, and the lead-acid batteries characteristically recharge themselves a small amount if not loaded. Away from ac power, a user can leave the instrument off for a few minutes, then make a few additional measurements without a recharge.

Inquiries Manager, Hewlett-Packard Co., 1501 Page Mill Road, Palo Alto, Calif. 94304 [338]



New products

Components

Rotary switches take new turn


Pc board rotates with shaft, and wipers are stationary; first entry aims at CB sets

The test-equipment and communications markets are booming and among communications areas—citizens' band radio in particular is flourishing. To satisfy the switching needs of these markets, and others that require binary-coded-decimal outputs, Oak Industries is tooling up for a family of devices it calls the Communicator Series.

First in the family is designated the Big 10-4. It's a rotary switch that delivers BCD outputs for up to 56 CB channels. The device includes a starwheel-and-roller indexing mechanism that can handle that many detents. An optional external detenting device can be used on switches requiring less than about 20 positions.

Oak has deviated from traditional rotary-switch design in developing this unit, which is intended for highvolume, automated production, explains P. Mike Hassett, marketing vice president for the switch division. The device has a printed-circuit board that rotates with the shaft (see photo). Wipers are stationary and built into the switch housing, instead of being tied to the shaft as in many conventional designs.

The switch is programable: the



customer provides the truth table, and Oak designs metalization layout for the double-sided pc board that will deliver the desired BCD outputs. All custom work is limited to the pc board, which nestles into a standard thermoset housing that holds the wipers. The number of switch positions is programed by changing the number of scallops cut into the board's perimeter.

As the switch shaft is rotated, the wipers contact "live" surfaces on a metal maze on the surface of the board. And, unlike most traditional pc-board switches, contacts on the Oak unit never touch the laminate, Hassett says. Instead, the metalization pattern also contains metal pads isolated from the electrical circuit. "In this way," Hassett says, "precious metal is not wiped across the board, creating shorts, and insulating material isn't wiped back onto the metal conductors." The edges of the raised metal pads and paths give the switch a self-wiping action.

When an additional double-sided board is ganged onto the switch, the device can drive two seven-segment display digits. The metalization pattern is composed of silver plate over a copper-clad laminate; and silverplated copper contacts will switch 0.125 ampere at 28 volts.

The switch measures 1.665 by 1.5 inches, and the switch body is 0.4 in. deep. Minimum behind-panel space required for a bushing mount is $\frac{5}{8}$ in. Life tests aren't finished yet, Hassett says, but the switch has successfully completed 25,000 cycles. In quantities of 1,000, a one-section switch will sell for \$2.29; with driver section included, it will go for \$3.62. The device is now in limited production.

Oak Industries Inc., Switch Division, Crystal Lake, III. 60014 [341]

Digital delay line is


continuously variable

Designed for applications that require very precise clock-delay adjustment, a digital delay line offers delay increments as small as 0.5 nanosecond. The unit can be adjusted over the range from 10 ns to 30 ns, and it has an inherent delay of approximately 10 ns at the minimum delay setting. Compatible with TTL levels, the series DDU-39 fits standard 16-pin dual in-line sockets. Temperature coefficient is 200 ppm/°C; and rise time is typically 4 ns. The delay line requires a supply voltage of 5 v dc $\pm 10\%$. The price, in hundreds, is \$13 each.

Data Delay Devices, 253 Crooks Ave., Clifton, N. J. 07011. Phone (201) 772-1106 [343]

Snap-action optical switch is compatible with TTL

The OPS 200 is an optically coupled limit switch that uses a snap-action mechanism to interrupt the light path between a gallium-arsenide



light-emitting diode and a silicon photosensor. This combination of conventional mechanical actuation and contactless switching eliminates such problems as contact bounce and contamination. The device uses a high-gain npn phototransistor output for TTL compatibility at a LED drive current of 30 milliamperes. A companion device, designated the OPS 200A, contains a Schmitt trigger output with a current-sinking capability of 140 mA to eliminate the need for amplifiers in most applications. The OPS 200 sells for \$2.75 each in thousands. Both switches are available from stock in

Dialight sees a need:

(Need: A switch for all reasons.)

Reason 1: Dialight offers three switch configurations to meet all your needs—*snapaction switches with silver contacts* for moderate-level applications, *snap-action switches*

VOLTAGE VOLTAGE SWITCH OPERATING RANGES 125 30 24 24 SNAP ACTION SILVER CONTACTS WIPING ACTION 15 15 *125 VAC applies to snap-action switches only 15mA 78 1A 500mA 25 70 4 CURRENT

with gold contacts for intermediate-level applications, and wiping-action switches with gold contacts for low-level applications. Each of these ranges is served by two switching actions—momentary (life: 600,000 operations) and alternate (life: 250,000 operations).

Reason 2: Dialight's snap-action and wiping-action switches come in a new modular design concept . . . a common switch body for either high or low current operation. All 554 series switches and matching indicators have the same rearpanel projection dimensions.

The snap-action switching mechanism guarantees a fast closing and opening rate. This insures that contact force and contact resistance

PRODUCT SELECTOR GUIDE

SWITCHING ACTIONS	Snap-Silver contacts	Snap-Gold contacts	Wiping-Gold contacts	
	SPDT DPDT	SPDT DPDT	SPDT DPDT	
MOMENTARY	0 0	0 0	0 0	
ALTERNATE	0 0	0 0	0 0	
OPTIONS				

	PUSH BUTTON CAP SIZES				
	1/2" Sq.	%" Sq.	5/8 x 3/4"	¾" Sq.	34" x 1"
BEZEL MOUNTING TO ACCOMMODATE	0	0	0	0	0
BEZEL MOUNTING WITH BARRIERS TO ACCOMMODATE		0	0	0	•
PANEL MOUNTING TO ACCOMMODATE	0	0	0	0	0
MATCHING INDICATORS	0	0	0	0	O Ein

are independent of the switch's actuation speed. In the wiping-action switch, the contacts are under constant pressure (A unique Dialight design). This insures long life with a minimum build-up of contact resistance.

Both switch types are tease-proof.

Reason 3: Dialight

offers a wide variety

of panel and snap-in

types. There are over 240 switch variations to choose from.

The 554 illuminated switch, designed for front of panel lamp replacement, gives you a choice of five different bezel sizes... 34" x 1", 5%" x 34", 34" square, 5%" square, and ½" square. The first four sizes are also available with barriers. You also get a choice of six cap colors... white,

blue, amber, red, green, and light yellow ... four different underlying filter colors ... red, green, amber, and blue and a variety of engraved or hotstamped legends ... over 300 cap styles ... over 100,000 combinations.

There is also a variety of terminal connections . . . solder blade, quick connect, and for PC board insertions.

Reason 4: Dialight's 554 series is designed as a *low cost* switch with *computer-grade quality.*

Circle 127 on reader service card

World Radio History

EACH

N 554-1121

ialight

(1K PRICING)

See

Introducing the new AMP Zero Insertion Force pc connector. We call it failsafe for good reason.

Because it eliminates all the force you once needed to install printed circuit boards. No force, no failure.

Also, a unique side-entry capability lets you use all sides of the board for edge-type I/O connections, which opens new design latitudes.

This AMP innovation does it all with a simple camming mechanism that opens the contacts for push-free p.c. board insertion.

And allows them to return to their failsafe operating position just as gently.

As much as 110 lbs. of push can be eliminated when you're installing a dual, 110-pin-count daughter card. The versatility of the ZIF connector is best demonstrated in terms of your specific need. Your AMP sales engineer is trained to help with your problems.


With both of you keeping watch on the mechanics—and economics—it's hard to go wrong.

To find out how ZIF connectors can take the force out of high pin-count applications, call Customer Service at (717) 564-0100.

AMP Incorporated, Harrisburg, PA 17105. It might take some pressure off you, too.



AMP is a trademark of AMP Incorporated.



EUROPE

Austria — AMP Austria. Branch of AMP Deutschland GmbH. Markgraf-Ruediger Str. 6-B, 1150 Vienna. Phone: 924191/92 Belgium — AMP Belgium. Branch of AMP-Halland B.V., Rue de Brabant 62-66, Brussels. Phane: 322.17.55.17 France—AMP de France. 29 Chaussée Jules-César. Boite Postale No. 39, 95301 Pontoise France. Phone: 03C B2 20, 030 92 30 Germany — AMP Deutschland GmbH. Ampérestrasse 7-11, 607 Langen, B. FFM., West Germany. Phone: (06103) 7091 Greet Britain — AMP af Great Britain Limited, Tengiand. Phane: 01-954.2356 Holland — AMP Holland B.V., Papierstraat 2-4

Horigana — AMP Horiana S.V., Papiesiraal 2-4
 Shertagembosch, Holland. Phone: (04100) 25221
 Italy — AMP Italia S.p.A., Via Fratelli Cervi 15, 10093 Collegna (Torino), Italy. Phane: 785-656
 Spain — AMP Españolo, S.A., Apartado 5294.
 Pedro IV, 491, 492, Barcelona 5, Spain.
 Phone: 307-75-50

Sweden — AMP Scandinavia AB, Datavägen 5, 17500 Jakobsberg, Sweden, Mailing Address: Fack S-175 20 JAR®ALLA 1, Sweden. Phane: 0758/10400

Switzerland — AMP AG, Haldenstrasse 11, 6006 Luzern, Switzerland, Phone: (414) 235421, 235422, 235423

NORTH AMERICA

Canada — AMP CF CANADA LTD, 20 Esna Park Drive, Markham, Ontario, Ph: 416-499-1251 Mexico — AMP dH Mexico, S.A., Apartada Postal 179, Naucalpan de Juarez, Edo, de Mexica, Phane: Mexica City 576-41-55 Puerto Rico — AMP OF CANADA LTD, 677 Calé de Diego Rio Piedros, Puerto Rico 00924, Phone: (B09) 766-2346 United States — AMP Incorporated, Harrisburg, Pa. 17'05, Phone: 717-564-0100

SOUTH AMERICA

Argentina — AMP S.A. Argentina 4 de Febrera, 76 Villa Zagla — SAN MARTIN, Buenos Aires, Argentina, Phone: 752-4612 Brazil — AMP do Brasil Ltda., AV Comendador Martinelli 185, Lapa, Sao Paulo, Pnone: 262-4353

PACIFIC

Australia — Australian AMP Pty. Limited, 155 Briens Road, Northmead, N.S.W. 2152 Australia, Mailing Address, P.O. Box 194, Baulkham Hills, N.S.W. 2153 Aus. Ph: 630-7377 Japan — AMP (Japan), Ltd., No. 15-14, 7-Chome, Roopongi Minato-Ku, Tokyo, Japan, Ph: 404-7171

Products and services for many specialized industries are provided by the AMPLIVERSAL Division. In the United States, this division is known as AMP Special Industries.

Far AMP products and services in other countries, write: AMP International Division, Harrisburg, PA 17105, USA. either normally open or normally closed conditions.

Optron Inc., 1201 Tappan Circle, Carro Iton. Texas 75006. Phone (214) 242-6571 [344]

Fuse holder accepts 3AG and 5-by-20-mm fuses

Just as the 3AG fuse is the standard instrument fuse in North America, the 5-by-20-millimeter device is the European standard. Instrument makers who want to sell their products on both sides of the Atlantic need now install only one type of fuse holder—the model FEC—to serve both markets. When the instrument is ready for shipment, an appropriate fuse and carrier can be inserted.

All current-carrying parts of the fuse holder are recessed to make accidental contact with them virtually impossible. The fuse is inserted first into the insulated carrier, after which the carrier is inserted into the socket, completely isolating the fuse from possible contact. Rated at 10 amperes by Underwriters Laboratories and SEV (the Swiss safety agency), the model FEC is rated at 6.3 A by VDE (Germany) and Semko (Sweden). In thousands, the unit sells for 54 cents for a holder plus one carrier. Delivery is from stock. Panel Components Corp., 2015 Second St., Berkeley, Calif. 94710. Phone (415) 548-1966 [345]

Solid-state relay has

4,000 V ac isolation

Offered with current ratings from 2 to 40 amperes, a family of solidstate relays has input/output isolation-voltage ratings of 4,000 v ac and a maximum output-voltage rating of 1,200 v. Designed for nominal line voltages of 120, 340, and 330 v ac over the frequency range from 47 to 63 hertz, the relays have control voltages from 3 to 32 v dc. For direct interfacing with complementary-MOS circuitry, special models are available that will turn on



with a control current of 1.5 milliamperes at 10 v dc. The relays feature zero-voltage switching and include an internal RC network across the output to minimize the effects of line transients. The relays are listed by Underwriters Laboratories for use in both industrial and medical/dental equipment and also meet the applicable isolation requirements set by regulatory bodies in Germany, Switzerland, and the United Kingdom. Prices of the 815 series start at \$5 each in quantities of 1,000. Delivery is from stock.

Bunker-Ramo Sales Division, Component Marketing Service, 2875 South 25 Ave.. Broadview III. 60153. Phone Larry Edwards at (312) 345-4260 [347]

12-position switch

is only 1 inch in diameter

Measuring only 1 inch in diameter and 1.36 in. deep, the Monodex 12position rotary switch is intended for such consumer applications as home entertainment equipment. The unit's silver-plated brass contacts can carry 5 amperes and break 0.5 A at 28 V dc or 0.25 A at 110 V ac. Contact resistance is 3 to 15 milliohms. A molded stator helps







LOGICAL TECHNICAL SERVICES CORP.

71 West 23rd Street, New York, N.Y. 10010

(212) 741-8340 Telex #12-7698

Representative and dealer inquiries invited.

Circle 130 on reader service card

WAN YOUR OWN HOLDE Hold your own copies of signed slipcase holders. T	Electronics in specially hey'll keep your Electro	de- nics
library neat and handy—a issue by issue. Just complete the coupor He'll process your order up	n and mail to Jesse Jo	
ELECTRONICS BOXER Jesse Jones Box Corporation 2250 E. Butler St., Philadelphia, P	Pa. 19137	
Please send me: 🗋 boxes 🌰 \$ My check or money order is e		12.00; 🗌 6 boxes @ \$22
Name:		
Address:		
City:	State:	Zip:

New products

achieve high dielectric strength. Oak Switch Division, Crystal Lake, III. 60014. Ask for bulletin SP-742 or phone (800) 435-6106 for price/delivery quotations [346]

Miniature crowbars switch in less than 10 μ s

Half the size of conventional dc crowbars, series LVC-1 units require less than 10 microseconds after sensing an overvoltage to switch from an open circuit to a virtual short. Recovery is automatic when power is momentarily removed.



Series LVC-1 crowbars are available with trip voltages to 600 v dc. Prices range from \$6 to \$65 each in hundreds; delivery time is two weeks. MCG, 279 Skidmore Rd., Deer Park, N.Y. 11729. Phone Mike Coyle at (516) 586-5125 [348]

Resistor networks designed

for emitter-coupled logic

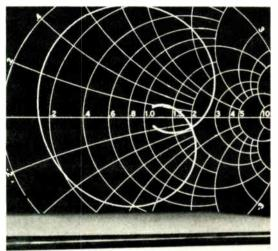
Using thick-film construction and housed in dual in-line packages, two resistor-network circuits are built for use with emitter-coupled logic. Series DP16-08 functions as a 2-volt emitter-coupled-logic terminator, and SDP16-09 provides a 5.2-V ECL pull-down. Other SDP series networks in production include pulsesquaring transistor-transistor-logic terminators and TTL-to-emittercoupled-logic translators.

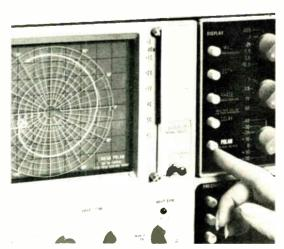
Dale Electronics Inc., Dept. 860, Box 609, Columbus, Neb. 68601. Phone (402) 371-0080 [349]

GR's Network Analyzer Costs Less and Performs Better

In the market for a high-performance network analyzer? The choice usually boils down to three instruments. All three are excellent products and the final selection typically centers around how important certain specifications are to one's applications. If *overall value* is the deciding criteria, then GR's widely used 1710 RF Network Analyzer has a definite edge. Here's why:

	GR 1710	HP 8407*	HP 8505*
Price	\$9,850	\$10,625	\$22,500
Frequency Range	0.4 to 500 MHz	0.1 to 110 MHz	0.5 to 1300 MHz
Polar Display	Yes	Yes	Yes
Group Delay	\$495 option	No Option	Yes
Dynamic Range	115 dB	80 dB	100 dB
Resolution	0.025dB	0.25 dB	0.1 dB
*Based on information contained in HP's 1976 Catalog			





Now, of course, there are many more specs to compare and GR doesn't win in all areas, but the specs cited above are among the most important...including price. Unfortunately, one important feature of the GR 1710 that doesn't show up in the specs is its convenience of operation. Nothing can be more simple than GR's pushbutton switching from displays of magnitude to phase, or to both magnitude and phase, to delay, or to polar.

To get the full story on the capabilities of the GR 1710 request a copy of "RF Network Analysis", a 12-page brochure that describes the 1710 plus all its options and accessories. We'll also include a copy of Application Note 7, which describes how simple it is to make measurements with a GR 1710 at frequencies up to 2000 MHz or even higher.

Write to GenRad, 300 Baker Avenue, Concord MA 01742 or call one of the numbers listed below:

Atlanta 404 394-5380 Boston 617 646-0550 Chicago 312 992-0800 Dallas 214 234-3357 Dayton 513 294-1500 Los Angeles 714 540-9830 New York (NY) 212 964-2722 (NJ) 201 791-8990 San Francisco 408 985-0662 Washington, DC 301 948-7071 Toronto 416 252-3395 Zurich (01) 55 24 20

GR 1710 prices start at \$9700. Order now (after you make your own comparison, of course).



Electronics/June 24, 1976

New products

Instruments

Signal source is programable

Constant-voltage, -current

supply is aimed at

computer-controlled tests


Automatic test systems often require precise sources of both constant current and constant voltage. The model DCVS-220 from North Hills Electronics meets these needs by operating in either the constant-current or constant-voltage mode. In addition, the unit is digitally programable.

Remote selection of voltage is made through 12 binary bits plus one polarity bit, and current is selectable through 16 bits. For local, manual control, the operator uses front-panel switches.

Once a voltage and current limit is set on the instrument, it selects the proper mode based on the load resistance. That is, if the load resistance is too high to provide the proper current without exceeding the voltage limit, the constant-voltage mode is selected. If the resistance is too low to provide the selected constant voltage, the instrument switches to the constantcurrent mode.

Currents from 2.5 microamperes to 300 milliamperes and voltages from 0.025 to 100 volts can be programed. Voltages may be of either polarity.

Output regulation of the unit is 25



parts per million from no load to full load and 5 ppm for input-line variations. Temperature coefficient is 15 ppm/°C over a temperature range of 15°C to 35°C.

Among applications of the current-voltage source are computercontrolled testing of semiconductors, thermistors, gyroscopes, and relays; meter calibration, and precision voltage and current settings for X-ray, welding, and electron-microscope beams.

The model DCVS-220 is priced at \$2,800. Digitally controlled separate current and voltage sources, models DCS-30 and DVS-40 respectively, are priced at \$2,400. Availability is stock to 30 days.

North Hills Electronics Inc., Glen Cove, N.Y. 11542. Phone (516) 671-5700 [351]

8-channel digital analyzer

operates up to 12 megahertz

The model 80-M digital analyzer records and displays up to eight channels of digital data on any conventional oscilloscope. Capable of operating at speeds up to 12 megahertz (20 MHz, typically), the unit



has a variable threshold for handling a wide range of logic families. Recording capacity is 1,024 bits on each of the eight channels. Special features include 15-nanosecondspike detection, provision for both internal and external clocking, and manual and automatic triggering. The analyzer, with one set of probes, sells for \$1,595. Additional probe sets cost \$45 each. The model 40-M, which handles only four channels, is priced at \$995. Delivery time is from stock to 60 days.

Digital Broadcast Systems Inc., P. O. Box 381, Madison, Ala. 35758. Phone Winton Churchill at (205) 837-2183 [354]

Test clip checks

many logic families

When troubleshooting digital circuits, often all that's needed is some way to view the activity at individual integrated-circuit pins. A lowcost instrument that permits the user to perform this function is a logic clip like Hewlett-Packard's \$105 model 548A.

The 548A is the last in HP's new kit of low-cost digital troubleshooters, which also includes a pulser, a probe, and a current tracer. As with the other testers, the 548A is multifamily; it can test transistortransistor, diode-transistor, resistortransistor, complementary-MOS, and high-threshold logic devices. Operation is automatic for all logic families employing supplies from 4 to 18 volts dc.

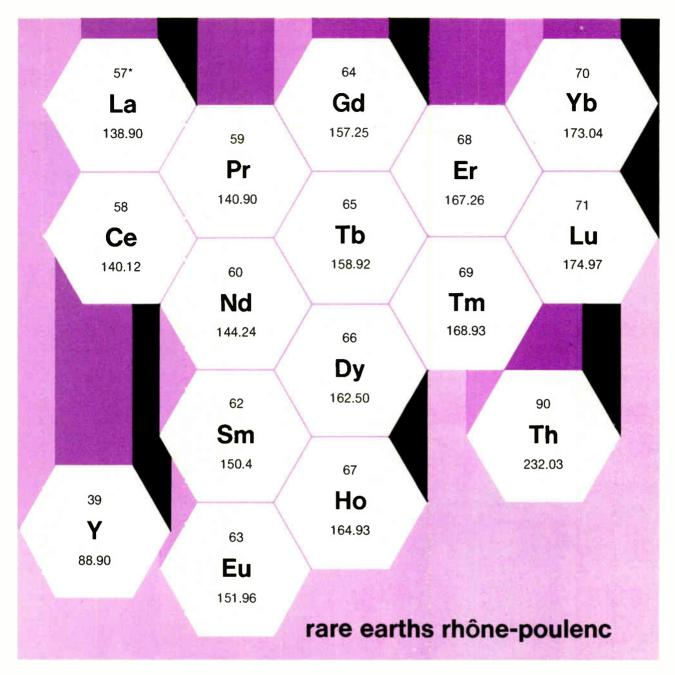
The test clip is powered from the device under test, except for 3-volt C-MOS, which requires an external supply of 4.5 v. The instrument locates the supply and ground pins automatically.

The 548A indicates a logic 1 when the input level exceeds (0.40 ± 0.06) times the supply voltage. Inputs can withstand up to 25 v dc for one minute without damage.

Inquiries Manager, Hewlett-Packard Co., 1501 Page Mill Rd., Palo Alto, Calif. 94304 [353]

30-MHz delay-line scope sells for only \$820

Supplied complete with a 160-nanosecond delay line that allows the user to view the leading edge of the triggering waveform, the model 1474 oscilloscope is a two-channel instrument with a sensitivity of 5 millivolts per centimeter and a bandwidth of 30 megahertz. Priced at only \$820, the scope features



all grades ranging from 95% to 99,9999% purity

rhodia inc. Chemicals Division, P.O. Box 125 - Monmouth Junction - NEW JERSEY. 0H852 (USA) - Telex 844.527 - Tel. 846.77.00 rhóne-poulenc (CF/PSP), 21 rue J -Goujon - F. 75360 PARIS - Cedex 08 - Tel. (1) 256.40.00 Name Address Tél. Please send me information on rare earths. CF G1.B/12 - Electronics


ARPAX Molded Case MAGNETIC CIRCUIT BREAKERS

The Airpax 209 family of molded case circuit breakers is designed for use by the original equipment manufacturer. The hydraulic/magnetic principle provides stable trip points over a wide ambient temperature range. Typical applications include: refrigeration, air conditioning, power supplies, computers, panel boards, and others.


FEATURES:

UL and CSA listed. Current ratings to 100 amperes. Voltage: 125V dc; 120/240/277/ 480/600V ac. Construction: Series, auxiliary switch, 1 through 6 poles.

Terminations: Sciderless connector, screw or stud terminals Time Delays: Instant short, medium, or long.



New products




automatic triggering, automatic selection of chopped or alternate mode of display by the time-base switch, and built-in high-pass and low-pass filters for the triggering circuitry. The unit is available from B&K-Precision distributors.

B&k-Precision, Dynascan Corp., 6460 W. Cortland Ave., Chicago, III. 60635. Phone (312) 889-8870 [355]

Autoranging portable DMM has a liquid-crystal display

The model 6000 digital multimeter is a portable battery-operated unit whose low-power liquid-crystal display allows its two 9-volt transistor batteries to last an average cf 200 hours. The autoranging 3½-digit meter measures ac and dc voltages from 200 millivolts full scale to 1 kilovolt, ac and dc current from 2 milliamperes full scale to 10 amperes, and resistance from 200 ohms full scale to 20 megohms. Zeroing and polarity detection and indica-





Behind every Rotron fan and blower... Worldwide Facilities

The world is growing smaller. More and more companies are involved in international sales and international application of their products. Many in manufacturing abroad.

Rotron is such a company. If you are too, or hope to be, you'll be glad to know that Rotron is equipped to serve you throughout the world. With fan and blower manufacturing facilities not only in the U.S.A. but in The Netherlands and Japan as well. With an international sales and distributor organization that reaches into all parts of Europe, the Middle East, the Orient, Africa, Australia, and South America.

When you deal with Rotron, you not only receive the best there is in air mover application engineering, in product quality and variety, in distributor service. You get it when and where you need it.

Why settle for less when the best costs no more?



ROTRON INC.

AM **LEGEG** COMPANY

Woodstock, N. Y. 12498 I 914 • 679-2401 I TWX 510-247-9033 Pacific Div. Burbanii. Cal 91506 213-849-7871 • Rotron B V. Bieda. Netherlands Tel 79311. Telex 844-54074

Electronics/June 24, 1976

Circle 135 on reader service card 135



New products

tion are both automatic. Housed in an impact-resistant Lexan case, the rugged instrument weighs less than two pounds. It sells for \$195.

Weston Instruments Division, 614 Frelinghuysen Ave., Newark, N.J. 07114. Phone (201) 242-2600 [356]

Hall-effect gaussmeter

resolves 0.01 gauss

A 3¹/₂-digit Hall-effect gaussmeter, the model 511, has five measurement ranges: 10, 100, 1,000, 10,000, and 100,000 gauss, full-scale. On the lowest of these, the unit can resolve 0.01 gauss. Maximum error is 0.5% of full scale plus one count. The in-



strument measures both dc fields and ac fields to 1 kilohertz. Axial, transverse, and special probes are available. An analog output, calibrated to provide 1 volt at full scale, is provided for driving an oscilloscope or chart recorder.

LDJ Electronics Inc., 1064 Naughton Ave., Troy, Mich. 48084. Phone (313) 689-3623 [357]

5-MHz pulse generator

is priced at \$125

The DM-4 pulse generator provides symmetrical and asymmetrical pulses over the frequency range from 0.5 hertz to 5 megahertz. Priced at only \$124.95, the unit has a positive output from 100 millivolts to 10 volts, and rise and fall times of

Any scope in this family gets you started in the data domain.

Pick any one of these HP scopes. With the optional Logic State Switch, and the 1607A Logic State Analyzer. you have an economical and convenient way to time-share the display between traditional time-domain measurements and the new data domain. Select the data domain and your scope's CRT displays the results of your measurements in 1's and 0's. Select time domain and you have a display of electrical waveforms. It gives you a digital test setup that lets. you perform both functional and electrical measurements with the same instrument. You'll have:

Data Domain PLUS thirdchannel trigger view in the 100 MHz 1740A. This scope lets you see the trigger signal along with the other two channels so you can make accurate timing measurements from the trigger signal to events on either or both channels and see the trigger point. Large display, 1 mV



sensitivity to 40 MHz on both channels...and it's only \$1,995* (plus \$105* for the Logic State Switch).

Data Domain PLUS Dual-Delayed Sweep, microprocessor and digital readout in the 275 MHz 1722A. Put this scope in your lab and you have a partner that takes care of dial settings and calculations. It gives you a direct digital readout of time, frequency, voltage, and percent. This plus Dual-Delayed Sweep for rapid, accurate timing

measurements. Price is \$4,750* (plus \$150* for the Logic State Switch).

Data Domain PLUS Dual-Delayed Sweep and 200 MHz in the 1712A. This low-cost high-frequency scope gives you the measurement convenience and accuracy of Dual-Delayed Sweep, and scaled voltage output for direct readout of time intervals on your DVM. And it's priced at just \$2,950* (plus \$150* for the Logic State Switch).



Sales and service from 172 offices in 65 countries 1501 Page Mill Road, Palo A to, California 94304 Data Domain PLUS 275 MHz in the 1720A. Here's real bandwidth value in a dualchannel scope. It has exceptionally stable triggering and it's priced at just \$3,500* (plus \$150* for the Logic State Switch).

Data Domain PLUS general purpose in the 200 MHz 1710B. Here's another scope with real bandwidth value. It gives 200 MHz bandwidth at \$2,900* (plus \$150* for the Logic State Switch).

Pick the scope with the Logic State Switch (option 101) that best fits your needs and your budget. Then add the 1607A (priced at \$2,750*) and you're ready to begin tackling problems in both the time and data domain. Contact your local HP field engineer for all the details.

*Domestic U.S.A. prices only

Data/Time Domain Oscilloscopes

60.2

The Shock Signal-Conditioning System with high slew rate capability!



The Dynamics Series 7601 Shock Signal-Conditioning System features a 500 kHz bandwidth with a slewing rate of 25 V/ μ s.

Designed to amplify and condition Hi "G" shock signals from **piezoelectric** or **piezoresistive** transducers without slewing (overloading) problems.

Selection of operation is by a plug-in card containing transducer sensitivity control and all signal conditioning required for each type of transducer.

Mainframe contains the system power supply, precision differential amplifier with input-output isolation and all common controls (i.e. Full Scale g switch, output level controls, etc.).

For immediate attention to your requirements contact Dave Cantrell.







less than 30 nanoseconds. Pulse width and spacing are independently adjustable from 100 ns to 1 second in seven overlapping ranges. A TTL-compatible sync pulse, which leads the main outputs by 40 ns, is also provided.

Continental Specialties Corp., 44 Kendall St., Box 1942, New Haven, Conn. 06509. Phone (203) 624-3103 [358]

Spectrum analyzers have

four-digit frequency readout

A family of three microwave spectrum analyzers from Nelson-Ross features four-digit LED frequency display, direct-reading absolutelevel calibration, 70-decibel on-scale dynamic range, and internal selfchecking of amplitude and frequency calibration. The 630 and 631 each covers the frequency range



from 10 megahertz to 40 gigahertz the former in seven overlapping bands and the latter in six such bands. The model 632 (shown) spans the range from 500 kilohertz to 2 GHz in a single band. The units can display frequency spans up to 2 GHz and, at the other extreme, have

Stop waiting for a better NOV ^{The}Mini 3 is here Distant abautust auguna anteres TITLE a a a a g o a Sadar KELEELLELLELLEL

¢

Look at the features. See if we can t enhance performance, and reduce your cost. all at the same time.

High speed 300ns micro cycle cpu. Maximum flexibility through user microprogrammable PROMs. Complete 32K words system with paper tape I.O. and multiply/divide on only two boards. Upward and downward compatible. High speed, bipolar, LSI, microprocessor from the leading bipolar manufacturer. High density, solid state MOS memory with up to 32K words on one board. Low power consumption.

And the price is right. Compare for yourself:

CONFIGURATION	NOVA 2/10	μMINI 3/09	NOVA 3/12
CPU, Chassis, P.S., Front Panel	1	1	
32K words memory		1	
Auto Program load	10	-	
PM/AR	1	100	NOVA ³ WHERE ARE YOU?
MPY/Div	1	1	NOVA ARE
Real Time Clock	100	1	WHERE YOU?
TTY Control	1	1	- 100
PTR Control	1	1	
PTP Control	1	1	
Slots used	5	2	_
List Price	\$13 <u>,</u> 800	\$9,450	

Above pricing derived from Data General April 1, 1975 price list and MMI May 15, 1976 price list. Single unit prices.

Monolithic Men

Available as boards or a complete system.

If your OEM system is tied to **NOVA**[•] software and peripherals but you need a mini with more performance and less price, stop waiting and give us a call. The Monolithic Memories µMINI 3 is here and deliverable right now.

For more information, or to arrange a hands-on demo, call TWX, write Al Trejo, or contact your local representative.

Europe

Monolithic Memories, GmbH 8000 Munich 80 Mauerkircherstr, 4 West Gerinany Phone: (089) 982601 Telex: (841) 524385

Far East

MMI Far East Ltd. Parkside-Flat Building 4-2-2 Sendagaya Shibuya-Ku Tokyo 151, Japan Phone: (3) 403-9061


* Nova is a trademark of the Data General Corporation

United States

Monolithic Memories, Inc. 1165 E. Arques Avenue Sumnyvale, CA 94086 Phone: 408/739-3535 TWX: 910-339-9229

Circle 139 on reader service card

139



If these words are important to you then you should know more about Spectracom Corporation. We specialize in **TIME and FREQUENCY**, and produce test equipment that leads the industry.

For instance, our WWVB RECEIV-ERS are the finest available. Priced from about \$700 to \$2500, they all have features and performance found only in competitive equipment costing \$5,000 to \$10,000. And some of these features, such as positive go/no-go front panel phase lock indication, are available only from Spectracom. For the first time, you can install a receiver and immediately know beyond doubt that it is working, receiving a strong enough signal, and giving correct frequency calibration and time code information! The green "go" light will be on steadily, because our receivers work well under poor signal-tonoise conditions where other won't!

Another example is our FREQUEN-CY DISTRIBUTION SYSTEM, also the finest on the market. You don't need a separate cable for each remote station. You install our system by running one coaxial cable past each remote station in turn, similar to a cable TV system. Buffered line taps at each station give you the standard frequency you need there. If you want to add a station somewhere along the line, just cut the cable and insert another line tap for the desired frequency! Up to 25 stations can be driven from one base station that costs about \$650, and the cost is even less if you buy the system built into one of our VLF Receivers!

Our FREQUENCY STANDARDS can also be furnished with the Distribution Amplifier built in. We also have a Frequency Standard that is furnished as part of a WWVB Receiver, tracked continuously against the NBS standard frequency.

So you see, we have good reasons to be proud of our products. And the people who buy them and use them are proud of them too. For the highest quality and performance you can buy in Time and Frequency test equipment, or for special communications test equipment, call your Spectracom sales engineer.



SPECTRACOM CORP. 87 WEDGEWOOD DR PENFIELD, NY 14526 Phone 716-381-4827

New products

phase-locked circuits that provide narrow-band analysis with a resolution to 300 kHz. Pricing is \$7,750 for the 630, \$7,100 for the 631, and \$5,975 for the 632. Delivery time for all three is 15 weeks.

Nelson-Ross Electronics, 5 Delaware Dr., Lake Success, N. Y. 11040. Phone (516) 328-1100 [359]

3½-digit panel meter

sells for \$69

Priced at only \$69 in unit quantities, the DM-350D1 is a unipolar 3¹/₂digit panel meter that pulls only 1.5 watts from a 5-volt supply. Other members of the DM-350 family include bipolar and ac-powered versions, the most expensive of which. the DM-350A2, is both ac-powered and bipolar and sells for \$89 in unit quantities. All four members of the family use 0.43-inch red LED displays, have a sampling rate of two samples per second regardless of signal level, and have a maximum uncertainty of 2 counts. Bias current is typically 45 nanoamperes, 500 nA maximum. Polarity indication for the bipolar models is automatic, and temperature drift does not exceed 10 millivolts over the operating range from 0 C to 50 C.

Datel Systems Inc., 1020 Turnpike St., Canton, Mass. 02021. Phone (617) 828-8000 [360]

TOPICS

Instruments

Tele-Dynamics, Fort Washington, Pa., has announced that all 30 models of its HR series of modular dc supplies have been given component recognition by Underwriters Laboratories.

Bird Electronics Corp., Cleveland, Ohio, has announced price reductions on three of its Thruline directional rf wattmeters. The model 4314 has been reduced from \$475 to \$395, the battery-powered 4311 from \$450 to \$395, and the rack-mounted 4511 from \$495 to \$395.



No. 228 KARIYADO NAKAHARA-KU, KAWASAKI CITY KANAGAWA PREF-211 JAPAN TELEX: J22890 CABLE: TLX-J22890 YUTACO

Circle 178 on reader service card

Go SDVM* *Systron-Donner "smart" DVM

111

Meet Model 7115, the industry's first **microprocessor**based digital multimeter. It does what no conventional DVM could hope to do:

Automatic zero/self calibration. Using its computing power and built-in memory, Model 7115 continually calibrates itself against drift and component aging. Similarly,

it detects and corrects for zero drift and offset error. Result: accurate readings all the time! **Self-diagnosis.** Microprocessor power again. Out-of-limit conditions or failures are signalled

OFL 7115

on the front panel; internal LED's direct the operator to their location inside. **High-speed autoranging.** A rapid new S-D autoranging technique finds the

correct range, goes there immediately and reads. It's not only a big improvement for bench use, but systems users can now use autoranging.

Command performances. An optional keyboard for programming the Model 7115 allows it to linearize and normalize, run comparison programs for checking out-oftolerance conditions, multiply by a constant, average readings...and much more.

These features, too. Up to 100 readings/sec. • DC accuracy of $\pm 0.002\%$ rdg. • Parallel programming or ASCII option • True RMS AC volts option • High accuracy resistance measuring option.

Get the full story on the first SDVM from Scientific Devices, or contact us at 10 Systron Drive, Concord, California 94518. Phone (415) 676-5000. Overseas, contact Systron-Donner in Munich; Leamington Spa, U.K.; Paris (Le Port Marly); Melbourne.



*1 1 7.002 ***

17 days from now this trace will look the same as it does today. Now that's storage!

The Gould OS-4000 Digital Storage Oscilloscope . . .


will store any signal up to 450 kHz for as long as you need, while providing the performance of a conventional 10 MHz scope as well. The OS-4000 opens the door for entirely new viewing possibilities involving low frequency measurements. It is ideal for displaying and recording transient waveforms for medical, electrical, vibration, dynamic testing and pulse testing applications. The digital storage capability provides a non-flickering, full trace at low frequencies and a unique "Dot Joining" technique. The OS-4000 will allow you to

The OS-4000 will allow you to simultaneously view stored and real time signals. These may even be superimposed to reveal small changes.

The OS-4000 also allows you to examine a single event trace prior to, as well as after, a trigger point; and it's stored indefinitely as long as power is supplied to the unit. If you'd like a hard copy of a stored trace, you can record it in either analog or digital form on your recorder by using the Gould 4001 Output Unit.

Find out how the unique Gould OS-4000 Digital Storage Oscilloscope and the companion 4001 Output Unit can make your work more efficient and easier. Call your nearest Gould Sales Engineer for details. Or write Gould Inc., Instrument Systems Division, 3631 Perkins Avenue, Cleveland, Ohio 44114.





New products

Subassemblies

Rms-dc module spans 8 MHz

Converter, suited for DVMs, offers accuracy within 0.5% in 5-volt operation

Manufacturers of digital voltmeters, of noise sources, and of in-house test equipment for calibration will be among those interested in a wideband true-rms-to-dc converter from Analog Devices Inc. The model 442 extends the capability of models 440 and 441, introduced earlier by the company's Modular Instrument division.

Fred Pouliot, marketing manager for analog modules in the division, says the model 440 "has had a good portion of the rms-to-dc-converter market," but the 442 tops it in bandwidth, a feature that DVM makers, in particular, are looking for. The 442 offers 8-megahertz bandwidth accurate to within $\pm 0.5\%$ for crest factors up to 10. A crest factor is a measurement of the shape of a waveform; it equals the peak value divided by the true rms value of the waveform.

Further, the 442 holds error down to ± 2 millivolts $\pm 0.15\%$ of reading

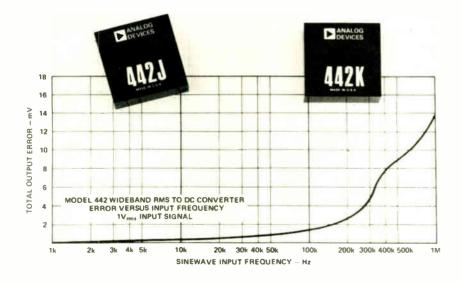
over a wide input signal range, 0 to 2 v rms, without external adjustment. The package measures $1\frac{1}{2}$ by $1\frac{1}{2}$ by 0.4 inches, and the price starts at \$95 for one to nine.

Pouliot notes that it's not too difficult to deliver good accuracy in an rms-to-dc converter operating at 1 v, "but users need it to operate at 5 v, and with a 10-millivolt input, they want it to respond at 500 kilohertz. They also want that accuracy to 0.5% at 5 v—and that's where this product shines. essentially offering three decades of performance (e.g., 5 mV to 5 v. 7 mV to 7 v) with that accuracy."

Two correction circuits yield the accuracy. One of them results in better crest-factor performance (reading error increases by only 0.5% for crest factors up to 10), and the other provides higher frequency response for various input signal levels down to that low-level 10 mv.

Essentially, the 442 improves on Analog Devices' own model 440 by a factor of 10 in accuracy and has increased the bandwidth by two orders of magnitude, Pouliot says. Accuracy is virtually independent of the shape of the input waveform because the model 442 converter responds to the total effective dc heating value of the ac and dc components of the input.

The unit is available from stock in three drift selections, each of which is specified from 0 to 75°C: the 442L






Get \pm 1% gain, \pm 1% frequency and \pm 2° phase accuracy. 24 dB/octave. From .01 Hz to 1 MHz. With tenth decade step switch positions for repeatability. Available as shown or dual low-pass. For information on electronic filters, AC instrumentation amplifiers, dynamic strain gage amplifiers, and auto-gain* amplifiers, contact: Ithaco, Box 818-MD3, Ithaca, N.Y. 14850.607/272-7640.



add **PRINTINA**to your equipment



PRINTINA OEM-S is a complete alphanumeric printer for **\$ 159** in 100 unit quantity fob Italy.

- About the size of a postcard.
- Power supply 5 VDC, 400 MA.
- 64 characters. up to 32 columns.
- Bit parallel column serial ASCII or BCD input code.

Other models are available.

For more information write:

Yiale Buffoli, 32 I - 20095 Cusano Milanino Italy

New products

with $\pm 35 \text{ mv/}^{\circ}\text{C} \pm 0.01\%$ of reading/°C maximum drift, priced at \$145 for one to nine; model 442K with $\pm 50 \text{ mv/}^{\circ}\text{C} \pm 0.01\%$ of reading/ C maximum drift, priced at \$120; and the model 442J with maximum drift of $\pm 100 \text{ mv/}^{\circ}\text{C} \pm 0.01\%$ of reading/°C, priced at \$95. Substantial OEM discounts are available, the company says.


Analog Devices Inc., P.O. Box 280, Route One Industrial Park, Norwood, Mass. 02062. Call Lowell Wickersham at (617) 329-4700 [381]

Isolation amplifiers

are optically coupled

Although widely used in digital circuits, optical couplers have been regarded as too nonlinear and unstable for use in precision analog applications. Burr-Brown has overcome these problems in its model 3650 and 3652 isolation amplifiers with a technique that combines a LED emitter with a matched pair of photodiodes. One of the two diodes provides the optical coupling and isolation while the second provides negative feedback to the input circuit. This not only greatly reduces gain nonlinearity, it also compensates for light-output degradation caused by LED aging. Other design features of the isolation amplifiers are laser-trimmed thick-film hybrid circuitry, special insulation materials, and a low-leakage ceramic substrate, as well as thick-film glass passivation.

The resulting amplifiers have a continuous isolation-voltage rating of 1,500 v although each unit is 100% tested at 4,000 v. Isolation-mode dc rejection is 120 decibels, and isolation resistance and capaci-





ORDER FROM STOCK at **97 C** per digit, any of the following multi-digit readouts having 2 to 5 digits: 1/2" high with 9-segments 0.6" high with 9-segments (minimum order--\$10.) TLR T.L. ROBINSON CO.. INC.

P.O. BOX O. EAST AURORA, N.Y. 14052 TEL. (716) 652-2111 TELEX: 91566

Circle 180 on reader service card

New products

tance are 10^{12} ohms and 3 picofarads, respectively. Leakage current is less than 500 nanoamperes at a voltage of 240 v rms and a line frequency of 60 hertz. Two levels of linearity are offered. The H-grade devices have a maximum nonlinearity of 0.3% while the J-grade units are rated at 0.1%.

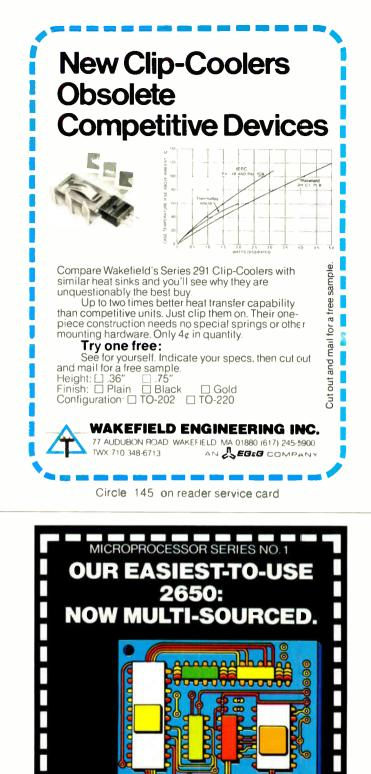
The 3650 has a transconductance transfer function of 1 volt per microampere. A pair of gain-setting resistors added to the input will convert the unit to a voltage-in/voltageout device. The 3652 consists of the isolation stage of the 3650 plus two FET-input buffer-amplifier stages. This provides a three-wire input with an input impedance of 1011 ohms and a common-mode rejection ratio of 80 dB at 60 Hz with a 5-kilohm source-resistance imbalance. Both devices are housed in compact ceramic dual in-line packages that measures 1.75 inches by 1.15 in. by 0.22 in. In lots of 100 pieces, prices on the 3650 start at \$26.50, while those on the 3652 start at \$35.50.

Burr-Brown, P. O. Box 11400, Tucson, Ariz. 85734. Phone Dennis Haynes at (602) 294-1431 [383]

Photosensitive ICs are

housed in transparent DIPs

A family of optoelectronic integrated circuits consists of various combinations of integrated circuits and photodetectors housed in single dual in-line packages molded out of an optically clear epoxy material. The eight-pin DIPs make it easy to employ optical filtering to tailor the response of the various devices to specific wavelengths. An example of a device in the "Seeing-IC" family is the MCC-401-a photo-switch/ optical detection device which includes a photodetector, an amplifier, a voltage-operated trigger, and a voltage reference. It is used in applications where illumination must be converted into a linear electrical signal. Other devices in the family are intended for exposure and aperture control systems, smoke detec-



Title

M.S.

.

Or call (408) 739-7700. Ext. 2982/3. Please rush me my FREE 2650 Short Form Catalog.

811 E. ARQUES, SUNNYVALE, CA. 54086

Name

Tel

All the 2650's

Philips, too.

you need, in stock at

Signetics, authorized distributors, Advanced Memory

Systems (AMS) and

Plessey makes 2 million capacitors every day

Plessey is one of the world's biggest manufacturers of fixed capacitors and specialises in film-foil and metallized film capacitors: polypropylene, polycarbonate, polystyrene, polyester. From 100pF to 10µF. Worldwide demand is met at a rate of 2 million a day from our main plants in Scotland, Italy, Germany and the USA. Technical data on request.




Plessey Capacitors International Headquarters Bathgate, West Lothian, Scotland EEL48 2R1 Telephone: Bathgate (0506) 53511 Telex 72433

Plessey Capacitors 5334 Sterling Center Drive Westlake Village, California 91361 USA Telephone 213-889-4120 Telex 910-494-4779 **World Radio History** Plessey Condensatori SpA 40037 Sasso Marcom (Bologna) Via S Lorenzo 1-7 Italy Telephone 84 12 57-8 Telex \$1324 Gircle 116 on reader service card

Plessey Kondensatoren 89 to Landsberg ant Lech Rudolf Diesel Straße Germany

W ola P026

New products



tion, headlight dimming, and other industrial and commercial applications. Pricing on the various devices currently runs from \$2.75 to \$4.95 each in thousands down to \$1.50 each in lots of 100,000.

Micro Components Corp., 99 Bald Hill Rd.. Cranston, R. I. 02920. Phone (401) 463-6000 [384]

Plug-in power supply

delivers 500 mA at 24 V dc

A compact power supply that plugs directly into any convenient wall outlet delivers 500 milliamperes at 24 volts. (Another version puts out 250 mA at 48 v.) Believed to be the most powerful wall-mounted, plugin supply ever to get UL approval, the PowerPak is regulated to within 1% for line-voltage variations of 10%. Overall dimensions of the supply are 5 inches high by 2.5 in. wide by 2.2 in. deep. Cases for the PowerPak have an integral eyelet for at-



33% more power to the people. Power/Mate presents Econo/Mate II.

The open frame power supply.

Prices start at \$19.95

Now Power/Mate brings you 33% more power in the same package size with the second generation of our Econo/Mate series.

The size is the same, the basic components are the same for easy interchangability. But that's where the similarity ends. Econo/Mate II adds features like

Econo/Mate II adds features like dual AC primary and a plug-in IC regulator for improved regulation

And Econo/Mate II is tough. Computer design, quality control, and Power/Mate's experience helps insure 100,000 hr. MTBF even at this higher power output.

higher power output. But for all its features, Econo/Mate II is still, most of all, economical.

We wouldn't call it Econo/Mate if it wasn't.

Econo/Mate II is in stock, ready for delivery. Send for our free brochure.

World's largest manufacturer of quality power supplies

PIMIC

514 South River Street/Hackensack, N.J. 07601/Phone (201) 343-6294 TWX 710-990-5023

Circle 182 on reader service card



If you spend more than 20 minutes picking a P.C. connector

It's your guide to the broadest line of printed circuit connectors made by any single manufacturer. We have just about everything and in more combinations and more depth than anyone – more types of contact terminations, insulator materials, mounting styles, contact designs, types of plating.

Send for our catalog. Browse through it and you'll discover that picking out the right printed circuit connector for your job is as simple as it should be.

Quick delivery.

And you can get your hands on our connectors, too – in a hurry if need be. We keep a large inventory; so do our distributors.

Our "Whatever-you-need-we've-got" department.

As you can guess, we have a lot of tooling filed away. Our production engineers have a unique talent at taking an existing bit of tooling, fiddling with it, and turning out a "custom" connector that's exactly what you need. Your extra cost is only a modest set-up charge...a long way from a full retooling cost. Use the coupon.

	and the second s	
	Your latest printed circuit connector cat and your nearest rep. I want to talk to particular problem I have.	
	TELEPHONE:	[
ADDRESS	STATE	ZIP:
ADDRESS·		
	STATE	ZIP:



New products

tachment to the wall outlet. Ault Inc., 1600H Freeway Blvd., Minneapolis, Minn. 55430. Phone (612) 560-9300 [385]

Five-output power supply

has high efficiency


A 375-watt switching power supply which is up to 80% efficient, puts out five regulated voltages. The principal output is 5 volts at up to 75 amperes. The remaining four outputs can be selected from among the following six: 2 V at 5 A, 5 V at 5 A, 12 v at 3 A, 15 v at 3 A, 18 v at 3 A, and 24 v at 2 A. The model MM-250 has a maximum peak-to-peak ripple and noise specification of 1% or 50 millivolts, line regulation to within 0.4%, and load regulation to within 0.4%. Response time is 200 microseconds to within 1% for a 25% load change. The price is \$595.

LH Research Inc., 1821 Langley Ave., Irvine, Calif. 92714. Phone (714) 546-5279 [386]


TOPICS

Subassemblies

Kepco Inc., Flushing, N.Y., is offering its first switching-mode dc power supplies. Made in Japan by TDK, the switchers are available in 15 models with three power ratings: 50, 100, and 150 watts Electronic Devices Inc., Yonkers, N.Y., has announced a new rating in their small, round Minibridge guickdisconnect rectifier designs. The model PKF is rated at 12 amperes and is offered with voltage ratings from 50 to 1,000 volts. Deltron Inc., North Wales, Pa., has received approval per UL 478 for the 40 models of its Q series of open-frame power supplies. . . Preston Scientific Inc., Anaheim, Calif., has introduced a new series of optional controls and outputs that interface with data-acquisition systems and automated instrumentation. The options are for the company's 8300 XWBRC instrumentation amplifiers.



Circle 183 on reader service card



Data handling

Cartridge holds 10 megabytes

Microdata technique permits recording density of 6,400 bits/inch on 3M-type unit

By doubling recording density to 6,400 bits per inch, Microdata Corp. can pack more than 10 megabytes of data into a single 3M-type data cartridge.

The new cartridge-tape drive,



called Lodestar, is intended for use by original-equipment manufacturers in minicomputer and microcomputer systems and also as a potential replacement for reel-to-reel drives and floppy disks.

The drive's recording techniquemodified frequency modulation-is similar to that used on IBM's 3330type magnetic-disk drives and results in a flux-change density of 3,200 changes per inch, half the bit density. According to William Zeissner, head of the development project at Microdata, one major problem was in designing the decoding circuitry to work with tape speed variations as wide as $\pm 25\%$.

Data is recorded on the 300-foot, ¹/₄-inch-wide tape in four serial tracks at 30 inches per second, for a transfer rate of 192,000 bits per second. In the search mode, the tape moves at 90 in./s.

Any 3M-type cartridge may be used in the drive, Zeissner says, but at the higher density, use of standard tape could result in errors attributable to the tape itself. To ensure error-free operation, Microdata says, it will offer cartridges that are certified to be error-free at the higher density. Data error rate of the drive is less than 1 bit in 10⁸.

Overall, a single-cartridge drive measures 4.25 by 6.96 by 10 inches. When mounted in a rack, single and dual-cartridge units take up only 5.25 in. of rack space. Up to four drives may be mounted in a rack space of 7.25 in.

Lodestar offers an industry-standard interface and is available with a formatter that is plug- and software-compatible with existing controllers designed for reel-to-reel transports. "This will not only simplify integration of the drive into the user's system, but will allow him to evaluate and prove the unit's reliability on his own system without unnecessary expense," says Bud Bleininger, Microdata vice president for peripherals.

Prices for the cartridge tape drive start at \$1,000 each in quantities of 100.

Microdata Corp., 17481 Red Hill Ave., Irvine, Calif. 92713. Phone (714) 540-6730 [361]

Optical character reader

uses simple scan technique

Optical character recognition machines usually carry big price tags because they're computer-controlled and have sophisticated laser-scanning systems. Context Corp. has



taken the same simple scanning technique incorporated in its model 101 bar-code reader [*Electronics*, Oct. 2, 1975, p. 129] and applied it to a machine that reads OCR font B at a price that reflects the machine's simplicity. Context Corp. was formerly known as Taplin Business Machines Inc.

The model 201 is aimed at original equipment manufacturers and will sell for \$14,900, but Context president Gordon Baty stresses that "deep OEM discounts are possible, comparable to those of disk drives, because our customers are systems builders." He foresees the model 201 character reader becoming a computer peripheral in small wordprocessing and business data-processing systems, as well as small printing or editorial text-preparation shops.

The unit, which reads up to 400 characters per second, has an inexpensive light bulb and photodiode array as its light source and sensor, respectively, instead of a much more costly laser light source and vidicon sensor. Nor is there a positioning servo for paper acceleration or direction changes; the paper moves at a constant speed below a spinning drum containing the light source, mirrors and sensor array.

An automatic stack feeder accommodating 50 pages is standard, permitting unattended operation. A hard-wired processor is employed for the recognition function, instead of a more expensive minicomputer. This processor uses a combination of matrix-matching and featureanalysis techniques.

Context Corp., 4 Ray Ave., Burlington, Mass 01803. Phone (617) 273-2222 [362]

Infotek offers floppy disk for HP 9830A calculator

Production of add-on or replacement subsystems for the widely used Hewlett-Packard 9830A scientific calculator is becoming big business for a small California firm, Infotek Systems. Its latest offering is a floppy disk that would replace the







and the best step

New Performance Engineered

New Half Rack Sweep Generators featuring a range of 1 to 1500 MHz in just TWO bands:

Band 1 — 1 to 900 MHz sweep width

Band 2 — 800 to 1500 MHz with 700 MHz sweep width

New Spectrum Analyzer (9040) with a dynamic range of 72 dB, phase lock, 1 KHz resolution, frequency and level calibration, and manual / automatic filter control.

Attenuators — in-line and rotary attenuators for the lowest VSWR and insertion loss — operating up to 4000 MHz in 50, 75, and 90 ohms.



Elemetrics Corp. 1E Pinebrook, N.J. 07058





Who's the performance winner in 16k and 32k memory systems?

Check the specs.

Fabri-Tek has packed more speed and total performance into single-board 16K and 32K memory systems than anybody else in the business. Compare our 696 and 698 systems against the competition, and you'll see what we mean. We'll not only beat them in specifications – we're the only company that offers you total upward compatibility to 32K. At competitive prices, too. It's what you'd expect from a company with years of leadership in the memory business. Go with the winner – call us today for the best in both off-the-shelf and custom memory systems.

				_	_			
FABRI- TEK		ЕММ		DATA PRODUCTS		DATARAM		
MODEL	696	698	Micro 3000 D_D,	Micro 3000 Q.D.	Store 1680		DR-103	DR-103
MEMORY SIZE	16K	32K	16K	32K	16K	32K	16K	32K
CYCLE TIME	650	650	650	850	650		650	750
ACCESS TIME	250	250	270	300	280		265	300
PHYSICAL SIZE	11.75x15.4 x1.0	11.75x15.4 x1.0	11.75x15.4 x1_0	11.75x15.4 x1_0	11.75x15.4 x1_0		11.5x13.7 x1.0	11.5x13.7 x1_0
COMPATIBILITY 16K TO 32K	YE	S	N	0	NO		N	0



5901 South County Road 18 • Minneapolis, MN 55436 • (612) 935-8811

SALES OFFICES: Boston (617) 969-5077 Tom Fitzgerald Chicago (312) 437-4116 Bruce Richardson Dallas (214) 661-3155 Al Yarneli Hawthorne, Calif. (213) 973-0484 Wally Harrison Don deVries

San Jose, Calif.
 (408) 246-8391
 John French

Minneapolis (612) 935-8811 Jack Graham

New products



9830A's data-storage cassette. Earlier, Infotek developed a semiconductor-memory system that expanded the calculator's storage capacity.

"The most important thing about the F-30 floppy disk is that it emulates the 9830A cassette system, so that no changes in existing software are required," says Stanley Kurzet, director of marketing at Infotek. The floppy disk (middle section in photo) stores 305,000 bytes, which he says is equivalent to the capacity of seven HP cassettes. According to Kurzet, the floppy disk's inherent filing speed is 50 times faster than that of the cassette drive. For transferring data into or from the scientific calculator, he adds, the speed improvement is approximately 3¹/₂ times that of the current HP mass memory system-five seconds compared with 18 seconds to store a 10,000-word array.

The Infotek F-30 uses the Signetics model 2650 8-bit microprocessor for control and the Pertec Corp. model 500 disk drive. The floppy disk is 4 inches high and fits between the calculator and printer, or it can be used at a remote location.

Price is \$3,895 and delivery time is 10 weeks.

Infotek Systems Inc., 733 E. Edna PI., Covina, Calif. 91723. Phone (213) 966-7431 [363]

Video RAM provides CRT display of 512 characters

A video random-access memory that acts an interface between a mi-



And here's what we built into our new 15122.

- solid state circuitry
- short and open circuit protection
- frequency stability ±.001 %
- external pulse or AM modulation
- internal square wave modulation
- Iow tube cost/operating hour
- qualified to MIL-STD-461 and 810


You have now ended your search for a stable, reliable 65 watt oscillator. Just call or write for detailed engineering data. Or ask for a demonstration.

MCL, INC., 10 North Beach Avenue, LaGrange, Illinois 60525. (312) 354-4350

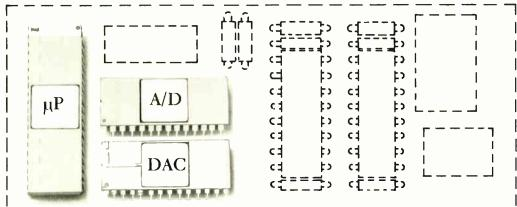
It has six different plug-in heads Freq. (MHz) Pwr Model (MIN) 6047 10 - 5065 6048 50-200 65 6049 200-500 65 400-1000 6050 65 6051 1000-2000 40 6052 2000-2500 35




Circle 185 on reader service card



A lot of microprocessor users wish their analog interface problems would go away.



We made them disappear.



With our monolithic CMOS converters.

10- and 13-bit A/D converters with tri-state output logic that gets you directly onto the microprocessor data bus. And our 10-bit D/A converter with doublebuffered inputs direct from the microprocessor. And each communicates in two bytes: the 8 LSB's, and the remaining MSB's.

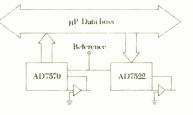
Our AD7550, industry's newest and most accurate monolithic CMÓS A/D converter, uses a patented (Analog Devices U.S. Patent No. 3872466) "quad slope" conversion technique to provide 13-bit accuracy, I ppm/°C offset and gain drifts, and has its own amplifier, comparator, clock and digital logic.

Our AD7570 is a monolithic CMOS 10-bit successive approximation A/D converter with ratiometric operation and only 20mW of dissipation. Parallel and serial outputs with $20\mu s$ conversion time provide excellent application flexibility.

Our AD7522 is a monolithic CMOS multiplying, 10-bit DAC. It's the only such device available with double buffered inputs that can be loaded in parallel or serial mode. Low dissipation, very low feedthrough and drifts of only 1 ppm/°C complement the interface handshaking routine for maximum flexibility and optimum performance.

These I/O peripherals, the AD7550, AD7570 Circle 154 on reader service card and AD7522 data converters are your only real solutions for interfacing a microprocessor to the analog world.

And these are just three of a complete line of more than 20 IC converters that make a lot of your conversion problems disappear. For more information, write Analog Devices, the real company in precision measurement and control.



DANALOG DEVICES The real IC Converter company.

Analog Devices, Inc., Norwood, Massachusetts 02062 East Coast: (617) 329-4700, Midwest: (312) 894-3300, West Coast: (213) 595-1783, Texas: (214) 231-5094. Belgium: 03 38 27 07, Denmark: 97 95 99, England: 01/94 10 46 6, France: 686-77 60, Germany: 089/53 03 19, Japan: 03/26 36 82 6, Netherlands: 076-122555 and representatives around the world.

New products



crocomputer and a cathode-raytube alphanumeric display is organized as 512 8-bit words. On the input side, the device-designated the MTX-1632-is directly connected to bus-organized systems and looks like a 512-by-8 RAM. The output is a video signal that directly drives a television monitor to provide a 16by-32 field of 512 ASCII characters. The video RAM offers a flicker-free display and requires only a single 5volt power supply. It can drive up to 25 TV monitors and offers character blink and an access time of less than 650 nanoseconds.

Matrox Electronic Systems, P.O. Box 56, Ahuntsic Stn., Montreal, Que., Canada H3L 3N5. Phone Lorne Trottier at (514) 481-6838 [364]

Adapter permits DEC users

to convert to LSI-11

Without redesigning controllers already in use on the Digital Equipment Corp. PDP-11 line, users can now convert to the LSI-11 and the PDP-11/03 by means of an adapter. The unit, developed by Able Computer Technology, is called the model 10001 Univerter. It is offered as an option that converts the LSI-II bus to a Unibus structure and permits full bidirectional communication between the two. A pseudostatus register returns control to the user over all four Unibus interrupt levels, and an extended memory map provides a virtual-memory scheme that extends addressing to 512,000 words. The Univerter offers significant speed advantages when both memory and direct-memoryaccess devices are placed on the Unibus side of the adapter. The

HyComp. We ARE for real!

- Our Thin Film Networks are for real,
- Our Precision is for real,
- Our Quality is for real,
- Our Delivery is for real.


The original designer of thin film ladder networks for IC quad switches supply the following entirely equivalent series

HC	130	AD	850
HC	130A	AD	851
HC	210	AD	855

These and others - in quantity and on time. Send for our free resistor network catalog.



Circle 186 on reader service card



CLOSES ITS HISTORIC HARRISON, NEW JERSEY, PLANT **415 SOUTH FIFTH STREET** (Adjacent to Newark; 10 miles west of New York City)

To prepare for redevelopment of real estate, we have been authorized to dispose of

Following is a partial list of Machinery & Equipment now on sale at the plant

SEALING & EXHAUST MACHINES (37) RCA 16-Head Sealing and Exhaust Machines with Induction Furnaces, Vacuum Pumps, Rectifiers, RF Generators, Filament Lighting and Control Panels, Motor Drives and Electrics. These Machines Are Interchangeable to Produce Many Types of Miniature or Power Tubes.

- TUBE TESTING EQUIPMENT RCA Computerized Conveyor Type Tube X-Ray Testing Machine, Com-plete with Drives, Controls, Electrics and Digital Readout Consoles. (4) RCA Automatic Conveyor Type Tube Testing Machines. Tests Gm, Shorts, Gas, Plate Current, Emission, and Opens. Complete with Electronic Detecting Equipment. Machines Designed to test 2100 Tubes Per Hour. (140) RCA Semi Universal Twin Triode Tube Test Consoles. Tests for Shorts, Gas, and Plate Current. Complete with Instrumentation and Controls. TUBE AGING EQUIPMENT

- Shorts, Gas, and Plate Current. Complete with Instrumentation and Controls. TUBE AGING EQUIPMENT
 (2) RCA Fully Automatic Rotary Tube Aging Machines, Capacity 1120 Tubes Per Hour at an 18 Minute Aging Cycle. Machines Complete with Control Consoles, Motor Drives and Electrics.
 Approx. 250 Tube Aging Racks, Complete with Timers and Controls. Equipped for Interchangeable Socket Sizes. Racks are equipped with Either Right or Left Hand Controls.
 (18) Power Equipment Co. Rectifiers Voltage In 220/60, Voltage Out 50-150V DC @ 40 Amps.
 (50) Asst. Test Consoles and Stations.

- (30) Asst. Test Consoles and Stations. FURNACES (2) Hydrogen Furnaces, Conveyor Type, Complete with Transformers, Electrics, Instrumentation, Drives and Controls. Electric Furnace Co. Conveyorized Brazing Furnace, 75 KW 220 Volts with Blowers, Pumps, Controls and Electrics.

(4) Vaughn Ring Blox 16 Die Cold Wire Drawing Machines, Type GF2, with Motor Drives and Adjustable Speed Controls.
(3) Multi Wire Fine Wire Cold Drawing Machines.
(4) Meteor Type ME301 Wire Spooling Machines with AC Motor Drives and Controls.
(2) Barth Claveland Wire Controls

(2) Barth Cleveland Wire Coil Winders w/AC Motor Drives & Controls
 (11) Asst. Double and Single Helical Coil Winding Machines.
 (2) Balloffet Die Polishing Machines with Controls and Electrics.

FINE WIRE ANNEALING/DRAWING EQUIPT. (100) Bench Model Hot Fine Wire Drawing Units, with Controls and

Electrics (20) Hydrogen Fine Wire Annealing Units with Electrics and Spooling

- Device (8) Hoskins Bench Model Electric Fine Wire Annealing Furnaces with Controls.
- (8) Fine Wire Coating Machines with Hydrogen Furnaces, Automatic Spooling Equipment, Drives and Controls.
- WIRE TESTING EQUIPMENT

Instron Tensile Testing Machine, Model 1130, with Digital Readout

- (2) Instron Universal Floor Model Testing Machines, Model TTC, with Chart Recorders.
 (2) Another Model Testing Model TM, with Console Instron Table Model Tensile Testers, Model TM, with Console
- Recorders Sale Under Supervision of

Plant Phone:

(201) 482-1132

- GRID EQUIPMENT (28) RCA Automatic Grid Winding Machines with Automatic Traying, Motor Drives and Controls. (17) Sylvania Automatic Grid Winding Machines with Automatic Traying, Motor Drives and Controls. (84) RCA Universal Semi Automatic Grid Lathes with AC Motor Drives and Controls
- (84) RCA Universal Seria Automatic Grid Lattics Internet Internet Controls.
 (10) RCA Automatic Frame Grid Machines w/Motor Drives & Controls.
 (13) RCA Automatic Grid Welding Machines with Feeders, Variable Speed Motor Drives and Controls.

TUBE EQUIPMENT (2) RCA Tube Glass Cutting and Anode Sealing Machine Production Lines with Automatic Feed and Discharge, Complete with Drives, Controls and Electrics.

- (6) 48-Head Bulb Cutting Tubulating Machines with Auto Hopper Feeders, Discharge Conveyors, Motor Drives and Controls.
 (17) Rotary 24-Head Glass Stem Machines with Hopper Feeds, Motor Drives and Controls.
 (100) RCA Automatic Stem Trimming and Forming Machines with
- (a) Motor Drives and Controls.
 (8) Rotary Multi Head Stem Trimming & Forming Machines with Drives and Controls.

- Metal Tube Exhaust Machines, 16 Head Capacity, with Vacuum Pumps, Motor Drives and Controls.
 (8) Rotary Flat Press Stem Machines with Motor Drives and Controls.
 (3) Tube Bulb Punch Out Machines with AC Motor Drives & Controls.
 (12) Automatic Spade Winding Machines with Poly Auto Pac Units, Motor Drives and Controls.
- (12) Asst. Spade Winding Machines with AC Motor Drives & Controls.
 (4) RCA 42 Tube Capacity Tube Spot Knockers, for High Voltage Tubes, Complete with Power Supplies and Electrics.
 (2) Rotary Tube Cementing Base Machines w/Motor Drives & Controls.
 (8) Rotary Tube Base Soldering Machines with Index Tables, Motor Drives and Controls.
 (2) Controls.

) Cathode Semi Automatic Coating Machines, Conveyor Type, with Spray Heads, Pressure Spray Tanks, and Related Equipment. (3)

TWEEZER TYPE WELDERS (300) Bench Model Tweezer Type Production Welders with Power Supplies, and Electrics: Taylor Windfield, Westinghouse and RCA.

TUBE SEAL WELDERS (3) National Tube Seal Welders: (1) 400 KVA, (2) 75 KVA, with Rotary Indexing Tables, Welding Controls and Electrics.

MISC. EQUIPMENT Drever Oxide Strip Carbonizing System (8" Strips) with 4-Station Spooler, Transformers and Electrics. De Vilbiss Automatic Conveyorized Tube Spraying Line with Bake Oven, Soray Equipt. & Exhaust. Precious Metal Plating Lines with Related Equipt. and Machinery.

DEGREASERS


Blakeslee Continuous Conveyor Type Solvent Vapor Degreaser, Model THLLUL, with Pumps, 12 x 21 x 7 Conveyor Baskets, Drives and Controls. S/N 17866.

(10) Asst. Type Degreasing Tanks w/Related Equipt. & Accessories TUNGSTEN WIRE DEPARTMENT

Machinery and Equipment to Manufacture Tungsten Wire – Includes 600 Ton Hydraulic Powdered Metal Press, Complete Tungsten Slug Treating System, Annealing Furnaces, Wire Drawing and Swaging Machines, Wire Drawing Tables, and Miscellaneous Support Equipt.



New products



faster "handshake" allows the bus to be released quickly and frees the processor or other devices to make effective use of an increased bandwidth over the basic LSI-11 bus. As a result, low-cost, low-speed controllers can be used without taking speed away from devices that need it. The Univerter is a standard quad-width board that can be installed into an LSI-11 card cage or into the PDP-11/03. It is available from stock at prices as low as \$480 when bought in quantity.

Able Computer Technology, 1538-E East Chestnut St., Santa Ana, Calif. 92705. Phone (714) 547-6236 [365]

Compact unit added to line

of rugged computers

Designed for applications where size and weight are particularly important, the model 1650 is the most compact computer to date in Rolm Corp.'s line of severe-environment machines. The 1650 incorporates advances in microprocessing teehniques, along with a new doubledensity core memory, to achieve small package size, the company says. The central processing unit, up to 32,000 words of core memory, and a dc power supply are housed in a rugged chassis measuring 5 by 7¾ by 12½ inches.

Rolm Corp., 18922 Forge Dr., Cupertino. Calif. 95014 [366]

THE SUNSHINE STATE OFFERS HIGHER PROFIT POTENTIALS TO ELECTRONIC PRODUCTS MANUFACTURERS THAN ELSEWHERE IN THE COUNTRY!

Florida's substantial labor and operating cost advantages, plus ready access to the markets of the United States, Latin America and the world, combine to offer a unique profit opportunity for a Floridabased manufacturer.

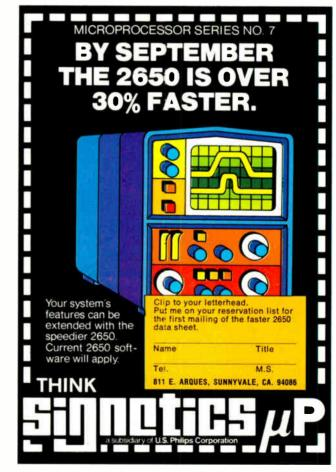
Before you make any decisions regarding your business, this new industry study documenting Florida's position should be reviewed carefully.

To get your copy of Florida Profit Potentials in Electronic Products Manufacturing, write or call:


WE'RE MORE THAN SUNSHINE

Joe Hennessy, Director Division of Economic Development Florida Department of Commerce 107 W. Gaines Street, Room 103E Tallahassee, Florida 32304 (904) 488-5507

Circle 187 on reader service card



The easiest-to-use microprocessor



(Photograph approximately 2x actual size.)

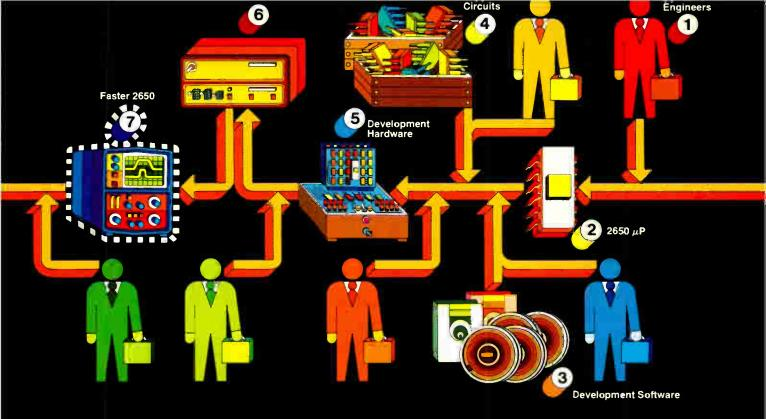
The single-chip 2650 is easiest-to-buy, too. Now only \$21.50 (100-up).

Full support of customer and product is the key to ease of development with the 2650. Applications engineers in the U.S. and abroad are at your beck and call at every stage. Software for almost anyone's requirements and machines. Development hardware is versatile and inexpensive. All circuits are multi-sourced.

Flow Chart: How to travel safely and quickly from spec sheet to your μ C.

Applications Engineers — in the field now, more coming. Specific assistance to you is available around the USA, and in Belgium, Holland, Germany, France, Sweden, Britain, Italy, etc. Multi-sourced 2650 — available in any quantity from Signetics, at the unprecedented low price of \$21.50. Also available from AMS and Philips, and from Signetics' authorized distributors. Development Software — includes the PL μ S, an extremely efficient High Level Language (compiler) that reduces programming effort and cuts development time. ANSI standard Fortran IV executes on most machines without alteration. 2650AS1000/1100 Assembler and 2650SM1000/1100 Simulator are available in both 32- and 16-bit, on GE and NCSS time-sharing.

Multi-sourced Support Circuits — You'll need MOS and/or Bipolar Memories. Interface and Logic. Signetics has *everything* for a complete system. Back up any item from other sources. Coming soon from Signetics are: Programmable Peripheral Interface and Communications Interface, A-D Converters, Synchronous Data Link Controller, 16k NMOS & Bipolar ROMs, 4k & 8k NMOS EROMs, and 8k Bipolar PROMs.



makes the easiest-todevelop microcomputer.

Development Hardware — Design/develop/ prototype with a variety of cost/capability levels of hardware support. Including prototyping cards and kits, smart typewriter demo card, 4k-byte RAM card, and more. Applications help if you need it.

TWIN With Floppy Disks — "crashproofs" your system checkont. With DOS, Resident Assembler, and Text Editor. You develop programs and circuits together in an actual system environment with TWICE (TestWare In Circuit Emulator). FROM programming, too.

Over 30% Faster 2650 — By the time you've proven out your μ C, you'll have available a faster 2650 if you want it. Uses the same software. For still higher speeds, call Signetics Bipolar Microprocessor Marketing about our 2650 emulator using 3000 series μ P. You go from gleam-in-your-eye to proven prototype in less time for less cost, and the μ C you develop is easier and cheaper to produce in quantity, when you start with the 2650. Start now by mailing the coupon.

Have a Field Ap appointment.	e 2650 short form catalog. plications Engineer call me for ediate 🗌 6 months 🗌 information only
Name	Title
Telephone	Mail Stop
THINK 5	Arques Ave., Sumnyvale, Ca. 94086

FF202

It programs itself to test your printed-circuit boards.



Forget about software costs when you install a SHORTFINDER [™] FF202 to test bare boards or to find shorts and opens on printedcircuit assemblies. The microprocessorcontrolled FF202 uses data derived from a known good board to generate the test program. Self-programming a typical board requiring 600 test points takes only 24 seconds. Then, FF202 finds and identifies shorts and opens and automatically prints repair data at 400 ms per fault.

SHORTFINDER FF202 can help you increase product yield and reduce manufacturing cost. Let us show you how.

WRITE FOR COMPLETE DATA.

Circle 160 on reader service card



Irvine, CA Sunnyvale, Park Ridge, IL Cicero, IN Waltham, MA

Faultfinders GmbH, Eschborn, Germany

New products/materials

Thin-wall Teflon tubing is heatshrinkable and impervious to virtually all solvents and chemicals. Other characteristics include a temperature range of -420° F to 500° F and zero water absorption. The inside diameter and wall thickness are said to be completely uniform.



Walls are as thin as 0.001 inch with an internal diameter of 0.002 in. and larger. The tubing is also available with an internal diameter as small as 0.001 in., and this type comes with a wall thickness of 0.007 in. or greater (the average diameter of a human hair is 0.003 in.). When applied over miniature solid and stranded wires, the tubing will not flake or dust off.

Zeus Industrial Products, 101 Foot of Thompson St., Raritan, N.J. 08869. Phone (201) 526-0800 [476]

A thick-film sealing glass paste, called Silica-Seal 1141, is used for screen-printing applications in the manufacture of liquid-crystal displays. The paste is screen-printed on one or both glass plates.

It can also be used as resistor overglaze and, in this application, very small changes in resistance occur as a result of the low encapsulation temperature required for hermeticity. While usually packaged in shatter-proof plastic jars, Silica-Seal 1141 can be shipped in reusable plastic syringes for clean-room applications or for added convenience of the user.

Thick Film Systems Inc., 324 Palm Ave., Santa Barbara, Calif. 93101. Phone (805) 963-7757 [477]

Polyvinyl-chloride tape is said to combine the advantages of a heat-

less shrinkable tape and a new chemical tape-bonding technique. Adhesives have been eliminated and replaced by a permanent chemical self-bonding process that produces a virtually homogeneous environmental seal after cure. Rated at -35° C to 105° C, the PVC tape provides insulation protection at 600 volts per mil and can also be used in most conventional tape applications.


Insulation Systems Inc., 2698 Marine Way, Mountain View, Calif. 94043. Phone (415) 964-1459 [479]

Used in coatings for electronic applications, a chemical compound called Sartomer SR-383 is said to exhibit good thermal stability, can improve heat resistance and flame retardancy, and can be used to help slow down curing speed. SR-383, which is diallyl chlorendate, is soluble in most organic solvents but is insoluble in water.

Sartomer Co., Bolmar and Nield Sts., West Chester, Pa. 19380. Phone Charles Demos at (215) 692-8400 [480]

Low-density artificial-dielectric foam sheet comes in two types, Eccofoam HiK Flexible, which will readily conform to complex contours and can be cut with shears; and Eccofoam HiK Rigid, which is easily machined. Density of both is about 5 pounds per cubic feet and both can be cemented to themselves, to each other, or to other materials. Standard sheet size is 12 by 12 inches (30.5 by 30.5 cm), and thickness is 0.5 in. (1.27 cm). Dielectric-constant values range from 1.1 to 6.0. Price is \$41 per sheet for 10 or more.

Emerson & Cuming Inc., Dielectric Materials Division, Canton, Mass. 02021 [478]



Market-Directed® Surveys Provide Inputs Tailored To Your Decision Making

Do you know the size of markets for your products? Do you know if your products are preferred? By whom? And why they're preferred? Do you know if your salesmen reach the buying influences for your products? What proportion are contacted? Which is your best advertising message? What are your industry's marketing trends?

These are a small number of the questions that can be answered for you through actionable research by the unique facilities of McGraw-Hill.

Today's dynamic marketplace requires more market information than ever before.

Studies conducted by McGraw-Hill Research to fill the needs of corporate management, marketing executives, product managers, sales managers and advertising managers are identified as ''Marketing Directed Surveys'' by McGraw-Hill Research.

These surveys bring you new information about your company, its products, their markets, marketing tools used in the markets, and your advertising program.

For more information about "Market-Directed Surveys," write for our booklet Answers for Decision Makers in Marketing, or phone Allen Cobb, Jr., Director of Research (212) 997-6823.


McGraw-Hill Research

McGraw-Hill Publications Company 1221 Avenue of the Americas New York, N.Y. 10020



THE SOLUTION FOR THOSE DIFFICULT IF FILTERING PROBLEMS

Surface Acoustic Wave Bandpass Filters



FEATURES: Linear Phase High Rejection Low Shape Factor Compact Size Stable Economical APPLICATIONS: Satellite Communications CATV/TV Microwave Communications Radar

TYPICAL FILTERS IN CURRENT PRODUCTION Small Quantities Available Stock to 30 Days

Model	Center Frequency	Bandwidth	Ampli- tude Ripple	Bandwidth At Ultimate Rejection	Phase Linearity
BP224 **	21.9MHz	400KHz@*db 550KHz@3db	± 2db	1MHz @ 35db	±3 @ 1db
VSB-1*	43.88MHz	5.25MHz@1db	±.3db	7.25MHz@45db	±4 @ 1db
BP664**	65 76MHz	400KHz@1db 550KHz@3db	±.2db	1 1MHz @45db	±1 @1db ±2 @3db
BP70-2**	70MHz	2MHz@1db 2.25MHz@3db	± 5db	3.5MHz@45db	±4 @1db
BP70-10*	70.7MHz	10MHz@1db 11.5MHz@3db	:3db	15.5MHz@50db	±4 @3db
BP1483**	148MHz	300KHz@1db 500KHz@3db	±.5db	1.2MHz@40db	<u>±</u> 3 @1db
BP150-3**	150MHz	3MHz@.5db 4.2MHz@3db	± 3db	8MHz@32db	<u>±</u> 1 @ 1db


Typical Insertion Loss 20db/Mil Spec Versions Available Temperature Coefficient, *90 ppm/C° **.03 ppm/(C°)² Ref. 25° C

Andersen offers SAW phased coded devices and dispersive filters for IF signal processing in spread spectrum communications, radar pulse compression, compressive receiver systems, and real time spectrum analysis.

Andersen's engineering staff provides quick turn around on custom designs. Andersen's production staff is facilitated for high volume manufacture. Call or write for complete information.



You're gonna have to hide this book!



Your colleagues will want to borrow it all the time. And you won't be able to blame them. 101 modern, practical designs. With component values worked out, with performance data and descriptions.

Brand new designs, developed and tested by a crack team of IC designers.

Why don't you get yourself a copy and then tell your buddies to get their own? It only costs three bucks.



Send me your book "101 Analog IC Designs." I have enclosed my check for \$3.00 (prepaid only).

Name	
City	
State	Zip
Send to	INTERDESIGN, INC.
1255 F	EAMWOOD AVENUE
SUNN	YVALE, CA 94086

01

New literature

Flake thermistors. A detailed technical catalog from Victory Engineering Corp., Victory Rd., Springfield, N. J. 07081, presents data on the firm's three basic types of thick-film flake thermistors. Included in Product Bulletin VM 2056 are drawings, plus resistance-temperature and voltage-current characteristics, data on frequency response and specific detectivity, and a discussion of infrared fundamentals. Circle 422 on reader service card.

Broadband amplifiers. A wide variety of transistor amplifiers that cover various portions of the frequency range from 100 kilohertz to 18 gigahertz is described in a catalog put out by Amplica Inc., 780 Lakefield Rd., Westlake Village, Calif. 91361. Among the amplifiers are multi-octave low-noise units, medium-power linear devices, high-power class-C assemblies, and high-power linear amplifiers. [423]

Optoelectronics. A 192-page optoelectronics manual contains information on emitters, detectors, couplers, optoelectronic theory and system design, reliability measurements, symbols, terms, and specifications. Copies can be obtained by sending \$3 plus applicable tax to GE Semiconductor, Electronics Park, Bldg. 7-49, Syracuse, N. Y. 13201.

High-voltage supplies. Power supplies with outputs from 1,000 to 50,000 volts are covered in a catalog put out by Bertan Associates Inc., 180 Miller Pl., Hicksville, N.Y. 11801. Applications for the supplies



include nuclear instrumentation, photomultiplier tubes, cathode-ray tubes, X-ray systems, and electron microscopes. [425]

Plastics. A comprehensive plastics catalog from Ain Plastics, 160 South MacQuesten Pkwy., Mount Vernon, N.Y. 10550, includes nine pages of technical data in addition to information on sizes, shapes, and prices. [426]

Interchangeable thermistors. Curvematched Unicurve thermistor catalog L-6A describes a line of low-cost interchangeable thermistors that are matched to within 0.2°C over their various operating ranges. New to the line are low-resistance units with resistances of 100, 300, 500, and 1,000 ohms at 25°C. Copies of bulletin L-6A are available from Fenwal Electronics, 63 Fountain St., Framingham, Mass. 01701 [427]

Wire and cable. A 14-page condensed catalog of wire, cable, braiding, power cords, shielding, and tubing is offered by Weico Wire & Cable Inc., 215 Central Ave., Farmingdale, N.Y. 11735 [428]

Metal seals. A wide range of Airpax glass-to-metal and ceramic-to-metal seals is described in the company's short-form catalog 4002. Included are relay headers; TO-8, TO-5, and TO-46 headers; optical windows; frame packages and dual in-lines for hybrids, and actuators for electromechanical relays. The catalog may be obtained by writing to Hermetic Seal Department, Airpax Electronics, Cambridge Division, Woods Rd., Cambridge, Md. 21613 [429]

Static control. Systems solutions to problems of static control in electronics industries are described in a brochure from 3M Company's Nuclear Products department. The brochure describes steps in electronics production processes and shows how 3M Safeguard Systems can be combined to provide protection from static-charge buildup. The brochure is available from 3M Company, Dept. Nu6-4, P.O. Box 33600, St. Paul, Minn. 55133 [430]

THE SOLDERING IRON VS. THE PROTO-BOARD. (IT'S NO CONTEST.)




The Soldering Iron

If you're still designing and testing breadboard circuits the conventional way, you're doing a lot of extra work, and getting a lot of grief in return. You've got to think as much about manual labor as you do about the circuit. Maybe even more.

Every time you add a component, there are 2 or more connections to make...over a dozen with most IC's, while watching out for overheating components and cold solder joints. And that's only half the problem.

The other half is when you want to change components or connections. Even with good desoldering equipment, you can still have a hassle on your hands. (Ever try to desolder a temperature-sensitive 14-pin DIP on a component-filled board?)

Solder. Desolder. Resolder. Desolder: Now there's a better way...



The Proto-Board

With the CSC Proto-Board breadboarding system, connecting components is as simple as pushing a lead into a hole. Rugged 5-point contacts insure low-resistance connections. and where jumpers are needed, components are interconnected with standard #22 AWG solid wire

That's all there is to it.

You can choose Proto-Boards with anywhere from 630 to 3060 solderless tie-points. Proto-Boards with or without regulated power supplies. Even assemble your own, with the same solderless QT sockets and Bus Strips.* for smaller (or larger) capacity. However you do it, you'll save time ... money ... aggravation ... on every circuit.

CONTINENTAL SPECIALTIES CORPORATION For more information, see your CSC dealer or distributor...or contact us for our catalog and distributor list.

Continental Specialties Corp., 44 Kendall Street, Box 1942, New Haven, CT. 06509 • 203-624-3103 TWX: 710-465-1227 West Coast Office: Box 7809, San Francisco, CA. 94119 • 415-421-8872 TWX: 910-372-7992 Canada: Len Finkler Ltd., 25 Toro Rd., Downsview, Ontario • 416-630-9103

1975 Continental Specialties Corp.

*U.S. Pat. No. D235,554





AND SALES OPPORTUNITIES

•

•

RATES \$46 per advertising inch (%") Comnissionable SIZES %" to 10" deep in widths of one column (1%") two (3%") three (5%", and four

CLOSING Two weeks prior to mailing MAILING One week prior to issue date ISSUE DATE Every other Thursday AD ORDERS/BOX NUMBER ANSWERS

Send to Electronics, Post Office Box 900, New York NY 10020

POSITION VACANT

Position Available-Need BS Eng. Position Available - Need by circle-nical sales. Fee paid by employer. Over 1.000 U.S. clent εο's. Est. 1959. Send resume & present salary. Atomic Personnel, Inc., Box L 1518 Walnut, Phila, PA 19102.

EMPLOYMENT SERVICE

Electronics' Industry Newsletter tells you which firms have current employ-ment opportunities, in the field of Electronics, for all types of Engineers Sales Representatives, Technicians Executives, Computer Personnel Executives. Computer Personne and others. Latest product information is also reported. For information write: Electronics' Industry News-letter, Dept. 304A, 23573 Prospect Avenue, Farmington, MI 48024.

Electronics advertisers

June 24, 1976

167

		••••••
* Adret Electronique	54	Hutson Industries
Advanced Micro Devices	10.11	HyComp Inc.
Airpax Electronics	134	icom, inc.
* American Microsystems Inc.	16E 17E	ILC Data Devices
AMF/Potter & Brumfield	9	Individualized Instruments, Inc.
AMP Incorporated	128. 129	Information Control
Analog Devices Inc.	154	Corporation
Anderson Labs	161	Ing. Guido Gay
Anritsu Electric Co., Ltd.	69	‡ Interdesign
Bourns Inc.	4th C	■ Ithaco, Inc.
Cherry Electrical Products Inc.	97	*■ ITT Cannon Europe
Chicago Miniature		‡ ITT Semiconductors
Lamp Works	123	Johanson Mig. Corp.
C&K Components	165	Johnson Company, E.F.
Coil-Ler Mig. Inc.	14	Kay Elemetrics Corp.
Communication Associates Inc.	15	Krohn Hite Corporation
Computer Automation	22.23	Litronix Inc.
Concord Electronics Corp.	149	* Logabax
Continental Rentals Continental Specialties	8	Logical Technical Services, Inc.
Corporation	163	MCL Inc.
Data General Corporation	27	Micro Power Systems
Data Precision	30	Monolithic Memories Inc.
Datawest Corp.	13	Motorola Semiconductor Products Inc.
Delco Electronics Division General Motors Corporation	84,85	=± National Semiconductor
Dialight Corporation	127	Corporation
Eastman Kodak Company Graphics Division	15	NCR, Ithaca
* Electrol	86	‡ Nec Microcomputer Inc.
Electronic Navigation		Non-Linear Systems
Industries	3rd C	* Nuovo Pignone Divisione "Sistemi di Automazione
Erie Technological Products Co. Inc.	17	* Philips Elcoma
Exact Electronics	39	* Philips Industries
Fabri-Tek Inc.	152	* Philips Test & Measuring Instruments Inc.
Fairchild Semiconductor Inc.	28.29	Plessey Co. Ltd.
Faultfinders Inc.	160	* Plessey Memories
Figaro Engineering Inc.	144	Powermate
Florida Dept. of Commerce	157	Princeton Electronic Product
John Fluke Mfg. Co., Ltd.	75.77-81	* R 2 E
† Fujitsu Limited	52	* Racal Thermionic Ltd.
 Galileo Electro- Optics Corp. 	18. 19	RCA Solid State Division
* Ganz Measuring Instruments	10E	■‡ Rental Electronics Inc.
‡ General Electric Valox	24	Rhone Poulenc
General Instrument		T. L. Robinson Co., Inc.
Corporation, Microelectronics Division	48	Rockwell International Collins Radio Hybrid Circ
■ GenRad	131	* Rohde & Schwarz
Gould Inc., Instrument Systems Division	142	Rotron Incorporated
Gralex	166	* SECI Divisione Componenti
Hewlett-Packard	2nd C 1, 2, 21, 137	* SECME

155 106 16 ices d Instruments, 136 Control 130 on ay 144 41, 162 143 Europe 11E ductors 86.87 g. Corp. 20 npany, E.F. 71 cs Corp. 151 orporation 5 45 41 nical Inc. 74 153 Systems 73 emories Inc. 139 niconductor Inc 35 46 47 108 109 liconductor 82 83 121 mputer Inc. 124 ystems 8 ne Divisione di Automazione'' 87 13E ۱a tries 82.83 Measuring 2E 3E .td. 146 ories 9E 147 ctronic Products 43 4E ionic Ltd. 24 ate Division 67 onics Inc. 54 nc 133 on Co., Inc. 144 ernational adio Hybrid Circuits 44 warz 1 E

135

19E

20E

* SEPA S.p.A.	14E
* Sfernice	7E
* SGS Ates	7
* Siemens A.G. Munich	52
‡ Signal Transformer	7
Signetics Corporation Division of U.S. Philips 145,147,149,151,153,155,1	57.158.159
Sorensen Power Supplies	37
Spectracom Corp.	140
Sprague	51
Systron Donner Concord Instrument	141
Tansitor Electronics	6
Teledyne Philbrick	117
Teradyne Inc.	64
Texas Instruments Incorporated Components Div.	57-62
TRW Capacitors	63
 Ultra Electronics Components Ltd. 	12E
Unitrode Corporation	27
Viking Industries	148
Wakefield Engineering Inc.	145
Dynamics, Div. of Waugh Controls	138
Wavetek San Diego	88
David Weisz Co.	156
Wiltron Company	164
 Yokogawa Corporation of America 	124
Yutaka Electric Co., Ltd.	140

 For more information of complete product line see advert tisement in the latest Electronics Buyers Guide

Advertiser in Electronics International
 Advertiser in Electronics domestic edition

+ Advertiser in Electronics domestic edition





A mighty big catalog about some mighty small switches.

This 44 page catalog corsolidates the complete line of C&K small switches into a single.fact-filled, easy-to-read volume. It includes everything you need to know about toggles, rocker and lever handles, printed circuit mountings, snap-acting pushbuttons, 6 AMP alternate action and momentary pushbuttons, subminiature and microminiature pushbuttons, illuminated rockers, miniature power, slide, and thumbwheel switches—plus how-to-order information and a complete list of woldwide C&K distributors. Ask for your free copy and we'll show you a million and one ways to turn on the juice.

C&K Components, Inc. 103 Morse Street, Watertown, MA 02172 TEL: (617) 926-0800 TWX: 710 327-0460 TELEX: 92 2546 Free Engineering Samples on Request.

Circle 165 on reader service card

The Answer Book. It makes your job easier. \$25.

"What companies make the products I need? How do I contact them locally? How do I get their current catalogs fast?"

Ask The Answer Book. Over 4000 products, 6000 manufacturers with their local contacts, directory of trade names and catalogs, inquiry "bingo" card for 5-second ordering of current catalogs.

	Electronics Buyers' Guide 1221 Avenue of the Americas, N.Y., N.Y. 10020 Yes, send me a copy of The Answer Book I've enclosed \$25 (USA and Canada only, elsewhere send \$35). Full money back guarantee if returned within 10 days.	JNC Greiw Hill
	Name	
	Company	
İ	Stepat	

Street

y State Zip

TOUGOS

CATALOGS

AND MATRIBUTOS

HERE'S THE GREAT DPM You've been waiting for.



*Also available for 5 VDC power at lower cost.

Compared to other DPMs anywhere near its price, the new Model 38 is truly in a performance class by itself. Second generation LSI components and advanced DPM technology have been combined to close the gap between high quality and low cost. Now, our Model 38, the great \$70 DPM, brings you both.

With <u>all</u> the most-wanted features never before available at this price.

- 3¹/₂-DIGITS
- · 0.1% ACCURACY
- ¹/₂" LED DISPLAY
- AC LINE POWER*
- · NEMA CASE
- NEMA CASE



155 MARINE ST., FARMINGDALE, N.Y. 11735 • Tel. 516-694-3607 • TWX 510-224-6406

Circle 166 on reader service card

The book that turns businessmen

into best sellers. Many who've read it are now reaping the rewards. Because they've found that U.S. exports are a \$95 billion a year business, that export-



ing the rewards. Because they've found that U.S. exports are a \$95 billion a year business, that exporting creates both company profits and company growth, that U.S. goods have never been more competitive in international markets. Above all, they've found that, with the help available from the U.S. Commerce Department, selling overseas is no more difficult than selling at home. And this fact-filled book can prove the same to you. Write Charles W. Hostler, Deputy Assistant Secretary for International Commerce, U.S. Department of Commerce, BIC 8C, Washington, D.C. 20230.

U.S. Department of Commerce



A Public Service of This Magazine Cl. & The Advertising Council

Advertising Sales Staff

Plerre J. Braudé New York [212] 997-3468 Paris Tel: 720-73-01 Director of Marketing

Atlanta, Ga. 30309 100 Colony Square, 1175 Peachtree St., N.E [404:892-2868

Boston, Mass. 02116: James R. Pierce 607 Boylston St. [617] 262-1160

Chicago, III. 60611: 645 North Michigan Avenue Robert W. Bartlett (312) 751-3739 Robert M. Denmead (312) 751-3738

Cleveland, Ohio 44113: William J. Boyle [716] 586-5040

Dallas, Texas 75201: 2001 Eryant Tower, Suite 1070 [214] 742-1747

Denver, Colo. 80203: Harry B. Doyle, Jr. 123 Speer Blvd. # 400 [303] 837-1010

Detrolt, Michigan 48202: Robert W. Bartlett 1400 Fisher Bldg. [313] 873-7410

Houston, Texas 77002: Paul Reiss 601 Jefferson Street, Dresser Tower [713] 659-8381

Los Angeles, Calif. 90010: Robert J. Rielly Bradley K. Jones, 3200 Wilshire Blvd., South Tower [213] 487-1160

New York, N.Y. 10020 1221 Avenue of the Americas Warren H. Gardner [212] 997-3617 Michael J. Stoller [212] 997-3616

Philadelphia, Pa. 19102: Warren H. Gardner Three Parkway, [212] 997-3617

Pittsburgh, Pa. 15222: Warren H. Gardner 4 Gateway Center, [212] 997-3617

Rochester, N.Y. 14534: William J. Boyle 9 Greylock Ridge, Pittsford, N.Y. [716] 586-5040

San Francisco, Calif. 94111: Don Farris Robert J. Rielly, 425 Battery Street, [415] 362-4600

Parls: Alain Offergeld 17 Rue-Georges Bizet, 75 Paris 16, France Tel: 720-73-01

Geneva: Alain Offergeld 1 rue du Temple, Geneva, Switzerland Tel: 32-35-63

United Kingdom & Scandinavia: Robert Ghey Tel: 01-493-1451, 34 Dover Street, London W1

Scandinavia: Andrew Karnig and Assoc. Kungsholmsgatan 10 112 27 Stockholm, Sweden Tel: 08 51 68 70 Telex: 179 51

Milan: Luigi Rancati 1 via Baracchini, Italy Phone 86-90-656

Brussels: Alain Offergeld 23 Chaussee de Wavre Brussels 1040, Belgium Tel: 13-73-95

Frankfurt/Main: Fritz Krusebecker Liebigstrasse 27c, Germany Phone 72 01 81

Tokyo: Tatsumi Katagıri, McGraw-Hill Publications Overseas Corporation, Kasumigaseki Building 2-5, 3-chome, Kasumigaseki, Chiyoda-Ku, Tokyo, Japan [581] 9811

Australasia: Warren E. Ball, IPO Box 5106, Tokyo, Japan

Business Department Thomas M. Egan,

Production Manager [212] 997-3140

Carol Gallagher Production Manager International [212] 997-2045

Dorothy Carter, Production Manager Domestic

[212] 997-29**0**8

Frances Vallone, Reader Service Manager [212] 997-6057

Electronics Buyers' Guide George F. Werner, Associate Publisher [212] 997-3139

Regina Hera, Directory Manager [212] 997-2544

Look To The Leader For Thyristors ...Get Hutson Quality, Reliability

At Hutson, we emphasize quality and reliability. And we keep on improving our devices to make them better . . . and to reduce their cost to you.

Hutson is a leader in thyristor applications technology and one of the largest manufacturers of thyristors. Since 1965, Hutson's advanced state-of-the-art technology has produced high quality, low cost semiconductors for the industrial user.

Call a Hutson representative ... and try our quality and reliability when you need thyristors.

> P.O. Box 34235 2019 West Valley

View Lane Dallas, Texas 75234 ALABAMA Humsville: K&E Associates (205) 883-9720. ARIZONA Tempe Gassner & Clark (602) 968-9037. CALIFORNIA Glendale. Orion Sales (213) 240-3151; Redwood City. Parks & Pruit (415) 364-1640; Tustin: Orion Sales (714) 832-9687. COLORADO Gener Electrodyne, Inc. (303) 757-7679. CONNECTICUT Newton Gerber Sales (203) 246-3400. FLORIDA Lypithouse Point. R. C. Simon (305) 941-2757. GEORGIA Hartwell: K & E Associates (404) 376-5438. ILLINOIS Chicago. L'Fec. Inc. (312) 286-1500. INDIANG Greenwood: Valentine/Schillinger (317) 888-2260. South Bend: Valentine/Schillinger (219) 291-6258. KANSAS Wichtia Dytronik, Inc. (316) 943-6221. MARYLAND Baltimore: Stemler Associates (301) 944-8262; Pasadena: Stemler Associates (703) 548-7818. MASSACHUSETTS E. Longmeadow. Gerber Sales (713) 548-2819. MASSACHUSETTS E. Longmeadow. Gerber Sales (714) 543-800. MEW JERSEY Hadoonfield. Sunday-O Brien (610) 761-6643. NEW JERSEY Hadoonfield. Sunday-O Brien (610) 761-6643. NEW JERSEY Hadoonfield. Sunday-O Brien (611) 761-6643. NEW JERSEY HADONFIELS (515) 645-645 NEW YORK N. Syraco

Circle 167 on reader service card

JTSON INDUSTRIES

(214) 241-3511

TWX 910-860-5537

One Thomas Edison is not enough.



The world, with all its problems and difficulties, needs all the Edisons it can get. And while true genius is rare, there will always be a need for people who can continue what he began.

But there are two problems. Finding talented people. And developing their talents.

You can help with the first problem if you know a high school graduate who is interested in electricity or electronics.

If so, we can solve the second problem. The Navy offers what we believe to be some of the world's finest

Electronics/June 24, 1976

training in advanced electronics. We can take a qualified young man or woman with no prior training, and, in a few months, have him well on the way to being not only an electronics expert, but a confident, mature individual.

Then, when his education is completed, he'll have the opportunity to see much of the world while he works with the most sophisticated electronic equipment he'll ever see. For which he'll receive a good salary as well as all Navy benefits.

We'd be happy to send more information about the Navy advanced electronics program. Simply send in the coupon below.

Because you may be helping someone who can help the world.

The Navy.	
Capt. Robert W. Watkins Navy Opportunity Information P.O. Box 2000, Pelham Manor, N	Center N.Y. 10803
Please send more information of Electronics Program. (If you do 800-841-8000 toll-free, anytime.	on the Navy's Advanced n't want to wait, call)
I NAME	sc Print)
ADDRESS	NC PTOR()
CITY	PHONE
STATE	ZIP

FEATURE ARTICLES FROM ELECTRONICS AVAILABLE IN REPRINT FORM

copies wanted		New reprints	
	R-600	-	
	R-526	How reliable are today's com-	
	R-524	ponents 16 pp \$3.00 Special report on bipolar large-scale integration 12 pp \$3.00	
	R-522	Special report on power semi- conductors 12 pp \$3.00	
	R-514	Eight ways to better radio re- ceiver design 6 pp \$3.00	
	R-512	0	
	R-510	Bipolar integration advances with I ² L microprocessor 8 pp	
	R-508	\$2.00 Designing microprocessors with standard-logic devices	
	R-506	12 pp \$3.00 The case for component burn-in 7 pp \$2.00	
		Charts	····
	R-516	Electronic symbols (chart) \$2.00	
	R-211	Electromagnetic spectrum (16-page report and chart) \$4.00	
	R-213	Electromagnetic spectrum (chart) \$2.00	
	R-326	Optical spectrum (6-page report and chart) \$3.00	
	R-327	Optical spectrum (chart) \$2.00	

copies

Books

 R-520	Microprocessors-Electronics
	Book Series \$8.95
 R-11	Computer-aided Design 135
	pp \$4.00
 R-032	Active Filters 88 pp \$4.00
 R-031	Circuit Designer's Casebook
	182 pp (U.S. only) \$5.50
	(foreign) \$12.00

Payment must accompany your order

Make check or money order payable to Electronics Reprints. All orders are shipped prepaid by parcel post. Allow two to three weeks for delivery.

Back issues now available: 1960 to 1969, \$5.00 each 1970 to 1973, \$3.00 each 1974 to 1975, \$4.00 each

Other Reprints

าเร		Other Reprints		
port 1976	 R-518	Special issue-productivity \$4.00	 R-324	Semiconductor memories are taking over data-storage ap-
day's com-	 R-434	Designing automated systems		plications 16 pp \$3.00
0		with the new standard inter-	 R-322	Special report: new displays
n bipolar		face 12 pp \$3.00		complement old 10 pp \$2.00
tio n 12 pp	 R-432	An update on communi-	 R-320	Special report on designing
		cations satellites 8 pp \$2.00		with flat cable 14 pp \$3.00
ower semi-	 R-430	Choosing the right bipolar	 R-318	Special report on auto elec-
3.00		transistor model for com-		tronics 16 pp \$3.00
r radio re-		puter-aided design 20 pp	 R-316	Hybrid circuits solve tough
\$3.00		\$3.00		design problems 16 pp \$3.00
for dan-	 R-428	Designing with low-cost la-	 R-312	Leadless, pluggable IC pack-
nts 4 pp		sers 6 pp \$2.00		ages reduce costs 7 pp \$2.00
	 R-504	U.S. forecast 1975 20 pp	 R-310	Penetration color tubes are
advances	D 500	\$3.00		enhancing information dis-
essor 8 pp	 R-502	European forecast 1975	D 000	plays 6 pp \$2.00
	D 500	20 pp \$3.00	 H-308	Program for transition from
rocessors	 H-200	Japanese forecast 1975		nonlinear to linear transistor
c devices		16 pp \$3.00 All three forecasts \$7.50	D 206	model 6 pp \$2.00
omponet	 D 426		 H-300	Charge-coupling improves its image, challenging video
omponent	 n-420	Special issue—technology up- date 1974 \$4.00		camera tubes 8 pp \$2.00
	R-121	Microprocessor applications	P-200	Semiconductor RAMs land
	 11-424	28 pp \$3.00	 11-209	computer mainframe jobs
ls (chart)	R-422	A microprogramable mini-		15 pp \$2.00
	 11-726	computer 8 pp \$2.00	R-207	Technology gap starts to
spectrum	B-420	Computerized text-editing	IT LOT	close for computer peripher-
and chart)	 	and typesetting 8 pp \$2.00		als 16 pp \$3.00
	R-418	Computer analyses of rf cir-	R-205	Bridging the analog and dig-
spectrum		cuits 8 pp \$2.00		ital worlds with linear ICs
	 R-416	Optical waveguides look		16 pp \$3.00
6-page re-		brighter 8 pp \$2.00	 R-203	East Europe market report
00	 R-414	The ion-implanted n-channel		16 pp \$2.00
n (chart)		process 6 pp \$2.00	 R-113	Optoelectronics makes it at
	 R-412	Liquid cooling of power semi-		last 34 pp \$4.00
		conductors 6 pp \$2.00	 R-107	Wanted for the '70s: easier-
	 R-410	Special report on passive		to-program computers 24 pp
Electronics		components 16 pp \$3.00		\$4.00
	 R-408	Bringing sight to the blind	 R-104	The new concept for memory
esign 135		8 pp \$2.00		and imaging: charge-coupling
	 R-406	Designing with the new logic,		12 pp \$2.00
\$4.00		C-MOS and bipolar 16 pp	 R-023	Special report on tomorrow's
Casebook		\$3.00		communications 32 pp \$3.50
\$5.50	 R-328	Special issue-pervasiveness of electronics \$2.00	 R-15	Special report on LSI pack- aging 18 pp \$3.00

USE THIS PAGE AS YOUR ORDER FORM

Cost of orders	\$
Plus 10% handling charge	\$
TOTAL AMOUNT ENCLOSED	\$

Mail your order to:
Janice Austin
ELECTRONICS REPRINTS
P.O. Box 669
Hightstown, N.J. 08520

SEND REPRINTS TO

Name		
Company	Dept.	
Street		
City	State	Zip

Electronics/June 24, 1976

Electronics

Reader Service

For additional information on products advertised, new products or new literature, use these business reply cards. Complete entire card.

Please print or type.

Circle the number on the Reader Service postcard that corresponds to the number at the bottom of the advertisement, new product item, or new literature in which you are interested.

To aid the manufacturer in filling your request, please answer the three questions.

All inquiries from outside the U.S. that cannot reach Electronics before the expiration date noted on the Reader Service postcard must be mailed directly to the manufacturer. The manufacturer assumes all responsibilities for responding to inquiries.

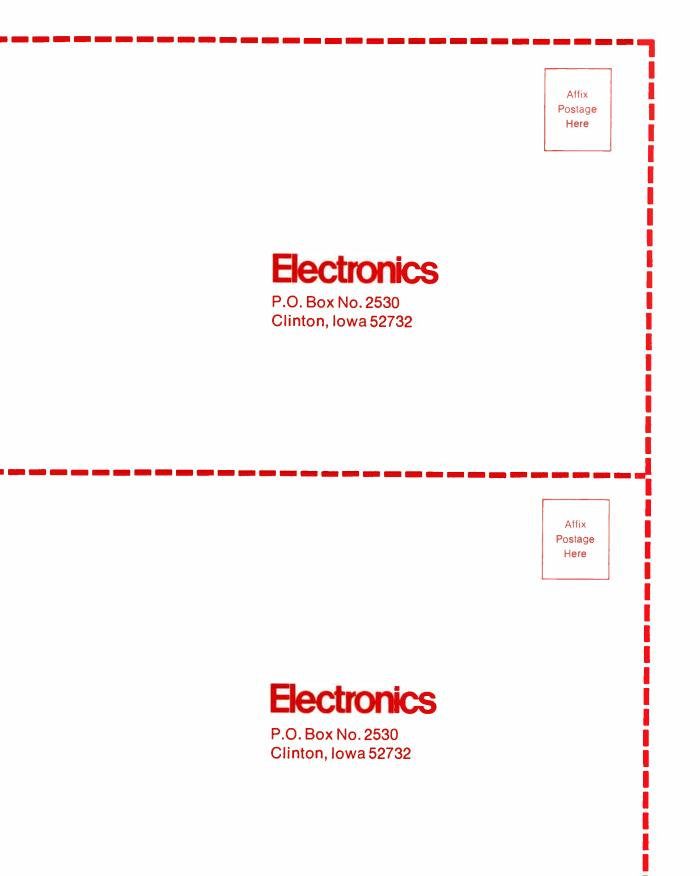
Subscriptions & Renewals

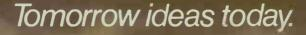
Fill in the subscription card adjoining this card. Electronics will bill you at the address indicated on the card.

Electroni	CS June 24, 1976	This Reader Service car	d expires September 7, 1976
NAME		TITL	E
STREET ADDRES	S		
CITY		STATE	ZIP
a Computer & F b Communicati c Navigation, G	ation (check one): Related Equipment Ions Equipment & Systems Guidance or Control Systems Inderseas Ground Support	f 🗆 Consumer Products	
x 🗆 I do electroni	ion (check each letter that ap c design or development en ectronic design or developm Is for, or evaluate electronic	gineering work.	als.
			3. □ 100-999 4. □ over 1000
2 17 32 47 63 3 18 33 48 63 4 19 34 49 64 5 20 35 50 63	2 77 92 107 122 137 152 167 3 78 93 108 123 138 153 168 4 79 94 109 124 139 154 169 5 80 95 110 125 140 155 170	182 197 212 227 242 257 272 349 3 183 198 213 228 243 258 273 350 3 184 199 214 229 244 259 274 351 3 185 200 215 230 245 260 275 352 3	163378393408423438453468483498703718164379394409424439454469484499704719165380395410425440455470485500705720166381396411426441456471486501706900167382397412427442457472487502707901
7 22 37 52 6 8 23 38 53 6 9 24 39 54 6 10 25 40 55 7	6 81 96 111 126 141 156 171 7 82 97 112 127 142 157 172 8 3 98 113 128 143 158 173 9 84 99 114 129 144 159 174 0 85 100 115 130 145 160 175	187 202 217 232 247 262 339 354 3 188 203 218 233 248 263 340 355 3 189 204 219 234 249 264 341 356 3 190 205 220 235 250 265 342 357 3	368 383 398 413 428 443 458 473 488 503 708 902 369 384 399 414 429 444 459 474 489 504 709 951 370 385 400 415 430 445 460 475 490 505 710 952 371 386 401 416 431 446 461 476 491 506 711 953 372 387 402 417 432 447 462 477 492 507 712 954
12 27 42 57 77 13 28 43 58 77 14 29 44 59 7	4 89 104 119 134 149 164 179	192 207 222 237 252 267 344 359 3 193 208 223 238 253 268 345 360 3 194 209 224 239 254 269 346 361 3	373 388 403 418 433 448 463 478 493 508 713 956 374 389 404 419 434 449 464 479 494 509 714 957 375 390 405 420 435 450 465 480 495 510 715 958 376 391 406 421 436 451 466 481 496 701 716 959 377 392 407 422 437 452 467 482 497 702 717 960
Electroni	CS June 24, 1976	This Reader Service ca	rd expires September 7, 1976
•			
CITY			ZIP
Industry classific a Computer & b Communicat c Navigation, C	ation (check one):	e □ Test & Measuring Equipme f □ Consumer Products	ent j 🗆 Independent R&D Organizations k 🗆 Government pment
x 🗆 I do electron y 🗆 I supervise e z 🗆 I set standar		gineering work. nent engineering work. components, systems and materi	
T T		<u>,</u>	3. □ 100-999 4. □ over 1000
2 17 32 47 6 3 18 33 48 6 4 19 34 49 6	1 76 91 106 121 136 151 166 2 77 92 107 122 137 152 167 3 78 93 108 123 138 153 168 4 79 94 109 124 139 154 169 5 80 95 110 125 140 155 170	182 197 212 227 242 257 272 349 183 198 213 228 243 258 273 350 184 199 214 229 244 259 274 351	363 378 393 408 423 438 453 468 483 498 703 718 364 379 394 409 424 439 454 469 484 499 704 719 365 380 395 410 425 440 455 470 485 500 705 720 366 381 396 411 426 441 456 471 486 501 706 900 367 382 397 412 427 442 457 472 487 502 707 901
5 20 35 50 6	6 81 96 111 126 141 156 171		368 383 398 413 428 443 458 473 488 503 708 902 369 384 399 414 429 444 459 474 489 504 709 951
6 21 36 51 6 7 22 37 52 6 8 23 38 53 6 9 24 39 54 6	0 1 120 141 150 171 7 82 97 112 127 142 157 172 8 83 98 113 128 143 158 173 9 84 99 114 129 144 159 174 0 85 100 115 130 145 160 175	188 203 218 233 248 263 340 355 3 189 204 219 234 249 264 341 356 3	370 385 400 415 430 445 460 475 490 505 710 952 371 386 401 416 431 446 461 476 491 506 711 953 372 387 402 417 432 447 462 477 492 507 712 954

Electronics Reader Service

If the cards below have already been used, you may obtain the needed information by writing directly to the manufacturer, or by sending your name and address, plus the Reader Service number and issue date, to Electronics Reader Service Department, P.O. Box No. 2530, Clinton, Iowa 52732.







Using solid-state technology to replace bulky tube-type equipment. ENI's broadband amplifiers are tomorrow ideas available today ENI's Class A power amplifiers already cover the frequency spectrum of 10 kHz to 1 GHz, with power outputs ranging from 300 milliwatts to over 4000 watts. And we're still climbing. Driven by any signal generator, frequency synthesizer or sweeper ENI's compact portable amplifiers are completely broadband and untuned. Amplifying inputs of AM, FM, SSB, TV and pulse modulations with minimum distortion, these rugged units are versatile power sources for general laboratory work, RFI/EMI testing, signal distribution, RF transmission, laser modulation data transmission, NMR, ultrasonics and more.


Designed to be unconditionally stable and failsafe (impervious to severe load conditions including open or short circuit loads), ENI power amplifiers will deliver their rated power to any load, regardless of match.

For information write: ENI. 3000 Winton Rd. So., Rochester, New York 14623. Call 716-473-6900. TELEX 97-8283 ENI ROC.



World's Leader in Solid State Power Amplifiers

So good ... you can actually feel the difference!



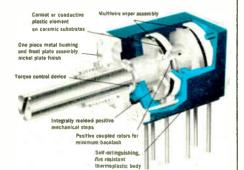
BOURNS announces an **ADVANCED** building-block potentiometer...

... with a velvety smooth control feel that will enhance the quality image of your equipment. It's BOURNS® new Model 80 Building-Block potentiometer.

The Model 80 incorporates a unique new shaft torque control device which enables us to produce an advanced modular potentiometer with a smooth, consistent high quality "feel"... regardless of the number of modules ganged on a single shaft (shaft torque only .3 to 2.0 oz.-in.).

MODULAR VERSATILITY, FACTORY ASSEMBLY

Bourns modular concept combines the design versatility of advanced building-



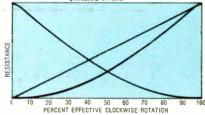
block construction . . . with factory assembled reliability and quality control. All Model 80 potentiometers are built to your "prescription" by full-time production personnel, under the supervision and control of the industry's most respected quality assurance organization. High-volume assembly techniques, plus mass-produced modular components stock means fast delivery . . . at competitive prices.

CERMET OR CONDUCTIVE PLASTIC

Bourns Model 80 is available with either cermet or conductive plastic elements in virtually all linear and nonlinear tapers. Element types may be mixed in multiple section units. INDEPENDENT LINEARITY IS $\pm 5\%$. . . offering more precise phasing of potentiometer output to panel calibration.

SUPER SETABILITY

A multifinger wiper and precise resistive ink formulations provide tight 1% CRV in both cermet and conductive plastic elements. This – combined with a smooth, no backlash feel makes for easy, accurate operator settings.



NO SHARP KNEE ON TAPERS

Model 80 audio tapers provide a smooth "knee", which allows improved setability within the crossover area on both cermet and conductive plastic.

FREE SAMPLES



Write on your company letterhead and tell us about your application. We'll send you the Model 80 that best suits your needs.



TRIMPOT PRODUCTS DIVISION

1200 COLUMBIA AVENUE, RIVERSIDE, CALIFORNIA 92507 PHONE 714 781-5122, TWX 910 332-1252, CABLE BOURNSINC