TI'S ANSWER TO THE RISING NEED FOR FASTER VLSI: ExCL/73 ALTERA MAKES IT EASIER TO BUILD FAST STATE MACHINES/76

PUBLICATION

Electronic

A MCGRAW-HILL



BIR DOLLARS

PAGE 61


MARCH 19, 1987

AMD'S 32-BIT CHIP USES ENHANCED RISC DESIGN TO RUN AT 17 MIPS

TEK MICROCIRCUITS

The QuickCustom[™] approach to bipolar ICs.

World Radio History



Now, it's all yours.

Tektronix has developed a way to design semi-custom analog ICs that will greatly reduce your development time and cost.

> The QuickCustom approach uses a series of QuickChips[™] prefabricated with "core" arrays of capacitors, resistors and up to 1800 transistors configured for easy interconnection. Analog QuickChip designs use NPN transistors with f_T typical to

6.5 GHz at 15V or 2.5 GHz at 95V. Analog-digital combination QuickChip arrays offer a gate propagation delay of 400 ps with digital functions including OR/NOR/AND/NAND, flip-flops, latches, buffers and inverters.

We'll provide the training, graphic layout and simulation tools for your design, and one of our experienced IC designers will be available to consult with you.

Following design approval, we'll deliver two untested wafers within three weeks. Guaranteed. Or, 25 untested packaged parts within four weeks.

This is the fastest semi-custom process in the industry. And it's dedicated to meeting your exact ASIC requirements at a reasonable price. So, if you're interested in turning Tektronix' unsurpassed IC advantage into yours, call us. We're ready to talk with you about your semicustom and full custom needs.

Tektronix Integrated Circuits Operation P.O. Box 500, M/S 59-420 Beaverton, OR 97077 Phone: 800-262-4374 503-627-2515 within Oregon or for technical assistance.



Circle 900 on reader service card

IRONICS HIGH PERFORMANCE VMEbus

BD SE

PONICS MEDUR

9

The Advanced REAL TIME SING UNIX® V.2 VIRTUAL

Environment

0

In Jan Diu

٠

Performance Without Compromise

IRONICS PERFORMER 32 VMEbus System

For more information on the 32 fdt. (#320 Addess call or write femics incorporated, 198 Concelling Street, Ithoca, NY 14850, Treepinger (#07) 227-4650, Teace (#4 742, Teriormer JJ or a trademarked unation decreporated, lints is a registered trademark of A701



Call or write for the NEW Ironics Multiprocessing Data Pack.

At The Mitel CMOS Foundry You're Invited In

Customer input is an essential element at our foundry. You know why your circuit was designed, what performance is expected from it, what its cost-constraints must be and what deadlines must be met by our shipments of your wafers.

Mitel Semiconductor has an excellent customer interface along with first-rate foundry capabilities. Nothing is more frustrating than explaining your needs without receiving any response. Our tracking system produces weekly reports or you can get updates by phone or by electronic mail at any time.

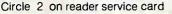
Most Mitel customers have tried other foundries, then come to us because of our emphasis on customer liaison and support. This emphasis gets the results you expect within the time frame that we agree on – normally five weeks from PG tape to completed wafers. After all, it's speed with high-yield production that counts!

The Mitel foundry can be your one-stop North American resource for all CMOS fabrication services from mask-making to final shipment. It's financially stable, completely approachable and consistently accountable to its clients for timely, quality production.

Mitel Foundry Delivers On Time – Every Time



UNITED STATES San Diego, California. Telephone: (619) 276-3421. San Jose, California. Telephone: (408) 249-2111. Oakbrook, Illinois. Telephone: (312) 655-3930. Boca Raton, Florida. Telephone: (305) 994-8500. CANADA Kanata, Ontario. Telephone: (613) 592-5630. UNITED KINGDOM Portskewett, Gwent, South Wales Telephone: +44 291-423355. ASIA Tsuen Wan, Hong Kong. Telephone: +852 0-463641. EUROPE Denmark. Telephone: +45 1-612566. Milian, Italy. Telephone: +39 2-8245222/8245177. West Germany. Telephone: +49 711-7701522.



PUBLISHER'S LETTER

Electronics

EDITOR-IN-CHIEF Robert W. Henkel

EXECUTIVE EDITORS Samuel Weber (technical), Arthur Erikson (news)

MANAGING EDITORS GROUP

Bernard C. Cole, Tom Manuel, Benjamin A. Mason, Jonah McLeod, Howard Wolff, Jeremy Young

> ART DIRECTOR Fred Sklena

DEPARTMENT EDITORS

CAD/CAE: Jonah McLeod (San Mateo) Communications: Terry Feldt Computers & Peripherals: Tom Manuel

Jonah McLeod (San Mateo) Industrial & Consumer: Wesley R. Iversen (Chicago)

Military/Aerospace: Ron Schneiderman Packaging & Production: Jerry Lyman Semiconductors: Bernard C. Cole (San Mateo) Software & Microsystems: Alexander Wolfe Test Instruments: George Sideris (San Mateo)

> NEWS DEPARTMENT Features Editor: Jeremy Young

Front of the Book: Howard Wolff New Products: Jack Shandle

EDITORIAL PRODUCTION & COPY DESK Benjamin A. Mason (Director) Production Charles D. Ciatto (Mgr.), Kathy O'Neill

Copy Editors

Larry King (Chief), George Ellis, Nancy J. Erickson

ART Sachiko Soskin (Associate Director)

NEWS BUREAUS

Boston: Craig D. Rose (Mgr.), Paul Angiolillo Chicago: Wesley R. Iversen (Mgr.) Dallas: J. Robert Lineback (Mgr.)

Los Angeles: Larry Waller (Mgr.), Ellie Aguilar New York: Tobias Naegele (Mgr.) San Mateo: Clifford Barney (Mgr.) Frankfurt: John Gosch (Mgr.) London: Steve Rogerson Paris

Tokyo: Charles L. Cohen (Mgr.), Ayako Hayashihara

EDITORIAL ADMINISTRATION

Laura Aspery (Administrative Assistant), Lisa Costenbader, Ina Gruber

> PUBLISHER Laurence Altman

Director of Operations: Thomas E. Vachon Director of Circulation: Daniel McLaughlin Production Director: Thomas Egan Manager of Sales Administration: Evelyn Schmidt Promotion Associate: Diane Breder

We are always look-ing for better ways to deliver more comprehensive and useful information to the readers of Electronics. Anyone can publish lists of companies, markets, products, or spec sheets. Indeed, the publishing business is shot through with enterprises that do little more than that, dressed up with nifty graphics and printed on vou deserve more.

heavy paper. We think **WOLFE:** Approaching the story

That's where our new

product special reports come in. Started in February, these articles, each one rounding up a particular product category and technology, go far beyond the conventional listings. We do the kind of job that only *Electronics* can when we report and analyze the business side of the technology, exploring not only the state of the art but bringing our experience and expertise to bear on the marketing side. In that way, we can provide you, the reader, with a uniquely broad perspective on a particular product category.

Take the product roundup on singleboard computers that begins on p. 87. Software & Microsystems editor Alex Wolfe pulls together the latest happenings in a dynamic 10-year-old technology and tells what they mean to sellers and buyers alike. Alex, who earlier designed software during his engineering career, says the most striking aspect of the single-board-computer market is its rate of change.

"The reason it's so dynamic at this moment is Multibus II, the Intel-supported 32-bit standard, which is about to come on in a big way. The whole idea of



from the leading edge.

putting 32-bit microprocessors on single-board computers is revolutionizing the entire business."

Alex had help from New Products editor Jack Shandle in putting the marketing trends in perspective and keeping an eye on the latest boards as they were introduced. "It was a good partnership," says Alex. "Jack's expertise in tracking the products from week to week and my broad view of the technology picture

enabled us to put together a complete report."

Still, there has to be a limit. "There are so many exciting and worthy products that it's impossible to include them all," says Alex. "One of our biggest problems was deciding where to draw the line. So what we had to do was approach the story from the standpoint of informing the reader of the leadingedge products and what they can do."

The team approach that was used by Wolfe and Shandle is a hallmark of Electronics journalism. The synergy that results can be traced to the varied experience and backgrounds of our editors and writers. For example, Alex was an engineer for five years before joining the magazine in 1984; some of the software he worked on is now used on the Lockheed P3B Orion, a Navy antisubmarine-warfare aircraft. And Jack, who joined the staff last fall, has degrees in engineering and journalism and was a political writer in Pennsylvania for several years.

That's the kind of mix that is required when you're writing a recipe for reporting with depth and value.

anne l

March 19, 1987 Volume 60, Number 6 140,348 copies of this issue printed

Halch 76, 159 Volume 00, Wollner 0, Wollner 140, 348 copies of this issue printed Electronics (ISSN 0883-4898). Published biweekly by McGraw-Hill Inc. Publication office: 1221 Avenue of the Americas, N.Y., N.Y. 10020; second class postage paid at New York, New York and additional mailing offices. Postage paid at Montreal, P.O. Registration Number 9034. Executive, editorial, circulation, and advertising addresses. Electronics, McGraw-Hill Building, 1221 Avenue of the Americas, New York, N.Y. 10020; Telephone (212) 512-2000. Teletype 12-7960 TWX 710-581-4879. Cable address: M.C.G.R.A.W.H.I.L.N.E.W.Y.O.R.M. Officeers of McGraw-Hill Information Systems Company: President: Rich-ard B. Miller; Executive Vice Presidents: Frederick P. Janoni, Construction Information Group, J. Thomas Ryan, Markening and International. Senior Vice Presidents: Publishers: Laurence Attman, Electronics; Harry L. Brown, BYTE: David J.McGrath, Engineering Nove-Record, Group Vice Presidents. Publisher 0. Daleo, Controller, Fred O. Jensen, Planning and Development, Michael 1, Koeller, Human Resources; Talat M. Sadig, Systems Planning and Technology.

Officers of McGraw-Hill Inc.: Harold W. McGraw Jr., Chairman; Joseph L. Dionne. President and Chief Executive Officer; Robert N. Landes, Executive Vice President and Chief Executive Officer; Shel F. Asen, Senior Vice President, Manulacturing; Robert J. Bahash, Senior Vice President, Manulacturing; Rabh R. Schulz, Senior Vice President, Gaharlacturing; Rabh R. Schulz, Senior Vice President, Garav-Hill Inc. All rghis reserved. The contents of this publication may not be reproduced in whole or in pari without the consent of copyright owner. Where necessary, permission is granied by the copyright owner for librares and others registered with the Copyright Clearance Center (CCC), 21 Congress Street, Salen, Mass, 01970, to photocopy any article herein for the base fee of \$0.50 per copy of the article plus \$0.25 per page. NacGraw-Hill is prohibide Reguests for special permission of put Korders should be end reguested to the express periassion of but Korders should be addressed to the publisher, ISSN 0863-4968/J87. \$0.50 +, 25.

Editorial department phones: Administration (212) 512-2645, News and New Products (212) 512-2685, Technology (212) 512-2666. Bureaus: Boston (617) 262-1160, Chicago (312) 751-3811, Dallas (214) 458-2400, Los Angeles (213) 480-5234, New York (212) 512-3322, San Francisco/San Mateo (415) 349-4100, Washington (202) 463-1650, Frankfurt 72-5566, London 493-1451, Paris 42-89-03-80, Tokyo 581-9816. Business departments: (212) 512-6435 (Business departments follow the Advertisers' Index).

Electronics

NEWS

Newsletters

Electronics, 21

IBM gets set to unveil its next generation of PCs...
... and the question is: what will the operating system look like?
TI's third-generation

DSP chip is on the way

International, 53

• Siemens joins the select 4-Mb DRAM club

A new CD format stores both audio and digital signals
Toshiba will chase Fairchild's FAST family with low-power BiCMOS products

Semiconductors, 31

Will Sematech fly? The next three months will tell

Research policy, 31 A new lobbying group joins the fight to save R&D credits

Consumer ICs, 32 Motorola's IC design expands the smart-power market

Optical memories, 33 GE roils the interactive CD waters with a way to store video

Linear ICs, 34 Why one "calm" chip market excites TI

Computers, 34 Apple's Macintosh begins crowding IBM's aging PC

Navigation, 42 Navigating by satellite gets cheaper

Components, 42 A MOS transistor and a thyristor make a lovely couple

INSIDE TECHNOLOGY

COVER: The world's fastest microprocessor! 61

AMD's 32-bit Am29000, built with a 1.2- μ m CMOS process, uses an enhanced RISC design to run at a sustained performance level of 17 mips and a peak execution rate of 25 mips. It combines several key RISC concepts with the best of conventional designs

A streamlined AMD fights back, seeks strategic partners, 64

Chairman Jerry Sanders keeps development going; armed with the fast new Am29000 microprocessor and a long list of new products, AMD can turn profitable by June, he says. Meanwhile, the chip maker is looking for strategic partners

A swarm of RISC chips chases a fast-growing market, 66

One forecast calls for the systems market to grow 84% annually for the next five years, and chip makers find that RISC chips are a good way to compete with conventional microprocessors in that market

TI's answer to the need for faster VLSI: its ExCL process, 73 Based on Impact-X, the new ECL process cuts switching speeds to 200

ps and pushes density to 60,000 gates. It also produces highly reliable bipolar VLSI devices

Altera makes it easier to build fast state machines, 76

The first in a new family of user-configurable microsequencers offers system performance and flexibility that are superior to any other single-chip and outdo many multichip sequencers

Sony packs power into low-cost work stations, 79

Two MC68020 processors allow the powerful, low-cost machines to handle heavy network loads; one of them is a dedicated I/O processor that frees the CPU to run applications

SPECIAL REPORT: Optical-disk makers grope for standards, 82 If efforts fail, the chaos in 12-in. write-once optical disks could spread to the emerging 5¼-in. products. Without standards, rapid technical development and declining product costs remain all but blocked

PRODUCT SPECIAL REPORT: Single board computers boom, 87 Instead of building their own machines, customers are buying faster, lower-priced models of board computers uncoupled from their buses. They have a host of new products from which to choose

TI puts its Lisp chip into a system for military AI, 95

The 32-bit microprocessor designed for executing AI software written in Lisp is at the heart of Aries, a set of system modules that will form a shoebox-sized military computer for real-time symbolic processing

Boosting MIL-spec chip performance with RISC methods, 97 A high-performance 32-bit microprocessor from United Technologies Microelectronics Center is the first such RISC processor that supports the complete MIL-STD-1750A instruction-set architecture

VOLUME 60, NO. 6

COVER: DAVID MYERS

NEW PRODUCTS

Newsletter, 25

• Gould is about to enter the minisupercomputer market • Sony Tektronix waveform digitizer claims A-D conversion record

• Image-processing algorithm doubles scanner's speed

Computers & Peripherals, 105

• Ciprico's disk, tape controllers send data bursts at Multibus II maximum of 32 megabytes/s • VMEbus disk controller from Xylogics boosts direct memory access rate by 100%

• Univision Technologies' graphics board for the PC AT boasts 2,048pixel-by-1.536-line resolution and 200-MHz display rate

Communications, 108

• Network General's protocol analyzer for Ethernet LANs sniffs out bottlenecks to enhance system performance

Semiconductors, 110


• Dielectrically isolated npn quadtransistor array from Elantec runs at 350 MHz

Military/Aerospace Newsletter, 101

• Army simulators from Perceptronics Inc. use commercial-grade components • A drive begins to create a multibillion-dollar CAD/CAM military market

• NASA tries to clean up backlogged satellite launchings

• Getting a handle on how much of NASA's spacecraft data should be retrieved---and when



PAGE 61

DEPARTMENTS

Publisher's letter. 3

Our new product special report is an example of the kind of technology roundup that only *Electronics* can put together

FYI.8

Altera president Rodney Smith: "A real case could be made for a U.S. consortium fab line, where its capacity would be allocated by a company's investment; that's what should be built"


Letters, 12


Electronics Week, 120

• NEC insists that judge be disqualified in dispute with Intel over microcode • Here's a market that's exploding: a semiconductor device

for blasting control • MCC names a new chairman:

retiring TI executive vice president Grant A. Dove • New support for interactive CDs from Sun and Philips





Everything doesn't need to be your fault.

Designing a new system has enough risks. Why pass up an off-the-shelf sure thing like AMD's complete Ethernet chip set?

We designed the Am7990 Lance, Am7992B SIA, and the AM7996 Transceiver to work with one another. And what happened? They work with one another.

AMD can offer you something no one else can offer. Absolute confidence.

Our chip set has been around since the beginning of Ethernet. It's been proven by years of successful networking in systems. That means you won't be designing it in, then covering your tracks when it doesn't work. (And if you work with Cheapernet, you're still safe, because our chip set does, too.)

Look at it this way: You're going to get blamed for a few things in life that are absolutely not your fault. Why not choose the AMD Ethernet chip set and pick up some easy praise?

Advanced Micro Devices 21 901 Thompson Place, P.O. Box 3453,

901 Thompson Place, P.O. Box 3453 Sunnyvale, CA 94088

© Advanced Micro Devices, Inc. 1987 Circle 7 on reader service card

MARCH 19, 1987

WHY RISC IT?

WHEN YOU CAN TAKE ADVANTAGE OF OUR HIGH PERFORMANCE, NO RISK 8000 SERIES, ENHANCED FOR THE DEMANDS OF MODERN TECHNOLOGY

FEATURING: BLAZING SPEED 6 MHz CA80C85B CPU 10 MHz Peripherals VERY LOW POWER CMOS PIN AND FUNCTIONAL REPLACEMENT FOR NMOS

No RISC

BENEFITS IN: • SHORTER DESIGN CYCLES

- REDUCED PROJECT COST
- REDUCED PROJECT COS
- EXTENSIVE HARDWARE AND SOFTWARE SUPPORT • APPLICATIONS FLEXIBLITY

Meet The Family!



Altera's Smith: 'A real case could be made for a U.S. consortium fab line, where its capacity would be allocated by a company's investment; that's what should be built'



With all the hullabaloo that's been going on over Sematech, the proposed U.S. government-industry consortium to develop advanced semiconductor manufacturing techniques, and the race now to solve the funding and antitrust problems (see p. 31), there are still those chip makers—particularly the up-and-coming niche companies—that claim manufacturing is no longer where the action is.

Altera Corp., technology leader in user-configurable integrated circuits, is one of them. The Santa Clara, Calif.,

company has never made wafers—and never intended to. "That [kind of strategy] was inconceivable 10 years ago," Rodney Smith, president, declared recently. What has changed, he told a Kidder-Peabody conference in New York on March 12, is that the manufacture of wafers has ceased to be an art and has become a true manufacturing process.

"Maybe Jerry Sanders [president of AMD] did not realize how prophetic he was," Smith noted, "when he said, 'silicon is the crude oil of the '80s.' Like oil, the price of silicon has fallen dramatically, and a significant capacity surplus exists."

Smith thinks the analogy here is steel. "At the turn of the century, to be a factor in the manufacturing business, you had to make steel. Today, General Motors doesn't make steel—they buy it." In that industry, the evolution took maybe 100 years, he said. But in the integrated-circuit business, the process will take more like 35 years. "There is no doubt," Smith said, "that the next decade will see wide availability of high-technology silicon available for purchase."

So, for a new company such as Altera, investing in manufacturing capacity is not a good use of capital. Rather than investing in silicon, Smith figures that "a company should invest in the value-added areas of architecture, circuit design, and software."

However, he told *Electronics* before the conference that "a real case could be made for a U.S. consortium fab line, where its capacity would be allocated by a company's investment. That's what should be built." But, he noted, some laws will have to be changed in order for that to happen. If it did, Smith allowed that he might be interested in participating. "If the opportunity to participate is offered—say, a half-micron facility—I might make a strategic investment." He said 30% of his business goes to the military, and the Pentagon just might say: "make it here." **ROBERT W. HENKEL**

Circle 8 on reader service card

From DC to 400 MHz to your PC Benefits of Performance

Configure Our Modules. Catch Your Waveforms. From DC to 400 MHz LeCroy offers the right digitizer, memory signal conditioning, and interfacing modules to snare your high speed signals. LeCroy's modular digitizers provide measurement capabilities in high speed digital design, laser research, magnetic media development and testing, RADAR, ultrasonics, communications, EMP and other applications where high frequency signals and fast waveforms defy signal detection and capture.

Snare High Speed Signals With Deep Memory.

CATALYST

LeCroy's modularity allows you to add from 32 thousand to 16 million points of waveform memory to assist in signal capture where long waveforms, high frequency burst data, or signals with poorly timed triggers must be recorded and analyzed with no sacrifice in time resolution.

Process Waveforms Quickly While Retaining Captured Data.

You can extract and process information in the time and frequency domains on your PC from your repetitive or single shot waveforms and events. Modular Waveform Digitizers and accessories are fully programmable over GPIB. We also have turnkey oscilloscope software for convenient module operation and easy waveform analysis from your PC, XT, AT, or Compag 386. Plus Modularity




The Most Accurate High Bandwidth Digitizing Oscilloscopus You Can Exer Toda

For more information simply circle the reader service card or call (914) 578-6038

700 South Main Street, Spring Valley, NY 10977 TWX: 710-577-2832

Circle 9 For Information World Radio History

Circle 140 For Deponstration



YEARS FROM NOW WILL YOUR MILITARY SUPPLIER BE JUST A BAD MEMORY?

It's no secret—there's a lot of uncertainty in the marketplace. You never know if the company you're dealing with today will still be around to service you tomorrow. And that's a chance you can't take—especially in the military market.

With INMOS, you're not taking any chances. We have a seven-year history of supporting all major military defense programs with static and dynamic RAMs. Our fabrication facilities are fully compliant with MIL-STD-883C; with military burn-in, performance testing and quality assurance conducted in Colorado Springs.

We have your future in mind with our new CMOS military SRAMs (with performance to 35ns over the full military temperature range) and military low power battery backup CMOS SRAM products. And we're going to keep on producing and servicing innovative military products year after year.

For military products you can depend on, count on INMOS—the beginning of a very good memory.

16K SRAMs			64K CMOS SRAMs	
Device	Process	Access Times	Device	Access Times
IMS1400M (x1) IMS1420M (x4) IMS1403M (x1)* IMS1423M (x4)	NMOS NMOS CMOS CMOS	45, 55, 70ms 45, 55, 70ms 35, 45, 55ms 35, 45, 55ms	IMS1600M (x1)* IMS1620M (x4)* IMS1624M (OE, x4)* IMS1630M (x8)*	45, 55, 70ns 45, 55, 70ns 45, 55, 70ns 45, 55, 70ns

*Alsa available as Law Pawer Battery Backup CMOS SRAMs with Idr of 10 μ A (typical Icc at 2V at 25° tentigrade) inmos 🌐 and IMS the trademarks of the INMOS Group at Companies



Circle 11 on reader service card

digelec PROM & Logic Programmers

1-2-3-4 AT A TIME MAKES PROGRAMMING AS EASY AS 1-2-3-4



MODEL 825 SET PROGRAMMER

• PROGRAMS:

- □ Up to 4 devices simultaneously with the same or different data.
- 16K to 1024K Bit E²/EPROMs from all manufacturers (more than 220 devices)
- Intel (87 xx) and Motorola (68701/68705, 28- and 40-pin) single-chip micros

• FEATURES:

- 8, 16, 32 bit or GANG operations
- 64K Byte standard RAM
- (expandable to **256K Byte**)
- □ Built-in UV eraser
- Plug-in SOFTPACK cassette for do-it-yourself software updates
- Programming Verification at 3 VCCs
- Fully programmable VCC & VPP for future programming needs
- Detects Device type (signature)
- Detects misplaced device

• SUPPORTS:

 5 different programming algorithms, including Intel Intelligent and Quick-Pulse, AMD Flashrite

• OFFERS OPTIONALLY:

- SOFTLINK remote control software for IBM PC/XT/AT
- PLCC module
 Adapter for 1 M bit EPROMs and Motorola micros

digelec

USA: DIGELEC INC., 1602 Lawrence Avenue, Ocean, New Jersey 07712 Tel: (201) 493-2420 Fax: (201) 493-2426 Tix: (230)754098 EUROPE: DIGELEC A0, Dorflistrasse 14, CH-8057 Zurich, Switzerland Tol: 01-312 46 22 Fax: 01-312 46 66, Tix: 823795 dige ch

LETTERS

Clearing the air

To the editor: I would like to take this opportunity to thank you for including Xydar RC-210 [*Electronics*, Feb. 5, 1987, "Polymers Yield Strong IC Packages," p. 103] and also to call to your attention one small mistake that was made in the article as the result of our release being unclear.

The last paragraph covering cost is technically incorrect. The \$7.35 to \$9.75 per pound price for orders of 10,000 pounds or more pertains to the entire line of Xydar product grades. The RC-210 grade, to which the article refers, sells for \$9.75 per pound for quantities of 10,000 pounds or more. We wanted to bring this to your attention in case a reader may have a question.

> Dan Love Dartco Technology Center Augusta, Ga.

Technology by design

To the editor: You stated incorrectly that "[Intel acquired] the CHMOS-based [erasable programmable logic device] technology from Altera Corp..." [*Electronics*, Feb. 5, 1987, p. 23]. Actually, it is Altera that "acquired" the use of Intel's CHMOS EPROM technology for development of EPLD designs. Intel is an alternate source for EPLDs designed prior to 1986 by Altera on Intel's proprietary CHMOS technology.

Mohammad Aboobaker General Manager EPLD Operation Intel Corp. Folsom, Calif.

□ Reader Aboobaker interprets "technology" to mean process. It was used to mean "technology of design."

The IEEE needs you!

To the editor: The IEEE is sponsoring the Computer Dictionary project to produce a dictionary of computer-related terminology. Technical reviewers are needed for definitions for the Hardware section. Anyone interested should contact Mary Yee, Membership Coordinator, P610 IEEE Computer Dictionary Working Group, Logicon, 475 School St., S. W., Washington, D. C. 20024; (202) 646-2148.

Mary Yee IEEE Inc. Washington, D. C.

What's the number?

Correction: In the Editorial Index for the Feb. 5 issue of Electronics, an entry for Silicon Compilers Inc. carried an incorrect phone number. The correct number for the San Jose, Calif., company is (408) 371-2900.



A diagnostic tool that functions when your computer won't. Works when you can't boot diagnostic software or have no video output! Shows exactly what activity is taking place on the system bus. Reduces troubleshooting time and board swaps. The Crowcard has proven useful to trainers AND repair shops alike. Observes supply voltage, address and data lines, clock, I/O and memory activity, interrupts. DMA, wat states and parity errors on the bus! Simplifies isolation of component failure. Easy to use and comes with its own tutorial diskette!



COMING SOONIT! THE CROWCARD II-AT The Crowcard II-AT monitors the full AT expansion bus' Features include a data capture mode to "freeze" a bus state which normally lasts less than 1/1.000.000 second! Nothing else this inexpensive can give you this capability Hardware and software wizards alike have been asking for this worldwide! Call or write for prelimmary pricing and availability.



Circle 117 on reader service card





You can do something about pollution: Join the Woodsy Team and pledge to help keep your environment clean.

Forest Service-USDA

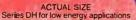
A switch smaller than an IC.


But what about reliability? Long life? Not to worry...it's a Cherry. It's the sub-subminiature tweezer-sized ultimate snap action switch you want. Send for the specs. You'll see.



SWITCHES

3600 Sunset Avenue, Waukegan, IL 60087 • (312) 360-3500






Brickwallers. Automateable sockets from AMP.



DIPLOMATE ZP inline socket stacks up for maximum board packing. Designed for sideto-side. end-to-end mounting on standard centers.



Just what you need for tight stacking — AMP DIPLOMATE sockets with zero clearance requirements allow end-to-end, side-by-side brickwall insertion.

And just what you need for maximum productivity—closetolerance soldertails and robotic pick-up details support automated insertion equipment.

All of this comes with the design consideration you expect from AMP: position data on our throughhole sockets are compatible with surface-mount versions, increasing your options for both technologies.

And all of this is available on the broadest line of board-mount socketing products in the industry —all standard sizes in single and dual-leaf types, ladder and solidbody types, with the platings and housing materials you need.

In addition to our SLs and DLs, of course, we have others. SIMMs.

AMP and DIPLOMATE are trademarks of AMP Incorporated

SIPs. Test and burn-in sockets. One that straddles a decoupling capacitor, with clearance to probe or replace. And our latest: side and end-stacking ZP sockets for zig-zag inline pin packages.

Call (800) 445-6046 for the name of your nearest AMP Distributor. Or for literature call (717) 780-4400 and ask for the AMP DIPLOMATE Desk. AMP Incorporated, Harrisburg, PA 17105-3608.

AMP dual and single leaf sockets —ideal price/performance choice. DL version with true closed bottom design eliminates flux/solder contamination.



Tight space test and burn-in: our high-temp HT and slide actuated LF test sockets.



SIMM sockets—in single or dual versions—offer vertical or slant mounting for high-density, low profile. Straightforward,straight-in insertion requires no clearance from adjacent components.

Interconnecting ideas



HOW TO COMPETE IN WORLD ELECTRONICS ...

There's a quiet revolution taking place in the UK electronics industry...

The design and manufacture of electronics products has exploded in terms of volume, complexity and range of applications. At the same time, the investment needed to manufacture competitively, in this technically dynamic market, has stretched the resources of even major companies.

In the UK, the need to provide sub-contract production capability to manufacture electronic assemblies, in any volume, and to stringent quality standards, has been met by one company. A company with the capital resources, the experience and the vision to provide a complete manufacturing service.

That company is the AB Electronic Products Group.

AB, over the past 2 years, has invested more than \$30 million in the very latest electronic design, production, and test equipment. With four UK sites covering over 200,000 square feet of purpose built electronic assembly facility, and a wealth of design, procurement and manufacturing experience, AB has assembled a world-beating force in electronics manufacture.

AB provides this design and manufacturing partnership for an ever-increasing number of successful companies, including many internationally known names, such as IBM, Jaguar, BT, British Aerospace, and General Motors.

Providing a Design and Development team with an unequalled range and depth of experience, together with the latest CAD techniques.

> Surface mount 'Pick and Place' Machine, at AB's Microelectronics Plant.

AB's latest 'Wax-cut' Flow Solder line, part of a total Group capability of eleven complete lines.

INVESTMENT

A procurement team which buys over \$150 million of materials and components every year, with all the buying power, computer scheduling and quality control that this entails. And providing complete production lines which can handle from as little as 50 up to 150,000 fully assembled products per month. To find out more about the manufacturing service AB can provide your company or if you need to discuss current projects requiring assembly capability, contact Doug Mapplebeck, Director New Business Development.





AB Electronic Products Group Pic Abercynon, Mid Glamorgan, United Kingdom, CF45 4SF Tel: 0443 740331

"Precision Photography, Inc. Wanted the Most Accurate Laser Photoplotter Available for Printed Circuit Board Film. Pentax Gave Us That, and a Couple of Profitable Benefits."

— Charles Black

Vice President, Operations Precision Photography, Inc.

"W∈ turn out a lot of PCB Film at PPI. We had two laser and

> two vector-type plotters and needed another unit. Accuracy to the highest degree possible was the first consideration in the new laser photoplotter. Pentax showed superior overall image quality and exceptional line edge sharpness, so we selected it. An additional major benefit is the flexibility of the front-end system. We can now handle a lot of widely varied inputs thanks to some very clever things the Pentax system can do. A productivity benefit is the Automatic Film Loader. It does what it says,

letting the plotter run virtually unattended day and night. All in all, the Pentax Laser Photoplotter lets us do what we need to do: Give our clients the best printed circuit board film they can get, and deliver it on time."

The Pentax 3655 Laser Photoplotter is a flatbed unit featuring full panelization capability, a powerful front-end computer and exceptional film quality. Let Pentax show you how this affordable system upgrades PCB film production.

Call us now at (303) 460-1600.

Precision Photography, Inc., a leading independent supplier of printed circuit board film, is located in Anaheim, CA. (714) 632-9000.

880 Interlocken Parkway Broomfield, Colorado 80020 Telephone: (303) 460-1600 Fax: (303) 460-1628 Western Region: (714) 859-0810 Central Region: (303) 460-1613 Eastern Region: (603) 642-4506

KNOLOGIES

High-powered workstation productivity for CAE/CAD applications.

No matter what your Computer Aided Engineering or Design demands might be, Digital offers a solution that can boost your productivity. Only Digital provides a full range of VAXstation[™] workstations and integrated computing resources to meet even your most compute-intensive applications.

Our integrated approach not only increases product quality, but also lowers product development costs and speeds up time to market. Plus, Digital's integrated circuit and printed circuit board design tools let you address every step of the process from design concept to finished product. To learn more about how you can be more productive and more competitive, write:

Digital Equipment Corporation, 200 Baker Avenue, West Concord, Massachusetts 01742. Or call your local sales office.



© Digital Equipment Corporation 1987. The Digital logo and VAXstation are trademarks of Digital Equipment Corporation.

MARCH 19, 1987

ELECTRONICS NEWSLETTER

IBM GETS SET TO UNVEIL ITS NEXT GENERATION OF PCs...

Computer-industry insiders say IBM Corp. will completely revamp its personal computer product line in early April. Such a move has been anticipated for nearly two years, but speculation about the new generation has been heating up in recent weeks. The new lineup is likely to include two lowend machines, at least one of them powered by Intel Corp.'s 8086 processor; two midrange computers built around 12-MHz 80286 microprocessors; and a new super PC that will sport Intel's powerful 32-bit 80386. They will supplant IBM's original PC, as well as its more powerful XT and AT models.

... AND THE QUESTION IS: WHAT WILL THE OPERATING SYSTEM LOOK LIKE?

While IBM prepares to unveil its new personal computer line, computer software companies are anxiously awaiting the design details. Still unclear is how open IBM's new systems will be and what operating software is to be offered. On the low end, PC-DOS will almost certainly be the operating system of choice, but on the upper end, IBM could go several ways. It could offer the first version of New DOS from Microsoft Corp. as an option, for example. New DOS, aimed at the 286 and 386 processors, would use the protected-memory feature of the 286 to allow the running of advanced application programs using large physical and even larger virtual memory. An upgraded version of New DOS, taking full advantage of the 80386's additional features, such as virtual-machine capability, should follow in late 1988 or early 1989. Also, Microsoft reportedly has developed a new version of DOS 3.2 that can use the virtual-machine feature of the 80386 to run multiple programs concurrently. Another scenario has IBM offering a proprietary operating system. A closed super-PC with a System 370-style operating system is also possible. \square

TI'S THIRD-GENERATION DSP CHIP IS ON THE WAY

Texas Instruments Inc. intends to boost digital signal processor performance substantially with a next-generation DSP chip it is developing under the code name Brahma. The part, which will be designated the TMS320C30, increases the data and instruction-word widths to 32 bits, compared with the 16 bits used in TI's current line of DSPs. The 1- μ m CMOS chip, which will have a 60-ns cycle time, is capable of executing 33 million floating-point operations/s, since it performs parallel operations in a single cycle. The chip will contain two blocks of dual-access 1-K-by-32-bit random-access memory and will also have a block of dual-access 4-K-by-32-bit read-only memory. With an address range of 16 million 32-bit words, the chip can access off-chip memory, and it boasts an on-chip direct-memory-access controller. TI managers in Houston will not confirm these reports, but company engineers will discuss the chip at the International Conference on Acoustics, Speech & Signal Processing on April 6-9 in Dallas.

ANOTHER STARTUP TAKES AIM AT CRAY'S SUPERCOMPUTER BUSINESS

Now there are three U. S. companies vying to design and build the fastest computer in the world. Chopp Computer Corp. joins Cray Research Inc. and ETA Systems Inc., both of Minneapolis, in competition with Fujitsu, Hitachi, and NEC, all of Japan. Chopp, La Jolla, Calif., has developed a new supercomputer architecture for its forthcoming machine with performance 10 times that of Cray's X-MP product line, the company claims. The new architecture relies on a large-word instruction format to pack nine instructions into each 60-ns clock period. The company will show a prototype system at the First World Supercomputer Exhibition in Santa Clara, Calif., in May.

MARCH 19, 1987

ELECTRONICS NEWSLETTER

FUJITSU'S BID FOR FAIRCHILD COULD BE ENDANGERED BY TRADE BATTLES

The pending takeover of Fairchild Semiconductor Corp. by Fujitsu Ltd. may fall victim to the mounting trade dispute with Japan. Secretary of Commerce Malcolm Baldrige said last week that he wants "Cabinet-level discussions to look into the ramifications of the proposed acquisition—trade, antitrust, and national security." The Justice Department has been investigating the deal, but Fairchild officials say they are 100% sure the deal will go through, since the two companies' product lines do not overlap. Gene Norrett, of market researcher Dataquest Inc., says the deal is in trouble because the Commerce Department wants to use the sale as a weapon to fight alleged Japanese trade restrictions and to reduce the current trade imbalance between the U. S. and Japan.

GE READIES ITS 0.8-MICRON CMOS PROCESS

General Electric Co. may still be trying to peddle its merchant chip busi-Genesses to the highest bidder, but the company is certainly not moving out of semiconductor technology. "Our relationships with the commercial divisions are as if they're going to be with us forever," says Kenneth Pickar, manager of the Electronics Laboratories at the company's Corporate Research and Development Center in Schenectady, N. Y. That relationship will be tested in the coming months, when the labs transfer GE's most advanced $0.8-\mu m$ CMOS process—the result of its Very High-Speed Integrated Circuits effort, which is not under a government contract—and the team that developed it to the company's design center at Research Triangle Park, N. C. Meanwhile, another team in Schenectady is already working on GE's next-generation 0.5- μm process.

NCR MAY SELL ITS NEW MULTIBUS II CHIP SET COMMERCIALLY

■ ook for NCR Corp.'s Microelectronics Division in Colorado Springs, Colo., to spin out a family of circuits for use with the Multibus II 32-bit bus standard. The NCR chips, designed for the company's Tower 32/800 computer, are being considered for sale on the open market. Premier among the group is a three-chip protocol handler that takes aim at the single-chip message-passing coprocessor offered by Intel Corp. and VLSI Technology Inc. [*Electronics*, April 21, 1986, p. 17]. The chips can handle all Multibus II communications modes supported by the MPC. But the NCR circuit set contains five built-in direct-memory-access channels that make possible memory-to-memory transfers of data packets up to 1-K bytes long, compared with the MPC's maximum of 32-byte data packets. The chips can also receive direct-memory-access transfers simultaneously from up to 20 processors using an interleaved packet approach, which can increase throughput in multiprocessor systems, NCR says.

MOTOROLA, NORTHERN TELECOM TO DISCLOSE MORE ISDN CHIPS

Notice the overhead on terminals by filtering out data frames not addressed to the integrated on terminals by filtering out data frames not addressed to the integrated on terminals of the other at a frames not addressed to the overhead on terminals by filtering out data frames not addressed to the first quarter of next year.

0.7µ CMOS 64K SRAMS

This blazing 64K SRAM, with 12ns address access time, is twice as fast as any non-Performance 64K. It joins our family of 64K architectures—all with 6 transistor storage cells to optimize for performance, margins, temperature range, and supply tolerances.

		Com'l	Mil
P4C187	64K x 1	12ns	15ns
P4C188	16K x 4*	17ns	25ns
P4C164	8K x 8	20ns	25ns
	ole: Common I/	O with outp	ut enable

For optimal packing density, our standard 64K SRAMs are delivered in the popular 0.3" package widths, in either hermetic or plastic.

But that's not all. While others are still trying to catch up to the pace set by our 0.8 micron channel lengths and 2.75 micron metal pitch, we have pushed the frontiers of technology out even further. Now Performance's PACE Technology™ features 0.7 micron effective channel lengths, and 2.25 micron metal pitch. (As we've said before, metal pitch is the design rule that separates the men from the boys in VLSI technology.)

All of our chips are made here in our Sunnyvale facility for six-inch wafers, which has now attained Class 1 status.

Memory technology with the highest speed and greatest density gives you faster systems at a lower cost. So don't be left behind. Call the company that is ready to deliver the performance your system needs.

> Performance Semiconductor 610 E. Weddell Drive Sunnyvale, CA 94089 Telephone: 408-734-9000 Telex: 6502715784 FAX: 408-734-0258

© 1987 Performance Semiconductor Corporation. PACE Technology is a trademark of Performance Semiconductor Corporation.



PERFORMANCE SEMICONDUCTOR SHATTERS THE SPEED BARRIER with a new CMOS 64K x 1 SRAM



"It is with enormous pride in the achievements of the employees of our young company that we are able to announce that our technological pace is accelerating. Our engineers and scientists are smart, dedicated, and focused. New levels of technical productivity are being eslablished every month. We are at the tip of the tablished every month. We are at the tip of the technology vector into the future and we intend to stay there."



I want a faster system! Please send me detailed information on your SRAMs.

JAME	
TITLE	
COMPANY	
ADDRESS	
PHONE	

PRODUCTS NEWSLETTER

HITACHI'S 64-K RAMs BOAST 7-ns ACCESS SPEEDS

igh speed and low power dissipation make Hitachi Ltd.'s new 64-K-by-1-bit emitter-coupled-logic random-access-memory chips ideal for supercomputer main memories and as second-level caches in mainframes and superminis. Access speeds of 7 ns typical and 12 ns maximum, at a typical dissipation of 420 mW, are obtained by implementing the chips in a 1.3-µm bipolar-CMOS process that the Japanese company calls Hi-BiCMOS. It provides 1.6 times the speed of the company's 64-K chips in 2.0-µm Hi-BiCMOS. The new devices consume only 60% of the power of conventional 16-K products and have four times the capacity, but are only 1.2 times their size. Versions compatible with the input-output interface of both Motorola Inc.'s ECL10K and Fairchild Semiconductor Corp.'s ECL100K, the two most popular versions of ECL, are available. The ECL100K version has the slightly lower maximum access time of 15 ns but typically dissipates only 320 mW. Both come in ceramic DIPs and leadless chip carriers. The ECL100K-compatible HM100490-15 costs \$143 apiece in sample quantities and \$91 in lots of 10,000. The ECL10K-compatible HM10490-15 costs \$130 each in samples and \$78 in lots of 10,000. Delivery in Japan is from stock.

SUMMATION'S TESTER HANDLES 672 CHANNELS WITH 20-MHz SPEED

Summation Inc.'s personal-computer-based digital tester can handle up to 672 channels—more than six times as many as competitive units. Its 20-MHz rate for test-vector generation can accommodate 90% of all microprocessor boards and high-pin-count custom circuits in use today. The High Speed Digital Test System can be expanded with up to eleven 32-pin modules for testing high-pin-count devices. Other modules can be added on to provide such capabilities as analog testing and the use of other manufacturers' equipment in the system. Available now, the Kirkland, Wash., company's basic 32-pin system costs from \$25,175 with a Wyse Corp. personal computer as the platform, to \$28,650 with Compaq Computer Corp.'s 32-bit Compaq 386. Each 32-pin DSR10 expansion module costs \$4,250.

DATACUBE SHARPENS IMAGE-RECOGNITION ABILITY WITH NEW BOARD

Datacube Inc. is adding a second-generation edge-sharpening computer board that permits finer manipulations of video or acoustic signals to its MaxVideo product line of 18 real-time digital signal-processing boards. The Peabody, Mass., company's latest board, the VFIR-MKII, enhances edges by expanding the size of the kernels used in image processing from the 3-by-3 pixels of its predecessor to either 8-by-8 or 64-by-1 pixels. Several MaxVideo boards, which run on VMEbus-based work stations, are usually linked together for the image-recognition tasks necessary in robotic control, factory automation, artificial intelligence labs, and the development of autonomous land vehicles. Available now, each VFIR-MKII board costs \$7,800.

ROCKWELL MODEM TRANSMITS FACSIMILE INFORMATION AT 14,400 BITS/S

Asynchronous, half-duplex modem board from Rockwell International Corp. that handles facsimile transmissions at a 14,400-bit/s clip promises to boost throughput by 50% over existing 9,600-baud equipment operating under the CCITT V.29 facsimile standard. The R144HD can run over public telephone lines as well as leased lines, according to the Irvine, Calif., company. The board will appeal to original-equipment manufacturers with applications in still-frame video telephone equipment, electronic publishing, and similar systems. In quantities of 1,000, the R144HD costs \$140 each. Shipments begin in April.

YOU'VE READ A LOT LATELY ABOUT DSP.

NOW HERE'S THE LAST WORD.



With all the talk about digital signal processing these days, it's hard to know what to believe. At Zoran, we'd like to make it easy for you.

For us, DSP isn't just a sideline, as it is at other companies. It's the bottom line. Because it's all we do.

Which means we strive to achieve only one objective. Developing the high-performance DSP products you need for faster, easier system design.

As evidenced by the Zoran Vector Signal Processor (VSP)[™] and Digital Filter Processor (DFP).

Two new signal processors that enable you to do something you've never done before. Like design your system from the top down.

With a systems perspective in mind, which enables you to focus on your application, instead of on your implementation.

Using single, highly integrated system-processor devices that use parallel processing to deliver all the speed of building

© Copyright 1987 Zoran Corporation WX is a trademark of Digital Equipment Corporation VSP is a trademark of Zoran Corporation LD NMFT.128 MEA:IN_DOTA : LOAD 128 POINTS FFT NMFT:128 FPS:64 LPS:1 : DO 128-PT FFT ST NMFT:128 MEA:OUT_DOTA : STORE 128 POINTS

World Radio History

blocks. Without all the hassles of discrete components and extensive programming.

What's more, you'll design your system in a lot less time. At a lower cost. And with greater ease and flexibility than you ever thought possible.

Best of all, we're shipping products now. Instead of simply announcing them. Which means you don't have to wait to get the jump on your competition.

High performance never looked so easy. We didn't think it was enough for the VSP and the DFP to be the fastest DSP devices. So we also made them the easiest to use.

We developed proprietary

architectures and optimized them for faster, more efficient execution of embedded DSP algorithms, such as FFTs and FIRs.

And we slashed programming time with a highlevel instruction set that shrinks hundreds of lines of code to a mere handful, speeding system design.

On top of that, we developed a modular design that lets you configure multiple VSPs and DFPs in parallel to achieve even higher performance.

And we utilized proven double-layer metal CMOS technology for lower power consumption and higher reliability.

VSP: Powerful vector processing capability. Until now, you needed the power of an array processor if you wanted to do vector processing. But that

> was before Zoran developed the Vector Signal Processor.

Three simple VSP instructions execute a 128-point complex FFT in 237 microseconds. The world's most powerful DSP processor. And the first to process data in blocks, or vectors, instead of processing only one input at a time, as is the case with scalar processors.

Which means you can easily achieve bit-slice performance with a single component. And you can do it in a lot less time.

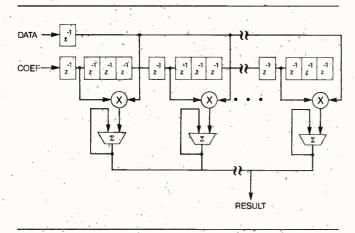
Because our embedded high-level instruction set eliminates the need to write lines and lines of code.

So you can concentrate on your end application, instead of getting bogged down in the details of software implementation.

And with our unique VSP architecture, multiple tasks, such as managing the bus interface and executing algorithms, are handled concurrently for even faster operation.

A 1024-point complex FFT for example, takes just 2.6 ms with the VSP. Using only a kernel of three simple instructions.

The VSP also provides better dynamic range, thanks to the use of 16-bit block floating point arithmetic. Which retains the precision of the original signal during FFT operations.



DFP architecture utilizes parallel processing to deliver 320 million operations per second.

DFP: Faster FIR filtering with parallel processing. Designed for extremely high-speed FIR filtering and 2D real-time convolutions, the DFP family delivers the high performance of building blocks. But with the high integration of a single device.

Each DFP consists of four or eight filter cells configured as a unique parallel-processing system. Each cell contains an 8×8 or 9×9 bit multiplier, a 26-bit accumulator and three decimation registers.

And with each cell computing 20 million additions and 20 million multiplications per second, the DFP is capable of performing 320 million operations per second. At a blazing 20MHz throughput. So you can easily convolve images in real time.

Moreover, you can cascade multiple DFPs for higher-order filters, or implement them in parallel for even greater precision.

All the tools and support you'll ever need. Most DSP support doesn't give you much to lean on. So we decided to provide you with all the help you need to shorten your development cycle and get to market faster, ahead of the competition.

Like VAX[™] and PC-based hardware and software tools that let you simulate a complete DSP application. In-depth training classes and seminars. And comprehensive application notes and application assistance from experts in DSP system design.

All of which explains why the Digital Filter Processor and Vector Signal Processor are currently in use in such computation-intensive applications as image processing instrumentation and highspeed communications.




Comprehensive hardware and software development tools shorten your time to market.

Get the word on Zoran. For a *free* **Zoran databook,** call 1-800-441-2345, ext. 99 (in CA) or 1-800-556-1234, ext. 99 (outside CA).

Or write Zoran Corporation, Dept. MC, 3450 Central Expressway, Santa Clara, CA 95051. We'll get the word out to you.

THE LAST WORD IN DSP. ZORAN

THE FIRST NAME IN DIGITAL SCOPES



1

The Acquisition.

With sweep speeds from days to nanoseconds and resolution up to 15 bits, the 4094 digital 'scope can capture the most elusive signals. Every plug-in has 16K of memory, viewable trigger set-up and independent pre- or post-trigger delay on each channel. Signal averaging is standard and our

latest 10 MHz/12-bit plug-in even offers real time manipulation of the incoming signals. With two plug-ins the 4094 can record four channels simultaneously. Or even

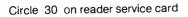
monitor two slow signals and capture high speed glitches at the same time. All under computer control or via manual operation: whatever your application demands.

The Analysis.

Expand and examine any waveform feature in detail. Use the dual cursors and numerics to measure the time or voltage of any point. Compare live or stored waveforms with each other or with pre-recorded references. Store signals on disk manually or automatically. Use pushbutton programs to manipulate the data or send it to your computer via GPIB or RS232 interface. Complete your report with a hardcopy plot using the XY/YT recorder or digital plotter outputs.

First Time, Everytime.

Don't miss important data because of set-up errors. From the World's first in 1973 to the latest models, Nicolet 'scopes are easy to use. Find out how they can be the quickest solution to your signal problems. For more information call 608/273-5008, or write Nicolet Test Instruments Division, P.O. Box 4288, 5225 Verona Road, Madison, WI 53711-0288.



Electronics

WILL SEMATECH FLY? THE NEXT **THREE MONTHS WILL TELL**

ITS SUPPORTERS MUST OVERCOME OBSTACLES OF FINANCING AND | FGAI ITY

NEW YORK

Now comes the hard part. With Se-matech finally getting a green light from the Semiconductor Industry Association, the consortium that some consid-

er the last, best hope for the U.S. chip industry must make its way through an obstacle course of organizational, legal, and fiscal hurdles.

The industry leaders and their government allies who are driving Sematech-the name stands. for Semiconductor Manufacturing Technology-are deploying along three major fronts to meet a legislative deadline of the Fourth of July. At stake is the future of a cooperative effort to develop advanced manufacturing techniques for semiconduc-The three hurdles:

Deal with the companies made unhappy by the SIA's decision March 2 that Sematech will produce limited, prototype quantities rather than go into fullscale manufacturing. They must also determine the role that makers of semiconductor-manufacturing equipment will play in the consortium.

Persuade Congress to grant an antitrust waiver.

Convince Congress that Sematech is worth \$100 million to \$200 million a year of the Pentagon's money.

The Sematech promoters must move

quickly. The Senate's Subcommittee on Defense Industry and Technology has al-

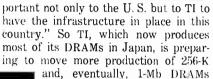
ready begun hearings on Sematech in a tight schedule designed to get legislation on President Reagan's desk by July 4.

tor makers in an attempt to YES AND NO. Junkins, left, is positive, but pioneer Petritz says no

stave off Japanese competitors, to the idea of a government-backed semiconductor consortium.

Meanwhile, the industry is abuzz with speculation and opinion. For example, there is some surprise at Texas Instruments Inc.'s support of Sematech. The company stayed in the 256-K dynamic random-access-memory business when just about all other American makers quit, leaving the market to the Japanese. TI has been betting its decision will give it the process lead, so many observers figured the company would oppose any cooperative effort.

But, says executive vice president William N. Sick, "We believe it is im-



back to Texas. President Jerry R. Junkins

adds, "We are a member of SIA. so I don't think we should boycott something that is as important to our industry as the SIA believes Sematech is." Yet Junkins has doubts, based on the competitive nature of the chip business, "You can get a couple of companies together for a specific purpose and move forward. but I frankly am not sure if we can go on for several years in general research," he says.

At least one industry pioneer raises his voice in condemnation of the consortium. "I'm very

much opposed to the notion that we have to have the government spending money on R&D," says Richard Petritz, who helped found Mostek Corp. and then, with money from the British government, Inmos Ltd. "The R&D should be handled the way it always has been-by industry. It really pains me to see some of the old entrepreneurs trying to get this kind of money from the government." Petritz believes innovation is the solution to the industry's current problems. "If you are going to ask the government for money, ask it for invest-

A NEW LOBBYING GROUP JOINS THE FIGHT TO SAVE R&D TAX CREDITS

Even as Sematech, the semiconductor industry consortium, inches ahead, sponsors of a new lobbying group that has been dubbed Coretech are working on an agenda to set the federal policy on research, which they hope to present to the second session of the current Congress. Established in January, Coretech is supported by some 30 companiesamong them Apple Computer, Hewlett-Packard, IBM, and M/A-Com-and more than 60 universities. It also has on its membership rolls a dozen trade associations and some research institutions.

The immediate concern of Coretech is to make permanent the research and development tax credit and the university basic research credit, both of which are scheduled to expire at the end of 1988, and to kill a proposal to make companies allocate some domestic research costs to income from foreign sources. It has already been instrumental in getting legislation introduced to keep the R&D tax credit and restore its 25% incremental rate, which had been cut by the Congress to 20%.

However, once these fires are out,

Coretech intends to sponsor public policy debates that will result in a legislative package on R&D. "R&D policy is part of tax policy," says Robert Rosen-zweig, president of the American Association of Universities and a member of Coretech. "The House Ways and Means Committee and the Senate Finance Committee are not trained in R&D." Adds Joseph A. Saloom, vice president of M/ A-Com and chairman of Coretech. "The last tax bill reflected a lack of [congressional] understanding of the research process." -Clifford Barney

ments in new companies, not in setting up national labs," he adds.

Just the same, the SIA is moving ahead. When its directors met in Washington in early March to approve the consortium, they also decided that although the operation will include a world-class production facility, it will produce only enough chips to prove the processes. That is regarded as a victory for the TI-IBM Corp. view, as opposed to the full-scale volume production proposed by a faction led by Intel Corp. and National Semiconductor Corp. It is still not clear whether this decision is final, or whether it will drive out any potential backers. The final decision has a vital impact on the antitrust question.

Then there is the matter of how to work the equipment makers into the equation. Since Sematech's emphasis will be on manufacturing processes rather than new chips, the role of the equipment houses could be pivotal. But there are still no details. The requirements for joining Sematech will be the same as those for the SIA, except that members must be U.S.-owned. "We don't know our role in Sematech yet," says Larry Kolito, the Semiconductor Equipment and Materials Institute's liaison with the Semiconductor Research Corp., an SIA operation that sponsors university research.

PRECEDENT CITED. Another critical matter is the question of antitrust. The SIA has assigned Jon E. Cornell, senior vice president of Harris Corp.'s Semiconductor Sector and an SIA board member, to investigate that issue. Washington experts believe there is a precedent for writing an antitrust exemption into a bill authorizing funds for Sematech: the arrangement by which the federal government has long supported the U.S. aviation industry, through the National Advisory Committee on Aeronautics and its successor, the National Aeronautics and Space Administration.

Work has already started on the final hurdle-financing. Sen. Jeff Bingaman, a New Mexico Democrat, laid out for SIA directors a tight schedule of hearings designed to meet his Independence Day deadline. Bingaman, chairman of the Armed Services Committee's new Subcommittee on Defense Industry and Technology, started hearings on government funding on March 9. Officials of the federal science establishment were to testify on such issues as competitiveness, security, and technology transfer.

A week later, industry leaders were to testify, and on April 1 sessions will be held to elicit more detail on proposals for Sematech. Then, during the week of April 20, the subcommittee will vote on the Sematech proposal.

Among what the senator calls the bigpicture questions facing his subcommittee are: How far should the government go in supporting industry? How should the government deal with the sticky issue of splitting the consortium's cost between stockholders and taxpayers-and how can they split the benefits? When should the government cut off funding and under what conditions?

Underlying all of this is the sense among subcommittee members, and apparently among others in Congress, that they should more seriously consider how

CONSUMER ICs

to better integrate the country's defense policies and the economy overall. A serious look at this issue is "long overdue," Bingaman says.

And looming over all is a deadline. If the SIA and the industry don't get what they want this time around, they'll have to wait until next year. And that, some executives believe, may be too late.

-Clifford Barney, with J. Robert Lineback and Ron Schneiderman

IC REDESIGN EXPANDS SMART-POWER MARKET

AUSTIN. TEXAS

A n all-out drive by a Japanese cam-era maker to regain the top spot in 35-mm sales has resulted in a new market for Motorola Inc.'s smart power ICs: battery-powered consumer applications. The windfall is the result of a redesign of the chips to fit inside a camera and use as little power as possible.

The chips are a motor controller, the MPC1710, and a power FET, the SFX10. Canon Inc. is already using them by the thousands in its two new digitally controlled single-lens reflex 35-mm cameras, the EOS (for Electro-Optical System) 620 and 650. Introduced in March, the EOS line is Canon's bold bid to leapfrog archrival Minolta Camera Co., which jumped to No. 1 in 35-mm cameras in 1985 with Maxxum, the industry's first SLR camera with a built-in autofocusing subsystem.


Motorola had to shrink the motor controller 25% and the power FET 30%, and

do it in a hurry. "Canon wanted high-volume deliveries from day one. We had to follow the learning curve much faster than normal," says Daniel Artusi, director of marketing for Motorola power transistors, the proprietary TMOS process, and smart power prod-ucts in Phoenix, Ariz.

For the 1710, Motorola adapted the design and mixed bipolar-CMOS process of a high-current motor-controller chip, which is already being sold for automobiles and industrial equipment. The result is a bidirectional motor-controller IC that runs at a peak current of just 3 A instead of up to 40 A, as required in many automotive and industrial systems. Besides shipping it to Canon, Motorola is offering the chip in the lowvoltage market for use where battery-powered bidirectional motor control is needed, such as toys and small robots. It sells for \$2.95 in quantities of 1,000.

The SFX10 custom power FET has more than four times the cell-packing density of Motorola's other current TMOS products. The chip contains a little more than 2 million cells/in.² and has less than 130 m Ω of on resistance. Motorola product managers say the 8-pin power FET is likely to become a volume commodity product soon.

LOADED. Canon's smart new cameras are memory-loaded systems that can actually contain more memory than many of the early home computers-up to 65-K bytes. A collection of slave microcontrollers and processors, under the control of Motorola's 8-bit EEPROM-based 68HC11, performs a variety of tasks in addition to autofocusing: exposure setting, flash control, and high-speed film advance. The 68HC11's EEPROM eliminates the need for potentiometers, instead storing camera-calibrating bits in the microcontroller's nonvolatile memory.




COMING YOUR WAY. The power FET redesigned by Motorola should soon become a volume product.

Work on the smart power products was an engineering challenge that began at Motorola in the fall of 1985. For starters, the motor-controller chip not only had to squeeze into the siliconpacked camera body-Motorola's 5-µm

BiCMOS process was shrunk to 3 µm—but it had to match the lowpower needs of a lithium-batteryoperated camera. There also were process changes, such as the use of shallower junctions, says Gary Fay, device design manager for power MOS/IC products. Since operating conditions would not vary as much as in autos and factories, temperature and current-compensating analog circuits normally included on the company's MPC1700 were dropped. This meant finer-line processes for peripheral control logic surrounding the four power FET transistors.

lectively turning on the transistors of the H-bridge.

Measuring 100 by 130 mils, the chip contains four 3-A power transistors for the H-bridge, an interface circuit for direct input of data from the microproces-



The direction of a motor and brak- MIXED PROCESS. For the motor controller, Motorola rede- trols the camera's power bus. ing action can be controlled by se- signed a chip that has a mixed bipolar-CMOS process.

sor, and a level shifter that interprets signals from a host to drive the onboard power transistors. It also has a charge-pump that increases voltages over battery levels and a new motor braking device that stops motors sud-

denly by turning on the two lower transistors of the H-bridge.

To get a lower on-resistance in its new TMOS power FET, Motorola also modified and shrunk its process, adding bonding pads to the 63-by-83-mil die. Multiple wires and leads also were added to the SFX10 package to further lower on-resistance. It has a minimum breakdown voltage of 15 V and will handle drain current of 2 A.

One 1710 chip is used in the camera's motor drive, exposing three frames a second during shooting. A second chip rewinds the shutter spring. The power FET chip con-

-J. Robert Lineback

OPTICAL MEMORIES

GE ROILS THE INTERACTIVE-CD WATERS

SEATTLE

new method of packing full-mo-tion video onto compact disks could position General Electric Co. to blow open the market for computer-based CD applications. Full-motion video is so data-intensive that until now, the 5¼-in. disks-which can hold more than 80 minutes of audio information-couldn't hold much more than half a minute of video. But now GE says it can record up to 72 minutes of video on a single disk.

The development is a milestone in the evolution of CD read-only memory, which has been struggling largely because the applications for which it has been touted, such as interactive training programs, require more video time than has heretofore been available. Researchers at the David Sarnoff Research Center in Princeton, N. J., believe their solution, involving new data-compression technology, will open up new markets for CDs.

Called DVI (digital video interactive), GE's system is similar to CD-I (compact disk interactive), which was introduced by Sony Corp. and Philips International NV a year ago. But CD-I, which supports single-frame video plus audio and text, can support only 30 s of full-motion digital video per disk.

SQUEEZING DATA. GE's system, on the other hand, uses a special data-compression algorithm to squeeze the original video signal into a form that can be stored in quantity on a CD. In playback, two custom chips expand the data for display on a computer monitor.

GE has yet to develop marketing

plans for DVI, according to Arthur Kaiman, director of digital products research at Sarnoff Labs. Indicating that several divisions within GE have shown interest in the technology, he adds that GE will maintain the development effort at Sarnoff, which GE is donating to SRI International, an independent research business based in Menlo Park, Calif. [Electronics, Feb. 19, 1987, p. 40].

Most important to GE's effort will be whether or not it can garner support for the technology among other industry

GE: 72 minutes of video on a disk, Sony-Philips: 30 seconds

players. "The reason we are making this announcement [at the second annual Microsoft CD-ROM conference in Seattle] is that we want to [establish] standards," Kaiman says. "We want to work with interested parties to make this technology happen."

The DVI project began three years ago as RCA's effort to develop a system combining computer graphics with fullmotion video for the business, education, and consumer markets. It was decided then that a system must be digital in order to offer maximum control and interactivity for the user.

The challenge was prodigious, however. Full-motion video requires that the display be refreshed 30 times/s, and a single, uncompressed TV-quality frame requires 600-K bytes of data. Making things more difficult were the limitations of the disk, which holds just 500 megabytes of data, and its drive, which reads data at only 150-K bytes/s-much too slow for full-motion video.

To get around those limitations, GE had to compress the video data by about 120 times, so that each frame could be stored in just 5-K bytes of memory. DVI also supports full-motion graphics, such as rotating three-dimensional figures, and it can combine audio, video, graphics, and text on a single disk. And since the video is digitized, it can be easily manipulated by the user.

The DVI data-compression algorithm can be run on a VAX 11/785 computer and takes about 2 minutes per frame, Kaiman says. But he adds that "we know how to compress at a rate of two to three frames/s." GE is trying to drive down the price of the compression equipment to "something reasonable."

In playback, DVI relies on the powerful new chip set to expand data stored on the disk. The chips were designed in just nine months, thanks to the use of a Genesil system from Silicon Compilers Inc. The pair, a powerful pixel-processing engine that can run 12.5 million instructions/s, and an output display processor that features multiple resolution settings, permit the simultaneous display of graphics and video, as well as other special functions. Resolution for full-motion video is 256 by 200 pixels, and GE plans to improve that to 240 by 256.

-Tobias Naegele and Jonah McLeod

LINEAR ICs

WHY ONE 'CALM' CHIP MARKET EXCITES TI

DALLAS

The eyes of Texas Instruments Inc. are focused on a major new thrust into advanced linear integrated circuits—a relatively calmer market that has been more resistant to the cuthroat competition that has bloodied the players in the digital chip arena. A critical part of TI's effort involves the creation of computer-aided-design tools, the lack of which has so far hampered linear's growth. The right tools could cut in half the time it takes to bring complex analog chips to market, the Dallas chip maker claims.

TI, which has been active in linear chips since the early 1970s, is now focusing on a number of different linear components. Among them are single-chip front-end peripherals to digital signal processors, speedy flash converters, self-calibrating analog ICs with on-board digital control logic, high-performance op amps, video digital-to-analog converters, analog-to-digital circuits, and new high-voltage flat-panel display drivers.

Work on the linear program actually started last year, and the first advanced analog ICs are now waiting for formal introduction. For example, prototypes of a single-chip DSP front-end peripheral have been given to some customers. It is believed to be one of the most complex linear ICs available.

A HAVEN. "The linear market has characteristics not found in others," says Tom Engibous, TI vice president for linear products. "It is probably more defensible against global competition. It's certainly a market where design expertise is a larger portion of the product's value. That expertise will mean fastturnaround capabilities. For chips that are not too complex, we are looking at doing designs and getting parts to customers in less than 120 days. The days of having 18 months to design a part are over."

TI is not alone in its attempts to grab more of a steadily growing analog-IC market. Recent startups and other U. S. electronics giants are also viewing the analog arena as a sanctuary from the intense competition that has driven profits out of many digital commodity markets. Market researcher Gnostic Concepts Inc. of San Mateo, Calif., predicts that U. S. linear IC production will continue a steady march from \$1.8 billion in 1987 to \$3.18 billion in 1993

One reason for the new interest in linear ICs, oddly enough, is the relative shortage of design and testing tools. The need for talented engineers and internally developed CAD tools has raised the price for entry into the field, says Eric J. Swanson, vice president at Crystal Semiconductor Corp. Since its first days, the Austin, Texas, startup has had engineers working only on CAD for CMOS designs that place analog circuits under the control of digital logic [*Elec*-



ENGIBOUS: "The linear market is probably more ing speeds, and better methods of converging simulations from linear-

tronics, Jan 20, 1986, p. 21].

The trick is dealing with the shortcomings in analog CAD and testing tools. Swanson sees as a key "the ability to get something out of inadequate simulation tools and the too-few testing tools." Robert Dobkin, engineering vice president at Linear Technology Corp. in Milpitas, Calif., agrees: "No matter how good your tools are, they won't replace a good analog designer."

Another problem, Dobkin adds, is that "with analog there are so many modes of operation and so many unknowns. You don't often find out about them until you start evaluating the actual circuit. No matter how good simulation is on complex circuits, a few things will always be missed," he says.

However, some progress is being made. Work on TI's advanced-linear design system started last year, and some pieces are being used. Crystal's Swanson says his analog designers can now

work on ICs with three times the complexity of five years ago. But, he says, "the gap is still widening between digital and analog CAD. Analog suffers from a double whammy because it is a smaller market [than digital] without the big dollars focused on it by CAD suppliers. And it is a much more difficult problem to solve compared with digital designs."

Micro Linear Corp. in San Jose, Calif., has been working on design tools for its semicustom chip customers. Today, its library of cells is available on CAD work stations from Daisy Systems Corp. and Analog Design Tools Inc. Still missing, however, are simpler user interfaces, faster work-station processing speeds, and better methods of converging simulations from linearcircuit equations, notes Ken Fields, Micro Linear's marketing manager.

In Colorado Springs, Colo., Honeywell Inc.'s Signal Processing Technologies venture is crafting engineering tools that speed simulation of digital circuits residing on analog ICs. Traditional methods based on Spice models are too slow, says Reddy Penumalli, technology director. Honeywell aims to speed up digital simulation on analog ICs by 40 to 50 times. It is also developing an analog functional simulator that, unlike transistor-level simulators, works on standard cells. In the layout area, it is writing auto-placement and -routing software for interconnection of analog macrocells. -J. Robert Lineback

COMPUTERS

APPLE'S MACINTOSH BEGINS CROWDING IBM'S AGING PC

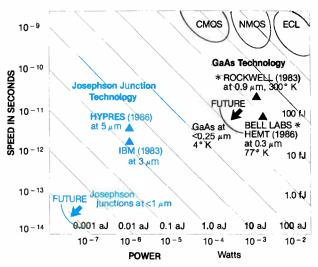
LOS ANGELES

Apple Computer Inc. has taken a major step toward becoming a far bigger threat to IBM Corp. in personal computers. With its new Open Mac architecture, the Cupertino, Calif., company has thrust itself into the mainstream corporate computing picture as IBM moves slowly to upgrade an aging product line.

Apple's new line has two models, the

Mac II and the Mac SE, for system expanded [*Electronics*, March 5, 1987, p. 21]. But it is the Mac II, with its six expansion ports, that throws open the Mac environment to third-party hardware and software developers. And Apple has strengthened a strong point: graphics. The Macintoshes always have outdone the IBM PCs in this regard, and the new Mac II can do it even better.

THE DAWN OF THE THIRD AGE IN ELECTRONICS TECHNOLOGY.



aJ = atojoule = 10⁻¹⁸ joules fJ = femtojoule = 10⁻¹⁵ joules * Obtained in ring oscillator circuits Figure 1: Chart compares Josephson junction with conventional GaAs and silicon technologies. Present day Josephson technology dissipates 1,000 times less power and operates more than 10 times faster. As the graph indicates, "future" marks an even more dramatic increase in speed at yet lower power dissipation.

speed and low power dissipation (see Figure 1), superconductivity allows the designer to take advantage of dense packaging and virtually dispersionless transmission lines. The unique properties of superconductivity will make the highest performance computer and communications systems an inevitable reality.

Fabrication technologies developed by HYPRES use refractory materials such as Nb and NbN to solve the cycling problem pre-

BRIEF SPECIFICATIONS PSP-1000

(Subject to change without notice)

INPUTS

Channels: one or two Coupling: DC; 50 ohms Voltage range: \pm 10 mV, \pm 100 mV or \pm 1 V Scales: 50 μ V/div to 2 V/div

TRIGGERING

Internal or external level, positive or negative slope

VERTICAL MEASUREMENT

(oscilloscope head) Risetime: 5 psec internal effective risetime Dynamic range: 46 dB (I.I SNR) averaged Smoothing: fast or slow response

Data points: 1024, 512, 256 or 128/waveform **HORIZONTAL**

Effective sweep speed: 5 psec to 1 nsec/div. Zoom: sweep start and sweep speed reset so time between horizontal markers fills display

DISPLAY

Data formats: 1 to 4 waveforms overlaid in separate colors on 13" screen

CRT

Measurement markers: two vertical and two horizontal markers

Magnify: any portion of the display made to fill the entire display Units:

Vertical–Volts, Ohms, reflectivity coefficient or operator-selected units Horizontal–seconds, mm, inches or operator-selected units

AUTO-WAVEFORM MEASUREMENTS

Vertical autoscales and automatic edge finder.

Parameters calculated: period, frequency, pulse duration, risetime/falltime, pulse amplitude, base magnitude, top magnitude, preshoot, overshoot and duty cycle

WAVEFORM COMPUTATION

Averaging: sum or exponential averaging Add/subtract: any two traces on display Equation: formula stored in non-volatile memory: operations include integrate/differentiate, multiply/divide and FFT/IFFT

viously associated with lead and its alloys. HYPRES also perfected the technology of manufacturing highly uniform Josephson junction switching thresholds across the wafer. As a direct result of the technology, a large number of patents are pending.

HYPRES combined revolutionary chip and cooling concepts to solve conflicting thermal, electrical and mechanical problems of these devices by bathing a corner of the IC, the portion operating in a superconductive mode, in a liquid helium spray. The other corners, less than half a centimeter away, operate at room ambient. These concepts preserved the ultra-high performance expected from Josephson junction technology and resulted in a general purpose signal processor reliably interfaced to room temperature environment through ultra-high performance connectors.

In earlier developments, chips were cooled by immersing the whole circuit in liquid helium or thermally grounding the circuit to a cold finger in a vacuum environment. It took an hour to change a sample. HYPRES invented a rather elegant cooling system to completely eliminate the vacuum and allow the user to change a sample in a minute or less. **Ask for our new brochure.** For more information or to arrange a demonstration please address HYPRES, Inc., 500 Executive Boulevard.

address HYPRES, Inc., 500 Executive Boulevard Elmsford, NY 10523. Phone (914) 592-1190.

> **BUILT-IN STORAGE** (non-volatile) Waveforms: 9 waveforms with their setups Setups: 9 complete plus 4 horizontal and vertical setups.

INPUT/OUTPUT

Direct digital plotting: annotated, color, plotters with plot title Interface: RS232C and IEEE-488 standard.

COOLING

Cycle time: cools down to operating temperature in approximately 1 minute after head change completed Type: 15 liter capacity dewar Refrigerant: liquid helium Operating time: 8 hours continuous operation plus 16 hours of holding without refill; coolant level automatically checked

OTHER


Date/time: displayed and saved with data Text: one line of alphanumeric text entered using front panel keys (shift) or computer Diagnostics: self test on power up

HYPRES, Inc. Making Superconducting Electronics a Reality

Finally, the powerful Mac II can tap all the MS-DOS programs built for the IBM machines and their clones and, significantly, should be able to penetrate the engineering work-station market.

Apple's strategy is clearly based on third parties; the new Mac was built to make it easy for others to design add-on products. "We realize the importance of putting development tools in their hands," said Apple Chairman John Sculley at the glitzy Hollywood introduction of the new machines. Already, he says, upwards of 50 suppliers have announced products, with more in the wings.

Both of the machines can handle just about any product those suppliers come up with: the Mac II, besides having six



UPSCALE. The open-architecture Macintosh II is aimed at advanced business applications.

expansion slots, is at least twice as fast as the original Mac. The SE, which has one extra slot, is 20% faster.

Apple executives play down the new machines' links to IBM PCs. Sculley says he sees a world in which new software will be done in the Apple environment. Therefore, the Open Mac's ability to tap MS-DOS programs will be relatively unimportant: "IBM compatibility doesn't mean that much," he says. Third-party suppliers may disagree there already are coprocessor boards from IBM PC supplier AST Research Inc. of Irvine, Calif. But Sculley believes most suppliers eventually will come to see Apple computers as "a better valueadded platform to build on."

In the words of one industry watcher, Richard A. Shaffer, publisher of the *Computer Letter*, "Apple now has the clear upward path while MS-DOS has nothing but confusion." Shaffer adds that what MS-DOS needs is the anticipated IBM 32-bit PC based on the Intel 80386, and operating systems to fully exploit it. IBM is expected to announce its new machine as early as next month, but software packages are much further off, notes Shaffer (see p. 21).

Whatever IBM does, Apple clearly has the momentum. The Mac II, which is based on the 15.6-MHz Motorola 68020 chip and will be available later this year, is not only powerful but delivers entertainment-quality graphics at a price of less than \$10,000. Some industry watchers say the machine is the future minimum benchmark for work stations.

The impressive performance of the Mac II's video interface card, which drives the high-resolution monitors, is provided largely by a souped-up semicustom chip developed by Brooktree

Corp. of San Diego. Brooktree, which specializes in custom-designed digital-signal processors for back-end graphics work, revamped its Bt453 chip to run even faster than its specified 70-MHz maximum clock speed to meet Apple's videocard specifications. The Bt453 has triple 8-bit digital-to-analog converters, and the only other computers to use the Brooktree device are expensive high-end work stations.

With this video card and an expansion kit, both Mac II options, the computer can generate up to 256 colors or shades of gray from a palette of more than 16 million colors. The color monitor has a resolution of 640 by 480 pixels.

The operating system software has passed through seven revisions. But it is about ready to be frozen in the Mac II's read-only memory, notes Charles Farnham, who runs a Cupertino, Calif., on-line informa-

— tion service devoted to the Macintosh and aimed at developers. It needs only some final fine-tuning before the first shipments, which are due to go out in about six weeks, he says.

What the new machines lack is an upgrade path from the Macintosh 512 and Plus computers to Open Mac standards. But Apple points out that when it came out with upward options for previous models, users chose to buy the new equipment anyhow. "They [Apple] are probably right about that," notes *Computer Letter's* Shaffer. As to the current lack of multitasking software suitable for engineering-work-station chores, Sculley and others say these programs will come along soon.

Sculley predicts the Mac II won't get to full speed until next year, when production reaches volume levels and enhancements come rolling in. But Applewatcher Farnham says he thinks that the ingredients for success already are in place. The Mac II, he says, is "everything they should have done. They hit 100%." -Larry Waller



To 27 million Americans, this scene is a fairy tale.

Simply because they can't read.

Functional illiteracy is a problem that now affects 1 out of 5 American adults.

You can change that by making a tax-deductible contribution to the Coalition for Literacy. Call us toll-free at **1-800-228-8813** and bill it directly to your credit card.

Volunteer Against Illiteracy. The only degree you need is a degree of caring.

Ad Balition for Literacy



Lou know them already. Familiar TTL terms like 7474, 74138, 74157, 74163, 74374 and hundreds more.

What you don't know is that these terms can now take you into the realm of instant, affordable VLSI logic. Because for the first time ever, you can use the TTL building blocks you already know to create your

own VLSI circuit. Without having to relearn Boolean algebra or other tedious PLD design techniques.

With our new high density EP1800 EPLD, you have over 2,000 gates available. And putting them to work in your circuit is easy because our new LogiCaps[™] software gives you access to a complete library of TTL Macro-Functions. So you won't have to deal with the high cost and high pain associated with gate arrays (like time, money, money and money).

What's more, you won't get stuck with custom leadtimes and high inventory costs because our EPLDs are standard, off-the-shelf products.

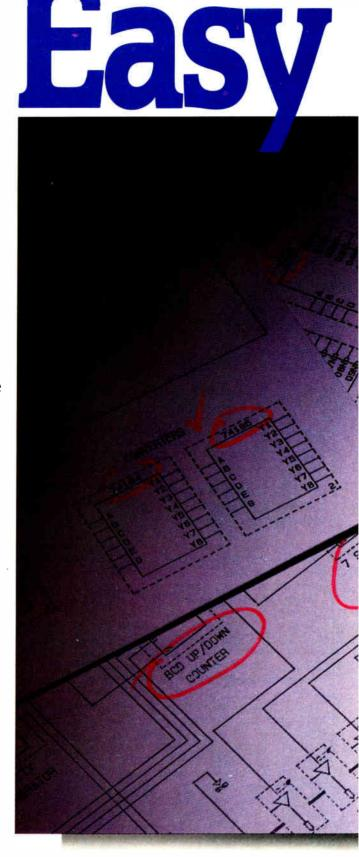
Note, too, that the EP1800 is ideal for military (especially if you're still in the bidding process), instrumentation and telecommunications applications. You get high density, low power, TTL speed, fast prototyping (even prototyping for gate arrays) and no upfront development charges.

So call today to learn more. Because if you talk TTL, you can now talk affordable VLSI. With the easiest terms in the business.

(408) 984-2800




3525 Monroe Street Santa Clara, CA 95051



LogiCaps is a trademark of Altera Corp. © 1986 Altera Corporation.

Terms.



NAVIGATION

NAVIGATING BY SATELLITE GETS CHEAPER

SUNNYVALE, CALIF.

For years everyone talked about how the Pentagon's Global Positioning System would revolutionize the navigation of ships, planes, and even vehicles both military and commercial. But even though the GPS system would give them a position fix anywhere to within 100 meters, civilian users have not exactly clamored to buy receivers to pick up the positioning signals from the satellite constellation. The sets simply cost too much. But now that may be changing.

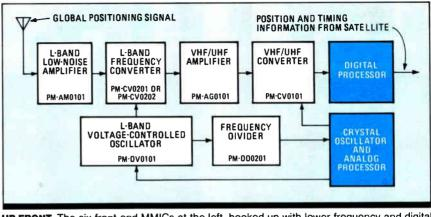
Pacific Monolithics Inc. of Sunnyvale, Calif., is in the sample stage with a set of six gallium arsenide microwave integrated circuits that can be used along with two or three commonly available glue components to design GPS front ends that will be affordable to a far wider spectrum of users.

GPS receivers now cost \$15,000 or more. After excluding the cost of the antenna and the control and display elements from that total, as much as half the cost of the set is eaten up by the discrete microwave circuits that are now being used, Pacific Monolithics engineers estimate. At even "a moderate production rate of a few thousand per year," the new chips could drive down front-end prices to a fifth of what they are now, predicts Douglas G. Lockie, senior systems scientist at the company.

In a front end built with the new chips, signals from the GPS satellite—at 1227.6 MHz (restricted mainly to military use) or 1575.4 MHz—first would be amplified and down-converted to an intermediate frequency within the range of 50 MHz to 600 MHz.

Three additional circuits—an automatic gain-controlled amplifier, a vhf/uhf converter, and a frequency divider—convert the GPS signal to a frequency low enough for detection with a frequency discriminator. The frequency out of the front end should be 5 MHz to 30 MHz, says Pang Ho, vice president of engineering. At these relatively low frequencies, detection and digital signal processing take over to decode the satellite messages and glean the navigation and time-reference information from the analog waveform.

SAME PROCESS. For these new ICs, Pacific Monolithics put to work the same 1- μ m depletion-mode metal-semiconductor FET process used for the company's Cband low-noise-block down converter [*ElectronicsWeek*, May 27, 1985, p. 48]. The chip set—each about 1 mm on a side—will be marketed as surfacemounted devices for uncomplicated placement on printed-circuit boards.



UP FRONT. The six front-end MMICs at the left, hooked up with lower-frequency and digital circuits like those at the right, could considerably reduce the cost of GPS receivers.

Bare dice will also be available.

The first chip that the radio-frequency signal beamed from a GPS satellite sees is a two-stage low-noise amplifier (see figure). This IC achieves 20 dB of gain at a 1.9 dB noise figure while drawing 21 mA from an 8-V power supply.

21 mA from an 8-V power supply. Next, the signal is filtered and converted to a first i-f with an L-band frequency converter. Pacific Monolithics provides two converters as design options. In addition to frequency conversion the chips perform on-chip rf amplification, local oscillator buffering, and i-f amplification. Local-oscillator buffering reduces the power requirement at the LO port and supplies the mixer with a constant power level. Because it is so close to the mixer diodes, the LO amplifier also reduces phase ripple caused by impedance mismatch. The i-f amplifiers on the converter chip increase the output third-order intercept point, which increases the system's resistance to jamming in addition to upping system gain and output power. *-Terry Feldt*

COMPONENTS

MOS AND THYRISTORS MAKE A LOVELY COUPLE

MUNICH

L inking the best of two worlds, a new kind of power device in development on both sides of the Atlantic seeks to marry the high-current and high-voltage handling capabilities of a thyristor to the good control characteristics of an MOS transistor, and thus cut the cost of thyristor-based power equipment. The independent projects, using different approaches, are under way in West Germany at Siemens AG and in the U.S. at General Electric Co.

The device, called a MOS gate-turnoff, or GTO, thyristor, should result in lower equipment costs because the control circuitry for turning it off, unlike that used with conventional GTO thyristors, is on-chip. Researchers at Siemens report that with a chip area of 0.1 cm², the first functional laboratory units switch currents of 5 A and block voltages of 1,500 V without using a snubber, a sort of RC network. With a snubber, they switch much higher currents. Similar work was reported late last year at the International Electron Device Meeting by GE researchers from Schenectady, N. Y. However, there are basic differences. Both teams use MOS transistors to short and shut off the thyristor. But GE's approach involves epitaxy, whose fabrication methods can cause problems in attaining high blocking voltages. Siemens, on the other hand, bases its device on a technology using the same large-area silicon pellets as are employed in GTOs and thyristors. That makes possible high blocking voltages.

Continuing work at the Siemen's Corporate Research Laboratories in Munich should lead to MOS-GTO thyristors that can handle up to 4 kV and have a chip area large enough to switch several thousand amperes, says Michael Stoisiek, who is developing the device with Roland Sittig and Dietmar Theis. It could enter production within a few years, Theis says.

Ordinarily, for switching currents of

Tek curve tracers: No other measurements cost so little and save so much!



Affordable and easy to operate, Tek curve tracers visually document the performance characteristics of semiconductor devices.

For tightening design parameters and protecting yourself against the high cost of component failure, nothing compares with the Tek family of curve tracers.

Tek curve tracers help you quickly test semiconductor devices like diodes, transistors, opto isolators, thyristors and operational amplifiers. They can help you design, analyze and evaluate ... to detect problems early, before they become far more costly to remedy.

Curve tracer mainframes include the 576, with both CRT display and scale factor readout ...and the 577, with storage and non-storage CRT displays.

Test fixtures compatible with the 576 include the 176 pulsed high current test fixture that can supply up to 200 amps or 1000 watts to the device under test and the 172 programmable test fixture that offers the convenience and high throughput of semi-automated measurements. Compatible with the 577 are the versatile 177 standard test fixture and the 178, designed to test the performance of linear ICs.

Two curve tracer plug-ins are also available for Tek laboratory oscilloscopes: the 7CT1N for 7000 Series and the 5CT1N for 5000 Series scopes.

Learn more about how Tek curve tracers save you time and money. See your local Tek sales representative or contact:

Tektronix, Inc. P.O. Box 1700, Portland, OR 97075. Call 1-800-547-1512. In Oregon, 1-800-452-1877.



THREE WORL PRODUCTSER

of the world's largest electronics companies, and ASM International, a worldwide manu-

facturer of semiconductor equipment.

Their combined financial and technical strength permitted massive R&D programs into leading edge technology for lithography tools. The exceptional ASML PAS 2500 stepper is one of the major results.

The new standard in stepper performance.

You can't choose a stepper by one specification. *Everything* has to add up. As the table shows, the PAS 2500 does. No other stepper approaches its overall performance.

Stay ahead of your competition.

The PAS 2500 gives you the competitive edge where it counts most – in revenues and chip performance.

Compared to today's steppers, the PAS 2500 delivers overlay accuracy an order of magnitude better. Utilization is increased due to automatic alignment and minimal set-up time. Throughput is higher, as well, so you can meet production alignment needs with fewer systems.

The bottom line? Exceptional return on investment.

Get detailed ASML PAS 2500 brochure FREE.

For your free 20-page brochure, "The New Standard

PAS2500 STEPPER: THE INDUSTRY STANDARD	
Overlay accuracy	0.15 microns (3 sigma)
Production resolution	0.7 to 0.9 micron
Alignment sensitivity	Process independent
Set-up procedure	Self-calibrating/automatic
Throughput/hour	50 six-inch wafers

How many companies can claim even one?

Establishing a world standard takes an inspired and innovative product, and much more. It takes the market's confidence in both the product and the company. That's what Philips achieved with their revolutionary audio cassette and compact disc products.

And now, the Philipsdesigned PAS 2500 wafer stepper creates the standard by which all others will be compared.

Philips and ASM International

ASM Lithography is a joint venture of N.V. Philips, one

in Wafer Stepper Technology," contact us at any ASML address. Because you only have two choices, a standard stepper or a world standard.

ASM Lithography, Inc. 2315 W. Fairmont Drive Tempe, AZ 85282 USA 602-438-0559

ASM Lithography, B.V. Meierijweg 15 5503 HN Veldhoven The Netherlands 40-580800

ASM Asia 6/F Watson Center 16 Kung Yip st.Kwai Chung Hong Kong (0)2979<mark>6</mark>1



A joint venture of Philips and ASM International

World Radio History

PAS 2500/10

ASM

Lithogra

na



New CMOS 1K serial EEPROM's use 3 mA active, 10 µA standby.

Samples of Catalyst Semiconductor's two new EEPROMs are available for immediate delivery from stock. Quantity deliveries are available 30 days ARO.

The CAT93C46 unit is pin-for-pin compatible with National Semiconductor's NMOS part #NMC 9346, and the CAT59C11 with General Instrument's part #ER5911. Pricing is very competitive.

Both Feature:

□ Reliable CMOS floating gate technology with a power drain of 3 mA active and 10 uA standby. □ Single 5-volt supply. □ Eight pin DIP and Small Outline Packages. □ 64×16 or 128×8 user selectable serial memory. □ Word and chip erasability. □ Self timed programming cycle.

They each operate over a temperature range of 0°C to 70°C, offer 10,000 erase/write cycles, ten year data retention, and power-on data protection.

Both provide a 10 ms programming cycle.

Write or Call for our Serious, No Fooling Data Pack.

Please address Catalyst Semiconductor, 4051 Burton Drive, Santa Clara, CA 95054. Phone (408) 980-9144. FAX (408) 980-8209. TWX 510-601-7631.

In Europe, contact Catalyst (U.K.): 14 Lackswood Rise, St. Albans, Herts, England AL4 9JU. Phone (44) 0727-38183. FAX (44) 0727-93365.



World Radio History



MOSAIC. Hexagonal partial thyristors are surrounded by high-current MOS transistors.

more than 1,000 A and blocking voltages of several thousand volts, the classic thyristor is unbeatable. But this technologically simple component has one shortcoming: once it conducts, the thyristor shuts off only when the current flowing through it is interrupted for 100 μ s or more. The interruption process calls for a second thyristor circuit.

That's where the GTO thyristor, a power component proposed in the U.S. in the early 1960s, comes in. It has a negative gate current, one that flows the other way from the turn-on, or ignition, current, to turn off the device. But this current may amount to several hundred amperes, which means extensive control circuitry that is external to the GTO.

The new part handles all of that. Based on the idea of making the shortcircuits inherent in a thyristor switchable, the device uses an integrated MOS transistor to control the shorts. Hence the name MOS-GTO thyristor.

SHORT. When it switches off, the high negative gate, or turn-off, current is short-circuited around the thyristor's base-emitter structure and fed via the emitter contact to the load circuit. Short-circuiting the current is the MOS transistor integrated onto the silicon pellet. It must handle several hundred amperes, but the current lasts only from about 100 ns to 1 μ s and has no effect on the thyristor's gate-control circuit, as it flows only in the silicon pellet.

To turn off the MOS-GTO thyristor, Stoisiek explains, all that is needed is the switching current for the MOS transistor, that is, the current for charging its gate capacitance. Because of the fairly large gate area and the fast switching time required, the switching current must be several amperes, but this is still some 100 times less than the turn-off current for a conventional GTO.

In device fabrication, Stoisiek and his associates are using their company's Sipmos (for Siemens power MOS) technology, a 5μ m, self-aligning technology allowing the fabrication of power devices that combine high voltage ratings with a low forward resistance. For the MOS-GTO-thyristor, this technology must be refined so that it can cope with the typically 1.5-mm-thick wafers needed for high-power thyristors. -John Gosch

IMPROVE YOUR MEMORY

New Infotek 8 and 4 MByte Memory Cards Give Lowest Cost per Byte for HP 200/300.

Now, get all the memory you need for the most complex programs—CAD, CAE—all on a single, compact card. And, at the same time, get the lowest cost per megabyte of memory on the market.

Infotek's new AM380 is the first 8 megabyte single-card memory available for HP 200/300 computers. It allows you to take advantage of the full storage capacity of your HP workstation without wasting valuable backplane space. ZIP packaging of 1 MByte monolithic DRAMs makes the low cost per byte possible.

For the many applications requiring 4 MBytes of memory, Infotek again uses 1 MByte DRAMs in single in-line packages to reduce costs. That means you can now have Infotek quality in the lowest-cost 4 MByte board available! Of course, Infotek's






Memory for even the most complex CAD and CAE programs on a single board. popular 1 MByte and 2 MByte memories are also available.

The literally famous reliability of Infotek memories is evidenced by our full two-year warranty. So improve your memory with stateof-the-art DRAM boards from Infotek. Call today to Infotek Systems, 1400 North Baxter Street, Anaheim, California 92806-1201, (714) 956-9300, (800) 227-0218, in California (800) 523-1682, TELEX: 182283.

While you're at it, ask to receive our Infotek newsletter.



Your Second Right Decision.



NO OTHER COLOR HARDCOPIER CAN MAKE THESE POINTS.

The CH-5300 gives you fast copies. Sharp lines. Realistic gradation and shading. Bright, rich solids. Consistent backgrounds. Built-in intelligence. Easy interfacing to the broadest range of video or parallel sources. And proven reliability.

Plus, with our new multiplexor you can turn your color hardcopier into a shared resource;

SEIKO

connecting up to four different input sources at once.

So look into the Seiko CH-5300. You'll see that no other color hardcopier can make these points.

Call Martin Nelson at (408) 943-9100 today.



Solid streak free, unside backgrounds and intersite of the first and ninets into compare the fi

Fast copies on paper

45 seconds.

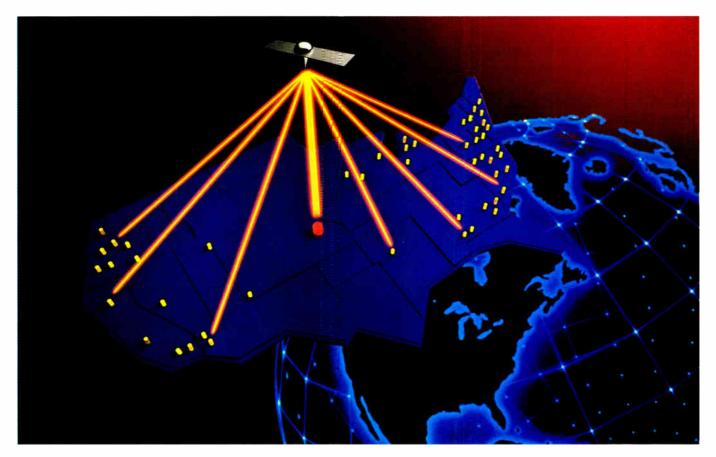
or film-A-size output in

1987 Seiko Instruments USA, Inc.

Visuals courtesy of Ramtek Corporation, Matra Datavision, Computer Design Equipment Incorporated.

World Radio History

NEC NEWSCOPE



"NEXTAR" MINI EARTH STATION NETWORK.

Private Ku-band satellite communications networks using mini earth stations on customer premises are poised to take off in the US. Our advanced mini earth station networking system "NEXTAR" offers

unprecedented flexibility for transaction-oriented businesses typically using POS, ECR and ATM systems.

The NEXTAR provides interactive data communications between a central hub and many widely-dispersed remote mini earth stations in a "star" network topology. Our exclusive Adaptive Assignment TDMA system automatically assigns the best pathway for each data message to minimize response time for short interactive messages and increase throughput during long batch transmission. NEXTAR transparently interconnects existing remote terminals and the host's front-end processor thanks to its intelligent network features.

The mini earth station, a 1.2 or 1.8m

antenna with an integral RFpackage and compact indoor unit, takes less than a workday to install. Site selection and licensing are also simplified with the Ku-band. The central hub station with comprehensive monitoring, control and diagnostic capabilities can be located adjacent to a data center or at a shared site.

The NEXTAR network can be custom-tailored to a user's exacting needs—data rates from 75bps to 56Kbps plus voice and video capability. It eliminates the wasted transmission capacity and high cost of traditional alternatives.

World Radio History



NUMBER 137

1.3-MICRON **OEICs FOR** GIGA-BIT LINKS.

cientists at the NEC Optoelectronics Research Laboratory have successfully tested the world's first optoelectronic ICs to operate in the 1.3µm band at data rates of 1.2Gbps.

The optical transmitter and receiver chip pair set records of a 12-km communication at 1.2Gbps with a 7.7dB margin, and 22-km transmission at 565Mbps with a 9.9dB margin in the experiment using a single-mode fiber.

The new light-emitting chip incorporates a 1.3µm DC-PBH(double-channel planar buried heterostructure) laser diode and three InGaAsP/InP hetero-junction bipolar transistors on the same InP substrate. Modulation up to 2Gbps is possible in NRZ mode. A peak output of 20mW was marked at lGbps.

The optical receiver integrates a PIN photo diode and three low-noise InGaAsP junction FETs on a single chip for sensitivity of -14dBm at 1.2Gbps.

NEC's new OEIC pair will be the ideal workhorse in medium-or short-distance ultra-high speed links land-based digital networks. including LANs, local subscriber loops and interconnections of computers and peripherals because it promises much lower cost and smaller size than prevalent discrete devices.

These OEIC devices will reach the market within a few years.

NEAX61 NOW

IN SERVICE AT

1.002 EXCHANGES.


ur NEAX61 digital switching system continues to play a key role in the phenomenal



expansion of digital networks around the world.

Since its implementation in 1979 the NEAX61 has captured the attention of telecommunications administrators globewide for its sophisticated modular hardware and software. advanced service features, and full operation and maintenance support.

Today there are NEAX61 switches in service at 1,002 exchanges in 37 nations-more than 5 million equivalent subscriber lines in all. With recent orders from New Zealand (400,000 lines), Hong Kong (600,000 lines) and Venezuela (330,000 lines) the



aggregate orders received now exceeds 10 million equivalent subscriber

NEC OPTICAL REPEATERS GO TRANSPACIFIC AND SUBMARINE.

he trend in transoceanic submarine cable systems is undeniably "optical". The use of fiber optic transmission technology increases capacity, extends repeater span and ensures compatibility with

Under a contract awarded by KDD, Japan's leading international telecommunications network, NEC is manufacturing optical submersible repeaters and optical terminal equipment for the third Trans-Pacific Cable (TPC-3) which will link Hawaii and Japan with a branch to Guam.

The TPC-3, to be completed in 1988 and owned by 22 telephone operating companies in 10 countries, will have two 280Mbps systems, offering a total capacity equivalent to 7,560 telephone channels-a dramatic increase from 138 channels with TPC-1 and 845 channels with TPC-2.

Incorporating our 1.3µm DC-PBH (double-channel planar buried heterostructure) laser diodes and newlydeveloped high-speed monolithic ICs, the optical repeaters are designed to maintain high reliability on the ocean floor at a depth up to 8,000 meters.



The new VMPM68KC com-bines 32-Bit VMEbus com-puting performance with the SingleHeightEurocardformore compact and reliable systems in your industrial applications. Its clever architecture ensures uncompromised through-

put via full 32-Bit memory

access. With our VMPM68KC top of the line product, PEP Modular Computers provides you with the choice of 8-, 16-, or 32-Bit computing power, all on single height card format.

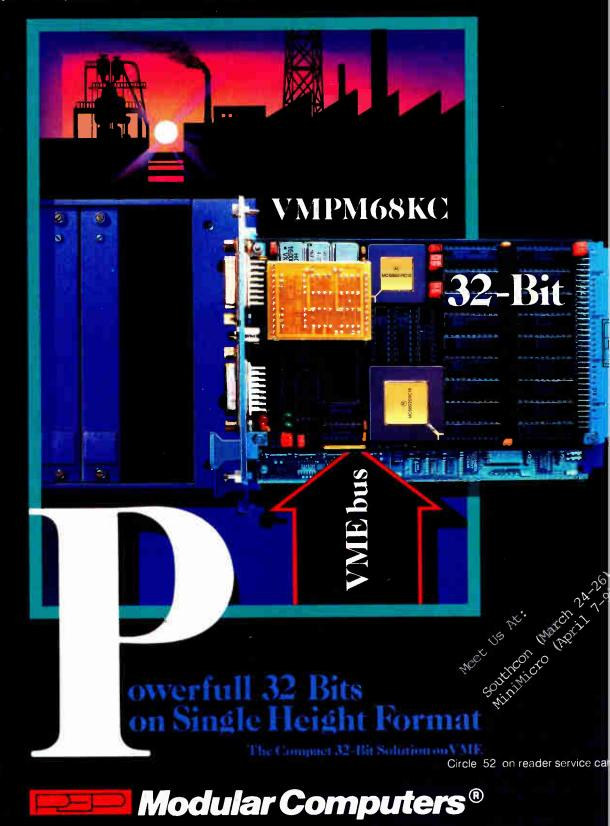
If your aim is high, examine the features:

- MC68020 CPU and MC68881 FPCP with 12.5 or 16.7 MHz
- 1 MByte zero wait state SRAM, dual ported
- Four 32-pin sockets for up to 512 KByte ROM
- Full 32-bit memory organization
- Two serial interfaces, each configurable as RS422/ RS232/20mA

🖬 Complete VMEbus system controller

Supported by OS-9/68020* *)Trademark of Microware Inc., U

Ask how PEP can put you where you want to be.



Japan Osaka Tel. (6) 8 76-06 15 USA Germany Pittsburgh Kaufbeuren Tel. (83 41) 89 74 Tel. (412) 2 79 66 61 Please call us tollfree: 1-800-228-1737 (outside PA), 1-800-255-1737 (inside PA)

France Paris Tel. (1) 45 34 60 60

UK High Wycombe Tel. (62 85) 2 92 22

Sweden Stockholm Tel. (8) 7 56 7. MARCH 19, 1987

INTERNATIONAL NEWSLETTER

SIEMENS JOINS THE SELECT 4-Mb DRAM CLUB

A d Siemens AG to the short but growing list of companies that have produced working 4-Mb dynamic random-access memory chips. Siemens, the first European company to break the 4-Mb barrier, will join the likes of IBM Corp. and Texas Instruments Inc. in this select club when it announces on April 1 at the Industrial Fair in Hanover, West Germany, that it has built laboratory samples of the 4-Mb devices. The announcement is the latest result of Siemens' "Megaproject," in which the company has been rushing to climb the learning curve in high-density silicon technology. The devices use 0.8- μ m CMOS technology and measure only 91 mm²—less than twice the size of Siemens' 54 mm² 1-Mb DRAM. The 4-Mb chips employ trench-type cells that extend about 4 μ m deep. Siemens says the three-dimensional design helps keep the cell surface small, at just 5 μ m². Siemens says samples may be available by the end of next year.

A NEW CD FORMAT STORES BOTH DIGITAL AUDIO AND VIDEO

igital laser video is heating up. A trio of consumer electronics giants is teaming up to support a new form of compact disk that can hold up to 5 minutes of video and more than 20 minutes of digital audio on a single 12-cm (434-in.) disk. Philips, Matsushita, and Nippon Gakki, which markets products in the U.S. under its Yamaha label, will jointly develop this new system, sharing one another's technologies. Their action adds spice to the excitement generated by General Electric Co.'s David Sarnoff Research Center, which says it has developed a way to put more than an hour of full-motion video on a 5¼-in. CD (see story, p. 33). The 12-cm disks have two bands: an outer band that can record up to 5 minutes of combined audio and video, and an inner set of tracks that can store up to 20 minutes of audio. The three firms will market the system. which is compatible with the current audio CD standard, under the name CD-V (for compact disk video) beginning this fall. They say the 12-cm disk will be an ideal medium for popular music videos, and major American and European record companies have already pledged their support to the format.

TOSHIBA WILL CHASE FAIRCHILD'S FAST FAMILY WITH LOW-POWER BICMOS

Toshiba Corp. is developing a series of BiCMOS logic devices, making it the first company in the world to apply BiCMOS technology to glue logic circuitry. The new chips will be pin- and performance-compatible with Fairchild's FAST chip family, the company says. Output levels of 24, 48, and 64 mA will be the same as for corresponding FAST parts, and propagation delays will also be identical at 3 ns. The input and logic circuits are implemented in CMOS, and the output circuits are bipolar. Operating power is said to be only one-fifth and standby power one-tenth that of bipolar prototypes. Although only bus drivers will be available initially, Toshiba expects to be supplying 50 different parts worldwide before year's end. □

ALPS TAKES AIM AT IBM'S PC AT WITH A 16-MHz 80386-BASED MACHINE

A lps Electric Co. is the latest company to develop a personal computer based on Intel Corp.'s 32-bit 80386 microprocessor. The Alps CP-EX is compatible with IBM Corp.'s PC AT but has three times the processing power, thanks to its 32-bit memory bus and a 16-MHz clock rate. Developed at Alps' Yokohama Division, the machine comes with 2 megabytes of system memory, expandable to 8 megabytes, and features no-wait states. Serial and parallel interfaces are standard, and expansion slots support two 8-bit cards and four 16-bit boards. Alps is planning to sell the machine to other vendors for sale under private labels.

World Radio History

MARCH 19, 1987

INTERNATIONAL NEWSLETTER

NEC WON'T BE OFFERING ITS SPICED-UP V30 CPU TO U.S. SYSTEMS HOUSES

Ingineers in the U.S. are going to sit up and take notice when word spreads about the latest enhancement to NEC's popular V30 microprocessor—but that's all they'll be able to do. The new CPU, called the μ PD9002, provides higher-speed and enhanced graphics; it includes on-chip direct memory access, an interrupt controller, and a timer; and it runs the full Z-80 instruction set. It will not, however, be available in the U.S., at least for now. Despite the V30's popularity among U.S. systems designers, that chip has not found its way into many U.S. products, mainly because U.S. companies have tried to steer clear of NEC's ongoing copyright battle over the chip's microcode with Intel Corp., Santa Clara, Calif. So NEC, of Tokyo, will initially use the chip only in its PC88VA, a 16-bit home computer for the Japanese market. □

JAPANESE CONTINUE THEIR PUSH TO LIMIT COMPETITION FOR KDD

he furor over who will be allowed to compete in Japan's market for international telephone service [Electronics, Feb. 19, 1987, p. 46] continues. At issue is who will be allowed to compete with Kokusai Denshin Denwa Co., the Tokyo company that currently has a monopoly over the Japanese international telecom market, and how much foreign companies will be allowed to invest in competitive ventures. Now Japan's largest independent business association, the Japan Federation of Economic Organizations, is joining the fray. It is supporting the government's Ministry of Posts and Communications in its effort to get International Digital Communications Planning Inc. and International Telecom Japan Inc., both of Tokyo, to merge. The ministry wants to limit KDD's competition to a single company. Fumio Watanabe, chairman of the federation's Committee on Information and Telecommunication Policy, has asked International Digital Communications shareholders to persuade Cable & Wireless of the UK to reduce its 20% equity to clear the way for a merger. Watanabe says Cable & Wireless' equity should be less than 3%, thereby eliminating the British company's management role.

ITT WILL BE FIRST TO MAKE DECODER CHIPS FOR D2-MAC TV STANDARD

The ITT Semiconductors Group will be the first company to turn out chips for decoding satellite TV signals based on France's D2-MAC standard, which provides better pictures and sound than conventional terrestrial standards such as PAL and NTSC. Production of the single-chip decoder will start at the end of this month, and European and Japanese TV makers are lining up for samples, according to sources at ITT subsidiary Intermetall GmbH in Freiburg, West Germany, where the devices will be made. The chip uses 1.5- μ m CMOS technology and packs 150,000 transistors into a 7-by-7.5-mm area. Programming supporting the D2-MAC signals will be broadcast by a new German-built satellitte, the TV-SAT, which will be launched in late August or early September on a French Ariane booster rocket.

PLESSEY WINS A FOREIGN ORDER FOR ITS SYSTEM X TELECOM SWITCH

Plessey Co. has finally won its first major export contract for the British System X digital telephone system, which so far has been a major failure in the international market. By winning a \$22.5 million contract from Telecom Colombia, the Colombian national telephone company in Bogota, Plessey beat out Ericsson, NEC, Fujitsu, and Italtel. The company is hoping the sale, which includes 13 telephone exchanges supporting 68,000 lines, will spur further success abroad. Until now, System X had only been installed by British Telecom and the independent Hull telephone authority in England, and on the tiny Caribbean island of St. Vincent.

SIEMENS

Nothing makes more contacts than SIEDECON

Siemens offers a highly extensive range of tried and tested electromechanical components, plus all the experience of a manufacturer who has consistently invested a wealth of know-now in developing and perfecting electromechanical components geared to market requirements.

A typical example is the new SIEDECON. The first connector for double Eurocard format conforming to DIN 41612.

Based on the indirect connection principle, it solves every connection and tolerance problem.

This design provides enormous performance potential:

Max. 256 LF contacts

 Max. 8 pre-mating LF contacts as standard

- Max. 6 special contacts
- More than 900 polarizing options
- Packing density of 15.24 mm
- Can be fully integrated into
- racking standard 41494

This makes SIEDECON the ideal connector for all applications requiring a large number of contacts, compatibility and flexibility.

All the other features of SIEDECON are detailed in a specia publication. If you would like one, please use this journal's reader service or send us the coupon.

Contacts you can rely on. Electromechanical components from Siemens.

Coupon: To Stemens AG. Incoentice 1432/185, Postfect 2248, D.8500 Furth 2

A 19100 NG21-25

Molex Is Making The Connection Between...

ROBOTICS SMT

From component delivery systems for robotic assembly to surface mount technology, Molex makes the connection.

Molex helps you put today's most innovative manufacturing technology to work. We've incorporated the productive advantages of robotics and the packaging efficiencies of surface mount technology into component assembly systems that perform. Now manufacturers can realize increased production flexibility, increased output, reduced board space, and improved safety conditions.

We'll work with you to find the right interconnection solutions.

Molex goes beyond connector manufacturing to bring you problem-solving productivity. Our sales and service engineers understand how new products and production technologies must work together to bring you



Realize higher productivity with our reel-fed, box-container or tube robotic-delivery systems.

superior products at lower applied costs. Molex currently offers a variety of connectors, headers, and sockets for surface mount applications.

Surface Mount Technology Handbook available.

Among the points covered in this 24-page tutorial: board retention, strain relief, housing insulators, thermal mismatch, materials, lead design, automated

pe board assembly, and solder reflow methods. Call or write for your copy today.

Look to Molex. We can help you find the answers that bridge the gap between new technologies and on-line efficiency.

Molex helps achieve dramatic

robotic systems for automated

production efficiencies with

connector assembly.

Our commitment to surface mount technology includes our new fullyequipped SMT testing laboratory.



Corporate Headquarters: 2222 Wellington Ct., Lisle, IL 60532 USA, (312) 969-4550 • European Headquarters: Aldershot, England. (0252)318221 Northern Asia Headquarters: Tokyo, Japan, 03-478-8777 • Southeast Asia Headquarters: Jurong Town, Singapore, 65-261-9733

INTERNATIONAL WEEK

JAPAN TELECOM EXPORTS DROP 10%

Japan telecommunications exports declined 10.3% last year, from \$3.9 billion to \$3.5 billion, because of a slide in shipments to the U.S., according to the Communications Industry Association of Japan. Exports to the U.S. decreased from \$1.9 billion in 1985 to \$1.4 billion in part because of the stronger yen and import restraints. But exports to Europe increased by 27.4%, from \$503.4 million in 1985 to \$641.1 million in 1986, and exports to Central and South America rose by 22.1%, from \$156.2 million in 1985 to \$190.7 million. Meanwhile, total telecommunications imports in 1986 amounted to \$230.9 million, which is about the same as the previous year.

SIEMENS SETS UP CAD SYSTEM IN UK

Siemens AG, after installing its Venus VLSI design system at 18 universities in West Germany, has established the first such system abroad—at Uxbridge's Brunel University. The Venus computer-aided design system, considered to be Europe's most advanced, allows chip designers to lay out application-specific integrated circuits with up to 250,000 transistors per chip. The Brunel system supports VLSI designs in emitter-coupled logic and CMOS technology with either 3-, 2-, or 1.5-µm structures.

W. GERMAN BOOM IN COMPUTERS SLOWS

The exceptionally high growth rates of West Germany's information- and communications-technology sectors are beginning to slow down. After a 20% spurt in 1985, sales last year inched up only 4.6% to about \$20 billion, of which the data-processing industry accounted for \$9.5 billion and telecommunications for \$10.6 billion. Industry observers attribute the slowdown in part to users' reluctance to invest in new equipment before integrated services digital networks are introduced over the next few years.

NTT, CORNING SIGN JOINT R&D PACT

Nippon Telegraph and Telephone Corp., Tokyo, and Corning Glass Works, of Corning, N.Y., will conduct joint research at their facilities on fluoride glasses for next-generation optical-fiber communications links. The research will focus on the characteristics of the glasses, including stability against recrystallization and chemical and mechanical durability.

EXPERIMENTS SET FOR SATELLITE

The European Space Agency and Eutelsat, the European telecommunications satellite consortium, will jointly develop telecommunications experiments and demonstrations for the Olympus satellite [Electronics, Nov. 27, 1986, p. 48]. They will explore the use of a four-channel repeater at 14-12-GHz and a two-channel repeater at 30-20-GHz in a fixed-satellite service. Olympus, to be launched in 1988, will demonstrate new applications in communications and broadcasting.

OPTICAL LINK IS THE LONGEST OF ITS TYPE

The longest commercial unrepeated underwater opticalfiber link in the world will relay telecommunications data between northern England and the Isle of Man by late this year. The 90-km link is part of a plan to convert the island network to digital operation by 1990. British Telecom and its Isle of Man subsidiary, Manx Telecom, which signed a \$4.5 million contract with STC Ltd. to produce the cable, already have started to install opticalfiber land cable to link its exchanges, and they plan to install 11 digital local exchanges.

VOICE-RECOGNITION CHIPS BY TOSHIBA

Toshiba Corp. of Tokyo has developed a high-performance voice-recognition chip set with three CMOS largescale integration chips that shows better than 95% recognition accuracy-even without training the system to recognize specific voices. The three chips are an analog signal processor for extracting features of the input voice, a digital signal processor for computing similarity between the input voice's features and reference patterns, and a system controller. Toshiba will sell the chip set in Japan by the end of the year for less than \$65, but says it does not plan to develop a system for other languages.

MICROSOFT, SEAT, OLIVETTI INK PACT

Italy's Ing. C. Olivetti and Co., SEAT SpA, and Microsoft Corp., of Redmond, Wash., are forming a joint venture in Rome to develop optical-disk software applications for the European market. Eikon, which will start operations in May. will design, develop, produce, and market optical media software applications and related systems solutions. Eikon's initial technology will be licensed from Microsoft.

JOINT VENTURE TO DEVELOP LCDs

France's Thomson-CSF and West Germany's VDO Adolf Schindling GmbH have established Eurodisplay in France to develop full-color liquidcrystal displays. The company, in which Thomson has an 80% and VDO a 20% share, will use the display, for example, in monitoring and display equipment, cockpit information systems and other industrial applications. Contributing its know-how to the venture will be the U.S.'s General Electric Co., the first company to produce LCDs for aircraft.

ERICSSON SELLS TO MEXICO, VENEZUELA

Ericsson Telecom will supply a total of \$220 million worth of digital telephone exchanges and other telecommunications equipment to Mexico and Venezuela. Most of the equipment is for Mexico and will be made mainly by Ericsson's Mexican subsidiary, Teleindustria Ericsson SA. The largest single order is for \$100 million from Telefonos de Mexico SA for local, transit, and tandem exchanges and extensions to existing exchanges.

PHILIPS' REVENUES DECLINE BY 8%

Philips International NV says sales fell 8% last year, from about 60 billion guilders in 1985 to about 55 billion guilders in 1986. The Dutch company attributes the drop to the devaluation of the dollar compared to major European currencies, which has made Philips products more expensive on U.S. markets. Net profits increased slightly, from 919 million guilders in 1985 to about 1 billion guilders in 1986.

S. KOREA COMPUTER EXPORTS TO RISE 39%

The South Korean computer industry is expected to export about \$1 billion worth of computer-related products this year, up 39% from 1986, according to government and business sources. Shipments of peripheral parts are expected to expand, and exports of 8- and 16-bit South Korean personal computers are expected to grow from \$390 million in 1986 to \$650 million this year.

Scalar Network Analysis

The top system at a terrific price

Fast and convenient Level- and frequency-accurate Group delay option

Scalar Network Analysis with ZPS



Contact your R & S representative fcr details

Rohde & Schwarz Postfach 80 14 69 D-8000 Muenchen 80 Federal Republic of Germany Telex 523 703 (rus d) Tel. internat. + (49 89) 41 29-0

Circle 130 on reader service card



INTERNATIONAL PRODUCTS

EMBEDDED SCSI INTERFACE DOUBLES DISK TRANSFER SPEED

Y-E DATA'S 3½-in. DRIVE ATTAINS 1.5 MEGABYTES PER SECOND

3¹/₂-in. Winchester disk drive with 53.3 megabytes of unformatted capacity and an embedded Small Computer Systems Interface from Y-E Data Inc. offers more than double the datatransfer rates of competing systems.

By using a SCSI interface instead of the ST506 Seagate Technology interface commonly used on 31/2-in. drives, the YD-3541 attains a maximum datatransfer rate of 1.5 megabytes/s, compared with 625-K bytes/s with the ST506 interface. Eight-bit data transfer on the command level also helps enhance highspeed data transmission.

UNBURDENS HOST. The embedded SCSI interface also reduces the burden on the host bus, making it easier to develop applications software. System costs are reduced, because the embedded controller replaces discrete devices.


Large-scale-integrated-circuit technology was used to create the high-performance SCSI controller, which is mounted on the drive's printed-circuit board. Basic design and development of the drive was done by Gruczelak & Associates, Newbury Park, Calif.

The controller is compatible with the American National Standards Institute's Advanced Data Communication Control Procedure X3.131 Common Command Set and also includes the CCS standardized by ANSI last July. It supports 13 CCS option commands, and commands can be added or revised to suit user requirements.

The controller can be connected to as many as eight hosts or peripherals, facilitating its use in multitasking applications. Arbitration and disconnection/reconnection are supported.

FOUR DISKS. The system's large datastorage capacity, despite its 31/2-in. configuration, is made possible by using four disks. Formatted capacity of the YD-3541 is 45 megabytes. Average seek time, including settling time, is less than 35 ms. A high-performance servo system was designed for the drive to compensate for disk dimensional changes over the temperature range of 5°C to 50°C.

The data heads automatically seek the correct location on the disk and are re-



EXPANSION. The embedded SCSI controller can interface with eight hosts.

tracted on power-down to protect the heads and the disks from shock and vibration. The drive safely withstands nonoperating shock in gravitational force up to 40 g, but operating shock must be limited to 10 g. It offers a mean-time-between-failure rating of 20,000 power-on hours. Measuring 101.6by-41.3-by-41.4-mm, it weighs 0.9 kg.

The YD-3541 will be marketed worldwide by C. Itoh and Co. Ltd. of Japan, through its overseas offices. Delivery of

GRAPHICS BOARD RUNS 35.000 VECTORS/S

A color-graphics multiprocessor board for personal computers based on the Multibus I computer board enables users to create images with a resolution of 1,280 pixels by 1,024 lines at up to 35,000 vectors per second. With Matrox Systems Ltd.'s MG-1280, 256 colors can be displayed simultaneously from a palette of over 16 million.

In its standard configuration, the



samples is scheduled to begin in April at a price of \$2,270. Volume production is scheduled to begin in July at a rate of 10,000 drives per month.

-Charles L. Cohen C. Itoh Electronics Co. Ltd., Beacon House, 26-28 Worple Rd., Wimbledon SW19 4EE UK.

Phone 44-1-946-4960 [Circle 501] C. Itoh Electronics GmbH, Rosstrase 96, 4000, Dusseldorf 30, West Germany. Phone 49-211-454980 [Circle 502]

MG-1280 generates a single image with 8 bits per pixel. Two optional configurations are available, one producing two independent images with 4 bits per pixel, the other four independent images with 2 bits per pixel. All contain 2 megabytes of RAM.

In unit purchases the board costs \$4,995 (U.S.). Samples will be available in April.

Matrox Electronic Systems Ltd., 1055 St. Regis Blvd., Dorval, Quebec H9P 2T4, Canada. [Circle 701]

Phone (514) 685-2630

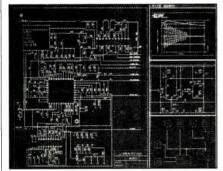
SOFTWARE HANDLES ANALOG DESIGN

The Structured Electronics Engineering Design System software from Sanyo Tool Corp. handles analog circuit design and can be adapted to accommodate large-scale digital integrated circuit engineering. It features a graphics driver that improves interaction between the software and the user and employs artificial intelligence for improved circuit editing.

The SEEDS software package was initially developed by Sanyo Electric Co. in cooperation with IBM Japan Ltd. for use by Sanvo's manufacturing divisions. It is being marketed as part of a package that includes an IBM Corp. 370 and associated software, plus an IBM 5080 graphics system. Sanyo plans to sell about 20 systems a year at an initial price of 35 million yen each. Delivery in Japan takes at least a month.

Sanyo Tool Corp., 1-1-71 Naka Meguro, Meguro-ku, Tokyo, Japan.

Phone 81-3-715-2655 [Circle 702]



POWER SUPPLY HAS TRUE PARALLEL MODE

Outputs on the PL320 Quad-Mode Dual, a 30-V. 2-A power supply, can be configured in any of five modes, including true parallel.

In parallel mode, it becomes a 30-V, 4-A supply. In independent mode, each of the two units outputs up to 31 V and 2.2 A. In isolated mode, the two units operate independently. In series mode, the outputs can be set independently, but they are linked internally.


In series-tracking mode, the master voltage control sets equal voltages on both units. Each output's voltage and current levels can be set precisely by means of a dc output switch before connection to the load. Available now, the PL320 costs £339.

Thurlby Electronics Ltd., New Road, St. Ives, Huntingdon, Cambs., EE17 4BG UK. Phone 0480-63570 [Circle 703]

FILTERS QUIET NOISE ON 3-PHASE AC LINES

Siemens AG's B-84131 filters for three-phase ac power lines suppress interference on mainframe computers and other systems by means of current-compensated toroidal-core chokes with highly permeable Siferrit cores and metalized-plastic interference-suppression capacitors.

Nonsymmetrical attenuation ranges



from 150 KHz to 30 MHz at 60 dB. Test voltage is 1.414 V phase-to-phase or 2,700 V phase-to-ground. The devices come in aluminum packages with plug contacts or screw connections and weigh 1.5 to 4.5 kg.

The power line filters cost between 200 and 400 DM depending upon current and attenuation ratings. Delivery takes approximately 12 weeks.

Siemens AG, Postfach 103, D-8000 Munich 1. West Germany. Phone 49-89-2340

[Circle 704]

AUTO-MOLD SYSTEM **BOOSTS THROUGHPUT**

A fully automatic semiconductor packaging system from Yamada Seisakusho Co. improves throughput by using a system of multiple plungers for high-speed encapsulation.

The MS-G7 is a general-purpose, auto--mold system designed to accommodate custom, short-run, and multiple-device production schedules. It can handle lead frames up to 230 by 45 mm, and consists of a press, mold die, and control unit. The MS-G7 handles any common mold die and is designed for quick die changes to cope with small-volume runs of different size packages.



The MS-G7 has a clamping force of 20 tons and a cycle time of 20 s. It costs 20 million yen, and delivery takes three to four months.

Yamada Seisakusho Co., Sales Engineering Section, 90 Kamitokuma, Togura-machi, Hanishina-gun, Nagano, 389-08 Japan. Phone 81-262-75-2111 [Circle 705]

BUBBLE MEMORY USES RAM CARTRIDGES

Targa's rugged bubble-memory systems now can be ordered with high-capacity. nonvolatile CMOS RAM cartridges backed by lithium batteries for a minimum data-retention time of five years.

The new cartridges come in two versions: one operates over the temperature range of -40°C to +75°C for harsh environments, the other over the 0°C to 65°C range for industrial use.


The data cartridges come in 128-, 256-, 512-, and 1.024-K-byte capacities. In lots of 10, prices range from \$670 to \$3,600.

Both versions are completely compatible with Targa's portable data-recorder line, which consists of the DR1102 Industrial, the DR2102 Mobile, and the DR3102 High-Reliability models. Available now, the systems are used in control and data-collection and data-acquisition systems. All have either an IEEE-488 parallel or a selectable RS-232-C and IEEE-422 serial interface. Targa Electronics Systems Inc., Box 8485, Ottawa, Quebec K1G 3H9, Canada. Phone (613) 731-9941 [Circle 706]



POWER RECORDER MONITORS 3 CHANNELS

The 8710, an analog-digital recorder of power-supply-line load variations, never misses anomalies, says the manufacturer. It can record data from three channels at the same time. Its true root-



Introducing a new desktop plotter that's small enough to fit in this magazine.

ectror

Fujitsu's new FPG-310 plotter is truly compact: it needs only 420×260 mm, which leaves you plenty of elbow room. The FPG-310 weighs less than 5 kg and draws less than 35 watts of power.

A wide variety of media

Now you can print figures and text on almost any medium - coated paper, OHP films, tracing paper and, of course, standard paper. And the medium can be any size from postcards to A3 sheets.

Superb graphics

Precise 0.025 mm resolution and 6 bright colors raise your computer's graphics to new heights of effectiveness. The FPG-310 gives you the flexibility of a dot matrix printer but provides far superior quality.

Full compatibility

Three standard interfaces - Centronics, RS-232C and GP-IB – let you connect the plotter to virtually any personal or business computer.

Amazing versatility

Applications include business graphs, education, measurement systems, FA - and even personal CAD. Hobbyists also find the plotter useful for a wide variety of tasks.

Whether you use the FPG-310 in your home office or in a workstation, no job is too big for this little plotter.

Fujitsu Color Plotter FPG-310

FUJITSU MIKROELEKTRONIK GmbH:

14-48 Er 6000 Frankler Um Main 71 F.R. Germany Phone 069-66320 Telex 0411063 Fax 069-6632122 Arabella Center 9 OC. A. Lyoner Strate: 44 48 FUJITSU COMPONENT OF AMERICA, INC.: 95054-3197, U.S.A. PFone, 408-727-1700 Telex, 910 338-0190 Fax: 408-727-0355

FUITSULFIELECTONIC Components International Marketing Div.): FUITSULFIELECTONIC Components International Marketing Div.): Furukawa accurring og 5 1 Maruneuchi 2 chome Chiyoda-Lu, Tokvo 190, Japan Phone National (03) 216-3211 International (Int'l Prefix) 81-3-216-3211 Inter 2 2 3 4 F Fax (0, 216 9 1)



World Radio History

mean-square value-indication system also monitors power when measuring distorted ac voltages and currents.

A hybrid recording feature enables the recorder to simultaneously print the recorded values both graphically and numerically, using a built-in thermal graphic printer.

Included with the device is a monitorprint function for adjusting input levels and offsets. A gauge-print function enables it to print a vertical scale for fine divisions and to read input levels accurately.

To eliminate the time and cost of reprogramming the recorder, chart speed and other variable settings are stored in the device's battery-powered memory. Retention time is about one week even when the system power is off.


The 8710 sells for 320,000 yen and is available for immediate delivery.

Hioki E.E. Corp., Sales and Marketing International Department, P. O. Box 1, Sasaki, Nagano, 389-06 Japan.

Phone 81-268-82-3030 [Circle 707]

MICROTESTER DOES MIL-SPEC TESTING

Designed to exceed Mil-Spec 883 for bond-testing of semiconductor, resistor, or capacitor chips, the series 22 microtester from Dage (GB) Ltd. offers results analysis, IEEE-422 host-computer hookup, and full self-diagnostics. Test



loads range from 1 to 10,000 grams.

The microtester uses a dc servo drive system for zero overshoot, rapid positioning, and precision when performing production tests for destructive and nondestructive wire-pull and chip-shear.


The shear cartridges are designed to keep tool flyback below 1 mm, even at maximum load. Thus chips in closely packed hybrid or tight-cavity dual in-line packages can be shear-tested without damage.

In addition, the series 22 features interchangeable cartridges for accurate preset loads and fast adjustment, an alphanumeric display system for control, and built-in data logging. An optional IEEE-488 port enables data downloading to a host computer. Depending on options, the system costs between

£6,000 and £12,000. It is available now. Dage (GB) Ltd., Intersem Division, Rabans Lane, Aylesbury, Bucks., UK HP19 3RG. Phone 44-296-33200 [Circle 709]

LIGHTWEIGHT MOTORS COME IN PLASTIC BOX

Philips' line of small, low-cost dc motors now includes a series with a fixed reduction ratio of 81:1 and a torque of 300 milliNewton-meters. All the devices contain an integrated all-plastic gear-



box, which helps keep their weight to 125 grams.

The motors, which put out 5 W and have a typical lifetime of 3,000 hours, are designed for ribbon feeding in printers and for general drive systems. Their nominal speed is 60 rev/min. Models are available with supply-voltage ratings of 6, 12, 13.5, and 24 V. To keep interference low, the motors have a flat commutator, special brushes, and a varistor. Each motor comes in a case that has a flange with four bolt holes for easy mounting.

Pricing depends on importing country and quantity ordered. In the UK, for example, a dc motor would cost £15 for a single-unit order and £6 in quantity. Philips Elcoma, Electronic Components & Materials Division, P. O. Box 523, 5600 AM Eindhoven, The Netherlands.

Phone 31-40-724324 [Circle 708]

SOCKETS MOUNT AT RIGHT ANGLES

A series of pc-board sockets from Greenpar Connectors Ltd. comes in right-angled versions as well as the conventional straight-socket configuration. All have molded thermoplastic bodies, polypropylene insulators, and silver-plated contacts.

The bodies have a molded thread that is flat on one side. This detail facilitates correct placement in a panel up to 4 mm



thick and helps the device resist axial torque. Sockets are attached to pc boards using self-tapping screws or by soldering.

Additional specifications include a nominal impedance of 50 Ω , a peak working voltage of 500 V dc or ac, and a peak proof voltage of 2 kV dc or ac. Insulation resistance is greater than 500 Ω ; operating-temperature range is -40°C to +85°C. Available now, the sockets cost about £1 each.

Greenpar Connectors, Cambridge Rd., Harlow, Essex, UK CM20 2ER. Phone 44-279-39111 [Circle 711]

RECORDER OFFERS SOLID CONSTRUCTION

The x-y recorder LY1600 from Linseis GmbH is an A4-format instrument featuring aluminum construction for durability.

The x axis is guided at both ends by steel wires in a butterfly configuration to ensure parallel movement. The pen holder accepts all popular sizes.

Both axes have calibrated input ranges in 12 steps from 0.5 mV/cm to 2 V/cm. A variable sensitivity control allows the expansion of each range by a factor of up to 2.5. The maximum write speeds in the x and y axes are 70 cm/s and 1 m/s, respectively, giving corresponding response times of 0.35 s and 0.2 s.

Available from stock, the LY1600 costs 2.750 DM.

Linseis GmbH, P.O. Box 1404, D-8672 Selb, West Germany. Phone 49-9287-79022 [Circle 710]

MICROWAVE HEAD HAS LOW NOISE

The XLN 230 microwave head from Xelex Forsaljnings AB offers a noise preamplifier and an integrated electronic polarization adjustment that keep noise to a minimum.

It comes in three versions. The normal version has a noise factor of 2.3 to 2.5 dB; the premium model, 2.0 to 2.3 dB; and the super, 1.8 to 2.1 dB.

The device handles input frequencies of 10.95 to 11.75 MHz and outputs of 950 to 1,750 MHz. It comes with a feeder horn and a three-point attachment in cast aluminum as standard and can be ordered without a feeder horn or with an upgraded feeder horn that has an integrated electronically controlled polarizer.

In 100-unit quantities, the normal version costs $\pounds1,500$ (Swedish) each; the premium, $\pounds1,875$; and the super, $\pounds2,345$. All are available now.

Xelex Forsaljnings AB, P.O. Box 42-137, S-126 12, Stockholm, Sweden. Phone 46-87 44 2985 [Circle 712]




Slim and trim The extra-thin plasma displays from Fujitsu

Just 1 inch thick, the new flat-screen plasma displays from Fujitsu are ideal for today's down-sized PCs

and flicker-free





refresh-type display Only one line lights up at a time.

Why Furitsu's plasma displays are bright and OA equipment. Trim down your plasma panels and shape up the quality of your display.

Flicker-free:

Memory-type screen writing eliminates flicker and rolling. This extra sharpness and steadiness reduces eve fatigue even during day-long use.

Extra-bright: See your data in its best light, thanks to a maximum brightness of 150 cd/m^2 .

High resolution:

The FPF8050HFUG's 640 × 400 dot matrix (CRTcompatible) provides crisp displays of graphics and text.

Easy installation:

All the drive circuitry is built in. Low consumption minimizes power supply requirements.



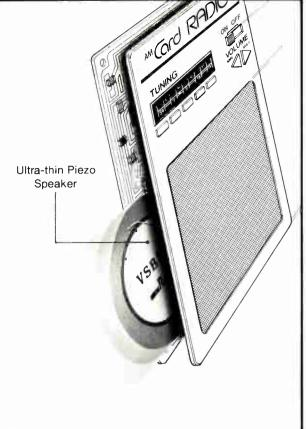
EPC3208NRUI

FPC4012NRUL

FUJITSU

FUJITSU MIKROELEKTRONIK GmbH: Arabella Center 9: OG / A. Lyoner Straße 44: 48, D EDCO Frankfurt am Main 71, F.R. Germany Phone: 069:66320. Telex: D411963 Fax: 069-6632122 PULITSU MICROELECTRONICS PACIFIC ASIA LIMITED: 805, Tsim Sha Tsui Centre, West Wing, 66 Mody Read, Kowloon, Hong Kong, Phone 3-7320100, Telex 31953 FUJIS HX, Pax 3 7320133 FUJITSU LIMITED (Electronic Components International Marketing Div.):

Furukawa Sogo Blidg, 6-1, Marunouchi 2-chome, Chivoda-ku, Tokyo 100, Japan - Phone: National (03) 216-3211 International (Int'l Prefix) 81-3-216-3211 Telex: 2224361 - Fax: (03) 216-9771



Thinner and Thinner Day by day, we make our piezoelectric speakers thinner and

Day by day, we make our plezoelectric speakers thinner and thinner. Today, the ultra-thin ceramic we use on these speakers of bimorph construction is only 50 microns thick, and the speakers themselves are less than 1.5 the weight of comparable dynamic speakers-- while using only 1.10 the consumption power. But we don't stop there. We also make them better: thinner ceramic extends the frequency characteristics to lower bands and improves sound quality. So if you are looking to miniaturize your equipment or use less power, let us help. Just contact the Murata nearest you.

Applications

 Card radios Liquid crystal TVs Pagers Other compact, sound emitting devices 50mm dia 35mm dia 2.5mm 1 7mm thickness thickness The high-performance piezo speaker RA/ Korturther intormation, contact MURATA MFG.CO.LTD EADQUARTERS HEADQUARTERS 26-10, Tenjin 2-chome, Negeokakyo, Kyoto 617 Jepan MURATA ERIE NORTH AMERICA, INC 2200 Lake Park Drive Smyrns, Georgia 20080-7604, U.S.A. MURATA ELEKTRONIK GMBH (Weel Germany) Holbeinstrasse 21-23 8500 Nurnberg 70, West Germany, MURATA ELECTRONICG, S.A. (France) MURATA ELETTRONICG, S.P.A. (Ilaly) ione:075-951-9111 Telex:64270 MURATA J ione:404-436-1300 Telex:542329 Telex:623763 Phone.0911-66870 Phone:03-024-6767 Phone:688-4633/4835 Telex:699954 Telex:330385 MURATA ELECTRONICS SIMAPORE (Italy) MURATA ELECTRONICS (UK) LTO. (England) MURATA ELECTRONICS SINGAPORE (PTE.) LTD. (Singapore) TAIWAN MURATA ELECTRONICS CO., LTD. (Taiwan) Phone:0252-523232 Teles:858971 Phone:2584233 Telex:21127 Phone:042-91-4151 Telex:27571 MURATA Phone:02-562-4218 Telex:27571 MURATA MURATA ERIE N.A., INC. (Taiwan Branch) MURATA COMPANY LTD. (Hong Kong) MURATA MFG. CO., LTD. Seoul Branch (Korea) Phone:0-4992020 Teles:56208 Phone:730-7605/730-7321 Telex:25858



Open your eyes and see just how many subjects are covered in the new edition of the Consumer Information Catalog. It's free just for the asking and so are nearly half of the 200 federal publications described inside. Booklets on subjects like financial and career planning; eating right, exercising, and staying healthy; housing and child care; federal benefit programs. Just about everything you would need to know. Write today. We'll send you the latest edition of the Consumer Information Catalog, which is updated and published quarterly. It'll be a great help, you'll see. Just write:



World Radio History

Consumer Information Center Department TD Pueblo, Colorado 81009

A public service of this publication and the Consumer Information Center of the U.S. General Services Administration.

ABOUT THE MEMORY OF TOSHIBA MEMORIES.

Despite all his goodnaturedness, Loxodonta africana, otherwise known as our African elephant, is noted for being a creature that doesn't easily forget. This wins him the admiration of the zoologist who speaks of jumbo's extraordinary memory. And this is a characteristic which our thick-skinned friend shares with the tiny members of the Toshiba memory family. There are other points in common, too: in addition to high information storage capacity (e. g. 1 MDRAM), exceptionally good service life, performance, and unbeatable insensitivity.

Also remarkable is what Toshiba's semiconductor technology achieves in other areas: on GTR modules, optical couplers, CPUs, LED lamps, custom ICs, CMOS logic, transistors, and bipolar ICs. Tell us about your problems and needs. You won't have to wait long for an answer.

 Please send me detailed information on Toshiba memories and on 1 wish to arrange a visit from one of your engineers, without any obligation on my part.
Name:
Company:
Industry:
Telephone:
Address:

Circle 134 on reader service card

In Touch with Tomorrow

Your very own system specialist PCA

The process controller for interference-free automatic measurements



Choose your favourite model from this family of process controllers: PCA 2/5 with 80186 CPU or PCA 12/15 with 80286 CPU plus co-processors 80287 and 80186, all rackable 19" units. External interference and RF leakage are extremely low complying with VDE 0871/0875, limit class B. And the storage space? 1-Mbyte RAM, 1.2 Mbyte on 5 ¼" floppy disk drive (two drives, if required) as well as formatted 21.3 Mbyte on Winchester disk drive (option) are there to be used.

Interfaces

IEC/IEEE bus, RS-232-C, Centronics, TTL I/O (56), 14 bit D/A, Multibus I (PCA 12/15 only).



Software

MS-DOS 3.1, extended Basic incl. interfaces, extended Pascal incl. interfaces, UDI, XRUN, Kermit, dBase II, Wordstar, Knowledgeman, Multiplan, Pictures graphics software (PCA 12/15 only).

Test software

RT tests, impedance measurements, useful and interference signal measurements, audio analysis, intermodulation measurements.

And of course: custom test software developed by our system specialists.


Ask for details on Process Controllers PCA.

Rohde & Schwarz Postfach 80 14 69 D-8000 Muenchen 80 Federal Republic of Germany Telex 523 703 (rus d) Tel. internat. + (49 89) 41 29-0

There are **R&S** agencies in 80 countries. We plan and supply stationary and mobile systems, also on a turn-key basis. **R&S** services comprise installation, maintenance, calibration, training and documentation.



1 PF1 E 116



THE HIGH TECH RDBMS.

Purity of Purpose Purity of Design Discover it.

There are many general purpose Relational Database Management Systems competent at solving "traditional" database problems.

Only one of them however, was designed with the adaptability to properly address the new and expanding range of "High Tech" applications being made possible by continuing advances in hardware technology. Empress.*

This purity of design is why growing numbers of developers of such applications as CAD, Voice Messaging, Photogrammetry and Simulator Design (to name but a few)

are selecting Empress, attracted by its adaptability and surefootedness.

Empress alone provides them with the control and flexibility they need while oftering the acknowledged productivity benefits of a true relational DBMS, including such expected features as SQL and complete multi-user functionality, as well as a powerful fourth generation application development tool, M-Builder.

In addition, Empress, which currently runs on most UNIX*-based systems as well as VMS* and DOS*, can operate in distributed mode now on several of the most popular networks such as NFS*, DecNet*, and the Apollo Ring.

Not only can any type of data be stored

(in effect you can create your own data types), but you can implement your own customized operators to act on your data. It's that flexible.

Call today and discover why Empress is the software tool of choice for High Tech applications.

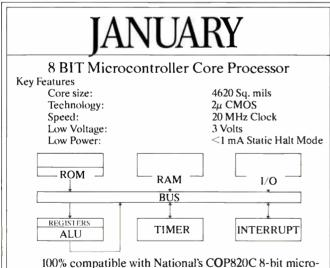


Rhodnius


Rhodmus Incorporated 250 Bloor Street East, Toronto, Ontario, Canada M4W 1E6 Tel: (416) 922-1743 Fax: (416) 922-0162 2 NIX VAIS on L DeeNer NES, and Empress, are ne lemants of AT&T. Bell Labs, Danial Faunzient Corporation, Sun Microsystems, Inc. and Rindmus Incorporated respectively

YOU'REON ASYOUR

When you're trying to build the hottest new products you can think of, you need the latest, most sophisticated ASICs available. And the greatest number of ways to use them.



100% compatible with National's COP820C 8-bit microcontroller, this core processor features modifications on its pinout to make it more flexible. Because of its small size and versatile architecture, it can be combined — on a single chip with digital, analog, EEPROM and peripheral megacells from our library, such as keyboard encoder, UART, RTC, LCD/LED driver, and Watch Dog timer. The net result is a dramatic savings in part cost and board area. And that's the whole idea behind our Triple Technology.™Which gives you the ability to combine analog, digital, and E² cells all on the same chip. And the confidence that they all fit



2 micron technology. In CMOS. So you can look for reduced


board space, and low power consumption.

LAST GODA.

together, since they've all come from the same source. Of course, we already give you the richest cell library in the industry. But every month this year, we'll use this space to introduce

/IARC ADC10B 10-BIT A/D Converter Key Features (Both cells) Accuracy 10-bit $5V \pm 10\%$ Power consumption 2µ CMOS Technology A low-power, 10-bit successive approximation differential input converter which uses a combination of ratioed resistors and ratioed capacitors. VOD DGnd VDD AGnd Voud VI VC VREF/2 VR DGnd AGnd ADC10 B DAT/ DAC10B DATA Ď D D Convert CLK RD Busy CS WR CLK MODE DAC10 B 10-BIT D/A Converter A 10-bit ratioed capacitor and resistor string DAC with a deglitched sampled-and-held buffered output. Like the ADC10, it also uses 2 micron technology. In CMOS. All of which makes us a tough act to follow. And gives you a good reason to watch this space in April.

our latest ideas. To give you more possibilities than ever. If you'd like to see our complete library card, just write or call. In the meantime, just look what we've done for you lately.





World Radio History

From the United States you can call just about anywhere in the world through the vast, reliable AT&T Long Distance Network.

311 555 4742 1111 9.4. ELLENORTH

ATET

So, whether you're doing business near the corn fields of Kansas or the rocky coast of Maine, the AT&T Long Distance Network is virtually as close as the nearest phone.

And, you can always count on the nationwide AT&T Long Distance Network's quality service. Providing you with full service AT&T long distance operators ready to help place calls or give credit for misdialed long distance numbers.

And, whether you're traveling around the country or to many foreign locations, it's reassuring to know you have the AT&T Card.

Use the AT&T Card to plug into the AT&T Long Distance Network. To order your AT&T Card today, simply dial

1 800 CALL ATT, Ext. 229.



INSIDE TECHNOLOGY

WORLD'S FASTEST MICROPROCESSOR!



In the high-stakes race to produce ever-faster microprocessors, Advanced Micro Devices Inc. is about to blow past the rest of the field with the first microprocessor ever designed by the company. Using an enhanced reduced-instruction-set-computer

design, the Am29000 Streamlined Instruction Processor stakes a claim to the title of the world's fastest 32-bit microprocessor. The Sunnyvale, Calif., company regards the new microprocessor as its most significant product in a decade.

The Am29000 (see fig. 1) operates at a 25-MHz clock rate and a 40-ns instruction cycle time. It can hit a peak execution rate of 25 million instructions per second and a sustained performance level of 17 mips.

That kind of performance explains why AMD is betting that the chip, set for sample-quantity production in the second half of this year and full production in the first half of next year, will help turn the company's ink from red to black (see p. 64). AMD thinks its microprocessor can be a formidable contender against the swelling ranks of RISC-based chips. The company believes the chip can outrun a whole host of similar products: the popular RISC chip set from MIPS Computer Systems, Sunnyvale, Calif.; the Clipper 32-bit microprocessor from Fairchild Semiconductor; and upcoming releases reportedly on the way from Digital Equipment and IBM Corp. (see p. 66).

Among the applications AMD envisions for the Am29000, embedded controllers lead the list. ISDN networks, for example, may use the Am29000 to provide the switching control. Node controllers based on the chip will give work stations network access to large data bases at 10 times the performance level of existing Ethernets. As for other applications, AMD claims a multifont laser printer built around a 29000 will run four times faster than those printers built with Motorola's 68020 32bit microprocessor. Beyond that, the sky's the limit: "The Am29000 will allow the creation of markets that we don't even envision yet," says Lyle Pittroff, the director of strategic marketing at AMD.


AMD's 32-bit chip uses an enhanced RISC design to run at a sustained performance level of 17 mips; it can hit a peak execution rate of 25 mips

by Alexander Wolfe and Bernard C. Cole

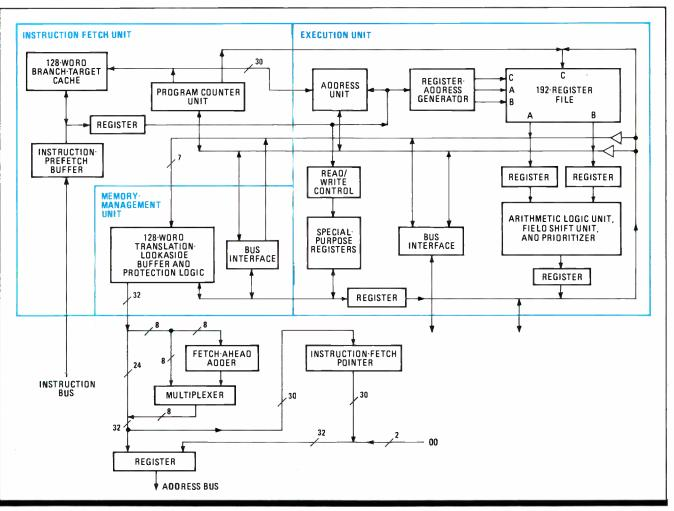
To pack such power into the Am29000's design, the company opted for RISC with a twist. "To aim at RISC-type applications, you need more than RISC," says Paul Chu, AMD manager of programmable processors. So AMD came up with the enhanced-RISC design, combining several key RISC concepts with the best of conventional designs.

Here, streamlining means that the $1.2 \ \mu m$ CMOS chip, packaged in a 169-terminal-pin grid array, includes such key RISC features as a four-stage pipeline and a 128-instruction branch target cache, which increase instruction throughput, and 192 internal registers, which reduce the need for external accesses. The conventional elements include a memory-management unit that is on chip and an interface channel capable of supporting a 200-megabyte/s transfer rate.

One advantage of RISC is that it works with optimizing compilers for high-level programming languages such as C. A RISC ancestry is also



1.FAST CHIP. AMD's 32-bit chip peaks at 25 million instructions per second.



2. UNIFORMITY. The pipeline's instruction-fetch, execution, and memory-management units ensure uniform operation.

evident in the instruction set of the Am29000 microprocessor. The instruction set, defined to ease the building of optimizing compilers that convert C-language programs to compact Am29000 machine code, contains 115 instructions, all of which are executing in a single cycle.

AMD is also introducing the Am29027, a floatingpoint accelerator that interfaces directly to the microprocessor. The Am29027 performs singleand double-precision floating-point operations and a complete set of integer and conversion operations. Additional speed comes from its ability to simultaneously handle one single-precision operand and one double-precision operand, saving conversion operations.

In RISC architectures, single-cycle execution of instructions is the performance ideal. This is possible because of an instruction pipeline, which, in effect, prepares an instruction for execution before the processor is ready to execute it. On most programs, the Am29000 comes close to its goal: an average of 1.3 to 1.5 cycles per instructionexecution rate has been measured.

The Am29000's pipeline has four stages: fetch, decode, execute, and write back (see fig. 2). In the pipeline, instructions are prefetched up to four

cycles in advance of actual execution. During the fetch stage, the location of the next processor instruction is determined, and that instruction is selected for the decode stage. During decoding, the previously fetched instruction is decoded, and required operands are also fetched or assembled. In addition, addresses are evaluated for branches and stores. In the execution stage, the operation specified by the instruction is performed. Finally, during write back, the results of the operation performed during the execute stage are stored in the register file.

In designing the pipeline, special attention was given to uniform operation with minimum contention of resources and interlocks. For example, hardware forwarding is implemented in the pipeline. This is a feature that allows the Am29000 to bypass the register file when the result of an arithmetic-logic-unit operation is needed as a source operand in the next instruction cycle.

Within the pipeline, delayed branching is an important feature because it speeds throughput. Typical pipelined processors must re-establish their instruction-fetch stream and refill their pipeline after executing a branch. In the Am29000, the target of the branch can be stored in the

branch target cache, so the processor can execute those branches in one cycle. Single-cycle branching has a dramatic effect on performance, since roughly 15% to 25% of the instructions executed in a typical application are branches. To keep the pipeline operating at the maximum rate, the instruction following the branch, referred to as the delay instruction, is executed regardless of the outcome of the branch. For 90% of all branches, an optimizing compiler can place a useful operation in the delay-instruction position, further boosting efficiency.

Like branches, load and store instructions running rampant can adversely affect processor performance. The large number of registers built into the Am29000 minimizes this problem: by allowing frequently used data to be maintained on chip, the number of external data accesses that application software must perform are greatly reduced. Indeed, the 192-word register file is significantly larger than the usual 16- or 32-word register files in other microprocessors.

Unlike most microprocessors, which limit certain registers for address, data, or other special purposes, the Am29000's 192 registers are all general purpose. The register file is divided into 128 local registers, which are addressed relative to an

internal stack pointer, and 64 global registers, which are addressed by absolute register number. The 128 local registers can be used by a compiler as a run-time stack cache to avoid off-chip data references. As a result, overhead for many procedures is reduced by a factor of 5 to 10. The register file can also be divided into banks of 16 registers to support applications requiring fast context switching.

Memory management is another area in which the Am29000's flexibility is readily apparent. The chip handles its memory management by providing a 64-entry on-chip translation look-aside buffer. which translates a 32-bit virtual address into a 32-bit physical address in a single cycle. The buffer allows the implementation of a demandpaged virtual memory system, so the system designer can choose the virtual memory architecture best suited to a particular design.

When executing applications programs, normal program flow may be preempted by an interrupt that causes a subroutine to take control temporarily. In the Am29000, those interrupts are designed for maximum flexibility. The interrupt mechanism has been defined so that only a minimum, predefined interrupt-processing sequence is required, allowing interrupt response time on the order of 200 ns and a context-switching time of less than 700 ns.

For internal and external communications, the Am29000 channel, or system interface, uses a modified Harvard architecture with three 32-bit buses: an instruction bus that transfers instructions into the processor; a data bus that transfers data to and from the processor to peripheral devices, and an address bus that provides addresses for both instruction and data accesses. Because the address and data buses don't have to be shared, the speed and efficiency of the chip increase. To send signals over these buses, the channel uses three access protocols: a simple access mode, a faster pipelined mode, and a burst mode for the fastest data and instruction access. Transfers across the channel can occur at a maximum transfer rate of 200 megabytes/s.

TECHNOLOGY TO WATCH is a regular feature of Electronics that provides readers with exclusive, in-depth reports on important technical innovations from companies around the world. It covers significant technology, processes, and developments incorporated in major new products.

BUILDING THE AM29000: EASIER SAID THAN DONE

The aim of the design team on the Am29000 Streamlined Instruction Processor was simple and to the point: to develop the fastest and most powerful 32-bit central processing unit around that can also serve as a central processor in systems ranging from application-specific embedded controllers to high-performance general-purpose computers.

However, that was easier said than done, says 34-year-old Paul Chu, the product planner and department manager for

programmable processors at Advanced Micro Devices. A graduate of Stanford University with master's and bachelor's degrees in electrical engineering, Chu and 33-yearold Mike Johnson, section manager and chief engineer for programmable processors at AMD, headed up the nearly three-year-long effort that eventually would make the Am29000 a reality.

"What we want is a machine and an architecture that will dominate the highperformance end of the 32bit fixed-instruction CPU marketplace in the same way that the 2900 architec- **DESIGNERS.** Paul Chu, left, three times faster than any ture dominates the micro- and Mike Johnson.

programmable building-block side of the business," says Chu.

One important element in ensuring the success of the CPU was throughput—sheer computing speed—not just in terms of the highest possible burst speed but also as measured in sustainable performance, according to Johnson, who spent eight years at IBM as part of the development team on ROMP, one of the original reduced-instruction-set computers that eventually emerged as the




IBM RT PC. "The majority of the features were defined with the maximum achievable performance in mind," says Johnson. "Compromises, and just small ones at that, were made only when it became clear there was no other way to incorporate the other features necessary to the design."

The result, he says, is a processor with a burst mode that can reach as high as 25 mips at 25 MHz, and, more important, a sustained performance time of 17 mips, which is at least other 32-bit CPU.

A STREAMLINED AMD FIGHTS BACK, LOOKS FOR STRATEGIC PARTNERS

Sanders keeps product development going, says chip maker can turn profitable by June

by Clifford Barney



'GOOD KING JERRY!' 'I'm talking everything from alliances...to acquisition or being acquired.'

t a time when lonewolf, determinedly independent semiconductor companies are considered to be an endangered species, Advanced Micro Devices Inc. is running hell-bent to mutate. The company has streamlined its staff and is prowling for a pack of strategic partners.

The Sunnyvale, Calif., company has dropped \$130 million in six straight losing quarters. It can't break even in its process-driving commodity product, MOS memories. It faces fierce competition for sockets for its bread-and-butter line of proprietary products from a

score of sharp young design and process houses. It's in danger of losing its grip on the mainstream microprocessor market, since rival Intel Corp. shows no signs of making its hot 32-bit 80386 available for second sourcing. Its prospects are considered in some quarters to be so bleak that one industry research company lists AMD as a prime candidate for acquisition.

AMD has heard it all before. The company's demise has been predicted before, during the 1974 and 1981-82 recessions. Both times it came back strongly, catapulting from \$358.3 million in sales in fiscal 1983 to \$931.1 million in fiscal 1985. That high-water mark was accompanied by a frenzy of expansion that founder and chairman W. J. Sanders now describes as "ill-disciplined." It left AMD with a half billion dollars worth of capital equipment, including three 6-in. waferfabrication lines that are now woefully underutilized, at 25% of capacity, but which are poised for recovery.

AMD has discarded its no-layoff policy and has drastically reduced staff during the past six months. Now, with a new-generation microprocessor, the Am29000, (see p. 61) joining an already impressive list of new products beginning to play a significant role in sales, the company figures it is poised to capitalize on what looks like a genuine industry recovery. Realizing that product development is too costly for AMD to go it alone, Sanders and his seasoned management team are looking for new strategic alliances—and being acquired has not been ruled out—to help bolster its line of products in growth markets. One market dear to AMD, erasable programmable read-only memories, is beginning to grow again, thanks to September's trade agreement between the U. S. and Japan.

A mere two quarters of back-to-back 10% growth, says Sanders, would put AMD in the black; the first of those quarters is in progress. AMD, he contends, can be profitable again by June. The entire product line will figure in this growth, AMD says. MOS microprocessors, particularly the Intel 80186 and 80286 and their peripherals, are one key factor. Sanders concedes, however, that it will be a long time, "certainly not this year," before AMD gets rights to the 386.

In the fall of 1984, Sanders was among the first to predict the downturn when he warned that the Semiconductor Industry Association's rosy forecast for 1985 was not justified by the business from the computer industry. He was more on the mark than he knew. With its personal-computer market melting, the mainframe computer market sagging, and profit wrung out of memories by Japanese lowball pricing, AMD soon found itself able to produce only half of what it could build.

Rather than cut costs, Sanders continued to spend heavily on research and product development, never dropping below \$45 million a quarter. He clung to the no-layoff policy to the point where securities analysts were openly sniping at him and hinting that he was on the verge of being forced out.

Sanders stayed, the no-layoff policy went, and with it went Sanders' belief that AMD could afford any such rigid policies. "The concept that you could carry everyone was well-intentioned but perhaps unrealistic," Sanders says. AMD has pared 1,100 workers since August, including 700 who were laid off. Others lost their jobs when they declined transfers from Sunnyvale to Austin.

Another change from the long slump goes even deeper: "AMD is now on the lookout for partners to help develop new products." AMD's basic strategy, Sanders insists, must be to keep manufacturing costs down, maintain a state-of-the-art process technology, and profit from product innovation, but he now concedes that AMD can't do it singlehandedly. The cost of doing business is too great. "We'll have to find some new ways," Sanders says. "I'm talking everything from alliances to mergers to acquisitions or being acquired."

An unfriendly takeover would be "inconceivable," because AMD's veteran management team wouldn't go along with it, Sanders says. Five of AMD's top executives—president Anthony B. Holbrook, 51; operations vice president James B. Downey, 45; treasurer Richard Previte, 51; marketing vice president George M. Scalise, 52; and North American marketing vice president Stephen Zelencik, 51—have been at AMD more than a dozen years. John East, 42, logic-group vice president, is a relative newcomer with eight years service.

Sanders, 50, has been with AMD since its founding in 1969. Asked to define his role, he replies with conviction, "I am the leader." In an industry where prima donnas are not exactly scarce, Sanders still manages to stand out. No other chief executive in the industry could get away with depicting himself, as Sanders did in a company brochure, as "Good King Jerry," a dragon-slaying knight in armor. AMD took it in stride. Sanders' antics may be viewed with amusement, but he is very much in charge of AMD.

SEEKING A GRAND ALLIANCE

Rather than mergers or acquisition, Sanders sees an alliance as the best way to bring out new products with fewer AMD dollars. AMD has long had a connection with Siemens AG of West Germany, which owns nearly 20% of AMD's stock and is a major customer. They have secondsourced a few of each other's chips, but in some sectors they are fierce competitors.

Siemens is often mentioned as a possible candidate for a friendly takeover of AMD. But Sanders says AMD is not for sale, and a Siemens source says the company is not interested in buying a U.S. chipmaker. The current bits-andpieces trading satisfies Siemens' needs in the U.S. market, the source says, and "a takeover of AMD would not fit our concept."

AMD's newest partner is Sony Corp., which represents an entry into the Japanese consumer chip market just as digital circuitry is becoming important in consumer goods. The two companies have already agreed on a common CMOS process, and their first joint products will be out by the end of the year, Sanders reports.

Among U.S. companies, AMD has an agreement with Intel on the iAPX series of microprocessors, a second-source agreement for gate arrays and standard cells with LSI Logic Corp., Milpitas, Calif., and a technology agreement with gallium arsenide specialist Vitesse Electronics Corp., Camarillo, Calif. Another agreement, with a major programmable-logic maker, will soon be announced.

EPROMs, which AMD executives cannot mention without referring to the "predatory" Japanese pricing that contributed heavily to the company's losses, are rebounding in the U.S., thanks partly to the semiconductor trade agreement with Ja**HOLBROOK:** The president of AMD says its product line is no longer tied to the personal-computer market.

pan. AMD is the second-largest U. S. producer, although it had to cut production when prices collapsed and the company lost ground to Intel. AMD is also offering a variety of 35-ns 64- and 256-K CMOS static random-access memories, in by-1, by-4, and by-8 configurations.

AMD's logic parts, such as a compression-expansion processor for office equipment, a



sol for once equipment, a powerful graphics chip, controllers, modems, and communications chips, are being accepted on a broad market front not tied this time to the personal computer, notes Holbrook. The products in AMD's year-long Liberty Chip program, in which a new circuit was introduced every week, generated 9% of sales in AMD's September quarter and 11.5% in the quarter ending Dec. 28. "The manufacturing resources are in place," Holbrook says, adding that hiring has continued for AMD's five Austin fab lines, even during last fall's layoffs.

Analysts are skeptical about AMD's ability to turn around, but none doubts that the company will make a fight of it. "They are going to have to outpace the rest of the industry, which is still not growing at 10% a quarter," says Andrew Kessler of Paine Webber. And at least until the current quarter, he adds, AMD's orders have been virtually flat for a year.

Sanders knows it. He won't be satisfied until AMD regains the \$250 million in quarterly sales it had reached before the slump. Then, he says, R&D, now at \$40 million a quarter, will be a respectable 16% of sales, and normal profit margins will be possible.



VETS. AMD veterans Scalise, Previte, (standing, from left) Downey, and East (seated, from left) would hold the line against an unfriendly takeover.

A SWARM OF RISC CHIPS IS CHASING A FAST-GROWING SYSTEMS MARKET

One forecast calls for the systems market to grow 84% annually for the next five years

by Clifford Barney

he new reduced-instruction-set computer chip from Advanced Micro Devices is not only the company's "most important product ever," (see p. 61) but it reflects a major trend developing in the microprocessor market. For most chip makers, it's too late now and far too expensive to develop a new entry in the standard complex-instruction-set microprocessor market. But another way to compete in the microprocessor market turns out to be the RISC chip, which uses a simpler architecture that executes one instruction every machine cycle. While the RISC approach makes it easier to design the chip, it does put more of the design burden on the programmers writing the compilers.

Easily more than a dozen chip designers are hard at work now on a RISC microprocessor, and the U.S. military is showing great interest. What they are aiming for is a market that some research firms now predict will grow at compounded annual growth rates of 75% or more. For example, the Information Network, a San Francisco marketresearcher, predicts a startling 84% growth for RISC machines, from \$540 million in 1985 to \$16.25 billion in 1991. Nearly half of that market is expected to be for technical work stations, since RISC chips are particularly strong in the areas of compute-intensive engineering and scientific tasks. Be-


cause this design approach can be used to emulate the more complex instruction sets of other computers, it can bring greater execution speed to applications where a large body of existing software must be supported. But the first wave of RISC machines will be dominated by embedded computers and controllers, because writing the new software is a less cumbersome task.

Hewlett-Packard was an early entry into the RISC game with its Spectrum family. Chips and boards from MIPS Computer Systems of Sunnyvale, Calif., are going into systems from the Dana Group, Racal Redac, and Silicon Graphics, the latter in a system for Prime Computer. Fairchild Semiconductor's Clipper RISC chip set is in a work station from Intergraph, and in several boardlevel controllers. Intel and Motorola Semiconductor, major players in the microprocessor market, both are reportedly working on RISC chips.

Acorn Computer designed a RISC central processing unit for one of its computers, using tools and technology from VLSI Technology, San Jose, Calif.; in turn, VLSI Technology, which was given rights to the chip, targets it for the industrial and controller markets as the VL86C010 (see photo). VLSI Technology's automated design tools make it easy to tailor the chip to run different code efficiently. "We are now offering a generic product," says a company spokesman. "However, if a customer wanted something different, we can quickly come up with a special product."

IBM has designed two RISC chips, and others are now reportedly being developed at Digital Equipment, Cypress Semiconductor, Performance Semiconductor, AT&T, United Technologies (see p. 97), and Japanese chip companies. The U. S. military has become enamored of RISC and has programs for designing embedded RISC computers, implementing the 1750A architecture in RISC, developing gallium arsenide RISC chips, and evaluating RISC-chip performance.

Andrew Bechtolsheim, vice president of technology at Sun Microsystems, Mountain View, Calif., says work stations—from Sun, and probably others—will move to RISC CPUs in the next year. "RISC architecture isn't more expensive



TAILORABLE. VLSI Technology can tailor the RISC processor from Acorn Computers for specific jobs.

than other 32-bit technology, yet its performance is higher," he says.

The ability to emulate more complex instruction sets, one of RISC's key attractions, could have farreaching implications. "The issue of multiple standards, CPUs, instruction sets, and operating systems is going away," Bechtolsheim says. Through emulation, "a single user can have access to any one of them." In the future, work stations will be able to switch to faster processors as they become available, and run the same software. \square

Widest bandwidth, highest writing rate, most versatile oscilloscope in the world.

Those elusive pulses, glitches and single-shot events that only the 1 GHz 7104 can display are exactly what makes it the most practical oscilloscope you can buy.

7104/R7103


OSCILLOSCOPE

With a writing rate (brightness) 1000 times that of conventional scopes, the 7104 lets you substitute direct observation for laborious, deductive measurement techniques.


Tek 7000 Series plug-ins from amplifiers, counter/timers and time bases to our unique, logic-triggered vertical amplifier—let you continually reconfigure to match your current needs. Our new R7103 rackmount version makes this system all the more versatile. Contact your local Tek Sales Engineer to demo the 7104 for yourself. For the Tek sales office nearest you, call (800) 547-1512. In Oregon: (800) 452-1877. TWX. 910-467-8708. TLX: 151754.



Logic triggering. Displays digital signals in true analog form for high-resolution time and amplitude measurements.



X-Y phase measurements. Phase matching to 250 MHz enables accurate, direct, wide bandwidth phase shift measurements.



Microchannel plate CRT. Normalizes intensity so low and high rep rates can be viewed simultaneously.

Single shot measurements. Unmatched writing rate of 20 cm/ns provides bright display even at 200 ps/div.

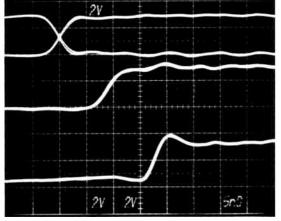


FAST CACHE

Introducing the MK41H80 TAGRAM[™] from Thomson-Mostek. The industry's first and fastest integrated 16K CMOS cache tag SRAM dedicated for use in all high-speed processor environments.

TAGRAM gives you a 4K x 4 CMOS SRAM and a 4-bit comparator integrated on a single chip. It's optimum for interface with 16-25 MHz processors, and is backed by 1.2μ double level metal full CMOS process technology – the same proven process used in all Thomson-Mostek 16K VF SRAMs.

TAGRAM comes in three speed grades: 20, 25 and 35ns. And every MK41H80 cache TAGRAM is available in 300 mil, 22-pin plastic and ceramic DIPs. What's more, TAGRAM's full-

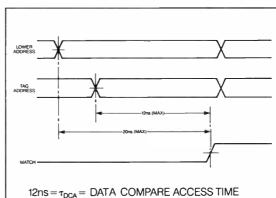


Actual MK41H80 TAGRAM Scope Trace Photograph

speed read access ensures that even copyback designs can be implemented without ever having to wait. And it features Flash Clear – the function requested most often by cache system designers. So your cache can be wiped clean to all zeros in 40ns. Max.

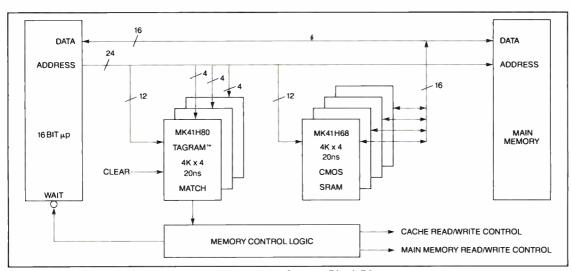
High-performance cache applications demand high-speed solutions. If you'd like to realize a 30% reduction in access time compared to discrete solutions – plus a substantial reduction in the cost of component real estate – start increasing your cache flow with the newest member of our family. The MK41H80 TAGRAM.

We're Thomson-Mostek. And we perform.



 $12ns = \tau_{DCA} = DATA COMPARE ACCESS TIME$ $20ns = \tau_{ACA} = ADDRESS COMPARE ACCESS TIME$

Match Access Timing



Direct Mapped Cache System Block Diagram

DEVICE	CONFIG	PINS	CE	CS	ŌĒ	CLR	MATCH
41H68	4Kx4	20	Х				
41H69	4Kx4	20		X			
41H78	4Kx4	22	X		X		
41H67	16Kx1	20	X				
41H66	16Kx1	20		X			
41H79*	4Kx4	22	X		X	X	
41H80	4Kx4	22			X	X	X

Other available Fast Static RAMs from Thomson-Mostek

*To be announced. TAGRAM is a trademark of Thomson Components-Mostek Corporation.

U.S. and Canadian Sales Offices

Western Area:

Santa Clara, CA 408/970-8585 Invine, CA 714/250-0455 Woodland Hills, CA 818/887-1010 Seattle, WA 206/632-0245 Longmont, CO 303/449-9000 Scottsdale, AZ 602/998-1580 Tigard, OR 503/620-5517

Eastern Area: Burlington, MA 617/273-3310 Marlton, NJ 609/596-9200 Huntsville, AL 205/830-9036 Liverpool, NY 315/457-2160 Poughkeepsie, NY 914/454-8813 Dublin, OH 614/761-0676 Greensboro, NC 919/292-8396 Norcross, GA 404/447-8386

Central Area: Carrollton, TX 214/466-8844 Bloomington, MN 612/831-2322 Schaumburg, IL 312/397-6550 Austin, TX 512/451-4061

Canada:


Montreal, Quebec 514/288-4148 Brampton, Ontario 416/454-5252

Semiconductor

Distributors Add Electronics Advent Electronics All American Semiconductor Almac Electronics Corp. Almo Electronics, Inc **Dixie Electronics** Future Electronics Greene-Shaw Hammond Electronics Integrated Electronics Corp. ITAL Sales Kierulff Electronics Lionex Corp. Marshall Industries Nu-Horizons Electronics Pioneer Technologies Group Pioneer-Standard Quality Components (Q.C.-SW) Quality Components (Q.C.-SE) R.A.E. Industrial Schweber Electronics Solid State, Inc Zentronics Zeus Components, Inc.







World Radio History

Designing chips is like charting the unknown. You're better off with an experienced guide.

Like LSI Logic.

Our advanced ASIC approach gets you where you're going as easily as board level or TTL. But it lets you put so much logic into so little space, you may never want to rely on standard parts again.

It's simpler than you might expect, too, because our ASIC designs mean fewer components.

And fewer components mean fewer bugs.

And smaller footprints.

And smaller manufacturing costs.

But the best news is how fast we get you out of the jungle and into the silicon.

With software that will guide your designs into production the same way it has already guided more than 3000 others: with a 100 percent hit rate. Guaranteed. In as little as ten days.

Go from 500 to 129,000 available gates. On your own PC, workstation, mainframe or at any of our 30 design centers worldwide.

Where you'll get all the help you need to go from the drawing board to the assembly line.

You'll also get the optimum ASIC for the job, because you always have the optimum choice. From Gate Arrays, Compacted Arrays[™] and Structured Arrays[™] to Standard and Structured Cells[™]—the broadest product line in ASIC. All created with the same proven design methodology. And all processed in HCMOS technology.

Write to LSI Logic, 1551 McCarthy Blvd., MS D105, Milpitas, CA 95035 for your ASIC Starter Kit.

So the next time you have to trek across a blank CAD/CAM screen, you can do it with an experienced guide.

To the path of least resistance.




© 1987 LSI Logic Corporation. Compacted Arrays, Structured Arrays and Structured Cells are trademarks of LSI Logic Corporation

From the industry's first choice come the industry's first choices.







CMOS Driven Centigrid®

Sensitive Centigrid®

Bistable Maglatch

Low-Cost Centigrid®

We designed the original TO-5 relay over 20 years ago. But that was just the beginning. Since those first days, we nudged it into fathering a family of adaptations and extensions along the way.

In the process we also pioneered many innovative techniques for production, for manufacturing, and for quality control to ensure a reliability level so consistently high it would be taken for granted.

Of course, for us it never was.

Soon, TO-5 relays were available in latching versions, in single, double and 4-pole styles, and in hybrid versions with internal diode and transistor drive. All with excellent RF switching characteristics.

Today, there's a version for just about any application—general purpose and sensitive, commercial, and military (qualified to "L," "M" and "P" levels of MIL-R-39016).

Our family boasts the Centigrid[®] possibly the most advanced hermetically sealed armature relay available today. The Maglatch, a relay with memory and low power requirements. And lots of brothers and sisters to handle applications like high temperature, high shock,

and high vibration designs for critical, hi-rel applications. We even have versions that can be driven directly from CMOS and TTL (qualified to "L" and "M" levels of MIL-R-28776).

If you'd like complete technical information on our TO-5 relay and all its offspring, or some applications help, or just a little history, drop a note or give us a call.

Like proud parents, we love to talk about the family.

TELEDYNE RELAYS Innovations In Switching Technology

12525 Daphne Ave., Hawthorne, California 90250 • (213) 777-0077 European Highs: Abraham Lincoln Strasse 38-42, 6200 Wiesbaden, W. Germany • 06121-768 Belgium Sales Office: 181 Chaussee de la Hulpe, 1170 Brussels • (2) 673-99-88 U.K. Sales Office: Heathrow House, Bath Rd., Cranford, Hounslow, Middlesex, TW5 9QP • 1-897-2501 Japan Sales Office: Tuikoh No. 3 Building, 2-10-7 Shibuya, Shibuya-Ku, Tokyo, 150 Japan • (3) 797-6956

France Sales Office: 85-87 Rue Anatole-France, 92300 Levallois-Perret • 1-7587160

ore than ever, the name of the game these days in designing new generations of equipment is more speed! This demand is accelerating a swing in bipolar very-large-scale-integration circuitry from the workhorse transistor-transistor logic to emittercoupled logic. But this shift requires advanced semiconductor processes that will provide equal measures of performance, packing density, and reliability. Now, after two years of evolutionary steps taken at Texas Instruments Inc., a new generation of ECL process technology—called ExCL is emerging that can accomplish just that.

ExCL transistors (see fig. 1) consistently switch at speeds as low as 200 ps; that's 27% to 38% faster than those achieved by transistors built with the process on which ExCL is based, the Implanted Advanced Composed Technology, or Impact-X, an earlier high-speed, polysilicon trench-isolated bipolar VLSI process aimed at speeding up and shrinking transistors [*Electronics*, Dec. 23, 1985, p. 45]. ExCL outdoes Impact-X in transistor speed by reducing the area of the emitter-base region and the spacing between emitter and base contacts.

The process's multilevel interconnect system also increases chip densities and enhances reliability. A novel pillar structure permits chips to be built with three or more levels of metal, using 20% to 30% less chip area than the standard via techniques used in other multilevel-metal systems. With reasonable chip sizes (up to 150,000 mils²) and four metalization levels, 50,000- to 60,000-gate densities may be attained. The technique for forming the pillars tends to promote reliability by providing a planar surface, one that is unmarred by varying levels.

The result is a high-performance chip opti-

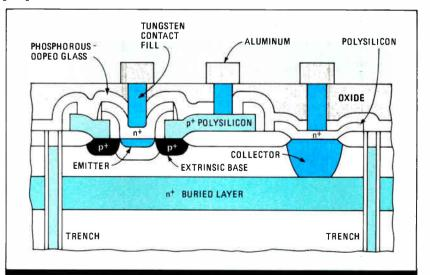
mized for memory and logic—ideal for high-density ECL static random-access memories and gate arrays. TI already is developing both, using ExCL, and could introduce products this year.

The immediate ancestor of ExCL, Impact-X, was itself a breakthrough technology. It replaced conventional oxide isolation in favor of a polysilicon-filled trench to isolate transistors on a chip and made the first production use of polysilicon emitters to boost current gain. Pitch dimensions of just 7 μ m were attained. (See table, p. 75).

However, Impact-X fell short of the highest speeds possible with ECLs. One reason is the length of the oxide between the base contact and emitter. This distance affects the base resistance— R_{tr} —a key parasitic that affects ECL transistor switching speed. The

TI'S ANSWER TO THE NEED FOR FASTER VLSI: ITS ExCL PROCESS

Based on Impact-X, the new ECL process cuts switching speeds to 200 ps and pushes density to 60,000 gates; it also produces highly reliable bipolar VLSI devices



1. PACKED. Polysilicon self-aligned bipolar transistors fabricated with TI's ExCL process cut transistor dimensions to get high packing density and performance for ECL VLSI.

emitter-base distance in Impact-X is too wide to reduce R_B to the resistance levels required of ECL transistors.

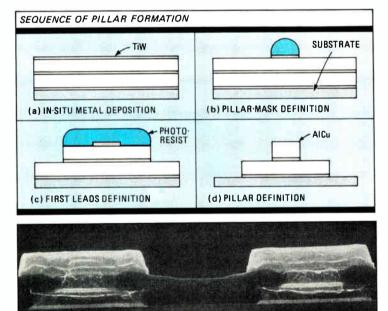
All of the process and geometry improvements incorporated in ExCL are intended to produce a faster-switching transistor on a smaller silicon area that offers greater reliability than its predecessors. In overcoming R_B limitations and other

A multilevel interconnect system uses metallic pillars for interlevel contacts, taking 20% to 30% less chip area than an etched-via technique would require

> processing obstacles, TI engineers chose to work with the basic Impact-X process. But along with many of the Impact-X ground-breaking features—trench isolation, polysilicon emitters— ExCL goes farther by reducing the R_B parameter through the use of a silicided polysilicon base contacting layer. Moreover, the distance between emitter and base has been shortened considerably.

> In addition to the silicided polysilicon basecontacting layer for lower R_B , ExCL uses polysilicon emitters whose shallow junctions enhance a transistor's gain-bandwidth product characteristic, leading to higher switching speed. Emitter contacts, like those of the base, are covered with silicide to lower resistance.

> Polysilicon emitters, in turn, allow the use of buried contacts—contacts under metal—which among other things reduce the need for very tight metal pitch, allowing the designers to pack



2. PILLAR OF STRENGTH. An interconnect method using metallic pillars packs transistors much closer than conventional via connections can.

transistors closer together. Yet another innovation of the process is its highly planar oxide surfaces, which enable ExCl chips to be built with three or more levels of metal.

To use its multilevel metal layers, TI development engineers developed a novel multilevel interconnect system that employs metallic pillars for interlevel contact (see fig. 2). The purpose of the pillar approach was to avoid the restrictive design rules required by the standard etched-via interlevel contact process. In the standard via process, leads must be flared around the top and bottom of the via, restricting the metal pitch and requiring about 20% to 30% more chip area.

The new method involves forming a layer of conductive leads with straight-walled metallic pillars in regions where interlevel contact is desired. Both the lead and pillar metal layers, along with a refractory layer, are deposited in situ and dry-etched with two masking levels. In addition, a tailored interlevel planarization process is used to ensure that the tops of all pillars are etched to clear simultaneously, regardless of size or packing density.

Compared with the traditional via method, pillar interconnections overcome a number of restrictions. First, the process prevents a pillar from falling outside the boundary of a lead, eliminating the need for a flared lead either above or below the pillar, as in the via process. A pillar can be formed on a lead of the same width or on a wider lead. Since flared leads are not necessary, conductor working pitch can be reduced, conserving valuable silicon real estate and enhancing packing density. Moreover, a planar dielectric surface is fabricated over each conductor-pillar level. The surface does not break its planarity to allow interlevel contact.

As a result, pillars can be placed directly over previously formed pillars. TI has constructed devices using the pillar technique with metal design rules for a triple-level pitch system having first-, second-, and third-level pitches of 4.0, 4.5, and 7.0 μ m respectively, thus paving the way for extremely dense VLSI devices.

Because of the way in which the pillars are formed, the technique leads to highly reliable chips. To begin, metal is deposited on the surface, followed by an etch for the pillar. Next the lead is etched, and the oxide is deposited over it.

KEEP IT ON THE LEVEL

This process is the reverse of that used in conventional systems in which the oxide is deposited first. The surface resulting from that technique, far from being planar, is pocked by numerous step changes in height, which leads to compromised reliability.

Premetal planarization consists of depositing an oxide on the chip's surface of about $l-\mu m$ thickness. Much thicker than that of standard processes—which average a few thousand angstroms—it permits interconnections to be run on the first metal level with capacitance that is significantly lower than in conventional devices.

TI uses a technique called contact fill to fill the contacts before planarization, so the metal interconnect plane sits on a very smooth surface, a factor that greatly enhances reliability.

Planarity is also important at the silicon level. It is not affected by the isolation trenches that separate the active transistor areas. During one of the oxidation steps, the top area of each trench is converted to oxide to maintain planarity. Trenches are filled with polysilicon, but their sidewalls are lined with oxide. A thin oxide sidewall coupled with polysilicon fill prevents stress fractures in the silicon and oxide that could occur with a thicker oxide insulation.

Two other key parameters in building faster transistors are the area of the emitter-base region and the spacing between emitter and base contacts; minimizing these parameters results in faster switching performance. In the ExCL process, local oxide isolation of about 4,000-Å thickness, used to define the emitter-base region, reduces the emitter-base area, bringing the nodes into very close contact. The separation between the effective base contact and emitter region is simply the width of an oxide spacer plug. Compared with the distance in Impact-X, the ExCL distance is substantially smaller.

Because the ExCL emitter-base gap is far shorter than in Impact X—3,000- to 4,000-Å oxide width, compared with 2 μ m—the base resistance is much lower, on the order of 300 to 400 Ω . Moreover, the inactive base area of ExCL transistors is much smaller than that of Impact-X, a factor that reduces the capacitance between collector and base, and speeds switching.

The speed and power curves of Impact-X and ExCL illustrate the differences in the key speci-

Rule	Low-power Schottky	Advanced Iow-power Schottky	Impact	Impact-X	ExCL
Isolation	Oxide	Oxide	Oxide	Trench	Trench
Isolation pitch (μ m)	32	24	20	7	7
Emitter, min. (µm)	4.	2.5	2.0	1.5	1.25
Contact, min. (µm)	4	3.0	2.0	2.0	1.5
Metal 1 pitch (µm)	16	11	7 (4)	4	4
Metal 2 pitch (µm)	20	16	11 (7)	4.5	4.5
Via (µm)	6	6	4	3	3
Layers	2	2	2	3	3

fications for the two processes. Under Impact-X, transistor speed falls in a range of about 275 to 325 ps. ExCL transistors, on the other hand, consistently switch at speeds below 200 ps, and actual device measurements indicate projected switching speeds of 45 to 150 ps, depending on design considerations.

Such speeds can be attributed to the process's extremely low capacitance and resistance parameters. The emitter-to-base capacitance is just 20 femtofarads; collector-to-base capacitance measures 5.5 fF. Typical critical base-resistance is at 350 Ω . DC parameters measured a transistor gain between 100 and 200 and a gain-bandwidth product above 10 GHz.

The ExCL process technology has a variety of uses and applications for several classes of products. By design, the process is optimized for high-performance memory and logic. A good example of the former is high-density ECL static RAMS; a good example of the latter is high-density gate arrays. Products addressing these market segments are in development at TI and could be announced during 1987.

A SEARCH FOR SIMPLICITY ENDED UP ON THE ROAD TO EXCL

"When I sketched out the first ExCL process flow, it was meant to be a simpler and more manufacturable alternative to the complex structures then being researched," says Douglas Verret, bipolar development manager at Texas Instruments Inc. That was in 1983, and TI was

exploring the advanced transistor structures that would launch its very large-scale-integration efforts.

Verret first conceived of the process as a version of emitter-down integrated injection logic, which was simpler but slower than emitter-coupled logic. However, that approach proved too slow to be practical, and the thrust of the ExCL development shifted. "ExCL was a natural for ECL all along," says Verret. "We just had our heads turned by the superior packing density of integrated injection logic." Troy Campbell, who helped start TI's ALS technology, was picked to head the development team. Jeffrey Brighton, a recent MSEE student at the University of Illinois, was recruited as principal engineer. Mixing youth and experience



Verret. "We just had our heads **ExCL DEVELOPMENT TEAM:** From left, Ron McMann, Troy turned by the superior packing Campbell, Mike Welch, Douglas Verret, and Jeff Brighton.

proved to be a winning combination. Working from TI's Impact-X process, the team soon was consistently achieving gate delays far below 1 ns.

But at this point, TI engineers realized that conventional interconnect technology could be a serious drag on

ExCL's performance. Verret tapped Ron McMann, an ALS engineer with more than 15 years of interconnect experience, and Mike Welch, a young engineer from the University of Houston. Again, the synergy of youth and experience paid off. "What we got was a sophisticated, high-density interconnect system with excellent reliability that could accommodate the blazing speed of the transistor because of the new system's low parasitics," says Verret.

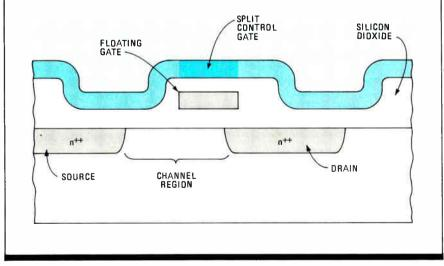
ALTERA MAKES IT EASIER TO BUILD FAST STATE MACHINES

First in a new family of user-configurable microsequencers offers system performance and flexibility that are superior to any other single-chip or to many multichip sequencers

by Bernard C. Cole

wo powerful new CMOS state sequencers that carry on-board microcode based on erasable programmable read-only memories are providing system performance and flexibility superior to any other single-chip and in many cases multichip—sequencers. Altera Corp.'s EPS444 and EPS448 can be used to build state machines having hundreds of states, compared with only dozens of states that conventional electrically erasable programmable logic devices can have.

The new devices—the first in a new family of user-configurable microsequencers—will make it easier for designers to build fast state machines. They incorporate an architecture developed by the Santa Clara, Calif., company and are built around a single-transistor, electrically erasable, split-gate structure devised by WaferScale Integration Inc., of Fremont, Calif. The microse-



1. SPLIT GATE. Key to the density and high speed of Altera's stand-alone microsequencer is the use of a split-gate, single-transistor EPROM cell for both read and write operations.

quencers will be fabricated with an advanced 1- μ m CMOS process by Sharp Corp. of Japan.

Altera uses WaferScale's cell to incorporate on a single chip an architecture which enables users to implement designs that can do very complex multiway branching operations quite fast, using either a truth-table state machine, microcoding, or both. Unlike bipolar state machines, the sequencer is reprogrammable on the fly. And unlike bit-slice-oriented sequencers, the microcode can be stored on-chip, rather than externally. Further, unlike traditional programmable logic arrays, where no more than 400 to 500 product terms are available, this new approach allows implementation of designs using more than 100,000 product terms.

These stand-alone microsequencers, or SAMs. combine three divergent technologies in one chip: CMOS-based electrically erasable programmable logic devices built around Monolithic Memory Inc.'s programmable array logic; state-machine, or truth-table-based, sequencers made with bipolar PLAs, and microcode-based bit-slice sequencers. Currently, PAL-based devices are used primarily to integrate simple glue-logic combinatorial functions on one integrated circuit. Applications requiring the manipulation and control of a sequence of operations are usually done by a control sequencer. For simple two-way branching operations where speed is essential, truthtable-based bipolar PLA-type state-machine sequencers are used. For multiway branching, in

which several levels of operations must be controlled, designers usually choose multichip bit-slice microsequencers, which allow control via externally programmed microcode.

The EPS444 and 448 are integrated solutions for state machines and microcode controllers requiring up to 448 states, or words of code, such as memory- and interrupt-controller designs and compact processing engines for floating-point and digitalsignal-processing tasks. Combining the EPROM microcode memory and associated sequencing logic—stack, loop counter, and multiway branch block—with advanced CMOS technology on a single chip yields performance better than 35 MHz.

The two chips are scheduled to come to market in mid-1987, togeth-

er with development tools. They will be followed by larger (44- and 68-lead) and more complex versions. Altera and WaferScale are pursuing a broad base of controller applications, including VMEbus and Multibus controllers; support functions, such as arbiters, interrupt handlers, and mailboxes; floating-point and industrial-control processors; cache and dual-port memory control, and graphics-transform accelerators.

The SAM architecture and performance theoretically allow the devices to be used as bit-slice controllers for applications with system cycle times as short as 30 ns, if the other system elements can be made to match. In practice, the fastest that can be achieved today is a 50-ns cycle. Even this is twice the performance that can be achieved using traditional multichip 2900family bipolar components of a year or so ago. The availability of the SAM devices means that the speed of the sequencer no longer determines maximum system performance.

EIGHT INPUTS, BETTER THROUGHPUT

Just as important as the improved performance and flexibility is the incorporation of multiway branch-control logic into the SAM architecture. Multiway branch capability in a single clock cycle greatly enhances throughput over conventional controllers and sequencers that have only two-way branching, says Stan Kopec, Altera's manager of product planning. Eight general-purpose inputs to the branch-control logic are available to modify control flow without external multiplexing, thereby eliminating a major bottleneck. In addition, SAMs may be cascaded in a building-block fashion to achieve designs of higher complexity.

The key to the functional density—100,000 product terms—and the speed of SAM devices is WaferScale's split-gate, single-transistor electrically erasable cell (see fig. 1), which when combined with 1- μ m CMOS technology allows speeds

rivaling those of bipolar. This is because the split-gate structure yields bit-line read currents in excess of 150 μ A, compared with the 50 μ A typical of conventional EPROM cells, providing the equivalent of the traditional multiple-transistor EPROM cell without its die-size penalty.

In addition, the use of silicide rather than polysilicon virtually eliminates RC delays associated with polysilicon interconnect lines. This ensures the speed of dual-layer metal without the attendant cost and yield penalties.

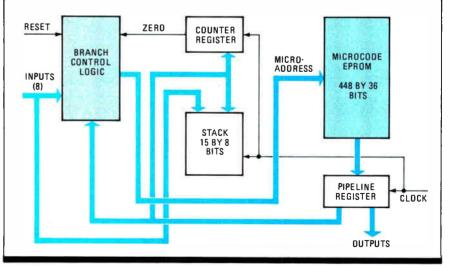
The SAM architecture (see fig. 2) forms a 448-state Moore-machine sequencer having several features not found in the traditional canonical Moore state machine. For one thing, each 36-bit word carries its successor's address, so no program counter is required. In addition, the output of the microcode EPROM is clocked into the pipeline register synchronously on the clock's rising edge. Also, users can define either 12 (on the EPS444) or 16 (on the EPS448) of these bits at device pins as outputs. The state of the lines can therefore be defined on a clockby-clock basis as a function of current state, forming a Moore-machine architecture.

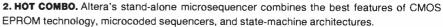
At the heart of the high-performance sequencing ability of the SAM family is the branch capability. This capability is controlled by the branchcontrol block, which contains eight dedicated inputs to the device and the current state of the sequencer. The outputs from this block select the destination states of branch locations in microcode memory. A default destination is also provided to easily handle Else constructs in If, Then, Else expressions.

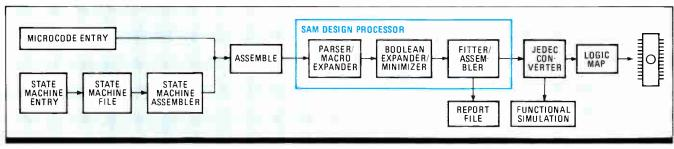
The SAM has a last-in, first-out stack consisting of 15 eight-bit words. The counter register or microcode address may be pushed or popped to or from the stack under microprogram control, making it easy to create nested loops, microsubroutines, and other iterative structures. The eight input lines may also be pushed to the stack to allow external address specification.

Altera's Sequencer Design Software (see fig. 3) gives the user a higher-level view of the branch-control block so that machine or algorithm development can occur at a conceptual, rather than bit, level. This is important, because the capacity of this block is equivalent to 768 product-terms of transition specification in a traditional EPLD. The Altera software generates a standard Jedec programming file, from which the required EPROM cells may be programmed for branch equations.

The SAM instruction set avoids complex highlevel instructions, which impose algorithmic constraints, since the device is user-configurable and must cover a wide range of applications.







3. SAM SOFTWARE. Using the SAM design-processor program, users can program the EPROM-based microsequencer using either state-machine truth tables or on-chip microcode similar to that of a bit-slice device.

Devices may be cascaded horizontally to obtain greater output capability. For microcode memory greater than the 448 words provided, devices may be stacked vertically.

Each microcode word contains an output-enable control bit that activates the outputs of the SAM when programmed to a 1. These bits are accessible through high-level constructs in Altera's development software, allowing vertical and horizontal device cascading. By partitioning control functions between two or more devices and activating one device's outputs onto the control bus at a time, microcode of arbitrary depth may be obtained. In addition, multiple devices may be run in lock-step to obtain greater output width. For example, three devices can be used to yield a 48-bit-wide output control word. The microcode of these three devices, along with shared inputs and clock, ensure their synchronization.

SAM devices are supported with a software and programming-adapter upgrade to Altera's IBM Personal Computer-based EPLD development system. The software supports microcode generation through high-level programmatic state-machine entry and sequencer microcode compilation. It will also be available on Digital Equipment Corp. VAX and other computer platforms. This development software provides a high-level method of state-machine or assembly-level entry. Complex state-machine flows may be specified using the If, Then, Else constructs familiar to users of bit-slice sequencers and the truth-table format favored by most users of field-programmable logic devices.

A BROAD-BASED TEAM DEVELOPED ALTERA'S MICROSEQUENCERS

The concepts behind the SAM family of stand-alone microsequencers represent the efforts of a multidisciplinary team from throughout Altera Corp., including members of the product-planning, applications, silicon-design, and software-engineering groups. In SAM development, for instance, tool definition, rather than being subsidiary to device demands, interacted with and in some cases modified device architecture.

One example of this was the decision to have multiway branching hardware solve the problem of ensuring that only one case selector would come true at a time. The design-description language

imposes a priority sequence on the branching conditions; that is, the first condition on the list which evaluates as true is taken. In this way the priority sequence behaves much like sequential "if-then" statements in a software program. In hardware, all of these decisions are made at the same time.

Much of the success of the project hinged on a team that blended expertise in system architecture and development-tool software with traditional integrated-circuit design skills, says David A. Laws, 45, vice president of the Santa Clara, Calif., firm. Kevin Norman, 31, head of the silicon-design team, brings a background in high-performance CMOS logic design and microprocessor architecture gained in the Clipper project at Fairchild Semiconductor Corp. And Stan Kopec, 36, manager of Altera's product-planning activities, brought to the project more than 10 years of microprocessor peripherals definition and design experience at Exel Microelectronics Inc. and Intel Corp.

Clive McCarthy, 40, director of product planning and applications, brought the user's perspective to the task. He



and development-tool software **MANYTALENTS.** Altera's multidisciplinary team includes (from with traditional integrated-circuit left) Glaviano, McCarthy, Norman, Hartmann, and Kopec.

was always immersed in hands-on work, from writing a Jedec converter program to alpha-testing a new software release. Also involved in simplifying the software user interface was Michael Glaviano, 37, of the software engineering group, who worked with both silicon designers and applications engineers to ensure an easy transition from the statemachine input specification to programmed silicon.

To smooth the transition from concept to implementation required some engineers to move between disciplines, Laws says. For example, Kerry Veenstra, 25, transferred with the SAM project from

applications to the silicon design applications to the silicon design team. His contributions included device architecture and generation of a software simulator to facilitate design of the device and test programs. Overseeing the SAM effort was Robert Hartmann, 44, vice president of engineering and a founder of Altera, whose insight into the strengths and weaknesses of gate-array design and applications led him to develop the userconfigurable IC concept on which the company is based.

SONY PACKS POWER INTO LOW-COST WORK STATIONS

consumer electronics giant, Sony Corp., has jumped into the work-station market, with a family of powerful but lowcost machines designed for software development. Called NEWS, for network station, the family consists of three work stations introduced recently in Japan that range in price from \$6,500 to \$17,900 (see fig. 1). They use two 16.67-MHz Motorola MC68020 microprocessors—one for the central processing unit and the other for an input/output processor—and a 16.67-MHz MC68881 floating-point processor.


Sony packed a number of functions into a compact, high-performance package (see fig. 2). Backing up the 68020 CPU is an I/O processor using another 68020. An 8-K-byte instruction cache is included on the top-of-the-line machine. All models are equipped with a memory-management unit designed and built by Sony, plus a standard Small Computer Systems Interface bus for I/O peripherals. Networking for NEWS stations is provided by Ethernet and the TCP/IP upper-level protocol, and all the machines have high-resolution bit-map displays. A VMEbus interface is added for additional I/O flexibility.

The NEWS offering includes Japanese-language versions of standard software, the 4.2 BSD Berkeley version of AT&T's Unix, Sun Microsystems Inc.'s Network File System (NFS) for file sharing and distributed processing, and the X Windows user interface developed at Massachusetts Institute of Technology and supported by a

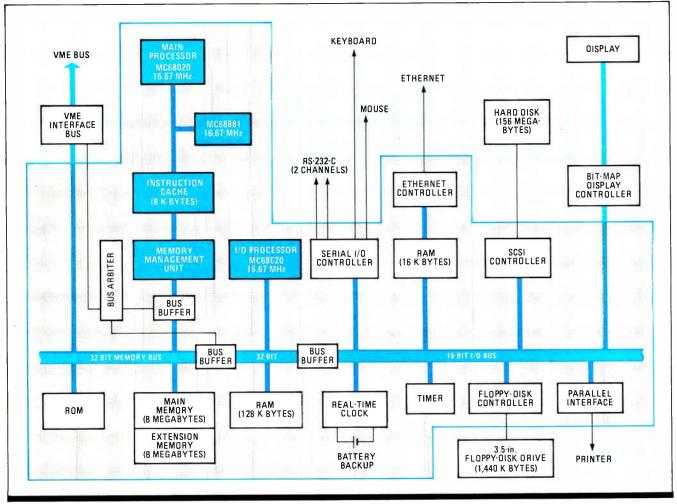
number of international vendors [*Electronics*, Jan. 22, 1987, p. 58]. The machines, available now in Japan, will be sold in the U.S. by the end of the year.

In general, 32-bit microprocessors can perform well with Unix, but they sometimes run into trouble with heavy I/O loads caused by local-area network connections, bit-map displays, and serial I/O devices. To compensate, a 16-bit processor or a direct-memory-access controller is often used in each peripheral device, but this results in more complicated and expensive hardware. With the NEWS design, the single I/O processor in the host does all the direct-memory-access and I/O processor functions, freeing the CPU's power to run applications. Two MC68020 processors allow the machines to handle heavy network loads, with a dedicated I/0 processor freeing the CPU to run applications

□ This Technology to Watch was adapted from an article written by Masao Hori, Katsutoshi Doi, Hiroshi Tezuka, Takashi Yosida, Nobuyoshi Kimura, and Yasunori Yamashita of Sony Corp., Tokyo. The original article ran in Nikkei Electronics, which is published by Nikkei-McGraw-Hill Inc., a joint venture of McGraw-Hill Inc., publisher of Electronics, and Nihon Keizai Shimbun.



1. CLEAR PICTURE. The 32-bit NEWS station has high-resolution bit-mapped graphics.



2. SQUEEZE PLAY. Sony packed many functions into the compact NEWS system unit, most of them on the main board (shaded area).

Because of the I/O processor's dynamic bussizing capability, data can be transferred from both 8-bit and 16-bit I/O devices to the main memory with one Move instruction, which automatically converts the data width. Besides functioning as a direct-memory-access controller, the I/O processor performs other I/O processing, including interrupts. To handle real-time processing, the I/O processor also has a real-time multitask monitor.

Since the I/O-processor program memory and the I/O devices are completely isolated from the main memory bus, operation of the CPU is impeded only during data transfer and communication between the I/O processor and the CPU. The main memory is shared by the two processors.

Part of the 8-K bytes of main memory is reserved for communications between the two processors. Through this area, a command from the CPU is passed to the I/O processor and the response from the I/O processor is returned to the CPU. Either of the processors can enable communications by transmitting an interrupt signal.

The direct-mapped 8-K-byte instruction-cache memory in the top-of-the-line model 830 is used to achieve the difficult task of no-wait operation of the 68020 at 16.67 MHz. Instructions are

cached in a 35-ns static random-access memory so that they can be fetched by the CPU with no wait states. When a cache miss occurs, the system acts as if there is no cache, which speeds up fetching of instructions that are not in the cache. The main memory offers a high-speed one-wait operation, making it possible to maintain nearly the same basic performance, even with programs of a rather low cache hit rate or on the NEWS models that have no instruction cache.

The single-level-paging, virtual-memory architecture of the NEWS is made possible with the Sony-designed memory-management unit. The MMU uses 35-ns SRAM and some standard ICs. It supports demand-paging virtual memory. Onelevel paging, with a page size of 4-K bytes, is used. The originals of the MMU page-table entries are stored in the main memory, and the MMU serves as the cache for them.

The SCSI interface on the NEWS can accommodate eight peripheral controllers. The protocol of the SCSI interface is not dependent on hardware, making it possible to add new devices without developing new interface hardware—a very desirable feature for a product such as NEWS, which needs to be expandable in an economical way. For example, hard disks, magnetic tapes, and optical disks can be connected with only a few software modifications.

The SCSI bus is an ANSI-standard daisychain bus for 8-bit parallel data transfer between a peripheral device and a computer's main memory. It is capable of 1.5 megabytes/s for asynchronous transmission and 4 megabytes/s for synchronous.

SCSI protocol implementation is shared between the CPU and the I/O processor. The I/O processor takes charge of those basic parts that remain unchanged regardless of the device connected—namely, the target select, command send, data send/return, parameter set for disconnect/reselect, and command sequencing. In contrast, the CPU is equipped with drivers unique to individual devices.

The network interface provided with NEWS is the standard IEEE 802.3 Ethernet. The complete interface, employing the AMD Am7990 Lance local-area-network controller and Am7992 serialinterface adapter chips, resides on the system board, so NEWS can connect directly to the Ethernet transceiver on a coaxial network cable.

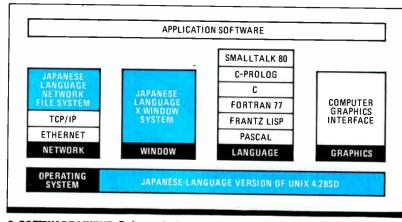
The Lance controller is complemented by a 16-K-byte bidirectional transmission and reception buffer between the I/O processor and the network interface. The capacity of this buffer is 10 data packets. In addition to controlling the network interface directly, the I/O processor also controls transmission and reception on the packet level. High-level protocols, such as TCP/IP, are placed under control of the CPU to make it easy to cope with additional protocols, such as XNS.

Realizing a high-speed, versatile multi-window display system requires hardware with the bit boundary block transfer, or bitblt, function. In both the color and monochrome bit-map displays available for NEWS, the bitblt hardware is implemented with a 2,000-gate gate array for highspeed operation. The color display uses one gate array for each color plane, all of which are operated concurrently so that multiwindow processing in color can be done as fast as it can for the monochrome display.

When the optional VMEbus interface board is added to NEWS, VME peripherals can be connected and put under control of the CPU. The CPU operates as the bus master for controlling access to slaves on the VMEbus. Both addresses and data words are 32 bits wide.

In providing software for NEWS, Sony designers gave priority to several features, including a Japanese version of Unix 4.2 BSD, integration into an Ethernet local-area network, a multiwindow user environment, Japanese versions of other key software, support for several programming languages, and graphics (see fig. 3).

NFS was chosen to provide distributed processing among networked NEWS work stations. With NFS, users can mount the file directories of a



3. SOFTWARE LINEUP. Software includes a Japanese-language version of Unix 4.2 BSD, Sun Network File System, and X Windows user interface.

remote machine to their local machine. Thereafter, the files on the remote machine referenced in the directories mounted on the local machine can be accessed just like local files. To take advantage of NFS, as well as to cope with different file systems such as MS-DOS, the software engineers added a new layer called VFS (virtual file system) in the upper part of the Unix file system. The differences between processors, such as a VAX and a 68020, are absorbed by the lowest layer of the NFS protocol, the external data representation.

Early in the development of NEWS, Sony decided to adopt the X Windows system, Version 10, Release 3 and translate it into Japanese. This system not only is independent of the network used, but also offers a library to help the user work with a window tool of his choice. In these respects, it satisfied the two requirements the engineers had in mind for the NEWS multiwindow environment: establishing a flexible environment that meets every user's needs, plus increasing efficiency in software development.

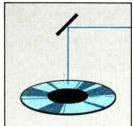
Interprocess communication via a socket is used for interfacing the window server with the window tool. The socket can accept an X Windows tool from a work station using a different CPU. The operating system handles the X Windows system as two different processes: the server process and the window-tool, or client, process. X Windows is activated in two steps. First the server and the log-in window are started by the "xinit" Unix command, and then the log-in window starts the necessary clients.

NEWS is only the first step in Sony's effort to develop work stations for software engineering. To provide a sophisticated software-development environment, Sony says, it intends to continue to develop a variety of tools and application software, including software development tools, artificial-intelligence tools, management tools, business software, and a scientific/technical calculation package. Sony also plans to strengthen the family's peripheral-equipment-lineup to enable its work stations to expand into other applications.

THE OPTICAL-DISK INDUSTRY GROPES FOR STANDARDS

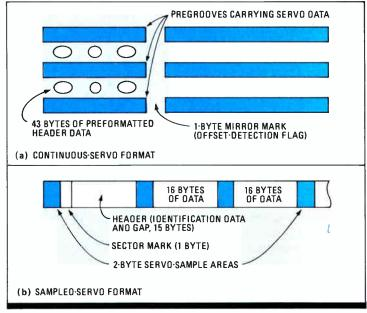
If it fails, the chaos in 12-in. write-once disks could spread to the emerging 5¼-in. products

by Jonah McLeod



ystems integrators simply can't resist the lure of optical disks for bulk data storage. That's why many of them have walked the extra mile to put the disks into systems despite the almost complete lack of standards in this fledgling industry.

And for vendors of 12-in. writeonce optical disks—also called write-once, readmany, or WORM, disks—the situation approaches chaos. The industry has no recording- or logicalformat standards; the only thing drive makers have been able to agree on is disk size. Makers of the newer 5¼-in. write-once disks have been trying to avoid creating the same kind of chaos that afflicts the 12-in. world. However, there are still two strong recording-format contenders vying for the 5¼-in. standard: the continuous-servo format and the sampled-servo format. The American National Standards Institute's X3 B11 Optical Digital Data Disk committee is looking at both formats, hoping to choose one as an indus-



1. FORMATS. Some makers of 51/4 ·in. optical-disk drives prefer the continuous-servo recording format (a); others support the sampled-servo format (b).

try-wide standard (see fig. 1). But it may be forced to accept both.

The market for write-once drives will grow some 80% per year during the next five years, mostly because of the opportunity to replace paper and microfilm data storage, says Raymond C. Freeman of market analysts Freeman Associates Inc., Santa Barbara, Calif. About 95% of the world's information is still in forms not readable by computers—mainly on paper. For many paper applications, especially documents that may be used for legal purposes, the nonerasability of write-once disks is an advantage. Furthermore, optical-disk storage has a volumetric efficiency nearly 10 times that of ½-in. tape.

Although the number of read-only drives shipped will exceed the write-once machines, the write-once drives will make up 74% of wordwide optical-disk revenues in 1991, Freeman predicts—up from \$181 million in 1986 to \$1.14 billion in 1991. Write-once drives with capacities less than 1 gigabit—including 5¼-in. types—will constitute 61% of the units sold in 1991, but 1-to-3-gigabyte 12-in. drives will capture 83% of the revenue because of tighter competition at the low end of the market.

A BLOCKED PATH

However, without an industrywide development effort to produce a standard product and a set of common applications, the path to rapid technical development and declining product costs remains all but blocked. The optical-disk industry has been left floundering about, looking not only for standards, but, in their absence, for profitable market niches and ways to integrate optical disks into existing systems.

The lack of standards has severely hampered the efforts of system integrators to incorporate the drives into computer systems. They have managed to find a number of applications by replicating existing magnetic-tape and Winchester-disk storage formats. And they have written complex software routines to hide the write-once nature of optical disks from such host-computer operating systems as MS-DOS, used by IBM Corp.'s Personal Computers and compatibles, and VMS, from Digital Equipment Corp. Unisys Corp. of Blue Bell, Pa., has added the necessary software driver to its Univac operating system to handle its new optical-disk drive. Another ANSI effort seeks to set up a logical-format standard for 12-in. write-once disks so that systems can view the drives in a consistent fashion, even

if the disks are still not interchangeable.

The optical-disk industry's lack of direction has also been manifested in its attempts to sell the devices for the wrong applications. System users have been unwilling to give up established and reliable tape and Winchester disk drives for a newcomer that not only is expensive, but also asks them to adapt to nonerasable media. Besides, Winchesters are much faster in terms of access time.

But there is at least one potentially important niche developing for write-once disks: in document storage and retrieval systems that use optical drives and disk "jukeboxes" for storage of copies of paper documents. Document storage and retrieval systems, such as one offered by FileNet Corp. of Costa Mesa, Calif., have replaced many paper-based filing systems. Other systems, such as the Kodak Information Management System, are supplementing or replacing microfilm archives.

Currently, document storage and retrieval is done most frequently with 12-in. disks for big jobs at corporations like banks and insurance companies, which have significantly greater volumes. For 5¼-in. drives, document storage and retrieval systems mean markets where the volume of data to be stored is relatively low, down to minicomputer and personal-computer markets. Within those markets, acceptance of 5¼-in. drives is expected to come quickly—once standards are set.

THE BATTLE OF THE FORMATS

The divisiveness of the proposals before the ANSI X3 B11 committee reflects the fact that no single large supplier has a big enough installed base to influence the standards-making process. As a result, neither of the opposing format factions has the power to push the other out of the 5¼-in. picture.

The continuous-servo recording format derives servo information from what are called the pregrooves, V-shaped valleys in the space between data tracks (see fig. 1a). In the sampled-servo approach, on the other hand, two bytes of servo information are written at the start of each sector, and in between every 16 bytes thereafter (see fig. 1b). Each spiral track for either format is divided into 17 or 32 sectors, depending on the number of bytes per sector. Different Winchester magnetic-disk drives use both continuousand sampled-servo approaches, but disks are not removable from a Winchester drive, so format compatibility is not that important.

A comparison of the two alternatives for 5¼in. disks (see table) gives no clear indication as to which might have an advantage. Both require about the same overhead, and both offer about the same amount of storage capacity.

Supporting the continuous-servo approach is Gordon Knight, director of optical products at Maxtor Corp. in San Jose, Calif. "After looking at

both schemes, Maxtor decided to support the continuous-servo format," he says, "because it will be easier to build drives with faster access times and disk rotational rates, and greater storage."

Backing up this view is the fact that the continuous-servo approach is better adapted to selfclocking modulation codes. The clock for timing the writing or reading of data from a disk is extracted from the data itself. Continuous-servo proponents have settled on a 2,7 run-length-limited (RLL) code, which makes possible an increase in density with no increase in the number of bits written on the disk. Double-density recording can be added in the future with pulse-width recording techniques, in which information is contained in the width of the written bit, as well as in the absence or presence of a bit.

Hitachi America Inc. officially supports both servo approaches, but a spokesman says that the self-clocking feature of the continuous-servo scheme adds to data reliability, because it eliminates data shifts resulting from changes in the media. In the sampled-servo approach, clocking

Parameter		tinuous-servo Sampled-serv rding format recording form		
Sector size, bytes	1,024	512	1,024	512
Number of sectors per track	17	32	17	32
Bytes per sector	1,360	727	1,368	702
Bytes per track	23,120	23,264	23,256	22,464
Linear density, µm/bit *	1.02	1.01	1.01	1.05
Servo data, bytes per track	0	0	1,292	1,248
Format overhead, %	32.8	42.0	33.6	37.1

data is contained in the servo burst in the sector header and interspersed within the data field.

Another advantage of the continuous-servo approach is that the read/write head is always supplying feedback as to its position on the disk surface, the Hitachi spokesman says. As the head moves over the disk surface from one track to another, it is constantly reading servo data.

In the sampled-servo approach, the read/write head has to settle on a track and capture an intermittent burst of servo data. But because the continuous-servo head always has servo data, its supporters claim that the drive can accelerate and decelerate the head faster.

The opposing view is taken by Martin de Haan, vice president of research and development at Laser Magnetic Storage International, a Colorado Springs, Colo., joint venture of Philips International NV of Eindhoven, the Netherlands, and Control Data Corp., Minneapolis, Minn. "We selected the sampled format because we felt it was better for accommodating future systems," he says.

The sampled-servo technique does not require pregrooves, which are built into the media before the disk ever enters a drive. These pregrooves are particularly troublesome in the case of magneto-optic media, making it much more difficult build a reliable drive-media combination. Drives built for the sampled-servo format "can more easily handle a wide variety of different media, including disks that will result from future advances in the technology," says Haan.

ANSI's X3 B11 committee may have to select both of the recording formats, because if it chooses just one, the losers will simply ignore the standard

> This is also important because at this stage, nearly every media supplier takes a different approach to optical media.

> The sampled-servo format will help drive-makers build the multifunction drives they are planning for the future. "With the multifunction drive, the user can have mass storage using an erasable optical disk, and he can load programs and databases using optical read-only memory (OROM)—the equivalent of the CD-ROM, but on a disk with a 5¼-in. diameter," says Lawrence Fujitani, director of marketing at Optimem of Sunnyvale, Calif. The write-once disk would be used for archival storage in this type of product.

> To accommodate read-only, write-once, and erasable magneto-optic media requires a drive with broad operating characteristics. Read-only types "have a reflectivity of between 70% and 80%, while magneto-optic disks have a reflectivity on the order of 30% to 40%," says Fujitani. Writeonce disks fall in between these two extremes.

> The continuous-servo camp has arrived at a unified standard format on track and sector focusing, as well as tracking data and modulation code, says Gary Lee, manager of advanced development at Scientific Micro Systems Inc., Mountain View, Calif. They settled on 2,7 RLL and the long-distance Reed-Solomon error-correc-



2. DATA BASE. An optical-disk-based work station from Landmark Graphics gives the user access to a huge data base containing a three-dimensional seismic survey, freeing up a mainframe.

tion code developed by Neal Glover, president of Data Systems Technology of Broomfield, Colo., which has become a de facto standard thanks to its implementation as an integrated circuit by Scientific Micro Systems.

The sampled-servo camp has achieved less accord, Lee reports. They have not agreed on modulation and ECC type. Optimem is holding out for 2,7 RLL with the Reed-Solomon code, while Sony Corp. of America, Park Ridge, N. J., and Laser Magnetic Storage International want 4,15 modulation code with product-code error correction.

The ANSI X3 B11 committee has reaffirmed the goal of having one standard, says Joseph Zajaczkowski, chairman of the committee and executive vice president of Cherokee Data Systems in Boulder, Colo. But he concedes the possibility still exists that there will be two, because if the committee selects one of the two proposals the losers will simply ignore the standard.

The lack of standards has not stopped enterprising companies from building products that use optical disks, although they have taken more time to develop. The petroleum industry, for instance, has been willing to offload seismic data from magnetic tape, a highly standardized storage medium, onto nonstandard optical disks.

In this application, a single user must access a large amount of data on-line for a long time, which used to mean tying up a large computer system with multiple reels of tape. With optical disks this application is now performed on a work station. One integrator innovating in this market is Landmark Graphics Inc. of Houston. On Landmark's system (see fig. 2), each opticaldisk cartridge can contain the equivalent of twelve 6,250-b/in. magnetic-tape reels—enough for an average three-dimensional seismic survey.

Users, however, are concerned about going from the highly standard ½-in. tape medium to a largely nonstandard optical-disk medium without second sources. That's why an ad hoc ANSI committee has started to set up some logical format standards for 12-in. optical disks. "Even if you do not have a physical format that is compatible,

if there is a logical format, then the media can appear transparent to the operating system," says Larry Fujitani of Optimem. "The logical standard gives the system integrator a stake in the ground that says 'here is an interface' between the host software and what the integrator has to provide in the form of a software driver."

In one approach, the optical disk is treated as a file server for a Wang system. "We decided not to treat the optical disk as an alternative to tape," says Charles Bennett, executive vice president at Image Management Systems Inc. of Providence, R. I. The company makes a 12-in. optical-disk-drive subsystem, the Office Archiver 2000, that is integrated into a Wang personal computer. The computer is connected to a larger Wang running under the Wang VS operating system.

"Our system does not use the operating-system commands of Wang VS to access the optical disk," says Bennett. "Rather, we wrote our own software, which stores files on the optical disk just as they appear on a magnetic disk."

"The next version of our system will make the optical disk a true file server in a networked environment," says Bennett. This version will tie the optical disk to a 3200 work station from Sun Microsystems Inc. of Mountain View, Calif. A Winchester will be used to cache frequently accessed files from the optical drive, and users will access the server over an Ethernet.

A system with this kind of capabilities, the 7250 Series, is already available from Tallgrass Technologies Corp. of Overland Park, Kan. (see fig. 3). "We devised three ways of putting data on the disk," says Michael Kaufman, opticalproducts manager at the company. One way is for the system to directly write, or capture, to the disk, which is good for gathering data. A second way is to write data to the magnetic-disk cache. Information being frequently updated can be changed on the magnetic disk and then automatically offloaded to the optical disk when accesses to it become infrequent.

A third method is to place files on the magnetic disk and let the user determine when to capture data onto the optical disk for backup purposes. Like most other system integrators, Tallgrass tried to keep the software that accesses the optical drive as transparent as possible to the host operating system, which in this case is PC-DOS. "We had to add only one command capture—to the basic DOS commands to accommodate our optical drive," says Kaufman.

But the software for accessing optical-disk drives is, like the disks themselves, still not standardized. Add-on systems builders offer their own solutions. "On the LX400 optical storage subsystem we offer, we write software drivers that make the optical disk look like a magneticdisk drive in the DEC environment," says Don Murray, product manager at Emulex Corp. of Costa Mesa, Calif.

One of the first computer companies to begin providing software drivers for write-once drives is Unisys, the company formed out of the merger of Burroughs Corp. of Detroit, Mich., and Sperry Corp. of Blue Bell, Pa. The Unisys 5071 optical disk system, which uses the Hitachi drives, ties directly to the company's 1100 mainframe block-multiplex channel, just as a magnetic drive would.

The software package allows the user to provide the basic functions to access a removable optical disk. It can provide random access to records on the disk, but a faster method of accessing such data is to move the file containing the record onto magnetic disk and make all accesses to the file from there.


Optical disk systems have had their best successes in an area not usually associated with data processing: office automation. Optical drives have made inroads into document storage and retrieval, where paper filing has been the

Optical-disk systems are having their biggest impact in document storage and retrieval, especially with the 'jukebox' type of disk handlers

standard method and where microfilm also thrives. Large systems, such as the disk jukebox from FileNet Corp. of Costa Mesa, Calif., that is capable of loading one of many optical disks into one of several drives, are typical of those going into insurance and financial institutions.

Systems like those FileNet sells serve other types of mass-storage applications that require rapid access to large amounts of data: files of fingerprints in law-enforcement agencies, for example. De La Rue Printrak Inc. of Anaheim, Calif., for example, sells an optical-disk-based fingerprint storage system.

Jukebox systems are particularly suited to huge data bases such as fingerprint systems and document systems for big companies. In addition to FileNet, Cygnet Systems Inc. of Sunnyvale, Calif., makes optical-disk jukebox systems. "De La Rue Printrak uses our Series 1800 expandable jukebox," says Eva Marsh, product marketing manager at Cygnet Systems. Cygnet also sells its jukebox system to Kodak Corp., Rochester, N. Y., which integrates it into the existing Kodak Information Management System. KIMS can combine existing microfilm data bases with optical-disk data bases. Kodak's newest KIMS, introduced in March, uses 14-in. disks.



3. SERVER. Tallgrass Technologies has developed a file server that uses a Winchester drive as a cache between the user and the optical-disk drive.



NEW! Frequenzy range up to 400 kHz

Unmatched in Technology: AC POWER ANALYZER D 5155 AC/DC POWER ANALYZER D 5135 of NORMA

Two well-know meters of the D4000 series (Multi-Functionmeter and Precision Wattmeter) have been enhanced to create the new AC and AC/DC POWER ANALYZERS.

AC POWER ANALYZER D 5155

The new AC POWER ANALYZER D 5155 takes three-phase measurements of active power, apparent power, power factor, energy, active resistance, impedance current and voltage.

Up to 32 values are obtained from a single measuring cycle (e.g. summation values). The wide scope of ranges 65 V-650 V and 0.1A-50 A as well as the high accuracy of **0.1%** assure a wide range of applications in singlephase or polyphase systems.

Transformertesting-Version

The special version for transformertesting will in addition measure the average value of all voltages, compute their form factor and correct the measured unload power losses in compliance with testing regulations. In case of lower power factors (short-circuit losses) measurements are effected at enhanced accuracy. This compact measuring system is particularly suitable for testing large transformers.

Motortesting-Version

The special version for motor-testing Circle 86 on reader service card features three additional DC voltage inputs for connection of transducers for mains frequency, rpm and torque. This compact measuring system acquires and computes all major characteristic quantities required in testing AC machines.

AC/DC POWER ANALYZER D 5135

The new AC/DC POWER ANALYZER D 5135 measures DC, AC and mixed quantities. For current and voltage, arithmetic mean, rectified mean and TRUE RMS values are obtained, supplemented by active power, power factor, active resistance and impedance. The instrument measures DC components, AC components with their narmonics up to 400 kHz and the summation values.

User-Friendly

Microprocessors compute the measured values, check input and control the measuring cycles. Remote control is effected by IEEE 488 or IEC 625 Interface. An analog output permits graphic recordings of measured values.

Wide range of applications

The accents are measurements in the field of power electronics, on motors, generators, transformers, welders, phase controls, power supplies, ballast devices etc.

World Radio History

A leader in meter design

New technologies, state-of-the-art design and more than 60 years experience in electrical measuring instrument manufacture combine to guarantee quality and reliability.

Worldwide sales and service network

Our sales organization is in touch with customers all over the world and ensures high workmanship in servicing. We export to 70 countries.



NORMA – first in precision! NORMA Messtechnik, Optik, Elektronik Gesellschaft m.b.H., A-2351 Wiener Neudorf, Austria, Eumigweg 7, POB. 81, Telephone (02236) 61530-0, Telex 79316, 79439, Cables: NORMAMETER WIEN

WHAT'S NEW IN SINGLE-BOARD COMPUTERS?

A SPATE OF BETTER MODELS SPARK AN EXPLODING MARKET

decade ago, engineers who needed a special-purpose, microprocessor-based computer got it the old-fashioned way. They built it. Today, they reach for a single-board-computer catalog. By packing more and more computing power into their products, single-board-computer companies have built a multimillion-dollar market serving engineers who'd rather write applications software than put together the right machinery to run it.

The significant products in that market are Intel's Multibus I and Motorola's VMEbus, with STD bus, the IBM Corp. PCbus, and the proprietary Digital Equipment Corp. Q-bus also holding large shares. A sixth contender, Multibus II, is coming on strong, fueled by products from companies such as Intel Corp. and Heurikon Corp.

Those products are competing for a market that will climb from about \$600 million in 1986 to \$2 billion in 1990 (see bar chart, opposite), according to Zebu Research Corp. VMEbus sales will tally \$460 million in sales by 1990; Multibus II, \$400 million, and Multibus I, \$540 million, says the Sunnyvale, Calif., market tracker. The remaining \$600 million will be shared by STD bus, PCbus and the various proprietary buses, including Q-bus (see pie chart, opposite).

The growth in the market will be fueled not only by the introduction of faster board computers, but also by the increasing trend toward uncoupling microprocessors from the buses for which they originally were built. The trend is already picking up steam: last year, Force Computers Inc. mated Intel's 80386 with VMEbus, supported by Motorola Inc. Similarly, Heurikon, of Madison, Wis., and Microbar Systems Inc., Sunnyvale, Calif., have announced Multibus II boards featuring Motorola's 32-bit 68020 microprocessor. The Heurikon product is also pushing foward in speed, running at a 25-MHz clock rate, one of the first to pass the 20-MHz mark.

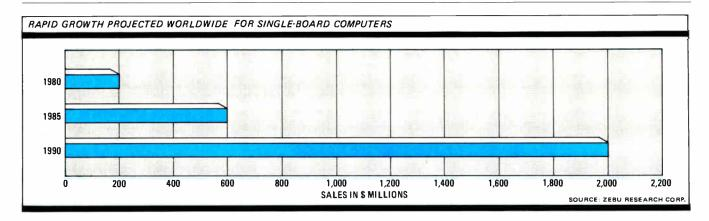
As they get faster, board computers' price/performance ratio will favor consumers, assuming the historical trend of falling unit prices continues. According to market researchers Dataquest Inc., San Jose, Calif., the average selling price has dropped from \$1,480 in 1982 to an average Instead of building their own machines, customers are buying board computers; vendors offer faster, lower-priced models that are uncoupled from their buses

by Alexander Wolfe



BUILDING STEAM. Single-board computers have become the engineer's choice for turbocharging a variety of systems and will be a \$2 billion market by 1990.

World Radio History



of about \$1,000 today. The most powerful products command prices in the \$4,000 to \$6,000 range. Alternatives with lower prices will be available from mature product lines such as Multibus I, particularly when those products are based on 16-bit processors.

And now emerging are new categories of single-board computers. These products offer capabilities beyond simple computing power, based on compatibility with personal computer software. They are paving the way for a class of application-specific single-board computers, dedicated to particular functions.

At the moment, high-performance, 32-bit Multibus II and VMEbus products are grabbing much of the limelight. The interest in them is spurred by users' desires to take advantage of the power of Intel's 80386 and Motorola's 68020.

Multibus II multiplexes addresses and data on its master parallel system bus and uses a synchronous communications protocol. VMEbus, with both 16- and 32-bit data paths, is nonmultiplexed and uses asynchronous protocols. Multibus II is generally considered best for multiprocessor applications; VMEbus for process control.

Intel has combined the 80386 and Multibus II in the iSBC 386/100, a building block for multiprocessing systems. The iSBC 386/100 serves as master to other board computers connected to the parallel system bus.

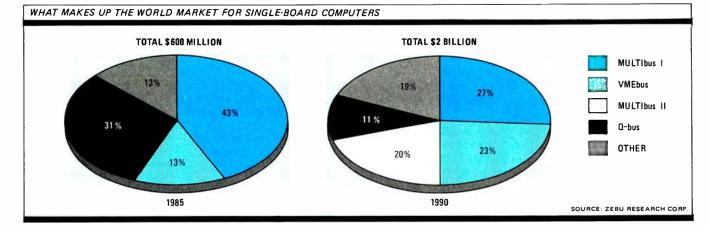
Standing alone, the iSBC 386/100 offers impressive performance, with a 64-K-byte memory

cache helping achieve zero-wait-state operation at 16 MHz for memory input/output cycles. Dualport dynamic random-access memory in expansion boards is available up to 4 megabytes. Programs are stored in the 128-K bytes of electrically programmable read-only memory.

The first 80386-VMEbus combination comes from Force Computers, Los Gatos, Calif. (see fig. 1). The SYS80K/CPU-386 is Force's first venture not based on Motorola's 68000 family. The CPU-386's 2 megabytes of high-speed DRAM make possible zero-wait-state operation for memory I/O. Address pipelining is used for both local memory and VMEbus access for improved performance. Four EPROM sockets for 512-K bytes are available for user-supplied firmware. To aid firmware development, Forcebug/386, a debugging package with an assembler/disassembler, benchmark routines, macro facilities, and floating-point coprocessor support is included.

Heurikon stayed with Motorola processors in its Multibus II product. Its 68020-equipped HK68/M220 has four 32-bit direct-memory-access channels, allowing transfer rates of 16 megabytes/s in 16.5-MHz systems. Up to 4 megabytes of RAM, 256-K bytes of EPROM, and 128-K bytes of nonvolatile RAM are available.

Microbar Systems also went with a 68020-Multibus II combination. Its MT68020 can be equipped with either a 12.5- or 16.67-MHz 68020. It has 1 megabyte of high-speed dual-ported DRAM. Memory expansion modules can increase



that amount to 16 megabytes.

The Motorola chip's popularity extends to both Multibus II and VMEbus—more than 20 companies use the 68020 for 32-bit VMEbus products. Fastest is the 25-MHz VMPU-4M from Dual Systems Corp., Berkeley, Calif., executing some 7 million instructions/s. A 68851 memory-management unit and 68881 floating-point coprocessor supplement that power. Zero-wait-state operation is obtained through a software-selectable logical data-instruction cache. Four megabytes of memory can be accessed within 115 ns;


the cycle time is 200 ns. A board-to-board mailbox interrupt lets multiple boards interrupt one another and transfer data and control.

Dual's speed title will be challenged by General Micro Systems Inc. in the third quarter of 1987 with a 30-MHz version of its GMSV07. Based on the 68020 and VMEbus, it now operates at 16-, 20-, or 25-MHz clock speeds. It has 1 megabyte of zero-wait-state static RAM selectable for either dual-port or processor-only use, on-board expansion ports for another 4 megabytes of DRAM, and seven-level interrupt handling to support multiprocessing applications.

Also in the high-speed VME class is the latest offering from PEP Modular Computers Inc., Pittsburgh, Pa. Running at a choice of 16.7-MHz or 12.5-MHz clock speeds, the VMPM68KC consists of two circuit boards piggybacked to create one single-height microcomputer board set. One board contains the main central-processing-unit circuitry; the second houses memory chips. That split results in higher system performance, because the CPU and memory card communicate over a local bus, reducing the number of accesses that would be made to the VMEbus if an external memory card were used. In addition to the basic 68020 CPU, the boards also feature a 68881 floating-point coprocessor; 1 megabyte of zero-wait-state, dual-port static RAM; and four 32pin sockets holding up to 512-K bytes of ROM.

Motorola's own offering in VMEbus boards is the 20-MHz MVME133A-20, an all-in-one microcomputer board combining the 68020, a 68881 floating-point coprocessor, and 1 megabyte of RAM. Two RS-232-C serial ports, one serial debug port, three 8-bit timers, a real-time clock, and four sockets for EPROM or ROM round out the list of hardware features. Software developers will be interested in the board's Versados real-time operating system, which incorporates drivers for Motorola's companion line of VMEbus peripheral controller boards.

As impressive as the 32-bit chips are, many users will want lower-cost products. For them, Intel's 16-bit 80286 and Motorola's 68010 microprocessors are widely used by designers. The VMEx 286 from Iskra Electronic Inc., Farming-



1. FULL FORCE. The SYS80K/CPU-386 from Force Computers has 2 megabytes of high-speed DRAM, allowing zero-wait-state operation in a VMEbus format.

dale, N.Y., is billed as the first high-performance VMEbus product based on the 80286. Running at 8 MHz, it features 512-K bytes of dual-port memory with no wait states, on-chip memory management, a real-time clock, two bootstrapped EPROM sockets for up to 64-K bytes of program storage, and two RS-232-C serial communications ports. An 80287 coprocessor provides added mathematical muscle.

The VMEx 286 comes complete with full operating system support. For single-user applications, Microsoft Corp.'s MS-DOS and iRMX are available. Xenix is supplied as the multiuser operating system. Software support in the form of development tools is also available.

QUICK TESTING

Mizar Inc., St. Paul, Minn., bases its offering on support for hardware designers. Its VME8115 contains a 16-bit 68010 microprocessor operating at 10 or 12.5 MHz, 512-K bytes of zero-wait-state, dual-port DRAM, 128-Kbytes of ROM, two RS-232-C serial ports, and a full system controller. During prototyping, engineers can add their own components on an expansion board for rapid testing of new designs. Tied together by a 96-pin DIN connector, the VME8115 and expansion board share a non-buffered interface for speedy transfer of data and control commands.

Though less glamorous than Multibus II and VMEbus, Multibus I is still going strong. A nonmultiplexed and asynchronous design built to handle 8 bits, it has since been upgraded to 16 bits. And recently several new products have brought 32-bit microprocessor power to the Multibus I world.

Among them are four new 80386 Multibus I introductions from Intel itself. The boards, designated the iSBC 386/21, /22, /24, and /28 offer 1, 2, 4, and 8 megabytes of memory, respectively. All run at 16-MHz clock speed. Each can expand its memory to 16 megabytes via add-on modules.

STD bus, another mature contender, also still holds considerable commercial sway. Since its introduction in 1978, the bus has kept pace with each generation in processor design, moving from the 8-bit Zilog Corp. Z80 to Intel's 8-/16-bit 8088. Designed for factory floor applications, STD bus has long been considered rugged and reliable. Today, it has perhaps the broadest range of products of any available bus standard, with support from more than 150 vendors.


To make their products stand out, STD manufacturers are looking to easy applications development. One recent example of that trend is the 890 CPU card from Octagon Systems Corp.,

Board computers increasingly will move from general-purpose microcomputers toward those tailored to functions such as communications or network control

> Westminster, Colo. The board comes complete with STD Basic, featuring floating-point commands for use in real-time control and data acquisition.

> The 890 CPU hardware is based on the 4-MHz Zilog Z80A microprocessor. Also featured are two fully independent asynchronous serial I/O channels and a countertimer with four 8-bit channels. Memory consists of four sockets that can hold 64-K bytes of RAM and EPROM.

> Another STD bus standout comes from Thomson Components-Mostek Corp. The Carrollton, Texas, semiconductor maker offers no less than six board computers. Built around Z80-compatible microprocessors, the boards are aimed at minicomputer designers. Leading that lineup is the MDX-CPU4. On-board are five 28-pin sockets that can accept a wide range of EPROM, SRAM, or ROM chips, a Centronics printer interface as well as a full-handshake RS-232-C I/O port. Also included are bidirectional power-on-reset, allowing operation with power-fail controllers and two programmable 8-bit timers. Mostek's MDX-CPU3, CPU2B, and CPU1A contain differing combinations of those features. Its MDX-MATH board, based on the AM9511A Arithmetic Pro-



2. FACTORY FLOOR. Computer Dynamics Inc. bills its CPU-188 as the perfect control link between the factory floor and the engineer's desk.

cessing Unit, brings high-powered numbercrunching to the STD bus. At the low end, the MD-SBC1 is a complete Z80-based microcomputer on a tiny 4.5-by-6.5-in. module, though it is not bus-expandable.

Computer Dynamics Inc., Greer, S. C., is bringing compatibility with software for the IBM Personal Computer to the STD bus with its CPU-188 (see fig. 2). The CPU-188, boasting a 16-bit 80188 microprocessor and 1 megabyte of on-board RAM, is billed as the perfect control link between the factory floor and the engineer's desk. In a typical application, a design engineer will develop software on the PC, download and test the program on the CPU-188, then burn the program into EPROM. The EPROMs are installed on a CPU-188, which then assumes the factory-control task.

PCs are the foundation for another bus competitor's success. PCbus has become a potent force by virtue of the IBM PC's success. Expansion cards—providing enhanced graphics, video, and disk storage capabilities—plug into the PC bus using edge connectors inside the machine. Since PCs already have a CPU as their central element, board computers for the PCbus must provide more than simple computing power.

One such PCbus product comes from Alloy Computer Products Inc., Framingham, Mass. Its PC-Slave/16 is an add-in board fitted with an 80286 microprocessor and 1 megabyte of RAM. The board enables users to create clusters, or a network-like group, of terminals that share data and peripherals with a host IBM PC. This clustering approach offers a low-cost alternative to establishing networks of fully configured PCs. Machines are added to the cluster by installing a PC/Slave-16 and connecting an asynchronous terminal to the board. Clusters of up to 31 users can operate from a single PC.

In designing microcomputers, PCbus manufacturers are also offering alternatives to the standard PC AT motherboard. Faraday Electronics, Sunnyvale, Calif., has introduced one such option, the FE3010. Intended as a CPU, the board contains only 40% fewer components than a typical AT motherboard. As a result, it is 80% smaller and 70% less power-hungry than those boards. Using proprietary ICs, the FE3010 has equivalent power to an 80286-equipped board and supports 6-MHz, 8-MHz, and 10-MHz clock speeds. It can accommodate both 256-K and 1-Mb DRAM and includes 15 interrupt channels, three timer channels, and seven direct-memory-access channels.

Both the PC/Slave-16 and the FE3010 are examples of a trend which will solidify over the next few years: the development of the application-specific board. A result of the ability of semiconductor manufacturers to integrate more and more functions onto silicon, future product introductions will move away from general-purpose microcomputers and toward those tailored to functions, notably—as in the case of the PC/Slave-16—communications or network control.



Thanks to the Library, American dance has taken great leaps forward.

American dance is more popular than ever, and one of the reasons is The New York Public Library's Dance Collection.

Choreographer Eliot Feld says the Library at Lincoln Center is "as vital a workroom as my studio." Agnes de Mille says, "the revival of any work is dependent on access to the Library's Dance Collection."

And they're not the only ones. For dancers and choreographers everywhere, over 37,000 volumes, 250,000 photographs, and an enormous film archive have been essential elements in the renaissance of American dance.

That's just one way The New York Public Library's resources serve us. The Library offers plays and puppet shows for children, programs for the elderly and disabled, extensive foreign language and ethnic collections, and scientific journals vital to the business community.

Again and again, the Library enriches our lives.

The New York Public Library where the future is an open book

Innovation for Tomorrow



MASS PRODUCTION / 130mm WORM DISK

"Chemitronics" combines advanced chemical and electronic technology. Our unique chemitronic technology produces optical recording disks with high reliability and ow cost volume production, and is used at our ultramodern Harima plant to manufacture the optical recording disk (WORM).

These laser-road large-capacity storage disks have many information storage applications ranging from external memory for computers to office automation to video recording and herald a new stage in the information revolution.



DAICEL CHEMICAL INDUSTRIES, LTD.

Tokyo Head Office: 8-1. Kasumigaseki 3-chome, Chiyoda-ku, Tokyo 100, Japan Phone: [03] 507-3112 [Optical Dist. Division] Telex: 222-4632 [DAICEL J Facsimile: [03] 593-2708

Daicel [U.S.A.] Inc.: 611 West 6th Street. Suite 2152 Los Angeles, CA 90017, U.S.A. Phone: [213] 629-3656/3657

Daicel [Europe] GmbH: konigsallee 92a, 4000 Dusseldorf 1. FR. Germany Phone [0211] 1.34458

Circle 91 on reader service card

U.S. Savings Bonds Now Earn 7.02%

U.S. Savings Bonds now earn market-based interest rates—like money market accounts. So you're guaranteed a competitive return no matter what happens to interest rates! All you need to do is hold your Bonds for five years.

For more information, call toll-free 1-800-US-BONDS.




U.S. SAVINGS BONDS

Wet Pads[™]

Use convenient Wet Pad[™] high-purity pre-moistened solvent wipes. Freon® based cleaning solvents, CRI cleaners, and contact cleaners/lubricants are a few of the chemicals offered in Wet Pads[™].







A dry, non-toxic, non-flammable gas for removing microscopic dust and oxide particles from tape heads, PCB's, optics and electronic assemblies.









r-stephenson

Freon TF

Solvent

¹⁵ AML-C-813028 TYPE #A 45N 6850-00-105-3084 MS=180

Select from high-purity Freon® based solvent cleaners anti-static sprays; flux removers; conformal coatings; release agents and more.



Freon[®] Flux Removers

Formulated for removal of all types of organic flux from PCB's and other electronic assemblies. Add our unique Cobra® Solvent Spray Brush to convert the aerosols into efficient spot-cleaning systems.



Conformal Coatings

Since coating requirements are not the same for all applications, we offer you a choice of silicone, urethane, acrylic or varnish conformal coatings. All of our coatings provide excellent electrical insulation and moisture resistance. Available in convenient aerosol form.



Miller-Stephenson Chemical Co., Inc.

Los Angeles 12261 Foothill Blvd., Sylmar, CA 91342 (818) 896-4714 Chicago 6348 Oakton St., Morton Grove, IL 60053 (312) 966-2022 Danbury George Washington Hwy., Danbury, Conn., 06810 (203) 743-4447 Toronto 514 Carlingview Dr., Rexdale, Ontario M9W 5R3 (416) 675-3204

World Radio History

Conformal Coating Strippers

Specially formulated for the removal of M-S coatings. Safely dissolves acrylic, urethane, silicone and varnish coatings without damage to most electronic components. We also offer strippers for epoxy systems.





Contact/ Connector Cleaners

Safely remove dirt and oxide build-up on tape heads, gold fingers and connectors. Choose Magnetic Tape Head Cleaner or Contact Re-Nu® in convenient aerosol with protective lubricants.



or Wet Pad[™]. Also available





Freezing/Fault Isolation **Products**

Freon[®] **Solvents**

Choose quart, gallon or

complete range of high-

purity Freon® solvents for

ultrasonic or bulk degreasing

procedures. Residues are as

5-gallon sizes from our

low as 2 ppm.

Use our high-purity Quik-Freeze® for fault isolation, low temperature testing and component protection during solderina/desolderina. Also available in anti-static form for use on sensitive micro-circuits.





Fluorocarbon Release Agents

Select a fluorocarbon release agent for room temperature processing or heated molding application. These Teflon® type release agents contain no silicone oils and do not noticeably transfer to molded parts. Available in convenient aerosol or bulk packaging.





[®] Freon is DuPont's registered trademark for its fluorocarbon compounds.
[®] Teflon is a registered trademark of Du Pont.
[®] Registered trademark of Miller-Stephenson Chemical Co., Inc.

We're certain that

once you try our

chemicals, you'll want to keep using

them. For complete

product literature

coupon or call 203-743-4447. For

technical service

call 800-992-2424.

8-4 Eastern Time.

and free samples, please fill out the


high-purity

- □ Freon[®] Solvent Cleaners
- ☐ Wet Pads[™]
- □ Freon[®] Solvents
- Contact/Connector Cleaners
- □ Freon® Flux Removers
- Aero-Duster®
- Freezing/Fault Isolation Products
- Fluorocarbon Release Agents
- Conformal Coatings
- Conformal Coating Strippers

MAIL TO: Miller-Stephenson Chemical Co., Inc. George Washington Highway Danbury, Connecticut 06810

NAME	
TITLE/DEPT	
COMPANY .	
ADDRESS	

Los Angeles 12261 Foothill Boulevard, Sylmar, CA 91342 (818) 896-4714 Chicago 6348 Oakton Street, Morton Grove, IL 60053 (312) 966-2022 Danbury George Washington Highway, Danbury, Conn. 06810 (203) 743-4447 Toronto 514 Carlingview Drive, Rexdale, Ontario M9W 5R3 (416) 675-3204





E3F

World Radio History

Time is Money.

Time lost is profit lost.

- Slipped development schedules.
- Lengthy prototype cycles.
- Product/process obsolescence.
- Late market entry.
- Competitors as 2nd sources.

Orbit lets you recover lost time.

Guaranteed 10 or 15 day delivery to recover slipped schedules. Advanced processes include CMOS, CCD, Analog CMOS, and Radiation Tolerant. And because Orbit is strictly a foundry, we are a guaranteed noncompetitive second source.

For more information on how Orbit's services can help you recover lost time, call Gary Kennedy, President. Before it gets any later. 1230 Bordeaux Drive, Sunnyvale, CA 94089. TWX 910-339-9307, FAX (408) 747-1263. Or call (800) 331-4617, in California (800) 647-0222, (408) 744-1800.





A subsidiary of Orbit Instrument Corporation.

What others promise, we guarantee.

Circle 94 on reader service card

TECHNOLOGY TO WATCH

acking complex artificial-intelligence applications into the tight spaces within military equipment is now possible thanks to a new chip and a new system from Texas Instruments Inc. Billed as the first microprocessor designed for executing software written in the AI language Lisp, TI's 32-bit Lisp processor chip is the heart of the Artificial Intelligence Embedded System, or Aries—a set of system modules now under development at TI that form a shoebox-sized computer with the power to handle real-time symbolic processing.

The Lisp chip is a slimmed-down and soupedup version of the central processing unit in TI's Explorer work station, a popular AI system. It is fitted into a 6.58-by-5.88-in. military-style module that forms the Aries processor (see fig. 1), one of its five function modules. The others, also 6.58-by-5.88 in., are the memory, memory mapper and cache, MIL-STD-1553B bus interface, and maintenance and diagnostic modules. A power supply and system-interconnect card complete the system.

The modular design enables Aries systems to be customized for a wide variety of processing needs. For example, they can be fitted with multiple processor modules, as well as circuit boards containing conventional microprocessors. In addition, multiple Aries can be tied together in a network to handle applications requiring distributed computing. The modules themselves are built to withstand the rugged environmental requirements of military specifications. They make extensive use of mil-spec chips as well as conventional surface-mounted integrated circuits and components.

The Lisp processor chip (see fig. 2) integrates more than 60% of the circuitry of the two-board CPU of the Explorer, but TI managers say it is five times more powerful than the Explorer's CPU. TI used a 1.2- μ m double-level-metal CMOS process to cram 553,687 transistors onto a 1-cm² piece of silicon. Packed in a custom, 264-pin grid array, the Lisp chip is the densest microprocessor ever produced, according to TI.

The first prototype chip will operate with a clock cycle of 40 ns; that will improve to 30 ns in the next version. Controlling that operation is a microcoded architecture compatible with the Explorer system. Microcode resides in an off-chip 32-K-by-64-bit writable control store.

In the Aries system, the processor module incorporates a four-stage pipeline to allow the execution of one microinstruction per clock cycle. Two pipeline stages perform microinstruction fetches, allowing sufficient time for off-chip accesses. The third pipeline stage reads the internal memories, while the fourth performs the actual computations. Since the single-ported memories, designated A and M, and the PDL, or pushdown list, memory can be read every cycle, the

TI PUTS ITS LISP CHIP INTO A SYSTEM FOR MILITARY AI

results of the calculations cannot be directly written back into these memories. Instead, they are written into 4-word associative buffers until a free write-cycle is available.

The chip also includes a macroinstruction prefetch queue. This queue further speeds operation by allowing frequently used routines, which consist of several microinstructions, to be called and executed at one macroinstruction per clock cycle.

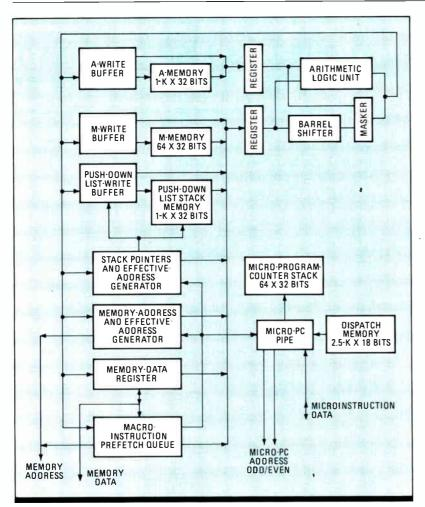
Because Lisp programs are memory-intensive, memory occupies a relatively large portion—233 μ m²—of the CPU chip. On chip, there are six random-access memories providing a total of 114 K of cache and intermediate storage, as well as 16 K of read-only memory used for microcode and initialization software. The RAMs are supported with individual refresh counters as well as a master refresh-period timer.

The remainder of the chip is occupied by control logic and the data path. The control-logic section is implemented by a regular array of domino and static gates. A novel design for the arithmetic logic unit was used in the data path, resulting in faster ALU throughput. The ALU and a 32-bit barrel shifter/masker make up the execution unit. The 1-K-by-32-bit A memory provides one source for this execution unit, while several registers, the 64-word-by-32-bit M memory, and the 1-K-word push-down-list stack memory drive the other input.

Main memory for the Aries system is provided by the memory module. A single Aries memory module contains eight megabytes of storage. Up to eight of these modules can be attached to a



1. COMPACT LISP. The processor module is one of the five basic 6.58-by-5.88in. military-style modules in Aries.



2. LISP CHIP. TI's 1.2-µm double-level-metal-CMOS Lisp processor chip crams 553,687 transistors onto a 1-cm² piece of silicon.

system, providing a total of 64 megabytes of memory space. Provision for Aries operation in tough military environments comes in the form of error-correcting features built into the modules.

Help for memory operation comes from the memory mapper and cache module. One half of this module contains a high-speed data cache that provides intermediate storage for memory data requested by the processor, reducing traffic on the Aries bus and thereby increasing processor throughput. The other half is devoted to the memory mapper. Using an address map, the mapper translates virtual addresses generated by the processor into physical addresses used to access memory.

The MIL-STD-1553B bus interface module allows Aries to interface to external devices that communicate over a data bus using the MIL-STD-1553B bus standard. Because of its wide use in military electronics, MIL-STD-1553B is necessary if Aries is to connect with other machines typically present on an aircraft, ship, or tank. In addition to managing normal data transfers, this module can handle "exception" conditions such as asynchronous events or errors without intervention by the Aries processor. Internal communication among the Aries modules is done over the 32-bit NuBus, a standardized bus structure developed at the Massachusetts Institute of Technology and also used in the Explorer work station.

The maintenance and diagnostic module implements a key requirement of the military environment—the ability to isolate system faults so that failed boards can be located and replaced rapidly. In operation, the maintenance and diagnostic module connects to an external host computer, which can be either an Aries or an Explorer, that controls the test sequences. The maintenance and diagnostic module also allows Aries applications programs to be debugged from the host computer.

To control the execution of AI applications, Aries is equipped with a complete software environment geared to military computing. At the heart of that software is the Aries run-time support environment. Providing real-time control flexibility, the run-time support allows the Aries to respond to software interrupts within 100 μ s. Rapid response to interrupts is critical in real-time systems, where literally thousands of interrupts can occur during every second of CPU operation.

Also included in the run-time support is extensive support for garbage collection, on which Lisp-based systems rely heavily, as a means of freeing the vast amount of memory they need to store information used to track and manage the operation of an applications program. Without

speedy garbage collections program. Without soon fill up, and the applications program would grind to a halt. Besides handling garbage collection in a timely fashion, the Aries software is designed to run without causing any interruption to the operation of the Aries applications program, a particularly difficult feat given the realtime requirements of the system.

Applications software intended for execution on Aries will first be developed on the Explorer system and then down-loaded into Aries through the maintenance and diagnostic module. The system's capabilities are intended to benefit applications developers who need to "put militarized AI into a real-time system," according to Marvin Applewhite, TI's manager of military computing systems at the company's Data Systems and Engineering Group. As such, it will run expert systems for diagnostics and maintenance of aircraft as well as electronic warfare applications.

A demonstration Aries is scheduled for late this year, with the first production prototypes slated for early 1989. A complete system, weighing in at between 26 and 30 lbs., will cost roughly \$100,000, though prices are expected to decline after production gears up. *-Alexander Wolfe*

TECHNOLOGY TO WATCH

n ongoing challenge to companies that build equipment conforming to MIL-STD-1750A, the instruction-set standard governing embedded computers for military systems, is how to boost performance without losing 1750A compatibility. To meet that challenge, the United Technologies Microelectronics Center in Colorado Springs has come up with a high-performance 1750A microprocessor based on a reduced-instruction-set-computer architecture.

The UT1750AR (see fig. 1) is the first high-performance, 32-bit RISC processor that supports the complete MIL-STD-1750A Instruction Set Architecture. It is the first member of a planned family of 1750A and B processors and support peripherals from United Technologies, with all the processors designed to take advantage of the RISC approach to design. Using RISC, which provides a simple, efficient, and easily built architecture, is fast becoming an effective and increasingly popular way to emulate older architectures and at the same time increase their performance and lower their cost.

The processor, constructed from 1.5-µm CMOS gate arrays, operates in two modes—as a 1750A emulator and in its native RISC mode. Executing a benchmark using a mix of the standard, digital, avionics-instruction-set operations, the 12-MHz UT1750AR delivers a throughput of 0.75 million instructions/s. In its RISC mode, it runs 6 mips. The performance of the native RISC machine is available to the 1750A systems designer through the MIL-STD-1750A built-in-function opcode.

The processor supports normal bus-cycle operation, direct memory access and arbitration operation, and extensive exception handling. The exception handling is accomplished through 16 levels of vectored interrupts. In the 1750A mode, the machine supports the standard instruction-set and data formats. In its native RISC mode, it has three basic instruction formats for both 16- and 32-bit instructions—register-to-register, registerto-short-immediate, and register-to-immediate instructions.

Operating in the MIL-STD-1750A mode, the UT1750AR requires 8-K bytes (4-K by 16 bits) of read-only memory to map the 1750A instruction set into the native RISC machine language instructions. Each MIL-STD-1750A opcode has a RISC-code macro in the external ROM. When this macro is executed by the microprocessor, it performs the function of the standard 1750A instruction that is being emulated. In a general system architecture, the emulation ROM is isolated from the system's instruction and data memory, and it can be accessed only by the microprocessor (see fig. 2).

The native RISC mode of the UT1750AR executes most RISC instructions in two clock cycles. Its

BOOSTING MIL-SPEC CHIP PERFORMANCE WITH RISC

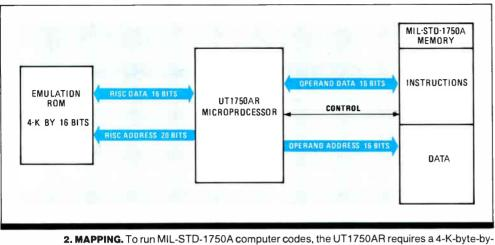
peak speed of 6 mips is an effective execution rate for real-time applications. This native RISC mode performance is usable in two ways. In the 1750A emulation mode, 1750A source-code programs can call the built-in-function opcode to access RISC code for fast real-time processing when required. In addition, the processor can be programmed and operated purely as a RISC machine.

The UT1750AR's register-based architecture provides extensive register support, with 16 general-purpose 16-bit registers, four 16-bit accumulators that can also be used as general-purpose registers, and 16 special registers. The large register set available to the instructions reduces the memory references required. Programmers will typically use these registers for such activities as temporary storage in arithmetic and logical functions, program-flow control, fault detection, monitoring processor status, controlling the built-in universal asynchronous transceiver, and controlling exception handling.

Register flexibility is provided by allowing the concatenation of the 16 general-purpose registers and the four 16-bit accumulators into eight 32-bit registers and two 32-bit accumulators. All of the registers can be used either as the source



1. MILITARY RISC. The UT1750AR from United Technologies uses a RISC architecture in a CMOS microprocessor to boost performance.



 MAPPING. To run MIL-STD-1750A computer codes, the U11750AR requires a 4-K-byte-b 16-bit ROM to map the 1750A instructions into the RISC machine language instructions.

or the destination for any register operation.

The 16 specialized registers on the chip include a stack pointer, instruction counter, instructioncounter-save register, instruction register, status-word register, fault register, interrupt-mask register, pending-interrupt register, configuration register, UART transmit and receive registers, and five 1750A special registers for the MIL-STD-1750A mode of operation.

The 1750A registers are a 16-bit register to hold the prefetched 1750A instruction, a program register for holding the current instruction, a program counter for the address of the current in-

The UT1750AR provides extensive register support: 16 general-purpose 16-bit registers, four 16-bit accumulators, and 16 specialized registers.

struction, and two 1750A timer registers. The timer registers, TA and TB, are 16-bit interval timers as defined in the military standard.

However useful a large register set is for keeping operations within the processor, many operations still require external access or control through memory references, input/output operations, or handling interrupts. The UT1750AR microprocessor handles these external operations in three ways: through normal bus cycle operation, direct-memory-access operation, and exception handling.

During normal bus-cycle operation, the bus performs one of four possible operations: memory read or write or I/O read or write. The bus cycle requires three clock periods.

Direct-memory-access operations are used for bus arbitration functions when more than one device needs control of the bus. This is especially important when multiple processors are in the system. There are four control signals for managing the bus and preventing contention. These signals are the bus-request input, the busgrant-acknowledge output, bus request, and busgrant signals.

When, during a bus cycle, the processor first requests access to the data bus, the bus-grant signal is sampled on every rising edge of the clock until it is asserted, indicating that the bus is free. The processor becomes the new bus master and locks out all other contenders by asserting the bus-grant-acknowledge-output signal—the bus-busy signal.

While the processor controls the bus, a series of normal bus cycles can occur. It retains control until another device (or processor) asserts the bus-request-input signal and takes over as the new bus master.

When priority operations have to take place, the processor's interrupt- or exception-handling system comes into play. Of the 16 prioritized interrupts, 10 interrupts are external, with eight of these interrupts open to definition by the user. The six internal interrupts are used by the processor. The UT1750AR interrupts are controlled by software.

An interrupt can be enabled at any time during processor operation. As long as it is masked, its corresponding bit in the interrupt-mask register is set, and it is ignored. The highest priority interrupts—the power-down sequence and executive-call interrupt—cannot be masked nor disabled.

The UT1750AR has three basic instruction formats that support both 16-bit and 32-bit instructions—register-to-register operations; register-toshort-immediate instructions, in which a 5-bit immediate field is the source; and a register-toimmediate format with a 16-bit immediate-value data field. The first two types are 16-bit instructions, and the third type of format is 32-bit instructions.

The United Technologies engineers have shown just how much functionality can be stuffed onto a board when parts like the UT1750AR microprocessor are available. They have built a MIL-STD-1750A-emulation board product that consists of a UT1750AR chip, emulation ROM, a memory-management unit, and a MIL-STD-1553B bus controller and remote-terminal interface on one VMEbus-size card.

The design is an example of the types of products that a chip like the UT1750AR can make possible. It illustrates that the 1750A RISC microprocessor chip is a likely candidate to become the CPU of choice for board-level MIL-STD-1750A embedded computers. -Tom Manuel

Score A Winning Touchdown with UMC



With backing from UNITED MICROELEC-TRONICS CORPORATION, one of cur customers scored a winning touchdown with a voice control IC last year. He netted a profit of 2.5 million dollars on just one product. This is one of the many examples of how UMC helps its customers score financial goals.


UMC scored its first touchdown by becoming profitable 6 months after it went into operation and has been making a profit and registering phenomenal sales growth annually since then. Last year, 4 quarters of penalties left most companies sitting on the bench and several others were ejected from the game. UMC, however, still romped to a sales growth rate of 24.4%, which was the fourth best in the world and outscored 92% of the IC industry.

If you want to be on a winning team, go with a proven winner.....UMC.

UMC UNITED MICROELECTRONICS CORPORATION

CORPORATE HEADQUARTERS: NO. 3, INDUSTRIAL EAST THIRD ROAD SCIENCE BASED INDUSTRIAL PARK, HSINCHU CITY, TAIWAN, REPUBLIC OF CHINA SALES OFFICE: 9TH FLOOR, NO. 201-26, TUNHUA NORTH ROAD TAIPEI, TAIWAN, REPUBLIC OF CHINA TEL: (02) 7152455 TLX: 28560 UMCTPE FAX: (02) 7166291 U.S.A. HEADQUARTERS: NMC CORPORATION 3054 SCOTT BLVD, SANTA CLARA, CA95054 U.S.A. TEL: 408-7279239 TLX: 172730 NMC SNTA FAX: 408-9700548

LOOK TO THE LEADER FOR THE VISIONPOWER YOU NEED.



Ver 250 leading industrial companies look to IRI for a wide range of AI Vision applications.

Simply stated, VisionPower[™] is the ability of an AI Vision "engine" to perform required inspection and other vision tasks in a given timeframe. Expressed another way, VisionPower = Functionality x Performance.

IRI puts VisionPower to work in diverse industries.

IRI's complete line of vision engines, with VisionPower ratings ranging from 1 to 50*, are being used in over 250 major industrial companies. From aerospace, electronics, food processing, package reading and sorting, to automotive, materials handling and process control industries, IRI has a

* The IRI P256 Vision System has a VisionPower rating of 1.

system with the VisionPower requirements to meet your application needs.

IRI serves wide-ranging applications.

Name your application. Inspecting electronic components and sub assemblies. Performing robot guidance. Package reading. Flaw detection. Optical character recognition (OCR). Gauging and mechanical assembly inspection. IRI has a system specifically for you.

New IRI VisionPower focused on the future.


Now, IRI's SUPRA Series, a new family of high performance, high resolution systems, offers advanced hardware functionality for Pattern Recognition, Optical Character Recognition (OCR), Region of Interest Processing within multiple windows, and Local Area Network (LAN) connection

The SUPRA Series can be configured up to a 200 VisionPower rating (200 times IRI's P256).

We provide vision software and hardware tools, too.

IRI has also extended its VisionPower leadership to new software and hardware tools as well. Our AI ToolBox provides software "building blocks" designed to facilitate applicationspecific software. Unique hardware features include: Up to 1024 x 1024 variable resolution, color graphics, array coprocessors, variable pixel length, pixel labeling, and vector correlation.

Now on-line at factories and plants throughout the world, IRI VisionPower is being utilized to enhance production efficiencies, improve product quality and reduce operating costs.



For further information about VisionPower, volume pricing and OEM packaging, call: Richard Carroll, V.P. Sales (619) 438-4424 International Robomation Intelligence 2281 Las Palmas Drive, Carlsbad, CA 92008



Circle 100 on reader service card

WE GUIDE INDUSTRIES WITH VISION.

MILITARY/AEROSPACE NEWSLETTER

ARMY SIMULATORS USE COMMERCIAL-GRADE COMPONENTS

our tank-battle simulators that have rolled off the assembly line at Perceptronics Inc. are not only a trailblazing way to train Army personnel, but also are among the first U.S. military projects to use commercial-grade components throughout. The Woodland Hills, Calif., company built the simulators under a \$67 million contract awarded last year by the Defense Advanced Research Projects Agency, which is encouraging contractors to employ offthe-shelf integrated circuits for non-battlefield applications, instead of more expensive devices that have to meet stringent military specifications. Doing so cuts both hardware costs and development time, according to Perceptronics managers, who say the simulators' price-\$250,000 each-would have been far higher otherwise. The four Perceptronics simulators are the first production units for a large-scale Simulation Network, or Simnet, a prototype system that the Army will use to train tank commanders and crews. The simulators pit crews against each other in a video-game format, complete with computergenerated graphics and sound effects, enabling the crews to learn realistic battlefield tactics faster and cheaper than they could in actual maneuvers [ElectronicsWeek, March 11, 1985, p. 32].

A DRIVE BEGINS TO CREATE A CAD/CAM MILITARY MARKET

come 50 companies and standards-setting agencies involved in computer-Taided design and engineering are working with the Pentagon to produce a report on how the military can shift from its reliance on paper designs and documentation to CAD/CAM and related electronic systems. The group's interest is being spurred by the Defense Department's Computer-Aided Logistics Support program. CALS requires that all U.S. military services use digital data to support logistics by 1990, a requirement that is expected to spark a major military market in hardware and software for storing and processing technical data. The Yankee Group, a Boston market research and consulting group, estimates that the five Naval Systems Commands alone will spend almost \$2 billion on CALS for hardware, software, training, documentation, and maintenance. Stand-alone work stations for 10% of the Navy's engineering personnel could ring up \$100 million, says the Yankee Group. Another reason the companies and agencies are eager to get involved in the Pentagon's planning is self-defense. The military, and particularly the Navy, which does far more of its own design and engineering than the other services, will almost certainly use its buying power to enforce a set of standards. The group contributing to the report wants to have a say in what standards are adopted. The report is scheduled to be published by the National Computer Graphics Association by the end of April.

NASA TRIES TO CLEAN UP BACKLOGGED SATELLITE LAUNCHINGS

The National Aeronautics and Space Administration is negotiating with the Air Force to acquire two Titan 3 missiles, even before NASA releases the results of its own study on using unmanned—or "expendable"— launch vehicles [*Electronics*, Jan. 22, 1987, p. 96]. NASA will use the missiles to launch backlogged scientific experiments. NASA is also talking to the Air Force about the acquisition of one and possibly two Titan 4s, which are newer than the Titan 3s. The space agency, however, must ask Congress for supplemental funding for the Titans or redirect some of its spending, because expendable launch vehicles are not in its fiscal 1988 budget proposal. Meanwhile, NASA will carry two "extremely high priority" Pentagon programs on its next shuttle flight, scheduled for next year, says Dudley McConnell, NASA's assistant associate administrator for space science and applications. The space agency would like to launch six shuttles a year, he adds. □

MILITARY/AEROSPACE NEWSLETTER

GETTING A HANDLE ON HOW MUCH AND WHEN TO RETRIEVE SPACECRAFT DATA

The National Aeronautics and Space Administration is banking on a new program, the Civil Space Technology Initiative, to give NASA telecommunications specialists a better handle on two of the oldest problems in its space-flight program. The program is aimed at determining what kind of data should be downloaded for real-time analysis, and what data can remain aboard a spacecraft for later study. NASA will also look at how to download or store the data—it is researching high-rate and high-capacity data acquisition and processing techniques and developing and evaluating onboard processing and storage systems. Among other things, NASA scientists are examining optical-storage techniques for the large amount of data downloaded from orbiting spacecrafts. As now funded, CSTI will help boost the agency's budget for space research and technology programs from \$171 million to \$250 million.

WANT TO OPEN AN AI OFFICE IN DAYTON, OHIO? TALK TO THE AIR FORCE

ny artificial-intelligence vendor willing to take a five-year flyer with the A newly established Air Force Aeronautical Systems Division's Al office could wind up with a neat commercial AI business as well. ASD is looking for a company willing to provide quick-response AI studies; to put together training and education for students, engineers, and program managers; and to develop programs for rapid transfer of Al technology to Air Force systems. However, the vendor must establish a full-time Al center in the Dayton, Ohio, area-near the Wright-Patterson Air Force Base, home of the ASD. The winning vendor could pick up additional Al business from military, commercial, and university operations in the Dayton area, says Robert Barthelemy, technical director of ASD's Air Force Wright Aeronautical Laboratories. The ASD's annual AI budget is \$25 million, but Barthelemy says, "we're increasing our level of effort and likely will double our budget for this type of research within the next few years." The ASD's new office already is working on AI applications for F-16 mission planning. Contract proceedings will start soon, and the contract will probably take effect in September.

IEEE CLAIMS SPACE STATION MAY COST TWICE NASA'S ESTIMATE

Aspace station that the National Aeronautics and Space Administration wants to build could end up costing twice as much as NASA has estimated, according to an IEEE analysis of proposed federal research and development funding for fiscal 1988. NASA's estimate is that the station can be built for \$8 billion. If the budget balloons as the analysis predicts, the IEEE says, the project could become a target for Congressional budget-cutters. The space station already is set to get the biggest chunk of NASA's total 1988 R&D budget, growing by almost 83% to \$767 million.

INFUSION OF FOREIGN STUDENTS WORRIES PENTAGON

The already high level of foreign student enrollment in graduate programs at electrical engineering and physics schools in U.S. universities is continuing to grow. A Pentagon official says that this has become an "issue of increasing concern to the Department of Defense," which directly and indirectly employs some 14% of all scientists and engineers in the country. Because a large number of these foreign students return to their native countries after graduating, the DOD expects a shortage of engineers in many critical areas, says Ted Berlincourt, director of research and laboratory management. To help alleviate the shortage, some 75% to 85% of all undergraduate Reserve Officer Training Corps scholarships are now earmarked for science and engineering majors. □

Is Iskra a better source for components?



You be the judge.

Examine the evidence: Iskra's quality is tops. Just ask the leading OEM's who've sentenced our products to a life of hard labor.

Delivery? Our speedy, personalized service can bail you out of any jam. Pricing? Ours is so competitive it should be outlawed.

Prove it for yourself. Send for Exhibit A, our price list and catalog of capacitors, ferrites, magnets, meters, potentiometers, relays, resistors, semiconductors, SMD chip devices, varistors and wound components. Or call toll-free **1-800-862-2101.** In NY, call (516) **753-0400.**

Iskra is a better source for all your components. Give us a fair trial, and we'll prove it.



Let me exam	ibit A nine the facts. a's free catalog	Component
AME		A State State
COMPANY		
DDRESS		
СПҮ	STATE	ZIP
() PHONE		
••••	skra Electronic wood Avenue	s, Inc.



Well, what I really want is . . .

Well, what I really want is a CMOS computer system for dedicated applications, that has low enough power requirements to be solar-powered if need be, with WAIT and STOP modes to really cut down on power consumption when necessary

It's got to have some advanced features, too, like a built-in, high-level language and an operating system that can autostart my user applications without a lot of hassle . .

It should have some built-in EEPROM and some scratch pad RAM.

Boy, for those imbedded applications, it's got to have a watchdog timer system that checks for the computer operating properly and resets the system if there's a power glitch or something .

Let's see, for 1-O-Fusually need several parallel ports . . .

and perhaps a serial port or two . .

and a 16-bit timer system that can handle some inputs to latch the count and some outputs that can be set up to toggle at the correct time without further processor attention and maybe a pulse accumulator.

And a/d converter, with a couple channels would sure be the ticket! It would have to be lairly fast, though, and maybe be taking readings all the time, so the processor can just get fresh data when needed .

And maybe there's a way I could do my editing on a PC and download the source to the dedicated system. Perhaps it could even put the downloaded program into its own EEPROM

But really, the final system requires a low dollar unit, it just can't cost too much . . .

It would be nice if it were smaller than a bread basket ...

I wonder how much the first prototype is going to cost this time? It sure would help if there were a pretested, full up version of the system, with a prototyping area built on, and maybe even a target version of that same system .

Yeah, I may be dreaming, but if one existed, I'd buy it in a minute. Guess it's time to get the design team going.

1-800-255-4664 for New Micros, Inc. Sales



Circle 104 on reader service card



... Hey!

Hey! I operate on 10ma typical at 8 Mhz, lower in WAIT mode, with a STOP mode in the 10ua range.

I've got a full featured FORTH and an operating system that can easily autostart an internal or external user program.

How 'bout 1/2K EEPROM and 1/4K of RAM.

My watch dog timer and computer operating properly circuit is built-in and programmable.

Configure me with 5.8-bit parallel ports, or 3 with a 64K address and data bus.

I've got two serial ports, one that's async and one that's sync.

My 16-bit timer has three input captures and 5 output compares and is cascadable with my 8-bit pulse accumulator.

You want A/D? How bout 8-bit, 8 channels, ratiometric, 17uS conversions, with continuous conversions possible on four selected channels.

I've been known to carry on a conversation with communication packages and I've got built-in EEPROM handlers.

How about \$37.25 in singles? under \$20 in volume?

How about smaller than a postage stamp?

Listen, you can buy the NMIX-0023 full development system for \$199. (Try getting a board wire wrapped for that price).

Hey, I'm available for immediate delivery!*

68HC11 hardware by Motorola, Inc., F68HC11 Max-FORTH TM internal firmware by New Micros, Inc., NMIX and MNIT series boards by New Micros, Inc.





NMIX-0023 - \$199, RS232 Cable for NMIX-0023 - \$15, Manuals only - \$25 items in limited stock. Volume production on F68HC11 6/15/87.

Open your eyes and see just how many subjects are covered in the new edition of the Consumer Information Catalog. It's free just for the asking and so are nearly half of the 200 federal publications described inside. Booklets on subjects like financial and career planning; eating right, exercising, and staying healthy; housing and child care; federal benefit programs. Just about everything you would need to know. Write today. We'll send you the latest edition of the Consumer Information Catalog, which is updated and published quarterly. It'll be a great help, you'll see. Just write:



A public service of this publication and the Consumer Information Center of the U.S. General Services Administration

NEW PRODUCTS

PERIPHERAL CONTROLLERS BURST DATA AT MULTIBUS II MAXIMUM

NEW CHIP KEY TO 32-MEGABYTE/SEC BUS RATE

Two controllers can boost the performance in systems by bursting 32byte data packets at the maximum Multibus II rate of 32 megabytes/s—double the burst rates of many high-perfor-

mance 32-bit VMEbus controllers. Ciprico Inc.'s Rimfire 2200 disk-drive controller and the Tapemaster 2000 tape controller do this by using a recently introduced Multibus II message-passing coprocessor chip. The two products are believed to be the first Multibus II-compatible disk- and tapedrive controller boards not designed by Intel Corp., the main backer of the Multibus II 32bit bus standard.

The development of the two boards was made possible by the arrival of single-chip silicon that can handle communication functions for Multibus II. Both controllers rely on the chip, called the Message Passing


Coprocessor, which was codesigned by Intel Corp. and VLSI Technology Inc. [*Electronics*, April 21, 1986, p. 17]. The MPC was first introduced last spring, but it is only now becoming available. Ciprico has begun receiving the devices from VLSI Technology Inc. in sufficient quantities to support a product ramp-up, says William D. Moren, Ciprico engineering marketing manager.

DATA BURSTS. By bursting data across the bus at maximum Multibus II speed, the MPC chip consumes only minimal bandwidth. That contributes to overall system performance by freeing the bus for other critical operations.

Both controllers feature 512-K cache memory under control of an Intel 80186 processor for intelligent data management that increases disk or tape system throughput. Transfer rates can be sustained at 4 megabytes/s for the Rimfire 2200 disk-drive controller and at 6 megabytes/s with the Tapemaster 2000, says Moren.

The Tapemaster 2000 will handle up to eight formatted start/stop or streaming $\frac{1}{2}$ -in, tape drives, as well as group-coded-recording, phase-encoded, or non-

return-to-zero-inverted ½-in. drives; all conform to the Pertec standard interface. The Rimfire 2200 will support up to four SMD-E (for storage module drive with ECL drivers and receivers) compati-



functions for Multibus II. Both **FAST ACCESS.** Ciprico's controllers' command-queueing interface number of times an actual accontrollers rely on the chip, lets them take operating-system driver requests without handshaking. cess of a disk is performed.

ble disk drives, as well as SMD, highspeed SMD, and extended-SMD variations.

To exploit the fact that programs tend to request sequentially stored data, the Rimfire 2200 prereads more data than needs to be supplied to meet a specific request. Subsequent program requests for the sequential data can then be accommodated from cache, avoiding longer disk-access times. Data stored in the cache is sent over a 4-megabytes/s direct-memory-access channel to the coprocessor, which formats it into 32-byte packets and bursts it onto the Multibus II. The cache-to-

MPC direct memory access channel in the Tapemaster 2000 can hit speeds of 6 megabytes/s.

Both Ciprico products also feature a command-queueing software interface that lets them receive requests from the operating system driver asynchronously, without handshake timing restrictions. With access to all pending disk requests, the Rimfire 2200 employs techniques such as command sorting and combining, and overlapped execution of commands, to optimize diskhead motion and minimize the number of times an actual ac-This improves performance by

minimizing disk latency time and seek and rotational delays, Moren says.

The Tapemaster 2000 is available now from the Plymouth, Minn., company, and is priced at \$2,495. The Rimfire 2200, which will sell for \$3,395, will be available late this month in evaluation unit quantities. *-Wesley R. Iversen* Ciprico Inc., 2955 Xenium Lane, Plymouth, Minn. 55441.

Phone (612) 559-2034

[Circle 341]

VMEBUS CONTROLLER HIKES MEMORY ACCESS BY 100%

Xylogic Inc.'s disk controller for VMEbus-based computer systems bundles multiple sectors into large bus packets, a technique that vastly improves system throughput. The controller achieves an 18megabyte/s direct-memory-access rate double that of the current Xylogics controllers—by employing a new direct-memory-access technique and a read-ahead concept that anticipates future data requirements.

The new Dynathrottle direct-memoryaccess design increases throughput up to 60% by using an 8-K-byte first-in, firstout buffer and a scheme for condensing multiple disk sectors into large packets that hold up to 6,144 bytes of data.

In addition, the read-ahead technique, which also makes use of the large FIFO buffer, brings the total increase in throughput up by as much as 100%, according to the Burlington, Mass. compa-

LASERPATH FOR ONE DAY GATE ARRAY PROTOTYPES.

No one delivers gate array prototypes quicker than Laserpath, the One Day Gate Array[™] company.

These are real, double-metal 2μ CMOS gate arrays. High performance like their popular counterparts from LSI Logic. Only delivered quicker. There's one for most applications.

Send a netlist from any industry-standard CAD system. It's that easy. And if you need a cell or function not already in our World Macrolibrary[™], we'll create it...in one day.

Part No.	Gates	Part No.	Gates
LP7080L	880	LP7420L	4200
LP7140L	1400	LP7600L*	6100
LP7220L	2200	LP7840L*	8400
LP7320L	3200	LP71000L*	10000


*Available in 1987



ny. Besides its blazing direct-memoryaccess rate, the new Xylogics 752 VME HSMD (for high-speed storage-module drive) controller can handle up to two drives, each at a maximum data-transfer rate of 2.4 megabytes/s.

The 752's maximum packet size of 6,144 bytes is considerably larger than other controllers, which typically use either 32- or 512-byte packets. By squeezing data from several disk sectors into one large packet for transmission on the bus, the Dynathrottle eliminates the intersector dead time—bus and central-processor time wasted waiting for the disk drive to find sectors—by 50%.

The controller dynamically assembles packets of one to six sectors worth of data, depending on the amount of data in the FIFO buffer, to send as much data as possible in one burst. Quick data transfer



leaves the bus free for other operations.

Dynathrottle provides continuous transfers through its large word-wide fast buffer instead of the two-step process used in other controllers, where small blocks of data (32, 256, or 512 bytes) are staged from slow dynamic RAM to a small buffer that requires a substantial overhead to refill.

The 752's intelligent read-ahead capability also adds to performance. Using its buffer much like a cache memory, the controller reads more data blocks from the disk than are requested by the read command—continuing to read until the buffer is filled. Many times, a program will eventually issue requests for sequential sectors. When it does, the data will already have been stored in the controller's buffer.

The controller, which is integrated on a standard VMEbus board, supports the full VME 8-, 16-, or 32-bit address and data modes, with the word-size selection being made by software. Besides the 8-K-byte FIFO data buffer, the 752 also has a 2-K-byte command buffer and is driven by microcode. The controller costs \$2,695, and it is available immediately. *—Tom Manuel* Xylogics, Inc. 144 Middlesex Tpk., Burlington, Mass. 01803. Phone (617) 272-8140 [Circle 340]

BOARD GIVES PC ATs PHOTO-LIKE DISPLAY

By taking full advantage of a highperformance Intel Corp. display-controller chip and squeezing 4 megabytes of video memory on a single board, Univision Technologies Inc. has produced a display controller with 2,048-pixel-by-1,536 line resolution and a blistering fast 200 MHz display rate.

The near-photographic quality of the UDC-800's images is believed to be the highest 8-bit resolution yet for IBM Corp. Personal Computer ATs and compatibles.

SPEED TRIPLED. Pushing resolution above the 1,280-by-640 standard meant adding more memory capacity and designing high-speed circuitry to keep the display screen refreshed. Instead of refreshing a screen of 1 million pixels—a job that can be handled at 60 or 70 MHz—the new controller refreshes 3 million, says Julius Perl, engineering vice president of the Burlington, Mass., company.

Intel's 82786 display controller had to be interfaced with glue logic designed with fast ECL parts to maintain system

performance at 200 MHz. Packing 4 megabytes of memory-a total of 104 memory chips are on the board-posed another problem. Univision Technology solved it by utilizing ZIPs-for zig-zag in-line packaging-which staggers device pins so that even though chip output pins are on 100-mil centers the pin contacts on the board are on 50-mil centers.

CMOS memory chips were used to minimize power consumption and heat production, Perl says. In another spacesaving move, designers used surfacemount technology for non-memory chips, says Perl.

The controller's high resolution will open important new applications in the medical-imaging market, by bringing photographic quality to personal-computer screens. "[Resolution of] 1,000 by 1,000 is just not good enough for a doctor to make a diagnosis of a chest X-ray off the screen," Perl says, but "at 2,000 by 1,500, that resolution makes it look like a real X-ray."

Single-quantity pricing is \$6,995 and includes initialization, diagnostics, and a driver for Microsoft Corp.'s MS-DOS operating system. The boards are available - Craig D. Rose now. Univision Technologies Inc., 12 Cambridge St., Burlington, Mass. 01803. [Circle 342]

Phone (617) 273-5388

THIN-FILM DISPLAYS CAN BE CUSTOMIZED

Two thin-film electroluminescent flatpanel displays from Sigmatron Nova Inc. can be adapted to specific applications. Aircraft cockpit displays, for example, can be customized so they are easily read in bright sunlight.

The MDS-23 is a 2-by-3-in. unit and the MDS-35 is a 3-by-5-in. model. Both



have contrast ratios of better than 20:1. a viewing angle exceeding 160°, and better than 2 lumens/W efficiency. Thickness is 0.65 in.

The MDS-23 has a 50-lines/in. resolution and a 96-by-160 dot matrix. The MDS-35 has 64 lines/in. resolution and a 192-by-320 dot matrix. In 100-unit quantities, the MDS-23 costs \$350 and the MDS-35 \$675. Both are available now. Customization takes six to eight weeks from receipt of order.

Sigmatron Nova Inc., 1901 Oak Terrace La., Thousand Oaks, Calif. 91320.

Phone (805) 498-4504 [Circle 345]

TWO-IMAGE DISPLAY **GIVES 3-D GRAPHICS**

A new graphics display system from Tektronix Inc. gives a viewer three-dimensional perception with liquid-crystalshutter stereoscopic technology that provides two images, one for the right eye and one for the left.

The SGS 430 system consists of stereoscopic viewing glasses, a graphics adapter card that creates a 512-pixel-by-512-line display, a 3-D color monitor, a modulator-driver, and software for creating stereo views.

Tektronix is targeting applications in computer-aided design, molecular modeling, architectural design, and medical imaging. Available now, the complete SGS 430 system costs \$9,800.

Tektronics Inc., Liquid Crystal Shutter Marketing Div., P.O. Box 500, MS 48-300, Beaverton, Ore. 97077.

Phone (503) 672-5000

[Circle 346]

LASERPATH FOR LOW VOLUA PRODUCTION

Now, get 1000, 100, 50, even 5 production gate arrays in as little as a week!

That's right. Thanks to Laserpath technology, you can get to market before your competition receives first prototypes. And develop new gate array-based products without a major commitment in time or money.

Most gate array houses avoid small production runs. We specialize in low volume production. We're set up to provide better service than you probably thought possible.

So don't delay. Call Earl Watts at 408-773-8484. Or write: Laserpath, Sunnyvale, 160 Sobrante Way, CA 94086. Ask for your free 550-page One Day Gate Array™ design manual and see what puts Laserpath a generation ahead of competition.



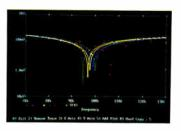
Does your analog simulator analyze:

- production yield?
- sensitivity?
- worst case?

Good circuit simulators, will analyze your "best case" design . . . but what about the real world?

Use MicroSim's **PSpice.** We offer a fully integrated, **Monte Carlo Analysis** package which will analyze both discrete (printed circuit) and IC designs using statistical techniques.

Predict yield by simulating the effect of component tolerances, and the combined effect of variations. Identify performance sensitivity to individual components, and the "worst case" combinations. The Monte Carlo Analysis is fully integrated for error-free setup and use, faster simulation, and collated results.



Our **Probe** graphics option shows the performance variations of your design, quickly and accurately. Also, PSpice gives you more than just voltages (for example, *group delay* for filter design is included).

Monte Carlo Analysis is just one of the options available for PSpice, the world's most widely used analog circuit simulator.

MicroSim's PSpice software runs on IBM-PC^M compatible and DEC VAX^M computers.



Call today for further information and a free evaluation copy of our software.

IBM-PC is a trademark of International Business Machines Corp. VAX is a trademark of Digital Equipment Corporation.

COMMUNICATIONS

LAN ANALYZER SNIFFS OUT ETHERNET BOTTLENECKS

NETWORK GENERAL UNIT CHECKS EACH BYTE AT 10-MB/s SPEED AND DISPLAYS RESULTS WITHOUT DEGRADING LAN PERFORMANCE

A protocol analyzer for Ethernet local-area networks boosts LAN efficiency by pinpointing abnormalities such as software mismatching—that cause delays. Network General Corp.'s Sniffer monitors each byte of information passing a port, captures frames or partial frames at full network speed without affecting LAN performance, and displays time-stamped descriptions at several levels of complexity.

Built to operate with a Compaq Computer Corp. Portable Computer II based on Intel Corp.'s 80286 central-processing unit, the Sunnyvale, Calif., startup's Ethernet Sniffer consists of a plug-in 16bit direct-memory-access board with its own Intel 80186 CPU, 512-K of random access memory, and an Intel 82586 Ethernet adapter, plus six software suites matching various implementations of upper-level protocols.


FAST LANS. Sniffer was introduced last fall for analysis of IBM Corp.'s 4-Mb/s Token Ring networks. The new version is for 10-Mb/s Ethernets. Until recently, LANs have offered such high bandwidth that network usage has not been a problem. But as more users come on line, maximizing network performance becomes more important.

Network General's president, Harry Saal, says that the Sniffer has discovered numerous instances of networks being slowed down by mismatched software that nonetheless met protocol specifications. Also, he says, many networks create too much overhead for themselves, sending a great number of empty packets. Others generate errors. Saal cites one case of a network that reads records from a multiuser data base before locking it. "This error is very clear on the screen, but it would be

LAN CONNECTS PCs TO CAE SOFTWARE

DashNet, a local-area network from Data I/O Corp., gives as many as 25 IBM Corp. Personal Computers access to the full family of DashNet computeraided-engineering software. It can also be used with Digital Equipment Corp. VAX computers.

DashNet is an adaptation of Ethernet. It connects the computers and CAE tools through a central file server composed of a 70-megabyte disk drive, 960-K of system memory, and a 60-mega-



SLEUTH. Sniffer uses Compaq's Portable Computer II to uncover LAN problems.

almost impossible to find by trial and error," he says. The Sniffer handles real-time collection, filtering, and analysis of network data. It can also be used as a development tool for applications using IBM Corp.'s Netbios. Arpanet Corp.'s TCP (transmission control protocol), or other communications protocols.

As a development tool, the Sniffer "takes six months of debugging and reduces it to an afternoon," Saal says. As an analyzer, it displays abnormalities in network traffic so that users can spot parts of their systems that generate delays or errors.

The Ethernet Sniffer Model PA-402 costs \$19,000. A dual Token Ring/Ethernet version, model PA-403, costs \$24,000. An upgrade from present Token Ring Sniffers is available for \$5,500. In addition, Network General is introducing protocol interpreters for TCP/IP, ISO IP and TP protocols, and Sun Microsystems Inc.'s NFS protocol. Protocol suites cost \$995. All products are available now. Network General Corp. 1296B Lawrence Station Rd., Sunnyvale, Calif. 94089. Phone (408) 734-0463 [Circle 440]

byte backup tape-cartridge unit. Called the DN3-Server, it costs \$11,950.

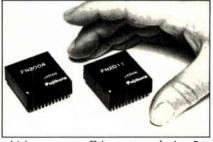
Another DashNet component, the DN Station, consists of all the software and hardware needed to connect the PCs or VAXs to the LAN. It costs \$650 for each work station.

The DN-Cabl component of DashNet is the cable/connector package that forms the physical linkage between file server and computers. It costs \$45 for a 7-meter cable; \$200 for a 100-m cable. FutureNet, 9310 Topanga Canyon Blvd., Chatsworth, Calif. 91311. Phone (818) 700-C691 [Circle 447]

LAN TRANSCEIVER MOUNTS ON PC

Fujikura America Inc.'s transceivers for local-area networks mount directly on the printed-circuit board of a personal computer. They save original-equipment manufacturers the time and money that would be required to design a transceiver of their own.

The transceivers meet IEEE 802.3 local-area-network specifications. Two versions are available: the 12-V FN2004,



which supports Ethernet, and the 5-V FN2011, for personal computers that use other protocols. Available now, both cost \$90 in 1,000-unit purchases.

The Ethernet version also comes as a molded package that incorporates not only the transceiver but also a tap and cable. It is available now in sample quantities with a 15-, 30-, or 60-ft. cable for \$270.

Fujikura America Inc., 455 One Allegheny Sq., Pittsburgh, Pa. 15212. Phone (412) 323-9696 [Circle 445]

[Circle 445

CONCENTRATOR LINKS PACKET NETWORKS

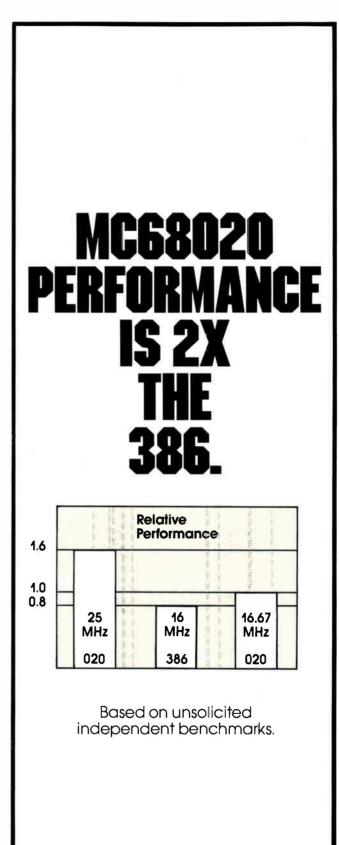
The Advanced Network Processor 1220 concentrator from Siemens Data Switching Systems permits several terminals to use a single CCITT X.25 packet network, regardless of whether or not they are X.25-compatible terminals.

The ANP 1220It ensures X.25 compatibility with IBM Corp.'s BSC 3270, BSC RJE, SNA/SDLC, asynchronous, and X.25 attachments.

When installed at a host site, the concentrator funnels multiple data streams into a single port. When installed remotely, it can concentrate data streams from different sites before they are sent to a host site, thereby reducing network link requirements.

Data communications software is stored on a number of exchangeable firmware modules. Each version provides support for a different IBM synchronous protocol and allows the selection of an X.25 or asynchronous port.

The unit costs about \$5,000, depending on configuration, and is availabile four weeks after order. Siemens Data Switching Systems Inc., 110 Ricefield La., Hauppage, N. Y. 11788. Phone (516) 435-4000 [Circle 446]





TRANSISTOR ARRAY CHIPS ACHIEVE 350-MHz SPEEDS

ELANTEC USES GLASS LAYER TO TOTALLY ISOLATE FOUR MATCHED NPN DEVICES: A WAY TO REPLACE DISCRETE BIPOLAR TRANSISTORS


line of transistor arrays from Elantec Inc. achieves high-speed performance-up to 350 MHz-by using four independent npn devices that are dielectrically isolated on a single chip. The dielectric isolation creates devices with a low collector-to-substrate capacitance, which, in turn, permits very high-speed performance and complete dc isolation.

The line includes two commercial arrays, the EN2016C and the EN2016AC, and two military models, the EN2016 and EN2016A, that can all operate at up to 350 MHz. They are the industry's first monolithic quad arrays with matched npn transistors that provide total isolation of each transistor, the Milpitas, Calif., company claims. The arrays target hybrid and board-level designs in which designers now use discrete bipolar transistors to build devices such as current sources and multipliers.

GLASS LAYER. The transistors are electrically isolated from one another by a layer of glass, according to vice president of marketing Dean Coleman. The resulting low collector-to-substrate capacitance eliminates the need for substrate biasing in normal operation, as is required in conventional devices.

The new arrays are designed to complement the company's 350-MHz EP2015 and EP2015A arrays, the industry's first dielectrically isolated vertical pnp quadtransistor arrays.

SOLUTIONS FOR DATA



CHOICE. Elantec's quad-array transistors come in commercial and military versions.

"These devices feature excellent parametric matching and high-speed performance up to 350 MHz," says Coleman. They are pin-compatible and similar in performance to nondielectrically-isolated arrays from Sprague Electric Co. and Motorola Corp. Moreover, he says, the product family specifies base-emitter voltage matching to 1 mV and beta matching to 5%.

The EN2016C is specified to run at 25°C, while the EN2016AC is even more tightly specified and guaranteed over

the commercial temperature range from -25°C to 85°C. The two military versions, the EN2016 and the more tightly specified EN2016A, are tested over the full military temperature range from -55°C to 125°C.

The EN2016C and EN2016AC are available in either 14-pin plastic or ceramic dual in-line packages. The military versions are available in either ceramic packaging or in chip form for hybrid applications. The chips incorporate large bonding pads for easy automated manufacturing.

The EN2016C costs \$1.40 each in 100piece quantities, and the military versions start at \$7.50 each in 100-piece quantities.

-Bernard C. Cole Elantec Inc., 1996 Tarob Ct., Milpitas, Calif. 95035. Phone (408) 945-1323

[Circle 360]

VIDEO DACs DRIVE **HIGH-POWER TERMINALS**

Two versions of an 8-bit, digital-to-analog converter from Integrated Device Technology Inc. offer 125 MHz performance—fast enough to drive $75-\Omega$ video terminals with resolutions of 1,280 pixels by 1.024 lines.

For most applications, the IDT75C18 and IDT75C28 DACs do not require any additional registration, buffering, or deglitching. Power dissipation for the devices is 400 mW.

The 75C18 has ECL-compatible inputs and is both pin-compatible and functionally compatible with TRW Inc.'s TDC1018.

The 75C28 has TTL inputs for systems with lower clock rates. Output levels correspond to the RS-170 and RS-343 monitor standards. Production quanti-

- NETWORK -SWITCHING + MULTIPLEXING + CONCENTRATION The MC610 "Does It All" -.... 111 NETWORK UP TO 500 RS-232 DEVICES Network All Manufacturing Divisions Save Money On Telephone Lines And Moderns Error And Path Control Error And Path Control Matrix Switch From Any Device To Any Other Broadcast From Any One Device To Any Or All Others Concentrate Data From Many Devices To A Single Port Multiple Composite Data Channels Menu Program For "Parameter Set-Up" Non-Volatile Parameter Memory

1-800-252-ALGO

Circle 125 on reader service card



Circle 126 on reader service card

ADD RS-232 DATA STORAGE

FLOPPY DISK SYSTEMS MS/PC-DOS Compatible





TELEX 333405 ALGO COL (301) 730-7442 9196-C RED BRANCH ROAD, COLUMBIA, MD 21045 Circle 127 on reader service card Electronics/March 19, 1987



Burr-Brown came to Livingston for the workforce.

For Burr-Brown, the requirements for their European location were relatively straightforward.

A clean environment, modern facilities and direct transport and communication links with continental Europe.

They found all this in Livingston, Scotland.

A town purpose-built for new industries situated at the heart of one of the greatest concentrations of electronic companies in Europe.

And they found much more.

They found investment grants of up to 35%, rent-free periods plus European Community assistance. They found Kirkton Campus, a high-technology park ready-made to receive them.

And they found us.

A Development Corporation that could help them develop at every turn and a workforce that was both skilful and conscientious.

In Burr-Brown's words, one whose productivity was 'second to none in the world'.

A 20 minute drive down the M8 motorway and they're in Edinburgh. Scotland's capital city and a distinguished I.T. community that's home to no less than four Technology Transfer units.

Including Wolfson Micro electronics Limited and the Centre for Applications Software Technology.

Today, Burr-Brown is one of a long list of blue chip Livingston residents with firm plans for expansion.

A list that we can offer you every incentive to join.

To: C. Anne Robins, PD Box 345, Old Greenwich, CT 06870. Tel: (203) 629-3496. Prove that Livingston is Europe's most logical location for my company. BLOCK LETTERS PLEASE.
Name
Position
Company
Address
Zip Code
Telephone
MAKE IT IN
LIVINGSTON
Europe's most logical location.

GENTRON'S NEW

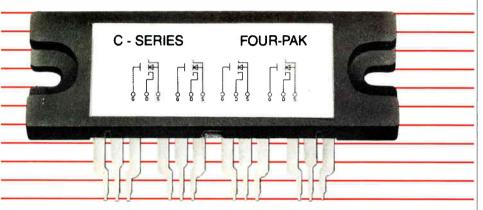
C SERIES MEEFET

 SPECIFICALLY DESIGNED WITH LOW CIRCUIT INDUCTANCE FOR HIGH SPEED SWITCHING TO 5 N.S.

LOW THERMAL RESISTANCE

JUNCTION TO CASE

- CONSTRUCTION YIELDS 2500
 VOLTS(RMS) OF ELECTRICAL
 ISOLATION TO THE HEATSINK
- PACKAGE HAS PRINTED CIRCUIT PINS (OPTIONAL 90° BEND)



V _{DSS} Drain-Source Voltage (volts)	lo Drain Current (amps)	Ros Drain-Source Max. Resist. (ohms)	GENTRON PART NO.	
100	27	0.09	CM07	
200	18	0.18	CM05	
400	10	0.55	CM03	
500	8	0.85	CM01	

To find out more about Gentron's transistor series, contact: Gentron Corporation 6667 North Sidney Place, Milwaukee, WI 53209 (414) 351-1660 Telex: 26881

Circle 112 on reader service card



Unlike most neurologic disorders the symptoms of Parkinson's Disease can be controlled with the use of modern drugs and physical therapy.

Parkinson's Disease is a neurologic disorder...chronic...debilitating...but **we can help!**

Patients...for information... Please write or call



UNITED PARKINSON FOUNDATION 360 West Superior Street, Chicago, Illinois 60610 312/664-2344 ties are now available. The price of the devices is set at 27.50 each in 100-unit quantities.

Integrated Device Technology Inc., 3236 Scott Blvd., P. O. Box 58015, Santa Clara, Calif. 95052.

Phone (408) 727-6116

[Circle 365]

CMOS 16-K EPROM IS BIPOLAR-COMPATIBLE

A byte-wide 16-K CMOS electrically programmable read-only memory from Texas Instruments Inc. is pin-compatible with 2-K-by-8-bit bipolar PROMs and has access time of 35 ns.

The TMS27C292 has a power dissipation of 394 mW from 0°C to 70°C and is available in a windowed 600-mil ceramic dual in-line package. TI plans to introduce 300-mil ceramic packaging, 300and 600-mil plastic packaging, and a plastic leaded-chip-carrier version. The windowed model can be reprogrammed.

Latchup immunity is provided beyond the level of current voltage transients possible at a minimum of 250 mA on all inputs and outputs.

It is suitable for use in bit-slice systems and for digital-signal-processing applications.

Prices depend on access speed and voltage tolerance. The 35-ns version with $\pm 5\%$ voltage tolerance has a 10- to 12-week delivery time and costs \$9.25 each in 100-unit quantities.

Texas Instruments Inc., Semiconductor Group (SC-713), P. O. Box 809066, Dallas, Tex. 75380.

Phone (800) 232-3200

[Circle 366]

POWER IC DRIVER HITS PEAK OF 7 A

A multichannel power IC driver from Sprague Electric Co. that has four outputs, each rated at 6 A or 7 A peak, can drive high-current solenoids, relays, motors, and incandescent displays. The UDN-2948W array replaces discretes in current-source applications and comes in a 12-pin single in-line package.

The driver eliminates the need for buffers when discrete npn emitter-followers, pnp drivers, or MOSFETS are used with low-level logic. Built-in levelshifting circuitry eases interfacing with the logic. Input current is 220 μ A.

The device is rated at 60 V minimum breakdown voltage and 35 V sustaining. Two supply pins allow each pair of outputs to drive loads with a different supply voltage.

Delivery takes 10 to 12 weeks after receipt of order. The drivers cost \$4.48 each in 100-unit quantities and \$2.68 each in 50,000-unit quantities.

Sprague Electric Co., 41 Hampden Rd., P. O. Box 9102, Mansfield, Mass. 02048. Phone (617) 853-5000 [Circle 367]



Electronics reaches over 130,000 engineers

Upcoming 1987 Editorial Features:

Issue		Closing	lssue		Closing
April 16	Annual Military Electronics Issue VHSIC Network —ISDN	March 30	May 14	Software Special Issue Power Supplies Semicon/West Preview Custom IC Conference Preview	April 27
April 30	Computer-Aided Personal Computers	April 13	 May 28	Linear VLSI	May 11

Digital's Northeast Technology Center in Shrewsbury, Massachusetts designs and develops products using the latest in optical disk technologies. The engineers in this organization are involved in many future products and applications. Currently there are openings for the following engineers:

PRINCIPAL MECHANICAL ENGINEER

Design, develop, fabricate and evaluate various electro-mechanical mechanisms/systems for optical storage devices. BS/MS in Mechanical Engineering and 5+ years' mechanical design experience.

Tomorrow's optical storage products today at Digital.

CONSULTING HARDWARE ENGINEER

Perform system engineering functions for Optical Advanced Development, including design reviews and systems integration. Broad knowledge of optical recording technology, read/write channel technology for disk drives is necessary.

PRINCIPAL/CONSULTING SOFTWARE ENGINEERS

Design and implementation of VMS* layered software products to support the use of very high capacity storage systems in VAX* systems and clusters. Technical expertise must include 7+ years' VMS internals, File Management System design and implementation, database design and implementation.

Please send your resume to: Chris Larkin, Department 0487 7811, Digital Equipment Corporation, 333 South Street, SHR3/E21, Shrewsbury, MA 01545.

*Trademarks of Digital Equipment Corporation.

We are an affirmative action employer.




World Radio History

PRODUCT/DESIGN ENGINEER

Must have a BSEE degree with 2-years ex-perience, or an MSEE degree with no experience in the field of Electrical Engineering. Candidate must have course work in solid-state device physics, analog circuit design, computer architec-ture, and Very-Large-Scale-Integrated (VLSI) digital systems design. Candidate must also have knowledge in using analog circuit simulator such as SPICE for simulation, as well as error correc-tion coding and circuitry.

Candidate will utilize the above mentioned knowledge to aid in the design and debugging of Metal-Oxide-Semiconductor (MOS) memory, Metal-Oxide-Semiconductor (MOS) memory, specifically Dynamic-Random-Access-Memory (DRAM) circuitry, including address buffers, clock buffers, row & column decoders, sense amplifiers, butters, row & column decoders, sense amplifiers, error correction circuitry, I/O line drivers, and In-put/Output butters. Candidate must also be responsible for providing production support for such memory product. In addition, candidate will also characterize and create SPICE device models for MOS process, use a CALMA GDS II graphics systems to create and maintain circuit auout and schematic documentation layout and schematic documentation. \$30,000/year. Qualified applicants please submit resume to: Idaho Department of Employment, 105 S. Third Street, Boise, Idaho 83735. Refer to Job # ID 0101070





I'm a volunteer supporter of the International Executive Service Corps, a not-for-profit organization with a vital mission:

We send retired U.S. managers overseas to help businesses in developing countries, which often respond by increasing their imports of U.S. goods. In fact, developing countries consume about 40 percent of U.S. exports.

As an IESC volunteer, you would not get a salary. But you would get expenses for you and your spouse, plus a world of personal satisfaction.

IESC leads the field in this kind of work. We've done over 9,000 projects in 81 countries. We could have a project that's just right for you. To find out, send this coupon to: Thorton F. Bradshaw, Chairman, RCA, P.O. Box 10005, Stamford, CT 06904-2005.



International Executive Service Corps It's not just doing good.

It's doing good business.


World Radio

Dear Mr. Bradshaw: Tell me more about becoming an IESC volunteer. I am a recently retired manager or technician - or am about to retire - from a U.S. company. I'm free to accept an overseas assignment. I understand that volunteers receive expenses for themselves and their spouses, but no salary.

Name_

Address_

City_____State____Zip____



TEST THE LIMITS OF COMMUNICATIONS TECHNOLOGY. THEN BREAK THEM.

At Xetron, new breakthroughs in communications technology take shape day after day. That's because we give our engineers the freedom to explore. And that's why you'll have the chance to break new ground, too.

As an engineer with Xetron, you'll contribute to one-of-a-kind communications systems for all types of military platforms. And you'll help us produce highly specialized components for these systems from jam-resistant miniature micropower transceivers to frequency agile multicouplers and multiplexers, adaptive vehicular antenna, co-site filters, and more. In short, you'll define communications systems that work . . . in the lab and in the field.

If you're looking for a fast-growing company that lets you do what you do best, look to Xetron. We have immediate positions available for the following:

RF/ANALOG ENGINEER

Participate in the design, development, and manufacturing of HF/VHF/UHF microwave receiver and transmitter equipment. Requires BSEE plus four or more years design experience, including experience with tunable filters, VCO synthesizers, demodulator and modulator (PSK, QAM, etc.) IF circuitry and audio circuitry.

ANTENNA DESIGN ENGINEER

Must have BSEE plus two or more years hands-on design and analysis experience with all types of antenna with a frequency range from VLF through MW.

LEAD ENGINEER

Supervise 6-10 engineers and technicians in developing RF system PRU, including: evaluating SRU designs, leading PRU design and interface efforts, monitoring schedule and budget performance, participating in monthly reviews, making presentations to customers, and leading SRU and PRU testing efforts. Requires BSEE plus at least five years of RF design experience, including experience in a leadership role. Excellent communications skills are a must.

RF DESIGN ENGINEER

Design, develop, and test RF circuits and subsystems to include: analyzing specifications; breadboarding and testing designs; developing engineering documentation; writing component specifications; guiding circuit layout; working with packaging designers, vendors, and customers; and supervising/instructing technicians. Requires the ability to work independently in a lab or office, BSEE, and two or more years RF experience.

ELECTRICAL ENGINEER (RF)

Provide technical proposal support. Must possess solid analytical and practical experience in the development and analysis of RF systems (transceivers, filters VLF through UHF) and thorough knowledge of computer design and analysis software. In addition, you must have a BSEE along with strong oral and written communications skills and excellent leadership potential.

Break the limits of technology at Xetron. You'll find the technical challenge you need along with the rewards of our rapid growth, excellent compensation, and comprehensive benefits. To apply, please call or send your resume to Debbie O'Toole, Human Resources:

Xetron Corporation

40 W. Crescentville Road Dept. EM 03-19 Cincinnati, Ohio 45246 (513) 671-5220

An Equal Opportunity Employer. U.S. citizenship required.



A Subsidiary of Westinghouse Electric Corporation *We make the right things happen.*

COMPUTER SOFTWARE MARKET PLACE

1115

CE

disk and prochure.

SPICE

ZTEC



vices, Inc., P.O. Box 6599, 340 Iradell Road, Ithaca, NY 14851-6599. (607) 387-5517. Electronics / March 19, 1987

World Radio History



A Total Systems Approach to Meet the Challenge

Presented by Aviation Week & Space Technology and Arthur D. Little, Inc. May 19-20, 1987/McGraw-Hill World Headquarters, New York City

Helping to find solutions to terrorists' threats against aviation and to consider defensive measures are the objectives of a special two-day Executive Conference, AVIATION SECURITY: THE TOTAL SYSTEMS APPROACH. Presented by Aviation Week and Arthur D. Little Inc., the agenda includes authoritative presentations by industry and government experts as well as focused "breakout" sessions that concentrate on specific areas of major concern.

Conference Program

Contemporary and comprehensive in content, AVIATION SECURITY: THE TOTAL SYSTEMS APPROACH addresses such specific areas as:

The impact of terrorism on commercial aviation...the face of terrorism... meeting the challenges...the why and wherefore of terrorism...anticipating terrorist actions...impacts of security issues on business sectors...the role of government—what is being done... the security systems...response to terrorist activities...human resources the weak link...design for protection... protection and society...constraints on the aviation industry...insurance...risk management requirements...technology development...the next step—an action program.

And there will, of course, be ample opportunity to meet and interact with

executives and conference speakers from a variety of industries and aviation security-related disciplines.

Who Should Attend

This conference is designed for airline executives, airport management and operations personnel, insurance company executives, government agencies, manufacturers of aircraft and security equipment, air transport authorities, legal specialists and aviation-related associations.

Make Reservations Now!

To make a non-binding reservation or get more information, simply complete and return the coupon. Mail to:

Mr. Peter J. Callahan, Director of Conferences Aviation Week & Space Technology 1221 Avenue of the Americas New York, N.Y. 10020 Telephone: (212) 512-4196





AVIATION SECURITY: THE TOTAL SYSTEMS APPROACH

May 19-20, 1987 McGraw-Hill World Headquarters New York City

A most topical subject! Please make ______ tentative reservations for us at your two-day conference on aviation terrorism.

We're interested, but just send more details for now.

Name	_
Title	
Company	
Address	
City	
StateZip	
Telephone	_
Type of business	

Advertising Sales Staff

Atlanta, Ga. 30319: Joseph Milroy 4170 Ashford-Dunwoody Road N.E. [404] 252-0626 Boston, Mass. 02116: M. E. "Casey" McKibben, Jr. 575 Boylston St. 575 Boylston St. [617] 262-1160 633-0155 Mobil Phone Chicago, III. 60611: William J. Walker [312] 751-3738 645 North Michigan Avenue Cleveland, Ohio 44113: [216] 496-3800 Costa Mesa, Calif. 92626: Fran Cowen 3001 Red Hill Ave. Bldg. # 1 Suite 222 [714] 557-6292 Dallas, Texas 75240: Harry B. Doyle, Jr. 5151 Belt Line Road, Suite 907 [214] 458-2400 Englewood, Co. 80112: Harry B. Doyle, Jr. 7400 South Alton Court Suite 111 [303] 740-4633 Houston, Texas 77040: Harry B. Doyle, Jr. 7600 West Tidwell, Suite 500 [713] 462-0757 Los Angeles, Calif. 90010: Chuck Crowe 3333 Wilshire Blvd. 3333 Wilshire Bivd. [213] 480-5210 Mew York, N.Y. 10020 Matthew T. Reseska [212] 512-3617 John Gallie [212] 512-4420 1221 Avenue of the Americas 1221 Avenue of the Americas Stamford, Ct. 06902 Albert J. Liedel 777 Long Ridge Road. Bldg. A [203] 968-7115 San Mateo, Ca 94404: San mateo, Ca 94404: Larry Goldstein, Jeffrey C. Hoopes, Paul Mazzacano 3rd Floor 951 Mariner's Island Blvd. [415] 349-4100 [415] 349-4100 Philadejphia, Pa. 19102: Joseph Milroy Three Parkway, [215] 496-3800 Pittsburgh, Pa. 15222: Joseph Milroy Suite 215, 6 Gateway Center, [215] 496-3800 Southfield, Michigan 48075: 4000 Town Center, Suite 770, Tower 2 [313] 352-9760 Ean Ersenteen Calif 24111: [313] 352-9760 San Francisco, Calif. 94111: Larry Goldstein, Jeffrey C. Hoopes, Paul Mazzacano 425 Battery Street [415] 362-4600 Frankfurt/Main: Fritz Krusebecker, Dieter Rothenbach 19 Liebigstrasse, Germany Tel: 72-01-81 Milan: Manuela Capuano 1 via Baracchini, Italy Tel: 86-90-656 Tel: 86-90-856 Paris: Jean - Christian Acis, Alain Faure 128 Faubourg Saint Honore, 75008 Paris, France Tel: [1] 42-89-0381 Scandinavia: Andrew Karnig Finnbodavagen S-131 31 Nacka Sweden Tei. 46-8-440005 rer. 40005 Telex: 17951 AKA S Tokyo: Hirokazu Morita McGraw-Hill Publications Overseas Corporation, Kasumigaseki Building 3-2-5, chome, Kasumigaseki, Chiyoda-Ku, Tokyo, 100 Japan [581] 9811 United Kingdom: Art Scheffer 34 Dover Street, London W1 Tel: 01-493-1451 **Business Department** Thomas E. Vachon Director of Operations [212] 512-2627 Daniel McLaughlin Director of Circulation [212] 512-6598 Roseann Lehmann Office Administrator [212] 512-3469 Frances M. Vallone Frances M. Valione Manager, Reader/Sales Services [212] 512-6058 Patricia Parks Billing Specialist [212] 512-2589 Thomas M. Egan Production Director [212] 512-3140 Carol Gallacher Carol Gallagher Production Manage [212] 512-2045 **Evelyn Dillon** Production Manager Related Products [212] 512-2044 **Classified Advertising** [212] 512-2556 **Recruitment Advertising** Susan Barnes-Ronga [212] 512-2787 [212] 512-2788

Subscription Sales [201] 988-3258

118

Advertisers Index

	AB Electronics Products Group	16		Matrox Electronic Systems Ltd.	4th
	Advanced Micro Devices	6, 7		Microsim Corporation	10
	Algo Inc.	110	•	Miller Strphenson Chemical Co. Lt	. d. 92, 9
	Allana	40 44		Mitel Corporation	
	Altera	40, 41	•	Molex Incorporated	54
•	AMP Inc.	14, 15		Motorola Semiconductor	10
•	Anritsu Corporation	44, 45	٠	Murata Mfg. Co. Ltd.	54
	Applied Physics	12		NEC Corporation	3rd C, 50, 5
ŧ	ASM Lithography	44, 45	•	NEC Europe GmbH	2
	AT&T Communications	60		New Micros Inc.	10
				Nicolet Test Instrument Division	3
	Aviation Week	117		Norma Messetechnik	8
	Calmos Systems Inc.	8		Orbit Semiconductor	g
	Catalyst Semiconductor	46	+	Pentax Teknologies	1
	Cherry Electrical Products	13		PEP	5
	Cypress Semiconductor	48, 49		Performance Semiconductor Corp	oration 2
	Data Translation	24	•	Philips I&E	6
			•	Philips T&M	1
	Daicel Chemical	91	‡	Rhodnius Inc.	55, 56, 5
•	Deutsche Mese	57	•	Rohde & Schwarz	54D, 54L, 6
	Digelec	12	‡. •	Seiko Instruments	48, 4
ŧ	Digital Equipment Corporation	20	•	Siemens Sierra Semiconductor	54
	Fujitsu Ltd.	54G, 54I		Tektronix Inc.	58, 5 2nd C, 43, 6
	Gentron	112	_	Teledyne Relays	2110 0, 43, 0
			• ‡	Thomson Components Mostek	68,6
	Hypres, Inc.	35-38	•	Toshiba	54
	Infotek Systems	47		UMC	7
	Inmos Corporation	10, 11		Zoran	27, 28, 2
	International Robomation Intelligence	100			
	Ironics	1	Cla	ssified and employment ad	vertising
	iskra	103	Link Nort	anced Electronics Computer Graphics Inc. hern Valley Software	11 11 11
ŧ	Laser Path	106, 107	ZTE Care Digit	er Opportunity al Equipment Corporation	9 11 11
	LeCroy Corporation	9		o Department of Employment on Corporation	11 11
+	Livingston Development Corporation	111	adv	r more information of complete producertisement in the latest Electronics Bu	
	LSI Logic	70, 71		Ivertisers in Electronics International Ivertisers in Electronics domestic edition	on
				Electronics/March	n 19, 198

4th C

108

2

54B

109

54.J

20 104

30

86

94 19 52

23 68

19

55, 56, 57

54D, 54L, 69

2nd C, 43, 67,

48, 49

54A 58, 59

99

68,69

54K

72

116

116 116 96

116


113 114 115

27, 28, 29

3rd C, 50, 51

92, 93

MIXED SIGNALS.



Teradyne's A500 mixed signal test system includes a universal 120-pin test bead, two Sun Microsystems work stations, and the Image test-development software.

Teradyne incorporates two testers in the same package.

A new class of mixed-signal chips is posing a particularly nasty set of problems to the test-systems community. Not only do these chips make greater demands on testers in the analog domain, but many of them carry much more complex digital circuitry than standard mixed-signal test systems are equipped to handle.

Now Teradyne Inc. says that it has developed the first tester specifically designed to handle this difficult mixed-signal test problem, all in one pass. The Boston company claims that by eliminating the need for custom hardware and streamlining the software, it has made a tester that can cut the test-development cycle for complex mixed-signal chips in half... **7**

Excerpted from an exclusive article in the January 22, 1987 issue.



ELECTRONICS WEEK

NEC INSISTS JUDGE BE DISQUALIFIED

NEC Corp. is not giving up on its contention that the judge who ruled against it on a key point in a suit against Intel Corp. should be disqualified because he owned some Intel stock at the time. San Jose, Calif., District Court judge William A. Ingram has already ruled that microcode may be copyrighted. At issue is whether the Japanese company illegally copied Intel microcode in a NEC microprocessor. Although a U.S. District Court in San Francisco this month denied NEC's move to oust Ingram, the Japanese firm says that if it loses on appeal, it will raise the issue in any further appeals after a final decision.

HERE'S A MARKET THAT'S EXPLODING

Semiconductor technology is giving explosives a shorter fuse-a few tens of microseconds, versus the few thousandths of a second it takes a conventional hot wire to ignite a charge. Scientists at Sandia National Laboratories and the University of New Mexico, in Albuquerque, say the new device, called a semiconductor bridge, improves control of blasting in the mining, construction, and engineering industries. It may also find service in rockets and missiles, for precision ignition of propulsion and course-correction thrusters. The bridges are smart devices that require a coded signal to trigger them.

MCC NAMES A New Chairman

The Microelectronics & Computer Technology Corp. finally has a new chairman and chief executive officer. In July, Grant A. Dove, a retiring executive vice president at Texas Instruments Inc., will assume these posts, which have been vacant since the departure last December of B. R. (Bobby) Inman. Dove, who is taking early retirement from TI after 28 years there, will act as a consultant to the Austin, Texas, consortium while he phases out his duties at the Dallas company.

VITESSE IC DIVISION GOES INDEPENDENT

Vitesse Electronics Corp.'s Integrated Circuits Division, Camarillo, Calif., has become independent company an called Vitesse Semiconductor Corp., says its president and now chief executive officer. Louis R. Tomasetta. The restructured firm has acquired \$10 million in second-round funding from a group of investors headed by Sequoia Capital of Menlo, Calif. The new funding will enable Vitesse to develop additional products and expand into higher-volume production, Tomasetta says.

NEW SUPPORT FOR INTERACTIVE CDs

Sun Microsystems Inc., of Mountain View, Calif., and the Dutch multinational Philips International NV will cooperate to build a "multi-media authoring system" for interactive compact disks, teaming Sun's work stations with Philips' disk technology. Aimed at entertainment, education, and information markets, the authoring system will allow developers to integrate audio, video, data, and text on the disks.

FUJITSU, GTE FORM VOICE/DATA VENTURE

Fujitsu America Inc. and GTE Communications Systems Corp. are forming a joint-venture company to develop and market voice-anddata business communications systems in North America. The venture, called Fujitsu GTE Business Systems Inc., will begin operations in Tempe, Ariz., on April 1. It will be owned 80% by Fujitsu America and 20% by GTE. GTE Business Systems will transfer its Tempe Business Systems division to the joint venture.

SATELLITE CHANNELS GO BEGGING

Because it cannot find customers for many of the 16 it satellite transponders leases, Equatorial Communications Co. of Mountain View, Calif., has took a \$45 million writeoff and reported a \$67.8 million loss for the fiscal year ended last Dec. 31. The firm's sales were off 9.3 per cent at \$50.9 million. Contel ASC, a subsidiary of the Contel Corp., has provided some help by agreeing to buy \$10 million worth of Equatorial equipment, guarantee the satellite leases, and lend the company \$6 million, in return for the right to buy \$11.7 million in Equatorial stock.

BOOK-TO-BILL RATIO CONTINUES TO RISE

The end of the March guarter may give solid evidence as to whether the semiconductor industry's apparent recovery is real. The bellwether book-to-bill ratio crept from 1.12 to 1.13 in February, the fifth straight monthly increase-while threemonth average bookings and billings themselves were virtually flat, each up less than 1% from January. The Semiconductor Industry Association, which released the figures, attributed the increase to continuing improvement in electronic equipment sales.

DEC, ALDUS SIGN PAGEMAKER DEAL

Aldus Corp., the developer of PageMaker desktop publishing software, is teaming up with Digital Equipment Corp., which will offer the IBM PC version of Page-Maker for its VAXmate personal computer. DEC, of Maynard, Mass., will sell a version of the Seattle company's desktop publishing program that includes a filter to allow it to import DEC's WPS-PLUS word-processing files. The VAXmate runs PC software and also accesses VAX resources.

CONCURRENT SIGNS DEAL WITH APOLLO

Concurrent Computer Corp., the Tinton Falls, N. J., manufacturer of high-performance parallel processors, will sell Apollo Computer Inc. work stations as peripherals in large-memory real-time processing systems. Apollo, of Chelmsford, Mass., signed a similar agreement a little over a year ago with Alliant Computer Systems of Littleton, Mass., another maker of parallel processors.

U.S., JAPAN FIRMS SET AUTOMATION PACT

Matsushita Electric Industrial Co. of Osaka, Japan, and Westinghouse Electric Corp. of Pittsburgh, Pa., will establish a joint venture for factory automation equipment in the U.S. this summer. Matsushita will supply technology for automating consumer-products and light industrial manufacturing, and Westinghouse will supply technology in the heavy-industrial electrical field.

AEA: U.S. SALES END '86 ON HIGHER NOTE

In the fourth quarter, U.S. electronics manufacturers sold \$61.1 billion of domestically produced goods and services, matching a sales record that was set way back in the fourth quarter of 1984, reports the American Electronics Association. It was enough to bring an otherwise sluggish 1986 up to a total of \$226.5 billion—only 1% less than 1985's \$228.7 billion, according to the group. New orders hit \$60 billion in the quarter, the highest level since early 1985, and December saw a 12% gain in orders over November, to \$22.9 billion, it says.

Electronics

If the card below has already been used, you may obtain the needed information by writing directly to the manufacturer, or by sending your name and address,

Reader Service

plus the Reader Service card number and issue date, to Electronics Reader Service Department, P.O. Box 2713, Clinton, Iowa 52735.

Electronics March 19, 1987 This Reader Service Card expires June 19, 1987 Name _ Title _ Phone _ Company _ Street address (company | for home | [check one) ____ City ___ Zip __ State Signature_ Date __ Was this magazine personally addressed to you? | | Yes | | No 5 Source of Inquiry-Domestic Industry classification (check one) A. Computers Computer Systems and Equipment F. D Test and Measurement Equipment J. D Research & Development B. Communications Communications Systems and Equipment G. Consumer Products K. D Educational 2-4 Year College University C. D Military Space Systems and Equipment H. D Medical Systems and Equipment L. D Other_ D. D Industrial Systems Controls and Equipment I. D Software Please specify E. D Electronics Subassemblies Components and Materials Your principal job responsibility (check one) E. D Manufacturing & Production A. D Corporate/Operating and General Management C. D Engineering Services B. D Design & Development Engineering D. D Basic Research F. D Other _ Estimate number of employees (at this location): 1. 🗌 under 20 2. 🗆 20-99 3. 🗋 100-999 4. 🗋 over 1000 61 76 91 106 121 136 151 166 181 196 211 226 241 256 271 348 363 378 393 408 423 438 453 468 483 498 703 718 62 77 92 107 122 137 152 167 182 197 212 227 242 257 272 349 364 379 394 409 424 439 454 469 484 499 704 719 63 78 93 108 123 138 153 168 183 198 213 228 243 258 273 350 365 380 395 410 425 440 455 470 485 500 705 720 64 79 94 109 124 139 154 169 184 199 214 259 274 351 366 381 396 411 426 441 31 46 16 17 32 47 3 33 48 18 34 19 49 366 381 396 411 426 441 456 471 486 501 706 900 5 35 65 80 95 110 20 50 125 140 155 170 185 200 215 230 245 260 275 352 367 382 397 412 427 442 457 472 487 502 707 901 6 21 36 51 66 81 96 111 126 141 156 171 246 261 338 353 247 262 339 354 186 201 216 231 368 383 398 413 428 443 458 473 488 503 708 902 22 37 67 82 97 112 127 142 157 172 187 202 217 232 369 384 399 414 370 385 400 415 371 386 401 416 372 387 402 417 52 429 444 459 474 489 504 709 951 188 203 218 233 248 263 340 355 189 204 219 234 249 264 341 356 8 23 38 53 68 83 98 113 69 84 99 114 128 143 158 173 129 144 159 174 430 445 460 475 490 505 710 952 431 446 461 476 491 506 711 953 q 24 39 54 10 25 40 55 70 85 100 115 130 145 160 175 250 265 342 357 190 205 220 235 432 447 462 477 492 507 712 954 86 101 116 131 146 161 176 191 206 221 236 251 266 343 358 373 388 403 418 433 448 463 478 493 508 713 956 87 102 117 132 147 162 177 192 207 222 237 252 267 344 359 374 389 404 419 434 449 464 479 494 509 714 957 88 103 118 133 148 163 178 193 208 223 238 253 268 345 360 375 390 405 420 435 450 465 480 495 510 715 958 89 104 119 134 149 164 179 194 209 224 239 254 269 346 361 376 391 406 421 436 451 466 481 496 701 716 959 90 105 120 135 150 165 180 195 210 225 240 255 270 347 362 377 392 407 422 437 452 467 482 497 702 717 960 11 26 41 71 56 12 27 42 57 72 87 102 117 73 88 103 118 28 43 58 13 29 44 14 -59 74 75 15 30 45 60

Electronics

March 19, 1987 This Reader Service Card expires June 19, 1987

Name	Title
Phone	_ Company
Street address (company or home check one)	
	State Zıp
Signature	
Was this magazine personally addressed to you? Yes	
Industry classification (check one)	
 A. Computers Computer Systems and Equipment B. Communications Communications Systems and Equipment 	F. □ Test and Measurement Equipment J. □ Research & Development ipment G. □ Consumer Products K. □ Educational 2-4 Year College. University
C. D Military/Space Systems and Equipment D. D Industrial Systems Controls and Equipment	H. □ Medical Systems and Equipment
E. Electronics Subassemblies Components and Materia	
Your principal job responsibility (check one)	
 A. D Corporate/Operating and General Management B. D Design & Development Engineering 	C. Engineering Services E. Manufacturing & Production D. Basic Research F. Other
Estimate number of employees (at this location	1.0 0.00
2 1/ 32 4/ 62 77 92 107 122 137 152 167	181 196 211 226 241 256 271 348 363 378 393 408 423 438 453 468 483 498 703 718 182 197 212 227 242 257 272 349 364 379 394 409 424 439 454 469 484 499 704 719
3 18 33 48 63 78 93 108 123 138 153 168 4 19 34 49 64 79 94 109 124 139 154 169	183 198 213 228 243 258 273 350 365 380 395 410 425 440 455 470 485 500 705 720
5 20 35 50 65 80 95 110 125 140 155 170	
6 21 36 51 66 81 96 111 126 141 156 171	186 201 216 231 246 261 338 353 368 383 398 413 428 443 458 473 488 503 708 90
7 22 37 52 67 82 97 112 127 142 157 172	187 202 217 232 247 262 339 354 369 384 399 414 429 444 459 474 489 504 709 95
8 23 38 53 68 83 98 113 128 143 158 173 9 24 39 54 69 84 99 114 129 144 159 174	
10 25 40 55 70 85 100 115 130 145 160 175	
11 26 41 56 71 86 101 116 131 146 161 176	191 206 221 236 251 266 343 358 373 388 403 418 433 448 463 478 493 508 713 950
12 27 42 57 72 87 102 117 132 147 162 177	192 207 222 237 252 267 344 359 374 389 404 419 434 449 464 479 494 509 714 95
13 28 43 58 73 88 103 118 133 148 163 178 14 29 44 59 74 89 104 119 134 149 164 179	104 000 000 000 010 000 010 000 000 000
15 30 45 60 75 90 105 120 135 150 165 180	

World Radio History

Electronics

Reader Service

For additional information on products advertised, new products or new literature, use these business reply cards.

Complete entire card Please print or type.

Circle the number on the Reader Service postcard that corresponds to the number at the bottom of the advertisement, new product item, or new literature in which you are interested.

To aid the manufacturer in filling your request, please answer the three questions.

All inquiries from outside the U.S. that cannot reach Electronics before the expiration date noted on the Reader Service postcard must be mailed directly to the manufacturer. The manufacturer assumes all responsibilities for responding to inquiries.

Subscriptions & Renewals

Fill in the subscription card adjoining this card. Electronics will bill you at the address indicated on the card.



Electronics

P.O. BOX NO. 2713 CLINTON, IOWA 52735



AFFIX POSTAGE STAMP HERE


Electronics

P.O. BOX NO. 2713 CLINTON, IOWA 52735



World Radio History





When you design-in a new memory, you want more than minor upgrades. You want major system benefits. You get them from NEC's new 256K (64K × 4) super SRAMs.

Start with the performance advantages of 35ns access time. Add the design advantage of 256K integration. Then put all that scorching speed in cool, lowpower CMOS. And you come out with a quantum leap in system performance.

To meet your needs, NEC offers

256K SRAMs in three versions: 35ns, 45ns or 55ns. All speeds of the μ PD43254C come in 24-pin plastic DIPs designed for highdensity mounting. Typical current is only 70mA active and 10mA standby.

Find out how your supercomputer, mainframe, LSI tester, instrument or image processing equipment can leap over performance barriers that block the competition. With the higher speed and integration of NEC's new 35ns 256K Super SRAMs.

For further information, please contact:

or further i	duormation, prease comact.
USA	Tel:415-960-6000. TWX: 910-379-6985
Europe	W. Germany Tel:0211-650302. Telex:8589960 NE D.
	The Netherlands Tel:040-445-845. Telex:51923 NEC B NL.
	Sweden Tel:08-732-8200. Telex:13839 NECSCAN.
	France Tel:1-3946-9617. Telex:699499 NEC EF.
	Italy Tel:02-6709108. Telex:315355 NEC EIT I.
	UK Tel:0908-691133. Telex:826791 NEC UK G.
Asia	Hong Kong Tel:3-755-9008. Telex:54561 HK NEC HX.
	Taiwan Tel:02-522-4192. Telex:22372 HK NEC TP.
	Singapore Tel:4819881. Telex:39726 NECSIN RS.
Oceania	Australia Tel:03-267-6355. Telex:AA38343 NEC BCD.





I-800-36I-4903

MATROX IS ABOUT TO DRAMATICALLY CHANGE YOUR VIEW OF IMAGING AND MACHINE VISION ON THE IBM AT.







If you think that serious imaging and PCs are light years apart – but wish they weren't – we present the following facts:

MVP-AT

- Real-Time Processing Convolutions, Histograms, Profiles, Feature Extraction,. Area of Interest, Much, Much More
- True Color Graphics Overlay
- EGA Video Switch Non-Interlaced Display
- Complete Software Library
- Image Pro Driver

MVP-AT

- Powerful Processing
- Unlimited Applications
- ■\$4995
- CALL US.





IBM and IBM AT are trademarks of International Business Machines Corporation. ELEC-MVP In Canada, call (514) 685-2630. Circle 202, op reader corrige op

Circle 902 on reader service card

See us at Booth 315