# electronics

business issue


A McGRAW-HILL PUBLICATION


VOL. 31, NO. 46

PRICE FIFTY CENTS

# Our Future In Nuclear Power

Here's a close-up of what it takes to control a new atomic reactor..p 13






# Outfitting Jet Airliners

Radio, navigation and other gear makes a \$150,000 electronic package . . p 20

World Padio History



In Thousands-Mc.



# NOW — 2 New Raytheon Backward Wave Oscillators DOUBLE FREQUENCY COVERAGE



Specifications — QK518. Frequency: 2,000-4,000 Mc. Rapid electronic tuning by varying delay line voltage from 150-1,500 v. Power output: 0.1 to 1 w. Complete with compact permanent magnet. Approximate maximum dimensions: 10" long, 43%" high, 47%" wide.

The most complete line in the industry now tunes from 1,000 to 37,500 Mc.

Wide, rapid electronic tuning -1,000 Mc. to 37,500 Mc.—is one outstanding performance advantage in Raytheon's extending line of Backward Wave Oscillators. Others are: permanent magnet focusing; high signal-to-noise ratio; operation under conditions of amplitude or pulse modulation.

Raytheon Backward Wave Oscillators are gaining wide acceptance in micro-

wave equipment applications as local oscillators for radar receivers and as signal generators,

Our development laboratories can tailor tubes for specific requirements including narrower band, lower voltage, or higher power for primary transmitter use. Any question you may have will be answered promptly, without cost or obligation,

### RAYTHEON MANUFACTURING COMPANY

Microwave and Power Tube Operations, Section PT-41, Waltham 54, Mass.

Regional Sales Offices: 9501 W. Grand Avenue, Franklin Park, III. • 5236 Santa Monica Blvd., Los Angeles 29, Cal.

Raytheon makes: Magnetrons and Klystrons, Backward Wave Oscillators, Traveling Wave Tubes, Storage Tubes, Power Tubes, Miniature and Sub-Miniature Tubes, Semiconductor Products, Ceramics and Ceramic Assemblies.



Excellence in Electronics

# Shoptalk . . .

# One Best Bet in 1959

Beginning in January, ELECTRONICS will have the same editorial format each week.

Technical articles that have distinguished the magazine since 1930 as the leading publication in its field will be increased in number and will be joined by business articles we now know have wide appeal and usefulness.

We learned in 1957 that there was a need for this additional material; we learned in 1958 that it was needed weekly. So our planned standardization of issues should better serve readers in research, design, production and management. And we hope it will make ELECTRONICS compulsory reading for many others.

Subscribers gained 400 additional editorial pages in 1957, more than 550 in 1958. They will benefit again in the year just shead, both in quantity and in quality, as we further broaden our scope and coverage without taking our eye off the engineering ball.

Thus Electronics keeps pace with its growth industry. If it's about electronics, read it in Electronics—repackaged as a straight weekly.

HW mater

# In this Issue . . . .

NUCLEAR POWER: WHAT IT MEANS TO US—It takes a heap of electronic equipment to control a nuclear reactor. To find out how much and what kind, Managing Editor Carroll climbed over the Westinghouse Testing Reactor now under construction near Pittsburgh. His tally of the electronic gear in the WTR, together with some observations on the size, shape and future of the electronics market in the nuclear power field, begins on p 13.

MACHINE TOOL CONTROL—Two weeks ago Associate Editor Janis took us overseas for a glimpse of industrial electronics abroad. Together with field editors Hood, Harris and Maguire, he brings you up to date this week on what is going on here at home. See p 15.

# Coming in Our November 21 Issue . . .

ELECTRONICS ON WHEELS—Automobile manufacturers are readying several electronic surprises for the motoring public. To get details on things like rear-view tv steering controls, radar warning devices and electronic ignition, Associate Editor Bushor visited the Detroit laboratories. His seven-page technical roundup, with circuits, of course, will appear next week.

# An Editorial Future for You?

THE NEW EDITORIAL FORMAT described on the other side of this page will substantially increase Electronics' engineering feature article content. Accordingly, openings now exist on the staff for engineering editors. If you have a degree in electrical engineering with a concentration in electronics, a year or so of experience in our industry, an insatiable curiosity about new circuits, components and systems and ability to write, edit and report technical developments, Editor MacDonald would like to talk with you about a future on the magazine.

A McGRAW-HILL PUBLICATION • VOL. 31, NO. 46 • NOVEMBER 14, 1958

H. W. MATEER, Publisher

JAMES GIRDWOOD, Associate Publisher

W. W. MacDONALD, Editor

Managing Editor, John M. Carroll.

Feature Editor, John Markus.

Associate Editors: Jahn M. Kinn, Jr., Frank Leary, Michael F. Tamaino, Howard K. Janis, Sylvester P. Carter, Haig A. Manoogian, Roland J. Charest, William P. O'Bsien, George Sideris, Edward DeJongh, John F. Mason, William E. Bushor, Ronald K. Jurgen, Thomas Emma, Samuel Weber.

Pacific Coast Editor (Los Angeles) Harold C. Hood; Midwestern Editor (Chicago) Harold Harris; New England Editor (Boston) Thomas Maguire.

Art Director, Harry Phillips, Roy Thompsen.

Production Editor, John C. Wright, Jr., Bernice Duffy, Jean L. Matin.

Research, Charles B. Graham, Marilyn Koren.

Editorial Assistants: Glaria J. Filippone, Arlene Schilp, Patricia Landers, Catherine McDermott, Eleanor Schaefer, Carol Weaver. JAMES GIRDWOOD, Advertising Sales Manager, R. S. Quint, Assistant Advertising Sales Manager and Buyers' Guide Manager. Fred Stewart, Promotion Manager. Frank H. Ward, Business Manager. George E. Pomeroy, Classified Manager. Hugh J. Quinn, Acting Circulation Manager.

New York: Donald H. Miller, Henry M. Shaw, Martin J. Gallay. Boston: Wm. S. Hodgkinson. Philadelphia: James T. Hauptli. Chicago: Bruce Winner. Cleveland: Warren H. Gardner. San Francisco: T. H. Carmody, R. C. Alcorn. Los Angeles: Carl W. Dysinger, D. A. McMillan, Denver: J. Patten. Atlanta: M. Miller. Dallas: Gordon I. Jones, Robert T. Wood. London: E. E. Schirmer. Frankfurt: Michael R. Zeynel.

# Issue at a Glance

Electronics R&D. All U.S. industry spent \$1.4 billion on R&D electronics, National Science Foundation findsp 5
Shares and Prices. Typical R&D-to-sales ratiosp 5
Mergers, Acquisitions and Financep 6
Figures of the Weekp 6
Washington Outlook
Executives in the News. Smith of General Railway Signalp 10
Comment
Our Future in Atomics. Checking reactor design for Yankee Atomic Power Plant shows uses of atomic power are growing rapidly. Need for electronic control and instrumentation of reactors presents opportunity and challenge
Production and Sales. Hi-Fi Component Sales Setting Recordp 14
Tooling Up Electronically. International and domestic space age competition put pressure on U.S. industry to accelerate use of electronic controls for machine tools and assembly lines
Outfitting New Jet Airliners. Electronics package for each plane may come to \$150,000
New England Eyes R&D Payoff. Big show next week sparks push for sales upswing. Northeast area firms see '59 and '60 as key growth years. Engineering-in-depth, strong position in military electronics, buoy optimism
Electronic Warfare. Navy's new \$7-million training system is an electronic eye opener

# DIGEST CONTINUED ON NEXT PAGE

### **DIGEST** continued

Eng	incering Report				.р 25
	Sees Boom in Diffused Silicon Transisto	ors	Fechnical I Meetings 2	Digest	•
Con	ponents and Materials  Easy-Matching Contact  Printed Circuits Getting Smaller	Bariun	n Titanate	Measures I	leat
Nav	y Unveils War Simulator. Multimillio communications helps train future co	n-dollar mmand	complex	of computer	rs and .p 30
Mili	tary Electronics				.p 30
Con	tracts Awarded	••••	<b></b>	•••••	.p 30
New	Products	•••••	• · • • • • • •		.р 33
Lite	rature of the Week		• • • • • • • • • • • • • • • • • • • •	•••••	.p 43
Red	China: A Line on Science. Chine electronics. They claim party thinking				
Dev	elopments Abroad	• • • • • •			.p <del>44</del>
Exp	orts and Imports	••••		•••••	.p 44
Broa	developed by broadcasters to expand r	l transı ıational	nission sy stereo int	erest	being . <b>p 46</b>
FCC	C Actions				.p 46
Stat	ion Moves and Plans	• • • • • • •	• • • • • • • • •	• • • • • • • • • • • • • • • • • • • •	.p 46
Plan	ts and People		• • • • • • • • • • • • • • • • • • • •	•••••	.p 49
Nev	vs of Reps	•••••	• • • • • • • •	•••••	. p 52
Inde	ex to Advertisers				.p 52

# electronics

Nov. 14, 1958 Vol. 31, No. 46

Published weekly, with alternating engineering and business issues and with a BUYERS' GUIDE issue in mid-June, by McGraw-Hill Publishing Company. Inc., James H. McGraw (1860-1948) Founder.

Executive, Editorial, Circulation and Advertising Offices: McGraw-Hill Building, 330 W. 42 St. New York 36. N. Y. Longacre 4-3000. Publication Office: 99-129 North Broadway, Albany I, N. Y.

See panel below for directions regarding subscriptions or change of address. Donald C. McGraw, President; Joseph A. Gerardi, Executive Vice President; L. Keith Goodrich, Vice President and Treasurer; John J. Cooke, Secretary; Nelson L. Bond, President, Publications Division; Shelton Fisher, Senior Vice President; Ralph B. Smith, Vice President and Editorial Director; Joseph H. Allen, Vice President and Director of Advertising Sales; A. R. Venezian, Vice President and Circulation Coordinator.

Single copies \$1.00 for Engineering Issue and 50° for Business Issue in United States and possessions, and Canada; \$2.00 and \$1.00 for all other foreign countries. Buyers' Guide \$3.00. Subscription rates—United States and possessions, \$6.00 a year; \$9.00 for two years; \$12.00 for three years. Canada, \$10,00 a year; \$16,00 for two years; \$20,00 for three years. All other countries, \$20.00 a year; \$30.00 for two years; \$40,00 for three years. Second class postage paid at Albany. N. Y. Printed in U.S.A. Copyright 1958 by McGraw-Hill Publishing Co., Inc.—All Rights Reserved. Title registered in U. S. Patent Office. BRANCH OFFICES: 520 North Michigan Avenue, Chicago 11; 68 Post Street, San Francisco 4; McGraw-Hill House, London E. C. 1; 15 Landgrat-Wilhelm, Frankfurt/Main; National Press Bldg., Washington 4, D. C.; Six Penn Center Plaza, Philadelphia 3; 1111 Henry W. Oliver Bldg., Pittsburgh 22; 55 Public Square, Cleve-land 33; 856 Penobscot Bldg., Detroit 26; 3615 Olive St., St. Louis 8; 350 Park Square Bldg., Boston 16; 1321 Rhodes-Haverty Bldg., Atlanta 3; 1125 West Sixth St., Los Angeles 17; 1740 Broad-way, Denver 2. ELECTRONICS is indexed regularly in The Engineering In-


Subscriptions: Address correspondence to: Fulfillment Manager, Electronics, 330 W, 12nd St., New York 36, N. Y. Allow one nonth for change of address, stating old as well as new address. Subscriptions are solicited only from persons engaged in theory, research, design, production, management, maintenance and use of electronics and industrial control components, parts and products. Position and company connection must be indicated on subscription orders.

Postmaster: please send form 3579 to Electronics, 330 W. 42nd St., New York 36, N. Y.





Member ABP and ABC



# ... stereo is an old friend, and so is Audiotape

Stereophonic sound has become really big news just within the past year. But for at least one recording company, stereo has been commercially feasible for over three years. It was in 1955 that Omegatape released one of the first successful stereo tapes, "The Hi-Lo's in Hi Fi." Now the Omegatape catalog lists 80 stereo titles, and new releases are being added monthly.

When he joined Omegatape, President Dave Hubert brought with him a world of recording-business experience. That's why he's qualified to say, "As the recorded tape business gets more and more competitive, I've become even more of a 'bug' on quality than before. Our motto is 'the finest quality recorded tape' and to live up to it, we must run continuous quality checks on all of our equipment. These checks include the tape we use for all of our mastering and duplicating — Audiotape, of course. It's never yet let us down."

Omegatape is just one of the hundreds of professional recording studios that rely on Audiotape for the finest sound reproduction.

The complete line of professional quality Audiotape offers a base material and thickness to meet every recording need. And no matter which type you select, you can be sure you're getting the very finest tape that can be produced. There's a complete range of reel sizes and types, too, including the easy-threading C-Slot reel for all 5 and 7-inch Audiotapes. Why settle for less, when professional-quality Audiotape costs no more?



AUDIO DEVICES, INC., 444 Madison Ave., N. Y. 22, N. Y. In Hollywood: 840 N. Fairfax Ave. • In Chicago: 5428 Milwaukee Ave. Export Dept.: 13 East 40th St., N. Y., 16 • Cables "ARLAB" Rectifier Division: 620 E. Dyer Rd., Santa Ana, Calif.



READ DIRECTLY

# 1μμα 1μν

10 times previous accuracy, drift less than ±2 μν, noise less than 0.2 μν!

New 425A Microvolt-Ammeter

# Now make these difficult measurements quickly, easily

**Engineering**—minute dc potentials, difference voltages, nulls; resistances from milliohms to 10 megmegohms (with external dc source). Also use with Esterline-Angus, other recorders

Physics, Chemistry—grid, photomultiplier circuits, vacuum ion levels, thermocouple potentials, voltaic currents in chemicals

Medicine, Biology-voltages in living cells, plants, seeds, nerve voltages

Use of a photoelectric chopper instead of a mechanical vibrator, insuring low noise and drift. Protection against 1,000 volt momentary overloads. New probe minimizing thermocouple and triboelectric effects. Heavy ac filtering.

Above are but a few of the reasons why the new -hp- 425A does the work of complex equipment arrays faster, more simply and with 10 times previous accuracy.

In addition to extremely small voltages and currents, Model 425A measures resistances from milliohms to 10 megmegohms, in conjunction with an external constant current.

Get complete details today from your -hp- representative, or write direct.

# SPECIFICATIONS

### MICROVOLT-AMPLIFIER

Voltages: Pos. and neg. 10  $\mu v$  to 1 v full scale. 11 ranges, 1-3-10 sequence.

Current: Pos. and neg. 10  $\mu\mu$ a to 3 ma full scale. 18 ranges, 1-3-10 sequence.

Input Impedance: 1 megohm on voltage ranges, 1 megohm to 0.33 ohms on current ranges.

Accuracy: ±3% full scale.

### AMPLIFIER:

Frequency Range: dc to 0.2 cps

Gain: 100,000 maximum

Output: 0 to 1 v, adjustable

Output Impedance: 10 ohms, 1,000 shunt

PRICE: \$500.00 f.o.b. factory

Data subject to change without notice

### **HEWLETT-PACKARD COMPANY**

5026A PAGE MILL ROAD • PALO ALTO, CALIFORNIA, U.S.A.

CABLE "HEWPACK" • DAVENPORT 5-4451

FIELD REPRESENTATIVES IN ALL PRINCIPAL AREAS



presenting 30 basic new instruments in one year!

CIRCLE 2 READERS SERVICE CARD

November 14, 1958 - ELECTRONICS business issue

# **Electronics R&D**

All U.S. industry spent \$1.4 billion on R&D electronics, latest survey figures show

THERE'S NEW EVIDENCE this week that electronics technology spreads across all of American industry.

According to latest available information, all U.S. industry in 1956 spent \$1.4 billion on electronics research and development. And of this amount, a little more than half—some \$670 million—was spent by the electronics-electrical industries group.

As for total spending by everyone on all types of research, the newest figure is an impressive \$6.5 billion.

This information comes from a survey made by the Bureau of Labor Statistics for the National Science Foundation.

Pinpointing precisely the electronics industry's share of R&D spending is a bit difficult. Our industry does not have its own category among industry classifications. In the new BLS survey, electronics is reported in the electronic-electrical systems and parts category.

The R&D expenditures listed on the right represent only applied research and development projects directed toward discoveries which have specific commercial objectives. The list excludes basic research made solely to advance scientific knowledge.

Electronics industry leaders say the survey points to the many new electronic products and processes that are on the way. Applied electronics portion of all research and development spending in 1956 was a staggering 21.6 percent.

A breakdown of survey findings on electronic applied research expenditures by industry groups follows:

Арр	lied R&D	
Expe	Expenditures	
For E	lectronics	
INDUSTRY (mill	ions of \$)	
Electronic-Electrical Systems, Parts	\$ 669.6	
Aircraft and Associated Parts	260.7	
Machinery (including computers)	182.1	
Telecommunications and Broadcasting	137.0	
Professional & Scientific Instruments	64.5	
Fabricated Metal Products and Ordnance	36.7	
Stone, Clay and Glass Products	4.4	
Food and Kindred Products	4.0	
Textile Mill Products and Apparel	1.1	
Petroleum Products and Extraction	.8	
Primary Metals	.8	
Chemicals and Allied Products	.4	
Transportation and Other Public Utilities	.3	
Construction	.1	
Paper and Allied Products	.1	
All Other Industries	30.3	
Total	\$1,392.9	

National Science Foundation does not have any figures at this time on applied electronics R&D spending subsequent to 1956. It hopes to make this information available in the future.

Meanwhile, estimates of all research and development spending by industry provides a rough guide.

McGraw-Hill's Department of Economics has recently estimated that industry spent \$7.3 billion on applied and basic research in 1957, will spend \$8.3 billion in 1958 and nearly \$10 billion by 1961.

It seems conservative to assume that the electronics applied research portion of the above estimates will at least equal the 21.6 percentage relationship that existed in 1956.

# SHARES and PRICES

ONE OF THE questions most frequently asked of electronics firm exces speaking before investment groups is: What percentage of your sales dollar are you spending on research and development?

Reason is that investment bank-

ers and brokers know from experience that it is no accident that companies with the largest growth percentage are those which place great emphasis on development of new products.

Statistics show that industries with the highest growth rate are those which spent the highest per-

centage of their sales dollar on research and development.

The registration statements filed by firms with the SEC preliminary to making new security issues is often a fruitful source for company R&D spending figures. The following table has been compiled from this and other sources.

Some Electronics M'frs Providing Data On R&D Expenditures	Approximate R&D Spending (% of Sales)		arnings Share Report)	Common Recent	Stock Prices '58 Range	Traded
Addressograph-Multigraph	2.6	\$97,100,000	\$3.25	86	82 -94	NYSE
Amphenol Electronics	3.0	31,100,000	3.02	301/4	223/8-321/4	NYSE
General Electric	over 6.0	4,335,700,000	2.84	653/4	57 -683/4	NYSE
International Tel. & Tel	3.0	576,500,000	3.12	51	291/4-533/4	NYSE
D. S. Kennedy	10.0	5,800,000	1.80	213/4"	211/4-251/4	OTC
Sanborn	6.0	12,300,0001	1.14 <sup>1</sup>	26°	16 -271/2	OTC
Technology Instrument	4.8	6,800,000	1.01	91/22	91/2-123/4	OTC
Westinghouse Electric	10.0	2,009,000,000	4.18	661/2	551/2-681/4	NYSE
<sup>1</sup> Ten months ending Jan. 31	² bid					

# MERGERS, ACQUISITIONS and FINANCE

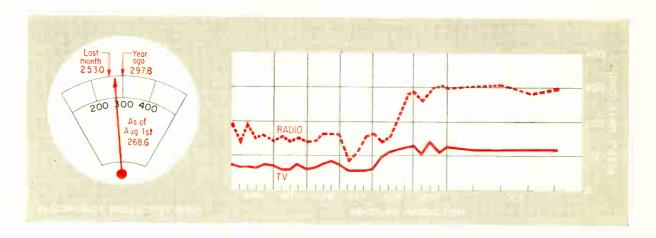
• Aircraft Radio of Boonton, N. J., and Cessna Aircraft, Wichita, Kan., announce merger plans. Proposed plan calls for three shares of AR to be exchanged for two shares of Cessna. AR common was recently quoted at 26 over-the-counter; at same time Cessna closed at 53 on NYSE. Boonton firm has 312,000 shares outstanding. Cessna will exchange on basis of \$45,000 shares, to be outstanding after payment of 10-percent stock dividend due Dec. 19.

Two previously announced plans to merge AR—with Litton Industries and Airborne Instruments—were broken off in the latter stages of negotiation. No changes in Aircraft Radio management and operations are anticipated.

AR makes electronic airborne communication and navigation equipment. Annual sales are at rate of \$10 to \$11 million, with 60 percent going to military users and 40 percent to commercial. Cessna produces personal planes, military liai-

son aircraft and farm equipment pumps. Sales for year ended Sept. were about \$86 million and were equally divided between military and industrial business.

- Automation Instruments, Pasadena, Calif., plans to issue \$250,000 of 6-percent 15-year convertible debentures. They will be offered to firm's stockholders at 90 percent of face value and in \$100, \$500 and \$1,000 units. Debentures are convertible at rate of one common share for each \$100 of debentures. Proceeds will be used to retire notes payable and for working capital. Firm makes solenoids, transformers.
- A-S-R Products, formerly American Safety Razor Corp., acquires all capital stock of U. S. Relay Co., Los Angeles, Calif. U. S. Relay makes electronic relays, solenoid contactors and electronic controls. Purchase terms provide for a cash payment, plus a participation by the sellers in profits.
- Precise Development of Oceanside, Long Island, N. Y., issues 60,000 shares of convertible preferred and 60,000 shares of common stock at \$5 per unit of one share of preferred and one share of common. Oceanside firm makes hi-fi and stereo equipment, electronic test equipment and diverse line of electronic components. It is developing a line of small-boat electronic equipment. will be used to reduce bank loans and for payment of taxes, to purchase materials and for new product design expenses. If entire issue is sold, about \$160,000 will be added to working capital. R. A. Holman & Co. of New York is handling the underwriting on a best-efforts basis.
- Hewlett-Packard agrees to acquire 80 percent of the outstanding stock of F. L. Moselev Co. of Pasadena, Calif. Moseley manufactures a line of recorders and associated electronic instruments.



### FIGURES OF THE WEEK

### RECEIVER PRODUCTION

(Source: EIA)	Oct. 24, '58	Oct. 17, '58	Oct. 25, '57
Television sets, total	121,267	124,503	169,806
Radio sets, total	310,148	287,829	401,178
Auto sets	75,07 <b>3</b>	93,088	125,813

### STOCK PRICE AVERAGES

(Source: Standard & Poor's)	Oct. 29, '58	Oct. 22, '58	Oct. 30, '57
Radio-tv & electronics	62.99	61.21	42.32
Radio broadcasters	73.39	74.08	53.00

# FIGURES OF THE YEAR Totals for first eight months

	1958	1957	Percent Chang
Receiving tube sales	251,657,000	297,281,000	-15.3
Transistor sales	25,310,834	15,611,300	+62.1
Cathode-ray tube sales	4,952,862	6,236,890	-20.6
Television set production	2,950,455	3,756,533	-21.5
Radio set production	6,611,686	8,765,606	-24.6

### LATEST MONTHLY FIGURES

### **EMPLOYMENT AND EARNINGS**

Aug. '58	July, 158	Aug. '57
354,900	340,600	409,800
S82.39	\$80.75	\$77.81
S81.40	\$80.39	\$75.81
39.8	39.2	39.9
39.9	39.6	39.9
	354,900 \$82.39 \$81.40 39.8	354,900 340,600 \$82.39 \$80.75 \$81.40 \$80.39 39.8 39.2

### TRANSISTOR SALES

(Source: EIA)	Aug. '58	July '58	Aug. '57
Unit sales	4,226,616	2,631,894	2,709,000
Value	\$9,975,935	\$6,598,762	\$6,598,000

### THRE CALE

TUBE SALES			
(Source: EIA)	Aug. '58	July, '58	Aug. '57
Receiving tubes, units	30,456,000	30,795,000	43,029,000
Receiving tubes, value	\$25,442,000	\$26,927,000	\$34,886,000
Picture tubes, units	713,458	549,817	930,296
Picture tubes, value	\$14,190,878	\$11,109,048	\$17,984,185

November 14, 1958 - ELECTRONICS business issue

# Only Merck makes all three forms of ultra-pure

# for semiconductor applications

Merck Polycrystalline Billets—have not been previously melted in quartz, so that no contamination from this source is possible. Merck guarantees that single crystals drawn from these billets will yield minimum resistivities over 50 ohm cm. for n type material, and over 100 ohm cm. for p type material. Merck Silicon Billets give clean melts with no dross.

Merck Polycrystalline Rods—are ready for zone melting as received . . . are ideal for users with floating-zone melting equipment. Merck Polycrystalline Rods (8½ to 10½ inches long and 18 to 20 mm. diameter—smaller diameters on special order) yield more usable material. In float-zone refining one can obtain minimum resistivities of 1000 ohm cm. p type with minimum lifetime of 200 microseconds.

Merck Single Crystal Silicon—offers manufacturers without floating-zone equipment semiconductor Silicon of a quality unobtainable elsewhere. No crucibledrawn crystals can match the reliability of Merck single crystal material in semiconductor devices. Merck Single Crystal Silicon is available with min. resistivity of 1000 ohm cm. p type. Other resistivities ranging from 1.0 ohm cm. p or n type up to 1000 ohm cm. will soon be available.





For additional information on specific applications and processes, write Merck & Co., Inc., Electronic Chemicals Division, Dept. ES-9, Rahway, N.J.

ULTRA-PURE

SILICON —a product of MERCK

BASE BORON CONTENT BELOW ONE ATOM OF BORON PER SIX BILLION SILICON ATOMS

# BARNSTEAD NEW TRANSISTOR WASHER

FOR WASHING and RINSING TRANS-ISTORS, DIODES, RECTIFIERS, TUBE PARTS and MATERIALS SUCH AS SILI-CON AND GERMANIUM



Maintains 15,000,000 OHM ultra-pure water while conserving make-up water through special re-purification cycle.

Best results with faster rinsing and fewer rejects are obtained when ultra-pure, hot water is employed in washing and rinsing of transistors, diodes. and other electronic components. The Barnstead Transistor Washer conserves thousands of gallons of water each day as it repurifies the pure, hot water keeping it free of organic impurities, and submicroscopic particles to 0.45 microns. Completely factory-assembled, ready for operation.

# EVERYTHING IN PURE WATER EQUIPMENT

### Write for Catalog

- ☐ WATER STILLS, steam, gas and electric with capacities from ½ to 1000 g.p.h.
- ☐ REGENERATIVE TYPE DE-MINERALIZERS, 50 to 2,500 or more g.p.h.
- ☐ SUBMICRON FILTERS, 400 or more g.p.h. Submicroscopic filtration to 0.45 microns



BOSTON
JAmaica
4-3100
CHICAGO
MUIDERRY
5-8180
JOHNSON CITY
3113

NEW YORK Kingsbridge 8-1557 PHILAGELPHIA LOCUST 8-1796 SAM FRANCISCO CLEVELAHD ACademy 6-6622 LOS ANGELES RYAN 1-6663 CHATTAMOOGA 6-5863

2-5391

84 Lanesville Terrace, Boston 31, Mass.

FIRST IN PURE WATER SINCE 1878
CIRCLE 4 READERS SERVICE CARD

THE ADMINISTRATION has expressed disagreement with proposals from the Army and some diplomatic officials for a sweeping revision of U.S. defense strategy with a new emphasis on preparedness for limited warfare.

The policy-shift proposal would have involved at least doubling current production of ground communications and radar gear, armored vehicles, troop transport planes, assault transport vehicles, small arms, tactical missiles and other weapons for limited warfare.

Proponents of limited warfare preparedness have pointed to the crises in Lebanon and the Formosa Straits as evidence that this country is more seriously threatened by limited wars than by a general nuclear war involving major powers.

They argue that recent defense budgets have put too much stress on preparedness for the big nuclear threat—with the heaviest spending devoted to the Strategic Air Command—and have downgraded U.S. capabilities for fighting a limited war.

The Administration, however, holds that U.S. defense forces are now ready to fight either limited or general wars. The Administration plans no significant shift in either strategic policy or the makeup of the defense budget.

Washington's official line was aired by the Joint Chiefs of Staff chairman, Air Force Gen. Twining, before the annual meeting of the Association of the U.S. Army.

Twining said it is risky to assume that the threat of one kind of war is more serious than another, then put the Administration's plans into perspective: the Army will not be allowed to substantially increase expenditures for armor and other tactical equipment; the Air Force will not step up procurement of troop carrier planes.

The Army will be limited to its current \$1.3-billion volume of hardware procurement. The Army will be pressured out of the space rocket field and forced to use its available dollars for improving mobility of its battlefield missiles and other equipment.

• The spotlight is once more on the controversial Renegotiation Act. Trial has just closed in U.S. Tax Court in Scattle on Boeing's appeal from the Renegotiation Board's ruling that the company must refund to the government \$10 million gross profits carned in 1952.

The court is not likely to rule on Boeing's appeal for a year. But the trial was pretty much of a test case for the aircraft industry and other military producers. It's the first of a series of pending aircraft renegotiation appeals to be heard. At least six other airframe makers have filed appeals for recovery of at least \$50 million before taxes, refunded to the government under renegotiation proceedings.

Boeing's argument stressed that \$5.8 million of its 1952 profits before taxes came from incentive-type production contracts, that in effect the Renegotiation Board is penalizing the company for its efficiency.

U.S. lawyers said renegotiation determinations of excessive profits are made, under law, on all company receipts for the year, and that incentive-type contracts are not exempt from the Board's rulings.

READINESS IS THE KEY! All is in readiness. The gantry is being rolle away. This missile is ready for its journey int space.

But before the firing could take place, the entire launching complex had to be made ready to accommodate the missile in its present configuration. In the hours, days, and weeks that have preceded this moment, an intensive "makeready" program has been progressing quickly logically, economically—guided by the engineer of Pacific Automation Products, Inc.

BROADLY, ours has been a dual role—to provide technical and practical liaison between the engineering departments of the cognizant contractors and their field forces, and to install and validate all of the electronic gear that is required to convert this launch site from a mass of concrete and steel into an integrated complex, read to support the scheduled firing of the bird.

specifically — our tasks have included: design manufacture, and installation of all interunicabling; the installation of instrumentation controls, communications equipment, consoles and accessories; actual operation of all circuitry under simulated conditions of use, to make certain that it is ready to perform its function reliably; and documentation of the system in the form of working drawings, maintained in an up to-the-minute status at all times.

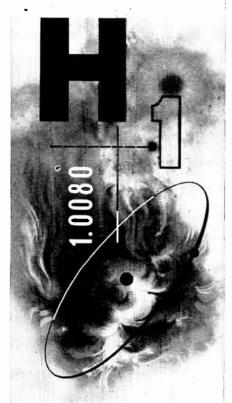
SIGNIFICANTLY — to assure on-schedule readines of an electronic complex—whether it be at a missile site, an automatic factory, a data processing center, a nuclear installation—plan today to utilize the systems engineering services of Pacific Automation Products, Inc. For complete information, write, wire, or phone Arthur P. Jacob Executive Vice-President, pacific automation products, Inc., 1000 Air Way, Glendale 1, California Phone Chapman 5-8661

PACIFIC AUTOMATION PRODUCTS, INC.



Engineers: PAP has immediate openings for engineers with specific knowledge of the systems requirements of major electronic complexes of all major types. Send your resume today.

### **ACCEPTED SYMBOLS**



Hydrogen! Lightest of all elements . . . part of all living things! Cog in the nation's weapon-missile program!

Hydrogen fills Tung-Sol/Chatham thyratron tubes used in tracking beacons and radar modulators—two means of missile observation. The tubes provide the power for the signals or "beeps" that describe to us missile flight behavior.

Miniature types pulse "beeps" from airborne missiles. "Beeps" pulsed by giant thyratrons in ground units, resound from missiles in flight.

Hydrogen thyratrons—exclusive Tung-Sol/Chatham development—supply the premium quality performance critically needed in missile experiments. Over the years, Tung-Sol consistently has woven a thread of similar quality throughout its products. So, today, the Tung-Sol mark remains a symbol of the finest.

Tung-Sol Electric Inc., Newark 4, N. J.



CIRCLE 6 READERS SERVICE CARD

### **EXECUTIVES IN THE NEWS**



# Smith: for railroads, a new Rx

New president of General Railway Signal Co. is Percy W. Smith, engineer and salesman up from the ranks. He takes over the Rochester, N. Y., firm at a time when its principal industry customer is in a state of flux, faces a rough challenge cheerfully.

Railroads, trying to haul themselves into reasonable financial stability, are using electronics as one of many bootstraps. Today's yard control system—with pushbutton remote control, analog computer gear and almost automatic operation—may use upwards of 2,000 electron tubes. Transistors are coming in, too: GRS has been installing transistorized cab-signal circuits since early 1955. "Pat" Smith's first order of business as he settles into his new office will be marshalling GRS engineering talent—some one-fifth of its total work force—for a frontal assault on traffic problems: railroad, air and others.

Born in Springville, N. Y., in 1900, Smith grew up in the nearby railroad town of Salamanca, naturally gravitated to railroading at an early age. Before he turned 20 he was working for the old Buffalo, Rochester & Pittsburgh (now part of the B&O system). He broke in as an engine dispatcher, simultaneously kept up his schooling.

He missed what he still regards as "the privilege of conventional college attendance," but found time for numerous technical courses at Rochester Institute of Technology's night school. In 1923 he went to work in the engineering department of GRS, slipped naturally into engineering sales a few years later.

His native talent for getting along with engineering staff, sales associates and clients moved him right up the line into management. He contrives to be a firm-handed administrator without mashing toes, remains friendly and accessible even under pressure. He became a vice president in 1950, moved into the top slot late last month.

Like most far-ranging salesmen, Smith is a homeloving man at heart. His wife Dorothy shares with him his principal interest outside of GRS: growing roses, a particularly suitable hobby in Rochester, long noted as the Flower City.

# COMMENT

### Consumer Electronics

Two of your recent stories—the Washington Outlook for Oct. 31

and the consumer electronics story in the Oct. 17 issue ("Home Stretch Looks Good," p 15, Oct. 17) skirted around a highly sensitive subject. The Outlook mentions "low volume of consumer elec-

November 14, 1958 - ELECTRONICS business issue

tronics production during the first six months" of 1958. Down at the bottom of the earlier article, you quote a "thoughtful California manufacturer" as recognizing that people want their purchases to have inherent value.

I'm sure the two things are related. As long as consumers have money to throw away, they're reasonably content (apparently) to spend it on bright, gaudy products that maybe work and maybe won't. But when the pinch comes, they demand higher quality for dollars expended.

Some of our designers and production people ought to sit down and reconsider what a radio or phonograph or tv is, what it's supposed to do, and how it can best do its job. Simplicity, taste and a greater emphasis on reliability might just spark a general renascence in radio-tv sales.

Stewart Fabrega

PHILADELPHIA

The out-of-the-saddle survey of radio-tv manufacturers that we took to get the information for the consumer electronics article specifically asked whether manufacturing and sales executives felt that consumer taste was changing. The general consensus was no.

### A Very Long Time

Re your Oct. 17 air-to-air missile story ("Fighter Arms Stockpile Swells," p 13, Oct. 17), particularly as the Falcon GAR-3 and Sidewinder: isn't 45 years a pretty long development period? J. II. Hammond and I demonstrated such target-seeking missile principles to military officials in 1912.

Also as to the item "Soviet information retrieval . . ." (Engineering Report, p 21, Oct. 17), Stephen Leacock's Nonsense Novels, Chapter 6 (1913) is captioned: "Sorrows of a Super Soul; or The Memoirs of Marie Mushenough (translated by Machinery, out of the Original Russian)"!

B. F. MIESSNER Morristown, N. J.

As the Preacher said: "There is no new thing under the sun."

# 5 Ways Better...

GREATLY

ENLARGED

end of Varglas Sili-

cone Rubber Tubing shows design that

permits knotting,

bending and twisting to meet extremes

while retaining its

dielectric strength.

temperature



SILICONE RUBBER Tubing and Sleeving

WON'T CRACK, PEEL OR CRAZE

2 GREATER FLEXIBILITY

3 HIGH DIELECTRIC RETENTION

LONG LIFE CUTS
REPLACEMENT COSTS

5 VIVID COLORS FOR READY IDENTIFICATION

### THERMAL PROPERTIES:

Heat aging: 1000 hrs. at 250° C without appreciable change in physical or dielectric properties.

### FLAMMABILITY:

Self-extinguishing, when tested in accordance with ASTM and NEMA procedures. (NEMA Acceptance Test).

### ABRASION RESISTANCE:

Durable and extra tough. Withstands unusual rough handling at all times.

### **CHEMICAL INERTNESS:**

Has good resistance to all oils, alcohols, difute acids and alkalis. Fine water resistant qualities.

### FLEXIBILITY:

Unaffected throughout life of Tubing. Stays flexible from minus 90° F. to plus 600° F.

### **FUNGUS RESISTANCE:**

Inert. No fungus growth was visible at 40 x magnification after 28 days incubation under "ideal" surroundings.

Twist, bend, wrap or knot it and this tubing remains pliable and efficient, even under the most severe operating conditions. Send for free samples today.



VARFLEX SALES CO., INC. 308 N. Jay St., Rome, N.Y.

Please send me sample with Bulletin and Prices.

Name\_\_\_\_\_

Company.

ELECTRONICS business issue - November 14, 1958

CIRCLE 7 READERS SERVICE CARD

11

ing of fuels and materials for reactor use and for limited production of radioisotopes. It is a water-cooled and -moderated thermal-neutron reactor giving about 20,000 kw heat equivalent power output.

Here's what it takes to control this reactor: Primary indication of reactor performance is derived by counting neutrons produced. Three levels of neutron counting are employed. In the source range, used when starting the reactor, integrating neutron counters are used. Two such channels are provided in case one fails. The source-range counters count individual neutrons and give an integrated count indication.

There are two intermediate-range indicating channels. These use gamma-compensated ionization chambers as the neutron-detecting transducers. Such devices deliver a varying current output rather than the count of individual neutrons and are consequently more useful at higher neutron fluxes in the intermediate reactor power range.

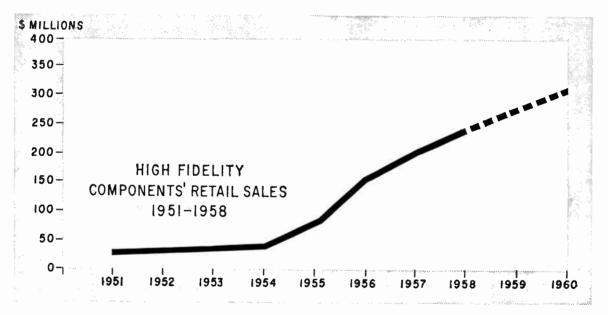
In the power range of reactor operation, fission chambers are used to detect the neutrons. These transducers give a multiplying effect and provide a high current output to indicate neutron flux. This high current indication permits use of magnetic amplifiers in the indicator circuits for added reliability. There are three power level indicator channels with repeater indicators on the operator's panel.

The nine reactor control rods are servo-controlled and tied into the power level indicator channels.

The reactor control panel has a closed-circuit television monitor to observe hot areas. There are five chart recorders: start-up level, power-range level, primary coolant flow, reactor period and thermal power output. Also, two coolant conductivity meters and a pH meter. Electronic circuits likewise are used in the scram and alarm circuits that permit immediate reactor shutdown in case of emergency.

Radiation monitoring equipment will be installed to check stack gas and atmosphere within the reactor vapor container. Thermocouple amplifiers will be used for temperature measurements around the plant. In addition, the testing reactor will have three hot cells for handling radioactive material taken from the reactor. Each cell will use two servo-controlled master-slave manipulators.

# PRODUCTION and SALES



# Hi-Fi Component Sales Setting Record

RETAIL SALES of high fidelity components are seen on the way to a new high by the end of 1958. A record of about \$240 million is in view. 1959 sales may reach \$275 to \$300 million. 1957 total was about \$225 million, according to the Institute of High Fidelity Manufacturers, which expects a slightly higher figure than \$240 million for this year. Institute definition

includes tape recorders, estimated at well over \$100 million volume for 1958.

This record does not include packaged hi-fi instruments, estimated earlier this year at about \$400 million by RCA spokesmen. Packaged goods have grown steadily but more slowly than the burgeoning components business, which is only eight years old. Packaged-in-

strument firms, mostly radio-tv manufacturers, are playing up stereo heavily, as are components people. Stereo confusion of early 1958 is clearing, and sales in both categories are stepping up over normal seasonal peaks.

Percentage of speakers sold in components systems is about a quarter of all units, slightly higher than amplifiers.

# Tooling Up Electronically

International and domestic space age competition put pressure on U. S. industry to accelerate use of electronic controls for machine tools and assembly lines

AMERICAN private industry today is fighting its own cold war with the Soviet Union. It's economic risk-manship; it involves tooling up for the space age by spending money to develop and use new electronic controls for machine tools and assembly lines.

In Russia the battle line is drawn firmly by the state economic planners. New seven-year plan pushes many 1972 production goals ahead to 1965, based on the introduction of new automatic controls.

Recent visitors to the USSR were told that 15 different numerically controlled milling machines had been designed, but they were not shown any in operation. Instrumentmakers, whose designs have lagged behind their American counterparts, have been given their orders in recent months.

Here's what the U.S. is doing to increase productivity through electronic automatic controls, according to a survey made by Electronics:

- Machining speed and accuracy demanded by aircraft and missile industry has already brought about a formidable union of tools and electronics. As a consequence, aircraft firms are now marketing the products of their own requirements.
- Important and old-time machine tool makers are either in electronics themselves, are working closely with an electronics company, or are studying the possibility of doing one or the other or both.
- Some 30 electronics firms reportedly are trying to sell gear to or work with machine builders.

### Market for Electronically Controlled Tools

Consensus of machine tool makers in the East is that electronically controlled units will represent about 10 percent of the tool market in 1958-59, with a jump to between 25 and 50 percent in five years. On the West Coast there is general agreement that the national market next year for controls alone will be between \$6 and \$10 million, and that the sales prospect in five years is \$50 million.

Large Midwestern machine tool builder expects a 10-percent increase in the market for electronically controlled tools in the next year, and believes the market will double in five years. Firm says 25 percent of its special tools are already electronically controlled, plus many of its standard machines.

One Eastern firm specializing in numerical controls for airframe fabrication tools sees a drop in

business next year, then a buildup. Its explanation: "The aircraft industry has bought large quantities of tools in the last few years. These will have to be assimilated before the next buying round."

# Costs and Use of Tool Controls

Although most industry men believe electronic applications to machine tools are unlimited, they indicate present uses are now largely confined to point-to-point or continuous path operation.


Autonetics division of North American Aviation feels the best acceptance of controls now is in the positioning field because no computer problem is involved, cost considerations don't loom as large.

Many users of electronically controlled machine tools feel cost is still high, but think that general acceptance will be fostered by lower prices in the future through simplified designs.

### Tracer or Numerical Control?

Numerical controls market will eventually have the edge over tracer controls due to versatility and wider application possibilities, some sources feel.

A few firms estimate that half of the machine tools produced five years from now will have numerical controls. One, Burg Tool Manufacturing, predicts



Inchworm made by Airborne Instruments Laboratory controls grinding to millionths of an inch tolerance at Torrington Co. needle-bearing plant

that 90 percent of its business in 1963 will be in electronically controlled gear.

On the subject of relative costs, The Cincinnati Milling Machine Co. says this: Tracing is about twice the cost of the conventional step-by-step method, with numerical control at about five times the cost of tracing. Company cites the "considerable time and expense involved in the making of templates for the tracer controlled machines." It adds that the numerical or programming method realizes considerable time saving.

Concord Control, Inc., of Boston, says numerical controls are worthwhile where short run, rapid-change production is involved. "Flexibility is useless in producing hairpins," firm says, "but it is important in machine tools and vital in airframe fabrication."

Programmed production of printed circuits or instruments could benefit from numerical controls, this concern asserts. It says differences in successive units could easily be handled by changing numerical instructions while the gear itself remains the same.

West Coast manufacturers say tracer controls are more economical for some applications, but feel generally that within five years most tracer systems will give way to numerically controlled devices.

One example of a machine tool builder in the numerical control field is Jones & Lamson. For four years this firm worked with electronics companies, now is doing most of its own development work and starting to build its own control gear. J&L reports it has sold a dozen numerically controlled positioning tables, adds that adaptations have been made in standard machines for drilling printed circuit boards and punching electronic chassis and panels.

The New England toolmaker has also sold a half dozen automatic turret lathes with in-machine gaging and statistical feedback. Firm says numerical control gives lathes more versatility and widens applications.

Another New England machine tool maker reports selling 45 to 50 units of electronic controls for boring, milling, drilling and inspection machines.

### **Production and Assembly Controls**

Important factors in determining whether to use automatic controls for assembly lines: cost, repetition of movement and absence of need for human decisions along the line.

In the West an aircraft manufacturer reports spending considerable money on R&D for automation devices and assembly line controls. While the firm does not expect an impressive increase in next year's market, it's "quite certain" that acceptance of such controls will pick up in the next five years.

Spokesman for Stromberg-Carlson's Electronic Control Systems division believes acceptance by many manufacturers of electronic control gear will come in the "near future." Examples: gear to per-

form staking operations, component insertion and similar operations.

### Market for Assembly Controls

Most firms questioned about the market for electronic assembly controls declined to answer on grounds that the field is too new and wide open. One firm points out that the electronics industry itself is moving into the use of controls in the manufacture of printed circuitry and components, but doesn't expect spectacular results in the next year.

But in five years, says this firm, military pressure for use of such assembly controls could mean a \$25-million market. Another firm sees the possibility of a \$5-million market by next year and a \$50-million market in five years.

There's a long way to go before many assembly lines are automatic, in the view of one West Coast firm. It sees controls as applicable to component lines, ball bearings and other standardized products, and possibly to some subassembly of mass produced products that might need feedback control.

Topp Industries reports it's planning to expand its production of automatic assembly line controls, is now preparing servo packages of electronic positioning controls suitable for continuous variable positioning of such parts as transfers and valves.

Plans for use of digital and/or analog computers in assembly line control systems vary from company to company. One firm uses digital controls but also combines analog and digital methods to reduce costs. It says its systems are 100 percent programmed, do their job with the press of a starter button by an operator, who puts in a new work batch when program is completed. Some control systems using taped instructions do not require a computer.

New computer directed process control system was recently announced by Librascope, Inc., a subsidiary of General Precision Equipment Corp. Firm says its Libratrol-500 is designed to accommodate new sensing and control devices as they are developed; it's also said to permit a transition from manual to completely automatic process control.


Librascope says the system accepts both voltage and digital signals from a variety of instruments. Input selection and control circuit segregates incoming information and routes it to an arithmetic unit, a decision and verification unit and to the memory drum. Built-in digital clock provides real time factor, and an output selection and control unit chooses control or data presentation channels.

Computer uses binary code; conversion unit performs translation of analog signals. Output may be in the form of typewritten data, monitor display, alarm lights or bells, or as correcting signals—electrical, pneumatic, mechanical or hydraulic—to operate controllers within the processing gear.





# transistor digital circuits



Here are important new tools to eliminate your logic circuit design problems. Providing significant cost advantages, Epsco's Transistor Digital Circuits save you valuable engineering design time, cut your costs and space requirements and give you dependable, reliable operation.

- Lowest Cost
- Save Time
- Save Space
- Color Coded
- Shock-Resistant
- Fully-Encapsulated
- Low-Power Requirements
- Proven Dependability
- Complete Compatibility
- Easily Accessible Test Points
- Efficiently Arranged Pin Connections
- 250 KC Operation
- −55°C to +75°C Temperature Range

Standard packages can be modified to provide you with custom circuitry at no extra packaging cost.

### SPECIFICATIONS

### Dimensions

Type A	2"x.9" squar
Type B	2.5" x 0.65 x 2
Frequency Range	0 - 250K

**Switching Times** 

Diode Logic 0.7  $\mu$ sec max Transistor Logic 1.5  $\mu$ sec max

Signal Voltage Levels 0 and -6 volts


DC Supply Voltages ±18 volts, ±6 volts

Temperature Range  $-55^{\circ}$ C to  $+75^{\circ}$ C



Type A Circuit Packaging (two-thirds actual size)

### AVAILABLE CIRCUITS Flip-Flops and Counters Diode AND Gates **Diode OR Gates** Nor Gates - An Epsco Exclusive Parallel Gates Cascade Gates Inverter Amplifiers Non-Inverting Amplifiers **Emitter Followers** Power Driver One Shot Delay **Pulse Shaper** Level Converter Neon Indicator Incandescent Indicator **Blocking Oscillator** Level Shaper 6, 12, 18 volt Power Supplies Clock Pulse Generator (0-250C) Coming soon: complete 1 mc. logic circuit family...and we're adding others all the time.



Write for technical bulletins.

Epsco Components, Dept. R118.

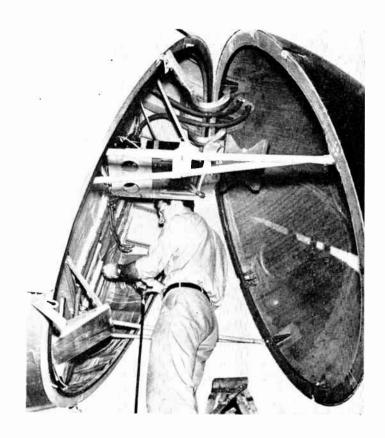
108 Cummington Street, Boston 15, Mass.



COMPONENTS

Man-on-half-shell installs weather radar on Lockheed's prop-jet Electra, one step in . . .

# Outfitting New Jet Airliners



LOS ANGELES—A FEW DAYS AGO some 15,000 engineers, technicians and scientists wandered through the Aircraft Electrical Society's 15th Annual Display in the Pan Pacific Anditorium here. Had this been 50 years ago, they would have seen four items exhibited: a magneto, a sparkplug, a piece of wire, an ignition switch. As it was, they saw wares of 145 companies, valued at several million dollars, in 200 exhibits. Better than half were electronic in nature.

Electronics for the airlines is big business, getting bigger. First U. S. jetliner entered passenger service in October. Orders for \$2.5 billion worth of turbojets and turboprops have gone to the nation's five major airliner producers. Some \$981,000,000 of this will go to 5,000 subcontractors, suppliers, vendors, of whom a large number are in electronics. One estimate places the initial electronics requirements of these 600 planes at \$80 million.

Ten years ago the average airliner carried about \$12,000 worth of electronic gear. Tab for electronics on today's up-to-the-minute prop-driven craft is close to \$98,000 (including installation and spares). Factors in this difference: omnirange navigation (VOR), air traffic control transponder (radar beacon), radio altimeter, weather radar, distance measuring equipment (DME).

Frequently today's liners have dual installations, such as two VOR receivers, two glide slope indicators, in case one fails, or to check one instrument against the other.

Another reason for increased cost of plane's electronics: today's autopilots, and even h-f antenna

tuners, are tailored to each plane, thus cost more than off-the-shelf items. Some producers are even adding such electronic improvements as Douglas' hi-fi public-address system (DC-8) for high intelligibility and music in flight.

Electronic equipment for tomorrow's jet liner will cost about \$150,000. Flight recorders and Doppler navigation computers will cost about \$5,000 and \$10,000 respectively. New installations are sure to include proximity warning indicators (PWI) or collision avoidance systems (CAS) when available.


Airways Modernization Board is pushing for revamping of airborne navigation, communications, and data processing equipment to improve air traffic control. One major jetliner producer predicts that five years hence the electronies bill per plane may come to \$250,000.

Ground personnel and air crew will communicate with each other via automatic interrogating-transponding systems for altitude, course, air velocity, weather. Cut-downs on voice time are expected to relieve congestion on over-crowded frequencies.

As in the case of weather radar, electronic gean producers hope to push other equipment through pilot enthusiasm. Convinced of radar's usefulness, pilots demanded it for their planes. Now two-thirds of the nation's airline fleets are equipped. If new systems, such as Doppler, enjoy similar reception there will be a big retrofit business. For example, there are more than 1,000 planes of the DC-6 and 7 series in operation, and at \$30,000 per dual installation, these alone would provide a sizable market.

# The Manufacturer's Responsibility to the User

OUR REQUIREMENTS for increasingly higher performance in oscilloscopes inevitably lead to instruments of greater complexity, and therefore to an enlarged responsibility on the part of the instrument manufacturer to provide needed assistance in the field. As a user of Tektronix Instruments you have easy access to a large well-trained field organization, anxious to help with any problems that arise due to unfamiliarity with new circuits or other factors. All services described below are readily available through twenty-four Tektronix Field Offices in North America. Most of these services are also provided by more than twenty Tektronix Engineering Representatives in pertinent overseas locations.



Maintenance—Tektronix willingly assumes much of the responsibility for continued efficient operation of the instruments it manufactures. If you should experience a stubborn maintenance problem, your Field Engineer will gladly help you isolate the cause. Often a telephone discussion with him will help you get your instrument back into operation with minimum delay. If yours is a

large laboratory, your Field Engineer can be of service to your maintenance engineers by conducting informal classes on test and calibration procedures, trouble-shooting techniques, and general maintenance.

If you are responsible for the maintenance of a large quanity of Tektronix Instruments, ask your Field Engineer about the free factory training course in maintenance and calibration.

Operation—Your Tektronix Oscilloscope can be most useful to you when you are familiar with all control functions. Your Field Engineer will be glad to demonstrate the use of your instrument in various applications to help you become more familiar with its operation. If your instrument is to be used by several engineers, your Field Engineer will be happy to conduct informal classes on its operation in your laboratory.





### Instrument Reconditioning

—An older Tektronix Oscilloscope, properly reconditioned, can give you many additional years of service. Your Field Engineer will gladly explain the advantages and limitations of factory reconditioning, and make the necessary arrangements if you decide in favor of it.

Many major repair and recalibration jobs can be performed at a nearby Field Repair Station. Ask your Field Engineer about this at-cost service to Tektronix customers,



Applications—Perhaps the answers you need in a specific application can be obtained faster and easier through use of your Tektronix Oscilloscope. Your Field Engineer can help you find out, and if use of your oscilloscope is indicated, help you with procedures. He may also be able to suggest many time-saving uses for your oscilloscope in routine checks and measurements.

Ordering—There are many types of oscilloscopes, each designed for a specific application area. Your Field Engineer can help you select the one best suited to your present and future needs, and he will be happy to arrange a demonstration of the instrument... in your application if you so desire.

If you are a Purchasing Agent or Buyer, your Field Engineer

or his secretary can help you with information on prices, terms, shipping estimates, and best method of transportation on instruments, accessories, and replacement parts.



Communications — Your Field Engineer is a valuable communication link between you and the factory. He knows the exact person to contact in each circumstance, and he can reach that person fast and easily. Let him help speed your communications with the factory on any problem related to your Tektronix Instruments.

# Tektronix, Inc.

P. O. Box 831 • Portland 7, Oregon

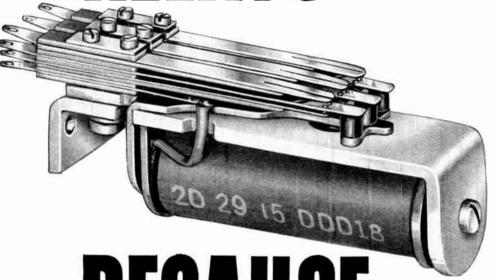
Phone CYpress 2-2611 • TWX-PD 311 • Cable: TEKTRONIX

TEXTRONIX FIELD OFFICES: Albertson, L. I., N.Y. • Albuquerque • Branxville, N.Y. • Buffolo Cleveland • Dallas • Daytan • Elmwaad Park, III. • Endwell, N.Y. • Haustan • Lathrup Village, Mich. • East Las Angeles • West Las Angeles • Minneapolis • Missian, Kansas • Newtonville, Mass. • Palo Alto, Colif. • Philadelphia • Phaenix • San Diega • Syracuse • Tawson, Md. Unian, N. J. • Willowdole, Ont.

TEKTRONIX ENGINEERING REPRESENTATIVES: Arthur Lynch & Assoc., Ft. Myers, Fla., Gainesville, Fla.; Bivins & Coldwell, Atlanta, Ga., High Paint, N. C.; Howthorne Electronics, Partland, Ore., Seattle, Wash., Hytronic Measurements, Denver, Cola., Solt Loke City, Utah. Tektronix is represented in 20 overseas cauntries by qualified engineering organizations.

CIRCLE 10 READERS SERVICE CARD

# RELIABILITY PLUS TIATURE DE LA COMPANSIONE DE L



BECAUSE

- 1. North relays have knife-edge armature pivots no friction, no lubrication, no wear!
- 2. North relays have flap type residuals distributing armature blow over entire core face no holing or pitting of core to alter air gap and critical adjustment as with pin or screw type residuals.

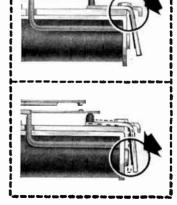
North flat spring relays are available in a large variety of coils, frames, spring materials, contact materials, spring arrangements and mounting brackets to meet any specification.

INDUSTRIAL DIVISION

# NORTH ELECTRIC COMPANY

8411 SOUTH MARKET STREET . GALION, OHIO

Available in Canada through Ericsson Telephone Sales of Canada, Ltd., Montreat 8, P. Q.



ability plus."

For applications where maximum reliability and long life are the determining factors, North flat spring relays have proven themselves completely reliable over the years — are continuing to prove themselves more than a million times a day by performing vital control functions with "reli-



# New England Eyes R&D Payoff

Big show next week sparks push for sales upswing. Northeast area firms see '59 and '60 as key growth years. Engineering-indepth, strong position in military electronics buoy optimism

BOSTON—FORTHED IN DEPTH by heavy R&D investment New England electronics industry stages its big show here next week in a "payoff" atmosphere.

"Today's Electronic Developments—Tools for Tomorrow" is theme of NEREM (Northeast Electronics Research and Engineering Meeting) on Wednesday and Thursday at Mechanics Building.

A bigger slice of production volume is '59 target for many of the area's research-based companies. Item: One firm specializing in data control, with high engineering cost ratios for several years, will do \$4.5 million in '58 sales, already sees this doubling in '59 with bread-and-butter contracts now in the works. Area firms in general look to '59 and '60 as growth years, especially in view of New England's strong position in military electronics.

With more than 200 exhibits, and attendance expected to total between 5,000 and 6,000, NEREM claims fourth place among national electronics shows, although it was graduated only a year ago from regional status.

NEREM sponsors—Boston, Connecticut and Western Mass, sections of IRE—shun door prizes, etc., in nourishing show's growth. "Promoting registration and improving the program are our only gimmicks," comments NEREM official.

Nearly one-half of booths have been booked by "outside" manufacturers. Policy limits reps to two booths each. Many reps have talked some of their manufacturers into taking individual displays.

NEREM's 44 technical papers stress research and design engineering, in keeping with New England's R&D strength. Although sponsors planned to go outside to a greater degree this year for papers, quick response from area scientists and engineers resulted in the bulk of the program representing the Northeast. Carrying out R&D payoff atmosphere, an evening session will be held on inventions and patnts—three papers on the inventor's viewpoint and n commercial and legal aspects.

New England electronics industry boasts more than 600 firms, plus what a top industry executive recently called "the most impressive concentration anywhere of advanced technological educational facilities and talents." Nucleus includes MIT,

Harvard and Hanscom Field, home of AF Cambridge Research Center and Lincoln Laboratory.

Stemming from this concentration is the astonishing development of Massachusetts Route 128, "Electronics Highway,"

An electronics firm on Route 128 recently went into the equity market, offering common shares at 16. Within hours after sale opened, stock zoomed to 26, and financial observers attributed it in part to "the glamour of Route 128." With electronics as the core, new industrial communities have mush-roomed along the highway rimning Boston.

Industry estimates on New England's share of national gross factory sales of electronic products this year range from 13 to 16 percent. It is generally agreed the area will produce \$1.1 billion—out of a national volume estimated at \$8.4 billion.

Growth in next decade is expected to make electronics New England's largest industrial activity. In Massachusetts, it's now close behind shoe-leather and textiles, with more than 65,000 Bay Staters earning their livelihood in this key growth segment of the industrial picture. Massachusetts takes fourth place in gross factory sales of electronic products—after New York, California and New Jersey.

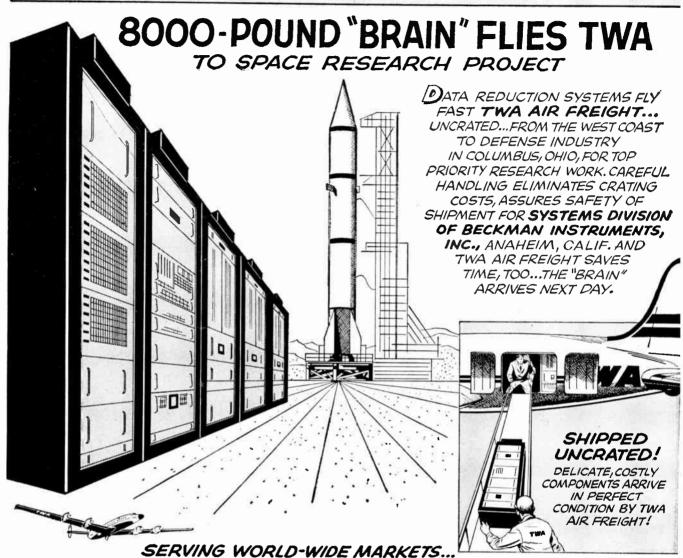
# Electronic Warfare



Only umpires see the "big picture" as opposing forces move to engage each other on Navy's new \$7-million electronic warfare simulator. (See story p 30)

# ALONG THE WAY ... OF THE





# SHIP TWA AIR FREIGHT!

### NEW SUPER SKY MERCHANT SERVES EUROPE

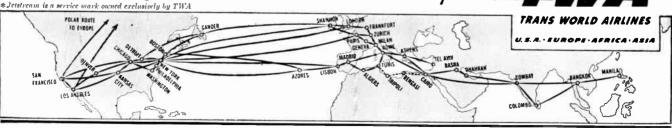
SASTEST AND ONLY DIRECT, ALL-CARGO FLIGHTS BETWEEN NEW YORK AND ROME... SERVING SHANNON, PARIS, GENEVA AND MILAN THIS GREAT NEW TWA SUPER-H CONSTELLATION IS THE MOST SPACIOUS, LONGEST RANGE ALL-CARGO AIRCRAFT IN THE SKY!

SOR FAST, ON-SCHEDULE DELIVERY OF YOUR SHIPMENTS THROUGHOUT THE U.S. AND OVERSEAS, BOOK THEM ON TWA JETSTREAM\*AND SUPER CONSTELLATION FLIGHTS!

CALL YOUR NEAREST TWA OFFICE OR WRITE: TWA AIR FREIGHT, 380 MADISON AVENUE, NEW YORK 17, N.Y.

All TWA Flights carry Air Mail, Air Freight and -IN THE UNITED STATES - Air Express





# Sees Boom in Diffused Silicon Transistors

DIFFUSED SILICON transistors will account for 70 percent of all transistors manufactured by 1963. That's the prediction given recently at the 1958 Electron Devices Meeting of the IRE by J. J. Ebers of Bell Telephone Labs. Ebers estimated that the remaining output would be mostly alloyed germanium units and some of diffused germanium. He predicted that by 1968 diffused germanium would exceed alloyed germanium units. Ebers said 75 percent of all semiconductor diodes by 1963 also would be diffused silicon units. He declared a "plateau" had been reached in transistor technology, with emphasis now on refinements in the manufacturing process rather than in the introduction of new transistor types.

JAPANESE RADIOS made a big dent in the U.S. market for portables in the first half of 1958, rising to 30.40 percent of the market from 16.43 percent for all of 1957. Figures just obtained from the Electronic Industries Association disclose that the market percentage for Japanese sets was 19.51 in the first quarter, 39.70 in the second quarter. Second quarter breakdown shows: Japanese sets accounted for 39.82 percent of the market for transistor radios and 39.37 percent of the market for non-transistorized sets.

• Japanese Trade Ministry figures indicate that more radios were exported to the U. S. in the first half of this year than in all of 1957. Last

year the U. S. imported 102,240 transistorized units and 539,760 units with tubes, a 642,000 total. In the first half of this year 475,417 transistorized and 194,583 non-transistorized sets were imported for a 670,000 total.

PRODUCTION OF U.S. PORTABLE RADIOS amounted to 3,265,328 last year, including 1,610,916 transistorized and 1,654,412 non-transistorized sets, according to EIA. Total for the first half of '58 is 1,533,946, of which 1,076,413 are transistorized and 457,533 non-transistorized portables.

• EIA reports that the U. S. market for transistorized radios in the first half of 1958 amounted to 1,551,830 units; total 1957 market was 1,713,156 units. Market for non-transistorized portables totaled 652,116 in the first six months; year's total in '57 was 2,194,172.

TRAVELING WAVE TUBES may account for \$7 million worth of production orders for the electronics industry in 1959. That's the estimate Hans Jenny, Manager, Microwave Engineering, RCA Electron Tube Division, gave the IRE 1958 Electron Devices Meeting. This year, he said, twt's "were placed on a full production basis for the first time" and were accepted as "a reliable-systems component." In recent years, laboratory facilities have been turning out twt's for countermeasures and other military uses.

# **TECHNICAL DIGEST**

- Antomatic bandwidth control for f-m tropospheric scatter receiver gives up to 10 db improvement in reliability or corresponding increase in channel capacity, reduction in power needs or reduction in antenna size. Circuit used by Collins derives d-c voltage from r-f carrier signal to change bias of cathode follower amplifiers, thereby varying the Q of several resonant circuits in i-f amplifiers so as to reduce bandwidth when received signal approaches threshold level.
- Effect of freezing and thawing cycles or heat shock on clay products can be determined non-destructively by vibrating sample at its resonance frequency and
- measuring dynamic modulus of elasticity. Lengthwise vibration is induced by transducer fed by variable audio generator. Transducer at other end of sample feeds maximum signal to scope at resonance, from which the modulus can easily be determined. Technique is used in France.
- Ion-microscope developed in Germany shows promise in studying interactions of ions and matter. Object is supported on silver-coated carbon film that serves as cathode of electrostatic objective lens. After passing through specimen, ion beam is absorbed in silver film, causing emission of electrons that are used to form image of object. Resolving power is still in-
- ferior to that of best electron microscopes, though theoretically it should be better because wavelength of ion beam is much shorter.
- Frequency-sidestepping reduces binary signaling errors in radio circuits affected by multipath propagation. In Rixon Electronics technique, both receiver and transmitter are synchronously shifted to new carrier frequency after reception of signal over shortest path, so inherent selectivity of receiver blocks undesired signals arriving over longer paths. Number of frequency shifts needed before returning to original frequency is determined by time difference between longest and shortest paths and by signaling clement duration.



Plastic balloon houses antenna of new radar system that detects target altitude without mechanical motion

# Electronic Scan Ups Radar Range

GREATER RANGE is claimed for an electronic-scanning radar recently revealed by Hughes Aircraft. It is ealled the Frescanar. Scanning in the vertical direction is accomplished by varying frequency of the applied electromagnetic energy.

The radar is still rotated in azimuth mechanically, but a spokesman for Hughes says the principle now applied to altitude search can be applied to azimuth search. Reports are that the firm will complete development in this direction by next year.

Improved range performance is said to result from concentrating energy in a pencil-shaped beam. Many ground radars transmit fanshaped beams from one antenna to get azimuth data.

Information on range of the new system is being withheld, although Hughes reports "from 20 to 50 percent" greater range.


A separate installation is often used with conventional systems for getting altitude information. These systems require more equipment and operators. Further reduction in system size and weight of the Frescanar is achieved by using transistors.

An Army contract has been awarded to Hughes for construction of three of the new radars. They will go in the Army's missile monitor system, which is the field counterpart of the missile master system designed to control the Nike-Ajax, Nike-Hercules batteries protecting U. S. cities.

In operation, the radar detects targets in range, bearing and altitude. The information is fed electronically to the radar processing center. This unit converts visual target data into digital form, sends it to a weapons monitoring center, battalion operations centers and weapons battery terminal equipment—all part of the missile monitor system.

The group commander at weapons monitoring center has complete information on aircraft in his area. He can select and assign targets to appropriate missile batteries. The battalion commander operating the battalion operations center feeds information to the weapons complex to coordinate and distribute fire power.

# Moon Probe Carries Electronics Package

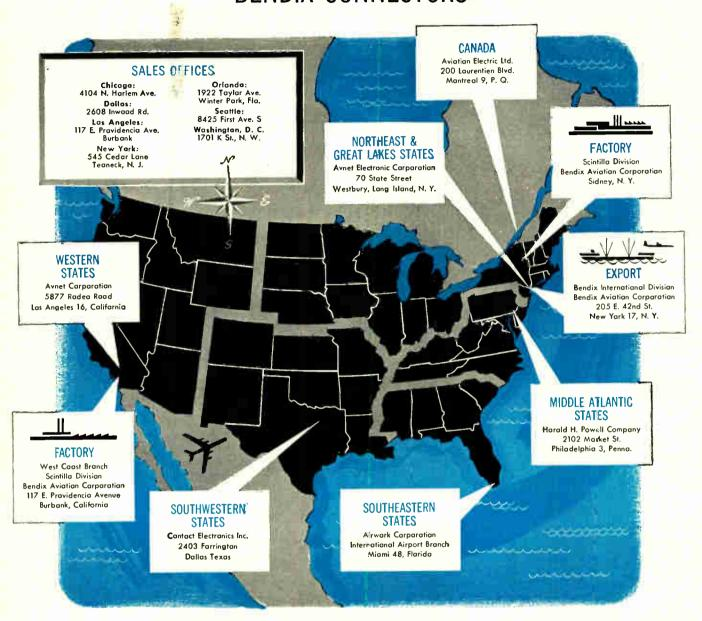


Lunar probe combines three rockets to get 83.8-1b terminal package in vicinity of moon. Electronic instruments include magnetometers, micrometeorite impingement transducers, temperature sensors, photoelectric camera

# **MEETINGS AHEAD**

- Nov. 17-20: Magnetism and Magnetic Materials, AEE, APS, IRE, ONR, Sheraton Hotel, Philadelphia.
- Nov. 17-20: Weather Radar Conf., Univ. of Miami, Miami Beach, Fla.
- Nov. 17-21: Space Flight Engineering Conf. and Exposition, American Rocket Society, Statler-Hilton Hotel, New York City.
- Nov. 19-20: Northeast Electronics Research and Eng. Meeting, NE-REM, IRE, Mechanics Hall, Boston.
- Nov. 19-21: Electrical Techniques in Medicine and Biology, AIEE, ISA, PGME of IRE, Nicollet Ilotel, Minneapolis.
- Dec. 2-4: Reliable Electrical Connecnections, EIA, Statler-Hilton Hotel, Dallas.
- Dec. 3-5: Global Communications, AIEE, PGCS of IRE, Colonial Inn-Desert Ranch, St. Petersburg, Fla.
- Dec. 3-5: Eastern Joint Computer Conf., AIEE, ACM, IRE, Bellevue-Stratford Hotel, Philadelphia,
- Dec. 4-5: Vehicular Communications, Annual Meeting, PGVC of IRE, Hotel Sherman, Chicago.
- Dec. 9-11: Mid-America Electronics Convention, MAECON, Municipal Auditorium, Kansas City, Mo.
- Jan. 12-14: Reliability and Quality Control, 5th Nat. Symp., PGRQC of IRE, ASQC, EIA, Bellevue-Stratford Hotel, Phila.
- Jan. 21-23: Southwest Electronic Exhibit, Arizona State Fairgrounds, Phoenix, Ariz.
- Jan. 29-30: Long-Distance Transmission by Waveguides, Institution of Electrical Engineers, London, England.
- Feb. 12-13: Transistor & Solid-State Circuit Conf., AIEE, PGCT of IRE, Univ. of Penn., Phila.
- Mar. 3-5: Western Joint Computer Conf., AIEE, ACM, IRE, Fairmont Hotel, San Francisco.
- Mar. 23-26: Institute of Radio Engineers, IRE National Convention, Coliseum & Waldorf-Astoria Hotel, New York City.
- Mar. 31-Apr. 2: Millimeter Waves Symposium, Polytechnic Inst. of Brooklyn, USAF, ONR, IRE, U.S.A. Signal Research, Engineering Societies Bldg., N.Y.C.

# NEW DISTRIBUTION NETWORK MAKES IMMEDIATELY AVAILABLE ALL THE IMPORTANT ADVANTAGES OF BENDIX CONNECTORS



Large inventories of Bendix Electrical Connectors are now strategically located to assure you rapid delivery, regardless of your requirements or your location.

Each distribution center is factory-approved and inspected, and is stocked with connectors and components in an exceptionally wide range of types and sizes. Assembly and quality control facilities are maintained in complete accordance with factory standards and recommendations. Their staffs are

adequate to assure not only immediate service but also reliable, efficient shipment of your order.

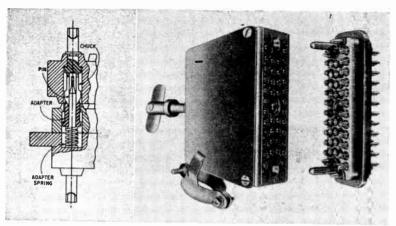
This expanded distribution system, combined with our greatly enlarged factory production facilities, makes available to all users the important advancements in engineering and design for which Bendix Electrical Connectors are favorably known.

We suggest you check the map now for the source nearest you.

Scintilla Division

SIDNEY, N.Y.





Jacks designed like collet chucks provide 40-pin connector with . . .

# **Easy-Matching Contact**

Damage from brute force insertion is avoided when chucks are screwed onto multicontact pins

UNUSUAL DESIGN for multipin connectors will be discussed at the Third EIA Conference on Reliable Electrical Connections in Dallas, December 2-4. The connector uses the collet chuck principle to obtain high contact pressure with low engaging and disengaging forces.

A typical 30-circuit connector, of the plug and jack type, will probably require 50 to 60 pounds of force for engagement or disengagement. When these forces are applied manually, they can cause breakage or misalignment of the connector or associated apparatus.

Connector breakage is reported to run as high as 50 percent during system development testing, according to D. G. Blattner and R. H. Ricker, of Bell Telephone Laboratories. A further trouble source is disengaging connectors by pulling on the wires,

The connector developed at Bell Labs is intended to correct these problems. Mathematical analysis of the design indicates that 2.5 million connector insertions could be made without failure, in a 40-pin connector. This is equivalent to 500 insertion-withdrawal cycles in system using 5,000 connections.

In actual tests, 200,000 chuck to pin continuity tests were made without failure. The connectors also passed the performance requirements of MIL-C-5015.

As shown in the diagram, four-jawed chucks are tightened onto the pins by springs. The springs are linked to a wing nut which serves all the chuck-pin pairs in the connector. Contact pressure between chucks and pins is about 4,000 psi. Tightening torque is about nine pounds and loosening torque is about 6.5 pounds.

One of the Air Force engineers scheduled to speak at the conference, Galen B. Eley, of Wright Air Development Center, will comment on methods of joining wires to contacts of multicontact connectors.

Eley says the Air Force prefers mechanical pressure connections, such as crimping, to solder. New specs require this type of contact. Where welded connections are made, he suggests pressure forming a terminal barrel over the joint to avoid a high-resistance contact.

A long-standing problem, he says, is the exclusion of moisture from connectors subjected to aititude breathing in aircraft. WADC favors a test in which electrical tests are conducted while the connector is immersed in water and air pressure is cycled. R-type connectors have passed this test.

# Barium Titanate Measures Heat

Barium TITANATE ceramic, generally used in piczoelectric transducers, is also pyroelectric and could readily be used to detect and measure heat radiation,

That is the conclusion reached by a group of Lockheed Missile System Division researchers.

These men also point out that since barium titanate piezoelectric transducers are used over wide temperature ranges, users should familiarize themselves with effects of heat on transducer performance.

The researchers found the pyroelectric effect primary. The polarization change is independent of the effects of thermal strain on the material. That barium titanate is pyroelectric has been known, but no prior reports on the character of the pyroelectricity were found.

The polycrystalline ceramic, it is reported, is not only sensitive to heat, but also has a fast response time. The effective rate of change of temperature follows the formula: net absorbed power divided by the value of specific heat times density times electrode area times sample thickness.

Light pulses on the disk produce pyroelectric pulses. Tests showed that barium titanate is not photovoltaic. The pulses produced are the result of radiation heating.

# Printed Circuits Getting Smaller

THERE WILL BE continually increasing use of printed wiring in military and consumer electronics, home appliances, vehicles and toys. These were market expectations generally voiced at the Institute of Printed Circuits' symposium, "An Analysis of the Next Five Years for Printed Circuitry", in Chicago last month.

Speakers seemed less satisfied with basic materials. There were calls for improvements in dimensional stability and less brittleness to solve production problems, as well as for more consistent electrical properties and lower cost.

While discussing present tech-

niques, some speakers ventured predictions on the future shape of printed circuits:

• Thomas Schlaback, of Bell Labs, saw circuits getting smaller and smaller until active circuit elements are grown in a single crystal.

• Edward Lorenz, IBM, feels miniature equipment will turn to lines and spacing as fine as 0.002 to 0.010 inch, with widths of 0.010 to 0.018 inch coming in on a production basis in five years.

• J. J. Staller, of American Bosch Arma, pointed out that component miniaturization is making circuit line and pad dimensions the limiting factor in efficient use of board area. The result will be smaller line widths, closer tolerances, twosided circuitry and a limitation on standardized layouts.

Among the potential design trends reviewed by Staller were: welding of components into sticks, construction of circuits and components on ceramic or glass wafers, and the vacuum deposition of circuits as molecular coatings.

James Shickel, of GE, foresees a "gold mine" for printed wiring in home appliances once that industry is convinced printed wiring can carry the loads required: 20 amps continually and 50 amps during surges of about 15 seconds. In five years, Shickel said, there will be adhesives and economical base materials which will take the temperatures required to fry eggs.

# New Plastic in Pilot Production

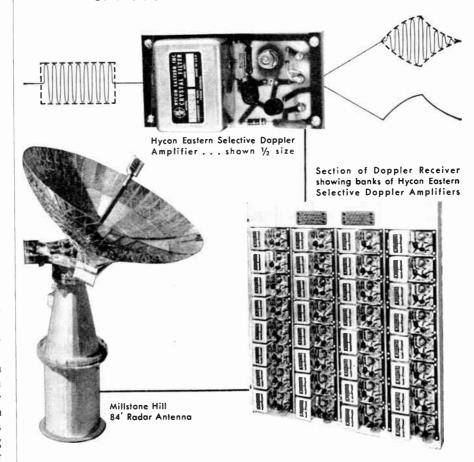
New THERMOPLASTIC, polycarbonate resin, is in commercial production with startup of a semi-works plant at GE's Chemical and Metallurgical division. Presently made as a molding compound for components such as terminal blocks, connector housings and coil forms, Lexan can also be dissolved for solution coating and cementing.

Impact strength is 12-16 ft. lbs./in.; tensile strength, 9.000-10,500 psi; flexural strength, 11,000-13,000 psi; continuous heat resistance, 250-275 F and dielectric constant, 3.17. It is transparent, colorable and glossy.

# FIRST 1,040 Mile

# Pulse Doppler Radar uses

# HYCON EASTERN CRYSTAL FILTERS



The problems in long range radar for today's ballistic missile defense systems require solutions that are unique yet reliable. Meeting these criteria is the Lincoln Laboratory's "Millstone Hill System". Working closely with Lincoln Laboratory on the transient response problems, Hycon Eastern provided "comb set" crystal filters and associated circuitry forming complete networks termed Selective Doppler Amplifiers.

Hycon Eastern offers a unique customer service by assuming total responsibility for exact pulse output. All crystal filters are tested and aligned under simulated operating conditions, using a pulsed input. Transistor amplification, active impedance transformation, and detector circuitry are provided for complete compatibility with the total system. These integrated units are delivered ready for immediate use.

Hycon Eastern is presently supplying crystal filter banks for airborne intercept, bomber defense, shipborne and land based detection and tracking systems. Write for Crystal Filter Bulletin.



# HYCON EASTERN, INC.

75 Cambridge Parkway

Dept. A

Cambridge 42, Mass.

# Navy Unveils War Simulator

# Multimillion-dollar complex of computers and communications helps train future commanders

NAVY LAST WEEK lifted the wraps from its Naval Electronic Warfare Simulator (NEWS), pet dream of naval planners since 1945, and in development for the last three years. The NEWS, a \$7-million complex of communications, controls and computers, is designed to make possible two-sided war games under extremely realistic tactical conditions.

The system fills a wing of big, old Sims Hall at the Naval War College, Newport, R.I. It was designed by the Navy Electronics Laboratory at Point Loma, Calif., and built by that lab and a handful of West Coast contractors.

NEWS can bring together two opposing sides of 24 "forces" each. Forces can be anything from a single aircraft or destroyer to a carrier task force. These forces engage each other in real time (or even twice or four times real time), strike at each other as directed by student commanders, and sustain damage which is computed electronically.

Even the essentially random nature of damage has been taken into consideration. Both the probability of hit and the extent of damage are determined by generated noise. In computing a hit, a gate is opened which may or may not pass a noise pulse; in resolving the extent of damage, noise pulses passing through an opened gate are counted.

Other component subsystems of the NEWS are parameter storage, built by Librascope, which stores factors in the strike equation for any of Navy's 20 weapon types against any possible target; control-

function computer built by Berkeley, which produces the voltages, proportional to hit probability and extent of damage, which in turn govern the hit and damage resolvers; and acquisition switch matrix, built by Packard-Bell, which connects the correct force and weapon to its selected target.

Control-function computer and hit and damage resolvers are time-shared. Necessary parameters switched out of the storage unit by the acquisition matrix are fed to a rotating switch which samples every one of the 192 possibilities once a second.

The 48 forces are governed from 20 command centers. The command centers closely resemble actual shipboard flag plots, control from one to four forces. Each force can be armed with four weapons or weapon groups that constitute its striking power. Commanders get radar or sonar data and identifying information about targets in accordance with preset realistic conditions.

Position of each force at any moment during play is computed by one of 48 navigation computers, built by DuMont Airplane & Marine Instrument. These computers are preset in advance of the game so that a commander cannot maneuver his force except within its actual limitations.

When a commander acquires a specific target, his position and target position, plus the characteristics of the weapon with which he chooses to strike, become inputs to the control-function computer. This gates the two resolvers, which produce hit data and reduce the effectiveness of the target.

Umpires watch whole play in a darkened amphitheatre next to master control room. Action is optically projected on a wall-size screen by 48 lamps slaved to the nav computers (see photo p 23).

# MILITARY ELECTRONICS

• Bomare intercept missile testing facilities will be moved from Cape Canaveral, Fla., to the Air Proving Ground Center missile site on Santa Rosa Island near Fort Walton, Fla. The move is expected to be completed by late 1959. The site will also be used for training missile crews. Communications and radar tracking equipment for Bomare is sold directly to Hq., Air Materiel Command, Rome AF Depot, Griffiss AFB, Rome, N. Y. Electronic ground equipment for USAF missile sites bought by Rome amounts to approximately

\$100 million a year. With more missiles becoming operational, this annual spending figure is rising.

• Electronic components market for resistors, switches, capacitors, tubes, transformers, etc., at Dayton AF Depot, Gentile AF Station, Dayton, Ohio, amounts to about \$100 million a year. Components are used as replacements for operational aircraft and missiles. Funding comes from Air Force operation and maintenance funds rather than obligational authority for new equipment.

# CONTRACTS AWARDED

Northrop is awarded a \$20-million contract with AMC for the Snark missile, spare parts, technical data, handbooks and bill of materials.

North American receives a \$9,099,-998 contract with AMC for research in supersonic environment for Phase I development program for the B-70 bomber.

Teletype Corp. receives a \$2,170,-744 contract with CAA for ultrahigh speed Teletype equipment in-

cluding selectors, transmitters, tape perforators, switching boards and associated equipment.

Boeing gets a \$1,250,000 contract with AMC for KC-135A, type MB-26 flight simulators, spare parts, special tools, installation service data.

United ElectroDynamics is awarded a S1-million production contract with AMC for transistorized telemetry systems to be used on Atlas, Titan and Thor.

Emerson Radio & Phonograph gets four contracts with AMC: \$8 million for production of a flight load recorder set which employs a new concept in magnetic recording and provides information on stress loads experienced by airborne vehicles during flight; \$300,000 for airborne radar control sets, AN/ APW-20, for use on the Martin Mace missiles, TM-76A and TM-76B; \$2 million for recording set, data playback, auxiliary test set, engineering and technical data; and \$1 million for an advanced radar beacon.

RCA gets contracts with AMC amounting to \$3 million for development and production refinement of a computer diode, a power rectifier, a general-purpose transistor and a power transistor. Environmental temperature requirements are: operation at 400 C; case must withstand 600 C. Gallium arsenide and indium phosphide will be used.


Philco will build eight high resolution airborne systems for Army Signal Supply Agency under a \$2.5-million contract. Compact enough to be used in most operational aircraft, the radar uses a new signal processing technique known as "REDAP."

Raytheon receives a \$497,933 contract with Army Boston Ordnance District for repair parts for the ground-to-air Hawk missile. This procurement will include an estimated 40 percent of subcontracting of electronic components, such as resistors, capacitors, inductances and common hardware.



KEARFOTT COMPANY, INC., LITTLE FALLS, N. J.

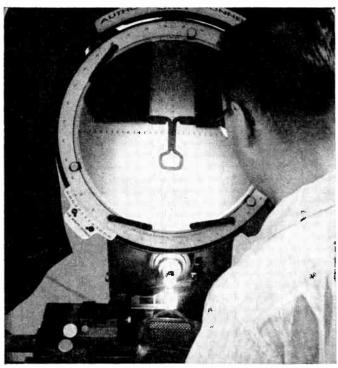
A Subsidiary of General Precision Equipment Corporation
Soles and Engineering Offices 1378 Main Ave Clifton, N. J.
Midwest Office, 23 W Calendar Ave La Gronge III South Central Office 6211 Dental Drive, Dollas, Texas
West Coast Office 253 N Vinedo Avenue, Posadena. Calif



"Jones & Lamson Comparators help us make difficult inspection jobs easy. Delicate, intricately-shaped parts are inspected speedily and accurately. Our savings in time and money are substantial."



checking the critical dimensions of an armature commutator



new "T" rail is one of many parts held to very close tolerances

Many manufacturers of mass-produced precision parts and components face these demanding inspection requirements: — Speed, to keep pace with production; Extreme accuracy, for tolerances as close as .0001"; Flexibility, because of variety of parts, and different types of inspections and measurements needed; Reliability, for sure quality control; Ease of operation and maintenance, for steady day-in, day-out performance.

THE LIONEL CORPORATION is but one of many, many firms that have found Jones & Lamson Optical Comparators fill all these requirements.

J&L Optical Comparators are available in a range of 13 different models, both bench and pedestal types. Write today for our new Comparator Catalog LO5700.

"World's oldest and largest builder of precision optical comparators'



JONES & LAMSON MACHINE COMPANY, Dept. 710, 539 Clinton Street, Springfield, Vermont

**MODEL PC-14** 

# NEW PRODUCTS

# Wattmeter locking contact

Assembly Products, Inc., Chesterland, Ohio. Direct monitoring and control of electrical power by a single instrument is now possible with a new locking contact wattmeter. With the locking feature, high and/or low limits of wattage may be preset, with control action



being initiated when a limit is reached. Limits are set by pointers that may be turned easily anywhere on the dial. Control action may be any of a number of forms. In presently available models of the wattmeter, capacity of the field coil ranges from one to 20 amperes a-c. The instruments are calibrated so that with a given amperage limit, watts may be read and controlled on the dial when nominal voltage is 110, 220 or 440 a-c. Circle 50 on Reader Service Card.

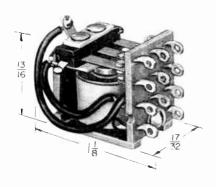
# Tiny Chopper transistorized

Solid State Electronics Co., 8158 Orion Ave., Van Nuys, Calif. Model 60 transistorized nonmechanical chopper features extremely small size (4 in. diameter by 4 in. long), and is solidly encapsulated

to withstand shocks of 2,000 g for 11 millisec, vibrations of 30 g up to 2,000 eps and acceleration of 5,000 g. It may be used either as a modulator or a demodulator, and being an inertialess device it can be driven from d-c to hundreds of kc, symmetrically, nonsymmetrically or randomly. The switching cir-



cuitry provides stability and freedom from drift over a wide temperature range, -40 C to +80 C. Circle 51 on Reader Service Card,



# Subminiature Relay armature type

POTTER & BRUMFIELD, INC., Princeton, Ind., has announced a subminature, lightweight, armature type relay for commercial and industrial control applications. The KM relay occupies about 0.5 cu in., weighs \$ oz and operates on as little as 750 mw. It provides switching

arrangements up to 3 pdt; it switches up to 2 amperes at 115 v 60 cps, resistive loads and provides over a million operations at rated load. A d-c operated relay, it can be furnished for voltages up to 48 v. Some present applications include automatic traffic control systems and automatic weather stations. Circle 52 on Reader Service Card.

# Power Amplifier timing signal type

NEMS-CLARKE Co., 919 Jesup Blair Drive, Silver Spring, Md. Type TSA-100 timing signal amplifier is designed for distribution service in data transmission systems. It is a fully transistorized, wide band-




width power amplifier aving frequency response from d-c to 50 kc

at full output of 5 w, peak. At reduced power output the response extends from d-c to 180 kc. The unit accepts either balanced or unbalanced inputs and amplifies these signals to deliver 5 w into a 150-ohm balanced load. Amplifier has a voltage gain of 82. Circle 53 on Reader Service Card.

# Counter four display units

AEROTRONIC ASSOCIATES, INC., Concord, N. 11. Model 1301 counter is designed for use by the engineer who is primarily concerned with measurements in the

audio range from 1 eps to 25 kc. The basic unit includes four multivibrator type digital display units and their associated input and gating amplifiers. Options available include an internal 1 second gate generator (60 cycle line frequency time base), and/or an






"The speed and efficiency of the Dynasert method has enabled us to become competitive in this field which is indicated by our current \$500,000 contract from the U. S. Air Force.

"Our Dynasert machines are currently inserting ½- and 1-watt resistors into printed circuit boards used in Clear Text Monitors. One operator can average 1,000 insertions per hour.

"Our old method produced four boards per man-hour while the Dynasert method produces 20 boards per man hour. The savings in efficiency have more than paid for our machine investment in less than 6 months. Our floor space required was cut 90% for the inserting operations."


If you are inserting components by hand, the same type of production savings can be yours. Call us as soon as you are ready to cut your component inserting costs.



# **United**


SHOE MACHINERY CORPORATION 140 FEDERAL STREET, BOSTON, MASSACHUSETTS

internal millisecond time mark generator for measuring pulse widths. Printed circuits are used throughout. Basic counter is priced at \$225. Circle 54 on Reader Service Card.



# Tiny Connectors side mounted


DeJur-Amsco Corp., 45-01 Northern Blvd., Long Island City 1, N. Y. The new series G miniature rectangular connectors are designed for space-saving side mounting. The reverse pin and socket construction is adaptable to various pin arrangements that accommodate different circuit requirements. Overall width varies from less than  $\frac{1}{2}$  in. to approximately  $\frac{7}{8}$  in., and a thickness of only & in. to slightly over 4 in. Side mounting feature also permits stacking of several units for a more compact assembly. Circle 55 on Reader Service Card.



# Resistors axial-lead type

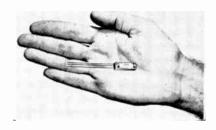
Sprague Electric Co., 407 Marshall St., North Adams, Mass. An improved all-welded construction, which removes the danger of open resistance elements from cold soldered joints or of melted internal solder connections when resistors are subjected to excessive overload, is a feature of these axial-lead Koolohm resistors. The use of ceramic-

insulated wire permits higher resistance values in a given size than in conventional resistors. Complete performance characteristics are given in engineering bulletin 7300, available on letterhead request.



# UHF Amplifiers low noise

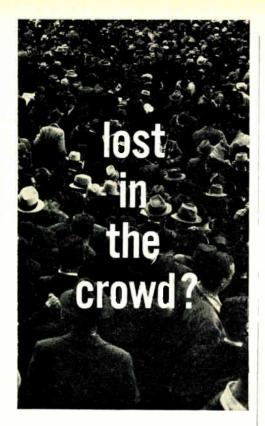
EWEN KNIGHT CORP., Needham Heights 94, Mass. The two-stage grounded-grid amplifiers of the EK/LNA series feature low noise figure, excellent r-f shielding and simplified tube replacement. The Western Electric type 6280 coplanar triode is used in a special socket which offers mechanical rigidity, efficient cooling, and onestep disassembly for tube removal. The amplifiers are available with either cavity-type or line-type interstage and output coupling. Amplifiers are also supplied with i-f conversion to 30 or 60 mc. Circle 56 on Reader Service Card.



# Trimmer Pot superminiature

Dale Products, Inc., Box 136, Columbus, Neb., announces a new superminiature wire wound trimmer potentiometer, designated the 750, rated at 2 w up to 70 C ambient. Featuring rugged construction and completely scaled case, it is able to meet the most stringent environ-





...not at



# in Southern California!

We have important career positions open NOW at all levels in our small engineering groups. At Bendix-Pacific we encourage and promote the full use of your talents—you can realize your potential in tomorrow's technology.

If you are qualified in one of these fields

MISSILE GUIDANCE

TELEMETERING

AIRBORNE RADAR
MISSILE HYDRAULICS

& MARINE HYDRAULICS

SONAR

### & ANTI-SUBMARINE WARFARE

Please write W. C. Walker your qualifications or fill in the coupon and mail it today.

1160- Sherm	an Way, N	Aviation Corp. o. Hellywood, Calif.
am interes  Electrica		eck one) anical Engineering
l am a gradu		
	-	_degree.
I am not a	graduate	engineer but have
		years experience
Name		
Address		
City		
Zone		

mental conditions. It has an 18 turn trimming screw. Clutch arrangement prevents breakage due to over-excursion. Shaft torque is 5 in./oz maximum. Eleven standard resistance values provide a selection from 100 ohms to 30 K ohms. Standard tolerance is  $\pm$  5 percent. Resolution is 0.1 to 1 percent depending on resistance value. Circle 57 on Reader Service Card.



# Oscilloscope very compact


THE JAMES MILLEN MFG. Co., INC., Malden, Mass. Model 90923 is a 3½ in. high rack panel type general purpose oscilloscope utilizing the type 3XP-3 in. by 1½ in. rectangular face tube. New scope has a 2-cps to 30-ke linear sweep. Trace is very sharp and bright due to 2,000 v accelerating potential. Balanced deflection amplifiers: vertical-7 cps to 125 kc ± 2 db, 0.12 v rms per cm; horizontal-2 cps to 125 kc ± 2 db, 0.14 v rms per cm. Circle 58 on Reader Service Card.



# Rheostat miniaturized

OHMITE MFG. Co., 3698 Howard St., Skokie, Ill. Model E rheostat is a unit smaller than many 1- or 2-w, film or composition potentiometers, yet capable of 12½ w dissipation at 40 C. This ceramic and metal unit is only § in. in diameter, and extends 1½ in. behind

the mounting panel. Capable of operation in high ambient temperatures (with proper derating), the unit lends itself to military and aircraft applications. Circle 59 on Reader Service Card.



# Logic Breadboard magnetic core

Di-An Controls, Inc., 40 Lcon St., Boston, Mass. A new magnetic core logic breadboard consists of up to 23 magnetic core logical elements (C'l'L-50 or CTL-100) ples drivers on a p-c panel suitable for mounting in a standard 19-in, rack. Dimensions are 19 in. wide, 10½ in. high and 13 in. deep. All logical connections are brought out to plug-in terminals for patch-cord connection. Any desired logical connection can be set up quickly and easily for experimental evaluation of a proposed logical system or for training in magnetic core logic. Patch-cords are supplied with the breadboard. Circle 60 on Reader Service Card.



# Voltage References two-watt package

Transitron Electronic Corp., Wakefield, Mass. Silicon voltage

references with low temperature coefficients are available in the axial lead two-watt package. Ideal for limited-space regulator circuits, these units have temperature coefficients as low as 0.001 percent per deg C. They provide a stable reference voltage over the operating range from -55 C to +100 C. Each reference consists of hermetically scaled glass diodes and may be operated in any position without voltage variation. Circle 61 on Reader Service Card.



## Pulse Modulator high power

Manson Laboratories, Inc., 207 Greenwich Ave., Stamford, Conn. Model 270 is an 18 megawatt line-type pulser designed to prove out and test high powered magnetrons. The equipment delivers a peak pulse voltage of 100 kv into a 550-olim load. Peak pulse current is 180 amperes. Pulse widths of 2, 4 and 6 μsec are available at a maximum duty cycle of 0.001. Circle 62 on Reader Service Card.



### Angular Divider indexes synchros

THETA INSTRUMENT CORP., 48 Pine St., East Paterson, N. J. An improved angular divider for indexing synchros and gimbal-mounted



## New Working Aids from McGraw-Hill

#### VACUUM-TUBE AND SEMICONDUCTOR ELECTRONICS

Provides a full, practical understanding of basic vacuum-tube and semiconductor electronics. Covers the internal physical behavior and the external circuit characteristics of vacuum, gaseous, and semiconductor devices. Important circuits are treated in detail, and are analyzed on a physical basis. Includes material on rectifiers, photodevices, untuned voltage amplifiers, audiopower amplifiers, feedback amplifiers, and sinusoidal oscillators. By Jacob Millman, Prof. of Electrical Engineering, Columbia University. 644 pp., illus., \$10.00.

#### **ELECTRONIC CIRCUITS**

Develops basic concepts common to large classes of tube and transitor circuits. General techniques for developing piecewise-linear and incremental linear equivalent circuits, or network models, are presented in considerable detail. Modern circuit theory, augmented by certain new concepts related directly to the electronic devices, is then used to develop a systematic theory for electronic circuits. By E. J. Angelo, Jr., Prof. of Electrical Engineering, Polytechnic Institute of Brooklyn, 450 pp., illus. \$9.00.

## INTRODUCTION TO ELECTROMAGNETIC ENGINEERING

This helpful book develops field concepts as an extension of circuit theory. It obtains Maxwell's equations in the early chapters, and specializes them to the static case. Particular attention is given to static field theory, with the equivalence principle applied to related problems. Introduces time-varying field theory and completely defines and interprets field vectors. By Roger F. Harrington, Dept. of Electrical Engineering, Syracuse 17. 312 pp., 187 illus., \$8,00.

#### INTRODUCTION TO NONLINEAR ANALYSIS

This book provides the engineer and the scientist with essential information on many of the basic techniques for finding solutions for nonlinear differential equations having a single independent variable. Includes much information on physical systems of many types and of real practical interest—the systems which in modern practice increasingly require the use of nonlinear equations in their mathematical description. By Watter J. Cunningham, Prof. of Electrical Engineering, Vale U. 349 pp., 175 charts, diagrams, and tables, \$9.50.

#### ANALOG SIMULATION Solution of Field Problems


Gives a comprehensive survey of analog techniques and systems for solving field problems, together with a concise presentation of the mathematical tools necessary for their optinum utilization. A wide variety of applications are classified according to the partial differential equations governing the systems. Important data is summarized in 22 convenient tables. By Walter J. Karplus, Asst. Prof., Dept. of Engineering, U. of California, L. A., Pres., Engineering Analysis, Inc. 434 pp., Illus., \$10.00.

#### MATHEMATICS OF PHYSICS AND MODERN ENGINEERING

Supplies you with the required mathematical techniques and principles for keeping up with present-day technology. Covering the full range of modern applied mathematics, it takes up infinite series, vector field theory, partial differential equations, probability, numerical analysis, and other essential topics. Scores of examples and diagrams help you insure a sound working knowledge of this vital mathematical equipment. By 1. S. Sokolnikoff, Prof. of Math., and R. M. Redheffer, Assoc. Prof. of Math., both of U. of Califronia, L. A. 810 pp., 214 illus., \$9.50.


## THE PREDICTION OF BALLISTIC MISSILE TRAJECTORIES FROM RADAR OBSERVATION

Develops methods, based on the statistical theory of parameter estimation, that can be used to determine the trajectories of ballistic missiles. Prime consideration is given to maximum likelihood parameter estimates. An extensive analysis of the random errors associated with predictions based on the maximum likelihood method is also given. Several chapters cover changes in the prediction methods necessary to account for the earth's rotation and oblateness. By Irwin I. Shapiro, Lincoln Laboratory, M.I.T. 433 pp., illus., \$7.00.



#### MAIL COUPON FOR 10-DAY FREE EXAMINATION


_		
ĺ	McGraw-Hill Book Co., Dept. L-11-14, 327 W, 41s	t St., N.Y.C. 36
 	Send me book(s) checked below for 10 days' will remit for book(s) I keep plus few cents book(s) postpaid. (We pay delivery costs if privilege.)	for delivery costs, and return unwanted
i	Millman- Vac. tube & Semicond. Elect., \$10,00	(PRINT) Name
i	☐ Cunningham—Intro, to Nonlin. Analysis, \$9.50	Name
i	☐ Angelo—Electronic Circuits, \$9.00	Address
i .	☐ Karplus—Analog Simulation, \$10,00	
i	THarrington-Intro. to Electromag. Engg., \$8.00	t'ity Zone State
į	□ Sokolnikoff & Redheffer—Mathematics of Physics and Modern Engineering, \$9.50	Company
l	☐ Shapiro- Prediction of Ballistic Missile Trajectories from Radar Observation, \$7.00	Position
Ĺ	For price and terms outside U. S., write McGraw-Hill	Int'l., N.Y.C. L-11-14



For more information write to




1000 N. Olive St., Anaheim, California CIRCLE 19 READERS SERVICE CARD 40 components features ease of operation and unusual accuracy. The component under test will be positioned with less than 20 seconds-of-arc error. This error represents the composite of positioning, coupling, and reading errors of the angular divider. Life tests indicate that service or recalibration is usually not required after one year's operation on a 2-shift, 6-day per week basis. Adapters for the various housing and shaft sizes are inexpensive and rapidly replaceable. Circle 63 on Reader Service Card.



## Modulator Units pulsed signal source

LEVINTHAL ELECTRONIC PRODUCTS, INC., 760 Stamford Industrial Park, Palo Alto, Calif. A series of three related modulator units provide a versatile group for driving a wide range of magnetrons, klystrons, or traveling-wave tubes. They are particularly useful in tube-development work or for incoming tube inspection by equipment manufacturers. Models 75M-1, 75M-2, and 75M-3 modulators offer peak pulse powers respectively of 0.6, 1.2, and 2 megawatts. Circle 64 on Reader Service Card.



## Vidicon for film broadcast

Machlett Laboratories Inc., Springdale, Conn. The ML-7291 vidicon provides operation at high



Strategically situated at the southeastern corner of the U. S. land-mass, Jacksonville's deep-water port is unsurpassed as an asset for commerce and industry. 1957 traffic—7,095,751 tons of cargo, an increase of 7.7% over 1956.

The Port, with its 34-foot channel, inter-linking rail, highway and air facilities, has created a great warehousing, distribution and commercial center. All Southeastern, Caribbean and Latin-American areas and major world ports are accessible from Jacksonville. The Intra-Coastal Waterway provides sheltered coastwise barge service. Terminal and shipyard facilities are ample and modern.

Excellent industrial sites with waterfront or rail and highway access; inexhaustible industrial water; ample native manpower available. Jacksonville is gracious, cultured, with good schools, museums, churches and delightful living.

Plan now to establish your plant, branch plant, warehouse or regional office in Jacksonville. Write for THE JACKSONVILLE STORY, including a special port folder. Or ask for a specialized and confidential survey of Jacksonville, built around your own needs.

#### IDEAL EVERY DAY FOR WORK AND PLAY

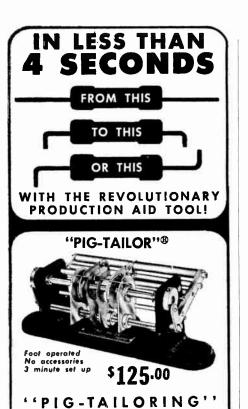
The City of Jacksonville, Florida Electric and Water Utilities

The Committee of One Hundred

Jacksonville Area Chamber of Commerce

604-E Hogan Street Phone: ELgin 3-6161
CIRCLE 20 READERS SERVICE CARD

November 14, 1958 - ELECTRONICS business issue



a revolutionary new mechanical process for higher production at lower costs. Fastest PREPARATION and ASSEMBLY of Resistors, Capacitors, Diodes and all other axial lead components for TERMINAL BOARDS, PRINTED CIRCUITS and MINIATURIZED ASSEMBLIES.

PIG-TAILORING eliminates: Diagonal cutters
Long nose pliers Derator judgment 90%
operator training time Broken components
Broken leads Short circuits from clippings 65% chassis handling Excessive lead tautness
Haphazard assembly methods.

PIG-TAILORING pravides: - Uniform component position - Uniform marking expasure - Miniaturization spacing control - "5" leads for terminals - "U" leads for printed circuits - Individual cut and bend lengths - Better time/rate analysis - Closer cost control - Invaluable labor saving - Immediate cast recovery.

Pays for itself in 2 weeks



Write for illustrated book to Dept 11EP



CIRCLE 21 READERS SERVICE CARD
ELECTRONICS business issue — November 14, 1958

light levels without deterioration of picture resolution. It will maintain resolution over a broad signal range without need for resetting of the beam level. Uniformity of picture focus provides optimum resolution over the entire raster. M1.7291 provides a super-clean photo layer free from spots or blemishes. Circle 65 on Reader Service Card.



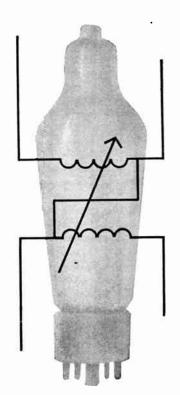
## Rotary Inverter high precision

VARO MFG. Co., INC., 2201 Walnut St., Garland, Texas. Operating from standard 28 v d-c input, the model 4617 rotary inverter delivers 750 va with voltage controlled to  $\pm$  0.2 percent and frequency to  $\pm$  0.01 percent. A bimetallic tuning fork controls the 400 cycle output to better than  $\pm$  0.01 percent over a temperature range of -55 C to 71 C. The voltage is controlled over the same temperature range to at least ± 0.2 percent of the 115 v bv a magnetic amplifier circuit. Circle 66 on Reader Service Card.

#### Variable Pulser versatile unit

TECHNITROL ENGINEERING Co., 1952 E. Allegheny Ave., Philadelphia 34, Pa. Model 1010 variable pulser is an instrument for converting any type signal source with a rate up to 5 me into standardized pulses of controlled amplitude and duration. Possible uses are for testing components and networks under pulse conditions, as a constant high frequency source or "clock" in experimental computer systems or in checking pulse circuits. Circle 67 on Reader Service Card.

## NO TUBE PROBLEM



# You get . . . Greater Reliability From G-E Inductrol\* Voltage Regulators

Because G-E Inductrol voltage regulators are induction devices, there are no tubes to replace or maintain. This highly accurate  $\pm 1\%$ , reliable and economical voltage-control equipment has many operating advantages. It has "set it and forget it" tubeless controls which are unaffected by power factor, frequency or load changes. These engineered extras, plus drift-free controls, make Inductrol regulators one of the world's most reliable voltage regulators.

For more information write Section 425-15, General Electric Co., Schenectady, N. Y.

\*Registered trademark of General Electric Company for Induction Voltage Regulators

Progress Is Our Most Important Product
GENERAL BEECTRIC

CIRCLE 22 READERS SERVICE CARD



#### Big magnesium and aluminum extrusions produced from Dow's 13,200 ton press

A whole new range of king-size dimensions is now available for design engineers. Dow's new 13,200 ton extrusion press at Madison, Illinois, is producing "special" sizes for quick delivery. These projects include work for aircraft and missiles, automotive, building, and highway construction.

Here's what the big press can do in the way of magnesium and aluminum extrusions to meet your special requirements.

Check this list:

- 1. LARGER EXTRUSIONS. Sizes up to a circumscribing circle of 30"
- 2. LONGER EXTRUSIONS. Up to 80 feet in length
- 3. THINNER SECTIONS. Down to 0.125"
- 4. STEPPED EXTRUSIONS. Solid or hollow
- 5. COMBINED HOLLOW EXTRUSION-FORGINGS

FOR DESCRIPTIVE LITERATURE on the big press, contact your nearest Dow sales office, or write 'The Dow Chemical Company, Midland, Michigan Dept. MA-1401RN-2.

YOU CAN DEPEND ON



#### Literature of the Week

#### **MATERIALS**

Hollow Glass Microspheres. Emerson & Cuming, Inc., 869 Washington St., Canton, Mass., announces an 8-page illustrated brochure entitled "Eccospheres". It describes a hollow glass microsphere product which is used as a dielectric material in molding compounds, radomes, heat barriers, foams, easting resins and ceramics. Circle 85 on Reader Service Card.

High - Temperature Material. Havnes Stellite Co., Division of Union Carbide Corp., 420 Lexington Ave., New York 17, N. Y. An 8-page booklet discusses a new material—Havnes silicon nitride—designed to operate up to and over 3,000 F in certain atmospheres. Circle 86 on Reader Service Card.

#### **COMPONENTS**

Stacked Tubes In Glass. Sylvania Electric Products Inc., 1740 Broadway, New York 19, N. Y. A recent issue of Engineering Data Service deals with the type 7244, a medium-mu double triode featuring stacked mount design and frame type and construction. Circle 87 on Reader Service Card.

Stereo Cartridge. CBS-Hytron, Parker St., Newburyport, Mass. Bulletin E-289 gives complete specifications, an outline drawing, a frequency response curve, and installation instructions for the Columbia constant displacement stereo cartridge, model SC-1. Circle 88 on Reader Service Card.

Tubular Capacitors. General Electric Co., Schencetady 5, N. Y. Bulletin GEC-1518 provides detailed information on the description, operation and application of Lectrofilm-B tubular capacitors. Circle 89 on Reader Service Card.

Pressurizing Windows. Bomac Laboratories, Inc., I Salem Road, Beverly, Mass. A 6-page folder covers a line of pressurizing windows. Included are specifications

on choke flange mounted types, soldered types, and special types. Circle 90 on Reader Service Card.

#### **EQUIPMENT**

Voltage Limiter. Electronic Measurements Co., Inc., Eatontown, N. J. Specification sheet 3066 covers the model 66 voltage limiter which is used to protect transistors and other voltage-sensitive devices from damage due to voltage transients. Circle 91 on Reader Service Card.

Delayed-Pulse Generator. Hewlett-Packard Co., 275 Page Mill Road, Palo Alto, Calif. Volume 9 No. 8 of the Journal contains an illustrated technical description of a precision delayed-pulse generator for measuring and generating short time intervals. Circle 92 on Reader Service Card.

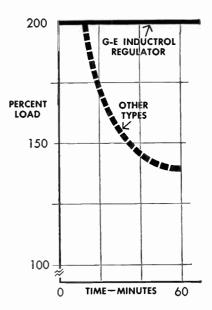
Transistor Servo Amplifier. Librascope Inc., 808 Western Ave., Glendale 1, Calif. A two-page brochure describes the model 501-1 miniaturized transistor servo amplifier which features \$\frac{1}{2}\$ output over a wide range of temperatures. Circle 93 on Reader Service Card.

Information Systems. Bailey Meter Co., 1050 Ivanhoe Rd., Cleveland 10, Ohio. Field measurements of process variables, made locally and/or remotely, are received and displayed in digital form by the Metrotype information systems, illustrated in new, 8-page bulletin E72-1. Circle 94 on Reader Service Card.

#### **FACILITIES**

Customized Electronic Equipment. Nuclear Electronics Corp., 2925 N. Broad St., Philadelphia 32, Pa. A recent brochure deals with the company's complete facilities for subcontract work. It contains the complete background of the people who will do the administrative and engineering tasks. Circle 95 on Reader Service Card.

## NO OVERLOAD PROBLEM



# You get . . . Greater Dependability From G-E Inductrol\* Voltage Regulators

The G-E Inductrol regulator will withstand up to 100% overload for one hour and still maintain its reliable long-life operating characteristics. This feature, coupled with high short circuit strength (up to 25 times normal current) means the G-E Inductrol regulator can be depended on for even the most demanding voltage regulating jobs.

For more information write to 425-14, General Electric Company, Schenectady, N. Y.

\*Registered trademark of General Electric Company for Induction Voltage Regulators

Progress Is Our Most Important Product
GENERAL BELECTRIC

CIRCLE 24 READERS SERVICE CARD

## Red China: A Line on Science

Chinese cite advances in electronics. They say party thinking, not USSR, brings progress

COMMUNIST CHINA'S masters are now talking up recent and future "forward leaps" in electronic technology and automation without crediting the Soviet Union.

There appears to have been a switch in the propaganda line lately from praising Soviet assistance to asserting, in a way suggesting that both nationalism and "face" are involved, that "politics must take command in technological and scientific work."

A Mandarin language broadcast recently claimed for the Chinese Communist party the credit for rapid technological strides in the last few years. It said the "Communist style of thinking" rather than a "sudden increase of knowledge and power of the scientists" has been responsible for recent advances.

Just announced by Peiping was the opening of new university of science and technology "to train Communist-minded research workers." The university is under the joint leadership of the Chinese Red academy of sciences and ministry of education. Peiping says the teaching staff includes top men of the academy's institutes of research.

The Chinese Reds say the university will accelerate training of new scientists so that, "within a short period, China will eatch up with the advanced nations" in the caliber of scientists. This suggests a stepped up national scientific rivalry with Russia based on Chinese Communist disciplines.

Supporting this thesis is the statement, coincident with the announcement of the opening of the new university, that the teachers and students built an electronic computer plant, an electronic instrument plant and three other factories before the university was opened.

At the same time Peiping reported that programcontrolled milling machines were among the new machine tools turned out in September for the first time.

More recently, in the atomic energy area, Peiping made these claims without citing Russian aid:

- Production of "many kinds of counter tubes" to determine the type and intensity of radiation and "counter telescopes for recording the intensity of cosmic rays."
- Production of a 50- and a 100-channel pulse height analyzer which "demonstrates," says Peiping, "that China has mastered the complicated technique of atomic electronics."
- Completion of Red China's first induction electron accelerator, a 5-mev unit, and other accelerators.
- Production of spectrometers for "determining radiation intensity," a millimicrosecond pulse oscilloscope, isotope separators and "other important instruments."
- Production of electron microscopes, the first ever produced in Red China. Program of this plant in Peiping comprises some other items which could not be manufactured in Red China until recently: x-ray apparatus (200 scheduled for this year) and ultrasonic devices. Regular production of transistor devices will reportedly follow soon.

#### DEVELOPMENTS ABROAD

• In Britain a new phosphor compound developed by Ferranti Ltd. permits radar screens to remember images for as long as 20 minutes. Showing of the stored image is controlled by a button; image can be erased or recalled any time during the 20-minute period. System uses phosphors whose luminescence is visible only when infrared light of different wavelengths strikes the radar screen. By beaming these infrared waves, a rapid series of images appears. Ferranti says that with its new phosphors, afterglow is under operator control and can be released at any desired intensity so

that no image remains when the next field is presented.

• Australia's Commonwealth Scientific and Industrial Research Organization reports development of a transistorized temperature controller that eliminates the failure of instrument components to control variables. Control unit's accuracy is said to be satisfactory as long as certain components do not change: in normal use these parts are said to remain stable almost indefinitely. Controller is already in use to maintain temperature levels in heaters and in other applications.

## EXPORTS and IMPORTS

Yugoslavia has just concluded two manufacturing license agreements with electronics firms in the West:

- Jugoimport, Yugoslavian import agency, reached an agreement with Marconi of Britain, which permits Yugoslav manufacture of an airborne automatic direction finder. Unit is the AD722, developed for the RAF. British firm will supply parts for assembling, and will give technical assistance to the Yugoslav plant.
  - Yugoslav Foreign Trade Asso-

ciation has reportedly reached an agreement with Philips under which five Yugoslav plants will assemble Philips tv sets from parts imported from Holland. Yugoslav report says first 1,700 sets will be assembled by the end of the year and that, after several years, Yugoslav plants will also make the parts.


In Tokyo the Soviet trade mission has signed a contract with Toyo Trading Co. for purchase of a \$30,-000 electron microscope made by the Japan Electronic Industry Research Institute. Toyo says contract is the fourth the Russians have signed for an electron microscope since it was taken off the embargo list in August, Negotiations are said to be underway for Soviet purchase of a new electron microscope with greater magnitude.

In Frankfurt/Main Consolidated Electrodynamics Corp., of Pasadena, Calif., recently formed a subsidiary to look after Consolidated interests in Western Europe and the U. K. Firm hopes to find profitable markets in Europe for its full range of electronic research and industrial instruments.


United Kingdom Treasury and Supply Delegation in the U.S. has awarded a contract to the Avion division of ACF Industries for an undisclosed number of radar beacons. Britain will use the beacons in missile test firings to extend the tracking range of ground radar.

Japanese firm Sanyo Electric Co. is making transistor radios for the Channel Master Corp. under a new agreement which puts the U.S. tv antenna manufacturer into the transistor radio field. Two 6-transistor models are offered initially.

In Britain Solartron Electronic Group will manufacture products of Cohu Electronics of San Diego, Calif., for sale in England and Europe. New license agreement launches international operations for the U.S. firm. Solartron will make Kin Tel amplifiers and digital voltmeters at first, and act as export sales agents for other Cohu products prior to their manufacture by the British firm,



## Curtiss-Wright ultra-sensitive DYNAMIC CAPACITOR ELECTROMETER



- ▶ 10—100 1000 mv scales
- 10-5 to 10-14 amps full scale
- Less than 1 mv drift per day
- Accuracy ± 2%
- Input resistance IO<sup>15</sup> ohms
- Short response time

MODEL 202
Price \$1,075
FOB Carlstadt, N.J.

The Curtiss-Wright Dynamic Capacitor Electrometer is both a highly sensitive millivoltmeter and a micro-microammeter. It can be used to read low potentials originating in high impedance sources, insulation resistance, grid currents, static charges, etc., and as a null detector. In physics and chemistry, it provides measurement of pH ion currents in mass spectrometry. Its low drift permits reliable detection of radioactivity for health physics and reactor control. For complete information, write: Electronic Equipment Sales Dept.

ELECTRONICS DIVISION
ELIPTICS - WRIGHT

CORPORATION . CARLSTADT, N. J.

## **Broadcast Stereo Increases**

## Two-channel transmission systems are being developed to expand national stereo interest

FALL DEVELOPMENTS indicate that a-m, f-m and tv broadcasters will bolster public enthusiasm for stereo.

Check this week by ELECTRONICS shows six f-m stations using experimental licenses for stereocasting. FCC says extensions will be granted if results are promising.

Over a dozen companies are making or planning to make f-m stereo adapters. Some will be on dealers' shelves within a few weeks, priced between \$50 and \$85 by current estimates.

Other manufacturers are waiting for industry standards to be set before considering production.

The Halstead and the Crosby systems have been spoken for by broadcasters in response to FCC request. Commission says the returns have "not yet been analyzed."

Under the Crosby system, broadcasters would use two channels of equal bandwith. Many f-m stations now use their subchannels for providing background music to stores and restaurants, or for some non-broadcast service to paying subscribers. Crosby system supporters say combined public interest in f-m and stereo will allow stations to be self-supporting without secondary income sources.

The Halstead system provides one wideband and two narrow-band information channels in the belief that f-m stations will need additional income for some time.

While f-m stereo standards are being pondered, broadcasters are exploring other means of providing stereo transmissions. Most radio listeners are familiar with a-m/f-m combinations. Broadcasts using radio and tv are also becoming increasingly frequent.

Still in the laboratory stage is a system for a-m/a-m stereo announced this week by RCA. Under this system each of the stereo channels is carried by one of the sidebands of the a-m carrier signal. In the receiver, the sidebands are separated and fed to two speakers. In present a-m receivers, there would be no separation of the sidebands so the transmission would be heard in the conventional fashion without the stereo effect. The laboratory model of the a-m/a-m stereophonic receiver can also pick up nonstereo broadcasts and play them through either or both speakers.

Spokesmen for RCA say that since the system operates in the regular a-m broadcast band it can be used for car radios, which to date have not seen much use of f-m receivers.

No timetable has been posted for commercial development of the a-m/a-m equipment, but RCA hints that "it won't be long" until activity moves out of the laboratory and into the market place.

#### **FCC ACTIONS**

- Changes rules of Domestic Public Land Mobile Service to permit a base station to be operated as a repeater station, provided the licensee is able to turn the base station on and off at will irrespective of subscriber traffic in the system.
- Issues details of meeting between Mexican and U.S. officials regarding uhf tv assignments for stations 200 miles on either side of the border. Information on the agreement is available from the Commission.
- Files request from American Medical Association to establish a Physicians' Radio Service using a block of 10 frequencies in the

150-me band and two frequencies in the +0-me band on an exclusive basis.

- Accepts application from Key Broadcasting, Marathon, Fla., for new broadcast station to operate on 1,300 ke at 500 w; daytime hours, directional antenna.
- Files application from Tiger Broadcasting, Baton Rouge, La., for new broadcast station to operate on 1,550 kc, 1 kw; daytime.
- Grants permit for a new class A f-m station to Yale Broadcasting, New Haven, Conn., to operate on 94.3 mc, 300 w crp. Station will have permission to close down during Yale University vacations.

## STATION MOVES and PLANS

**WQXR-FM**, New York, requests permission to increase power to 34.1 kw.

WHEW, Riviera Beach, Fla., files application for extension of completion date.

KJAN, Atlantic, Iowa, seeks permission to determine operating power by direct measurement of antenna power.

KUIN, Grants Pass, Orc., plans installation of new transmitter, nighttime directional antenna, and increase in power to 5 kw.

KGMO, Cape Girardeau, Mo., files for e-p to change frequency from

1,220 kc to 1,550 kc, increase power from 250 w to 10 kw, install directional antenna (daytime), install new transmitter.

WFMD-FM, Frederick, Md., requests extension of completion date.

WMTM, Moultrie, Ga., receives renewal of license.

WBNS, Columbus, Ohio, obtains e-p to maintain old licensed transmitters as auxiliary facilities at main transmitter site.

**WXFM**, Elmwood Park, Ill., is permitted to remain silent for 60 days pending reorganization of facilities.

WNAG, Grenada, Miss., transfers license from B. Imes Jr. to Grenada Broadcasting Co. Inc.

KSIR, Wichita, Kans., receives license for a-m station.

WKMH, Dearborn, Mich., plans increase in nighttime directional antenna system and increase in power.

WTLM-TV, Laurel, Miss., receives extension of completion date to April 20, 1959.

KID-TV, Idaho Falls, Idaho, obtains license covering changes: erp visual 100 kw, anral 50 kw, antenna height 1,600 ft.

WSJV, Elkhart, Ind., plans change from channel 52 to channel 28; erp: visual 204 kw, aural 102 kw; antenna height 690 ft.

**KUEN**, Wenatchee. Wash., receives license permitting change in frequency to 900 ke, decrease in power to 500 w.

KBUN, Bemidji, Minn., is granted e-p to change antenna-transmitter location, increase antenna height, make changes in ground system.

KFBC, Cheyenne, Wyo., plans installation of new type transmitter as an alternate main transmitter at present main transmitter site.

## DELTA Air Freight

costs <u>less</u> than you think!





Holds down inventories! Holds down costs of crating, insurance, capital tie-up. Protects against deterioration and market declines!



THRU THE SOUTH

MOST COMPLETE ALL-CARGO SERVICE TO AND THRU THE SOUTH

CIRCLE 27 READERS SERVICE CARD

new way to make products

better, more efficient...

# ACL PRECISION NYLON BALLS

Precision manufactured from DuPont Nylon Resin to close tolerance of ±.001 on diameters and .001 on sphericity, Ace Nylon Balls give design flexibility and production economy. Light in weight... tough at low temperatures...stable at high temperatures...resistant to corroding chemicals such as sulphuric acid, etc...almost abrasionproof... these mass-produced balls have hundreds of industrial applications. Come in 14 standard sizes from \%" to \%".

Complete facilities for fabrication of plastic parts for all industries. Estimates submitted promptly on receipt of blueprints or specifications.

Write for Bulletin N, samples, price list, TODAY.



EXTRUSION MOLDERS AND FABRICATORS



#### **ACE PLASTIC COMPANY**


91-33 Van Wyck Expwy., Jamaica 35, N. Y. JAmaica 3-5500



TEST EQUIPMENT ENGINEER John W. Lloyd tells why his work on the B-70 Weapon System at IBM Owego affords him the creative engineering career he always wanted.

## WHAT IT'S LIKE TO BE A CREATIVE ENGINEER AT IR





"Test equipment engineering," says John Lloyd, "is particularly stimulating when it's part of a project as new and important as the B-70, sometimes described as 'a huge flying computer.' Right now I'm coordinating the design of engineering support equipment for an advanced digital airborne computer, part of the B-70's bombing-navigational and missile guidance system. There's a minimum of routine. In order to design test equipment you must know — or learn — about the equipment to be tested; among these are radar, servo systems, digital and analog computers, inertial guidance. I see my professional growth assured as IBM continues to develop computers for airborne applications."

#### Challenging assignments now open

- Airborne digital & analog computers
- Inertial guidance & missile systems
- Information & network theory
- Magnetic engineering
- Maintainability engineering
- Optics
- Radar electronics & systems
- Servomechanism design & analysis
- Theoretical physics
- Transistor circuits
- Units & systems test equipment

There are other openings in related fields to broaden your skills and knowledge.

#### Qualifications:

B.S., M.S. or Ph.D. in Electrical or Mechanical Engineering, Physics, or Mathematics, and proven ability to assume a high degree of technical responsibility in your sphere of interest,

FOR DETAILS, just write, outlining background and interests, to:


Mr. P. E. Strohm, Dept. 554Y International Business Machines Corp. Owego, New York

IBM is a recognized leader in the rapidly expanding electronic computer field. Its products are used for both commercial and military applications. Continuous growth affords excellent advancement opportunities. The "small-group" approach assures recognition of individual merit. Company benefits set standards for industry, and salaries are commensurate with your abilities and experience.



**MILITARY PRODUCTS** 

Plants and laboratories: Endicott, Kingston, Owego, Poughkeepsie, Yorktown, N. Y.; Lexington, Ky.; Rochester, Minn.; San Jose, Calif.



#### Raytheon: New Flight Facility

Charles F. Adams, president of Raythcon Mfg. Co., recently broke ground at Hanscom Field in Bedtord, Mass., for the firm's \$1.7 million super-modern flight test facility.

Participating in the ceremony was Navy Capt. Willie M. Dickic, First Naval District Inspector General, who represented the Commandant. Pictured behind the pair is an artist's concept of the new structure.

Believed to be the first military flight facility of its kind in the U.S., the new structure will permit the company to reduce the

time now needed to run modification and electronic tests on missiles, aircraft equipment and associated units.

The new facility, a 70,000 sq ft structure, is scheduled for completion early next year. It will have about 36,000 sq ft of hangar space to house the dozen planes now used in the company's programs. The remainder of the facility will be devoted to shops and a laboratory. Plans also include adding 22,000 sq ft later, if needed.

Raythcon is prime contractor for the Navy's Sparrow III air-to-air guided missile system.

#### L.A. Firm Changes Name

COMPUTER EQUIPMENT CORP. is the new name of the company formerly known as Digitron, Inc., Los Angeles, Calif. The name change was effected in order to clarify the nature of the business in which the growing electronic firm is engaged, according to A. C. Bellanca (picture), president.

Actively engaged in the development of advanced hybrid electronic systems since its formation in 1957, the company recently announced the receipt of a contract from Holloman Air Development Center to develop an electronic function plotter.

In addition, the company is working on several electronic machines that subtract binary coded



## EE's with advanced experience in Oregon

Available EE's with a broad background in radar receiver design and development-including experience with pulse circuitry, timing circuits, and radar indicators—are available. Younger types of this select species are also being graduated regularly by the State's superior educational system. Oregon, with many ideal plant locations, is full of men with unusual technical accomplishments who want to live here, where well-trained labor and friendly management work together to take advantage of natural resources, research, recreation and room to grow. For the data on the potentialities Oregon offers the electronics industry, let us hear Your inquiry will be from you. kept confidential.

Julius R. Jensen, Director
OREGON Department of
Planning and Development
722 B State Office Building
Portland 1, Oregon
CApitol 6-2161

CIRCLE 29 READERS SERVICE CARD

#### now we're getting some place!

We're making solid gains in the fight against cancer, in the research laboratory, in the hospital and in the home. Ten years ago medical knowledge was able to save only 1 in 4 lives — today it's saving 1 in 3.

New surgical techniques, diagnostic methods, and an informed public are important reasons for these gains.

More and more people have learned that many cancers are curable if detected in time. And, sensibly, more and more people have formed the lifesaving habit of an annual health checkup. They know it's living insurance against cancer!

AMERICAN CANCER SOCIETY



## **WORK IN** PHOENIX WHERE IT'S ın to live



Advance your career—both in recognition and financial gain at Motorola in Phoenix.

Your family will share your opportunity when you settle down in sunny, dry, healthful Phoenix! Tourists spend millions of dollars every year just to visit Phoenix. The attractions of this fabulous vacationland can be yours to enjoy year-'round with Motorola!



If you are qualified for any of the positions below, write or wire today.

#### **ELECTRONIC ENGINEERS.** MECHANICAL ENGINEERS, PHYSICISTS

System Analysis, Design and Test Communications Navigation Missile Guidance Data Processing and Display

#### Circuit Design, Development and Packaging

Microwave Antenna R-F and I-F Pulse and Video Digital and Analog Transistor

**Technical and Specification Writing** Printed and Etched Circuitry

te:
Mr. Kel Rowan
Western Military Electronics Center
Motorola, Inc., Dept. A-11
8201 E. McDowell Road
Phoenix, Arizona

Engineering positions also available at Motorola, Inc. in Chicago, Illinois, and Riverside, California.

#### MOTOROLA, inc.



numbers used in digital computing systems, as well as various other projects in the field of electronic computers and instrumentation.



#### Name N. L. Harvey CBS-Hytron V-P

NORMAN L. HARVEY recently moved from manager of special tube operations for Sylvania in Williamsport, Pa., to vice-president -engineering for CBS-Hytron, Danvers, Mass.

Harvey joined Sylvania in 1941 as a research engineer. Successive promotions led to his appointment as head of the applied research branch in 1948. In 1950 he was made chief engineer of the radio and tv division. His most recent assignment in 1956 made him responsible for engineering, manufacture and sales of magnetrons, klystrons and planar triodes as well traveling-wave crossed-field, counter, t-r, atr and trigger tubes.



#### Ling Hires Reid

RECENTLY appointed assistant chief engineer of Ling Electronics, Inc.,

#### Research & Development

Move ahead with a young, rapidly expanding organization in Hicksville, LI, N.Y.

#### PROJECT ENGINEERS SENIOR ENGINEERS **ENGINEERS**

B.S. in E.E. or Physics

We need at once for lifetime careers—additional trained personnel, at all levels, experienced in circuitry and equipment design or applicable exp to work on UHF & VHF systems, wide band knowledge desirable; far challenging assignments on electronic cauntermeasure systems for military application and electronic instruments for civilian use.

Salaries commensurate with ability. Excellent benefits including Profit Sharing Retirement Trust Plan.



Call for interview J. V. Hicks OVerbrook 1-7100 or send resume in confidence to

#### INSTRUMENTS FOR INDUSTRY, INC.

101 New South Rd. Hicksville, Ll, N. Y.

#### SAMUEL K. MACDONALD, INC.

1531 SPRUCE STREET, PHILA. 2, PA. rritory: nnsylvania • New Jersey elaware • Maryland irginia • West Virginia istrict of Columbia

EMPLOYMENT

#### MANUFACTURERS' REPRESENTATIVE WANTED

for Florida area

Nationally known manufacturer of inductive components, such as chokes, coils, delay lines and transformers, desires coverage of electronic equipment manufacturers in Florida. Both stock and custom components included.

Send reply to:

RW-9232 Electronics Class. Adv. Div., P.O. Box 12, N.Y. 36, N.Y.

PROFESSIONAL SERVICES

#### YARDNEY LABORATORIES, Inc.

Research-Design-Development

Electro Chemical Generators of Energy

40-48 Leonard Street New York 13, N. Y.

WOrth 6-3198

SEARCHLIGHT

#### THERMO-ELECTRONICS

Successor to Thermo-Electricity
Change heat to electricity DIRECTLY—no acids, liquids, moving parts or sunlight! Build a THERMO-ELECTRONIC battery. Mail quarter today for information and sample thermoelectronic alloy. today for ir electronic alloy

15766-X Blackstone

HERMON E. COTTER

Culver City, Calif., is Ray L. Reid

In his new capacity, Reid will assume direction of a new research and development program on highly advanced vibration testing system components. He will also act as technical consultant to Ling subsidiaries engaged in numerous phases of high-power electronics.

For the past eight years Reid has been with North American Aviation, Downey, Calif., as a test engineer in the fields of electrical and vibration testing, electrical test equipment design and instrumentation for various types of testing systems.



#### Hanley Named To High Trolex Post

TROLEX Corp., McHenry, Ill., manufacturer of electronic rotary switches and electromechanical devices, has appointed Duncan C. Hanley as vice president and general sales manager.

Hanley was formerly with Grigsby-Allison Co. He joined G-A in 1946 as specifications engineer and for the past three years has been district sales manager. Prior to that he served in the electronics branch of the U.S. Navy and with Sperry Products Co.

#### **Plant Briefs**

RCA has acquired the production plant of the Applied Science Corp. of Princeton (ASCOP) for astroelectronic products. Plant is situ-

#### RADAR SYSTEMS ENGINEER

to \$13.500

Expanding Eastern division of AAAA firm in beautiful new suburban plant urgently needs EE capable of systems analysis, assisting in the preparation of technical proposals, oral presentations, customer contact and technical direction to design groups. This company is the fastest growing name firm among our more than 350 electronic client corporations.

For the man selected, recognition is swift and advancement is truly based on merit.

If you qualify, look into this position, in strict confidence and without obligation. Simply forward your name, address, home phone number, present title and the word "Radar".

I'll call you immediately at your home with all the details. But don't delay. Write today!

Client company pays all expenses.

EUGENE B. SHEA
Executive Vice-President



220 S. State St.

Chicago 4. Illinois



#### AERONAUTICAL ENGINEERS

FLIGHT EVALUATION ENGINEER, B.S. or Advanced Degree in Electrical Engineering. Five years' experience in planning, instrumentation, testing, data reduction of flight evaluation phases of complex electronic systems testing. To design special test equipment and instrumentation for flight testing, reduce flight test data, and prepare detailed evaluation and analysis reports together with engineering group.

AERONAUTICAL ENGINEER, M.S. in Aeronautical Engineering with math minor. Two years' experience in evaluation of airborne systems, both digital and analog; navigation techniques, including inertial navigation; and aerodynamics. Experience in data reduction and photogrammetry desirable. To analyze flight test data, do systems analysis, and solve problems in spherical trigonometry and photogrammetry.

#### ADVANTAGES OF IBM

A recognized leader in the electronic systems field...products used for both military and commercial work...advancement on merit...company-paid relocation expenses...liberal company benefits...salary commensurate with ability and experience.

WRITE, outlining qualifications and experience, to: Mr. P. E. Strohm,


Mr. P. E. Strohm, Dept. 554Y IBM Corp. Owego, N. Y.

IBM

MILITARY PRODUCTS

## Here's how you can

## MERCHANDISE YOUR ADVERTISING



Keep your sales, management and distribution people informed on your advertising. Circulate preprints, reprints, schedules and other material in these folders, and make your advertising dollars work over and over for you.

Write for illustrated folder and price list Promotion Dept. . . . Room 2700 McGraw-Hill Publishing Co., Inc. 330 West 42nd Street, New York 36, N. Y. ated between Princeton and Hightstown, N. J.

Premier Instrument Corp., waveguide manufacturers, recently moved from New York City to a 48,000 sq ft plant in Port Chester, N. Y.

Yonkers Laboratory Supply, now known as Tenso-Lab, Inc., has moved to Irvington-on-Hudson, N. Y. The new quarters represent an increase of over 100 percent in area.

Consolidated Controls Corp. has added a 12,000-sq ft expansion to its plant in Bethel, Conn. Company's products consist in the main of control systems for missiles, aircraft and nuclear power plants.

#### News of Reps

The line of precision microwave and electronic test equipment, radar system components and high-power modulators manufactured by FXR, Inc., Woodside, N. Y., are being sold in the upper New York State area by J. D. Ryerson Associates, Inc. of Syracuse, N. Y.

The William F. Hemminger Co., Miami, Fla., manufacturers' reps, announces the addition of Everett M. Gordon to its staff as sales engineer.

Northeastern Engineering, Inc., Manchester, N. 1L, appoints the following new reps to handle its line of frequency counters, military test equipment and missile components:

Bill Bartleson Co. of Minneapolis, Minn., covering Minnesota, No. Dakota, So. Dakota and northern Wisconsin; Col-Ins-Co. of Jacksonville, Fla., covering Florida, Georgia, So. Carolina, No. Carolina, Alabama, Mississippi and Tennessee.

Appointment of the Gordon V. Peck Co. as sales rep for the Southwest including Texas, Oklahoma, Arkansas and Louisiana, is announced by Sealectro Corp., Manaroneck, N. Y.

#### INDEX TO ADVERTISERS

Ace Plastic Co	47
*Barnstead Still & Sterilizer Co., Inc	8
Beattie-Caleman Inc	40
Pacific Div.	38
Scintilla Div	27 11
Total Total Industries Corp	• • •
Cadillac Associates Corp	51
*Christie Electric Corp	37
Cotter Hermon E	50
*Curtiss-Wright Corp	15
Delta Air Lines	47
	•••
*Epseo Inc	19
Food Machinery and Chemical Corp.	
3rd Co	ver
*General Electric Co	43
*Hewlett-Packard Company	4
*Hi-G, Inc,*Hyeon Eastern, Inc	45 29
rastern, the	- 20
*Instruments for Industry	50 51
Jacksonville Chamber of Commerce	40
Jones & Lamson Machine Co	33
*Kearfott Co., Inc	31
*Kennedy & Co., D. S	13
MacDonald Inc., Samuel K	50 39
*Merck & Co., Inc.	7
*Motorola Western, Military Electronics	
Center	50
*North Electric Co	3.5
Oregon Dept. of Planning and Development	19
*Pacific Automation Products, Inc	9
*Radio Corporation of Americaith Co *Raytheon Manufacturing Co2nd Co	
Tektronix, Inc	21
*Trans World Airlines	31
*Tung-Sol Electronic Inc	10
United Shoe Machinery Co	34
*Varflex Sales Co., Inc	11
*Yardney Laboratories, Inc.	50
•	
MANUFACTURERS	
REPRESENTATIVES	50
•	
CLASSIFIED ADVERTISING	
F. J. Eberle, Business Mgr.	
a . J. LOCHE, Dusiness Mot.	

EMPLOYMENT OPPORTUNITIES...48, 50

\*See advertisement in the 1958-1959 ELECTRONICS BUYERS' GUIDE for complete line of products or services.

# Get out your pencil and . . . Help yourself to electronics' READER SERVICE it's free-it's easy-it's for your convenience

Each Advertisement and New Product item is numbered.

For more information, simply . . .

- (1) Circle number on postpaid card below that corresponds to number at the bottom of Advertisement, or New Product item.
- (2) Print your name, title, address, and firm name carefully.
  It is impossible to process cards that are not readable.

#### \* FOR SPECIFIC ITEMS IN MILLTI-PRODUCT ADVERTISEMENT

Certain multi-product advertisements contain Reader Service numbers for each product.

For multi-product advertisements that are not keyed for Reader Service, indicate in box on postcard marked with asterisk (\*) and circle number(s) and specify product(s) on which you want more information.

Additional postage MUST be added to cards for all FOREIGN MAILINGS

بأربيته بخياه بالبناء كليك لينبث ينتهدا ليكتبه ينتب	
NOV	electronics • BUSINESS ISSUE • READER SERVICE CARD •  PLEASE PRINT CAREFULLY
14 · 58	(NAME)
CARD EXPIRES	(COMPANY)
JAN . 14TH	(ADDRESS)
CIRCLE THESE NI	JMBERS ONLY WHEN YOU ARE INTERESTED IN ALL ITEMS SHOWN OR DESCRIBED
1 2 3 4 5 33 34 35 36 37	6 7 8 9 10 11 12 13 14 15 16 17 18 19 20 21 22 23 24 25 26 27 28 29 30 31 32 38 39 40 41 42 43 44 45 46 47 48 49 50 51 52 53 54 55 56 57 58 59 60 61 62 63 64 Circle No. Products
	70 71 72 73 74 75 76 77 78 79 80 81 82 83 84 85 86 87 88 89 90 91 92 93 94 95 96
161 162 163 164 165 1	86 167 168 169 170 171 172 173 174 175 176 177 178 179 180 181 182 183 184 185 186 187 188 189 190 191 192
193 194 195 196 197 1	98 199 200 201 202 203 204 205 206 207 208 209 210 211 212 212 214 215 216 217 218 219 220 221 222 223 224
	INSIDE BACK COVER
NOV	electronics • BUSINESS ISSUE • READER SERVICE CARD •  PLEASE PRINT CAREFULLY
NOV 14·58	electronics • BUSINESS ISSUE • READER SERVICE CARD •
NOV 14 · 58 CARD EXPIRES	electronics • BUSINESS ISSUE • READER SERVICE CARD •  PLEASE PRINT CAREFULLY
NOV 14 · 58 CARD EXPIRES	electronics • BUSINESS ISSUE • READER SERVICE CARD •  PLEASE PRINT CAREFULLY  (POSITION)
NOV 14 · 58 CARD EXPIRES JAN · 14TH	electronics • BUSINESS ISSUE • READER SERVICE CARD •  PLEASE PRINT CAREFULLY  (NAME:
NOV 14 · 58 CARD EXPIRES JAN · 14TH	PLEASE PRINT CAREFULLY  (NAME: (POSITION)  (COMPANY)  (ADDRESS: UMBERS ONLY WHEN YOU ARE INTERESTED IN ALL ITEMS SHOWN OR DESCRIBED  8 7 8 9 10 11 12 13 14 15 14 17 18 19 20 21 22 23 24 25 26 27 28 29 30 31 32 (Circle No. Products M.)
NOV 14 · 58 CARD EXPIRES JAN · 14TH CIRCLE THESE NO 1 2 3 4 5 23 34 35 34 37	Circle No. Products - W.   Constant   Cons
NOV 14 · 58 CARD EXPIRES JAN · 14TH CIRCLE THESE NO 1 2 3 4 5 33 34 35 34 37 85 66 67 68 69	### COMPANY)  ### COMPANY)  ### COMPANY)  ### COMPANY  ##
CARD EXPIRES JAN • 14TH  CIRCLE THESE NO. 1 2 3 4 5 33 34 35 34 37 45 46 67 68 69 97 98 99 100 101 1	Circle No. Products - W.   Constant   Cons
CARD EXPIRES JAN • 14TH  CIRCLE THESE NO. 1 2 3 4 5 9 9 100 101 129 130 131 132 133 161 162 163 164 165	### CIPIT OF THE PRINT CAREFULLY  PLEASE PRINT CAREFULLY  (NAME:

#### **MEMO:**

#### NEW PRODUCTS RELEASES

TO: ALL MANUFACTURERS

FROM: electronics

electronics publishes all new product items of interest to makers and users of electronic and allied equipment.

The reverse side of this card provides a service to subscribers by facilitating the flow of additional information between manufacturers and our readers.

Take advantage of Reader Service—and the readership of <u>electronics</u>...keep the industry informed about your New Products and New Literature via their mention in the editorial pages of <u>electronics</u>.

#### BUSINESS REPLY MAIL NO POSTAGE STAMP NECESSARY IF MAILED IN THE UNITED STATES

6d Postage Will Be Paid By

#### **ELECTRONICS**

Reader Service Dept. 330 West 42nd Street New York 36, N. Y. FIRST CLASS
PERMIT NO. 64
(SEC. 34.9 P.L.&R.)
NEW YORK, N. Y.

#### BUSINESS REPLY MAIL

NO POSTAGE STAMP NECESSARY IF MAILED IN THE UNITED STATES

6¢ Postage Will Be Paid By

#### **ELECTRONICS**

Reader Service Dept. 330 West 42nd Street New York 36, N. Y. FIRST CLASS PERMIT NO. 64 (SEC. 34.9 P.L.&R.) NEW YORK, N. Y.



#### THE OUTSTANDING STABILITY OF

#### TO IMPROVE PRODUCT PERFORMANCE AND LOWER COSTS IN MOLDINGS AND LAMINATES



#### Thermal Stability

DAPON resin molded parts exhibit outstanding stability under extreme conditions of exposure to heat and humidity. Under such conditions they do not crack or change shape. For example, after several months exposure to boiling water, DAPON resin molded caps show no degradation of any kind. DAPON resin molded parts are serviceable at temperatures up to 400-450 F. Higher temperature modifications of DAPON resins are currently under development.



#### Dimensional Stability

DAPON resin exhibits almost no shrinkage dering cure and no shrinkage following cure. The lack of post-mold shrinkage makes possible formation of complex matching parts with close tolerances and small or large metallic inserts without cracking.



#### Chemical Stability

DAPON resin compounds are extremely resistant to acids, bases and organic solvents even at high temperatures, as well as to staining and color degradation.



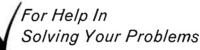
#### Electrical Stability

DAPON resin molded parts are noted for the retention of their excellent insulation resistance, dielectric strength, and are resistance even after exposure to high humidity and to elevated temperatures. DAPON resin's unusual chemical stability insures absence of breakdown and attendant corrosion of metallic electronic components under the most severe conditions of use, DAPON resin is unmatched by any other plastic in this regard.



#### Color Stability

DAPON resin can be compounded in pastel colors which exhibit greater color stability at elevated temperature than any other known colored plastics.



Write today for technical literature detailing properties, uses and methods of application for DAPON resin.



DAPON Resin is Food Machinery and Chemical Corporation's registered trade name for its brand of diallyl phthalate prepolymer. Names of compounders of DAPON resin molding powders are available on request.








Putting Ideas to Work

FOOD MACHINERY AND CHEMICAL CORPORATION

**Chemicals and Plastics Division** 

161 EAST 42ND STREET, NEW YORK 17, N. Y.



#### RCA-1B3-GT is designer-preferred...features heavy-duty filament...challenges filament burnout

Preferred Tube Type 1B3-GT is favored by design engineers for high-voltage rectifier service in TV sets. What makes it so good? How was RCA able to make it better?

A redesigned filament of larger wire with a larger coil diameter offers cooler operation. A smoother and lighter coating to assure uniform emission is applied to the filament by means of a special technique. The life of the filament is further safeguarded by a chemically treated anode support which assures a tight bond between it and the glass envelope and prevents leaks that would burn out the filament.

The glass envelope of the RCA-1B3-GT has benefited, too, from improved techniques. Hydrogen firing of the envelope enables it to withstand electron bombard-

ment and therefore reduces strain effects. In addition, contamination and resultant low emission are eliminated by supersonic washing of the anode and getter shield.

That's why the RCA-1B3-GT is a "champion" with high voltages. Your RCA Field Representative has the complete Preferred Tube Types story. See him soon. For technical data about the 1B3-GT and all of the Preferred Tube Types, write RCA Commercial Engineering, Section K-19-DE-2 Harrison, N. J.

If picture tubes are your interest, consider RCA here, too, for RCA picture tubes are engineered for long dependable performance. A word to your RCA Representative will bring you full information.



#### FIELD OFFICES:

#### EAST:

744 Broad Street Newark 2, N. J. HUmboldt 5-3900

#### MIDWEST:

Suite 1154 Merchandise Mart Plaza Chicago 54, III. WHitehall 4-2900

#### WEST:

6355 E. Washington Blvd. Los Angeles 22, Calif. RAymond 3-8361



RADIO CORPORATION OF AMERICA

**Electron Tube Division** 

Harrison, N. J.