Indiana Historical Radio Societi BULLETIN

Vol. 11

September, 1982

No. 3



ED WYNN

[&]quot;How can I make anti-freeze?"
"Hide her woolen pajamas."



OFFICERS

President * * * * * * * Frank Heathcote
1235 North 3rd St., Logansport, IN 46947

Vice President * * * * * * Robert Shuck 10512 Winston Ave., Indianapolis, IN 46256

Secretary * * * * * * * * Jim Fred Rl, Box 41, Culter, IN 46920

Treasurer * * * * * Marshall Howenstein 2741 North Salisbury, West Lafayette, IN 47906

Editor * * * * * * * * * Fred Prohl 7257 Murphy Dr., Indianapolis, IN 46256

Historian Ed Taylor 245 N Oakland Ave., Indianapolis, IN 46201

FOR SOCIETY INFORMATION WRITE TO:

Vice President - For legal matters of the I H R S.

Secretary - For general correspondence and membership applications.

Treasurer - For membership payments and address changes. (1982 I H R S membership dues remain \$6.00.)

Historian - For history of the I H R S and for donations of material for the Society Scrapbook.

Please use a Self Addressed Stamped Envelope when requesting information.

Reproduction of this Bulletin or its contents is prohibited unless authorized by the Indiana Historical Radio Society.

INDIANA HISTORICAL RADIO SOCIETY

FALL MEETING - SEPTEMBER 18, 1982

AT VALPO TECH IN VALPARASIO, INDIANA

The Indiana Historical Radio Society will hold its fall meeting at Valparasio Technical Institute and The Wilbur H. Cummings Museum of Electronics. The meeting site is located on Lincoln Way West, Indiana Road 130, eight (8) blocks West of the intersection of Indiana Road 49.

Meeting Schedule - Central Daylight Time:

9:30 AM COFFEE AND DOUGHNUTS for the early birds.

10:00 AM The Wilbur H. Cummings MUSEUM of ELECTRONICS will be open. The Museum has grown since the last I H R S visit. A new wing with an exhibition of two collections of early publications and the Alfred H. Hayes collection of radios and components was dedicated last March.

10:00 AM SWAP N SELL in the parking lot. (Inside incase of rain.) Display tables will be available to show your choice radio items.

11:00 AM PROGRAM - Restoring the Wood and the Electronics in Vintage Radios. Presented by Valpo Tech Engineering Technology graduates Mark Beutler and Bruce Smith. Mark and Bruce developed these skills as curators of the schools museum.


12:00 Noon COMPLIMENTARY BUFFET, courtesy of the Valpo Tech Alumni Association. IMPORTANT! So the Association knows how to plan for the luncheon, send a card saying you will attend to Art Hershmen, Valparasio Technical Institute, P.O. Box 490, Valparasio, Indiana 46383, or call (219)462-2191 by September 16, 1982.

1:00 PM Business Meeting and election of 1983 I H R S Officers.

2:00 PM Museum of Electronics will be open.

3:30 PM Have a pleasent trip home.





THE PANIC BROADCAST

PORTRAIT OF AN EVENT BY HOWARD KOCH

Where were you on Hallowe'en in 1938? Did you hear one of the most famous radio broascasts ever made? Did you know there was a book written about this radio play and it's aftermath?

..."Ladies and gentlemen: We interrupt this program for the following announcement... Strange beings have landed in the Jersey farmlands tonight and are the vanguard of an invading army from Mars... They are now in control of the middle section of New Jersey and have cut the state through it's center..."

On October 30, 1938, the planet earth was invaded by men from Mars... Here and there people suddenly dropped to their knees and began to moan and babble. Housewives wept, tore their hair and fell into swoons. Grown men wept, too, and dashed about in the streets. Telephone lines were clogged with calls. In a few hours more Red Cross and the National Guard would have had to be mobilized.

Howard Koch was there. In fact, he wrote the radio script that caused it all. Through research, interviews, and personal recollections, he recreates, in this book, the terror and excitement of that night when America-quite literally- lost it's wits.

Also included are thirty-three pages of contemporary photographs, cartoons, and newspaper articles depicting the event and it's aftermath, plus the complete, unabridged text itself as performed by Orson Wells and his Mercury Theatre - THE INVASION FROM MARS.

1970 LITTLE BROWN AND COMPANY BOSTON - TORONTO



ANNUAL FLECTION OF I H R S OFFICERS - 1983

The Nominating Committee for the 1983 I H R S Officers present the following candidates for office:

President Frank Heathcote
Vice President Jerry Heuber
Secretary Jim Fred

Secretary Jim Fred Treasurer Marshall Howenstein

Editor Fred Prohl Historian Ed Taylor

Additional nominations will be taken from the floor at the Valpo Tech meeting.

The Nominating Committee: Don Johnston, Ed Taylor and Eric von Grimmenstein

DESCRIPTIVE LIST OF ATWATER KENT RECEIVERS

| | Model No. | Tu | bes | | "Open" or Board Type Battery Sets |
|------|------------|----|-----|-------|---|
| 4052 | | 4 | | | Type "11" tuner, 1 stage fixed R.F., det. and 2 stage amp. unit, potentiometer control. |
| 4066 | • • | 5 | | | Type II (uner, 2 stages fixed R.F., det, and 2 stage amp unit notentiometer energy) |
| 4340 | 10 | 5 | | | and potentiometer. Gray-green condensers, 3 R.F. transformers, detector, 2 stage unit |
| 4445 | 9 | 4 | | | One stage tuned R.F. amp., 2 tuners and det. 2 stage unit, notentiometer control |
| 4333 | 5 | 5 | | | Type "II" tuner, 2 stages fixed R.F., det, and 2 audio-all tubes in one metal container |
| 4600 | 10 | 5 | | | I wo stages tuned R.P.—3 var, condensers, etc., same as No. 4340 but different wining |
| 4550 | 10A & 10B | 5 | | | (100 has 3 tap ant. switch.) Similar to 4340. Brown conds, with hattery colds associated |
| 4560 | 10A & 10B | 5 | | | (100 nas a tap ant. switch.) Same as 4550, but black variable condenses |
| 4620 | 12 | 6 | | | I wo stages K.F., det. and 3 stages audio—3 variable condensers, cable assached |
| 4700 | 10 | 5 | | | Similar to 4340 & 10B 4550-4560. No pot. One R.F. rheostat only for both P.E. tubes |
| 4910 | 12 | 6 | | | Similar to 4620, but with switch to control last audio stage, and no potentiometer. |
| | | | | | Cabinet Type Battery Sets |
| 4640 | 20 | 5 | | | Two stages tuned R.F., large cabinet, 3 dials, 3 pt. ant. tap switch, 2 rheostats. |
| 4880 | 19 | 4 | | | One stage tuned K.F., large cabinet, 2 dials, 3 pt. ant. tap switch, 2 rheostats |
| 4920 | 24 | 5 | | | Same as 4640, but in "deluxe" cabinet, with feet, |
| 7570 | 20 Compact | 5 | | | Small mahogany cabinet, 3 dials, tap switch, battery cable attached |
| 7780 | 21 | 5 | | | Same as No. 7570, but with sockets and rheostats for 3-volt dry cell tubes |
| 7960 | 20 Compact | 5 | | | Same as No. 7570, but with "UX" type sockets and other refinements. |
| 8000 | 80 | 6 | | | One tuning dial, small mahogany cabinet, two rheostats 2 stages P F |
| 8100 | 35 | 6 | | | Metal cabinet, tubes inserted from bottom—one dial, one rheostat ship-type name class |
| 8270 | 32 | 7 | | | Long cabinet, one dial, two rheostats-4 stages R.F. double R.F. transformers |
| 8930 | 33 | 6 | | | Small mahogany cabinet, one dial, ant. adj. knob, two rheostats, double R.F. transformers |
| 8500 | 50 | 7 | | | antenna adjusting knob, 2 rheostats. |
| 9840 | 48 | 6 | | | Similar to Model 30, but gold panel. |
| 9860 | 49 | 6 | | | Similar to Model 33, but gold panel. |
| | | | | | A.C. Sets-Using "A.C. Tubes" |
| 9390 | 36 | 6 | LDd | rect. | Model 86 set. |
| | 87 | • | 66 | 64 | Metal cabinet contains set and power unit, 3 stages R.F., 1 dial, 1 volume control knob, ship-type nameplate. |
| | 38 | 7 | ** | ** | Same as Model 37, but double R.F. transformers and 4 stages R.F. amp., 1 dial. |
| | 40 | 6 | 44 | * | Same as Model 37, metal cabinet, but black dial and volume knob and other minor differences; modernistic nameplate. |
| | 42 | * | | • | Same as Model 40, but with automatic voltage reg., ball feet, dial in 5 divisions. |
| | 44 | 7 | ** | - | Same as Model 42, but with double R.F. transformers, 4 stages R.F. amp. |
| 9930 | 52 | 6 | • | • | Console type—metal stand, speaker in base, antenna and ground leads supplied; set chassis same as Model 42. |
| | | | | | Direct Current (110-Volt) Sets |
| 9910 | 41 | 7 | | | Metal cabinet contains set and power unit, 3 stages R.F., detector, 2 stages A.F. (last stage "push-pull" type, 3 tubes, one mounted on right-hand side of power unit). Filaments in series. Chassis similar in appearance to Models 37, 40, 42 and 82. |


LOGANSPORT MEET

On June 19th IHRS held its summer meet at Riverside park in Logansport. The day began with cool and cloudy weather and the threat of rain; however by noon the sun came out and the weather cleared up in time for an enjoyable picnic dinner carried in by those who came. It was a family affair and over forty attended.

An auction was held in the afternoon which was arranged by Fresident, Frank Heathcote. A professional auctioneer, Steve Waldron, pictured in this bulletin, donated his services to the club and disposed of the rest of the old radios and equipment left over from the Auburn meet. Over \$800.00 was taken in, which amount added to the profit made at Auburn, cleared over \$1200 for the "ill advised" expendure invested by several club members. This money is to be used towards future expenditures at our annual meet in Auburn. This year's meet at Auburn found the club in the red. It is hoped that Mr. Waldron will do us the honor again sometime in the future. Many, many thanks to him for his contribution.

Marshall Howenstein





Part of the crowd and equipment auctioned off at the Logansport meet, June 19, 1982.



Steve Waldron, auctioneer at Logansport.

AUBURN - CORD - DUSENBERG MUSEUM AUBURN, INDIANA

Most of our members have enjoyed the I H R S Museum on the second floor of the Auburn-Cord-Dusenberg Museum since its beginnings in 1976. For those readers who have not visited OUR museum here is some information:

The I H R S Museum is a display titled "The Golden Age of Home Entertainment". It consists of crystal sets, battery sets, AC sets, crystal sets, battery telephones, and victrolas. Del Barrett of Fort Wayne has loaned most of the equipment and together the attractive display. Other members and friends have made loans and donations complete the display. The museum itself over sixty Classic and Historical consists of one of the most outstanding cars, making it museums in the midwest. It also has a small book and gift store and snack bar. It is open seven days a week. From May 1st to September 30th, it is open 9am to 9pm. From October 1st to April 30th, it is open 10am to 5pm. charge is \$3.50 per adult. The The admission I H R S Museum budget is met from cash contributions and auction earnings. Everyone is welcome!

Jerry Hueber

Coolidge Broadcast A First

President Calvin When Coolidge addressed a joint session of Congress on December 6, 1923, he created another first. His Presidential message was the first ever broadcast over that newfangled invention, the radio. The Communications Collection at Henry Ford Museum. Dearborn, Mich., includes four different models of the 1923 Radiola radio among the dozens of early radios and televisions on exhibit.

Another Bright Idea

New York City's first electric company was incorporated December 17. 1880, a century ago. Incorporated under the name. The Edison Electric Illuminating Company, it was to provide New York with incandescent lighting. The company had its beginnings a year earlier when Thomas Edison perfected his electric light in his Menlo Park, N.J. laboratory, now one of the many historic structures which make up Greenfield Village, Dearborn, Mich.

Deforest we renaissance

Readers with long memories will recall this set being pictured in the December 1977 A W A Old Timers Bulletin. It was made around December 1925, the last model the DeForest Radio Company made before going into receivership. It dosen't remotely resemble any other model they (or anyone else) made, and one can only guess at their motives — whether to pick up prestige for their line, or to bring in the needed cash to keep the company solvent — who knows? It sold for the fabulous sum of \$450.00.

The circuitry is two stages of capacity-neutralized TRF, detector, and two audio; a third stage can be switched in for extra power. This third stage has its own B and C connections, tagged +225 volts and -18 volts; these voltages are too high for the tubes listed in the sales literature: DV2, DV3, or DV5.* What tube was supposed to go there? The brochure consistantly refers to the W6 as a five tube set.


The cabinet is a magnificent piece of workmanship, obviously hand made. It is solid walnut, hand carved on all four sides. The speaker framework, which houses a 20" free edge cone, is cast plaster or paper mache', painted brown, gold and silver. To quote from the sales brochure: "What a beauty, and how different! Graceful, artistically designed, it harmonizes with practically any furniture period. There it stood in the middle of the room, unobtrusive yet exquisitely ornamental." Oh, yeah?

Performance is rather good, considering that it uses only a built in loop. It whistled like the birdies before neutralizing, but now tunes sharply, and is always ready to perform for visitors. In spite of heavy advertising, this model, and the smaller but similar W5, did not sell well — this one is serial number 3!

Alan S. Douglas


*The DV7 and DL series of high power audio tubes, in spite of thei: antique appearance, were not produced until 1926-1927.








Close up of the panel. The two large knobs control tuning caparitors, the 2nd and 3rd stages being ganged. A 2nd stage trimmer is coaxial with the right knob. Dial pointers are shown here at 50 and 52. The outer knobs operate filament rheostats.



Chassis view. The RF coils have a more than passing resemblance to Grebe Binocular coils, even to being wound with green Litz wire. These tubes, of course, are not deForest.



Interior of the base, showing the loop, rotated by a knob on the left side through bevel gears. The A and B eliminators are my additions.

SIXTY YEARS OF BROADCASTING

Furdue University's radio station WBAA is celebrating 60 years of continuous broadcasting this year.

Recognized as Indiana's first broadcasting station, WBAA was licensed to broadcast in 1922 and began operating on April 4th.

Owned and operated by Purdue University as a public service station it caters to the students as well as the general public.

WBAA broadcasts on 920 Khz with a daytime power of 5000 watts and 1000 watts after sundown. Its studios are located in the lower level of the Hall of Music and its towers are located about three miles south of the city of Lafayette.

Mr. David Bunte is manager of the station.

* * * * *

Recent donations to the I H R S Museum at Auburn are: 1929 Edison Console, Lo-Boy Radio Phono with dated plaque, a 1924 Slagle receiver (5 tube table model and a large oval speaker), and a UZ1325 Radiola horn. All items are now on display.

Hardin McCauley reports that he has placed his Radio Telegraph and related items on display in the old Court House in Crown Point, Indiana. The Court House is on the Square in the center of town and is open from 12:00 PM to 4:00PM Friday and Saturday through the summer and fall.

WIRELESS TELEGRAPHY

On Board A Japanese Warship.

(By T.M.)

The day proceding the departure of the Imperial Japanese Squadron from South Australian waters, a party of telegraphicts from the Adelaids office journeyed to the Anchorage with the avowed intention of "doing" the Flagship for all she was worth.

Immediately on gaining the deck of that vessel, one of their number interviewed the Commander, and after brief explanations the necessary instructions were issued for the party to be conducted below to the ship's "Sanctum Sanctorum" - Telegraph Office.

Our guide, Mr Y. Takahashi, who, by the way, had visited our Operating Room and worked our jiggers earlier in the week, was delighted by the return visit on our part, and proved very affable and unceasing in his efforts to please. We were conducted by him to a compact apartment or cabin about the bridge on the port side.

The room scemed full of electrical goar, but a correful inspection satisfied us that there were no superfluous parts; moreover, theright position on the tables for each paleo had been very carefully considered. One could not fail to notice that convenience for the operator had been aimed at here, and achieved.

A brief description of the latest Wiroloss Tolograph Instruments with the Modus Operandi will not be out of place in these columns.

On approaching the Flagship, we had noticed a content of parallel telegraph wires (about 20) reaching from the deck to the top of the mast. The wires were held apart by metallic rings, fixed at squal distances from each other, the whole affair resembling an enlongated bird-cage. This contrivance constitutes the Aerial "Collector" or "Distributor", and is, of course, very highly insulated from the ironwork of the chip. A separate insulated wire is attached to the end of the "Aerial," which, after passing through the dock, tendances in a flexible wire and massive brues plug hanging from the roof of the cubin.

Intense astonishment was evinced by the party when their attention was directed to the induction coil. Its great dimensions drew forth more than one "Colonial" expression, perhaps more forcible then elsgant! The lay mind usually authoriates the Term "induction coil"; with something akin to an ordinary medical coil measuring a few inches in length.

The coil under notice is minus the usual vibrator or "Circuit Interrupter," and by the uninitiated, might be mistaken for an oil-drum, highly polished. Its length, however, approximates three feet, and it contains many miles of insulated wire.

Hard by was the Relay, mounted and swung on gimbels in the manner of a ship's compaos. The base of it being heavily weighted, it does not follow the ship's motion but rotains an upright position. Some ordinary plugs and ewitches,

a massive sending key, and an ordinary Morse ink-writer, nearly completee the outfit; but the most important part of the receiving apparatus (the Coherer) was stowed away in a metal box and so protected from undesirable electric disturbances.

The Marconi Coherer coneists of a small glass tube, partially exhausted of air, each and being fitted with a silver plug. A tiny pinch of nickel and silver filings, with a mere trace of mercury, is placed in the space (about 1/16 of an inch) between these plugs. So I ng us the filings remain loosely together, they offer very great resistance to the passage of an electric current, but it is found that, under the influence of the trunsmitting mark, which may be many miles away - minute though the disturbance is - the Coherer feels it; the filings cling together or cohere, and their resistance inetantly falling to a few ohms, a bridge is made for the local battery current to pass, which local current actuates the Relay. The Relay, of course, brings into pluy a separate local battery and the ink-writer (or Recorder).

After each signal it is necessary to disturb the filings to terminate that signal and prepare them to receive the next. This is done automatically, a small hammer gently tapping the Coherer at the right moment.

To begin active operations, the massive brass plus (which as mentioned above connects with the "Aerial") was moved from "receive" to "sending" standard. The coming battery (charged accumulators) was now switched on, and the "Circuit-Interruptor" put in motion. This contrivance consists of a separate electro motor, of becatiful decign, and performs much the same duty as the wibs tor fixed on the end of an ordinary medical coil. By seems of an ingenious electric slide, the strength of cending current is increased at will, according to the distance of it is desired to communicate. During our visit on Ampere-Moter on the well indicated three unperce of current, this being sufficient to communicate for a distance of 12 miles. The slide, if utilised to the full extent, would throw 10 amperes through the "primary" of the induction coil, this being the necessary current required (with these instruments) to communicate 40 miles.


Our guide now depressed the key, which action immediately produced a powerful electric spark between two highly polished metal balls, placed in a corner of the office. This "spark-gap" is adjustable, the metal balls being set about two inches apart during our visit. Every tap of the key produced really a torrent of two-inch sparks of arc t energy, the duration of the oparks being long or chart, according to key movements. This is the mode of transmission. The act of moving the mussive brace plug a mement earlier placed one ball in direct connection with the "Aerial," the other ball being always earthed. Every apark gives rise to a psculiar electric oscillation in the Fiber which surrounds the molecules of all matter. These oscillations are called Hertz waves. They radiste in all directions. We are now sending energy away into space, through the side of the Flagship, through our own bodies, penetrating the walls and roofs of buildings on shore, but the waves manifest themselves only on the Coherer (or Coherers) in sympathy or previously tuned to receive them.

We expressed a desire to speak the "Matsunehima", and our guide promptly began calling"D". The signal must have been audible outside the room, owing to the violent "snap" of the spark. (The operator is practically manipulating young streaks of lightning.) After a few calls had been made, the "Interrupter" was turned off, and the delicate Coherer thrown in circuit with the "Aerial." The party waited with an expression of great expectancy, but no response came. Our guide remarked that as it was just dinner time on board that vessel, no doubt all hands were too busy to hear the call. Ho then tried the "Itsuk—unhims," which was anchored further out. Presently a bell tinkled and a quivering noise was heard (the tapper—back). Our guide started the tupe mechanism, and to the amazement and delight of the visitors, beautiful signals were received on the Morse ink—writer. They seemed to be coming in from nowhere.

The Japanese use precisely the same cods as we do, but we acknowledged ourselves beaten when trying to translate Japanese words. The signals were there perfect in every respect, but our minds were pre-occupied trying to realize the magnitude of Marconi's marvellous achievement, and we acknowledge ourselves beaten again; for it is undoubtedly the most wonderful discovery every made by the mind of man.

Submitted by Fin Stewart

Tips from the Radio Lab.



* * RADIOADS * *

FROM THE MAIL BAG: FOR SALE: Stewart-Warner Concert Grand Model 11-8R9. This set was purchased in 1941 and has AM/FM radio (old FM band), phonograph, public address, and home recording system. (Disc) Microphone works with radio, phonograph, or recorder. Magic antenna control. Contact Mrs. Albert D. Bailey, 5144 S. Atherton Dr., Indianapolis, IN 46219. Phone (317) 357-9536.

FOR SALE: Museum clearance of duplicate
British and European tubes 1923 to 1940.
Prices reasonable. Will trade some for
Arcturus blue 150 or V99.Also trade new
boxed G.E. TB1 for Moorhead spherical
type E. Fin Stewart, 673 Gt. Western Hwy,
Faulconbridge. N.S.W. 2776, Australia.

WANTED: EH Scott radios, literature (especially Scott News), and related Scott memorbilia. Jim Clark, 1006 Pendleton Dr., Lansing, MI 48917

WANTED: Chassis/junker AK165 cat; 8" speaker and field RCAT6-1; 6" speaker and field, dial escutcheon Crosley 148; home battery box and/or antennae Radiola 26; one smaller knob AK567cat; one orange celluloid knob FADA 1000; 6" speaker and field and/or dial Philco 37-84cat (or junkers); Cathedral radios. Marc Carlson, 587 11th Street, Brooklyn, NY 11215

WANTED for the I H R S Museum display at Auburn, Large Early Radio Advertising. Would like to have it donated or we can purchase items. Del Barrett, 1517 Pacific Drive, Fort Wayne, IN 46819



* * RADIOADS * *

- WANTED: A-K 165 Chassis; 6" speaker for Philco 37-84; 6" speaker for Crosley 148; 8" speaker for RCA T6-1; loop and battery box for Radiola 26; as is catacombs. Marc Carlson, 587 11th. St., Brooklyn, NY 11215
- WANTED: 1931 Philco model 90-B. Paul Martin, C/O Comm. Design Research, 60 "K" St. South Boston, MA 02127
 - WANTED: Radio Design magazines, Vol 1: #1, 2, 3, and 4, Vol 4:#1, Radio News October 1928. Pilot audio transformers. David T. McKenzie, 170 West 53rd Street, Hialeah, Florida 33012
- FOR SALE: Radiola 60, Radiola 18, both wit' 100A speakers, AK40, 44, 46, 55, with speakers. All above restored and playing. Price for radio and speaker is \$125.00. Also have Radiola 60, 17, and 30 (no top) not restored or checked, some tubes, \$42.00 plus shipping. Have other sets for sale. Send SASE for complete list number 82-1. David T. McKenzie, 170 West 53rd Street, Hialeah, Fla. 33012
- WANTED: A Riley Radio Power Unit, manufactured in Attica, IN in 1926. James Fred, Cutler, Indiana 46920.
- WANTED Buy or Trade: Paragon type RA tuner to go with a DA2 Amplifier. I have a small antique Stirling Cycle Engine (bore and stroke is 2"x1.25") for trade or misc. radio items. Peter Yanczer, 835 Bricken Place. Warson Woods. MO 63122



UNUSUAL SUBSTITUTION FOR Cla'S

If you run short of good OlA tubes and want to hear one of your old battery radios of the early 20's, here is an excellent substitution. Use the old a.c. amplifier workhorse -- the one and one half volt 226. This is the tube used in most of the 1927 - 29 a.c. sets such as the RCA 18 and the AK 40. The 4-prong UX base is exactly right, and some of the early 26's had side pins to use with the UV sockets.

If you are wondering about the low A voltage of the 26 tube, the beauty of this substitution is that the 26 operates fine off the 6-volt d.c. supply that is used for OlA tubes.

I discovered this substitution just by chance when I was checking out a Tuska 224 to see if it was operating OK. I grabbed several OlA's from my spare tubes box and tried them all until I found the one that worked best. When I took the "good playing OlA" out of the set to put away I happened to notice that it was stamped 226! My first thought was why didn't it burn out on the 6 volts it had been subjected to? Perhaps it was an OlA that was mislabeled? I finally decided to try several other 26's and found that they all worked.

The riddle is solved when both the voltage and the current are considered. The 26 operates on 1.5 volts at 1.05 amps while the OlA uses 5 volts at 0.25 amps. The resistance of the OlA is 14 times as much as the resistance of the 26. So, the rheostat easily drops the voltage sufficiently for correct operating conditions.

I would be a little concerned about operating several 26's in place of OlA's in parallel circuits because of the high current drain, but 2 or 3 in series should be OK.

Walt Sanders



* FREE *



* FREE *

wow !

Do you remember those special, glistening white, silk-screened IHRS decals you received in 1980? Headquarters has just acquired another shipment of these decals so in case you have traded cars, and yours got away, or if you just want a couple more they are available absolutely free.

This is the world famous, authentic logo of the IHRS. A distinctive emblem that can be mounted on the inside of your car windshield or windows. Make sure the glass surface is clean, peel off the paper backing, and these nifty decals will self-ad here. No need to use water to stick them on.

No one but IHRS members can proudly display this outstanding, classy momento.

To get your spectacular emblems see Ed Taylor or Marshall Howenstein at the next IHRS meeting or send a S.A.S.E. to: IHRS, 245 N. Oakland Ave. Indianapolis, IN 46201.

30/- EACH.



Filament, 3 Volts, .06 Amp.

Filament, 5 Volts, 25 Amp. Both Types Fit Standard American Socket.

MADE BY-

THE WHO INVENTED BROADCASTING. MAN

DE FOREST VALVES

TYPE D.V.2-Takes 5 Volts at 1 Amp. on Filament 30/- each Plate Voltages, Detector 18-22; Volts; Plate Voltages, Amplifier 60-150 Volts.

TYPE D.V. 3-Takes 3 Volts at .06 of an Amplion Filament 30/- each Plate Voltage, 16-221 Volts, Detector; Plate Voltage, 60-120 Volts, used as an Amplifier. Both Types Fit Standard American Socket.

WHOLESALE ONLY.

INTERNATIONAL RADIO CO. LTD.

200 CASTLEREAGH STREET, SYDNEY, N.S.W.

'Phone: MA 1387.

Also at

୵ନନ୍ନନ୍ନାଧିତ୍ର ଅଧିକର ଅଧିକର ଅଧିକର ଅଧିକର ଅଧିକର ନିନ୍ଦନ୍ଧନ୍ତ ନିନ୍ଦନ୍ଧନ୍ତ ଅଧିକର ଅଧିକର ଅଧିକର ଅଧିକର ଅଧିକର

91-93 COURTENAY PLACE, WELLINGTON, N.Z.