Popular Electronics®

WORLD'S LARGEST- SELLING ELECTRONICS MAGAZINE

JULY 1980/95¢

UNIQUE, NEW PROJECTS!

- * An Audio Time-Delay System
- * A Hand-Held Computer Terminal
 - * A Tone-Signaling Logic Probe

Lab Tests: Car Radio/Tape Models





MONITINCTON STANK 17146 37 COVINCTON ST E CHIECHI 07

280956 CIE 0037096 1415 AUG80

iss Looks At Magnavox's V Receiver With nology




ht and the Apple.

If you could talk to Thomas Edison, he'd tell you what it was like to turn the lights on in 1879. You could tell him about some bright ideas of the 20th century... particularly, a technological phenomenon that can handle everything from solar heat control to lighting your home via voice command. The Apple personal computer.

Expand your own inventiveness with the always-expandable Apple.

Take a look inside your local computer store. There's a range of Apple systems for you...whether you want expansion capabilities of four or eight accessory slots...or memory expandable to 64K bytes or 128K bytes. With this kind of flexibility, the possibilities for creating your own computer system are endless.

Want to add an A to D conversion board? Apple makes it happen. Want to plug into time sharing, news and elec-



With Apple, Edison could've written a program to determine why some filaments burned longer than others.

tronic mail services? Apple does it all. Because Apple is the most popular personal computer with the least complicated interface, over 100 companies supply peripherals for the Apple family...including an IEEE 488 bus for instant control.

Disk drives, a tool kit and creativity in color.

Apple was one of the first to use disk drives for increased performance and application versatility. Today, our 5 ¼ disk drive offers high density (143K bytes)

high speed and low cost. No wonder this drive is the most popular on the market.

But now Apple goes one better with the DOS Tool Kit. A series of utility programs, it gives you the freedom to easily design 280hx192v graphic displays in a palette of living color...depending on your choice of Apple system.

Edison was first with the movie camera and projector. Now, with Apple's DOS Tool Kit, you can be first to work wonders with colorful creative animation.

Imagine the broadest line of software programs ever.

Apple's broad line of peripherals is equalled only by the most extensive line of software you'll find in the personal computing world. Since more than 170 companies offer software for the Apple family, you can have one of the most impressive program libraries ever.

When you write your own programs, your Apple speaks creatively in BASIC,



Edison had the first movie camera... and Apple has the DOS Tool Kit that takes you into the colorful world of animation.

Pascal, FORTRAN, PILOT and 6502 assembly language. Use these languages to score a sonata. Apple will play back your musical masterpiece on its built-in speaker.

Edison listened to his voice on a revolutionary phonograph in the 1800s... now you can listen to the sounds of today with Apple's inventive family of personal computers.

Where to find even more illuminating Apple experiences.

There's always something new being invented at Apple to set your imagination soaring. And there's always an expert to tell you all about it in detail. Your Apple dealer. If you already own an Apple, there's a whole future ahead to

challenge man, mind and machine.

If you're considering a personal computer, stop by the computer store and compare. Apple's reliability, proven performance and recognized technological leadership will help you see the light. Don't let history pass you by. Visit your nearest Apple dealer, or call 800-538-9696. In California, 800-662-9238.





The easiest, least expensive way to generate spectacular multi-color graphics, sharp two-color alphanumerics: Your computer, a color tv set and the Percom Electric Crayon™.

Add the Electric Crayon™ to your system and your keyboard becomes a palette, the tv screen your medium.

You dab and stroke using onekey commands to create dazzling full-color drawings, eye-catching

charts and diagrams.

Or you run any of innumerable programs. Your own BASIC language programs that generate dynamic pyrotechnic images, laugh-provoking animations.

From a combined alphanumerics-semigraphics mode to a high resolution 256- by 192element full graphics mode, the microprocessor-controlled Electric Crayon™ is capable of generating 10 distinctly different display modes.

Colors are brilliant and true, and up to eight are available depend-

ing on the mode

As shipped, the Electric Crayon™ interfaces a TRS-80* computer. It may be easily

adapted for interfacing to any computer or to an ordinary parallel ASCII keyboard.

But that's not all

The Electric Crayon is not just a color graphics generator/control-

It is also a complete selfcontained control computer. With built-in provision for 1K-byte of on-board program RAM, an EPROM chip for extending EGOS™. its on-board ROM graphics OS, and a dual bidirectional eight-bit port — over and above the computer/keyboard port -- for peripherals. The applications are

Shipped with EGOS™, 1K-byte of display memory and a comprehensive user's manual that includes an assembly language listing of EGOS™ and listings of BASIC demo programs, the Electric Crayon™ costs only \$249.95.

Options include:

- LEVEL II BASIC color graphics programs on minidiskette: \$17.95
- A 34-conductor ribbon cable to interconnect the Electric Crayon™ to a TRS-80*: \$24.95
- RAM chips for adding refresh memory for higher density graphics modes: \$29.95 per K-byte.
- Electric Crayon™ Sketchpad, a sketching grid of proportioned picture elements (pixels) in a tv aspect ratio. For 128 x 192 or 256 x 192 graphics modes. 11-inch by 17-inch, 25-sheet pads: \$3.95 per pad.

SYSTEM REQUIREMENTS: the video circuitry of the Electric Crayon™ provides direct drive input to a video monitor or modified tv set. An internal up-modulator for rf antenna input may be constructed by adding inexpensive components to the existing video circuitry.

Prices and specifications subject to change without notice

Get into computer color graphics the easy, low-cost way with a Percom Electric Crayon™. Available at Percom dealers nationwide. Call toll-free, 1-800-527-1592, for the address of your nearest dealer, or to order direct if there is no Percom dealer in your area. CIRCLE NO. 48 ON FREE INFORMATION CARD



TM = trademark of Percom Data Company, Inc.

^{* =} trademark of Tandy Radio Shack Corporation which has no relationship to Percom Data Company.

Popular Electronics®

VOLUME 18, NUMBER 1

WORLD'S LARGEST-SELLING ELECTRONICS MAGAZINE



About the cover:

In this issue eight top-model car stereo in-dash AM/Stereo FM receivers with cassette playback are examined in depth.

Cover photo by Don Carroll Copyright © 1980

JOE MESICS

ARTHUR P. SALSBERG

Editorial Director

HAROLD A. RODGERS

Executive Editor

LESLIE SOLOMON

Technical Director

JOHN R. RIGGS

Managing Editor

EDWARD I. BUXBAUM Art Director

ALEXANDER W. BURAWA Features Editor

JOHN J. McVEICH

Technical Editor

ANDRE DUZANT

Technical Illustratör

CARMEN ROBLES

Production Editor

JEFF NEWMAN Editorial Assistant

Contributing Editors
Carl Warren, Lee Felsenstein Glenn Hauser, Julian Hirsch, Forrest Mims

MARIE MAESTRI

Executive Assistant

OLIVIA WILSON

PEARL HARRINGTON

Assistant to the Publishing Director

SIDNEY HOLTZ

Publishing Director

Feature Articles	
POPULAR ELECTRONICS TESTS MAGNAVOX T809 19" COLOR TV CHASSIS/Stan Prentiss	46
	50
AM broadcasts provide motorist information on traffic, road conditions, etc.	
AUDIO TIME DELAY SYSTEMS:	50
1. A LOW-COST ANALOG AUDIO DELAY LINE / John Roberts	
TROUBLESHOOTING PHASE-LOCKED-LOOP CIRCUITS / Harold Kinley	58
How a PLL circuit works and how to locate circuit defects. CAR STEREO 1980 / Julian Hirsch and Harold A. Rodgers	63
A survey of what's new and test results on eight models.	
Construction Articles	
TURN/BRAKE INDICATOR FOR TRAILERS / Imre Gorgenyi	62
Simple circuit permits coupling the old 3-wire system to a modern car.	
CONVERT A LANGUAGE TRANSLATOR TO A LOW-COST COMPUTER TERMINAL/Bill Porter	68
Adding some simple hardware and software makes a hand-held peripheral.	73
BUILD AN AUDIBLE LOGIC PROBE /Robert G. Krieger	/3
"Beeps" for high and low levels and "warbles" for pulse trains. THE FERRORESONANT AC VOLTAGE REGULATOR/Don Morar	75
Inexpensive highly effective voltage regulator has many benefits.	
Columns	
ENTERTAINMENT ELECTRONICS / Harold A. Rodgers	18
Pseudoacoustics.	
COMPUTER BITS/Carl Warren	31
Rounding Out a System. COMPUTER SOURCES / Leslie Solomon	40
	70
EXPERIMENTER'S CORNER/Forrest M. Mims	/ 3
HOBBY SCENE / John J. McVeigh	83
DX LISTENING / Glenn Hauser	
Fantastic Intercontinental TV-DX	
PROJECT OF THE MONTH/Forrest M. Mims	93
Digital Color Organ	
Audio Equipment Reviews	
HAFLER MODEL DH-200 BASIC POWER AMPLIFIER	22
VECTOR RESEARCH MODEL VCX-600 CASSETTE DECK	
AVID MODEL 110 SPEAKER SYSTEM	
Departments	
EDITORIAL / Art Salsberg	4
PE Reader Profile.	
LETTERS	
OUT OF TUNE	6
NEW PRODUCTS	12
NEW LITERATURE	89
ELECTRONICS LIBRARY	90
OPERATION ASSIST	<u> </u>
TIPS AND TECHNIQUES	92
ADVERTISERS INDEX	103

POPULAR ELECTRONICS (ISSN 0032-4485). Published monthly by Ziff-Davis Publishing Company, at One Park Avenue. New York, NY 10016. Philip B. Korsant, President; Selwyn Taubman, Treasurer; Bertram A. Abrams, Secretary. One year subscription. U.S. and Possessions, \$14.00; Canada, \$17.00; all other countries, \$19.00. cash orders only, payable in U.S. currency. COPYRIGHT © 1980 BY ZIFF-DAVIS PUBLISHING COMPANY, ALL RIGHTS RESERVED.

110

ADVERTISERS INDEX.

PERSONAL ELECTRONICS NEWS

POPULAR ELECTRONICS

Editorial and Executive Offices One Park Avenue New York New York 10016 212 725-3500

Publisher Joe Mesics 212 725-3568

New York Office Advertising Manager Richard Govatski (725-3939)

Eastern Advertising Manager: Bonnie B. Kaiser (725-3580)

Midwestern Office Suite 1400, 180 N. Michigan Ave. Chicago. IL 60601 (312 346-2600) Sales: Ted Welch

Western Representative Norman S, Schindler & Associates, Inc. 7050 Owensmouth Ave., #209 Canoga Park, CA 91303 (213 999-1414) Sales: Norm Schindler, Jon Marshall

Representation In Japan James Yagi Oji Palace Aoyama 6-25. Minami Aoyama. 6 Chome. Minato-Ku Tokyo, Japan (407-1930/6821, 582-2851)

Ziff-Davis Publishing Company Philip B. Korsant President Richard Friese Phillip T. Heffernan Sidney Holtz Senior Vice President Senior Vice President Senior Vice President Edward D. Muhlfeld Senior Vice President Philip Sine Albert S. Traina Senior Vice President Senior Vice President Robert Bavier Vice President Paul Chook (Research) Baird Davis (Production) Vice President Vice President Edgar Hopper (Marketing) Vice President George Morrissey Vice President Selwyn Taubman Treasurer Bertram A. Abrams Secretary

W. Bradford Briggs Vice Chairman

Ziff Corporation William Ziff Chairman Martin Pompadur President Hershel B. Sarbin Executive Vice President Eurman Hebb Vice President Lawrence Sporn Vice President

POPULAR ELECTRONICS July 1980, Volume 18 Number 1 POPULAR ELECTRONICS July 1980, Volume 18 Number 1. Published monthly at One Park Avenue. New York, NY 10016. One year subscription rate for U.S., and Possessions, \$14.00. Canada, \$17.00: all other countries, \$19.00 (cash orders only, payable in U.S. currency). Controlled Circulation Postage Paid at Salem. Illinois 62881. Authorized as second class mail by the Post Office Department, Ottawa. Canada, and for payment of postage in cash. POPULAR ELECTRONICS including ELECTRONICS WORLD. Trade Mark Registered Indexed in the Reader's guide to Periodical Literature.

COPYRIGHT* 1980 BY ZIFF-DAVIS PUBLISHING COMPANY ALL RIGHTS RESERVED.

COPYRIGHT* 1980 BY ZIFF-DAVIS PUBLISHING COM-PANY, ALL RIGHTS RESERVED.

Ziff-Davis also publishes Boating. Car and Driver, Cycle, Flying,
Popular Photography, Sking, Stereo Review, Electronic Experimenter's Handbook, Tape Recording & Buying Guide, Stereo Directory
& Buying Guide, and Communications Handbook,
Editorial correspondence: POPULAR ELECTRONICS. 1 Park
Ave. New York, NY 10016. Editorial contributions must be accompanied by return postage and will be handled with reasonable care;
however, publisher assumes no responsibility for return or safety of
manuscripts, art work, or models submitted. manuscripts, art work, or models submitted

Forms 3579 and all subscription correspondence; POPULAR ELECTRONICS, Circulation Dept. P.O. Box 2774. Boulder, CO 80302, Please allow at least eight weeks for change of address, enclosing, if possible, an address label from a recent issue.

Permissions. Materials in this publication may not be reproduced in any form without permission. Requests for permission should be directed to Jerry Schneider. Rights and Permissions. Ziff-Davis Publishing Co., One Park Ave., New York, NY 10016.

The publisher has no knowledge of any proprietary rights which ill be violated by the making or using of any items disclosed in this









PE Reader Profile

Every year or two, our market research department samples subscribers to obtain views on editorial matter in POPULAR ELECTRONICS, as well as to gather demographic information. The latest editorial study is most revealing, as were all past ones.

This PE reader profile indicates that readers average two years older than they did two years ago (median age was 33 years compared to 31 years). Highest level of education attained and median income rose, too. Almost 74% of you guys (and gals also, since 0.7% of readers are female) have attended or graduated from college compared to 63% in 1977. And 10.8% of our readership have post-graduate degrees. In the income area, the 1979 median was \$23,239, compared to \$17,800 in '77. On the personal side, 61.7% of respondents noted they're married.

The most popular column in PE—numero uno—was Forrest Mims's "Experimenter's Corner." Forrest won the number two spot also, with his "Project of the Month" column. This was followed by John McVeigh's "Tips and Techniques" and "Hobby Scene." Number five was "Product Test Reports," while this column ("Editorial") hit the sixth spot out of 11 columns. For departments, "New Products" was first, as usual.

In the general article topics area, new developments in electronics was cited as capturing the most "reading about" interest, followed by how things work. Close on its heels were electronics experimentation and construction projects. More specialized subjects followed, headed by microcomputers, with testing/test equipment and electronic games not far behind. A few percentage points below them were product test reports, new TV designs, and audio.

Regarding the technical level of PE, 74.8% said that its contents were at the right technical level, compared to 1977's 71.6%. The remainder was divided almost equally between too technical and not technical enough, a not surprising result since our readership is so broad-based. More than 54% of PE's subscribers are currently employed in electronics or a related field, according to the study, while 11.6% observe that they plan to make it their career.

It was clear from the study that, while construction projects were among the most popular features in PE, readers pick and choose from among them for ones that they truly want. Fifty percent, in fact, had not built a PE project in the past 12 months, though virtually all readers expressed great interest in this topic, ostensibly for the circuit/device learning experience and for as wide an application choice as possible.

I hope the above gives you a better picture of the POPULAR ELECTRONICS reader. Summing up the research data, I guess one could say that the typical PE reader is a well-educated male with a substantially larger disposable income than the national average and is disposed to continually learn more about consumer electronic circuitry and developments.

Special thanks to respondents who made this market research study possible.

let Salaberg

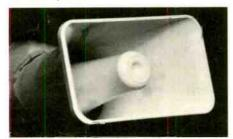
Burglar Alarm Breakthrough

A new computerized burglar alarm requires no installation and protects your home or business like a thousand dollar professional system.

It's a security system computer. You can now protect everything—windows, doors, walls, ceilings and floors with a near fail-safe system so advanced that it doesn't require installation.

The Midex 55 is a new motion-sensing computer. Switch it on and you place a harmless invisible energy beam through more than 5,000 cubic feet in your home. Whenever this beam detects motion, it sends a signal to the computer which interprets the cause of the motion and triggers an extremely loud alarm.

The system's alarm is so loud that it can cause pain—loud enough to drive an intruder out of your home before anything is stolen or destroyed and loud enough to alert neighbors to call the police.



The powerful optional blast horns can also be placed outside your home or office to warn your neighbors.

Unlike the complex and expensive commercial alarms that require sensors wired into every door or window, the Midex requires no sensors nor any other additional equipment other than your stereo speakers or an optional pair of blast horns. Its beam actually penetrates walls to set up an electronic barrier against intrusion.

NO MORE FALSE ALARMS

The Midex is not triggered by noise, sound, temperature or humidity—just motion—and since a computer interprets the nature of the motion, the chances of a false alarm are very remote.

An experienced burglar can disarm an expensive security system or break into a home or office through a wall. Using a Midex system there is no way a burglar can penetrate the protection beam without triggering the loud alarm. Even if the burglar cuts off your power, the four-hour rechargeable battery pack will keep your unit triggered, ready to sense motion and sound an alarm.

ARRIVE HOME SAFE

There's personal danger in arriving home and finding a burglary in progress. And, if you surprise the burglar, you risk the chance of serious injury. With the Midex 55 protecting your home, you can open your front door with the confidence of knowing that no burglar lurks inside

When the Midex senses an intruder, it remains silent for 20 seconds. It then sounds the alarm until the burglar leaves. One minute

after the burglar leaves, the alarm shuts off and resets, once again ready to do its job. This shut-off feature, not found on many expensive systems, means that your alarm won't go wailing all night long while you're away. When your neighbors hear it, they'll know positively that there's trouble.

PROFESSIONAL SYSTEM

Midex is portable so it can be placed anywhere in your home. You simply connect it to your stereo speakers or attach the two optional blast horns.

Operating the Midex is as easy as its installation. To arm the unit, you remove a specially coded key. You now have 30 seconds to leave your premises. When you return, you enter and insert your key to disarm the unit. You have 20 seconds to do that. Each key is registered with Midex, and that number is kept in their vault should you ever need a duplicate. Three keys are supplied with each unit.

As an extra security measure, you can leave your unit on at night and place an optional panic button by your bed. But with all its optional features, the Midex system is complete, designed to protect you, your home and property just as it arrives in its well-protected carton.

The Midex 55 system is the latest electronic breakthrough by Solfan Systems, Inc. — a company that specializes in sophisticated professional security systems for banks and high security areas. JS&A first became acquainted with Midex after we were burglarized. At the time we owned an excellent security system, but the burglars went through a wall that could not have been protected by sensors. We then installed over \$5,000 worth of the Midex commercial equipment in our warehouse. When Solfan Systems announced their intentions to market their units to consumers, we immediately offered our services.

COMPARED AGAINST OTHERS

In a recent issue of a leading consumer publication, there was a complete article written on the tests given security devices which were purchased in New York. The Midex 55 is not available in New York stores, but had it been compared, it would have been rated tops in space protection and protection against false alarms—two of the top criteria used to evaluate these systems. Don't be confused. There is no system under \$1,000 that provides you with the same protection.

YOU JUDGE THE QUALITY

Will the Midex system ever fail? No product is perfect, but judge for yourself. All components used in the Midex system are of aerospace quality and of such high reliability that they pass the military standard 883 for thermal shock and bum-in. In short, they go through the same rugged tests and controls used on components in manned spaceships.

Each component is first tested at extreme

The Midex security computer looks like a handsome stereo system component and measures only 4"x 10½"x 7."

tolerances and then retested after assembly. The entire system is then put under full electrical loads at 150 degrees Fahrenheit for an entire week. If there is a defect, these tests will cause it to surface.

PEOPLE LIKE THE SYSTEM

Wally Schirra, a scientist and former astronaut, says this about the Midex 55. "I know of no system that is as easy to use and provides such solid protection to the homeowner as the Midex. I would strongly recommend it to anyone. I am more than pleased with my unit."

Many more people can attest to the quality of this system, but the true test is how it performs in your home or office. That is why we provide a one month trial period. We give you the opportunity to see how fail-safe and easy to operate the Midex system is and how thoroughly it protects you and your loved ones.

Use the Midex for protection while you sleep and to protect your home while you're away or on vacation. Then after 30 days, if you're not convinced that the Midex is nearly fail-safe, easy to use, and can provide you with a security system that you can trust, return your unit and we'll be happy to send you a prompt and courteous refund. There is absolutely no obligation. JS&A has been serving the consumer for over a decade—further assurance that your investment is well protected.

To order your system, simply send your check in the amount of \$199.95 (Illinois residents add 5% sales tax) to the address shown below. Credit card buyers may call our toll-free number below. There are no postage and handling charges. By return mail you will receive your system complete with all connections, easy to understand instructions and a one year limited warranty. If you do not have stereo speakers, you may order the optional blast horns at \$39.95 each, and we recommend the purchase of two.

With the Midex 55, JS&A brings you: 1) A system built with such high quality that it complies with the same strict government standards used in the space program, 2) A system so advanced that it uses a computer to determine unauthorized entry, and 3) A way to buy the system, in complete confidence, without even being penalized for postage and handling charges if it's not exactly what you want. We couldn't provide you with a better opportunity to own a security system than right now.

Space-age technology has produced the ultimate personal security computer. Order your Midex 55 at no obligation, today.



© JS&A Group, Inc.,1980



Microprocessor Applications

Your choice of the 1802 as the leadoff for the microprocessor application series ("Microprocessor Applications for the 1980's . . . It's a Whole New Ballgame!" May 1980) was inspired. The 1802 must be the most underrated microprocessor ever made. I have followed it ever since your original "Elf" article and now have my own 1802 system. It was my first venture into digital electronics and a very satisfying one.—

John R. Powers, III, Columbus, OH.

The article on microprocessor applications is informative, but there appears to be an error in the program (Table II). The switches in Fig. 2 are in the normally open position and therefore there would normally be a "high or a one" on

the EF1 through EF4 microprocessor inputs. The instructions in the program, mnemonics B1, B2, B3, and B4 look for a "one" on the EF inputs and if a "one" is found, the program branches to the specified address.—Gaylord Waisath, Oxnard, CA.

The EF inputs to the 1802 are said to be active low. So a low input to any one of them is interpreted as a logic 1 by the processor. This might have been clearer if we had put vinculums (or lines) over EF1, EF2, EF3, and EF4 in both the text and the diagram, but the program and the logic would still have been the same.—Ed.

I wonder if the system depicted in Fig. 2 of this article will operate as intended. I would suggest that each of the four pushbutton switches be debounced.—Kenneth J. Christensen, Gainesville, FL.

Debouncing circuits are not required in this case since the routine in the program inherently debounces the circuit.—Ed.

Three-Way Speaker System

I found "A 3-Way Drive System for Speakers" (April 1980) to be a fascinating project, but I believe the parts list is in error. The TIP30 and TIP31 power transistors are not a matched pair. The matched pairs are TIP29 and TIP30 or TIP31 and TIP32.—R. E. Gierman, Salinas, CA.

While Texas Instruments specifies TIP29 and 30 and TIP31 and 32 as matched pairs, other manufacturers cross-reference the pairs to the same devices. The differences lie mainly in breakdown voltages, which are not critical here. Any of the possible combinations should provide satisfactory results.—Ed.

Noise Generator Patented

With regard to the Shift Register Digital Noise Generator described in the March 1980 "Experimenter's Corner." your readers should be cautioned that use of this for any other than private purposes would be an infringement of the patent our company holds for such devices and their applications (Pat. #4.191.175).—William L. Nagle, President, Paratronic Systems Inc., Honeybrook, PA 19344.

Out of Tune

In "Experimenting with a Sound-Effects Generator" (May 1980), in Fig. D on page 79, the resistor between pins 7 and 8 on the 555 timer should be 47k not 4.7k and in Fig. 3, p.81, transistor Q1 should be a 2N3704 and Q2 a 2N3703, instead of vice versa as shown.

Sabtronics Model 2035A Handheld DMM Kit

No other hand-held DMM offers you so much performance for such low cost.

- 0.1% Basic DCV Accuracy
- Easy one-hand operation
- 6 Functions 32 Ranges
- Touch-and-hold capability
 Two-terminal input for
- ALL measurement functions
- Hi-and-Low Power Ohms
- Easy-to-build, one evening assembly

with optional THP-20 Probe.

Plus these standard features:

Large, easy-to-read LCD readout; automatic polarity; automatic zero; automatic decimal point; low battery indicator; overload protection on all functions and ranges, and 200 hour operation from a 9V transistor battery.



5709 North 50th Street, Tampa, Florida 33610 Telephone 813/623-2631



BRIEF SPECIFICATIONS:
DC VOLTS: 100 µ V - 1000 V, 5 ranges
AC VOLTS: 100 µ V - 1000 V, 5 ranges
DC CURRENT: 0.1 µ A - 2A, 5 ranges
AC CURRENT: 0.1 µ A - 2A - 5 ranges
HI-OHMS: 0.1 ½ - 20 M ½, 6 ranges
L0-OHMS: 0.1 ½ - 20 M ½, 6 ranges
Size: 3 ½ "Wx5¾" Lx1 5/8" H

WEIGHT: 11 oz. (excl. battery) OVERLOAD PROTECTION: 1000V DC or AC peak all voltage ranges, 250V DC or AC peak all Ohms ranges; 2A/250V fuse all current ranges.

Please send me	International, Inc., 5709 N. 50th		pu, 1 2 00010
riease serio me			
Model 2035A H	andheld Multimeter kit(s) @ \$74.95 ea		•
	indling @ \$5.00 per kit (see below)†		
	ouch-and-hold Probe(s) @ \$19.95 ea		
	Battery Eliminator(s) @ \$7.95 ea		
	30 kV DC High-voltage Probe(s) @ \$29.95 ea		
Florida residen	s add 4% State Sales Tax		
		TOTAL	\$
enclose 🗆 check' 🗀	money order Bill my [] Master Charge [] Visa		
ard Account #		Expir. o	tate
Allow 2-3 weeks cleara	nce time for personal checks. No C.O.D.		
lame			
treet			Ap1
ity	State		Z _{ID}
Continental U.S. only	AK, HI & PR \$6.00 Foreign \$19.00 Airmail		
	Co., 3344 Mainsail Cresent, Mississauga, Ont. L5L1H2 Canada 41	6 828-0583	

PHONE WIZARD

DICTOGRAPH® the producer of communication systems for the White House and Pentagon, introduces a space age computer phone. An amazing futuristic instument capable of 25 functions and memory bank storage of 30 numbers — convenient compact size — all at a price that will make you smile!



No one's got it. And if they do, it's twice the size and triple the price. The Phone Wizard is based on a unique 'Logical Language Sequence', which gives each key multiple use. This feature is activated by pressing a predetermined code onto a multiple use key (like a multi-function digital watch). The 'Logical Language Sequence' is why Phone Wizard has twice the capabilities at half the size. It is the most advanced phone dialer on the market. And at a price far below any other dialer.

It's an automatic dialer.

Think of the number of people you frequently call. The Phone Wizard stores up to 30 often used phone numbers (up to sixteen digits each) in its Memory Bank. Simply pencil in the name on the handy index pads, just press the appropriate key — one time!

Dial "Hands Free"

When dialing don't pick up the phone, just push the right button and listen. The built in loud speaker lets you hear the other person answer or the busy signal.

You actually see the number dialed.

Glance at the big bright LED display. You'll immediately know the right number is being dialed — no matter whether you're using the automatic dialer or are dialing manually.

More Outstanding Features

•Pressure sensitive keys, solid face (no buttons).

•Beep tones tell you that each digit is being dialed or stored correctly.

 Back-Space Erase lets you 'erase' a wrong number. Easy as pie.

•Want to confirm a stored number? Just press the storage button twice. Instantly you'll see a big read-out so you can verify.

•Automatically rings your number up to six times, then stops when your

party isn't home.

•A three-position pulse switch allows the Phone Wizard to be connected to virtually any phone system in the world. Rotary dial or Touch tone.

Busy Number Buster and Emergency Dialer

Suppose the number you're calling is busy, just touch the Redial Key, to recall. Still busy? Just program the Phone Wizard to redial later on (up to 15 times, one per minute). A special sign on the display will indicate that

the number is being redialed.

Emergency! Here's the quickest and easiest mechanism for dialing the Police or Fire Dept. This feature alone is worth the price of this amazing Dialer. Program the machine before you leave. Then the babysitter or Grandma just presses the Re-Dial Key. Instantly the call is put through.

Conference Speaker For Group Conversations

Activate the Conference Speaker by depressing a button. Everyone on your end and the receiving end can listen in and have his say-so — with the voice coming through loud and clear. Meet by phone, you'll save time, effort, and not to mention those high gas bills!

Digital Clock, Stop Watch and Timer

Time of day displayed in hours, minutes and seconds.

Stop Watch Feature times all calls automatically — great for gauging long-distance calls, keeping records, cutting down on expenses by limiting calls, etc.

You can even time a particular PART of a call. That's how exact this special feature is.

Want to recheck the time of the last call? You can — easily. Press the Clear Key and the Time Key. A big read-out will appear instantly.

How To Place A Call On Hold

Simply touch the hold button, the word 'hold' will flash on the screen. To resume your conversation touch the button again, and you're ready to continue your conversation.

Prevents Unauthorized Use

An ingenious combination electronic lock allows you to prevent unauthorized long distance out going calls while allowing you local calls. Simply press in the secret code. This locks the dialer unit and the phone itself. No long distance calls can be made, but all incoming calls will be received. To react-

ivate, simply press the secret opening code and a beep tone tells you the phone and dialer are ready for long distance calls. Only you know the codes for this amazing dialer. An instruction kit is included and explains all the secret codes.

Also is designed for wall mounting or desk, contour designed to allow you to locate emergency numbers even at night, gives you an adjustable voice control, no moving parts, LED, readout numbers. Quartz crystal clock for accuracy, sloping display for easy reading, quick change of name labels — and more!

We can't even come close to listing all of the exciting features this outstanding Phone Dialer brings you. See for yourself! Use it for 15 days if you're not completely satisfied return it at our expense. Every cent will be refunded promptly.

The price? Not those inflated prices you may have seen around town — but only \$119.95 plus \$2.75 for insured shipping. For two or more, \$109.95 each plus \$2.75 each for insured shipping. You'll receive complete, easy-to-follow instructions plus a 90-day Parts and Labour Warranty, and service (if ever needed) is readily available. Phone now so we can get your tryout unit right out to you. You're not risking a cent.

Call TOLL FREE: 800-257-7850

In New Jersey, Call: 800-322-8650


Call any time, 7 days a week. Be sure to have your credit card handy—either Visa, Master Charge, American Express, Carte Blanche or Diners Card.

If ordering by mail, include the following: your name, full mailing address, signature, type of credit card, account number and expiration date, Or send check or money order.

Or send check or money order.
Save while this offer last. You'll not find a better bargin on a top-quality handsome, easy-to-use Phone Dialer anywhere.



International Sales Group Dept.18 , Lakewood Plaza Lakewood, New Jersey 08701



Only NRI home training prepares you so thoroughly for the next great leap forward in TV and audio...digital systems. Already, top-of-the-line TV's feature digital tuning, computer programming is appearing, and new digital audio recording equipment is about to go on the market.

NRI is the only home study school to give you the actual "hands-on" training you need to handle servicing problems on tomorrow's electronic equipment. Because only NRI includes this designed-for-learning, 25" diagonal color TV with electronic tuning, built-in digital clock, and computer programmer as part of your training. With this advanced feature, you can pre-program an entire evening's entertainment... even key lock it in to control children's viewing.

As you assemble it, you learn how digital tuning systems work, how to adjust and service them. You work with the same advanced features

used in the new programmable
TV's and video tape recorders. It's exclusive NRI
training that keeps you
up with the leading
edge of technology.

Exclusive
Designed-forlearning
Concept

The color
TV you build
as part of NRI's
Master Course
looks, operates,
and performs like
the very finest commercial sets. But
behind that pretty
picture is a unique
designed-forlearning chassis...



the only such unit in the world. Rather than retrofit lessons to a hobby kit or an already-built commercial set, NRI instructor/engineers have designed this television so each step of construction is a learning experience.

As you build it, you perform meaningful experiments. You see what makes each circuit work, what it does, how it interacts with other circuits. You even introduce defects, troubleshoot and correct them as you would in actual practice. And you end up with a magnificent, big-picture TV with advanced features. One you can sell or use in your home.

Also Build Stereo, Test Instruments

That's just a start. You demonstrate basic principles and circuits on the unique NRI Discovery Lab, then apply them as you assemble a fine AM/FM stereo receiver, complete with speakers. You also get practical experience as you build your own test instruments, including a 5" triggered sweep oscilloscope, CMOS digital frequency counter, color bar generator, and transistorized volt-ohm meter. Use them for learning, use them for earning as a full- or part-time TV, audio, and video systems technician.

Complete, Effective Training Includes Video Systems

Using NRI's exclusive methods, you learn far more than TV servicing. You'll be prepared to work with stereo systems, car radios, record and tape players, transistor radios, short-wave receivers, PA systems, musical instrument amplifiers, electronic TV games, even video tape recorders and tape or disc

video players. Your training covers just about every kind of electronic entertainment equipment available now or in the near future.

And because NRI has unmatched experience gained in over 60 years and a million students worth of training, your course is designed for ease of learning and practical utility. You need no previous experience of any kind. Starting with the basics, exclusive "bite-size" lessons cover subjects thoroughly, clearly, and concisely. "Hands-on" experiments reinforce theory for better comprehension and retention. And your personal NRI instructor is always available for consultation, ready with explanations, answers, and advice.

Send for Free Detailed Catalog... No Salesman Will Call

Get all the facts on this exciting course and its potential for you by mailing the postage-paid card today. Our free 100-page catalog includes color photos of all kits and equipment, complete lesson plans, convenient time payment plans, and information on other electronics courses. You'll also find out about NRI's new Computer Technology



microcomputer. Or Complete Communications with 2-meter transceiver that gets you ready for opportunities in broadcasting, 2-way radio, microwave, and other growing fields. If card has been removed, write to:



NRI Schools McGraw-Hill Continuing Education Center 3939 Wisconsin Ave. Washington, D.C. 20016



New Products

covered in this section is available from the manufacturers. Either circle the item's code number on the Free Information Card or write to the manufacturer at the address given.

Low-Cost 500-MHz Counter




The 50-Hz-to-512-MHz Model 5500, 8-digit LED display frequency counter from DSI Instruments, Inc., is designed around a TCXO (temperaturecompensated crystal oscillator) said to be stable within 1 ppm between 17° and 40°C. Other features include an input sensitivity of 10 to 15 mV, floating decimal point and automatic blanking, resolution of 1 Hz at 50 MHz and 10 Hz at 450 MHz, and either a 1-megohm or 50-ohm input impedance. The unit is 1.5" thick, 5" wide, and 5.5" deep (38 \times 127 \times 139 mm). \$134.95 with rechargeable battery pack and ac adapter, or \$109 without the battery capability.

CIRCLE NO. 86 ON FREE INFORMATION CARD

Tailored Keyboard Titles

The basic nonelectronic, 32-key, matrix keypad KA2 from Danyl has let-

Pioneer Videodisc Player



Pioneer is currently marketing a laser-optical videodisc player in Minneapolis/St. Paul, Dallas/Fort Worth, Madison, WI, and Syracuse, NY. 60 to 90 days. The new Model VP-1000 player complies with MCA Philips specifications, uses a helium-neon laser, and plays for up to 30 minutes per side (60 minutes per side on extended discs). It features two-channel high-fidelity sound, with 40 Hz to 20 kHz ±3 dB response, less than 0.3% THD, and greater than 55 dB S/N. Functions include play, pause, fast X3, scan, slow, and still/step controls. Other features include frame number. elapsed-time, and chapter-number displays; search and auto-repeat modes; and chapter and picture stop functions. Remote control is available optionally. \$749 CIRCLE NO. 88 ON FREE INFORMATION CARD

with four new markets planned every

ters and fixed function codes for START, COMPLETE, CANCEL, CLEAR EN-TRY, LETTER, and SPACE. All other key titles and legends are printed on overlay materials available with or with-



out adhesive backing, allowing user to tailor key functions to specific needs. Key closures and lines for optional display are carried by a 26-conductor, ribbon cable. Address: Danyl Corp., 310 Cooper Center, Pennsauken, NJ 08109.


Unusual Power Amplifier



Apt Corporation's Apt 1 Power Amplifier is rated at 100 watts per channel continuous output, 20 to 20,000 Hz, with no more than 0.03% THD. Additionally, its dynamic headroom is said to be 3 dB. Its adjustable power supply is designed to allow it to drive any and all loudspeaker loadsincluding loads that are purely reactive-from 2 to 10 ohms. Newly conceived driver and output stages offer low static and dynamic distortion as well as eliminating the need for conventional protection circuitry, which is reputed to degrade sonic quality in some cases. The Apt 1 also features relay muting and short-circuit protection, LED displays, and a rack-mount option. \$641 (eastern states); \$656 (western states).

CIRCLE NO. 89 ON FREE INFORMATION CARD

Mitsubishi Linear-Track Turntable



The fully automatic Model LT-5V vertical linear-tracking turntable from Mitsubishi combines logic-controlled operation and belt drive. At 331/3- and 45-rpm speeds, its PLL dc servo motor offers a rated 0.045% wrms wow and flutter and 76-dB S/N, and its 83/4" (222-mm) straight tonearm is statically balanced. Among the turntable's automatic functions are: lead-in and lead-out, speed and size change, reject and repeat, lift/cue, free left and right movement, and cue prevention when no record is on the platter. Size: $18\frac{3}{4}$ "W × $16\frac{7}{8}$ "H × $7\frac{7}{8}$ "D; weight: 27.6 lb (12.5 kg).

CIRCLE NO. 87 ON FREE INFORMATION CARD

Dictograph Phone Controller



Dictograph Corporation's Phone ControllerTM is a multifunction telephone appliance that can be used with either Touch-Tone or rotary-dial lines. It can store up to 30 different 16-digit telephone numbers in a memory that receives back-up power from a 9-volt transistor battery if the ac line fails.


Not Just Another Limited Area Motion Detector!

guardex"

Protects Every Square Inch Of Your Building

Turns On Lights Automatically

Powerful Electronic Siren



Low Cost Computerized Burglar Alarm System Home - Office - Business

The Guardex 8000 Alarm System is walnut grained and disguised to look like a small stereo speaker (6 3 /4" \times 9 3 /4" \times 8") and weighs less than 6 1 /2 pounds.

NO INSTALLATION

Just plug the Guardex 8000 alarm system in, make several simple control adjustments to suit your particular building and it works! There are no other wires to run. This totally self-contained burglar alarm can completely seal off every square inch of the surface of your building. It protects doors, windows, and what most alarms miss...your roof, walls and floors.

HOW CAN ONE SMALL COMPUTER PROTECT MY WHOLE BUILDING?

Guardex 8000 Alarm System works on the principle of audio discrimination. This, put simply, is the process of electronically separating normal everyday sounds, such as voices, telephones, etc. from break-in type noises such as breaking glass, prying metal, or forcing a door open. The Guardex 8000 protects one story homes and offices up to 2000 square feet and open commercial buildings up to 10,000 square feet. The Guardex 9300 with wireless remote sensor capability is available for multi-story homes and offices or single story with more than 2000 square feet. Call the factory for more detailed information.

TURNS ON LIGHTS AUTOMATICALLY

When the first break-in type sound is detected, the system will instantly turn on lights, radio, or other electronic equipment that you have plugged into the back of the alarm. These lights or other equipment will remain on for a period of five minutes, then automatically turn off.

POWERFUL ELECTRONIC SIREN

The Guardex 8000 alarm is equipped with a loud built-in siren. If during the five minute period the iights or other electronic equipment has been activated, a second break-in sound is detected, (it can be only a second or two after the first break-in sound) the built-in siren will start blasting for 90 seconds. At the end of approximately 90 seconds the siren will shut off and the alarm listens again. If another break-in sound is heard, the siren will come on for another 90 seconds. If no other break-in sound is detected, the siren will stay off and at the end of the five minute period the lights will shut off and the alarm instantly resets.

The rear control panel contains two standard AC plug receptacles for a table lamp, spot lights, radio, etc.; terminals for connecting optional outside siren and back-up battery (not included); entry delay time control and sensitity control.



EXIT AND ENTRY DELAY

The Guardex 8000 alarm has a built-in exit delay allowing you approximately one minute to lock up and leave the building before the alarm is armed. When you enter your building you may find that just your normal entering sounds activate the siren. You may delay it from starting for up to 30 seconds by turning up the siren entry delay control.

BATTERY BACK-UP

Burglars rarely cut power. However, to give you total protection from a burglar and possible power failure, our alarm has provisions for a battery back-up. (Batteries not included). 12 volt lantern batteries are available at most hardware stores.

THE BURGLARY PROBLEM

The F.B.I. statistics show that at the present rate, one out of every four Americans are going to be burglarized. That is not a very pleasant fact, but it is true. You have a greater chance of being burglarized than being a victim of a fire or automobile accident. The time is now to help protect yourself and your valuables with a Guardex 8000 alarm system.

OUTSIDE SIREN

The Guardex 8000 alarm is equipped with a loud, built-in siren, but if you desire an additional siren to mount outside or in an area away from the main alarm, they are available with 50 feet of wire for \$24.95. (Connecting terminals are provided on the back of the alarm).

30 DAY NO RISK TRIAL

This is your opportunity to purchase an alarm system directly from the factory for only \$199.95. Try it in your home or business for thirty days without risking one cent. Put our Guardex 8000 alarm to your own test. See for yourself! It will protect every window and door from break-in. If you are not completely satisfied, return the alarm within 30 days for a complete refund. To order your Guardex 8000 alarm, CALL TOLL FREE to charge your credit card or send your check to Guardian Electronics, Inc. in the amount of \$199.95. If you want the optional outside siren, add \$24.94. (California residents add 6% sales tax.)

(If you require more information. call during California business hours, Monday - Friday)





Dealer Inquiries Invited

CALL TOLL FREE (800) 423-5499

California residents (213) 889-1414 collect



31117 Via Colinas, Dept. PE


Westlake Village, Calif. 91361

CIRCLE NO. 27 ON FREE INFORMATION CARD

Numbers are identified on replaceable overlays on the memory keypad. A built-in speaker functions as a tone monitor during on-hook dialing and can be used for group listening once the connection has been established. The Phone Controller can automatically redial the last number called and can be programmed to redial a number up to 14 times at one-minute intervals. Other features include compatibility with Centrex systems, access codes, and non-telephone company toll systems, a hold control and LED readout which displays number dialed, actual time, or elapsed time of a call. Calls can be made manually using a built-in Touch-Tone keypad. A Hidden Touch Lock, Flocom floating combination lock, and an audible alert discourage unauthorized use. \$99.95

CIRCLE NO. 91 ON FREE INFORMATION CARD

Kenwood Metal-Tape Cassette Deck



A cassette deck with Dolby noise reduction, metal-tape capability, and fluorescent peak meters has been introduced by Kenwood as Model KX-500. It features "soft-touch" controls, claimed to give the feel of expensive solenoid switches, and a tape selector switch and variable-bias control permit optimum results with any of today's tape formulations. With Dolby on and chrome, ferrichrome, or metal tape, frequency range is rated to be from 30 to 16,000 Hz, S/N at 64 dB. The drive system produces less than 0.05% wrms wow and flutter. Special

Emergency CB Transceiver




General Electric's Model 3-5900 "Help" is a two-way CB communications package for those who only want

features include: automatic shut-off in all modes; single RECORD button; RECORDING MUTE switch; and timerstandby. \$225.

CIRCLE NO. 92 ON FREE INFORMATION CARD

Digital Logic Probe



The NLS Model MLB-1 Digital Logic Probe from Non-Linear Sys-

to have the security of CB radio for emergency and information purposes. It requires no permanent installation and includes a compact, full-legalpower 40-channel transceiver that plugs into a car's cigar lighter socket for power when it's to be used. Otherwise it's stowed away in a case, along with supplied antenna and 12-V adapter attachment. Features are: LED channel readout, S/RF bargraph indicator, an r-f gain ("receiving range") control, anl, a built-in condenser microphone, and a channel 9 activity indicator. A push-to-talk bar is incorporated onto the small transceiver, which includes a dynamic speaker. A magnet-mount telescoping whip antenna is fed through a 10-ft (3-m) coaxial cable. \$115.95.

CIRCLE NO. 94 ON FREE INFORMATION CARD

tems can be used to test DTL, TTL, or CMOS devices. Modes include "pulse" for dynamic testing or "memory" for stored indication. LED indicators are provided for high and low states, and a pulse indicator LED flashes during dynamic testing. Waveforms to 10 MHz with minimum pulse widths of 50 nanoseconds can be observed. Powered from the circuit under test or an external source, the probe uses go-no-go voltage thresholds for high and low states determined by supply voltage. \$41.95.

CIRCLE NO. 95 ON FREE INFORMATION CARD

Posey Jogger's Aid

The new Pacesetter from John Posey Co. is a miniature beep-tone metronome designed to help you jog more efficiently. Its beep rate is adjustable from 100 to 240 per minute, simply by setting a dial control to the desired pace. The device is worn on the wrist like a watch. Includes battery. \$39.95. Address: John Posey Co., 2485 Mohawk St., Pasadena, CA 91107.

Sony Portable Stereo Cassette Deck

Sony's Model TC-D5M portable stereo cassette deck is said to have features and performance comparable to those of home stereo decks. Its dc-to-dc converter is designed to maintain a high performance level, even toward the end of battery life, and assure stable high voltages. Rated operating time is up to 4 hours on two D cells. An efficient coreless motor and fre-

Winegard Indoor VHF/UHF/FM Antenna



Designed for urban and suburban locations where outdoor antennas are impractical or forbidden, the Winegard Model AT-5001 indoor antenna is said to replace and outperform "rabbit ears" on television channels 2 through 60 and stereo FM. The three-element antenna mounts on a gold-color, floor-to-ceiling pole whose height is adjustable from 7½ to 8¼ (2.3 to 2.5 m). Included with the antenna are a length of transmission line, a vhf/uhf/FM signal splitter, the mounting pole and two plant-hanger hooks \$44.75.

CIRCLE NO. 93 ON FREE INFORMATION CARD

quency-generator system give stable tape speed and fast start-up, while a Sendust and ferrite head make the deck metal-tape-compatible. The unit



incorporates: true VU recording meters, peak-level LEDs, Dolby noise reduction, switchable limiter, and low-impedance microphone inputs. Rated power consumption is 5.5 watts maximum. Size: 93/8" × 65/8" × 17/8" (237 × 168 × 48 mm); weight: 3.75 lb (1.7 kg), with battery. \$700.

CIRCLE NO. 96 ON FREE INFORMATION CARD

Dc-Powered Portable Soldering Iron



M.M. Newman Corp., has introduced the Antex Model MLX 12 portable soldering iron. The iron can be powered by any 12-volt de source capable of supplying 2 amperes, such as car or boat batteries. Employing replaceable, plated tips that slide over the heating element, the iron is said to attain a tip temperature of 800°F (427°C) in less than two minutes from a cold start. Its 8-inch, 1.25-oz plastic handle is claimed to be heatresistant and to remain cool during use. Leads 15-ft (4.6-m) long terminate with large alligator clips for connection to the power source. Comes with a vinyl carrying case. \$19.95.

CIRCLE NO. 97 ON FREE INFORMATION CARD

Home Remote Control System

Consumer Electronics Systems' Command Base is a digital remote control system for the home. The Model TXR Command Base Transceiver, the heart of the system, impresses a digital pulse train onto the ac power line to turn on or off any of a number of remote appliance controllers. The Model CS-300 Table Top Station will control up to 300 watts; the Model

No matter how good your present stereo system, we can improve it! Here's proof:





Add effortless clarity and transparency with our new OmnitecTM series Vector-AlignedTM dual magnet cartridge or AT30E moving coil cartridge with user-replaceable stylus.



Laboratory precision is the hallmark of every A-T tone arm for home, studio, or disco.



You might pay \$1000 or more for speakers almost as good as these remarkable electret stereophones.



Use our complete line of record and stylus cleaners to keep your collection sounding great years from now. LIFESAVER is the first truly complete record preservative. Stops static and record wear for years.



Create your own award-winning tapes with Audio-Technica studio-quality microphones.



Make it all worthwhile with thrilling direct-to-disc and digitally-mastered performances from around the world.

When you add Audio-Technica, you multiply listening enjoyment. At leading audio stores. Write for catalog and dealer list, today.

audio-technica.

INNOVATION - PRECISION - INTEGRITY
AUDIO-TECHNICA U.S., INC., Dept. 70P
1221 Commerce Drive, Stow, Ohio 44224

Catch the fastest C-meter under \$200

the autoranging B&K-PRECISION 830



Model 830 \$199 Model 820 \$140 (not shown)

B&K-PRECISION was the first company to offer a lab-quality capacitance meter for under \$150, now we're first with autoranging for under \$200. The new **830** is fast, accurate and built with famous B&K-PRECISION dependability.

The 830 offers features that are tough to match at any price, such as 0.1 pF resolution, large 3½-digit LCD display and fuse protection against charged capacitors. Basic accuracy is 0.2%, much greater than the tolerance of most capacitors. Measurement range extends to 199.9 mF.

Simplicity of operation is another strong suit for the 830. For checks limited to a narrow value range, the "range hold" capability can lock the 830 onto one range—an added time saver. This feature, along with its fast reading time, makes the 830 especially valuable for incoming inspection applications.

For applications suited to manual ranging, B&K-PRECISION offers the LED readout 820 at an even lower cost.

With either B&K-PRECISION
C-meter you can, measure unmarked capacitors...verify capacitor tolerance...
measure cable or switch capacitance...
match capacitors for critical applications
...measure complex capacitor networks
...set trimmer capacitors.

For more information, contact your local distributor and see why B&K-PRECISION is now the leading supplier of digital capacitance meters.




6460 West Cortland Street Chicago, Illinois 60635 • 312/889-9087

Intl. Sis., 6460 W. Cortland St., Chicago, IL 60635 Canadian Sales; Atlas Electronics, Ontario

CIRCLE NO. 9 ON FREE INFORMATION CARD

CS-500 Wall Switch Station up to 500 watts; and the Model CS-1000 Plug-In Station as much as 1000 watts. The Command Base Transceiver has LEDs to indicate whether or not the appliance that has been ordered on is in fact drawing power.



Each remote controller also has a manual on/off switch. A sequencing mode can be used to enhance security controllers in a predetermined order. Command Base system units can be connected to a single-phase 117-volt line or to either phase or both phases of a two-phase, 117-volt line. Each Command Base package includes one Model TXR Transceiver, one Model CS-300 Table-Top Station, and one Model CS-1000 Plug-In Station. Additional transceivers and power controllers (as well as optional Alert Stations and Surveillance Motion Sensors) can be added.

CIRCLE NO. 98 ON FREE INFORMATION CARD

Cambridge Bookshelf Speaker System

With its rated -3-dB point of 27 Hz, the Cambridge Model 310 three-way acoustic-suspension speaker system is said to have a deeper bass response than any other bookshelf speaker on the market. Overall power response is rated at 30 to 20,000 Hz ± 1.5 dB. Harmonic distortion is rated at less than 0.5% down to 40 Hz at a 20-watt input level. The Model 310 is said to deliver peak sound-pressure levels of 100 dB. \$350.

CIRCLE NO. 99 ON FREE INFORMATION CARD

5/8-Wavelength CB Base Antenna

Antenna Specialists' new Model M-2117 is a 5/8-wavelength omnidirectional antenna designed for CB base station use. It employs a 22-foot (6.6-meter) vertical radiator made from aircraft-grade aluminum with swaged joints. Four 9-foot (2.5-meter) quarter-wavelength aluminum radials provide a ground plane for the vertical element. The antenna's input transformer is said to be dc grounded for both lightning protection and reduced noise pickup, and is protected from the elements by a plastic jacket. Rated gain is 5.3 dB over a conventional quarter-wave ground plane antenna. Mounting hardware is included. \$42.95

CIRCLE NO. 100 ON FREE INFORMATION CARD

Handy RCA Phono Plug Adapter

A plug-in adapter that converts an RCA phono jack to single or double banana plugs and binding posts has been announced by ITT Pomona. The adapter is isolated and has gold-flashed solder turrets that allow permanent noise-free addition of components for series/parallel compensation networks. The Model 4728 adapter's binding posts are on standard 19.05-mm (0.75") centers with 4.22-mm (0.166") diameter banana jacks. Also available is the Model 4729 which has no solder turrets or isolation. \$10.85 for Model 4728, \$9.50 for Model 4729. Address: ITT Pomona Electronics, 1500 E. 9 St., Pomona, CA 91766.

Cetec Vega Wireless Microphones

Cetec Vega is introducing two handheld, FM wireless microphones: Model 80 is equipped with an Electro-Voice No. EV-671 cardioid dynamic microphone element, and Model 81 employs a Shure No. SM-58 cardioid dynamic element. Of the two, Model 80 is 2 ounces (57 g) lighter and 1/2" (1.3 cm) shorter. Rated frequency response of each is ± 1 dB from 100 to 12,000 Hz and ± 2 dB from 40 to 15,000 Hz; rated r-f power output is 50 mW for a claimed range up to 1000 ft. (305 m). The antenna is incorporated in the microphone housing. A 9-volt alkaline battery is said to power the unit for up to 9 hours in continuous use. Operating frequencies lie from 150 to 216 MHz. Cetec Vega wireless systems are available with or without the company's Dynex 2:1 compander. Rated S/N is 70 dB without Dynex and 90 dB with Dynex.

CIRCLE NO. 84 ON FREE INFORMATION CARD

Real-Time Audio Analyzer Kit

Logical Systems' Model 1081 Real-Time Audio Analyzer employs a matrix of 81 LEDs to display a musical signal's energy distribution across the ten audible octaves. Active filters with Qs of 2.9 and ISO center frequencies (31.2, 62.5, 125, 250 and 500 Hz; 1, 2, 4, 8 and 16 kHz) are used, and the display's vertical resolution is 3 dB per step with a rated accuracy of 0.5 dB per step. Nominal input level is 1 volt across 100,000 ohms. Barrierblock and phono-jack inputs are provided, as well as an input jack for a dynamic microphone. Built into the Analyzer is a diagnostic frequencyswept signal source. The Model 1081 Real-Time Analyzer comes in kit form with all components, an assembly and operations manual, and a black anodized, rack-mountable enclosure measuring 19" \times 7" \times 31/2" \$179.00.

CIRCLE NO. 85 ON FREE INFORMATION CARD

WATT WIZARD

POWER FACTOR CONTROLLER CUTS THE COST OF RUNNING ELECTRIC APPLIANCES BY AS MUCH AS 50% -- AND YOU CAN EVEN SEE THE SAVINGS!

For over a year now, in magazines and newspapers the world over, there have been enthusiastic write-ups on a remarkable new device that can cut your electric bill while helping the U.S. save huge quantities of fuel.

"The NASA/Nola power saver," wrote a Popular Science senior editor, "was developed by Frank Nola at NASA's George C. Marshall Flight Center as an offshoot of a program to reduce power consumption in spacecraft motors. Nola calls it a PFC - power-factor controller. I prefer to call it a power saver, however, because that's what it does.

NASA TESTED IT

According to Clyde S. Jones of NASA, "The device has been tested at Marshall Center on over 40 types of motors, with power savings ranging up to 60%, depending on the loading. The motors tested were both single-phase and threephase, ranging from 1/2 H.P. to 5 H.P. Most motors will show up to 40-to-50% savings when running lightly loaded or unloaded, and some will show 5-to-7% savings at rated load."

NASA's Technical Support Package showed the test results and noted that "The Power Factor Controller applies to induction type electric motors — the most commonly used type in all major home appliances and the most common-

ly used by industry

HOW IT SAVES POWER

Popular Electronics explained it this way: "AC induction motors character-istically run at a nearly constant speed that's fixed by power-line frequency and independent of load and supply voltage. When heavily loaded, the motor draws line current that is nearly in phase with the applied voltage ... Under light load conditions, the motor develops less torque by allowing more lag between the voltage and current. This reduces the power factor while leaving the current essentially the same in magnitude.
"Though the low power factor means

that conversion of electricity to mechanical power is small, the large current causes considerable (heat) losses in the supply lines and motor windings.

This is what reduces efficiency.
"To minimize this waste, Nola's device monitors the motor's power factor and, when it detects light load conditions, it reduces the supply voltage . . . The current, now more nearly in phase with the voltage, therefore does as much useful work as before, but it and the voltage are smaller, resulting in a net savings of electrice power.

THE SAVINGS CAN ADD UP

Like everything else, the cost of electric power keeps going up. Not only is the basic rate you pay going up, the power companies have now added on a "fuel adjustment" charge to help pay for running their generators. In 1980, 1981 and beyond, you'll pay more and more for the privilege of running your electric appliances.

National Aeronautics and Space Administration Patent No. 4,052,648

Right now, the typical consumer pays about \$8 per month to operate a 16.5 cu. ft. frost-free freezer . . . \$10 to run a 17.5 cu. ft. frost-free refrigerator . . . \$8.25 for an attic fan operating 12 hours a day and about \$60 for an air conditioner used during summer months. It's not hard to figure out what you're paying per year just to run one of these appliances. And in many parts of the country, the cost is even higher.

That's why Nola's power saver can soon pay for itself, then start reducing your electric bills - the amount of savings, of course, depending on which appliance(s) you usetit with.

There's just one catch. Until now, the device has not been available - except for industrial models prices at \$80 or more

INTRODUCING THE WATT WIZARD

Cynex, an American manufacturer of electrical and electronic products and a prime contractor for the U.S. Government, has been licensed by NASA to manufacture Frank Nola's power saver.

Cynex calls it the Watt Wizard. "The Watt Wizard," sa Beauchea, the firm's Marketing Director, regulates the voltage fed into an induction motor, reducing or boosting power as required, when loads go up or down. Simply stated, it makes motors run more efficiently, especially when idling. It reduces motor heat, affording longer motor life and reducing the amount of air conditioning required for cooling (rooms) in summer months. It saves electric power, because kilowatt hours are greatly reduced. And it causes the motor to run quieter.

SIMPLE TO USE

Cynex makes several models of the Watt Wizard (all with solid state design), including the 110 V AC plug-in model we're offering. It's for single phase fractional H.P. motors (less than 1 H.P.) which is the type used in most made-forthe home freezers, refrigerators, window and attic fans, swimming pool pumps, furnace fans, vacuum cleaners, sewing

machines, power drills, etc.

Simply plug the Watt Wizard into any electric outlet, then plug the appliance into the Watt Wizard. There's no wiring required. Unlike some competitor's models (if and when available), the appliance does not have to be turned on before being plugged into the power saver. You can leave the appliance whether on or off - plugged into the Watt Wizard all the time. Or you can move the Watt Wizard to various locations, depending on which appliance is being used. (Better yet, order several Watt Wizards.)



Air conditioners, washers and dryers require wire-in model. If you lack mechanical skill, you probably need an electrician to install it. We also offer it in 220 VAC single or three-phase.

ADVANCE FEATURES

The Watt Wizard also includes two more unique features. It's fused, so if you accidently overload the device, it won't burn out. Just change the fuse, which is available at any auto supply store.

And the Watt Wizard features an LED readout, so you can actually tell, at any moment, exactly how much power you're

saving — 10%, 20%, 30%, 40% or 50%.
There's a "Power On" light, too. And the Watt Wizard comes with the manufacturer's 1-year limited warranty.

LOW COST - AND A TAX CREDIT

We're offering the Watt Wizard for only \$39.95, with immediate delivery. Want two? Then it's just \$37.95 each. Or splurge and get three at \$34.95 each. Wire-in models for heavy duty motors are \$6 more for each unit. Add just \$2.50 postage/handling for each order (not each unit).

And next year, when you fill out your tax return, you can deduct a full 15% energy tax credit - for additional savings.

30-DAY MONEY-BACK GUARANTEE

Try the Watt Wizard for up to 30 days. If not completely satisfied, return it

(insured) for a full refund.

The sooner you send for the Watt Wizard, the more you can save on your electric bills. To order, send your check or money order to the address below. Or charge it to your Visa, MasterCharge, American Express or Carte Blanche credit card. If using your charge card, you can also order via our toll-free phone

800-257-7850

(In New Jersey, Call: 800-322-8650) N.J. residents, add 5% sales tax.

Or mail your order to:

Dept P4, Lakewood Plaza Lakewood, N.J. 08701



The Imagination People®



Entertainment Electronics

By Harold A. Rodgers
Executive Editor

Pseudoacoustics

THE listening environment, it has been said, is the final frontier of high fidelity. While its finality as a domain of endeavor may be in doubt, its importance to the faithful rendition of music is undeniable. This is borne out to a degree by the increasing number of signal-processing devices-graphic and parametric equalizers and delay "boxes"-addressed to the improvement of room acoustics and the emergence of loudspeakers designed to couple to room boundaries in ways that are close to optimum. The quadraphonic era itself can be seen as an expression of concern with room acoustics.

Most of the attention allotted to the listening room has been based in conventional wisdom: Is the frequency response at the listening position essentially flat? Is the reverberation time of the room correct? Do the speakers have "good" dispersion (whatever that may be)? While these approaches have yielded some worthwhile results, they have rarely been completely satisfactory. It seems now that there is another, possibly more productive, way of looking at the entire problem.

Using Psychoacoustics. In the early 1970s, the researchers M.R. Schroeder, D. Gottlob, and K.F. Siebrasse investigated what people actually heard in concert halls and what they prefer to hear. This they did by recording music in over 20 European halls using a dummy head with microphones as its "ears." The recordings were then played back in an anechoic chamber to simulate the sound of the concert hall.

In actuality, carrying out this simulation is far from a simple task. If the sound is reproduced for the listener via headphones, it tends to become localized inside his head and does not remain stationary with small shifts in head position. Loudspeaker reproduction, an alternate possibility, allows crosstalk from the right channel to reach the left ear, and vice versa. Solution of the "inverse scattering" problem for sound diffraction around the human head allows this crosstalk to be cancelled.

Data amassed from analysis of listener preferences establish that after

sufficient reverberation, good bass response, and freedom from echoes, the most important parameter associated with a good concert-hall location is that the signals reaching the two ears be highly dissimilar. To put it another way, the signals at the left and right ears should show a low cross-correlation. This is an interesting result, and if we permit ourselves to speculate that listeners retain a similar preference for low interaural correlation when listening to their stereo systems, it may have important ramifications for listening-room acoustics.

A New Type of "Box". If the approach to the "inverse scattering" problem used by Schroeder et al sounds familiar, it may well be because the "Sonic Hologram Generaincluded in the Carver preamp works much the same way. Actually, the idea is not new. The earliest mention of it seems to be in a paper by the late Ben Bauer, and workers at JVC have experimented with variants of it as well. Bauer discussed it at the same time he introduced his well-known headphone crossfeed circuit to simulate loudspeaker listening via headphones. He noted that the process could be reversed to give a headphonelike experience via loudspeakers, but apparently did not create a working prototype.

Carver's introduction of interaural crosstalk cancellation to commercial reality was a breakthrough in the sense that sonic enhancement comparable to, and in many ways superior to, what could be achieved by quadraphonics and time delay was now available from just two channels, not four. Since that time, others have developed processors designed to produce improved stereo from two channels. One of these new devices is the Omnisonic Imager, made by Omnisonix, Ltd., P.O. Box 307, Wallingford, CT 06942.

Where Carver has specifically stated that the operation of the Hologram depends on the use of delayed signals crossfed between the channels and phased to cancel interaural crosstalk at the listener's ears, Omnisonix makes no such claims. The Omnisonic Imager is said to "create a . . . sound environment that al-

lows the listener to experience what amounts to three-dimensional sound reproduction "

On the basis of subjective experience, I can attest that the Omnisonix product works quite well. It seems to remove virtual sound sources from the plane of the loudspeakers and distribute them at various positions in the listening space, adding a sense of front-to-back dimension at the same time. At times, some sounds appear to come from in back of the listener, which is a startling effect, given that sound is being radiated only from the front. Another effect the device produces is a greatly increased sense of ambience or "spaciousness." As one might expect from a modern electronic device, no traces of audible noise or distortion sully the Omnisonic Imager's output.


On comparison of the Omnisonix and the Carver, I found no immediately obvious basis for concluding that one sounds more "right" than the other, but the two sound quite different. The Omnisonix has the edge on dramatic ambience, while the Carver produces a wider stereo image and a somewhat more definite location of sound sources. Both sound best at the "sweet spot" midway between the speakers, but where the Carver image deteriorates quickly as one moves from that favored location, the Omnisonix is more tolerant of off-center location. Bass boost, unintentional in the Carver but purposeful in the Omnisonix, is characteristic of both; in each I preferred to cancel this with tone controls as best I could. Interestingly, although it is not clear why this should be the case, the devices are compatible and produce interesting effects in combination. Explanations of how these arise will have to wait until both companies reveal more de-



The Omnisonic Imager.

tails about how the products work. All we know of the Omnisonic Imager is that it uses interchannel crossfeed and bass boost.

The Ambient Benefits. Curiously, both of these devices, although capable of optimum effect only for a listener at a fairly precise location in the room, enhance the sound at other locations too. Clearly, this cannot be a result of crosstalk cancellation, for



If lately your favorite recordings sound like they're gradually

unrecording, it could be the tape they're on.

You see the oxide particles on some tapes just aren't bound on very well. And when the oxide particles come off, your music could come off sounding faded and weak.

Maxell, however, has developed a unique binding process that

helps stop those oxide particles from taking

a hike. We also polish our tape to a mirror finish to reduce friction, the major

cause of oxide shedding.

So with Maxell, even if you play a tape over and over, the music won't disappear before your very ears.



IT'S WORTH IT.

CIRCLE NO. 36 ON FREE INFORMATION CARD





400 electronic kits:

Stereo components, color TV's, computers, test instruments, electronics educational programs, amateur radio gear — things you've always wanted, now at low kit prices.

Discover the fun of kit

relax in your spare time, resulting in beautiful things you'll be proud to have in your home. And it's easy. The famous Heathkit illustrated manuals make it easy for anyone to build reliable craftsman-like kits.

Send today!

It costs nothing to discover the complete line of Heath electronic kits. Don't miss it. Clip and mail the coupon

Heathkit

If coupon is missing, write: Heath Company, Dept.010-672 Benton Harbor, MI 49022

Heathkit	Heath Company, Dept. 010-672 Benton Harbor, MI 49022
Send my free Heathi I am not currently re	kit Catalog now. ceiving your catalog.
Name	
Address	
City	State
CL-730	Zip

CIRCLE NO. 29 ON FREE INFORMATION CARD

this cannot be accomplished more than a short distance away from the intended location. Corroborating this conclusion is the observation that a noticeable change is heard in headphone listening when these devices are used, and significant interaural crosstalk, of course, cannot arise under these conditions at all.

On the basis of listener preference for relatively uncorrelated signals at the ears, it is possible to conjecture that in each of these systems, the crossfed signals make the left and right channels less correlated than they otherwise might be. As a result, the "acoustics" of the recording, stereo system, and room in combination improve. Interesting too is the fact that low ceilings—one of the factors found to create strongly correlated reflections in concert halls-are common in living rooms. As the Omnisonic and Carver processors, unlike that used by Schroeder and co-workers, are not intended for use in anechoic chambers, their designers may have had to take room reflections into account. Compensation for such reflections may well improve the acoustics at many points in the room.
Whatever the exact explanation of

Whatever the exact explanation of the workings of these devices, they are certainly enjoyable. Another tantalizing property that we've noted in them is the ability to make near-field listening (sound sources within a few inches of the ears) more plausible. A report on that will come in the future. Also on the way is an image-enhancement box from Sound Concepts.

Some Thoughts on Signal Processing. Recently, while listening to a dbx-encoded disc, I heard something in the dynamics of the music that seemed a bit strange. My first "Aha-something was: fooled that box into making a false transient." Some reflecting on this convinced me that this was not necessarily a fair conclusion, as the only reason I had fixed on that particular transient was that I hadn't expected it to sound that way. Considering the very short time for which I had heard it, to conclude that the transient was not as the conductor and engineer had planned was rash. Were it otherwise, any unexpected happening in a recording could be dismissed by the listener as an error.

If there is any lesson that is to be learned here, it is that full enjoyment of a signal-processing device depends on trusting it implicitly. Most manufacturers of these devices have not told us enough to inspire such trust. Even demonstrating a double-ended compander (a la dbx, Dolby, or High-Com) against master tapes does not settle the issue, for no manufacturer seems likely to demonstrate his product at its worst. Yet the worst-case performance is precisely the point of

greatest interest.

What would help, in my opinion, is more information: psychoacoustic theory on which operating parameters are decided, results of tests, simple checks to establish that the equipment is working correctly, etc. Often, in the service of keeping proprietary secrets, such information is concealed. However, releasing more of it to the public could make a substantial contribution to credibility.



DUKAS: The Sorcerer's Apprentice; CHABRIER: España; DEBUSSY: Fetes from Nocturnes; and Prelude to the Afternoon of a Faun. Zoltan Rozsnyai conducting the Philharmonica Hungarica. M & K Realtime Records RT-202 (dbx PS-1005). This is another of the new digital recordings, preencoded in the dbx compander format and playable only with a dbx decoder. This disc makes good use of the fact that dbx processing allows lower cutting levels, for its loudest passages are free of the incipient signs of strain heard from even fine phono cartridges when recorded velocities get too high. Let the system gain wiggle instead of the stylus. The sound of the orchestra is very well captured, and the performances are, in general, very neat as well as expressive and elegant. But here, as elsewhere in specialty discs, the tendency to produce excerpts rather than whole selections and keep the program "light" is still evident.

JON JARVIS: EVOLUTIONS I. Crystal Clear CCS-8004. Each side of this album consists of a single, nonstop free improvisation. There are some nice moments in the music, and some luscious, well recorded piano sound, too. It may be that I am missing the essential spontaneity of the work, but I found the arbitrary sequences of musical ideas a bit distracting and in need of some unification. The music darts, dodges, and changes direction as though it were the background for an animal cartoon (there he is running from the dog . . . now climbing . . . now falling . . . whew, safe home at last), but without the . whew, cartoon. It is unfortunate that Jarvis didn't tell what he was improvising on. That would let the listener into the game too. Th-th-that's all folks!

POPULAR ELECTRONICS



gets you up and running the very first night... with your own TV for a video display. \$99.95 ELF II includes RCA 1802 B-bit microprocessor addressable to 64k

two digit hex output display, stable crystal clock for timing numoses, RCA 1861

video IC to display your programs on any video monitor or TV screen and 5-slot

Master EUF II's \$99.95 capabilities, then expand with GIANT BOARO KLUGE BOARO ...4k RAM BOAROS...TINY BASIC .. ASCII KEYBOARO LIGHT PEN ELF-BUG MONITOR ...COLOR GRAPHICS & MUSIC SYSTEM

TEXT EDITOR . ASSEMBLER. DISASSEMBLER VIDEO DISPLAY BOARD

BREAKTHROUGH!

Netronics proudly announced the release of

the first 1802 FULL BASIC, written by L.

Sandlin, with a hardware floating point RPN math package (requires 8k RAM plus ASCII and

video display boards), \$79.95 plus \$2 p&h. Also available for RCA VIP and other 1802 systems

Regardless of how minimal your computer background is now, you can learn to program an ELF II in almost no time at all. Our Short Course tin Micropro-

cessor & Computer Programming - written in non technical language-guides you

through each of the BCA COSMAC 1802's canabilities so you'll understand

everything ELF II can do. and how to get ELF II to do it! Oon't worry if you've

been stumped by computer books before. The Short Course represents a major

advance in literary clarity in the computer field. You don't have to be a computer

engineer in order to understand it. Keyed to ELF II, it's loaded with "hands on"

illustrations. When you're finished with the Short Course, neither ELF II nor the

In fact, not only will you now be able to use a personal computer creatively.

you'll also be able to read magazines such as BYTE INTERFACE AGE POPULAR ELECTRONICS and PERSONAL COMPUTING and fully understand the

articles. And, you'll understand how to expand ELF II to give you the exact

If you work with large computers, ELF II and the Short Course will help you

\$99.95 ELF II includes all the hardware and software you need to start writing

and running programs at home, displaying video graphics on your TV screen and

designing circuits using a microprocessor - the very first night-ewen if you've

ELF II connects directly to the video input of your TV set, without any addi-

tional hardware, Or, with an \$8.95 RF modulator (see coupon below), you can

ELF II has been designed to play all the video games you want including fascinating new target/missile gun game that was developed specifically for ELF

II. But games are only the icing on the cake. The real value of ELE II is that it gives you a chance to write machine language programs—and machine language is the fundamental language of all computers. Of course, machine language is

only a starting point. You can also program ELF II with assembly language and

tiny BASIC. But ELF It's machine language capability gives you a chance to

develop a working knowledge of computers that you can't get from running only

Get Started For Just \$99.95. Complete!

connect FLF II to your TV's antenna terminals instead.

Board includes area for a ROM version.

Master This Computer In A Flash!

RCA 1802 will hold any mysteries for you

capabilities you need!

understand what they're doing

never used a computer before

nium in expansion hus fless connectors) to expand ELF if into a grant!

and, another great reason for getting your ELF now

ELF II Explodes Into A Giant!

with OMA, interrupt, 16 registers, ALU, 256 byte RAM, full hex keyboard

Write and run programs—the very first night-even if you've mever used a computer before!

You're up and running with video graphics for just \$99.95 then use low cost add-ons to create your own personal system that rivals home computers sold for 5-times ELF II's low price! nre-recorded tape cassettes

ELF II Gives You The Power To Make Things Happen!

Expanded, ELF II can give you more power to make things happen in the real world than heavily advertised home computers that sell for a lot more money. Thanks to an ongoing committment to develop the RCA 1802 for home computer use, the ELF II products-being introduced by Netronics-keep you right o outer fringe of today's small computer technology, it's a perfect computer for engineering, business, industrial, scientific and personal applications.

Plug in the GIANT BOARD to record and play back programs, edit and debug programs, communicate with remote devices and make things happen in the outside world. Add Kluge (prototyping) Board and you can use ELF II to solve special problems such as operating a complex alarm system or controlling printing press. Add 4k RAM Boards to write longer programs, store more information and solve more sophisticated problems

ELF II add ons already include the ELF II Light Pen and the amazing ELF-BUG Monitor – two extremely recent breakthroughs that have not yet been duplicated by any other manufacturer.

The ELF BUG Monitor lets you debug programs with lightening speed because the key to debugging is to know what's inside the registers of the microprocessor. And, with the ELF-BUG Monitor, instead of single stepping through your programs, you can now display the entire contents of the registers on your TV screen. You find out immediately what's going on and can make any necessary

The incredible ELF II Light Pen lets you write or draw anything you want on a TV screen with just a wave of the "magic wand." Netronics has also introduced the ELF II Color Graphics & Music System—more breakthroughs that ELF II ners were the first to enjoy!

ELF II Tiny BASIC

Ultimately, ELF II understands only machine language—the fundamental coding required by all computers. But, to simplify your relationship with ELF II, we've introduced an ELF II Tiny BASIC that makes communicating with ELF II a

Now Available! Text Editor, Assembler, Disassembler And A New Video Display Board!

The Text Editor gives you word processing ability and the ability to edit programs or text while it is displayed on your video monitor. Lines and charac ters may be quickly inserted, deleted or changed. Add a printer and ELF II can type letters for you-error free-plus print names and addresses from your mailing list!

ELF II's Assembler translates assembly language programs into hexidecimal machine code for ELF II use. The Assembler features mnemonic abbreviations rather than numerics so that the instructions on your programs are easier to read – this is a big help in catching errors.

ELF II's Disassembler takes machine code programs and produces assembly language source listings. This helps you understand the programs you are and improve them when required. working with

The new ELF II Video Display Board lets you generate a sharp, professional 32 or 64 character by 16 line upper and lower case display on your TV screen or video monitor-dramatically improving your unexpanded \$99.95 ELF II. When you get into longer programs, the Video Display Board is a real blessing!

Now Available!

- ☐ A-D/I)-A Board Kit includes I channel (expandable to 4) D-A, A-D converters, \$39.95 plus \$2 postage & hand-
- LINII LANGUAGE—A new text-oriented language that allows you to write educational programs on ELF II with speed and ease! Write programs for games, unscrambling sentences, spelling drills, "fill in the missing word" tests, etc.! PILOT is a must for any ELF II owner with children. PILOT Language on cassette tape, only \$19.95 postpaid! PILOT Language-A new text-oriented language that
- ☐ Game Package on cassette tape (requires 4k RAM), \$9.95 plus \$2 postage & handling.

- Clip Here and Attach to Your Order Below!

333 Litchfield Road, New Milford, CT 06776 PHONE ORDERS ACCEPTED!

☐ RCA COSMAC ELF. II. larguage ii. S. a learning breakthrough for engineers and laymer handling (requires 6.3 to 8 volt. AC power ☐ Deluxe Metal Cahina...... Power Supply (required) \$4.95 postpaid

orise approxipatio Total Enclosed \$
□ Deluxe Metal Cabinet with plexiglas dust cover for ELF II (Conn. res. add tax)
\$24.95 plus \$2.50 p&h

□ I am also enclosing payment (including postage & handling) for the items checked below? □ Wisa □ Master Char

Charge

Tom Pffman S Short Course On Microprocessor & Computer | I want my ELF f1 wired and tested with power supply. RCA gramming teaches you just about everything there is to know 1882 User's Manual and Short Course—all for just \$149.95 plus ut ELF if or any RCA 1802 Computer Wintern in non technical \$3.36h programs and produces assembly language source list-ings to help you understand and improve your programs \$19 95 on cassette tape

ALSO AVAILABLE FOR ELF II -GIANT BOARDTM kit with casserie 1/0 RS 232 TTY 1/0 8 bit P 1/0 decoders for 14 separate 1/0 structions and a system monitor/editor **\$39 95** plus

RCA 1802 User's Manual \$5 postpaid

Professional ASCI) Keyboard kit with 128 ASCII

regulator party logic selection and choice of 4 hand shaking Signals to mate with almost any computer \$64.95 plus \$7.96 h.

Deluxe metal cabinet for ASCII Keyboard, \$19.95

plus \$2 50 p8h

☐ Video Display Board kit lets you generate a sharp
professional 32 or 64 character by 16 line upper and
lower case display on your in screen or wideo montrol;
admaniately improving you unexpanded \$99 95 ttf ii
[First inside ASCII keyboard Cabinet] \$89 95
plus \$2 p8h

□ ELF II Tiny BASIC on cassette tape. Commands include SAVE_LOAD. ± × − ()

26 variables & Z. LET IF/THEN INPUT PRINT GO TO GO SUB REFURN END REM CLEAR LIST RUN PLOT PEEK POKE Comes foully documented and in cludes alphanumeric generator required to display alphanumeric paracters directly on your to screen with our additional hardware. Also plays list-hack tope flus a drawing game that uses ELF II is hex keyboard as a joy slick kit mentify required \$14.95 postpard. rawing game that uses ELF (I) is hex keyboard as a jo lick. 4k memory required. \$14.95 postpaid. Tom Pitiman's Short Course on Tiny Basic for ELF.

ELF-BUGTM Deluxe System Monitor on cassel e Allows disp aying the contents of all registers or it to at any point in your program. Also displays 2 es of memory with full addresses. blinking curso tauto scrolling. A must for the serious programmer 195 postpuid.

\$14 95 postpand

Text Eddow on cassette tape gives you the ability insert delete are diffines and words from your program white they are displayed on your video monitor. (Ad printer and you can use ELF, it to type error free letter plus insert names and addresses from your mailing list.) \$19,95 postp.ud

☐ Assembler on cassette tape translates assemb Language programs into hexidecimal machine code to ELF II use Minemonic abbreviations for instruction trather than imperies) make programs easier to real and help prevent errors \$19.95 postpaid

Disassembler on cassette tape takes machine coo

a	play Board plus 4k memory)
	ELF II Light Pen, assembled & rested \$7 95 plus \$1
	p&h
	ELF II Color Graphics & Music System Board kit \$49.95 plus \$2 p&h
е	EEF II connects directly to the video input of your tv
n	set without additional hardware. To connect ELF II to
4	your antenna terminals instead order RF Modulator
) F	\$8.95 postpaid
0	Coming Soon A-D D-A Converter Controller Board and more!
is d	Print
S	Name
)	
	Address
y	
5	City
d	
	State Zip
9	DEALER INQUIRIES INVITED

Account #

SAVE \$9.90—Text Editor: Assembler & Disassembler purchased together only \$49.95! (Require Video Dis

By Netronics

ASCII/BAUDOT. STAND ALONE



Computer FOR ONLY \$14995 Terminal

Netronics ASCII/BAUDOT Computer Terminal Kit is a microprocessor-controlled, stand alone keyboard/terminal requring no computer memory or software. It allows the use of either a 64, or 32 character by 16 line professional display format with selectable baud rate, RS232-C or 20 ma. output, full cursor control and 75 ohm composite video output. The keyboard follows the standard typewriter configuration and generates the entire 128 character ASCII upper/lower case

and generates the entire 128 character ÁSCII upper/lower case set with 96 printable characters. Features include onboard regulators, selectable parity, shift lock key, alpha lock jumper, a drive capability of one TTY load, and the ability to mate directly with almost any computer, including the new Explorer/85 and ELF products by Netronics.

The Computer Terminal requires no I/O mapping and includes Ik of memory, character generator, 2 key rollover, processor controlled cursor control, parallel ASCII/BAUDOT o serial conversion and serial to video processing—fully crystal controlled for superb accuracy. PC boards are the highest quality glass epoxy for the ultimate in reliability and long life. long life.

VIDEO DISPLAY SPECIFICATIONS

The heart of the Netronics Computer Terminal is the micro-processor-controlled Netronics Video Display Board (VID) which allows the terminal to utilize either a parallel ASCII or BAUDOT signal source. The VID converts the parallel data to serial data which is then formatted to either RS232-C or 20 ma. current loop output, which can be connected to the serial I/O

on your computer or other interface, i.e., Modem.

When connected to a computer, the computer must echo the character received. This data is received by the VID which processes the information, converting to data to video suitable to be displayed on a TV set (using an RF modulator) or on a video monitor. The VID generates the cursor, horizontal and vertical sync pulses and performs the housekeeping relative to which character and where it is to be displayed on the screen

Video Output: 1.5 P/P into 75 ohm (EIA RS-170) • Baud Rate: 110 and 300 ASCII • Outputs: RS232-C or 20 ma, current loop ASCII Character Set: 128 printable characte

aBILegryhnaId4080122₀₃7÷5[]|()++ !"#\$%&^()*+,-./0123456789:;<=>? rbodefghijklinnopgrstuurkyz(\)^ abcdefghijklenopgrstuuxyz{i}~

RAUDOT Character Set: A B O D E F G H I J K I M N O P O R S T U V W X Y Z -?: *3 \$ # () . 9 0 1 4! 5 7; 2 / 68 * Cursor Modes: Home, Backspace, Horizontal Tab, Line Feed, Vertical Tab, Carriage Return. Two special cursor sequences are provided for absolute and relative X-Y cursor addressing * Cursor Control: Erase, End of Line, Erase of Screen, Form Feed, Delete • Monitor Operation: 50 or 60Hz (jumper selectable.

Continental U.S.A. Credit Card Buyers Outside Connecticut CALL TOLL FREE 800-243-7428 To Order From Connecticut Or For Technical

Assistance, Etc. Call (203) 354-9375
Netronics R&D Ltd., Dept. PE-7
33 Litchfield Road, New Milford, CT 06776
Please send the items checked below—
□ Netronics Stand Alone ASCH Keyboard/Computer Terminal Kit, \$149.95 plus \$3.00 postage & handling.
☐ Deluxe Steel Cabinet for Netronics Keyboard/Terminal In Blue/Black Finish, \$19.95 plus \$2.50 postage and handling.
☐ Video Display Board Kit alone (less keyboard), \$89.95 plus \$3 postage & handling.
☐ 12" Video Monitor (10 MHz bandwidth) fully assembled and tested, \$139.95 plus \$5 postage and handling.
RF Modulator Kit (to use your TV set for a monitor), \$8.95 postpaid.
☐ 5 amp Power Supply Kit In Deluxe Steel Cabinet (±8VDC @ 5 amps, plus 6-8 VAC), \$39.95 plus \$2 postage & handling
Total Enclosed (Conn. res. add sales tax) \$
Personal Check Cashiers Check/Money Order
□ Visa □ Master Charge (Bank #)
Acct.#
Signature Exp. Date
Print Name
Address
ity
State Zip
Send Me More Information



Equipment Reviews



Hafler Model DH-200 Basic Power Amplifier

by Julian Hirsch

Power MOSFETs in output stages provide awesome current capability.

THE Model DH-200 basic power amplifier from the David Hafter Company is a new design that, in some respects, advances the standards of audio performance. Its salient feature is the use of power MOSFETs instead of bipolar transistors in its output stages. Power delivery is rated at 100 watts/channel into 8 ohms from 20 to 20,000 Hz with no more than 0.002% total harmonic distortion and 0.005% intermodulation distortion from 1 to 100 watts. Rise time is specified at 2 microseconds, and slew rate is given as 30 volts/microsecond.

Unlike the bipolar transistor, whose gain increases as it becomes hotter until it catastrophically destructs, the MOSFET's gain falls off with rising temperature. This makes the MOSFET immune to thermal runaway and greatly simplifies the circuitry needed for its protection. It also eliminates the sonic aberrations attributed to

some of the protective circuits used with bipolar transistors. In the DH-200, a power-line fuse, thermal circuit breakers, individually fused dc power lines to the output stages, and speaker fuses provide all the necessary protection. None of these has any effect on the dynamic operation of the amplifier or its sound.

Finished in flat black, the amplifier measures 16"W × 10½"D × 5½"H (406 × 267 × 130 mm) and weighs 26 lb (11.8 kg). Price is \$299.95 for the kit, \$399.95 for the factory-wired version. Options include: 19" (483-mm) rack-mount panel for \$24.95; an input bridging circuit that converts the DH-200 into a 200-watt mono amplifier for \$24.95; multitap power transformer for operating the amplifier from 100-to-120-volt to 200-to-240-volt, 50/60-Hz power sources (standard transformer is for 117-volt, 60-Hz operation only) for \$25.00.

Laboratory Measurements. The FTC-mandated preconditioning period left the top cover of the DH-200 fairly hot directly above the output transistors but the heat sinks themselves were relatively cool. THD with an 8-ohm load at 1000 Hz was extraordinarily low, reaching a mere 0.003% at 130 watts. (The outputs clipped at about 135 watts/channel.) IM distortion was 0.012% at 130 watts. With a 4-ohm resistive load, THD reached only 0.003% at 170 watts, with clipping at 193 watts.

Normally, to protect 8-ohm speakers from overdrive, the output lines of the DH-200 are fused at 2 amperes; but with low-impedance speakers, 5-ampere fuses can be used with safety. These, of course, limit the maximum continuous output into 2-ohm loads to 50 watts, a level at which THD was only 0.0022%. Short-term output capability was extraordinary—180

HEAR WHAT YOU'VE BEEN MISSING!

Listen with an 801 Omnisonic Imager,™ a quantum leap forward in stereo reproduction!

OMNISONIC IMAGERY" IS HERE!

Our innovative state of the art electronics create a totally unique sound environment never before possible. With an 801 Omnisonic Imager", you can now experience the physiological sensation of what amounts to three-dimensional sound reproduction — what we call omnisonic imagery" — from just two speakers! Sound appears to come from many sources in the listening area, depending on the quality of the signal source. A common reaction is to look about for other speakers. And you don't have to sit rigidly fixed at a focal point between the speakers to enjoy omnisonic imagery"!

RETROFITS TO MOST STEREO SYSTEMS!

Any unit with a tape monitor facility (internal tape loop) can mate with an 801 Omnisonic Imager. It also has a built in tape monitor button so you don't lose your existing tape monitor facility.

The 801 Omnisonic Imager™ works on any stereo source — FM, tapes, and records. You can record selections via the 801 Omnisonic Imager and replay them on conventional home-use stereo equipment.

THREE DIMENSIONS IN SOUND!

Stereo without an 801 Omnisonic Imager™ produces sound from two distinct sources. Music from the speakers arrives at your ear, but most of it falls to the floor. The result is often "muddiness" and loss of presence. Only two dimensions result — volume level and stereo separation.

Stereo with an 801 Omnisonic Imager™ creates omnisonic imagery™ never before possible. Sound seems to come from the near and far. At times, it seems to come from the hear and far. At times, it surrounds you, and appears to come from behind you and below you. The sound never has a chance to fall to the floor. It is so alive with movement that it envelopes you. Three dimensions — wolume level, stereo separation, and omnisonic imagery are apparent with an 801 Omnisonic Imager.

LIFETIME WARRANTY!

You get a lifetime warranty on the active circuitry, and one year on all other components (excluding case and line cord), provided your 801 Omnisonic Imager[®] is used as specified.

CIRCLE NO. 45 ON FREE INFORMATION CARD

Now that you've read all about our 801 Omnisonic Imager, don't you think it's time to hear one? If we have stimulated your interest in seeking the finest sound reproduction in the purest sense, please ask your dealer for a live demonstration. If you have any questions, or need to know the name of the dealer nearest you, call or write to:

MNISONIX,LTD.

P.O. Box 307 Wallingford CT U.S.A. 06492 (203) 239-6213



Dealers – join our rapidly-growing network. Write to our Sales Dept. for details. Visit us in Booth D-22, Lobby Level at McCormick Place at the June CES, Chicago.

Omnisonic Imager", Omnisonic Imagers", "IBX", and Honeybox" are trademarks of Omnisonix, Ltd.

watts into 8 ohms (equivalent to an IHF Dynamic Headroom of 2.6 dB), 312 watts into 4 ohms, and a staggering 478 watts into 2 ohms. Clearly, the excellent performance of the amplifier is maintained even with extremely low load impedances. IHF clipping headroom, relative to the rated 100-watt output, was 1.3 dB at 8 ohms.

The low distortion of the DH-200 was maintained over the full audio bandwidth. Driving 8-ohm loads, the worst-case reading was 0.0012% at 20,000 Hz and rated power.

Frequency response was as flat as we could measure, with less than ± 0.25 dB variation between 20 and 20,000 Hz. Rise time was 2 microseconds, and the slew rate was 33 volts/ microsecond, both figures slightly better than ratings. IHF slew factor was 7.5 With a full-power input drive level, the output waveform began to distort at 150 kHz. Input sensitivity, as rated, was 150 millivolts for a reference output of 1 watt (1.5 volts for the rated 100 watts). A-weighted noise output was less than 100 microvolts, which is better than the rated -90 dB relative to a 1-watt output, or -110 dB referred to rated output power.

User Comment. The test data for the DH-200 speaks eloquently for the excellence of its performance. Even an approximate measurement of the distortion levels in this amplifier requires the most advanced test equipment and special techniques. As for the sound of the amplifier, we can only state that, to us, a really good, properly operating amplifier has none of its own. Under any reasonable listening conditions that we could devise, the DH-200 sounded no different from other high-quality amplifiers to which we compared it. Of one thing we feel certain—it will never limit the sound

Building the Kit

The Hafler DH-200 is the easiest kit I have ever built. Working very slowly and triple-checking each step, I was able to complete it in 6 hours, 15 minutes. The amplifier worked perfectly on its initial trial and thereafter.

I do have some suggestions for anyone building this kit. Attaching the green wire to the RM lug No. 1 in step 43 is better done *before* capacitor CL is installed. In step 45, the 2 ³/₄" wire is a little too short; 3" would be fine.

My biggest complaint is that, while the assembly manual states that soldering leads to the circuit boards is simplified by temporarily removing the boards from the heat sinks, the builder is instructed to attach the heat sinks before the soldering is complete. I found it better to provide adequate working room by temporarily disconnecting the heat sinks. The few minutes required by these extra steps do not significantly lengthen assembly time. —Ed Buxbaum, Art Director

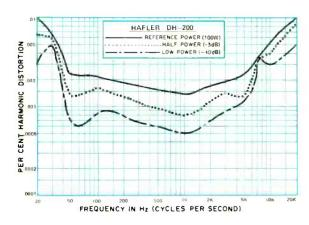
quality of a music system and, hence, deserves the best possible signal source and speaker systems.

One respect in which we would expect the DH-200 to excel (although it would be needed in relatively few home music installations) is its ability to deliver very high currents. We were told by Hafler that the amplifier can drive 10 amperes into a short circuit without damage. (It soon overheats and is shut off by its thermal circuit breakers.) We did not verify this, but in driving almost 500 watts into a 2ohm load without clipping, the amplifier delivered a current exceeding 15 amperes on a short-term basis. Combined with the excellent stability of the amplifier (it is not significantly disturbed by heavy capacitive loads), this current capability suggests to us that it should be able to drive any speaker systems likely to be used in a home music system.

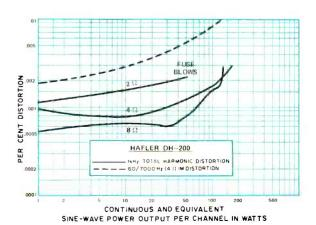
The toughest use test we could devise was to parallel several pairs of speaker systems presenting the amplifier with a load of slightly less than 2 ohms. We drove the speakers at the highest volume levels our ears would tolerate, switching between the DH-200 and another good amplifier of conventional design rated at only slightly less power. When the other amplifier was plainly clipping—and sounding "mushy"—the DH-200 was still delivering clean, undistorted sound. This is a big 100-watt amplifier that might well outperform amplifiers with higher power ratings when load impedances get low.

Considering the extraordinary performance of the Haster DH-200, its price, especially in kit form, makes it something of a bargain. The kit represents one of the easier ways we know to save \$100 when assembling a music system.

CIRCLE NO. 100 ON FREE INFORMATION CARD



Distortion with 8-ohm load for three power levels.



1000-Hz THD, both channels driven, left measured





Vector Research VCX-600 Cassette Deck

THE Vector Research VCX-600 is a deluxe three-head cassette deck with a logic-controlled two-motor transport. Among its operating conveniences is a MEMORY system for automatic stop or replay when the tape has rewound to a 000 index counter reading. Rewind can be made to occur automatically at the end of a tape, permitting automatic repetition of a tape in whole or part.

The VCX-600, which is compatible with metal tapes, has a vernier bias adjustment for optimizing performance with different tape formulations. A programmable music search feature gives fast access to up to 8 recorded selections per cassette. Recording and playback levels are indicated on parallel rows of fast-responding green LEDs from -20 dB to 0 dB, with red LEDs from 0 to +8 dB.

The Vector VCX-600 is finished in black, with clearly contrasting white panel markings. Its overall dimensions are 173/k" W × 55/k" H × 143/4" D (440 × 142 × 375 mm), and it weighs 22 lb (10 kg). Suggested retail price is \$750

General Description. The door over the cassette well is opened by pushing the EJECT button. Small momentary-contact pushbuttons, whose functions can be duplicated by an optional, plug-in remote-control accessory, actuate the transport solenoids. Lights adjoining the buttons show the recorder's operating mode. It is possible (except while recording) to go from any mode to any other without first using the STOP button.

With the recorder in PLAY, pressing either the REW/RVW or the FF/CUE button moves the tape at high speed, allowing modulation on the tape to be heard at a low level to aid in locating specific passages. When the button is released, the machine returns to PLAY. For normal FAST FORWARD or REWIND, the tape is first brought to a stop and one of the fast-speed buttons is touched momentarily.

The MEMORY system stops the tape when it has rewound to a 000 index counter reading. If the AUTO PLAY button is also engaged, the machine goes immediately into PLAY. In addition, AUTO REWIND automatically switches the machine to REWIND at the end of a tape.

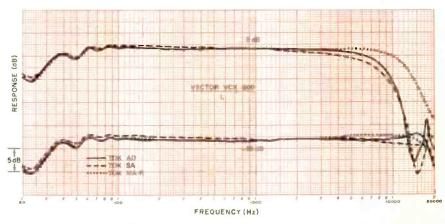
When MUSIC SEARCH is touched (in normal PLAY) a warning light on the panel starts to blink. A touch of REW/RVW or FF/CUE will, respectively, cause the tape to rewind to the beginning of that selection or advance to the beginning of the next selection; the recorder then goes back into normal PLAY

A system called PROGRAMMABLE MUSIC SEARCH is controlled by buttons marked from 1 through 8, plus CLEAR. The user chooses the selections to be played by touching the appropriate buttons before pressing PLAY. The tape advances rapidly to the first selected segment and plays it, after which it advances to the next one, and so on. The program can be erased at any time by touching CLEAR. This feature, like MUSIC SEARCH, operates by sensing the quiet intervals between recorded selections, provided these are at least 3 seconds long.

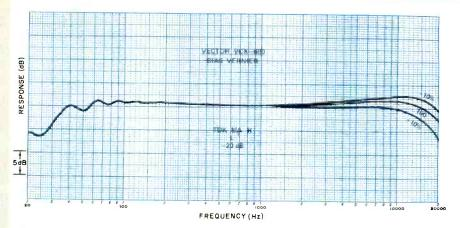
The LED level display reads peak program levels; its 0-dB index corresponds to the standard Dolby level of 200 nW/meter. Concentric knobs with a slip-clutch coupling set the recording levels for the two channels, and there is a separate playback level knob. Switches select bias and equalization for FE, CO, and METAL tapes. Equalization time constants are identified as 70 or 120 microseconds, and bias levels are expressed in terms of relative percentages: FE = 100%; CO 150%; METAL = 250%. A small bias vernier knob adjusts each of these over a nominal ± 10% range.

A single three-position switch turns on the Dolby system, with or without the 19-kHz FM stereo pilot filter. Another switch connects either the SOURCE or the TAPE playback programs to the line outputs.

Laboratory Measurements. The Vector VCX-600 is biased for TDK AD (FE), TDK SA (CO), and TDK MA-R (METAL) tapes, which were used for our laboratory evaluation. A 0-dB recording level was obtained with a line input of 55 millivolts; the corresponding playback output was 0.575 volts regardless of tape type.



Frequency response for three types of tape.



Frequency response for MA-R tape showing effect of bias vernier.

Sensitivity of the MIC input was 0.24 millivolts, with overload at a safe 53-mV level.

Recorded at a 0-dB level at 1000 Hz, AD and SA tapes produced about 1% third-harmonic distortion, while MA-R produced 1.4%. The respective levels corresponding to 3% (reference) distortion were +4, +5, and +4.5dB. Signal-to-noise ratio was measured unweighted, with A-weighting, and using the Dolby system with CCIR/ARM weighting, for each of the tapes. AD gave readings of 50.5, 58, and 64.5 dB; SA 53.5, 59.7, and 66.5 dB; and MA-R 50, 59, and 65.5 dB. Noise increase for the MIC input at maximum gain was 3.5 dB, indicating a very quiet microphone preamp.

Erasure of a 0-dB, 1000-Hz recording left a residual signal level of -66dB on SA and unmeasurable levels on the other tapes. Crosstalk between tracks (at 1000 Hz) was -58 dB, with a TDK AC-352 test tape.

Flutter of the transport, measured with a TDK AC-342 test tape, was a very low 0.04% weighted rms (JIS) and $\pm 0.07\%$ weighted peak (CCIR). Speed, measured on the basis of the 3000-Hz tone on the TDK AC-342 tape (whose accuracy is specified as 0.03%) was fast by about 0.9%. FAST FORWARD moved a C-60 tape over its length in 79 seconds; REWIND took 86 seconds.

Record/playback frequency response was measured for each tape with the bias adjustment control at its nomimal (center) setting. At a -20dB recording level, all three tapes gave exceptionally flat response; AD was ± 1 dB from 40 to 17,500 Hz, SA was within ± 0.5 , -1 dB from 40 to

18,000 Hz, and MA-R was within ± 1 dB from 40 to 16,000 Hz. The highfrequency response of each tape could be trimmed slightly with the bias control, but the center settings were close to optimum. We made a check of the METAL setting with Scotch Metafine and found that a -10% bias gave results much like those obtained with MA-R tape at the nominal setting.

Substantial differences between tapes were evident at a 0-dB recording level. With AD and SA tapes, the 0dB playback curve intersected the 20-dB curve at 12,500 to 13,000 Hz; MA-R, on the other hand, gave about 15 dB more output at 13,000 Hz than the others, and its 0-dB and 20-dB curves did not intersect within the audio range. The test results confirmed the existence of additional headroom in metal-alloy tapes.

Spectrum-analyzer photographs give a dramatic illustration of the difference between metal alloy and oxide based tapes. The input signal (lower trace in each photo) consisted of 14,000 and 15,000 Hz at equal amplitudes, with a combined peak level equal to that of a 1000-Hz tone that gave a 0-dB meter reading. Frequency scan extends from 0 to 20,000 Hz, with a vertical scale of 10 dB per division. The upper trace is the playback from the recorder. Levels of the 14,000- and 15,000-Hz signals in the playback from the TDK AD and SA tapes are down by 23 to 25 dB compared to the input level. In addition, a large number of odd-order intermodulation products (up to the 13th order) fills the spectrum between 8000 and 20,000 Hz. TDK MA-R gives the two input tones a playback level 18 to 20

dB his dB m_E odd-ora and 7th) and produces only a few Playbac Rroducts (the 3rd few Playbackroducts (the 3rd, 5th, ing test tapes fron of the vex BASF. In generath the VCX. within ±1 dB from tants and the range covered by tants, us-

The LED readout is, and rapidly to short-duratwas reading 100% of steady-s. on the 0.3-second tone burst verify the ballistic response of ters. A standard Dolby level tape a reading of about +1 dB on recorder's indicators. The resolut of the LED segments is about 1 d near a 0-dB reading and from 3 to 5 dB elsewhere.

The headphone output of the VCX-600, which is unaffected by the volume control, is nominally specified for 8-ohm phones. We found the level inadequate to drive phones that, like most high-fidelity models, have impedances of 200 ohms or more.

User Comment. Although the operation of the Vector VCX-600 cassette deck is basically straightforward, familiarization is needed in order to realize the full potential of some of its unusual features. The MUS-IC SEARCH feature allows the attractive option of exploring the content of a tape containing a number of recorded selections, much as one would sample a phonograph record by cueing the pickup manually to the beginning of each band. If a few seconds listening to a taped selection shows that it is not to one's liking, a touch of MUSIC SEARCH and FF/CUE speedily advances the tape to the next selection, which begins automatically.

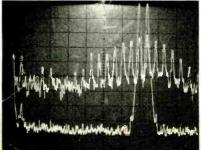
Recording and playback performance of the VCX-600 was first rate. Even such demanding signals as interstation FM tuner hiss could be recorded and reproduced with no audible differences, even at rather high levels. (Such hiss makes a good test signal for fine adjustment of bias.)

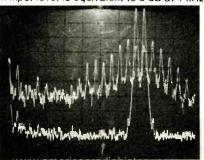
Lower flutter readings than those of the VCX-600 are hard to find, and the S/N with Dolby is very good, with little dependence on choice of tape. The convenience features of the deck and its ability to "fine-tune" bias represent definite advantages. While the VCX-600 is not cheap, it affords excellent value for its price.

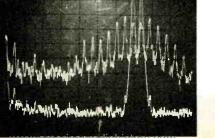
CIRCLE NO. 102 ON FREE INFORMATION CARD

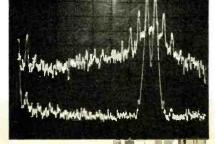
(More Reports on page 29)

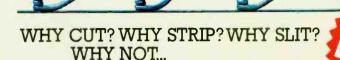
Spectra (upper traces) of playback response from combined 14- and 15-kHz tones for (I. to r.) TDK AD, SA, and MA-R tapes. Peak input level is equivalent to 0 dB at 1 kHz.











JUST WRAP

TOOI

WRAPPING

- AWG 30 Wire
 - .025" Square Posts
 - Daisy Chain or Point To Point
 - No Stripping or Slitting Required UST WRAP
 - Built In Cut Off
 - Easy Loading of Wire
 - Available Wire Colors:
 Blue, White, Red & Yellow

U.S.A.,FOREIGN PATENTS PENDING



traditional Wire-Wrapping

JUST WRAP TOOL WITH ONE 50 FT. ROLL OF WIRE			
COLOR	PART NO.	U.S. LIST PRICE	
BLUE	JW-1-B	\$ 14.95	
WHITE	JW-1-W	14.95	
YELLOW	JW-1-Y	14.95	
RED	JW-1-R	14.95	
REPLACEMENT ROLL OF WIRE 50 FT.			
BLUE	R-JW-B	\$ 2.98	
WHITE	R∙JW∙W	2.98	
YELLOW	R.JW.Y	2.98	
RED	R-JW-R	2.98	
JUST WRAI	JUST WRAP-UNWRAPPING TOOL		
	IUW-1	\$ 3.49	





OK MACHINE & TOOL CORPORATION 3455 CONNER ST., BRONX, N.Y. 10475 (212) 994-6600/TELEX 125091

*MINIMUM BILLING \$ 25.00/ADD SHIPPING CHARGE \$ 2.00/NEW YORK CITY/STATE RESIDENTS ADD APPLICABLE TAX.

CIRCLE NO. 43 ON FREE INFORMATION CARD

PRODUCT GALLERY

Salton

The

Drink

Mixer

A. MIX-IN! This new Salton Drink Mixer gives you the latitude of a bartender or soda fountain specialist. It means quality motor. Very simple and safe. **B. SHEEPSKIN THROW for your** car seat. Choose beige or dark brown plush. Each measures approximately 27" x 40," has straps and loops to keep it from slipping. Beige #51561 \$49:95 (3.50) Brown Plush #51557 \$49.95 (3.50)

business with a high speed commercial Operates on AC. #51549 \$19.95 (2.65)†

C. MUSICAL CHRONOGRAPH plays "Oh, Susannah" when you set the alarm. It's a watch, a stopwatch, a calendar and an alarm. Chimes every hour on the hour if you wish. Shows time, date and features a 6 digit stopwatch function. By Marcel. LCD display, dial light.

#51568 \$79.95 (2.40)†

D. COMPRESSOR PUMP. Could be quite a lifesaver if you have a low tire, or it could be a breathsaver for inflatable boats, toys, pools, etc. All packed inside a molded plastic carrying case. Features include a pressure gauge for accurate air filling. Just plug it into your car lighter! #45094 \$49.95 (3.05)†

E. SAFETY COMBINATION, A smoke and burglar alarm in one portable unit. Just hang the unit over the door, and activate the on/off switch. Separate alarms distinguish smoke from intrusion. Low battery signal, loud 85 decibel horn. 4" x 3" x 6." By Wells Fargo. #45092 \$39.95 (1.95)†

F. CAR VACUUM plugs into the cigarette lighter of your car. From that point you'll be able to reach front and back seats and floors! The unit is 17½" long and the set includes 3 attachments. #51555 \$21.95 (3.30)†







Order by phone! PRODUCT GALLERY Call Toll Free 800-558-8990 SEND ORDERS TO:

Giftmaster Dept. ZE 70 P.O. Box 1692 3825 W. Green Tree Rd. Milwaukee, WI 53201 Print Name Address _Apt. #__ City Attow 3-4 weeks for detivery. State SHIPPING & HANDLING UNIT COST ITEM NO. QTY TOTAL

CHECK METHOD OF PAYMENT

☐ Check or Money Order

☐ Diners Club

☐ Master Charge

Sub Total S

☐ American Express ☐ Visa Make check payable to Giftmaster, Inc. TOTAL S Credit card orders without your signature and expiration date cannot be processed.

Exp. Date Credit Card No

Telephone No. Signature.

ZE 70



Designed for "minimum diffraction" to reduce "boxy" sound caused by surface discontinuities

THE Avid Model 110 is a compact two-way speaker system, suitable for either bookshelf or floor installation. It incorporates Avid's "minimum diffraction" design, intended to reduce the "boxy" coloration that can arise from diffraction of the sound at sharp discontinuities of the cabinet and drivers.

Model 110 is moderately efficient, and is meant for use with amplifiers delivering from 15 to 100 watts of program power. It has an 8" (20 cm) woofer, operating in a sealed enclosure and crossing over at 2500 Hz to a 1" (25.4 mm) soft dome tweeter. There are no external level or balance adjustments. Nominal impedance rating is 8 ohms.

The model 110 cabinet is finished in walnut vinyl veneer. It is $213\%'' \times 121\%'' \times 93\%''$ deep (543 \times 311 \times 238 mm). The snap-on grille is covered in brown cloth. Weight of the speaker is 28 lb (12.7 kg). Suggested retail price is \$145.

General Description. The Avid "minimum diffraction" design is in evidence as soon as the grille is removed. The wooden front of the cabinet is completely finished, and except for the function that the grillework performs in reducing diffraction, there would be no aesthetic objection to operating the speaker without it.

The woofer and tweeter are as close together as possible, and surrounding each is a ring that extends 3/8" in front of the front cabinet surface. In the case of the tweeter, the inner portion of the ring is flared to serve as a matching device for the dome radiator. Avid calls this an "optimum dispersion coupler" and says that it im-

proves dispersion as well as reducing diffraction. The grille cloth is mounted on a 3/8" thick board, cut out to form a junction with the "optimum dispersion coupler" and the similar ring around the woofer. Thus, there is no discontinuity between the front of each driver and the front surface of the grille. Finally, the solid front grille has smoothly rounded nondiffracting

The Avid Model 110 has a rated frequency response of 48 to 20,000 Hz ±3 dB and a nominal impedance of 8 ohms with a minimum of 6 ohms. Polar response curves supplied by the manufacturer indicate relatively wide dispersion over the audio band.

Laboratory Measurements. The mid- and high-frequency response curve of the Avid Model 110 was as flat as our measurement process can show. It varied by only ± 1 dB from 100 to 6000 Hz. A gradual rise to ± 4 dB at 13,000 Hz and a drop to -2 dBat 20,000 Hz relative to the midrange level was actually within our measurement uncertainty. The bass response curve, which probably exceeds the treble curve in accuracy of measurement, was flat within about 1 dB from 200 to 1000 Hz, rising gently to ± 3.5 dB between 60 and 80 Hz and falling off at 12 dB per octave below about 50 Hz. Our composite frequency response curve of the Model 110, made by splicing the bass and mid/high curves together, showed a variation of \pm 3 dB from 43 to 20,000 Hz, slightly surpassing Avid's ratings.

The fine transient response suggested by frequency response such as this was confirmed by our tone-burst measurements. These showed clean,

undistorted bursts throughout the operating frequency range of the speaker, with envelope shapes almost completely independent of microphone position.

At a nominal 1-watt input, woofer distortion was between 0.5% and 0.9% down to 50 Hz, rising to 2.8% at 40 Hz and 5.6% at 35 Hz. Increasing the drive to 10 watts gave typical distortion readings between 2% and 3% down to below 50 Hz, increasing to 8.5% by 40 Hz.

Impedance of the Model 110 was exceptionally constant with frequency, measuring between 7 and 10 ohms from 80 to 20,000 Hz. The maximum of about 28 ohms occurred at the bass resonance frequency of 53 Hz. Sensitivity, for an acoustic suspension system, is relatively high: a sound pressure level of 88 dB at 1 meter is produced from a drive signal of 2.83 volts (1 watt) of random noise in an octave centered at 1000 Hz.

User Comment. Despite the uncertain correlation between measured frequency response and subjective qualities of a loudspeaker, it has been our experience that flat, uniform response is likely to come from any speaker with a really good sound, and vice versa. Thus, we were not surprised by the neutral, transparent sound of the Model 110. Its deep-bass capability is limited, but sufficient to fill a room of moderate size. Although its power ratings (up to 100 watts of program material) are realistic, and we used most of the output of a 200watt-per-channel amplifier on our pair of 110's with excellent results, we would not drive this speaker at sustained high levels, especially in a large room

Perhaps the most outstanding characteristic of the Model 110 is the absence of upper-bass coloration. It is as free of "boom" as any speaker we have ever heard, and rendered male voices with unusual naturalness. If this banishment of "boxiness" can be traced to Avid's minimum diffraction design, the extra effort needed to realize it has certainly been worthwhile.


Installed in midwall positions, a pair of 110's gave a markedly more "open" sound than some fairly similar speakers we had on hand. The measured frequency response of these speakers (except for the low bass) matched that of the Model 110 well, but the difference in spatial character was striking. Perhaps this, too, was because of reduced cabinet diffraction. Whatever the explanation, we liked the results.

It is hard to think of these as "bookshelf" speakers, since there is nothing small about the sonic image they project. Furthermore, their excellent sonic characteristics belie their modest price.

CIRCLE NO. 103 ON FREE INFORMATION CARD

computers

\$140 Gets It All.



We just knocked down the last reasons for not going digital in a multimeter. Fast continuity measurement. And price.

Beckman's exclusive Insta-Ohms™ feature lets you do continuity checks as fast as the analogs. And Beckman's superior technology and experience let you own this beauty for such a reasonable price.

Of course you get a lot more. Like 7 functions and 29 ranges including 10 amp ac/dc current capability. 0.25% Vdc accuracy. In-circuit resistance measurements and diode/transistor test function. Two years' typical operation from a common 9-volt battery. In other words, all the features you want in one hand-held unit of exceptional good looks and design.

With 1500 Vdc overload protection, 100% instrument burn-in, plus rugged, impact-resistant case, you're assured of the utmost in dependability and long-term accuracy. You get a tough meter that keeps on going, no matter how tough the going gets.

So visit your dealer today and get your hands on the DMM that does it all. Or call (714) 871-4848, ext. 8927 for your nearest distributor.

BECKMAN

tions. Among its many features are both hi- and low-resolution color graphics, and a sound synthesizer to add realism to games provided by the company or the ones you create yourself using APF BASIC.

Should education be your bag, and you have been considering using a computer in some way, Radio Shack is willing to lend a hand. It has recently made available a 27-page booklet that briefly describes a microcomputer in the classroom, and provides some guidelines for selecting a system. Although the booklet carries a price tag of \$1.00, it is available free from most Radio Shack retail stores.

Using Your Computer. When you bought your personal computer, and perhaps tried justifying it to your spouse, the first question that probably popped up was: "Now that you have it, what will you do with it?" When the personal computer industry got started, the only answer was to learn about computers. But that has changed a great deal. This is most likely owing to the efforts of software makers such as Personal Software. The goal of this company, whose president is Dan Fylstra, is to provide software that makes the microcomputer really worthwhile to own, in the home and the office.

One of the first things that Dan and his company did was to determine who bought and used personal computers, and for what. Basically, they found that the microcomputer was bought as an entertainment system and for learning purposes.

Among the company's many software offerings are: A backgammontype of game called "Gammon Gambler" at \$19.95 for either the Apple or Commodore PET. This one's a hard one to beat because it thinks along with you and learns with every move. Also in the game field is "Checker King" for the Apple, TRS-80, and Commodore PET. This game is really a challenge, and for \$19.95 will keep you busy for hours.

Although there are more games than the foregoing, Personal Software has other types of offerings. Specifically, it has either developed or acquired software packages that are designed for the professional. These include VisiCalc®, which stands for visual calculator. This package, priced at \$150, is for the Apple, TRS-80, PET, and, by the time you read this, the Atari 800 personal computers.

VisiCalc is a dynamic program that allows you to build tables of virtually any type of data important to you. Further, you can take some form of action on the data by specifying, through user-defined formulas, how each data item is to act with or react to another data item. For example, the total of columns or rows can be

generated or percentages taken of various items and placed into separated data fields, without user intervention.

This software package is only the tip of the iceberg since the company is making all the business-type software inter-compatible. For instance, one of the newly acquired packages is the CCA Data Management system for the Apple (\$99.50) which features In-Sequential Access Method (ISAM) files. This data manager can be used with VisiCalc-created files to allow you to pull various types of data from the individual records. Personal Software has made this package available for the Radio Shack TRS-80 (\$74.50), but without the ISAM

Following the same line is Desktop Plan® (\$99.50) for the Apple computer. This package, like the data base manager, can use the file created by VisiCalc and is intended for financial analysts who want to create models for complex business problems.

According to company spokesman Bill Langenes, two other software systems geared for the professional will be available later this year. These new systems are called TrendCalc®, for statistical analysis, and VisiPlot®, to create graphs of data in various for-



VisiCalc being used on an Apple II.

mats on the CRT or printer. These packages will be for the Apple computer at first, with similar packages for the TRS-80, Atari-800, and PET to be made available at a later date. All the professional programs are geared to work in tandem and give the businessman the flexibility he or she

may be looking for with his micro-computer.

Although most of the programs being developed by Personal Software are for either the Apple or TRS-80, the company does have plans to develop similar packages for the Heath/Zenith H-89 microcomputer. As you read this, VisiCalc is being made available for users of this machine.

Word-processing is another important application for microcomputers. Several different types of editors and formatters are available on the market today. Among the most useful is a formatter named "Textwriter." This software system was developed by Organic Software for systems of the CP/M and Northstar type. However, Lifeboat Assoc. has modified it for a number of systems, including Heath and Radio Shack.

Although this formatter is designed to be used with your system editor (or one of the editors available from Lifeboat), it offers more power than the so-called integrated packages. With the Textwriter system, you can format text in just about any way you want. This includes specifying footnotes. The footnoting is very important because the note goes at the proper loca-

(Continued on page 39)



Finally, a sports car that expresses your individuality, your values. The MiGi II. An elegant, authentically detailed replica of the classic 1952 MG-TD.

Own a sports car custom-built for you. Or take pride in assembling it yourself. The MiGi II is a complete package designed for easy conversion of the dependable Volkswagen Beetle. The lightweight body made of steel-reinforced fiberglass insures years of carefree beauty with no depreciating rust. You'll enjoy improved gas mileage and performance. All from Fiberfab, the world's oldest and largest component sports car manufacturer.

The MiGi II unites classic design, mechanical simplicity and economical operation in a car that will never be out of date. Rediscover the legendary excitement of sports car driving: the MiGi II. Send the coupon today. Or call TOLL FREE now for complete information: 800-328-5671.


Minneapo CALL TOI □ Enclose	ers Cross Road South lis, MN 55416 L FREE: 800-328-5671 d is \$2 for MiGi II color brod d is \$15 for color brochure a	
		,
Street		
City	State	ZIP
	Bus. (o my □ VISA □ Master Char	
Card Number		
Expiration Date		
Signature		

At CIE, you get electronics career training from specialists.

If you're interested in learning how to fix air conditioners, service cars or install heating systems—talk to some other school. But if you're serious about electronics, come to CIE—The Electronics Specialists.

Special Projects Director

Cleveland Institute of Electronics



y father always told me that there were certain advantages to putting all your eggs in one basket. "John," he said, "learn to do one important thing better than anyone else, and you'll always be in demand.

I believe he was right. Today is the age of specialization. And I think that's a very good thing.

Consider doctors. You wouldn't expect your family doctor to perform open heart surgery or your dentist to set a broken bone, either. Would you?

For these things, you'd want a specialist. And you'd trust him. Because you'd know if he weren't any good, he'd be out of business.

Why trust your education and career future to anything less than a specialist?

You shouldn't. And you certainly don't have to.

FACT: CIE is the largest independent home study school in the world that specializes exclusively in electronics.

We have to be good at it because we put all our eggs in one basket: electronics. If we hadn't done a good job, we'd have closed our doors long ago.

Specialists aren't for everyone.

I'll tell it to you straight. If you think electronics would make a nice hobby, check with other schools.

But if you think you have the cool - and want the training it takes to make sure that a sound blackout during a prime time TV show will be corrected in seconds-then answer this ad. You'll probably find CIE has a course that's just right for you!

At CIE, we combine theory and practice. You learn the best of both.

Learning electronics is a lot more than memorizing a laundry list of facts about circuits and transistors. Electronics is interesting because it's based on some fairly recent scientific discoveries. It's built on ideas. So, look for a program that starts with ideas - and builds on them.

That's what happens with CIE's Auto-Programmed® Lessons. Each lesson uses world-famous "programmed learning" methods to teach you important principles. You explore them, master them completely... before you start to apply them!

But beyond theory, some of our courses come fully equipped with the electronics gear to actually let you perform hundreds of checking, testing and analyzing projects.

In fact, depending on the course you take, you'll do most of the basic things professionals do every dayeven use a Digital Learning Laboratory to apply the digital theory essential today to keep pace with electronics in the eighties.

Plus there's a professional quality oscilloscope you build and use to "see" and "read" the characteristic waveform patterns of electronic equipment.

You work with experienced specialists.

When you send us a completed lesson, you can be sure it will be reviewed and graded by a trained electronics instructor, backed by a team of technical specialists. If you need specialized help, you get it fast ... in writing from the faculty specialists best qualified to handle your question.

People who have known us a long time, think of us as the "FCC License School."

We don't mind. We have a fine record of preparing people to take . . . and pass...the governmentadministered FCC License exams. In fact, in continuing surveys nearly 4 out of 5 of our graduates who take

the exams get their Licenses. You may already know that an FCC License is needed for some careers in electronics - and it can be a valuable credential anytime.

Find out more! Mail this card for your FREE **CATALOG today!**

If the card is gone, cut out and mail the coupon.

I'll send you a copy of CIE's FREE school catalog, along with a complete package of independent home study information.

For your convenience, I'll try to arrange for a CIE representative to contact you to answer any questions

you may have.

Remember, if you are serious about learning electronics...or building upon your present skills, your best bet is to go with the electronics specialists—CIE. Mail the card or coupon today or write CIE (and mention the name and date of this magazine), 1776 East 17th Street, Cleveland, Ohio 44114.



Pattern shown on oscilloscope screen is simulated.

Cleveland Institute of Electronics, Inc.

1776 East 17th Street, Cleveland, Ohio 44114 Accredited Member National Home Study Council

.

PE-18

YES John, I want to lea Send me my FREE CIE school cate courses—plus my FREE package of	arn from the specialists in electronics—CIE. alog—including details about troubleshooting of home study information.
Print Name	
Address	Apt,
City	
State_	Zip
Age	Phone (area code)

Check box for G.I. Bill information:

Veteran ☐ Active Duty

Mail today!

We've got it all together.













Boker Crescent Lufkin Nicholson Weller, Wiss Xcelite

Take a quick look round this ad and you'll agree that "All together" is no exaggeration. Whether you're making or mending, cutting or joining, measuring or stripping, there's a Cooper tool that's just right for the job. Don't take chances on tools. Specify Cooper and get'em right the first time!







from Cooper The Toolmaker.



The Cooper Group

BOKER*CRESCENT*LUFKIN*NICHOLSON*WELLER*WISS*XCELITE*
PO. Box 728, Apex, North Carolina 27502 Tel: (919) 362-7511. Telex: 579497.
CIRCLE NO. 14 ON FREE INFORMATION CARD

BASIC PROGRAMMER'S SHEET

BASIC PROGRAMMER'S SHEET

Program Name	ASCII HANDLER	Page/of	Program Nan	ASCII HANDLER	Page 2 of 2
Programmer:	CARL WARREN Date: 4-9	-80 Project nd/name DEMO	Programmer:	CARL WARREN Date: 4-9	-80 Project nd/name DEMO
Program lengti	h in lines:Bytes:	Version of BASIC: TRS-80 1.1		th in lines: 12 Bytes:	
Cross reference			Cross referen		
LINE #	BASIC STATEMENT	REMARKS	LINE #	BASIC STATEMENT	REMARKS
	CLEAR 800:CLS	CLEAR SOME SPACE IN MEM-	70	IF I = 15 THEN 100	GET READY TO PAGE
		ORY AND CLEAR THE SCREEN		1000	IP TEST IS TRUE
20	OPEN "I", I, FN.\$	OPEN FOR INPUT ONLY ON	80	PRINT MS	OUTPUT THE MESSAGE
		CHANNEL NO. 1 THE FILE		-	
		NAME POINTED TO BY THE	90	NEXT I	NOT ATEND KEEP
		VARIABLE FNS, THIS IS	•		GOING
		USED SO THE CALLING			
		PROGRAM CAN NAME FILES.	100	LINE INPUT "DEPRESS ENTE	R PAGE COMMAND
				TO CONTINUE CC \$	
30	FOR I=1 TO 15	COUNT LINES			
				GO TO 30	GO BACK AND RESET
40	IF EOF (1) THEN 120	IF FILE POINTER IS AT			COUNTER I
		END GO TO ENDING			
		ROUTINE	120	CLOSE; END	SEVERAL DIRECTION
					CAN BE HERE IN-
50	LINE INPUT #1 M\$	GET THE MESSAGE			CLUDING A RETURN
		FROM FILE			IF USED AS A
					SUB-ROUTINE
60	MJ = MIO \$ (M\$, 5, 255)	ADJUST THE VARIABLE			
		M\$ TO BEGIN AT STH			
		POSITION (ALLOWS FOR	-		
		SPACES)			
	· · · · · · · · · · · · · · · · · · ·				

A program such as this can be used to call up data stored in a TRS-80.

tion on the page without causing an overflow on the page. Also, should the footnote be larger than the space available on the page, the remainder of the note is passed onto the page buffer for the next page so it appears at the bottom as it should.

The Textwriter package is patterned after larger mainframe-type processors and, consequently, is made for professional use. This, naturally, has two connotations. Yes, there are a number of commands required to make the package work correctly. So it is not intended for use by the average, unskilled worker. Second, the formatter allows the professional bookwriter, researcher, et al, to format his or her copy in a manner that is most suitable for publication.

Features of the system include: chaptering, where the system allows you to name a chapter and provides running heads and title pages; indexing as the text is being built, or at any convenient time (key words or phrases can be identified to be included in an index). Textwriter will not only form the index, but alphabetize it with correct page numbers. These are only a few of the functions in the package, but by themselves they make it worth the \$125.

File Programs. Along the software line, here is a helpful hint for the month.

You may not be aware that you can handle some of your data files in an efficient manner to assist you in the creation of messages, typing letters, etc. You can do this by developing your files with either a program written in BASIC or with your text editor, saving the information in ASCII (so that the information is in the same form in which it was written, without compressing it in anyway).

Files that are saved in ASCII format can then be read using a BASIC program sheet like the one shown here, and manipulated in almost any manner that you want. The program that is shown assumes that you have data saved in a file, in this case on a Radio Shack TRS-80, and want to call it up for some kind of help.

This routine can be incorporated into any one of your programs. With a little imagination, the calling routine can specify parameters to be passed to open different information files. A programming worksheet such as that shown is a valuable item, and is designed by you. Its use will save you moves when designing a program from scratch.

MORE INFORMATION

Further information about products mentioned in this month's column can be obtained by contacting the companies directly.

APF Electronics Inc.

444 Madison Ave.

New York, NY 10022

212-758-7550

Centronics

Data Computer Corp.

Hudson, NH 03051 603-883-0111

Lifeboat Assoc.

2248 Broadway

New York, NY 10024

212-580-0082

LOBO Drives International

935 Camino Del Sur Goleta, CA 93017

805-685-4546

Organic Software

1492 Windsor Way

Livermore, CA 94550

415-455-4034.

4 15-455-4034.

Personal Software, Inc. 592 Weddell Dr.

592 Weddell Dr.


Sunnyvale, CA 94086

Radio Shack Dept. NR-17,

1300 One Tandy Center

Fort Worth, TX 76102

817-390-3272



NOW—the best in Electronics training can cost you less—

No school, large or small, gives you better electronics training than E.T.I. Nor, at a fairer price. Compare quality, price, service, background. ETI has been training men & women for entry into or advancement in electronics since 1909, utilizing the very latest in educational techniques. Only ETI combines Autotext programmed learning, "listen & learn" cassettes and "hands-on" projects designed for learning at home, quickly, easily. Wide course choice.



SEND TODAY for all new FREE catalog or for faster service, use the toll free telephone number below, day or night. No obligation—no salesmen will call.



ELECTRONICS TECHNICAL INSTITUTE
FOUNDED 1909

153 W. Mulberry St., Dept. 10070 Lancaster, Ohio 43130



FOR FASTER SERVICE -TELEPHONE FREE 24 HRS A DAY 1 800 621 5809 Illinois residents - 800 972 5858

ETI Home Study, Dept. 10070 153 W. Mulberry, Lancaster, Ohio 43130
Please rush FREE catalog on electronics opportunities, and training. I'm interested in Basic Career Specialized Advanced
NO SALESMAN IS TO CALL ON ME, EVER.
Name
Address
Ohio Registration NO. 0683H

CIRCLE NO. 23 ON FREE INFORMATION CARD



By Leslie Solomon Technical Director

Hardware

Apple Serial Port. The 7710A Asynchronous Serial Interface allows the Apple computer to communicate with all RS232C serial devices. It is compatible with Apple PASCAL, has full handshaking, supports full or half duplex operation, and uses a DCE-type interface. It also has 14 standard baud rates, bit selection, a programmable control register, software programmable interrupts, and a power-down ROM. It supports interrupt and DMA daisy chains. Address: California Computer Systems, 250 Caribbean, Sunnyvale, CA 94086 (Tel: 415-734-5811).


Video Graphics for \$-100 Bus. The VG100 for the S-100 bus is designed for text-oriented applications. It has totally programmable fonts that allow up to 256 characters to be defined in on-board RAM. This permits musical notes, logic or math symbols as characters. Each 8-bit character may be modified in 256 different combinations-for example, blink, dim, bright, blank, reverse, etc. Other features include 16 grays or 16 colors or combinations (4 colors, 4 intensities). Character field is 9×16 or 144pixels with raster scan line of 621 pixels. Maximum vertical pixels is 704. The entire character field can be changed at one time allowing animation. It is configured in 12K of RAM selectable in three blocks. When none of these are selected, the board occupies no address space. \$645. Address: International Product Dev. Inc., 1708 Stierlin Rd, Mountain View, CA 94043 (Tel: 415-969-6086).

STD-Bus Boards. These three new "do it yourself" boards are size and plug compatible with Pro-Log 7801.2 and 3, Mostek MD-SBC-1, or other systems using the STD bus. The 4610 board (\$18.95) is designed for soldered interconnections and can mount up to twenty 16-pin DIP's or combinations of DIP's and discretes. The 4610-2 board (\$18.95) is for Wire-Wrapping and can accommodate up to thirty-five 16-pin DIP's. The 4610-1 board (\$15.95) is unclad except for the edge connector to allow maximum

layout freedom. This board can support up to fifty-nine 16-pin DIP's. Address: Vector Electronic Co. Inc., 12460 Gladstone Ave., Sylmar, CA 91342 (Tel: 213-365-9661).

S-100 Control Panel. This S-100 bus control panel features a 20-key matrix and a 6-digit LED display controlled by on-board 2708 or 2716 EPROM. This permits user-designed firmware to be used. Standard firmware for 8080/Z80 systems are available. \$139.50 with blank keys less EPROM. Add \$55 for 8080/Z80 firmware. Address: Pike Electronics, 8190 Watsonville Rd., Gilroy, CA 95020 (Tel: 408-842-1235).

Color Monitor. This combined color-TV receiver and monitor has a resolution of 300 lines horizontal and 350 lines vertical. In the monitor mode (switch selectable), input impedance is 75 ohms. It also features looping



input for multiple use. The 13" version (VM-1300) is \$449 and the 19" version (VM-1900) is \$575. Address: VAMP, Box 29315, Los Angeles, CA 90029 (Tel: 213-466-5533).

Diskette Head Cleaner. These head cleaning diskettes are manufactured by attaching a lint-free nylon mat to a Mylar substrate. The design avoids damaging abrasion, keeps head wear to within industry standards, and is used in the same way as any diskette. It should be used once per day as a prevention against oxide buildup. \$20 for the 8-inch and minidiskette versions. Address: Lifeboat Associates, 2248 Broadway, New York, NY 10024 (Tel: 212-580-0082).

craft Optical Filter. This black nylon mesh device, held under tension by a plastic frame, prevents ambient light from striking the CRT screen surface and reflecting back to the viewer to cause glare. The overall effect is one of enhanced contrast, apparent improved resolution, no glare and minimal reflections. Nine-inch size for the PET type is \$16.95. 12" for TRS-80 types is \$22.50 and a 15" type is \$25.00. Address: SunFlex Co., 3020 Kerner Blvd, San Rafael, CA 94901 (Tel: 415-456-8482).


POPULAR ELECTRONICS

TRS-80 Listener. The VOXBOX uses a Level II system with 16K of RAM and can recognize a vocabulary of up to 32 spoken words. Words or phrases may be used to enter data, control and instruct the TRS-80 without having to type on the keyboard. The machine-language driver program, three demo programs, a dynamic microphone and a comprehensive manual are included. Available for \$169.95 at Radio Shack Computer Centers and stores.

Hard Disk For Micros. The Lobo Model T, (TRS-80), A (Apple), and S (S-100) disk system provides 10 megabytes of mass storage for these machines. It comes with an IMI 7710 Winchester disk drive, controller, power supply, interface, and software. It requires little or no change in existing software to use, and is interchangeable with conventional floppy disk drives. Mounting can be either rack/slide vertically or horizontally, or it may be placed on a table top. Price is \$4995. Address: Lobo Drives International, 935 Camino Del Sur, Goleta, CA 93017 (Tel: 805-685-4546 or 714-641-1436).

RFI Filters. A new line of ac power outlet boxes features RFI filters and transient voltage protection. Filters operate between 150 kHz and 30 MHz; each outlet is line-to-line (differential mode) and line-to-ground (common mode) filtered and can accommodate 10 amperes. High-voltage transient protection is to 6000 amperes and 8 to 20 microseconds. Energy absorption is 50 joules. A six-foot 3-wire power line is used. Address: PMC Industries Inc., 1043 Santa Florencia, Solona Beach, CA 92075 (Tel: 714-481-7422).

KIM Memory Expansion. The DRAM PLUS expansion board adds up to 32K of dynamic RAM (with transparent refresh) and up to 16K of



EPROM to AIM-65, SYM-1, and KIM-1 computers. Both RAM and ROM are addressable in independent 4K segments and an on-board EPROM programmer is included. A general-purpose prototyping area allows addition of custom circuits. Two 6522 chips provide 32 1/0 lines, hand-

shaking, four timers, and two serial-to-parallel shift registers. It is electrically compatible with the AIM/SYM/KIM bus. \$295 for 16K version (expandable to 32K), and \$395 for 32K version. Address: The Computerist, Inc., Robert M. Tripp, 34 Chelmsford St., Chelmsford, MA 01824 (Tel: 617-256-3649).

Computer Desk. The CompuDesk has a split-level top for elbow-height CRT viewing, and printer height that is eye-level while sitting, waist-level while standing. It has two adjustable shelves and a self-closing door with an attached storage rack for manuals. Convection cooling is used in the shelf area, and a power fan is available for high-heat situations. The desk is constructed from birch plywood with walnut stain finish and Formica tops. \$359, plus freight and packing charge. Address: ComputerGoods, Box 2635, Eugene, OR 97402 (Tel: 503-687-2387).

Studio II Conversion. The RCA Studio II video game can be converted into a basic microcomputer by the addition of ROM and RAM. This package consists of three cards, one for PROM, one for RAM, and the third for a backplane that connects these two boards to the Studio II via the game cartridge slot. The package provides 1560 bytes of RAM and 512 bytes of ROM and includes the Monitor program. Six issues of a newsletter devoted to the Studio II are also included. Address: Aresco, Box 1142, Columbia, MD 21044.

Software

TRS-80 Sort/Merge. DSM is a new disk sort/merge for the TRS-80 I and II. The machine-language program sorts large multiple diskette files on a minimum one-drive or twodrive system. It physically rearranges all records and no key files are required; sorts random files created by BASIC including sub-records spanning sectors; sorts on one or more fields in ascending or descending order with fields in character, binary integer or floating point; and provides optional output field deletion, rearrangement and padding. Sort commands are saved for reuse in production applications. Designed for mailing lists, inventory control, and other business uses. \$75 for Mod I and \$150 for Mod II. Address: RACET Computers, 702 Palmdale, Orange, CA 92665 (Tel: 714-637-5016).

Apple Teacher. The "Teacher Plus" features 17 lessons covering all frequently used BASIC commands, as well as logic techniques. The package also includes Apple Tricks, teaching

INTRODUCING A DUAL TIME CALCULATOR CHRONOGRAPH WRIST WATCH



Casio C-80 \$49.95

It's A Calculator for Business, Shoppers, Students

- · New touch keys allow correct entry by any size finger
- Four function calculator (+/-/×/÷)
- Indicator shows math function in use

It's A Chronograph for Competitors and Sports Fans

- Times to 24 hours with 1/100th second accuracy
- Has time-out feature and also gives lap/split time
- · Gives first and second place times
- Weighs only 1 ounce

It's A Dual Time Watch For Travellers, Pilots, Sailors

- Set second time zone in AM/PM or 24 hour time
- ullet Accurate to ± 15 seconds per month
- Calendar with day of week and date

The Casio C-80 is the ultimate in technology. Its computer brain is protected against shock by a tough polysulfone plastic case. Average battery life is an amazing 15 months. Its mineral glass crystal resists scratules.

Buy with Confidence

We've become a leading media merchandiser by offering advanced technology products, prompt delivery, and a 30-day, no-risk, money-back guarantee. If this product isn't everything you expect, simply return it in new condition in 30 days or less for a complete refund.

Order Today

Charge customers can call toll free 24 hours a day. Order product number 130 .

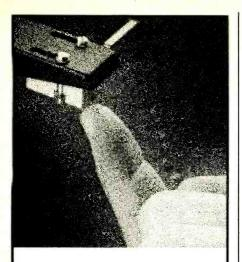
(800) 854-3831 in California (800) 432-7451

DWS marketing international

350-A Fischer Avenue Dept. 86 Costa Mesa, California 92626 (714) 540-4444

Call our toll-free number for quickest service or send your check, money order, or credit card info. Please allow time for checks to clear. We accept VISA, M.C., A.E., D.C. charge cards. Add \$2.50 for insured postage & handling for first product & \$1.00 for each additional product. Califeresidents add 6% sales tax.

© DWS marketing international CIRCLE NO. 21 ON FREE INFORMATION CAR



SC-2 gives your cartridge more than The Finger!

The famous SC-1 stylus brush (standard of the record and hifi industries) now has a synergistic fluid called SC-2.

SC-2 Fluid enhances and speeds cleaning and yet protects diamond adhesives, cartridge mounting polymers and fine-metal cantilevers against the corrosive effects of many other "cleaners."

The Discwasher SC-2 System. Stylus care you can finger as clearly superior.



discwasher PRODUCTS TO CARE FOR YOUR MUSIC

1407 N. Providence Rd. Columbia, Missouri 65201

CIRCLE NO. 18 ON FREE INFORMATION CARD

sound and graphic routines. The system refers to the Apple Manuals and includes tests and problems. The "Plus Teaching Pac" includes a floating-point dictionary and the lessons teach with runable programs. The "Teacher Plus" comes on two linked diskettes for \$59.95, with cassette version \$24.94. The "Plus Teacher", also on two diskettes, is \$34.95. The floating point dictionary alone is \$24.94. and a 12-lesson integer BASIC version of the Teacher is \$19.95 for tape, \$29.95 for diskette. Address: Charles Mann and Associates, Micro Software Div., 7594 San Remo Trail, Yucca Valley, CA 92284 (Tel: 714-365-9718).

CP/M Music System. The MU-SICRAFT Development System uses five machine language programs called Setup. Editor, Waveform Generator, Interactive Play and a fast two-pass compiler. In conjunction with a Newtech Model-6 Music Board, it produces four voices, each with a 7-octave range. It also supports measures, line numbers, repeats, refrains, key signatures, accidentals, microtones, etc. It requires an 8080, 8085, or Z80 S-100 bus with 24K or larger CP/M, a terminal with an addressable cursor, and the Model-6 board. Currently available on 8" single density IBM, North Star and Micropolis Mod II CP/M formats. \$79.95. Model-6 Music Board is \$99.95. Address: Newtech Computer Systems, Inc., 230 Clinton St., Brooklyn, NY 11201 (Tel: 212-625-6220).

Heath BASIC Programs. All 76 programs in the Osborne and Associates book, Some Common BASIC Programs, are now available for Heath cassette systems. All programs will run with any version of Heath BASIC and four require Extended BASIC. The programs include business, finance, math, statistics, plotting and various general-interest applications. Cassette is \$15. Address: J.E. Bracheau Eng. Co., Box 67, Trenton, MI 48183.

TRS-80 Animation. **ELECTRA** SKETCH is an animation and graphics compiler for the TRS-80 that claims continuous, fast action without flicker or jumping. Graphics and text can be combined. One-key commands can control cursor direction, draw, erase, draw vectors, fill in back-grounds with any sequence of characters, create titles, save on disk, recall frame from disk, review all stored frames, change graphics, and print the frame on a line printer. Saved frames can be animated by display in either forward or reverse sequence. Speed can be changed from slow to fast in ten increments. Demonstrations are included. \$14.95. Address: Macrotronics, 1125 N. Golden State Blvd., Suite G, Turlock, CA 95380 (Tel: 209-667-2888 or 634-8888).

6809 Memory/Disk Package. Designed to run under the 6809 FLEX Operating System, this package has a memory diagnostic portion, including random pattern, walking bit, dynamic RAM dropout and convergence tests. All tests are position independent. The disk portion features three diagnostic utilities that report unreadable sectors and structural inconsistencies among the files on the diskette, two utilities for recovering data when the disk directory is not readable, a utility to remove bad or intermittent sectors from free space, retrieve deleted files from the diskette free chain, a single-sector read/write/ modify routine and a copy routine that ignores CRC errors. \$75 on 5" or 8" diskettes. Address: Technical System Consultants, Inc., Box 2570, West Lafayette, IN 47906 (Tel: 317-

Datestones of Ryn. Available for the PET (16K RAM), TRS-80 (Level II, 16K) and Apple (with Applesoft), this fantasy adventure is written in Microsoft BASIC. It allows 14 options, and excellent graphics create a map of the playing area. This is another game in the DUNJONQUEST series, in which the player can compete against another player or himself in a race against time. It comes with a colorful 16-page illustrated manual. \$14.95 at many computer stores or from Automated Simulations, Box 4232, Mountain View, CA 94040.

CMB Word Processor. The Word-Pro III features global functions, instant editing and full documentation retention up to 170 pages on-line. It will global search, replace, and print an entire 170K-byte diskette without operator intervention. It has a complete range of screen positioning commands and over 50 control functions, including center titles, indent paragraphs, set tabs and hyphenate words. Real-time screen editing functions such as delete, insert, erase, move, search, and replace are provided. Letters can be merged and a status line on top of the screen indicates functions in progress. Hard-copy output includes formatting, line spacing, right/left margins, and justification. It operates on the Commodore CBM 2022 and 2023 matrix printers and is compatible with NEC, Diablo and Qume printers. Address: Commodore Business Machines, Inc., 3330 Scott Blvd., Santa Clara, CA 95051 (Tel: 408-727-1130).

The PEARL. This program, called Producing Error-free Automatic Rap-

POPULAR ELECTRONICS

computers

id Logic (PEARL), allows the user to generate customized programs. It generates data fields, edit routines and 1/0 facilities. PEARL produces a combination of source code and precoded utility routines (BASIC source code) and through a series of menus and prompts, allows defining system and report controls, and the interrelationship between data elements and files. It requires CP/M and CBASIC with 48K of RAM. Level 1 for personal computing is \$90, Level 2 for business is \$200. Address: Computer Pathways Unlimited, Inc., 2151 Davcor St., SE, Salem, OR 97302 (Tel: 503-363-8929).


APF Packages. Designed for the APF Imagination Machine, the Space, Size and Surface Guide program can assist the homeowner in problems involving maintenance, covering surfaces and materials required. It can be used for fertilizing, seeding and lawn coverings, wall papering, painting, paneling, or tiling. The program tabulates the amount of material required. It also computes cost difference between products and allows for extra material due to patterns, door and window fittings, and the user abilities. The Personal Business Machine Program allows calculation of financial status and loan amortization, interest and principal payments, interest rates, etc. Both programs are available through catalog showrooms, department stores, and other outlets carrying the Imagination Machine.

Compucolor Utilities. Soundware includes the necessary hardware and software to create sounds on the Compucolor II system. It is programmable from BASIC and melodies of three octaves can be created. \$49.95. Three diskettes called Statistics I, Statistics II and Statistics III are also available. Statistics I includes a regression analysis; capability to plot up to three graphs; and ability to compute and display several measures of central tendency and other quantiles, dispersions, skew, kurtosis, and moment about the mean from grouped or ungrouped data, and a graph program that displays histograms/polygonal graphs for grouped or ungrouped data. Statistics II includes multiple linear regression up to six variables, with or without transforms; polynomial regression using a polynomial of degrees up to five; the fit of binomial, norm, or Poisson distributions to input data; and a chi-squared test. The last element uses data from a set of samples of varying sizes to compute statistics for each sample, to analyze variance between samples, and to provide estimates of the evaluation mean. Statistics III features trend regression, deseasonalization, or other cyclic adjustments and smoothing of a time series; the ability to compute eight types of index numbers for several sets of data with any set used as the data for the base period; or computing capability for variation within or between pairs of data series using Mann-Whitney test and rank correlation. Statistics I is \$24.95, Statistics II, \$29.95 and Statistics III, \$29.95. Address: Compucolor Corp., Box 569, Norcross, GA 30091.

PET Array Handling. Matric, an array handling package, transforms PET/CBM machines into powerful research and teaching instruments. The 5K assembly language program expands Commodore BASIC with 14 new statements. Variations lead to more than 25 distinct operations. A single MATRIC statement displays a matrix on screen and the values can be changed and entered. Another statement transfers data between matrices, transfers diagonals between matrices or fills a matrix with a constant. Other statements transpose matrices, transfer diagonals between matrices or from a matrix to a vector (and vice versa), or fill the diagonal with a constant. Vector and matrix addition, squares, and square roots are provided. Matrices can be inverted and the absolute value of determinant obtained. Eigenvalues and Eigenvectors for symmetrical matrices can be computed. All statements can be used in BASIC programs or entered directly. Many other matrix operations are provided. Versions for 8K, 16K or 32K machines are available. \$125. Address: Cognitive Products, Box 2592, Chapel Hill, NC 27514.



CIRCLE NO. 42 ON FREE INFORMATION CARD



INTRODUCING THE NEW HOBBY-BLOXT SYSTEM.

HOBBY-BLOX™ The new modular circuit building system designed especially for electronic hobbyists.

Until now, hobbyists had to buy "professional" solderless breadboards for their projects and pay "professional" prices. But now there's Hobby-Blox™ a brand new solderless breadboarding system that's not only economically priced but offers far more advantages to the hobbyist.

At the core of the system are two starter packs, one for discrete component projects, the other for integrated circuit projects. Each comes with a number of Hobby-Blox system modules that fit into a tray and an illustrated project booklet which shows you step-by-step how to build ten projects with the existing modules of each pack. Either starter pack is available for under \$7.00.

You can add modules at any time to build new projects or expand on existing ones. The Hobby-Blox system includes 14 separate module packs that can be purchased individually.

Modules include Tray, Terminal Strip Pack, Distribution Strips, Bus Strip, 3 x 16 Terminal Strip, Discrete Component Strip, L.E.D. Strip, Vertical Tray Pack, Speaker Panel Pack, Control Panel Pack, Blank Panel Pack, Battery Holder Pack, Binding

Post Strip, Tray Extender Clips. Modules are priced from \$1.29 to \$3.59.

All modules are color-keyed and letternumber indexed to make circuit building even easier.

The Hobby-Blox system is compatible with DIPs of all sizes and a wide variety of discrete components. Simply plug in your components and interconnect with hookup wire. No soldering, and all components can be used again and again.

How far can you go with the Hobby-Blox system? Take a look at the example on the page to the left and see for yourself.

Then you'll know why we say, "with Hobby-Blox, your only limit is your imagination!"

For a free catalog and the name of your nearest Hobby-Blox dealer call Toll Free (800) 321-9668.

Patents Pending ©A P PRODUCTS INCORPORATED 1980 ©AY PHUDUCID INCOMPUBATED 1300
Prices shown are current suggested U.S resale.



A P PRODUCTS INCORPORATED 1359 West Jackson Street Painesville, Dhio 44077 (216) 354-2101

In Europe, contact A P PRODUCTS GmbH Baeumlesweg 21 • D-7031 Weil 1 • W. Germany

CIRCLE NO. 6 ON FREE INFORMATION CARD

Popular Electronics Tests Magnavox T809 19" Color TV Chassis



AGNAVOX is presenting essentially the same color TV lineup in 1980 that it had last year, with the exception of a "cost-effective" T809-10 and new 13" sets. Otherwise, allowing for the usual cosmetic knob and cabinet changes, the major T809 (19") and T815 (25") console receivers carry over the exciting electronic "firsts" from 1979.

These include the first microprocessor tuner control for channel change and programming, an expanded midband CATV tuning arrangement, as well as its justly famous comb filter, whose 4-MHz bandpass from tuner to cathode ray tube is an industry mark yet to be duplicated.

Other 4-MHz receivers will likely appear among the better TV receivers in time. After all, what's the use of buying a quality TV that won't reproduce full bandpass from a video disc or first-rate broadcast? The same reasoning applies to cable TV: either your new receiver tunes at least the midband cable channels, or you're wasting at least the extra cost of an outboard converter.

outboard converter.

The T809 19" chassis we've chosen for examination this month, which is the basis of 14 new Magnavox color TV models (Fig. 1), includes all of these niceties. It is assembled from nine plug-in modules, an accessible Ushaped mother board, and eight prov-

Popular Electronics

JULY 1980

en integrated circuits, seven of which are ordinary off-the-shelf items available from Magnavox, or distributors. Only the low-level luminance IC on the low-level video (LLV) module is proprietary (a generic number is not yet released). Best of all, six of these ICs also fit the 25" T815 chassis and

"... bandpass of 4 MHz from tuner to CRT is an industry mark..."

can be identified by both semiconductor manufacturer names and specific Magnavox part numbers.

Chassis Features. Three particular features of the T809 deserve special consideration: the dual i-f (intermediate-frequency) strip, the LLV module, and its accompanying comb filter in the top models.

Early versions of the T809 were blessed with a trio of n-channel depletion-mode MOSFETs. Their leakage currents were little affected by ambient temperature and the devices displayed good square-law transfer characteristics and high input impedances. So they are especially useful as low-capacitance feedback amplifiers with negligible cross-modulation. In these 358F3s, charge carriers are always present and flowing unless a reverse gate bias voltage inhibits (depletes) the flow and decreases conductivity.

MODEL T809 CHASSIS LABORATORY DATA

Parameter	Measurement
Tuner/receiver sensitivity	vhf: -60 dBm
(before snow):	uhf: - 48 dBm
Voltage regulation	
(line varied	Low voltage: 24 V (100%)
from 104 to 130 V):	250 V (97%)
	High voltage: 25 kV (97%)
Luminance bandpass at CRT (with comb filter):	4 MHz
S/N at CRT:	38 dB
Horizontal overscan:	13%
Chassis power requirements (signal applied):	105 W
Agc response (smooth swing)	>40 dB
Direct coupling (or dc restoration):	>90%
Convergence:	>85%
Audio bandpass:	50 Hz to 10 kHz

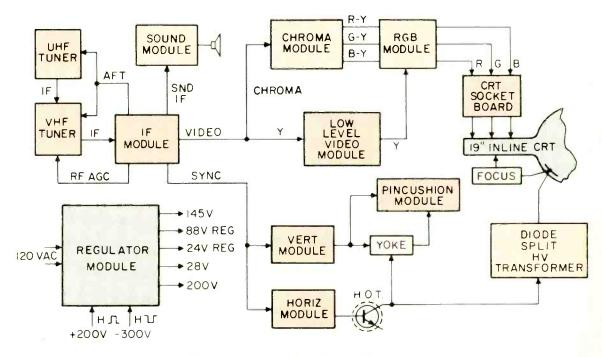
A second gate, of course, makes these metal-gate FETs excellent gain-controlled amplifiers, very similar operationally to multigrid electron tubes.

In the late T809 and T815 chassis, a single IC supplants the discrete MOSFET devices just described, combining i-f amplifier, agc, detector, and video amplifier functions. Happily, it is a solid retrofit for the older i-f module and may be interchanged at will. Magnavox claims that in performance and picture quality you won't know the difference.

A fourth-generation IC, RCA's CA3153G, features improved keyed age response, low noise, good linear-

ity, an internal shunt regulator, and gold chip metalization; and it interfaces appropriately with RCA's CA3139, an aft. It employs a special sample-and-hold (capacitor-charge) circuit that allows fast age response and also reduces vertical sync effects on the video output that could cause undesirable modulation. A special noise configuration is added to reduce age gain during both spikes and overvoltage noise.

The special Magnavox comb filter effectively separates chroma and luminance, while providing a full 330 lines of horizontal resolution (4 MHz) at the high bi-potential 1000 in-line



All artwork courtesy Magnavox.

Fig. 1. Simplified block diagram of the T809 19-inch chassis, on which 14 new Magnavox color-TV models are based.

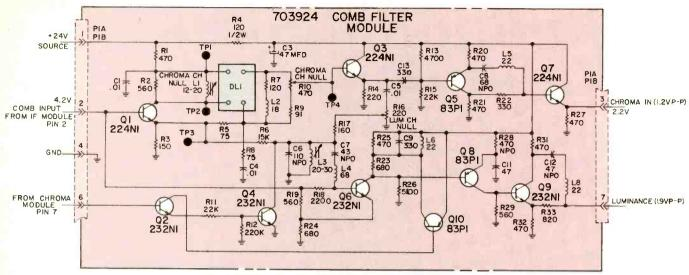


Fig. 2. Schematic of the comb-filter module with chroma defeat and full chroma /luminance circuitry.

picture tube. And greater resolving power makes for sharper pictures. This video bandpass (at the CRT) is the widest of any consumer TV set now marketed in the U.S., based on manufacturer claims. Available with and without comb-filter defeat, the circuit is offered in the lesser version as Module 704203, and with full circuitry as Module 703924. Technically, here's how the comb filter works:

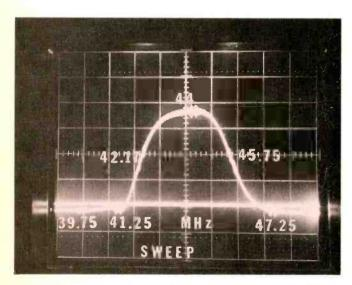
The assembly amounts to a series of amplifiers, a glass delay line (Fig. 2) and a series of LC filters, one of which is adjustable. Composite video applied to the base of QI is output in opposing phases across its collector and emitter resistors. One phase is delayed for a full line width of $63.5~\mu s$ through DLI, with in-phase and out-of-phase components summed across chroma null po-

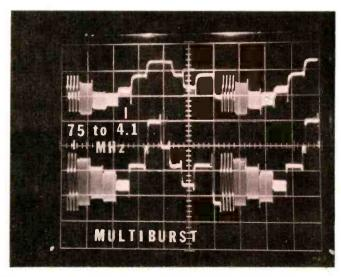
tentiometer *R10*, cancelling out-of-phase luminance to leave only chroma. Follower *Q3* passes this chroma through complementary amplifiers *Q5* and *Q7* for the succeeding chroma processor. As this occurs, a sample of the chroma develops across luminance null potentiometer *R16*, and is filtered by parallel *C6-L3*. It is next applied to the base of *Q6* through a series tuned circuit, *C7* and *L4*, that resonates at 2.95. MHz and passes the chroma double sideband signal (3.08 to 4.08 MHz) to this amplifier.

A second composite video input is also routed to the base of Q6, which acts as the chroma-luminance separator. Since chroma alternates phase every other line, color information at the base of Q6 cancels chroma in the composite signal, leaving pure luminance to be further amplified by pnp and npn complementary amplifiers Q8 and Q9. When only monochrome is

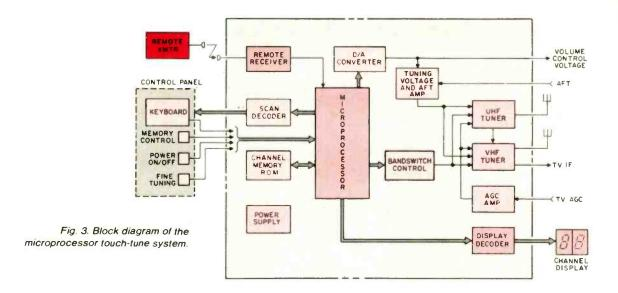
broadcast, a high from the chroma module turns on Q2, which causes gate Q4 to remove all noise and other signals at R6, permitting only luminance information through Q9 to be processed. At the same time, pnp Q10 is turned on, supplying additional current to the collector of Q6 and the base of Q8, ensuring full amplitude luminance output.

The final chassis module of special interest is the low-level video configuration and its still proprietary 612105 integrated circuit. Developed and produced jointly by Kenneth Skinner of Magnavox Consumer Electronics and William Cocke, National Semiconductor, the chip itself contains three luminance amplifiers, a de level shifter, regulator, adder, enhance amplifier, and comparator. Comparison lev-





Scope photos show that the T809 chassis has a 4.1-MHz bandpass at both the video detector and cathode-ray tube and can easily be sweep-aligned.



el is set by an operator preference control, referenced to the back-porch level of the horizontal sync pulse, and compared each time the flyback transformer pulses during its usual 11-12-µs horizontal blanking interval. Any disparity between operatorset de reference and the back-porch clamp will make the comparator charge or discharge an external capacitor, shifting de levels in the luminance-signal path to regain a steady de reference for constant black-level control. De coupling prevails throughout the circuit.

There is also a picture enhancement/dehancement function that originates from a tap on the delay line. When zero crossing of the signal at the particular summing junction reaches midpoint of the luminancesignal transition from low to high, enhancement can be varied by the adjustment of an external sharpness control. With detail signal polarity reversal, however, a dehancement occurs which is useful when signals have been previously overpeaked or when signal/noise ratios are poor.

A picture operator control is common to both luminance and chroma stages and is nothing more than a dc bias set for two pairs of differential amplifiers connected to current source luminance and chroma inputs. Voltages higher or lower than reference biases permit more or less signal current to flow, but a clamp capacitor can compensate for dc current changes so that the output voltage is held constant for various picture and contrast control settings. Additional circuitry prevents double compensation for chroma level variations, ensuring that only Auto Contrast and ICI on the LLV module affect chroma gain.

The Remaining Circuits. The chroma module consists of standard monolithic integrated circuits having

only automatic chroma control (acc). automatic phase control (apc). 3.58-MHz oscillator adjustments, and RGB-Y demodulation. Luminance and chroma recombination occur on the RGB module in the final amplifiers before the CRT. There are preset controls for those who refuse or are unable to tune a color receiver themselves and don't care if fleshtones do expand across picture detail where they shouldn't. There is also a Magnetic Pincushion module, controlled by pulse energy from the vertical windings on the deflection yoke, that straightens raster sides, while top and bottom pincushion correction originates in special torroidal and saddlewound deflection yoke design.

Although this receiver hasn't a self-regulating power transformer—which the author considers advantageous for both initial voltage regulation and line-transient reduction—it does feature an 88-volt regulator for the horizontal output that's switched at the receiver's horizontal rate from pulses developed by the flyback transformer. An SCR in this circuit shuts down the regulator whenever overloads, especially abnormal currents, occur in the horizontal output.

'. . . an unusually fine receiver, even among deluxe models.'

Tuners in these 14 new 19" sets (BK4166 through BK4466) employ diode bias switching (vhf high/low) and Varactor oscillators for both vhf and uhf bands, since back-biased diode capacitance (in Varactors) is sufficient to select channels among

the three groups of frequencies. Discrete voltage tuning does the trick for individual station location, and Magnavox's Touch Tune calculator-like control does the rest, aided by a microprocessor in either local or remotecontrolled receivers (Fig. 3). Channels are placed in a ROM, and there's a scan decoder return to the keyboard. The microprocessor routes information to a D/A converter, bandswitch control, and display (LED) decoder. Midband CATV channels B through I (derived from uhf channels 84 through 91) may be directly tuned since Ch. 69 is the highest channel in broadcast use.

Comments. As the various measurements show, this is an unusually fine receiver, even among deluxe models. Very good color, brightness, contrast, control functions, voltage regulation, and audio, along with outstanding detail and resolution, are all highly positive recommendations.

The luminance gray scale and vertical/horizontal linearity are very good, as are interlace and color fidelity. Serviceability, in addition, should be fairly convenient. Exchange module prices range from \$4.72 to \$65 in regular chassis, and ICs from \$3.32 to \$20.17. Special remote-control modules and ICs are somewhat higher because of their complexity and limited production.

One might like to see a little better than 38-dB S/N ratio at the CRT, a bit more resistance to CB signals on Ch. 2, and the removal of a slight audio lag when channels are changed by remote control. But with up/down and direct-address remote tuning, CATV midband reception, efficient signal pull-in on most stations, a very clean picture, and sharp picture detail through super video bandpass, this new receiver approaches ideal color-TV performance.—Stan Prentiss.

CIRCLE NO. 105 ON FREE INFORMATION CARD

A TOURIST INFORMA RADIO SERVICE

New AM broadcasts provide motorist information on local traffic, road conditions, etc.

BY LEO G. SANDS

THANKS to a recently adopted rul-I ing of the FCC, commuters, tourists, and other drivers around the country are going to be reaping the benefits of a new Tourist Information service. They simply set their car radios to either 530 or 1610 kHz and listen to whatever words of wisdom the local authorities want to put out. Under the new rule (FCC Rule 90.242), a state, county, city, town, village, or similar government entity, or a park district or authority, is eligible to apply for a license to operate a Tourist Information Station. Such a station may broadcast descriptions of local points of interest and news such as road and traffic conditions, where to find lodging, A leaky transmission-line antenna is nonresonant and can be slotted coaxial or two-conductor parallel-wire cable; the latter is similar to TV twin-lead line but heavier. When supported above the ground alongside a road, the cable radiates a signal over its entire length. A cable antenna suspended from the roof of a tunnel or above the roadway of a bridge sends a signal that can be picked up by vehicles below.

It would be impossible for all TI stations to operate on only two frequencies without conflict unless they had adequate spacing. The rules provide that two stations using conventional antennas be at least 9.3 miles (15 km) apart;

where to get a meal, and often more important, where to find an open gas station.

Although intended to be of help to motorists, there low-power radio stations can be used by boaters and private pilots. A boater can use his radio direction finder to take a fix on a TIS station or home in on it. A pilot can use the TIS location as a point of reference and both can listen to weather news broadcast over a Tourist Information Station.

TI stations are likely to be located near airports, railroad stations, bus depots, sports stadiums, and other places where there is often a lot of traffic. They may also be located at important intersections. In addition, a TI station can be used on a bridge or in a tunnel to feed a radiating cable antenna.

The Technical Side. TI stations are licensed in the Local Government Radio Service to an agency of a state, city, or other local government; to a highway, tunnel, or bridge authority or district; or to a park district. Transmitting range is limited by restricting a TI station to a 10-watt AM transmitter with a 15-meter vertically polarized antenna or a 50-watt transmitter whose output is fed to a leaky transmission-line antenna of up to 1.9 miles (3058 m) in length.

For optimum coverage, the vertically polarized antenna should be at least a quarter-wave long—46 m at 1610 kHz or 141 m at 530 kHz. However, by means of a loading coil, a 49' (15-m) antenna can be made to resonate at 530 or 1610 kHz. (Boats have long used 13' center-loaded antennas that are an eighth the height of a full quarter-wave antenna for operation on 2182 kHz, or 138 m, and other medium-frequency channels. Most CB antennas have loading coils that make a short whip the electrical equivalent of a 9' quarter-wave whip.)

two stations using a cable antenna be at least 0.31 mile (0.5 km) apart; and a station with a conventional antenna be 4.66 miles (7.5 km) from another station with a cable antenna. A TI station can be locally controlled at the transmitter site, or it can be remotely controlled from one or more locations.

You will be able to tune in TI stations with an ordinary car radio. Even though their dials are labeled from 54 to 160 (540 to 1600) kHz, most AM radios will actually tune down to 530 and up to 1610 kHz. A radio can be made to tune through this expanded range easily by adjusting its oscillator trimmer and padder circuits.

Additional Benefits. A TI signal can be used as a beacon by pleasure boats for homing and navigational purposes. A TI station at the south end of Manhattan, for example, could serve boats in the harbor as well as motorists approaching the Staten Island ferry and those trying to get through the heavy street traffic.

As TI begins to catch on, enterprising manufacturers are likely to offer fixed-tuned receivers that alternately sample each channel and activate the speaker or give indication when a signal is present on one or the other.

Adaptors for use with autosound systems and CB rigs should start to appear too. Such converters will probably preempt the systems to which they are attached, giving only TI capability when engaged. Eventually systems that automatically scan the TI channels the way modern rigs scan CB channel 9 may be included in CB and autosound rigs.

It is anticipated that TI stations will soon be in operation all over the country. After all, what local government could resist the opportunity to promote the tourist attractions in its area directly to passing motorists?

Brainchild

Festerday — Remember the first Heathkit Analog Computer (1957)? Or the Heathkit Single-Sideband Transmitter (1958)? How about the Heathkit Multiplex Adapter for FM stereo reception (1960)?

Each was a ground-breaking novation for its day. Each was a Heathkit brainchild.

Today — Today's brainchildren nclude the popular Heathkit Alln-One Computer, a complete computer system with disk storage, smart terminal, two Z80 microprocessors — all in one compact unit.

Also rising fast, the Heathkit Screen Star, a new projection TV that brings ogether the best in video technology create the sharpest color picture ever on a six-foot diagonal screen.

Heath imagination applied to microprocessor electronics created the Heathkit Weather Computer. It monipris current weather, tracks changes, ≘tores data — and puts it all at your ingertips.

Tomorrow — Tomorrow's brainchild, ke today's and yesterday's, will combine the newest and the best in electronics to create a new state-of-the-art.

On the drawing boards right now are new designs for amateur radios, audio components, computers, color TV's, test instruments and new educational programs all in easy-to-build, money-saving kits. They'll be appearing soon in Heathkit Catalogs and at Heathkit Electronic Centers. It's one catalog you don't want to be without.

















Heathkit

SEND FOR FREE CATALOG

Write to Heath Co., Dept. 010-674. Benton Harbor, MI 49022.





3X-379

VISIT YOUR HEATHKIT STORE

in the U.S. and Canada visit your nearby. Heathkit Electronic Center where Heathkit products are displayed, sold and serviced. See the white pages of your phone book. In the U.S., Heethkit Electronic Centers are Units of Veritechnology Electronics Corp.







Audio Time Delay Systems

AN AUDIO BUFF is constantly seeking ways to make the sound from his audio system more realistic. That's why there's been a high level of interest in a family of audio components known as audio delay lines or "room expanders." Such a component is intended to create an auditory illusion that simulates the environment in which music is ordinarily performed—a large concert hall, a night-

club, etc.—rather than the sense of being reproduced in a small listening room.

In this three-part series, we present two different types of audio delay lines, either of which can be built by a technically inclined audiophile for a relatively moderate cost. The delay line described this month and next is an analog design. Part three's project employs digital signal-storage techniques.

A Low-Cost Analog Audio Delay Line

BY JOHN ROBERTS

Analog system employs a bucket-brigade device and compansion to provide adjustable delays and wide dynamic range

THE analog audio delay line described here employs a high-performance, "bucket-brigade" analog shift register and a 2:1 compansion system to preserve as much of the input signal's dynamic range as possible. According to its designer, it offers an adjustable delay time of from 5 to 68 ms, a frequency response of 30 to 12,000 Hz (+0, -1 dB), an output noise rating ("A" weighted) of -91.5 dBm at 5-ms delay, and a THD + N content of 1% at 10 kHz. A complete stereo delay-line kit

including an ac or dc power supply and a custom enclosure is available for \$250.

Delay Lines and Reverberation. Perhaps the most significant difference between a large concert hall and the typical home listening room lies in their reverberation times. Reverberation time can be defined as the amount of time it takes for a steady-state sound field to decay to -60 dB relative to the level that existed before the sound source was deactivated. The size

of a room and the materials used to construct it affect its reverberation time.

Because the speed of sound in air is relatively constant (approximately one foot or 0.3 meter per millisecond) for given atmospheric conditions, sound waves travelling in a very large room will experience fewer energy-absorbing collisions with the walls, floors, and ceiling per unit time than will similar sound waves travelling in a small room. Accordingly, sound waves in the large room decay less rapidly.

A listener in a reflective room receives a series of sound waves starting with the wave that reaches him on a direct path from the source. The reflected waves arrive at some time after the direct signal. The human ear derives from these differences in arrival times clues as to the size of the listening space.


When the reflections arrive so soon after the direct wave that they merge with it, the room "sounds" small. By contrast, larger differences in arrival times and more protracted reverberation tell the listener that he is in a large hall.

In operation, an audio delay line accepts signals from the main audio channels, stores them for a given amount of time, and then presents them to a power amplifier which drives one or more speaker systems. The speakers driven by the mainchannel signals are placed in front of the listener, and the speaker(s) driven by the delayed information is (are) placed behind him or off to the sides. The goal is to syn-

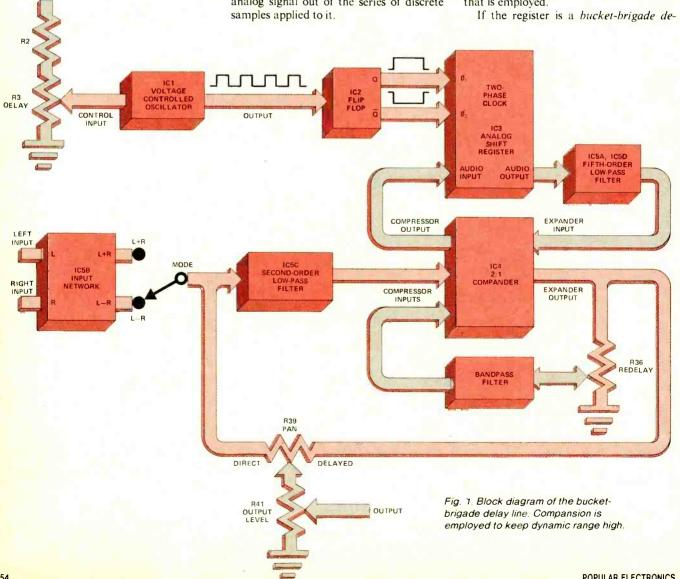
thesize the reverberative characteristics of the type of environment in which the recorded program material would ordinarily be performed.

Delaying the Signal. Various means. electromechanical and electronic, are available for providing delayed signals; but cost, complexity, and space requirements make most of these impractical for use in the home. It seems fair to say that use of delayed signals to enhance home music reproduction was brought about by the availability of purely electronic delay systems.

State-of-the-art reverberation synthesizers derive suitable audio delays by means of analog or digital shift registers. In either method, the audio signal is divided at a given rate into samples that describe its instantaneous amplitude. These are sequentially deposited in a shift register that stores them for a given amount of time. The samples are clocked through the register, the end of which is connected to a circuit that reconstructs a smoothly varying analog signal out of the series of discrete



The difference between analog and digital delay lines lies in the manner in which the input signal is sampled, stored, and reconstructed. In an analog system, the input signal is sampled and its instantaneous amplitude is applied to the input of an analog shift register. What happens next depends on the type of analog shift register that is employed.





Photograph of the author's prototype. The large control knob adjusts vco frequency and, hence, delay time.

vice, the sampled voltage charges a small input capacitor. This charge is then transferred to the first of a long series of storage capacitors by means of a voltage-controlled switch (a FET driven by one component of a two-phase clock). Next, a new sample charges the input capacitor and the first sample is transferred to the second in the string of storage capacitors. The sample in the input capacitor is then transferred to the first storage capacitor; the input capacitor receives a new sample; the sample in the second storage capacitor is transferred to the third while that in the first is transferred to the second; and so on.

This process goes on continuously and the analog samples of the input waveform make their way down the bucket-brigade device in the form of packets of charge being shifted from one capacitor to the next. At the end of the register, a low-pass filter integrates the stacatto sequence of samples delivered to it into a smoothly varying replica of the input waveform.

The second type of analog shift register, the *charge-coupled device*, functions in a similar manner but employs a different method of storing and transferring the analog samples of the input waveform. Instead of using actual capacitors to store the charge packets, a charge-coupled device or CCD employs the equivalent capacitances of a series of MOSFET channels which form under gate structures biased by voltages greater than the MOS threshold.

The MOS elements of a CCD are close enough to each other that the free charge consisting of minority carriers stored in the inversion layer associated with one MOS capacitor (the channel) can be transferred to the channel region of the adjacent device. The transfer of charge is governed by the multi-phase clock voltages applied to the gate structures of adjacent MOS devices. In a CCD, an analog sample of the input signal is stored as a channel charge. Because CCD gates are very small (typically a few square micrometers in area), tiny amounts of charge are involvedusually from approximately 10 electrons (!) to 107 electrons.

In an analog delay line, the amount of delay that is obtainable depends on both the rate at which the samples are clocked through the shift register and the number of storage elements in the register. Current IC fabrication techniques have made possible the construction of BBD or CCD delay lines containing hundreds and even thousands of storage elements. Such devices offer delays as long as 100 milliseconds or more—longer than necessary for most reverberation synthesis applications.

The faster the clock frequency, the shorter the delay and, for a given device, the more closely the output signal resembles the input signal. As a rule, longer delays result in some loss of high frequencies and degradation of dynamic range. Advanced delay-line ICs offer impressive performance in spite of these limitations. For example, the Reticon SAD-4096 employed in the project to be described here has 2048 storage elements, a clock-frequency range of 8 kHz to 2 MHz, and a delay range of 1 millisecond (2-MHz clock) to 250 milliseconds (8-kHz clock). The dynamic range of its output is 65 dB when the clock frequency is a relatively low 20 kHz. The use of compansion can provide even greater dynamic range.

In a digital system, the input waveform is sampled at an appropriate rate. Each sample is applied to an A/D converter which transforms it into a sequence of bits describing its instantaneous amplitude in digital form. Each digital word describes a specific sample and is applied to either a digital shift register or to a RAM, depending on the design of the delay line. If a shift register is employed, the words are clocked through the register at a specific clock rate and eventually appear at its output. If a RAM is used, the words are written into specific memory locations, stored in them for a certain period of time, and then read out of the memory locations in the appro-

As the digital words stream out of the register or are read out of the RAM, they are applied to the input of a D/A converter which changes them back into analog

form. Low-pass filtering smooths out the reconstructed analog waveform. The total delay provided by a digital system depends on the length of the shift register and the rate at which data is clocked through it or on the size of the RAM and the rate at which digital data is written into and read out of it.

Some delay line designs employ delta modulation. That is, the input waveform is sampled continuously and compared to the previous sample. The circuit that processes the input waveform generates an output signal that describes the result of this comparison—whether the input signal has decreased or increased in amplitude, or remained constant. If this is done, only "change" information need be clocked through a register or written into memory, rather than information completely describing the instantaneous amplitude of the input signal at each moment that it is sampled. At the output of the storage circuit, a demodulator reconstructs an analog replica of the input waveform that is low-pass filtered to remove abrupt level changes introduced by the delta modulator.

Design Considerations. A digital system's greatest advantage is that the signal degradation it introduces is fixed and independent of the length of the delay. Once a signal sample has been converted into digital form, it can be manipulated any number of times without loss. The quality of the output signal is affected only by the linearity and dynamic range of the A/D and D/A converters at the input and output.

The dynamic range of a digital system in which the digital words directly describe the corresponding input samples is approximately 6 dB per bit. A 16-bit linear digital system thus offers a dynamic range of approximately 96 dB, but is horrendously expensive. To obtain an acceptable dynamic range using fewer bits, various "nonlinear" coding schemes have been developed.

Analog delay systems bypass the complexities of A/D and D/A conversion but degrade signals more as delays become longer. Because analog shift registers are

more-specialized, lower-volume devices than their digital counterparts, analog registers are considerably more expensive. In the author's opinion, analog systems offer superior price/performance ratios for delays of less than 100 milliseconds. For longer delays, he would give digital systems the nod. As 100 ms was considered a suitable upper limit for delay time in the system, the analog approach was used.

The length of delay required depends on the reverberation times that the designer is attempting to synthesize. In the author's opinion, audibly believable reverberation can be generated by feeding the output signal of the delay device back to the input. The resulting multiple repetitions simulate the arrivals of reflected sounds along paths of different lengths. In such a system, the reverberation time can be calculated from the length of the delay and the gain of the feedback loop. For example, if the signal is delayed 50 ms and the gain of the loop is -3 dB, it will take 20 recirculations of the signal before the output level decays to -60 dB relative to its initial amplitude. The reverberation time is thus one second.

Natural-sounding reverberation can be achieved with a maximum shift-register delay of 40 to 60 ms as long as the recircu-

PARTS LIST DELAY CIRCUIT

C1, C18, C19, C32—0.1-µF, 50-V disc ceramic capacitor

C2—100-μF, 16-V radial-lead electrolytic C3, C13, C16, C25, C27—4.7-μF, 16-V radial-lead electrolytic

C4—0.01-μF, 5% Mylar capacitor C5, C11, C21, C22, C24—100-pF, 5% polystyrene capacitor

C6, C7, C8, C12, C17—1-μF, 25-V radiallead electrolytic

C9, C14—5-pF, 50-V disc ceramic capacitor

C10—2200-pF, 5% polystyrene capacitor C15, C26—0.47-μF, 25-volt radial-lead electrolytic

C20—1000-pF, 5% polystyrene capacitor C23—510-pF, 5% polystyrene capacitor

C23—510-pF, 5% polystyrene capacitor C28—0.0022-μF, 5% Mylar capacitor

C29, C30—470-pF, 50-V disc ceramic capacitor

D1, D2-1N914 diode

IC1—CD4007AE dual complementary pair plus inverter

IC2-CD4013AE dual D flip-flop

IC3—SAD-4096 bucket-brigade analog shift register (Reticon)

IC4-NE570N compander

IC5-TL074CN quad BiFET op amp

J1, J2, J3, J4—phono jacks

The following, unless otherwise specified, are 1/4-watt, 5%, fixed carbon-composi-

tion resistors.

R1, R6, R7-1000 ohms

R2, R10 through R15, R22, R31, R32, R34—100,000 ohms

R3, R36, R41—100,000-ohm, linear-taper potentiometer

R4, R25, R26-3300 ohms

R5-300,000 ohms

R8, R40-100 ohms

R9—75,000 ohms

R16, R17—22,000 ohms

R18, R35—68,000 ohms

D10, D00, D07, D00, 40,000

R19, R20, R37, R38-43,000 ohms

R21-10 ohms

R23-36,000 ohms

R24, R27, R28-15,000 ohms.

R29-62,000 ohms

R30-180,000 ohms

R33-20,000 ohms

R39—10,000-ohm, linear-taper potentiometer

S1—Dpdt pc-mount push-on/push-off switch

Misc.—Printed circuit board, IC sockets or Molex Soldercons, circuit board standoffs, control knobs, suitable enclosure, shielded patch cords, hookup wire, etc.

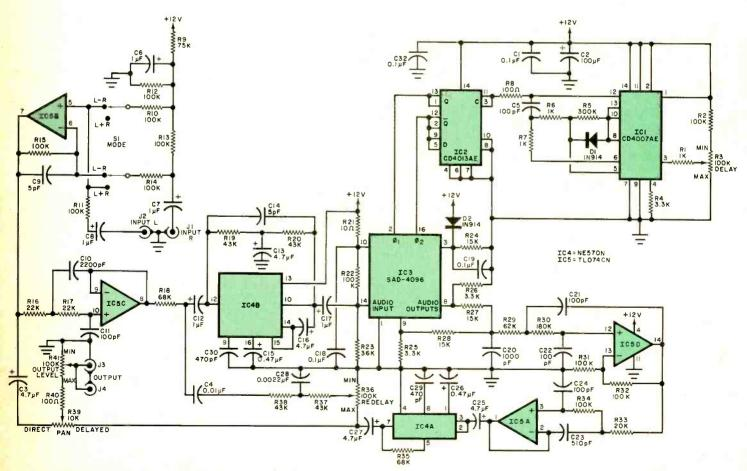


Fig. 2. Schematic diagram of the delay line. Two audio input channels are combined by IC5C into a single channel which is delayed by IC3.

lation loop gain is well below 0 dB. A loop gain of more than 0 dB will make the system unstable.

The bandwidth of the delay line and the rate at which its input signal is sampled are intimately related. Although standard high-fidelity practice would dictate a flat frequency response between 20 and 20,000 Hz, a narrower bandwidth is appropriate for a delay line. The principal reason for this is that natural reverberation generally causes high-frequency attenuation.

Sampling theory indicates that a signal must be sampled at least twice every period if it is to be reconstructed into continuous form without error. The sampling frequency thus should be at least twice that of the highest frequency in the signal. Furthermore, a rolloff caused by the reconstruction process itself results in a response 3 dB down at approximately one-third of the sampling frequency. (This rolloff is in addition to any due to a smoothing filter at the output.)

Any signal frequency greater than one-half of the sampling frequency will stimulate the production of aliases or beat tones that fold back into the useful passband. For example, if a 22-kHz signal is sampled at a rate of only 40 kHz, an alias will appear at 18 kHz. Accordingly, for all of the above reasons, it is good design practice to band-limit the signal to be sampled to about one-third of the sampling rate.

About the Circuit. The Analog Audio Delay Line appears in block-diagram form in Fig. 1 and schematically in Fig. 2. The block diagram shows the principal function stages of the project.

A voltage-controlled oscillator generates a train of pulses at a rate determined by the setting of the DELAY potentiometer. The oscillator drives a flip-flop which provides a two-phase clock signal by means of its complementary (Q and Q) outputs. This two-phase clock governs the transfer of signal samples within the analog shift register.

An op-amp input stage accepts signals from the two main stereo channels and generates either an L+R or L-R output, depending on the position of the MODE switch. A considerable saving in system cost and circuit complexity can be realized by combining the main stereo channels to form one channel of delayed information.

Summing the two main channels before delaying them results in a conventional monaural signal that is then delayed, amplified and reproduced by a single loud-speaker. The usefulness of the L-R mode can be dramatically demonstrated by listening to a stereo FM broadcast. During the musical portion of the broadcast, relatively high levels of L+R or stereo reverberation can be introduced to provide a

KIT AVAILABILITY

The following are available from Phoenix Systems, 375 Springhill Rd., Monroe, CT 06468: complete kit of parts including enclosure for a single-channel, dc-powered-delay line, No. P-25-DLC, for \$145; complete kit of parts including enclosure for a single-channel, ac-powered delay line, No. P-25-DL, for \$150; complete kit of parts including enclosure for a two-channel, ac- or dc-powered (specify) delay line, No. P-25-SDL, for \$250. All items postpaid within continental US. COD orders subject to \$2 surcharge. Connecticut residents, add state sales tax. Information on subassemblies and individual parts will be published next month.


pleasing audio effect. When the announcer's voice is heard, it sounds as if he is talking from the bottom of a well. This can also happen when a centered vocal or instrumental soloist predominates.

The L-R mode, in which the direct center components are cancelled out, can prevent this from happening. An additional benefit provided by the L-R mode is realized because of the common mixdown practice of placing room or ambience microphones and studio reverberation unit output signals away from center. Although it is not possible to completely characterize the differences in sound quality provided by the two modes, the author's experience is that L-R reverberation sounds "softer" or more subtle. The type of music and the particular mix-down will determine which mode is more pleasing.

The signal from the input network is applied to a second-order active low-pass filter with a cut-off frequency of 15 kHz. This prevents foldback/aliasing problems

ter, which permits adjustment of the amount of delayed signal fed back to the input compander, as well as a passive bandpass filter (R37, R38, C4 and C28). The bandpass filter provides additional high-frequency rolloff for each recirculation of the signal and some low-frequency rolloff. The accelerated absorption of high-frequency components simulates the treble loss of natural reverberation; the low-frequency attenuation prevents the reverberant signal from sounding muddy.

Complementary compression and expansion make it possible for the delay line project to have an impressive dynamic range. The rated S/N of the SAD-4096 analog shift register varies from more than 75 dB for its shortest delays to approximately 65 dB for its longest delay time. The compansion employed in this project allows the delay system to have a very large dynamic range. As measured by the author, the IHF "A" weighted noise at the project's delayed output is -91.5 dBm at



that might otherwise occur. A 2:1 IC compressor acts on the filter output before it is applied to the analog shift register. Also applied to the compressor input is a signal component that is provided by the recirculation loop.

Delayed audio signals appearing at the output of the analog shift register are treated by a fifth-order active low-pass filter before being processed by a 1:2 IC expander. This filter smooths out the signal provided by the delay line and suppresses any ultrasonic clock energy contained in it. One portion of the expander output makes its way back to the compressor input by means of a recirculation loop. This loop comprises *R36*, the REDELAY potentiome-

5 milliseconds and -89 dBm at 100 milliseconds. Input-level adjustments are therefore unnecessary.

Output signals are presented to PAN control R39. This potentiometer allows the user to drive the subsequent stages in the signal chain with a fully undelayed audio signal (when the wiper is set to the DIRECT extreme of its travel), a fully delayed signal (when the wiper is set to the DELAYED extreme of its travel), or with a mixture of the direct and delayed versions of the input signal (when the wiper is set between the two extremes of its travel). Potentiometer R41 can be adjusted for the desired balance of front to back sound levels.

(To be continued next month)

THE phase-locked-loop [PLL] circuit has been around for many years now. It wasn't until it was introduced in integrated circuit form to 40-channel CB transceivers, however, that it truly came into prominence. Now it's conspicuously used in other electronic equipment, such as FM tuners and amateur radio gear.

Presented here is cetailed information

on how a PLL circuit works in CB applications, followed by step-by-step troubleshooting analysis of a typical PLL CB system. The principles are applicable to other equipment using PLLs.

why Use PLLs? The switch to PLLs was necessitated by the CB move from 23 to 40 channels. The old system, in which a pank of caystals in a "Crystal-

p exer" aurangement was used, would have been prohibitively expensive. By switching to the PLL, it was possible to synthesize all channel frequencies with just two or three crystals. Increased accuracy and stability were bonuses.

Another advantage of the PLL is that its digital circuitry is compatible with electronic numeric displays, which provide large, easy-to-read numerals.

How a PLL circuit works, how it is used in communication equipment, and how to locate circuit defects

Troubleshooting
Phase-Locked-Loop
Circuits

BY HAROLD KINLEY

omin,

troubleshooting pll-

Actual PLL Circuit. Shown in Fig. 1 is an actual circuit commonly used in many CB transceivers. The one shown here appears in the Boman Model CB-930 transceiver. The total system, including delta-tune and transmit-stop circuits, is composed of five transistors and three integrated circuits. The small boxes in Fig. 1 are used to indicate interconnections to other circuits within the overall system.

Divider *IC1* can be programmed to divide the input frequency present at pin 2 by a divisor selected via CHANNEL SELECTOR switch *S1* This switch provides either 5.36 volts (logic 1) or zero volts (logic 0) to programming pins 9 through 15 of *IC1*.

Each programming pin has a "weight" (value) that increases in binary fashion (each number is twice the previous one) as the pin numbers go down. For example, pin 15 is weighted 1, pin 14 is 2, pin 13 is 4, etc., proceeding down to pin 7 weighted 256. Since pin 7 is permanently connected to 5.45 volts, it is always a 1 hence 256 must be added to the divisor. Pin 8 (which should be 128) is permanently connected to ground, hence it has no weight and can be disregarded.

As shown in Table I, the truth table for the ICI programming pins, each channel has a unique array of 1's and 0's. In the case of channel 1, pins 9, 12 and 14 are selected high (1). Therefore, the divisor is 256 (pin 7) + 64 (pin 9) + 8 (pin 12) + 2 (pin 14) which equals 330, the divisor for channel 1.

Also contained in IC1 is a phase comparator and a constant divider, the latter dividing the input at pin 3 by 1024. Both inputs of the phase comparator are fed with separate 10-kHz signals and the comparator's output frequency is determined by the relative frequency or phase differences between the two input signals. This output is then filtered to obtain a steady dc-level "error" signal that is used to control a voltage-controlled oscillator (vco).

Vco and Mixer. Contained in *IC2* are a vco and a mixer. When two different frequencies are fed to pins 2 and 4, their sum and difference appear at pins 6 and 9, respectively.

The heart of the voo is Varactor diode D1, whose capacitance varies with changes in bias voltage. The oscillator in IC2 is controlled by the external components connected to pin 1. The LC network that parallels D1 also has an effect on the nominal 17-MHz operating frequency of the voo.

Although *IC2* and *IC3* are identical, the oscillator in *IC3* is crystal controlled at 10.695 MHz. The outputs from pin 6 of *IC2* and the 10.695-MHz oscillator

go to IC3's mixer. Their difference appears at pin 9 of IC3.

The basic reference frequency is generated by oscillator Q1, which operates at 10.240 MHz. The secondary of T1 is tuned to the 20.480-MHz second harmonic of the oscillator signal.

Detailed Analysis. Let us use channel 1 (throughout this article) to analyze system operation. Refer to both Fig. 1 and Table 1. Since pin 7 (not listed) is always high, its weight of 256 must be added to the final tally to obtain the divisor on all channels.

Also shown in the chart is the divider input at TP3 (3.300 MHz for channel 1) and the receiver and transmitter outputs at TP4.

The 3.300-MHz signal is obtained as follows. The *IC2* mixer is fed a 20.480-MHz signal from *T1* and another signal from the vco. The latter goes to the mixer at pin 2. The 20.480-MHz signal goes into the mixer via pin 4. The sum and difference of the two signals appear at pins 6 and 9, respectively, of *IC2*.

Calculate the vco frequency as follows. From Table I, the IC2 sum output frequency is 37.660 MHz. Since the vco frequency is mixed with 20.480 MHz to obtain 37.660 MHz, $F_{\rm vco}=37.660$ MHz -20.480 MHz =17.180 MHz. The difference of the vco frequency and 20.480 MHz is 3.300 MHz, which is present at pin 9 of IC2 and pin 2 of IC1. The programmable divider then divides the input by 330 to yield 10 kHz. This 10-kHz signal is fed, within IC1, to one of the inputs to the phase comparator.

The other 10-kHz signal used for the reference is derived as follows. A 10.240-MHz signal from the emitter of Q1 is amplified by Q2 and fed to pin 3 of IC1, where it is divided by 1024. This yields the 10-kHz reference signal required for the reference input to the phase comparator.

The comparator constantly compares the phases of the two 10-kHz signals fed to it, and its output varies with the differences. Since the reference oscillator is crystal controlled, its output is very stable. The frequency of the signal from the vco, on the other hand, is likely to drift. Any drift is interpreted by the comparator as a phase change, which results in an error voltage at pin 5 of ICI.

The error voltage is fed to D1, where it changes the bias (hence, capacitance) and, in turn, changes the voo frequency. The voo "hunts" for the correct frequency. When it finds it, the error voltage stabilizes to keep the voltage-controlled oscillator on frequency.

In the receive mode, the 37.660-MHz signal from pin 6 of *IC2* goes to the first r-f mixer, where it combines with the 26.965-MHz channel-1 signal to yield

10.695 MHz. This is the first i-f. In the second r-f mixer, the 10.695-MHz i-f combines with 10.240 MHz (from the reference oscillator) to yield the second i-f 455-kHz signal.

On transmit, the 37.660-MHz signal from pin 6 of *IC2* goes to pin 4 of transmit-oscillator/mixer *IC3*. The other mixer input at pin 2 is fed the 10.695-MHz oscillator signal. When 37.660 and 10.695 MHz are mixed, the result is 26.965 MHz. This is the channel-1 frequency, which is then fed to the following transmitter stages.

Delta Tune & Transmit-Stop. With delta TUNE switch S2 set to 0, Q17 conducts and grounds one end of C132, which is part of the frequency-determining circuit. This removes C131 from the circuit. When S2 is set to -, Q17 cuts off and Q16 conducts. Capacitor C131 is now in and C132 is out of the circuit. The larger capacitance of C131 lowers the frequency and makes it possible for stations off-frequency to the low side to come in better.

The delta-tune circuit is designed so that when the transmitter is keyed on, Q17 is forward biased. With S2 set to—and the MODE switch set to RECEIVE, Q16 conducts. Supply point 8 has 7.88 volts applied to it on transmit and 0 volt on receive. Similarly, point 9 is "live" only on transmit. So, when the transmitter is keyed, forward bias on Q16 is removed because point 8 is dead. Simultaneously, point 9 is "hot" and Q17 conducts, returning the oscillator to the proper frequency.

When S2 is set to +, both Q16 and Q17 are cut off and remove C131 and C132 from the circuit. A decrease in circuit capacitance and an increase in oscillator frequency result.

The purpose of the transmit-stop circuit is to kill the transmitter if the PLL system should go out of lock to prevent off-frequency transmission. When an out-of-lock condition occurs, pin 6 of IC1 goes low and forward biases D22 and kills forward bias on Q22. Since forward bias to Q3 is supplied through Q22, if the latter cuts off, forward bias on Q3 is killed. This shuts down the transmitter until lock is restored to the PLL system.

Getting Acquainted. To properly troubleshoot a PLL system, you should get to know all its nuances through actual hands-on experience. Begin by monitoring the de "command" voltage that keeps the voo on track at pin 5 of ICI. The actual measurement here is about 3.7 volts on channel 1. The reading will steadily decrease as you switch up-channel, until it is about 1.9 volts on channel 40.

troubleshooting pll-

An exception to the foregoing is that there will be an *inc*rease in voltage as you go from channel 23 to channel 24 because the latter is actually *lower* in frequency. (See last column in Table I) When 17 new channels were added to the existing 23, channels 24 and 25 were sandwiched between channels 22 and 23. This is less confusing than it would have been if a new frequency had been assigned to channel 23 just to maintain consecutive order for the 40 channels that now make up the band.

You can determine what occurs at pin 6 of IC2 if one input to the comparator is missing by temporarily connecting a 0.05- μ F capacitor from pin 3 of IC1 to ground. This kills the reference signal here and places about 5.5 volts on pin 5 of IC1. Connecting the capacitor from pin 2 of IC2 to ground cuts off the other input to the comparator. Again, 5.5 volts appears at pin 5 of IC1. With either

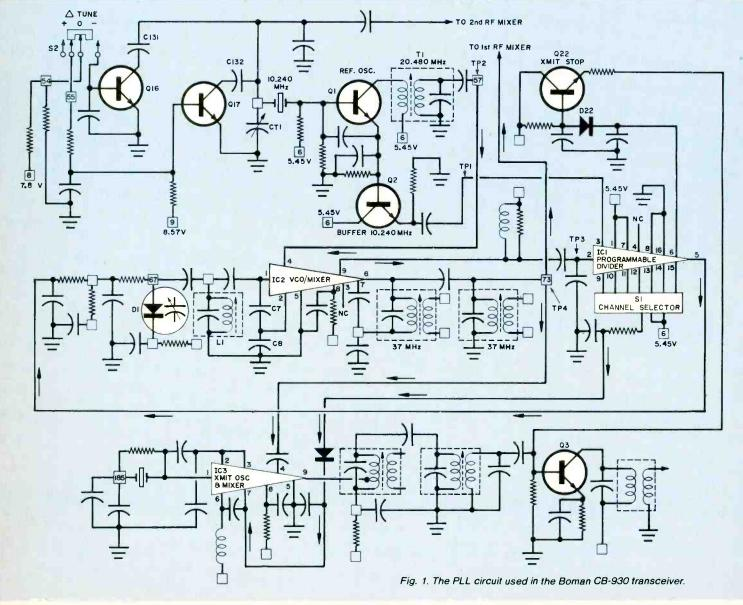
input missing, the voltage on pin 5 of *ICI* will remain at 5.5 volts as you tune through the channels. This can be an important clue to troubleshooting a PLL system.

Repeat the experiment while monitoring the potential at pin 6 of *IC1*. When the reference signal disappears, the potential on pin 6 drops to about 0.3 volt, reverse biasing *Q22* and killing transmitter output. Interrupting the signal at pin 2 of *IC2* causes the monitored potential to drop to practically 0, again triggering the transmit-stop circuit.

Substitute the output of a variable-frequency signal generator in the PLL system when you suspect voo failure as follows. Disconnect pin 2 of *IC2* to simulate a missing voo signal at mixer-input pin 2. The voo frequency on channel 1 is 37.660 MHz — 20.480 MHz = 17.180 MHz. Using a frequency counter, tune the generator to 17.180 MHz and set it

for about a 100-mV output. Feed a signal from a CB generator to the input of the receiver so that you know when the PLL begins operating.

When the 17.180-MHz output of the signal generator is fed to pin 2 of IC2, the signal from the CB generator should come through loud and clear, indicating that the PLL is working. When the transmitter is keyed, there may be no output at first. Then there may be a brief output that comes and goes as if the PLL is attempting unsuccessfully to lock. Confirm this by monitoring the lock voltage at pin 6 of IC1, where there should be regular fluctuation. Whenever the voltage at pin 6 rises to a level sufficient to reverse bias D22, there will be an output from the transmitter. This output will not remain since the PLL cannot lock because it does not have the control over the signal generator it has over the vco.



troubleshooting pll-

Due to instrument loading effects, very few frequency-counter readings are possible around the PLL. When the test probe is touched to pins 1, 2, 4, and 6 of IC2, PLL operation will cease. The 3.300-MHz mixer output at pin 9 is the only frequency you will be able to measure on IC2 (on channel 1). However, you can measure 10.240 MHz at the emitters of O1 and O2 and at pin 3 of IC1. You can also measure 3.300 MHz on pin 2 of IC1. On IC3, you can measure the signal frequency at pin 9 with the transmitter keyed, but the transmitter's output will cease every time the probe tip is touched to pin 9. If you use a frequency counter with a top end of 50 megahertz or greater, you can even measure 37.660 megahertz at TP4 (point 73 in Fig. 1).

If any frequency obtained by mixing two other frequencies can be measured, the two mix frequencies must be present. For example, if you cannot measure the IC2 voc signal nor the 20.480-MHz signal but are able to measure 3.300 MHz on pin 9, you automatically know the other two signals must be present.

Troubleshooting Examples. Many conditions can render a PLL system inoperative. Suppose, for example, that the reference oscillator stops working. Without a reference, the PLL would not operate and the voltage on pin 5 of *IC1* would be high and would not vary when switching through the channels. This is a clue that one of the inputs to the phase comparator is missing. Also the voltage on pin 6 of *IC1* would be near 0, another

clue that one of the comparator's inputs is missing.

First, check for a 10.240-MHz signal at pin 3 of *IC1*. Finding nothing here, go directly to the oscillator. Check for the presence of r-f at the emitter of *Q1*; no r-f here pinpoints the trouble.

A missing vco signal will also cause one of the comparator's inputs to be absent. If the 1024 divider or the programmable divider is not working properly, it can cause one comparator input to be missing. A malfunctioning mixer in *IC2* can also cause a comparator input to be missing.

Now, suppose the PLL is dead. About 5.5 volts is on pin 5 of *IC1* and there is no output at pin 9 of *IC2*, but the reference oscillator is working. You must determine if the voltage at pin 5 of *IC1* is high because the vco stopped working or the vco stopped working because the voltage is so high as a result of some defect in *IC1*.

To determine where the fault lies, tune to channel I and feed a 3.300-MHz signal to the input of ICI via pin 2. Assuming ICI is working properly, there should be near 0 volt on pin 6 until the correct frequency is applied to pin 2, at which time, the voltage should rise and fall as the PLL tries to lock. Monitor the voltage at pin 5 as you vary the frequency above and below 3.300 MHz. There should be a voltage below but none above 3.300 MHz. These results are a good indication that ICI is okay.

Suspicion is now on the vco or mixer in IC2. Generator substitution for the vco output is called for. Remove all connections from pin 2 of IC2 by cutting through the foil trace on the pc board. Feed a 17.180-MHz (on channel 1) signal through a coupling capacitor to pin 2. Have a modulated signal feeding the input of the receiver so you know when and if the PLL starts to work. If it does, the problem is in the vco.


To determine if the trouble is within IC2 or in the external circuitry, measure the voltages on the IC pins. If this fails to produce results, you may have to substitute another IC and/or check all external components.

summing Up. The material presented here is the result of actual tests and measurements on a commonly used PLL system. Using the material presented here as a guide, you should be able to troubleshoot virtually any CB PLL system you encounter. Note, however, that FCC regulations require anyone repairing or adjusting the frequency-determining sections of a CB transceiver to have a First-Class Commercial license. However, a radio amateur who is modifying a CB PLL rig for 10-meter operation need not have the license.

TABLE I—TRUTH TABLE FOR ICI PROGRAMMING PINS

			Progr	iC1 am Di Pins	vider			Divider Input	Rec. & Xmt. Synthesizer Output	
Chan.	(64) 9	(32) 10	(16) 11	(8) 12	(4) 13	(2) 14	(1) 15	in MHz at TP3	in MHz at TP4	Channel frequency
1	1	0	0	1	0	in a	0	3.300	37,660	26.965
2	1	0	0	1	0	0	1	3.290	37.670	26.975
3	1	0	0	1	0	0	0	3.280	37.680	26.985
4	1	0	0	0	1	1	0	3.260	37.700	27.005
5	1	0	0	0	1	0	- 1	3.250	37.710	27.015
6	1	0	0	0	1	0	0	3,240	37.720	27.025
7	1	0	0	0	0	1	1	3.230	37.730	27.035
8	1	0	0	0	0	0	1 1	3.210	37.750	27.055
9	1	0	0	0	0	0	0	3.200	37.760	27.065
10	0	1	1	1	1	1	- 1	3.190	37.770	27.075
11	0		1 1	1	1	- 1	0	3.180	37.780	27.085
12	0	1	1	1	1	0	0	3,160	37.800	27.105
13	0	0.1	1	1	0	1	1	3,150	37.810	27.115
14	0	1	1	1	0	1	0	3.140	37.820	27.125
15	0	-1	1	1	0	0	1	3.130	37.830	27.135
16	0	1	1	0	1	1	1	3.110	37.850	27.155
17	0	. 1	1	0	1	300	0	3.100	37.860	27.165
18	0	1	1	0	1	0	1	3.090	37.870	27.175
19	0	300	1	0	1	0	0	3.080	37.880	27.185
20	0	1	1	0	0	1	0	3.060	37.900	27.205
21	0	- 1	1	0	0	0	1	3.050	37.910	27.215
22	0	1	1	0	0	0	0	3.040	37.920	27.225
23	0	1	0	1	1	0	1	3.010	37.950	27.255
24	0	1	0	1	1	1	1	3.030	37.930	27.235*
25	0	1	0	1	1	1	0	3.020	37.940	27.245*
26	0	1	0	1	1	0	0	3.000	37.960	27.265
27	0	1	0	1	0	1	1	2.990	37.970	27.275
28	0	213	0	1	0	1	0	2.980	37.980	27,285
29	0	1	0	10	0	0	1	2.970	37.990	27.295
30	0	1	0	1	0	0	0	2,960	38.000	27.305
31	0	1	0	0	1	. 1	1	2.950	38.010	27.315
32	0	0.00	0	0	1	1	0	2.940	38.020	27.325
33	0		0	0	1	0	1	2.930	38.030	27.335
34	0	1.5	0	0	1	0	0	2.920	38.040	27.345
35	0	1	0	0	0	1	1	2.910	38.050	27.355
36	0	1	0	0	0	1	0	2.900	38.060	27.365
37	0		0	0	0	0	1	2.890	38.070	27.375
38	0	1	0	0.	0	0	0	2.880	38.080	27.385
39	0	0	1		1	1	1	2.870	38.090	27.395
40	0	0	1	- 1	1	1	0	2.860	38.100	27.405

^{*}Out of sequence—see text.



TURN/BRAKE INDICATOR FOR TRAILERS

Simple solid-state circuit pérmits use of 3-wire

systems on older trailers with 4-wire systems on new cars

N AUTOMOBILES manufactured after 1977, the turn-indicator and brake lights are independent. This may present a problem when one wants to haul a trailer that is equipped with the older 3-wire system in which turning and braking are indicated by the same rear light.

The interface circuit shown here permits coupling the old 3-wire system to a modern car. The circuit for only one side is shown so it must be duplicated for the other side. When using this circuit, the car light flasher does not have to be replaced with a heavy-duty version as in some trailer systems. As a further advantage, there are no moving or elec-

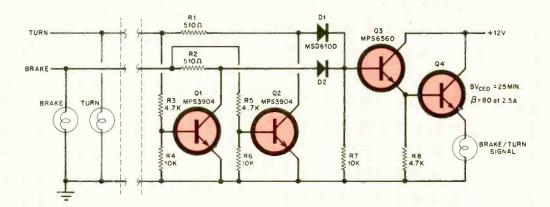
extinguished. Thus, the turn/brake lamp glows in step with the lamp flasher.

When the brake is applied, that line goes high and forward biases D2. The transistor pair is turned on and the turn/brake lamp glows. Since the brake line remains high as long as the brake is depressed, the lamp remains lit.

Now let us consider what happens when the turn indicator level is actuated and the brake is applied at the same time. Initially, the turn signal drives the Q3/Q4 pair through R1 and D1 with the base voltage for Q3 developed across R7. Each positive voltage signal on the turn line causes the lamp to go on. Note that the pulsating signal on the turn line

the line goes high, thus bringing the D1/R1 connection effectively to ground. In essence, this action shuts off the turn signal input to Q3/Q4. But then Q1 takes over. Driven by the "turn" line, it alternately releases and pulls down the "brake" voltage at its collector. Therefore, one trailer light flashes but it is 180 degrees out of phase with the car's orange light. The other is on steadily, indicating that the brakes are on.

Construction. Since the circuit is relatively insensitive, it can be fabricated in any desired fashion. Two identical systems should be made, one for each side of the trailer. The turn signal is tak-



The conversion circuit above must be built twice—one for each side of the car.

tromechanical parts such as relays that can be affected by moisture or vibration encountered on the highway.

Operation. Each time the vehicle turn signal is operated, its line alternately goes high and low as determined by the flasher. When the line goes high, diode D1 is forward-biased, turning on the Q3/Q4 combination and causing the common turn-brake lamp to glow. When this line goes low, the transistor pair is turned off and the turn/brake lamp is

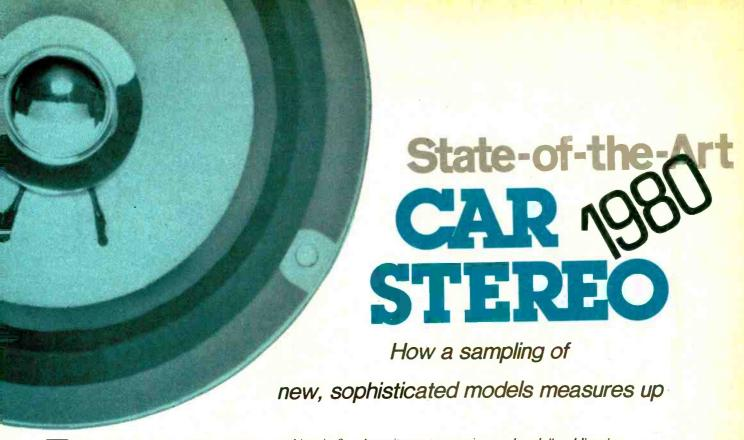
is also applied to the base of Q1 through R3 and R4. This signal does nothing to Q1 since the brake line (collector source of power) is low, and reverse-biased D2 keeps the positive voltage across resistor R7 from appearing on the turn line.

When the brake line goes high, the transistor pair is driven through R2 and D2 with the base voltage for Q3 developed across R7. Transistor Q2 is also turned on by the positive voltage applied to its base through R5 and R6, making Q2 draw current through R1 each time

en from the appropriate line, while the common brake signal is used.

A power Darlington can be substituted for the Q3/Q4 combination as long as you make sure that the output transistor in the last stage can carry the current required by the lamp.

The circuit can be mounted in the car with the two lamp wires, battery wire and ground fed to the trailer. Taking the taillight wire, electric brake, and back-up light connection into account, we should use a seven-pole connector.



THE relatively new car stereo test standards (see POPULAR ELECTRONICS, March 1980) parallel those that the IHF prescribes for home audio component equipment. That's good, right? In a way, it is, as it will make specifications consistent and meaningful from brand to brand and, therefore, subject to comparison by the consumer. But in another perspective, we must be careful not to let it blur the distinction between audio in the home and audio in the car. These are still distinct breeds, requiring different design philosophies to meet different operating conditions.

Whereas home equipment is listened to in an environment that allows a user to appreciate its rarified performance, the hardships of noise, poor acoustics, and restricted options for speaker placement present in an automotive environment largely preclude notice of many sonic subtleties. On the other hand, a cassette transport designed for use in the home would probably have a short, unhappy life on the road—and it might well carry a few valued cassettes along to disaster as well.

Another point of difference between car and home equipment is that the designer of home gear can expect the user to pay reasonable attention to operating and adjusting it, while operation of a car unit must always be subordinate to operation of the vehicle itself. In addition, the volume of space allotted to a car stereo package is decided by the vehicle design—and not, obviously, according to the principles of audio engineering. Thus, car equipment has a higher than usual percentage of its cost invested in JULY 1980

making it fit where it must, ensuring that it is operable by a driver, and keeping it from breaking down when faced by the constant abuses of vibration, extreme temperature variations, etc. All of this, naturally, must divert some effort away from providing pure performance.

Even a cursory glance at the laboratory data will give clear indication that car stereo equipment does not compare favorably with that used at home. To some extent, this reflects the fact that home equipment is in many respects a good deal better than it has to be, and this luxury is difficult to provide in mobile equipment. More to the point, we hope we have established that, in the application at hand, test numbers that are impressive in the conventional way are not necessarily meaningful.

The Equipment. For evaluation in this article, we chose a number of sophisticated auto stereo receivers com-AM-FM prising stereo radio and cassette tape playback. In the case of Alpine and Sparkomatic, whose top units do not include a power amplifier section, a separate power amplifier

tested as well.

by Julian Hirsch

and Harold A. Rodgers



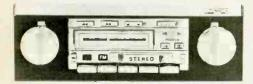
www.americannadiobieto

The Jensen receiver is meant to drive four speakers, but uses an outboard amplifier to drive two of them. Accordingly, we included the companion amplifier in the test. Here's an overview of the eight top-of-the-line car stereo models we examined. (Prices noted are nationally advertised value, and will vary from one area to another.)

The Eight Units We Tested:



Alpine 3002/7307 (\$380). This is a two-unit combination consisting of a "head end" (radio, tape and control center) and a power amplifier that was the most muscular of all. The head end (7307) contains a cassette section capable of playback with 70-µs and 120-µs equalization, thereby accommodating chrome and metal tapes as well as ferric. Dolby decoding that can be used for broadcasts as well as tape is included too. The transport automatically goes into play at the end of REWIND, and FAST FORWARD and REWIND can both be locked in for hands-off operation, MUSIC SENSOR can be used with either highspeed mode to stop at the beginning of the preceeding or following selection. A noise eliminator switch is provided, and mechanical presets accommodate up to five radio stations. Readout is from a slide-rule dial, and independent bass and treble controls are provided.




 Audiovox HCC-1030 (\$420). This model, housed in a single enclosure, includes an auto-reverse cassette player and Dolby noise reduction for tape and radio. Metal and chrome tapes (70 µs EQ) can be played as well as ferric (120 μs EQ). A choice of four 8-ohm speakers or two with impedances as low as 4 ohms can be driven by the unit. A fader controls the relative levels of the front and rear speakers. Frequency readout for the radio is a slide-pointer dial, and five mechanical presets are included. A local/distance switch sets sensitivity of the FM reception. Tone controls are separate for bass and treble. If an outboard power amplifier is to be used, driving signals are available at two pin jacks.

Cobra 221GTL (\$330). One of the more notable features of this receiver is that station frequency is read out digitally when the tuning knob is touched or when the volume control knob is pushed in. At other times, if the ignition is on, the same readout acts as a digital clock. This unit, too, uses a local/distant switch to adjust FM sensitivity for best reception. Five mechanical presets are provided for the radio. Two pairs of speakers can be accommodated as long as the total load impedance is 4 ohms per channel or more, with a fader setting the relative levels of the pairs of speakers. The cassette player is of the autoreverse type, and separate tone controls, bass and treble, are included.



Jensen R430 (\$470). Featuring a separate power amplifier section for the rear speakers in addition to self-contained stages that drive the front speakers, this receiver also has an electronic crossover that allows the two amplifiers to work in a bi-amped configuration. Dolby noise reduction can be applied to signals from either tape or FM radio. Playback equalization of the cassette section is, according to our data, a better match for 120-µs than for 70-µs tapes. Apparently considering the extra "hot" high end that results to be advantageous in the car, Jensen recommends chrome tapes "for ultimate performance." A sliderule dial provides station-frequency readout; there is no provision for presetting stations. FM sensitivity is set by a local/distant switch.






Motorola TC-894AX (\$390). The cassette player of this receiver is an autoreverse type and is equipped with Dolby noise reduction that can also be used for FM. Playback equalization is provided for both ferric and chrome tapes. A conventional slide-rule dial supplies readout of station frequencies, and FM sensitivity is set by means of a local/distant switch. No station presets are included. The amplifier section can drive two pairs of speakers provided the total load on each channel is 4 ohms or more. Balance with four speakers can be adjusted left/right and front/back. Separate bass/treble tone controls are included.




Panasonic CO-8530EU (\$450), In this receiver, which uses an electronic tuning system with digital readout, station selection is done exclusively by means of pushbuttons. In one mode, called "seek tuning," the tuner section advances upward or downward in frequency and stops at the next available station each time the appropriate button is touched. Manual tuning is accomplished by holding one of a pair of buttons (for upward or downward shifting) until the frequency desired turns up on the display. In yet another mode, up to six stations can be selected by use of presets. When the cassette player, which reverses automatically, is used, the display indicates the direction of tape travel. At other times the display functions as a digital clock. The display can be made to dim when the car headlights are turned on. Playback EO of the cassette section is correct for ferric tapes only. Equipped with separate bass/treble controls, the amplifier section can drive up to four speakers (4 ohms per channel minimum) with fader control of front/rear balance. A local/distant switch sets FM sensitivity.

POPULAR ELECTRONICS

Pioneer KE-5000 (\$400). The tuner section of this receiver uses a digital display and operates under the control of a microprocessor. Tuning can be accomplished by means of electronic presets (five AM stations, five FM stations), through touch tuning with scan and seek buttons, and manually via a knob. Dolby noise reduction is provided for the cassette player only; both 70- μ s and 120- μ s equalization are available for tape playback. Sensitivity of the tuner is controlled by a local/distant switch. A touch of the appropriate button converts the digital display to a clock. The amplifier can drive up to four speakers (load impedance 4 ohms minimum per channel) with fader control of front/rear balance. Tone control affects treble only.



Sparkomatic SR3400 (\$270), This is a two-section model consisting of a head end and power amplifier. Station frequency readout for the tuner is a digital display that doubles as an electric clock. An additional control sets the clock to record elapsed time. The power amplifier can drive up to two speakers per channel, with fader control of front/rear balance, as long as the minimum load impedance is 4 ohms per channel. Tuning can be accomplished by pushbuttons or by turning a knob. The cassette player, automatically engaged by inserting a tape, is equalized for ferric tape; there are no Dolby provisions. Separate bass/treble controls, a high filter, and a loudness control are included.



Test Procedure. For practical reasons, we decided against installing all eight of the models successively in a vehicle for use tests. The procedure would have been extremely tedious and time-consuming without contributing much to the evaluation, as the environmental conditions in a vehicle are, of course, nonrepeatable.

We confined ourselves, therefore, to bench testing of the units, although we did take operating convenience into account as an additional factor. To be certain that none of the units would starve for power, we ran them from an Astron RS-35M power supply capable of a continuous 25-ampere or an intermittent 35-ampere output. Equivalent output power at the 14.4 volts called for by the standard is 360 watts continuous, 504 watts intermittent. Where power or distortion measurements were made on the amplifier sections, both channels were driven. No tests were made on the AMradio sections.

In some respects, it was not possible to follow the procedures established by the Ad Hoc Committee's test standards. The major problem was the inability to separate the tuner (or cassette player) from the amplifier section. As a result, in most cases distortion and S/N measurements for the entire receiver had to be lumped. It is likely, therefore, that the tuner performance is better than our figures suggest, and virtually certain that the amplifier performance surpasses our measurements.

On the first unit we tested (Motorola), we made some measurements at the volume control, and injected signals at the point for some tests. This is a clumsy procedure at best, and inaccessibility of the volume control on other units led us to abandon it. Another problem was that some of the receivers use bridged output stages that will not tolerate grounding of either side of the load. Fortunately it was possible to lift the grounds on some of our test equipment, and isolate other pieces with transformers to avoid grounding of the "low" side of the output. Nevertheless, the testing process was hampered. Our A-weighting filter, for instance, could not be used; S/N measurements, therefore, are all unweighted.

After a few measurements, using both 8- and 4-ohm loads, we settled on 4 ohms, as this is realistic for car speakers, and none of the units can even approach its output ratings in any higher load impedance. For practical reasons, we measured THD+N (total harmonic distortion plus noise) at 1-watt output across the frequency range, and then determined the clipping power output over that range. Some of the ampli-

fiers distorted well below the clipping point, but we ignored that and used actual peak clipping as the criterion for maximum output. Since our input signal came from an FM signal generator, through a Sound-Technology 1100A modulator, we were limited to the maximum audio signal that could be obtained from a 100% modulated FM signal. In some cases, the audio amplifier could not be driven to clipping at 10,000 Hz or higher due to this limitation. In one case (Jensen) the amplifier broke into oscillation when driven hard at high frequencies.

For tape player tests, we used the TDK AC-337 tape for frequency response measurements (120 µs) and the BASF standard calibration tape for the 70-µs measurements. Flutter was measured with the TDK AC-342 tape, and crosstalk with the AC-352. Unweighted S/N was expressed relative to a standard 250-nW/m level. Dolby noise reduction worked well (subjectively) where present, but could not be measured because of grounding problems caused by the needed CCIR or A-weighting filters.

Generally speaking, the ingenuity with which these sets are packaged is impressive indeed. They squeeze most of the major functions of a full-sized home receiver into an incredibly small space and then throw in tape to boot. This density leads to a proliferation of controls concentric or triple-concentric knobs and numerous pushbuttons—that can be cumbersome to use and may divert too much of a driver's attention from his vehicle. Niceties like digital readout and automatic tuning make matters easier, but there is still the task of locating the button that initiates the action you want. With daily use, however, most of the challenges will likely be minimized.

Even on the test bench, we had occasional difficulties with adjustments. The Motorola, for example, could not be set up so that its channel balance was consistent enough with respect to frequency to allow meaningful tape separation measurements.

Tables I. II, and III summarize the results of our lab testing. As can be seen in Table I, power output in many cases varies considerably with frequency. This, of course, may occur because the driving signal had to be introduced via the FM radio. In any case, the values derived represent a realistic appraisal of performance. Reference to Table III will show that the power bandwidths of the amplifier sections is adequate, as none of the cassette units offers high-frequency response that would challenge or outdistance it significantly. On the basis of our experience, we would expect

the tuner sections as well to overload at high frequencies before the amplifier sections do. (Incidentally, in making power comparisons, the figures in parentheses—decibels with respect to 1 watt of output power-are the important ones to use.)

Where possible, tone-control responses are given as decibels of boost and cut at the frequencies of interest; if there was no well-defined center position of the control, the total range is given. Total harmonic distortion (THD) at 1-watt output looks high by comparison with home equipment. Despite this, it is unlikely that such levels of distortion would be audibly objectionable even in a quiet listening room, and virtually certain that they would be practically inaudible in a car.

FM results are given in Table II. Note that FM frequency response falls off at high frequencies, further suggesting that the loss of power at high frequencies will not cause overload. Where there is little difference between usable sensitivity and 50-dB quieting sensitivity, the inference to be drawn is that distortion is the major impediment to the former and noise to the latter.

The capture-ratio column is important in that it gives an index of immunity to amplitude modulation. Thus, it is a reasonable supposition that models with the better (lower) capture ratios will be more resistant to "picket fencing" and other effects of signal fading. Image rejection is apt to be noticed most when you are driving near an airport; a higher

TABLE I—AMPLIFIER PERFORMANCE

Model		ping Powers (dB re 1 w			trol Range cut (dB)]	T	1D at 1 V (%)	Vatt
	100 Hz	1000 Hz	10,000 Hz	100 Hz	10,000 Hz	100 Hz	1000 Hz	10,000 Hz
Alpine 3002/7307	*53.5(17.3)	55.5(17.4)	57(17.6)	+9.5,-7.5	+10.5,-4.5	0.6	0.5	0.9
Audiovox HCC-1030	10.9(10.4)	13(11.1)	13(11.1)	+10,-6.5	+9.5,-8.5	1.15	0.7	1.2
Cobra 221GTL	6.8(8.3)	7.4(8.7)	6.4(8.0)	+10.5,-11	+10,-10	0.65	0.57	1.5
Jensen	**2.0(3.0)	4.2(6.2)	3.6(5.6)	+11,-10	+10.5,-10	1.6	0.5	2.4
R430	*8.4(9.2)	16(12.0)	2.4(3.8)			1.4	1.0	1.3
Motorola TC-894AX	5.3(5.4)	6.5(8.1)	6.7(8.0)	+6.5,-7.5	21 overall	1.0	0.76	0.85
Panasonic CQ-8530EU	7.6(8.8)	9.3(9.7)	2.8(4:5)	9 total	17 total	1.35	0.7	1.6
Pioneer KE-5000	2.9(4.6)	4.0(6.0)	3.8(5.8)	NA	10.5 total	1.8	2.2	0.34
Sparkomatic SR:3400	*8.4(9.2)	13(11.1)	5.7(7.6)	+11,-12	+11.5,-8.5	1.9	0.34	1.2

External amplifier

TABLE II-FM PERFORMANCE

Model	Mono Usable Sens. (dBf)	Mono 50 dB Quleting Sensitivity (dBf)	Freq. Resp. 30-15,000 Hz (±dB)	Mono THD+N (%)		eo Sepa (dB) 1000 Hz	10,000 Hz	Capture Ratio (dB)	Image Rejection Ratio (dB)	Alternate Channel Selectivity (dB)	FM/Audio S/N Unwtd. (dB)
Alpine 7307/3002	20	25.8	+1,-5	0.4	21	27	21.5	1.3	69	68	53
Audiovox HCC-1030	21	21	+1,-5	0.3	18.5	31	30.5	1.8	88	69*	71
Cobra 221GTL	22	30.3	+0,-4	0.36	34.5	34	28.5	2.6	**	70*	57.5
Jensen R430	19	21.5	+0.5,-3	1.1	28	32	33.5	1.55	52	57	57.5
Motorola TC-894AX	21	22.5	+3,-10	0.5	33.3	31.5	21.5	1.7	63.5	56*	64.5
Panasonic CQ-8530EU	28	29	+0,-3.5	0.8	33.5	33	21	6.3	60	60	60.5
Pioneer KE-5000	14.3	19.8	+0,-2	0.3	34	38.5	36	3.2	46	73	66
Sparkomatic SR-3400	27	25	+1.5,-4	0.4	26.5	- 33.5	27	1.2	71	52*	67.5

¹⁻f bandpass is highly asymmetrical, making this average value of doubtful validity.

Internal amplifier

^{**} Not measurable.

TABLE III—TAPE PERFORMANCE

Model	Tape S/N Unwtd. 120 μs (dB)	Tape Freq. Response ±3 dB (Hz)	Flutter (%wrms)	Speed Error (%)	Tape Channel Separation (dB)
Alpine 7307/3002	50.5	40-12,500	0.17	+0.3	42
Audiovox HCC-1030	56	40-11,000	0.11	-0.3	40
Cobra 221GTL	47	45-9300	0.10	+2	50
Jensen R430	44	45-12,500	0,12	+2	45
Motorola TC-894AX	NA*	48-12,500	0.13	+2.2	NA*
Panasonic CQ-8530EU	51.5	75-12,500	0.10	+2	37
Pioneer KE-5000	52.5	40-12,500** 75-12,500***	0.32	+0.2	70
Sparkomatic SR-3400	56	40-12,500	0.12	+ 1.15	50

- * On this unit, it was impossible to balance channel gains closely enough, or obtain a sufficiently flat frequency response, to
- make these measurements ** 120 microseconds
- *** 70 microseconds.

dB measurement here can help to suppress interference from all aeronautical communications. Alternate-channel selectivity is most critical in urban regions where many stations crowd the band.

Frequency response of the tape sections appears to be somewhat anemic at high frequencies. However, if the situation is considered in perspective, the bandwidth lost is in most cases less than an octave. The ambient car noise is sufficient to mask such frequencies anyway, so the units are about adequate in this respect. Were we looking at home gear, we would regard the flutter data with suspicion, as most of them hover right around the threshold of audibility. The highest level we found is an odds-on bet to be heard in a quiet room, but here again, the automotive environment is likely to mask these effects. Persons with absolute pitch may want to choose units with the lowest speed errors; a discrepancy of 2% is equal to about 1/3 of a semitone.

What does seem a bit surprising is that, without exception, the units tested perform significantly more quietly with a good, strong mono FM signal than with a tape. But a stereo FM signal loses approximately 23 dB of S/N ratio compared with mono. This still leaves tape the better medium for stereo.

Comments. We avoided comparing measured data with the specifications given by manufacturers. The reason for this is that the poor correspondence between the two might be viewed as a significant issue, when it is in fact minor. It must be remembered that these units were designed in the absence of standards and to test them according to a fairly severe standard, as we have done, is bound to put them at a disadvantage. It is quite likely that these units will do what is claimed for them if they are tested under conditions matching those used in deriving their specs. As those conditions are not the ones chosen by the Ad Hoc Committee, we have let this point remain moot. It seems highly likely that the next generation of car equipment will meet specifications as well as house equipment does.

Looked at overall, these receivers are well suited to their application. Choosing between them is largely a matter of picking the power output level your speaker installation and vehicle require, and checking to see that no significant weak points lie in areas that will annoy you. (For instance, an FM devotee would probably not want a unit with a fine tape section and a weak tuner.) You should also be aware of features such as single-touch tuning and digital readout offered in the various units. These can add materially to ease of operation.

List prices for top-of-the-line units such as these may seem high, especially if the levels of performance to which we are accustomed in home equipment are used as bases of comparison. Clearly, however, utilizing the engineering necessary to realize them as the measuring stick gives a fairer—and more favorable—picture.



Thinnest Solar Alarm Chronograph Available at This Low Price! \$4488

12/24-Hour Quartz Alarm Chronograph

Now with fashionably thin styling, long-lasting solar power. 12- or 24-hour selection, alarm and full chronograph.

Featuring:

- Famous Quartz Accuracy to ± 5

- Famous Quartz Accuracy to ± 5 Seconds a Month
 Built-in Electronic Calendar
 Night Light for Evening Viewing
 Constant LCD Display
 Day of the Week Indicator
 Easily Adjusted "Snap" Type
 Treatile Bracelet

Solar Power is now combined with remarkably thin Styling and tamous quartz accuracy in our best selling 12/24-Hour Ālarm Chronograph. A combination that Seiko and Citizen can't match. even at \$200 more!

See the value you get for only \$44.88

- 24-Hour Alarm Pleasant, but effective, alarm can be preset for any minute of day or night. Constantly read indicator lets you know when it's set
- 12/24-Hour Selection You get conventional 12-hour time or 24-hour military time at the touch of buttons. Switch back and forth as often as you choose. Dr. leave it on 12- or 24-hour
- and form as often as you choose. Dr. leave it on 12- or 24-hour time for as long as you want. A must for pilots, military personnel or anyone who needs the option of 12 or 24 hour time.

 Powerful Solar Recharger Fully recharges itself even artificial light. Power that s guaranteed for three full years with life expectancy of many more. No more troublesome battery
- Full 12-Hour Chronograph With 1/10 second precision add time and lap time. Add time lets you time everything from a telephone call to a ting—up to 12 full hours. Lap time lets you time each component within an event. Ideal for production mancoaches, sports fans, anyone with a critical time depen-



- · Continuously Shows:
- Hours, Minutes and Seconds.
 Day of Week Flag
 AM,PM Notation in 12-Hour Mode
- Quartz Accuracy to ±5 seconds a month.
- Month. Day and Date -at the push of a button.

SUN MON TUES WED THUFRI SAT	a ==11
	ALARM

Shown September 18 Tuesday

COMPARE THINNESS!

Thinnest Solar Alarm Chronograph available at this low price.

Seiko	\$250	10.5 mm
Citizen	\$255	11.0 mm
Texas Instruments	\$125	12.0 mm
Thin Solar	\$44 88	9.5 mm

Handsome Styling — Crafted, quality stainless steel back and bracelet. Optional goldtone model now available with 3 micron quality gold plating at \$49.88.

quality gold plating at 543-00.

15-Day No-Risk Trial — Try it for 15 days, if you're not completely satisfied with its quality and features, return it to us for a prompt refund of your purchase price. In addition, there's a full One-Year Manufacturer's Warranty against defective parts and

Easy To Order. Just call our toll free number below, or fill in the convenient order form. Order yours today!

MEDIA MARKETING, INC.

10155-9 Plano Road, Dallas, TX 75238

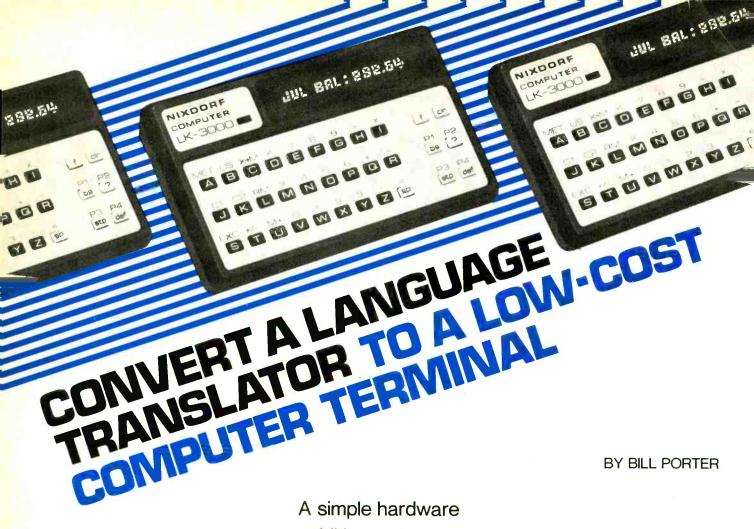
Yes! Please send me Thin Solar 12/24-Hour Quartz Alarm Chronograph(s), with 15-Day No-Risk Return Privilege, at \$44.88 each, plus \$2.50 postage and handling. Texas residents add \$5% sales tax

☐ Silvertone ☐ Goldtone \$49.88	
NameAddress	
State Check or money order enclosed For even faster service, charge to: Master Charge/Visa Expires	Zip
Account #	
Signature	

ORDER TOLL FREE 1-800-527-7066 In Texas Call 1-214-349-3120

CIRCLE NO. 37 ON FREE INFORMATION CARD

JULY 1980



LTHOUGH marketed as a lan-A guage translator, the Nixdorf LK-3000 is actually a far more powerful device. It contains a microprocessor, RAM, ROM, an alphanumeric keyboard for data entry and an alphanumeric display for data readout; and it can apply these elements to a wide variety of other applications. One notable use of the LK-3000 is as an alphanumeric terminal. This article discusses hardware/software aspects of the translator and details how it can be converted for use as a hand-held computer terminal by adding simple hardware and some software.

Basic Operation. The language translator consists of a hand-held case that contains a keyboard, a 16-character one-line alphanumeric display, and a rechargeable battery. A module that contains an 8-bit CPU and a language-translation program in ROM plugs into the case via an edge connector. The combination thus formed is a dedicated microcomputer.

Since the edge connector carries data and address lines and the needed "handshake" (system control) hardware, it is A simple hardware addition and some software allows portable language translator to be used as a computer peripheral

possible to substitute a computer parallel I/O (input/output) port for the plugin module. When this is done, the display section of the language translator can be used as a relatively low-cost (approximately \$140) alphanumeric terminal. Since there are no hardware changes, the LK-3000 can still perform its language translation function when the language module is in place.

As shown in the photograph, the translator, which is sold in many retail establishments, is a hand-held, battery-powered device about 6" long, 3½" wide and 1" thick. The upper surface contains 27 dual-purpose data keys and six control keys with a window for displaying the 16-character alphanumeric readout. Each of the 16 characters is formed on a 16-segment (plus decimal point) LED readout.

All capabilities are determined by the plug-in module. A typical language translation module, shown in Fig. 1, consists of a 3870 CPU and the 64K ROM containing the language "package." The 3870 CPU includes an internal 2K ROM, 64 bytes of RAM, four I/O ports, a programmable timer, and a built-in crystal oscillator. It requires a +5-volt power supply.

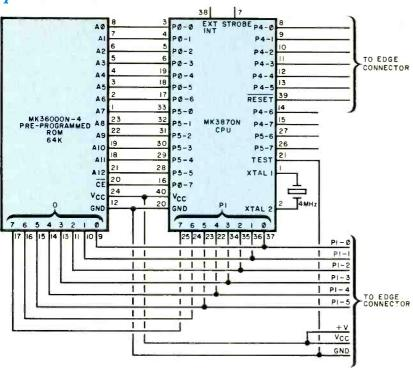
System logic is shown in Fig. 2. If the plug-in module is ignored, a look at the circuit shows that, if the proper signals are applied to the edge connector, it is possible to cause this system to "look" like a simple alphanumeric terminal.

At present, there are three plug-ins that can be used to convert the translator into a terminal. Two are serial ports, while the easiest to implement is the parallel interface discussed here.

From a construction viewpoint, the parallel interface consists of a 16-conductor, color-coded ribbon cable interconnected between the LK-3000 edge connector and a conventional 16-pin DIP connector as shown in Table I, with the elements shown in Fig. 1.

In the breadboard stage, this technique was used to successfully interface

POPULAR ELECTRONICS



PI-1 16
PI-2 15
PI-2 14
PI-9 13
PI-0 12
P4-1 11
P4-0 10
PI-4 9
COMPONENT PI-5
SIDE V+ 7
COM
VCC 6
P4-2 5
P4-3 4
P4-5 3
P4-4
RESET

Fig. 1. A typical language translation module consists of a 3870 CPU and the 64K ROM containing the language package.

to 3870, 3872, F8, 8080, Z80, 8048, 8748, 8035, 8039 and 8085A systems.

Write Mode. Without the keyboard service routine contained in the plug-in language module, neither the LK-3000 keyboard, nor the external computer can write to the display. When using the computer parallel port, the ASCII data and position address must be latched to the data and address lines as defined in Table I. Once this data is correct, the display write strobe line DWSTB, which is normally held in the high state, is dropped to the low state for at least 400 ns, then raised high. The display driver within the LK-3000 will do the rest. Display strobe subroutines for selected microprocessors are shown in Table II.

The following examples make use of the display. In both cases, the existence of a DISPLY (display) subroutine like that shown in Table II is presumed to be loaded within the computer.

For example, the 8085 code to write a space character to all 16 positions is:

CLDISP: MVI B, 15 position and loop control
CLDLUP: MVI A, 20 part and loop control
(an ASCII space part and increment line)
(ALL DISPLY part and loop control part and loop c

The second example will show how to display a previously defined message on the right side of the display. This message is stored as a string of ASCII char-

acters preceded by a length character. An example could be:

TITLE: DB 6 'NIXDORF'

To use the following subroutine, the length parameter must be one less than the actual number of characters in the message. The routine will display the message found in memory location pointed to by H,L.

MESSAG:MOV B, M get length and starting position MEXLUP: INX H ;bump address MOV A, M ;get next message ;character CALL DISPLY ; display and :decrement MOV A, B test position for below zero INR A JNZ MESLUP RET

Key Read. There are four basic steps required to read the keys on the display case. The first is to select one of the 8 rows of keyswitches, the second is to write a zero to the keyboard read strobe (KYRSTB) which is normally kept high. Four column bits are then input on the data bus, with a zero indicating a closed switch. Finally, the keyboard read strobe is returned to the high state.

Although these four steps are all that is required for utilization of the keyboard, in practice there are other considerations. In the language translation mode, the problem of key scanning, code translation, buffering of data and keyswitch debounce are all handled by a short program within the language

TABLE !— CONNECTIONS BETWEEN SYSTEM AND DIP SOCKET

Edge		Nominal	DIP Pin
Contact	Name	Direction	Number
1	RESET		1
2	KYRSTB	\rightarrow	16
3	DWSTB		2
4	Address 3		15
5	Address 2		3
6	V+IN		13
7	0 volts		4
8	+5 volts		14
9	Data 5		5
10	Data 4		12
11	Address 0		6
12	Address 1		11
13	Data 0		7
14	Data 3		10
15	Data 2		8
16	Data 1		9

The edge connector pads are 0.05" wide on 0.1" centers.

All signals TTL compatible.

Data 0-5: bidirectional data bus, 4 bits from keyboard, 6 bits to display.

Address 0-3: select one of 16 display positions, 1 of 8 keyboard rows.

DWSTB: negative true display write strobe (400 ns min.) to write data to an addressed position.

KYRSTB: negative true keyboard read signal to read a key from addressed keyboard row. This signal must be 0 (low) while column data is read.

RESET: negative true indicating CRL key depressed. May be used as system reset, shift key, or as 33rd data key.

TABLE II-DISPLAY STROBE SUBROUTINES

180/Z80/8085A	8048	3870
n A	;data in A	;data in SP 0
ion in B	position in R1	position in SP1
LY: OUT DISPOT	DISPLY: XCH A, R1	DISPLY: LR A, 0
MOV A, B	ANL A, #15	COM
ANIOFH	SWAP A	OUTS 1
ORI 30H	OUTL P2, A	LR A. 1
OUT DKCONT	SWAP A	COM
ANI ODFH	XCH A, R1	NI 15
OUT DKCONT	ORL A, 0C0H	OUTS 4
ORI 20H	OUTL P1, A	O1 H '20'
OUT DKCONT	ANL A, #7FH	OUTS 4
DCR B	OUTL P1, A	NI 15
RET	ORL A, #80H	OUTS 4
	OUTL P1, A	OS 1
	DEC R1	POP
	RET	
oes display for one position DISPOT= display output		

ROM. Since this ROM is not used in this application, the remainder of this section will discuss how these items can be handled by the associated computer and its keyboard. No actual machinelanguage code will be listed, and the emphasis will be placed on flow charts so

;DKCONT= display and keyboard control

;16 display position, 15 is left, 0 is right

that the process can be implemented on

The following assumptions control the design of the keyboard implementation: (1) all data keys should generate ASCII codes when operated; (2) the keyboard need not be fast; (3) key noise should be

any system.

eliminated; (4) only one key at a time should be used; and (5) there should be a buffer between the key switch service function and the mainline program in the user computer system. Figure 3 is the flow-chart required to

satisfy the assumptions. Only 4 bytes of RAM (5 if debounce logic is used) are required to implement the keyboard active flag, keyboard current row, keyboard active column and the keyboard data buffer

Translation of keyswitch row and column into ASCII is accomplished by constructing an index into a table like that shown in Table III. The translation value used for modules is row+8 (column)+32 (mode) where row is 0 through 7, column is 0 through 3 and mode is 0 or 1 depending on whether a shift-lock key is implemented.

The following example will help to explain how Table III and Fig. 3 make the keyboard useful. One presumption is that the keyswitch service subroutine will be called every 2 ms. When no key is depressed and the 2-ms interval expires, the routine is invoked. The routine examines its own flags and determines that the keyswitches are not active.

The next step is to add 1 to the working storage register that holds the representation of the current row. Since there are 8 rows on the keyboard, and since a 1-byte memory location can contain values up to 255, the results of the addition are "wrapped around." By ANDing the sum with a 7 (binary 0000 0111), the new value must be in the set 0,1,2,3,4,5,6,7. Each of these eight values represents a row. This current row value is used to enable (send power to) four switches representing the columns. The switches are wired to connect a column to ground.

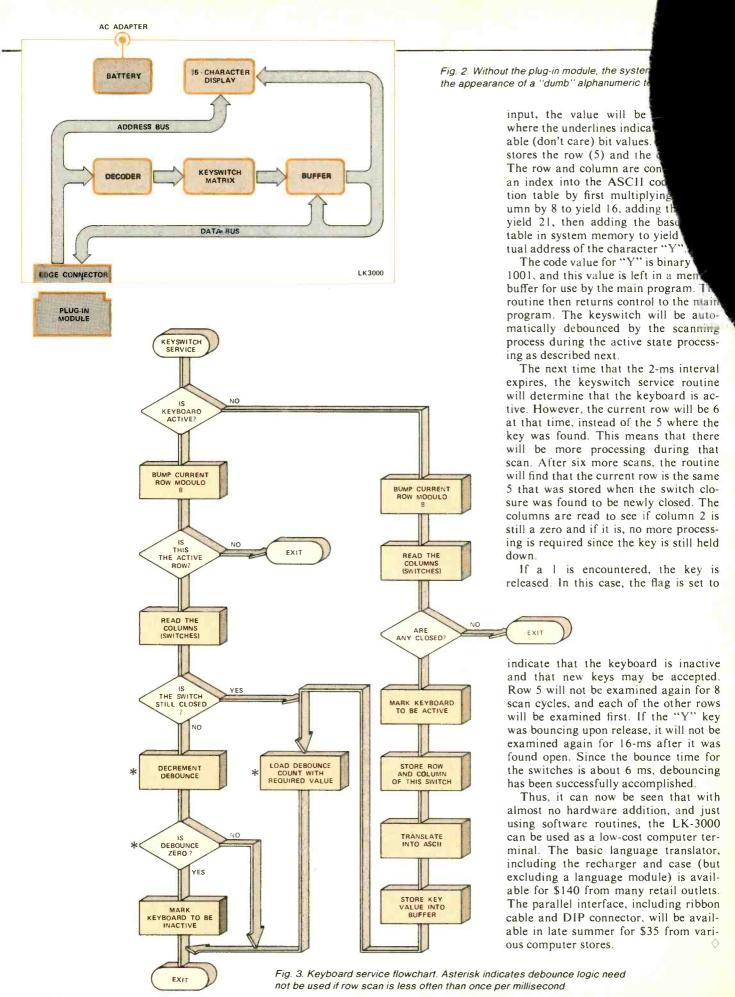
Thus, open switches are input as binary 1 and closed switches as binary 0, with a single port used to read the data thus presented. If all four column bits are 1, no switches are closed and control is returned to the main program. As long as no keyswitches are depressed, the keyswitch service will continue to scan all eight rows (one row every 2 ms) looking for a new closure.

As soon as a keyswitch is found closed, the routine sets an internal flag to indicate an active state. This flag will be used to ensure that the key is fully released before any other key is accepted. The remainder of the new key processing is easier to explain if a typical example is used, as follows.

Assume that the "Y" key is found to be newly closed. This key could only be found when the current row is 5. (Table III, the ASCII code translation table, shows the mapping of the keys into the switch matrix.) When the columns are

TABLE III-ASCII TRANSLATION TABLE

243; KEYBOARD TRANSLATE TABLE 244; 245; 246; LOOKUP VALUE IS ROW + (8*COLUMN) + (32*MODE) 247; 248; ROW COLUMN GRAF 249 KBTBL: 00EE 41 250 DB 'A' ;0 0 A 00EF 4A 251 DB 'J' ;1 0 J 00F0 53 252 DB 'S' ;2 0 S 00F1 45 253 DB 'E' ;3 0 E	
247; 248; 249 KBTBL: 00EE 41 250 DB 'A' ;0 0 A 00EF 4A 251 DB 'J' ;1 0 J 00F0 53 252 DB 'S' ;2 0 S	
248; ROW COLUMN GRAF 249 KBTBL: 00EE 41 250 DB 'A' :0 0 A 00EF 4A 251 DB 'J' :1 0 J 00F0 53 252 DB 'S' :2 0 S	E)
00EE 41 250 DB 'A' :0 0 A 00EF 4A 251 DB 'J' :1 0 J 00F0 53 252 DB 'S' :2 0 S	APHIC
00F2 4E 254 DB 'N' ;4 0 N 00F3 57 255 DB 'W' ;5 0 W 00F4 3F 256 DB 3FH ;6 0 ? 00F5 3D 257 DB 3DH ;7 0 DEFU 00F6 42 258 DB 'B' ;0 1 B 00F7 4B 259 DB 'K' ;1 1 K 00F8 54 260 DB 'T' ;2 1 T 00F9 46 261 DB 'F' ;3 1 F 00FA 4F 262 DB 'O' ;4 1 O 00FB 58 263 DB 'X' ;5 1 X 00FB 58 263 DB 'X' ;5 1 X 00FB 58	CKSPACE P





THE MICROCOMPUTER MART

COMPUTER RETAIL STORES

ER MART RATE: 1" x 1 Column (1-5/8") \$125. 1-1/2" x 1 Column (1-5/8") \$187.50. 2" x 1 Column (1-5/8") \$250.00. For frequency ire. GENERAL INFORMATION: Payment must accompany copy except when ads are billed on credit cards—American Express, Diners Club, Mas-(supply Expiration date)—or when ads are placed by accredited advertising agencies. Ads are not acknowledged. They will appear in the first issue to closing date. Closing date: 1st of the 2nd month preceding cover date (for example, April issue closes February 1st). Send order and remittance to lart, **POPULAR ELECTRONICS**, One Park Avenue, New York, NY 10016. For inquiries, contact (212) 725-3485.

LINOIS

FARNSWORTH COMPUTER

Hewlett-Packard. emco. North Star. heck our prices) N. Farnsworth Ave. Aurora, IL 60505 (312) 851-3888

TEXAS



Sales Center owned & operated by Pan American Electronics, Inc., we can sell them for less. No taxes collected on out-of-state shipments. We pay shipping & insur-

TOLL FREE 800/531-7466 Texas & Main No. 512/581-2765 1117 Conway Mission, Texas 78572

LLOOK!! TRS-80* Computer Owners MEGASAVINGS!

Brand new Percom mini-disk systems: ingle-Drive — \$349.95; Double-Drive — \$699.45; Triple-Drive — \$1049.45.

16K-Byte Memory: 8 prime 4116 ICs - \$64.95

Introductory prices good for a limited time only. Prices do not include shipping, or sales tax if applicable.

CALL Toll-free 1-800-527-4196

ACCESS UNLIMITED

315 N. Shiloh - Ste. D1 - Garland, TX 75042

NEW JERSEY

COMPUTER MART OF NEW JERSEY

501 Route 27 Iselin, N.J. 08830 (201) 283-0600



The Microcomputer People®

CALIFORNIA

r^{ree}software catalog for Apple II

SALES . SERVICE . LEASING οf

APPLE • ATARI • DEC Plus all PERIPHERALS & SUPPLIES Open Tuesday through Sunday VISA and MASTERCHARGE

RAINBOW COMPUTING, INC. 9719 Reseda Blvd. Northridge, Ca 91324 (213) 349-5560

Get The Catalog & Our Low Prices

Data Products Maintenance

E Monte, CA 91731 (213) 573-5991 (714) 994-4180

OHIO SCIENTIFIC MICRO-COMPUTERS

A.A. Office **Equipment Company** 15296 E. 14th St. San Leandro, CA 94578

The Original 1415 W. El Camino Real

Mountain View, CA 94040 (415) 969-5464

OHIO SCIENTIFIC EXPANSION

The first Book of Ohio Scientific Volumes 1 & 2 — \$7.95 ea. (189 pages ea.)
Call (Monday - Saturday) or write for free bulletins

SILVER SPUR COMMUNICATIONS

3873-F Schaefer Avenue Chino. CA 91710 (714) 627-9366 Master Charge VISA accepted LARGE SOFTWARE SELECTION \$669.

Level II, 16K TRS-80 1-800-258-1790

(in. NH call 673-5144)

Send \$1 for our complete catalog: (\$2 credit on first purchase)

NEW YORK

THE FINEST IN

MICROCOMPUTERS

COMPUTER CENTER

31 East 31st Street

New York, NY 10016

(212) 889-8130

PENNSYLVANIA

TRS-80 OWNERS

Control or sense anything with our

Model 4051 Input/Output Module.

CNI Electronic Associates, Inc.

RD 2, Box 129AA, Orefield, PA 18069

(215) 395-6444

GEORGIA

Radio Shack COMPUTER CENTER

15% Discount



& Accessories Popular 16K LEVEL 2 SYSTEM.

on TRS-80's-1

Fast 100 cps Centronics 730 PRINTER \$800.00 Highly Reliable LOBO DRIVERS MICAD MANAGEMENT SYSTEMS

DOWNTOWN PLAZA SHOPPING CENTER 115 C SECOND AVE. S.W. CAIRO, GEORGIA 31728 912-377-7120

NEW HAMPSHIRE

As advertised in 73 Amateur Radio. 80 Microcomputing & Kilobaud Microcomputing magazines

TRS-80 Model II 64K

REE CATALOG \$3400 plus frt

* * * * * * * * * COMPUTER RETAILERS

Your computer store ad in THE MICRO- COMPUTER MART will enable you to reach POPULAR ELECTRONICS' Elec-

an audi- 🖈 tronics Activist audience ence that utilizes microcomputer equip-

ment for business AND personal purposes. For further details, call (212) **★** 725-3485. * * * * * * * * * * * * *

Quality Audio Kits

IMPROVE YOUR COST/PERFORMANCE RATIO 3 DB* PUT YOUR MONEY WHERE IT REALLY COUNTS, IN QUALITY COMPONENTS AND A HIGH PERFORMANCE DESIGN. BUY A PHOENIX SYSTEMS KIT.

(415) 357-1737

PRICE INCLUDES SHIPPING FOR SALE: PARAMETRIC EQUALIZER KIT P-94-S \$ 99.00 ANALOG DELAY LINE KIT (MONO) P-25-DL \$ 150.00 (STEREO) \$250.00 P-25-SDL TAPE NOISE REDUCTION KIT P-518-S \$ 59.00

SEND FOR SPECS/CATALOG

PHOENIX SYSTEMS/375 SPRINGHILL ROAD/MONROE, CONN. 06468

"3DB FIGURE BASED ON APPROXIMATE DOUBLING OF DBS (DOLLAR POWER)

Order blank

Name please print Address. Apt. City_ State -Zin -

Qty	Stk =	Price Ea	Total
		Tax	
		Total	

POPULAR ELECTRONICS

HAND-HELD probe to indicate the status of a logic circuit is very useful in troubleshooting modern electronic equipment. Most digital probes use LEDs to indicate visually a logic state. This requires that the user watch the point being tested and the LED indicator simultaneously. This eye-shifting procedure can result in inadvertent probe slips which damage equipment.

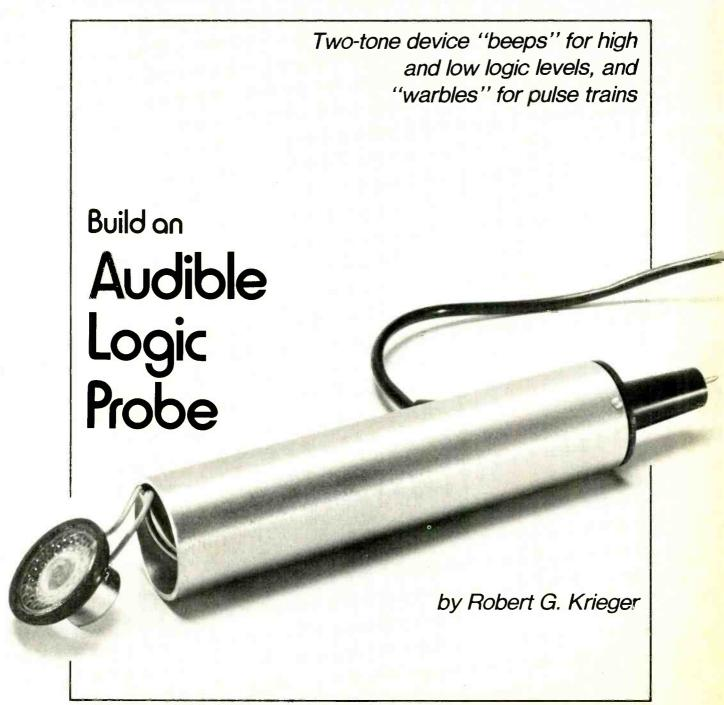
The logic probe described here overcomes this problem by employing an audible indication—a high-frequency tone when its tip senses a high signal, a lowfrequency tone when the signal is low, and a warbling tone (high-low-high . . .) when encountering a pulse train. The audible probe can be used with either TTL or MOS devices. Operating power, from 4 to 15 volts, is derived from the circuit being tested. Current demand is 10 mA from a 5-volt system and 35 mA from 15 volts. The input stage is protected against overload.

Circuit Operation. As shown in Fig. 1, two comparators (elements of a four-comparator chip) are used to sense the

high and low input levels. A voltage divider (R4, R5, and R6) sets the reference levels.

When the input voltage from the probe tip at pin 5 of ICIA becomes greater than the reference voltage applied at pin 4, the output of this comparator (pin 2) goes high. This, in turn, forward-biases D2 and the timing resistance of R7 and R9 causes astable oscillator IC2 to produce a tone at approximately 3.5 kHz. This tone is the logichigh signal.

At low-level detector ICIB, when the



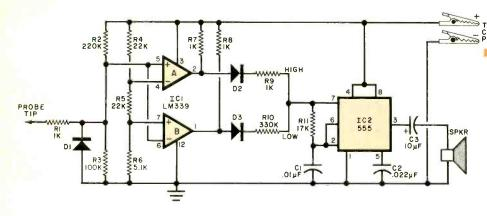


Fig. 1. One comparator detects logic high while the other detects logic low inputs. This causes the audio oscillator to change tone contingent on which comparator is operating.

voltage at pin 6 is lower than the reference at pin 7, the output at pin 1 goes high. This, in turn, forward-biases D3 to place R8 and R10 in the IC2 timing circuit. Since this combination has a greater resistance than R7 and R9, the oscillator delivers an output tone at about 300 Hz. This becomes the logiclow signal.

Divider network R2 and R3 maintain a resting state of about one volt on the input line so that when the probe is not connected to a signal source, neither comparator will trigger, and no tone will be generated.

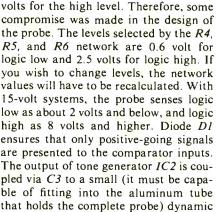
If you wish to use LED logic indicators, simply eliminate D2, D3, IC2 and their associated components. Retain R7 and R8, however, and connect a LED between each comparator output and ground (anode to the comparator).

input Levels. TTL low level is usually specified as 0.8 volt and the high level at 2 volts. MOS levels are generally specified as 1.5 volts for zero and 3.5

the probe. The levels selected by the R4, R5, and R6 network are 0.6 volt for you wish to change levels, the network high as 8 volts and higher. Diode D1 ensures that only positive-going signals are presented to the comparator inputs. The output of tone generator IC2 is coupled via C3 to a small (it must be capathat holds the complete probe) dynamic microphone or earphone element.

Construction. Although any type of construction may be used, a 1-inch diameter, 51/2-inch long thin-walled aluminum tube was used in the prototype. In this case, the pc board shown in Fig. 2 can be used for the circuit.

The tip is formed from a sharpened nail passed through a tapered piece of





C1-0.01-µF small disc capacitor

C2-0.022-µF small disc capacitor

C3-10-µF tantalum capacitor

D1,D2,D3-Germanium signal diode (Radio Shack 276-1123 or similar)

IC1-LM339 quad comparator

IC2-555 timer

R1,R7,R8,R9-1000-ohm, 1/4-watt resistor

R2-220,000-ohm, 1/4-watt resistor

R3-100,000-ohm, 1/4-watt resistor

R4,R5-22,000-ohm 1/4-watt resistor

R6-5100-ohm, 1/4-watt resistor

R10-330,000-ohm, 1/4-watt resistor

R11-17,000-ohm, 1/4-watt resistor

SPKR-Medium- or low-impedance earphone or microphone element

Misc.—Suitable thin-walled 1" by 51/2" aluminum tube, wood block for tip, sharpened nail, small piece of perf board, glue, power twin-lead, alligator clips.

wood to form a cone that can be press-fit into one end of the tube. A circular piece of perf board can be used to seal the transducer end. The power cable (two leads) is brought out of the tube via a small grommetted hole an inch or so up from the transducer end.

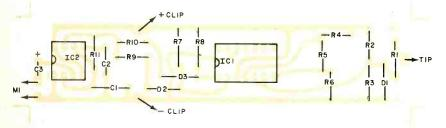
Since the operating dc voltage and ground lie on each side of the pc board, electrical tape insulation can be used to prevent accidental shorts. The transducer leads are kept short and soldered to their pads on the pc board.

After testing the assembled circuit insert it into the tube, transducer end first-passing the power leads out of the grometted hole first. The wood tip is press-fit into place. Ends of the colorcoded power leads are terminated with suitable alligator clips.

Operation. Since power for the audible probe is derived from the circuit under test, connect the ground clip to circuit ground and the positive clip to the circuit's positive bus. With the probe tip isolated from a signal, no sound should be heard from the transducer.

When the probe tip is connected to the circuit positive bus, a high-pitched (about 3500 Hz) tone will be heard, and when connected to circuit ground, a low (about 300 Hz) tone should be heard. In use, a warbling tone indicates that a pulse train is being monitored. The probe will sense such activity to about 10 kHz.

It is possible to use a switch that connects the audio output back to the probe tip, so that the probe can also be used as a signal injector.



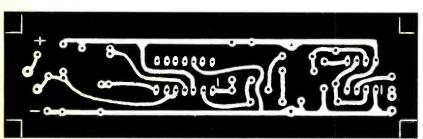


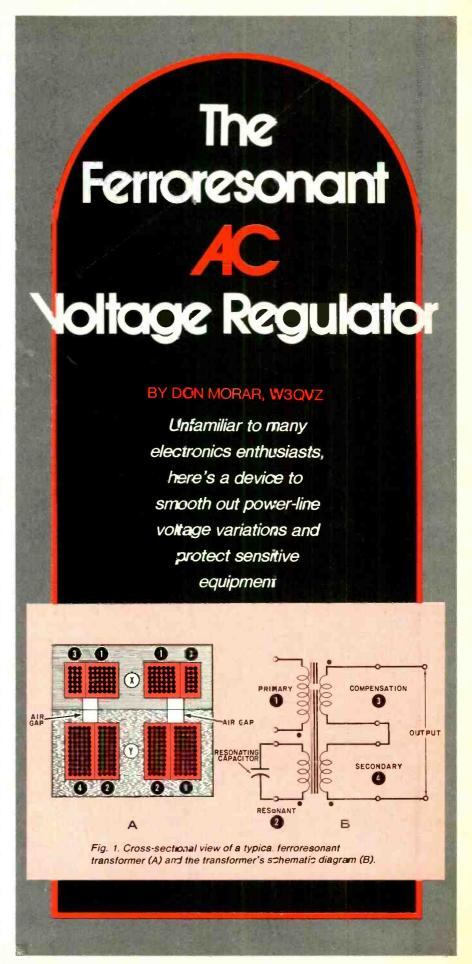
Fig. 2. Actual-size foil pattern and component installation for printed-circuit board of suitable size for placing the probe in a tube.

HERE are numerous devices and L circuits that can deliver regulated dc voltages. One voltage-regulating device—the ferroresonant transformer gives regulated ac voltages and incorporates some special advantages. Capable of acting as a step-up or step-down voltage transformer as well as an ac voltage regulator, this component delivers a more or less constant ac output voltage even if the magnitude of the input voltage changes. In addition, the ferroresonant transformer is efficient, inexpensive, rugged, and requires no heat sink. It generates no high levels of electrical noise and provides a degree of protection from transients riding on the ac power line. Ferroresonant transformers are available in a variety of winding configurations and VA ratings and at reasonable cost from several surplus electronics dealers.

How It Works. A ferroresonant transformer has several windings and an airgapped ferromagnetic core. It combines a high leakage-reluctance magnetic circuit and a resonant LC electrical circuit. A cross-sectional view of a typical ferroresonant transformer appears in Fig. 1A, and the schematic diagram appears in Fig. 1B. The transformer's primary winding (1) is wound first on the X portion of the core, and then the compensation winding (3) is wound on top of it. Similarly, the resonant winding (2) is wound on the Y portion of the core, and the secondary winding (4) is wound on top of it. Two air gaps form a magnetic shunt that isolates the resonant (2) and secondary (4) windings from the primary (1) and compensation (3) windings.

When an ac voltage is applied across the primary winding, a magnetic flux is set up in the ferromagnetic core. This flux induces voltages in the other three windings. Because of the reluctance of the air gaps in the magnetic shunt path, the induced voltages essentially correspond to the turns ratios between the primary and three other windings. If the magnitude of the voltage applied across the primary is increased, the flux in the Y portion of the core increases. If the flux density attains a sufficient value, the magnitude of the inductive reactance of winding (2) equals the capacitive reactance of external capacitor C. The LC network then resonates at the power-line frequency, and the voltage appearing across winding (2) increases to a stable value greater than the primary/resonant turns ratio would suggest.

This increases the flux density in the magnetic circuit path traversing the resonant winding and significantly decreases the relative reluctance of the magnetic shunt. Any variations in flux density caused by changes in the voltage applied across the primary winding are for the most part swamped by the mag-



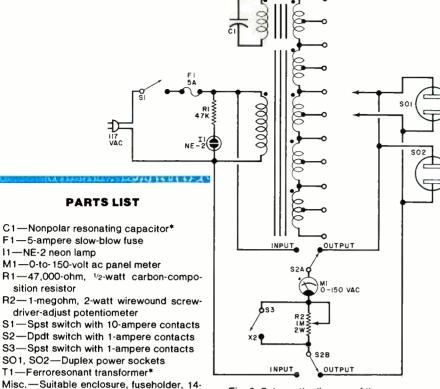


Fig. 2. Schematic diagram of the author's project employing a ferroresonant transformer.

wound) does. Owing to this, the waveform set up across the secondary is nonsinusoidal and has significant harmonic content. Certain types of electronic equipment are sensitive to such harmonic distortion, so some ferroresonant transformers have a fifth, neutralization winding. This winding is wound on the Y portion of the core. It's connected in series with the secondary and compensating windings in such a way that it introduces the proper amount of inverse distortion to cancel out most (if not all) of the harmonic content in the secondary waveform. Such transformers typically produce a sinusoidal output waveform with approximately 3% harmonic distortion.

Employing the Transformer. The following project, assembled by the author, uses a surplus ferroresonant transformer that generates a regulated ac output ranging from approximately 24 to 187 volts rms. This wide range of output voltage is made possible by the transformer employed—a multisecondary device whose secondary windings can be connected in series.

nant and secondary windings are

A schematic diagram of the author's ferroresonant ac regulator appears in Fig. 2. Ferroresonant transformer T1 is a surplus component obtained from Delta Electronics, 7 Oakland Street, Amesbury, MA 01903, Part No. 9859. Its sec-

netic shunt, and variations in the voltage appearing across the resonant winding are suppressed.

gauge stranded insulated hookup wire,

banana plugs and jacks, machine hard-

ware, solder, etc.

*See text.

The compensation winding (when present) acts in a complementary way to compensate for variations in the voltage applied across the primary. This winding is designed so that any variation in the voltage induced across it caused by a change in the primary voltage is approximately equal to the change in the secondary voltage. However, this voltage change is 180 degrees out of phase with respect to the change in secondary voltage. (Note the phasing dots shown in Fig. 1B.) Because the compensation winding is connected in series with the secondary winding, the resulting voltage appearing across the two windings remains almost constant. The voltage across the two series-connected windings will remain relatively constant even though the primary voltage varies within a prescribed range. Thus, the compensation winding (which is not found in every ferroresonant transformer) enhances the component's voltage-regulating action.

In normal operation, the X portion of the core (on which the primary and compensation windings are wound) does not magnetically saturate. However, the Y portion of the core (on which the reso-


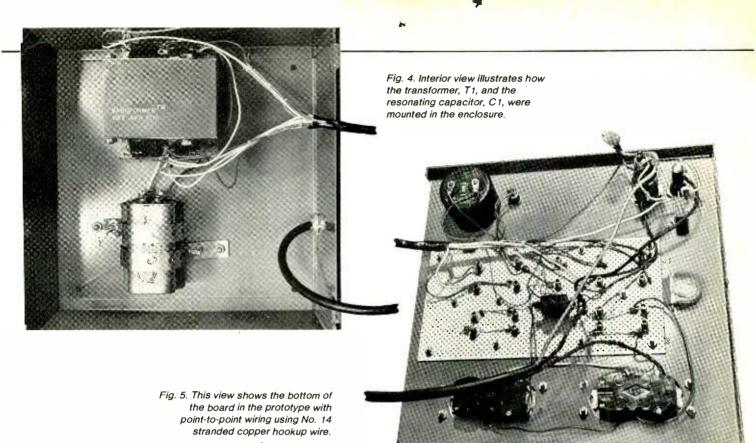


Fig. 3. Top view of the prototype shows how components were mounted in a NEMA electrical junction box.



ondaries have the following ratings:

- •60 volts center-tapped at 3 amperes;
- •36 volts center-tapped at 4 amperes;
- •34 volts center-tapped at 4 amperes;
- •33 volts center-tapped at 5 amperes;
- •24 volts center-tapped at 4 amperes.

The author connected the secondaries of TI in series and brought each side as well as the center taps out to banana jacks mounted on the project enclosure. Power sockets SOI and SO2 facilitate connection of the regulator to the loads with which it will be used. They are connected to short jumper wires terminated with banana plugs and to two of the position lugs of dpdt switch S2, which is part of the metering circuit. Banana plugs simplify the selection of particular points on the secondary string.

Nonpolar capacitor CI (usually supplied with the transformer) is the resonating capacitor and is connected across the resonant winding of TI. The transformer's primary winding is energized by the ac power line via SI and is protected by fuse FI. Neon indicator II functions as a pilot light. Current through it is limited to a safe value by resistor RI.

The transformer's primary is also connected to the remaining two position lugs of switch S2. The poles of this switch are connected to the meter circuit comprising MI, a 0-to-150-volt ac panel meter, R2, a one-megohm, screwdriveradjust potentiometer, and S3, an spst

switch which when closed halves the sensitivity of MI.

Photographs of the author's prototype appear in Figs. 3, 4, and 5. The top view, Fig. 3, shows how the author mounted the switches, meter, banana jacks, power sockets and other components in the enclosure. (A standard NEMA hinged electrical junction box measuring 12" × $12'' \times 6''$ or $30.5 \text{ cm} \times 30.5 \text{ cm} \times 15.3$ cm was used to house the prototype.) Also visible in this photograph are jumper wires used to select taps on the secondary string and a labelling system which identifies transformer windings and their voltages. Figures 4 and 5 are interior views of the prototype showing the ferroresonant transformer and resonating capacitor, and the wired side of the panel seen in Fig. 3. Note that pointto-point wiring using No. 14 stranded copper hookup wire was employed in the construction of the prototype.

Project Performance. Several experiments were conducted to determine how effective a regulator the prototype was. The results of some of these tests appear in Figs. 6 and 7.

First, a variable autotransformer connected to the ac power line was used as a source of variable-voltage ac. Loads drawing various amounts of power were connected to the output of the project and the input and output voltages were monitored as the input voltage was slow-

ly brought up to 130 volts. The resulting input/output voltage characteristics appear in the plots of Fig. 6. Then the autotransformer was adjusted to provide a constant 115-volt ac input and a test load was adjusted to draw varying amounts of power from the prototype. The output voltage was monitored as the power demand of the load was increased from 30 to 250 watts, and the resulting output-power/output-voltage was plotted as shown in Fig. 7.

Voltage-regulating action of the ferroresonant transformer is clear from an inspection of Fig. 6. When a 40-watt load was connected to the output of the prototype, the output varied only three volts (from 112 to 115 volts) even though the input changed from 90 to 130 volts! When a 150-watt load was connected to the output of the prototype, the output voltage varied over the same three-volt range while the input voltage was increased from 110 to 130 volts.

In Fig. 7, it can be seen that the output voltage slowly decreased from 115 to 110 volts when the power drawn by the test load increased from 30 to 180 watts. This might not seem to be good voltage regulation, but it is impressive when compared to the performance of a standard isolation transformer with a comparable VA rating. Also, the author's ferroresonant transformer does not have compensation or neutralization windings. A compensation winding would, of

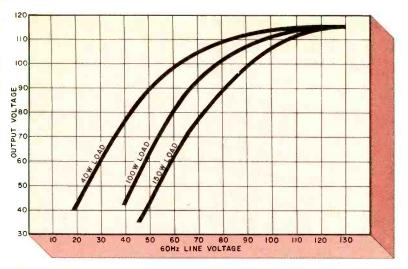


Fig. 6. Family of curves for three different loads shows prototype's input/output voltage characteristic.

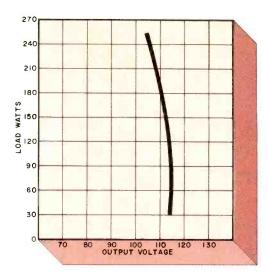



Fig. 7. Curve shows transformer's relatively constant output for an increasing load.

course, further enhance the prototype's voltage regulation. To determine how distorted the output waveform was, it was observed on an oscilloscope. The waveform had a more rounded appearance than a true sinusoid would, but at no time was flattening of the peaks (clipping) observed.

In Conclusion. We have seen that ferroresonant transformers are efficient, relatively inexpensive ac voltage regulators. Their benefits include some degree of protection from high-amplitude power-line transients and isolation from the ac power line. The former is useful if transient-sensitive solid-state equipment

is to be powered. The latter makes ferroresonant transformers especially useful in computer applications where a transformerless TV receiver is employed as a video terminal. It eliminates the possibility of a catastrophic pyrotechnics display when the TV chassis is connected to the data system's ground.



ALL NEW AMAZING DEVICES NOW AVAILABLE IN CONSTRUCTION PLANS, KITS OR COMPLETED ITEMS. All plans include itemized parts lists with given sources. LASERS-CONSTRUCTION PLANS POCKET SOLID STATE 9000A #SSL1 #I PH2 POCKET VISIBLE RED OPTICAL VERSION . #RUB1 RUBY/YAG RAY GUN ... CO2 BURNING, CUTTING #1 C 1 LIGHT BEAM COMMUNICATORS-1 mile #LBT1 ULTRASONICS-CONSTRUCTION PLANS - PHASOR PAIN FIELD . #PPF1 --PCP1 PHASOR SHOCK WAVE PISTOL #IPG1 INVISIBLE PAIN FIELD GENERATOR . - ULTRASONIC LISTENING DEVICE =HT9 SCIENTIFIC-CONSTRUCTION PLANS - 250Kv HIGH FREQUENCY TESLA COIL \$9.00 =BT C3 1.5 Million Volt HIGH FREQ, TESLA COIL ... \$12.00 #TC4 #10G1 ION, PLASMA & FDRCE FIELD Generators SECURITY & PERSONNEL DEFENSE CONSTRUCTION PLANS INFO & PURCHASE PACK-Elect, Dart gun . #TASAR -SHOCK GUN ±SHG4 #VWPM5 VOICE ACTIVATED Wireless Phone Monitor #FBT7 LONG RANGE WIRELESS MIKE =SNP2 SNOOPER PHONE LISTENING DEVICE MOVEMENT AND MOTION DETECTOR . #MM01 For a more complete listing of over 500 different plans, kits and completed products in the fields of LASERS, INFRASONICS, ULTRA-SONICS, NUCLEAR, HIGH ENERGY, FORCE FIELD, PLASMA, ION, CHEMICAL, ELECTRONIC and SCIENTIFIC PERSONNEL

CIRCLE NO. 12 ON FREE INFORMATION CARD

PRDTECTION, SECURITY and SAFETY DEVICES, send \$1, for our

INFORMATION UNLIMITED, INC

Dept Q1, P.O. Box 716

\$9.00

\$15.00

\$15.00

\$15.00

\$8.00

. \$7.00

\$10.00

S10.00

\$8.00

\$10.00

\$7.00

\$7.00

\$10.00

Experimenter's Corner

By Forrest M. Mims

The Digital Phase-Locked Loop (Part 1)

RECENTLY, I was talking to the parts buyer for an electronics supplier about sales volumes of various integrated circuits. The most surprising thing I learned was that sales of the 4046 digital CMOS phase-locked loop (PLL) are

only a trickle compared to those of other ICs.

This is puzzling, because the 4046 is one of the most versatile CMOS chips. It is also unfortunate—the 4046 is very handy if you know how to use it. Among the many applications of the 4046 are those in frequency modulation and demodulation, voltage-to-frequency conversion, frequency synthesis, tone decoding, FSK demodulation, and frequency multiplication.

One possible reason for the low sales volume of the 4046 is that little descriptive or applications information about this chip has appeared in electronics magazines and books. To rectify this situation, we will unravel some of the mysteries surrounding the digital PLL and present some basic circuits. By the time you finish experimenting with some of the more advanced application circuits, you'll be well acquainted with the operating principles of the digital PLL, an exceptionally versatile CMOS chip.

Phase-Locked Loop Basics. The simplest PLL consists of a phase comparator, a voltage-controlled oscillator (vco), and a low-pass loop filter, all arranged as shown in Fig. 1. In operation, the vco oscillates at a frequency determined by an external RC network. This frequency is applied to one input of the phase comparator. An external signal applied to the second input of the phase comparator causes it to generate an error voltage whose magnitude is proportional to the difference between the external source and vco frequencies.

The low-pass loop filter smooths the pulsating error voltage into a dc level which is applied to the control input of the vco. The vco responds to the error voltage by moving its frequency of oscillation toward that of the input signal. This capture process continues until the vco frequency equals the input frequency. When this occurs, the PLL is said to be locked or phase-locked to the input signal.

When the PLL is locked to the input frequency, the vco automatically tracks any changes in the input frequency that fall within a window called the *lock range*. The lock range is always greater than the *capture range*, the band of frequencies over which the PLL can hunt for and "capture" an

incoming signal.

It is important to understand that, although the loop filter is essential for proper operation of the PLL, its time constant limits the speed with which the system can track changes in the input frequency. It also limits the capture range. On the other hand, the loop filter helps prevent noise voltages from adversely affecting loop operation. The charge stored in the loop filter's capacitor helps the quick recapture of a signal temporarily lost because of a noise spike or other transient.

In short, the loop filter is a necessary part of the PLL, but it imposes certain operating restraints and tradeoffs. Be sure to keep this in mind when you experiment with PLL circuits, because optimizing PLL performance often requires experimentation with loop-filter component values.

Inside the 4046 PLL. Figure 2 is a block diagram of the 4046 CMOS micropower PLL. One of the most obvious features of this chip is that it includes *two* phase comparators. Phase Comparator I is an exclusive-OR gate that provides a high degree of noise immunity. Unfortunately, this comparator has a tendency to lock onto input signals having frequencies close to harmonics of the vco frequency. Also, it requires a square-wave input with a 50% duty cycle.

Phase Comparator II is a relatively complex network of four edge-triggered flip-flops with control gates and a 3-state output stage. While this detector is less susceptible to the harmonic problem that plagues Phase Comparator I, it is much

more sensitive to noise.

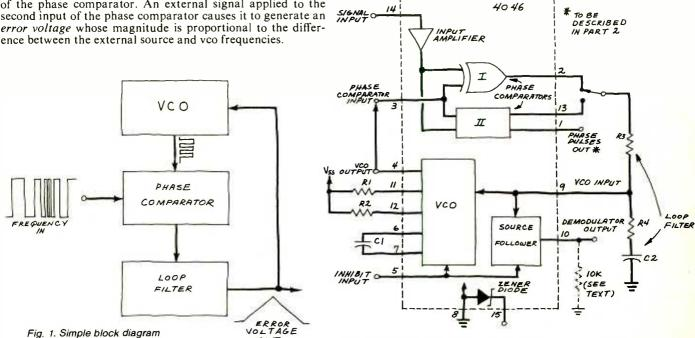


Fig. 2. Block diagram of the 4046 CMOS micropower phase-locked loop.

of a basic phase-locked loop.

EXPERIMENTER'S CORNER continued -

Both phase comparators are simultaneously driven by an input amplifier which will be described later. Their outputs, however, are brought out to separate pins (2 and 13). This means that the user can select either comparator for a specific application by simply connecting its output pin to the vco through the loop filter.

Because the flip-flop comparator has a frequency-tracking range of more than 1000:1, it is often a better choice than the exclusive-OR comparator which tracks over a range of only ± 30 percent. Another advantage of the flip-flop comparator is that it can accept input pulses of any duty cycle (for example, very narrow pulses).

The vco incorporates an NMOS input stage that provides

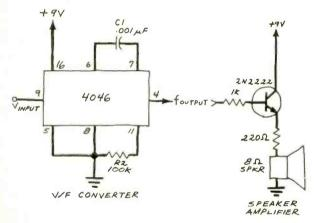


Fig. 3. A basic 4046 vco circuit used as a V/F converter with a speaker amplifier.

an input impedance of 1012 ohms. Its linearity ranges from 0.1 percent $(V_{DD} = +5 \text{ V})$ to 0.8 percent $(V_{DD} = +15 \text{ V})$. The oscillator's maximum operating frequency typically ranges from 0.7 MHz ($V_{DD} = +5 \text{ V}$) to 1.9 MHz ($V_{DD} = +15 \text{ V}$).

Figure 2 shows a source follower connected to the vco input. This buffer stage is intended specifically for frequencydemodulation applications. It allows an external amplifier or other circuit to be driven by the output signal from the loop filter (the filtered error voltage) without loading down the filter. When the DEMODULATOR output (pin 10) of the source follower is used, a load resistor of at least 10,000 ohms must be connected between pin 10 and ground (VSS). Otherwise pin 10 should be left floating.

Both the vco and source follower are provided with a common INHIBIT terminal (pin 5) to reduce standby power consumption. A logic 0 (V_{SS}) at pin 5 enables the vco and follower, and a logic I (VDD) inhibits them.

The final component in the 4046 is a 5.2-volt zener diode. This zener is intended for voltage-regulation applications, and its use is optional.

Using the 4046. The 4046 requires a power supply that can furnish from 3 to 18 volts at modest current levels. Power consumption depends upon both the vco frequency and what percentage of time the vco is enabled. For example, at a frequency of 10 kHz, the 4046 consumes only 600 microwattsabout 1/160th the power required by a typical analog bipolar PLL such as the 565. Suffice it to say that the 4046 is ideally suited for battery-powered operation!

A minimum number of external components is required to use the 4046. The center frequency of the vco is determined by one capacitor (C1) and one or two resistors (R1 and R2) as shown in Fig. 2. When only R1 is used, the vco frequency can be varied from 0 Hz when the control voltage at pin 9 is V_{SS} to a maximum frequency given by the equation: $f_{max} = 1/RI$ (C1 + 32 pF) when the control voltage is V_{DD} . For proper



listening to your favorite recordings

An important set of recordings created to help you expand your understanding of music

This unique four-disc album is interesting, easy to comprehend, and instructive. It is the first project of its kind to approach the understanding of music through its basic elements: rhythm . . . melody texture. harmony .

Written and narrated exclusively for Stereo Review by David Randolph, Music Director of the Masterwork Music and Art Foundation, this fascinating set of stereo records will help you become a more sophisticated, more knowledgeable listener.

In the GUIDE TO UNDERSTANDING MUSIC, David Randolph first discusses, by means of recorded narra-tion, how the composer uses and unifies all the basic musical elements. After each musical point is made in the narration, a musical demonstration of the point under discussion is provided. Thus you become a part of the creative musical process by listening, by understanding, by seeing how music's terials' are employed by composers and terials" are employed by composers and performers to attain their highest level of expressivity and communication through musical form.

FOUR STEREO RECORDS

Record I-The Elements of Music: 1. Rhythm. 2. Melody 3. Harmony 4. Texture.

Record II—Sense and Sensation in Music: (The Instruments of the Orchestra)—How Music is Unified. Record III-Form in Music-Words and Music.

Record IV-Can Music Tell a Story or Paint a Picture? The Interpretation of Music.

OVER 200 MUSICAL EXAMPLES which have been carefully chosen from among thousands of recordings by major record companies as the best illustrations of musical points made in the recorded narration. In addition, supplementary musical demonstrations were specially recorded for this album.

BOOKLET ENCLOSED. The accompanying booklet is a valuable complement to the album. It presents a valuable complement to the album. It presents David Randolph's straightforward professional ap-proach to music, and shares the insights and understanding of his many years of experience in bringing music to listeners . . . as well as advice on how you can make the best use of the album.

If you already have some knowledge of music, the Guide to Understanding Music can expand and enrich that knowledge. If you've always wanted to under-stand music but have been discouraged because it looked too difficult and time-consuming, the Guide to Understanding Music can show you how easily and quickly you can make yourself at home with any

> This exclusive four-disc recording is now available at the

SPECIAL PRICE of only . . . \$16.98

For all four 331/3 rpm stereo long-play records. Regular price is \$21.98. YOU SAVE \$5!

GUM,	Dept.	30009,	P.0.	Box	278,
Pratt	Statio	n Brook	klyn.	N.Y	11205

Please send GUIDE TO UNDERSTANDING MUSIC at the special discount price of only \$16.98 (\$21.98 outside

00.	17 1								
	Enclosed	is \$				Resi	dent	s of	CA
CO.	FL. IL.	is \$	NY	STATE.	DC	and	VT	add	ap
-11-	. h.l la-							_	

p-114		0310	U IUM
П	CHA	RGE	

Account #_

American	Express	Mas
VISA		Din



6	2)	
		1
		10

		F	Interhank	Master Charge Interbank	
ır name)	over your	4 numbers			
				Signature	
				Print Name	
				Address	
				City	
	Zip			State	
	Zip			State	

Exp. Date.

operation, the resistance of R1 should be between 10,000

ohms and 10 megohms.

Resistor R2 is included when it is desirable to move the minimum vco frequency to some point above 0 Hz. For this reason, it is called the offset resistor. The minimum frequency resulting from the inclusion of R2 is determined by solving the equation: $f_{min} = 1 / R2 (CI + 32 pF)$ when the control voltage at pin 9 is V_{SS} . When R2 is used, the maximum vco frequency when the control voltage is V_{CC} is found by adding

f_{min} to the f_{ma} obtained from the previous equation.

These vco design equations are extracted from Motorola's MC14046B specifications sheet. They apply only when the values of R1 and R2 are between 10,000 ohms and one megohm and when that of C1 is between 100 pF and 0.01 μ F. Nevertheless, the manufacturer's specifications sheet observes that experimentation is in order to determine the exact component values required for a particular application because, ". . . calculated component values may be in error by as much as a factor of 4." This poses no problem because it's a simple matter to use trimmer potentiometers for R1 and R2 and to adjust them to get the desired frequency range,

The loop filter, like the vco, also requires a capacitor (C2) and one or two resistors (R3 and optional R4). The best explanation of this rather touchy circuit that I have found is in Don Lancaster's CMOS Cookbook (Howard W. Sams, 1977, pp.

363-364).

Earlier, we briefly covered some of the loop-filter design tradeoffs. Don, who seems to know more about the real-world idiosyncrasies of the 4046 than the data-sheet authors, says that both R3 and R4 are necessary to avoid driving the loop into near-oscillation. He reports that best operation is ob-

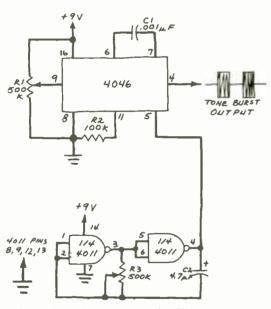


Fig. 4. A tone-burst generator in which R1 controls frequency and R3 burst rate.

tained when the resistance of R4 is from 10 to 30 percent of that of R3. This provides enough damping to eliminate loop overshoot and oscillation, but still ensures a reasonably quick response to changes in the input frequency

Don recommends nominal values of 470,000 ohms for R3, 47,000 ohms for R4, and 0.1 μ F for C2. A longer RC time constant means excessive delay when the loop is tracking quickly changing input voltages. A smaller RC product can cause erratic changes in the vco frequency as the loop tracks a

rapidly changing signal. I said that we would have more to say about the 4046 input amplifier later. Don comes directly to the point on this subject, so let's hear from him again. "The linear amplifier operation of pin 14 is an unmitigated disaster when the wideband phase detector is being driven. Don't use it this way! Linear operation causes extra amplitude-variation sensitivity, jitter,

tearing and generally poor noise immunity" (CMOS Cook-

book, p. 363).

JULY 1980

WE WILL NOT BE UNDERSOLD



DISK DRIVES

More capacity than Radio Shack 35 Track (80 K Bytes) drives. Fully assembled and tested. Ready to plug-in and run the moment you receive it. Can be intermixed with each other and Radio Shack drive on same cable. TRS-80* compatible silver enclosure

90 DAY WARRANTY. ONE YEAR ON POWER SUPPLY.

FOR TRS-80*		
CCI-100	51/4", 40 Track (102K Bytes) for Model I	\$299
CCI-200	51/4", 77 Track (197K Bytes) for Model I	\$549
For Zenith Z89		
CCI-189	5 1/4 ", 40 Track (102K Bytes) add-on drive	\$394
DISKETTES -	Box of 10 (51/4") - with plastic library case	\$24.95
8" double de	nsity for Model II (box of 10)	\$36.49
16K MEMO	ORY UPGRADE KITS	\$59

16K MEMORY UPGRADE KITS for TRS-80*, Apple II, Sorcerer (specify)

PRINTERS

NEC Spinwriter

Letter Quality High Speed Printer

Includes TRS-80* interface software, quick change print fonts, 55 cps, bidirectional, high resolution plotting, graphing, proportional spacing \$2689 With Tractor Feed \$2889

DIABLO 1650	R.O. \$2890	KSR \$3285
779 CENTRONICS TRACTOR FEED Same as Radio Shack line printe		\$969
737 CENTRONICS FRICTION & PIN 9 x 7 matrix	FEED PRINTER	\$849
730 CENTRONICS FRICTION & PIN 7 x 7 matrix Same as Radio Sha		\$639
P1 CENTRONICS PRINTER Same as Radio Shack quick prin	ter	\$269
PAPER TIGER (IP440) Includes 2K buffer and graphics	option	\$948
TI-810 Faster than Radio Shack li	ne printer III	
Parallel and serial w/TRS-80	 interface softwa 	are \$1575
with upper and lower	case and paper tr	ay \$1665
OKIDATA Microline 80 Friction and p	oin feed	\$639
Tractor Feed, friction, and pin fee	d	\$ 739
EATON LRC 7000 + 64 columns, pla	ain paper	\$349

COMPLETE STSTE	MO			
TRS-80° LEVEL II-16K with keypad				
TRS-80* Expansion Interface			\$249	
ZENITH Z89, 16K expands to 48K, all-in-one computer				
ZENITH Z19			\$740	
ATARI 400 \$524 ATARI 80	0 \$849	TI 99/4	\$894	
MATTEL INTELLIVISION			\$249	
NORTH STAR Horizon1	32K, Double [Density	\$2279	

DISK OPERATING SYSTEMS

PATCHPAK #4 by Percom Data	\$ 8.95
CP/M for Model I, Zenith	\$145.00
CP/M for Model II, Altos	\$170.00
NEWDOS Plus — with over 200 modifications 35track	\$ 89.00
and corrections to TRS-DOS 40 or 77 Track	\$ 99.00

CAT MODEM Originate and answer same as	\$156
Radio Shack Telephone Interface II	
LEEDEX MONITOR Video 100	\$135

TO ORDER CALL TOLL FREE 1-800-343-6522 5 Dexter Row, Dept. PE7M, Charlestown, MA 02129

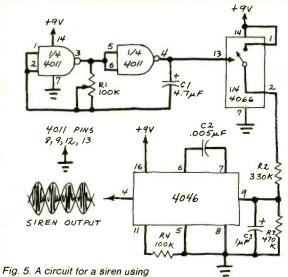
Hours: 10AM-6PM (EST) M-F (Sat. till 5) Massachusetts residents add 5% sales tax *TRS-80 is a trademark of Tandy Corporation Prices subject to change without notice.

Massachusetts residents call 617/242-3361 DEALER (NATIONAL/INTERNATIONAL) INQUIRIES INVITED

EXPERIMENTER'S CORNER continued

One solution to this problem is to apply only full logic levels to the input. If this isn't possible or practical, pin 14 should be pulled up with a 10,000-ohm resistor to $V_{\rm DD}$. The input signal can then be coupled into pin 14 by means of a 0.1- μF capacitor. In any event, if the input is a low-frequency train of slowly rising and falling pulses, the pulses must be conditioned with an appropriate pulse-shaping circuit.

VCO Application Circuits. An important feature of the 4046 is that the vco section can be used on its own for many



practical applications, several of which will now be described. Experimenting with them will provide important experience for working with the chip as a complete PLL.

Voltage-to-Frequency Converter. Figure 3 shows the most basic 4046 vco circuit possible, a simple V/F converter. Varying the input voltage from V_{SS} (ground) to V_{DD} will shift the output frequency over a range of 0 Hz to 18.5 kHz. You can use this circuit as a tunable oscillator by connecting the opposite ends of a 500,000-ohm potentiometer to V_{DD} and ground and by connecting the rotor to pin 9.

Figure 3 also includes a basic speaker amplifier that can be

used with this and other 4046 circuits.

Tone-Burst Generator. Figure 4 is a simple tone-burst generator. Potentiometer RI controls the tone frequency and R3 controls the burst rate.

Siren. The operation of the siren shown schematically in Fig. 5 is controlled by a 4066 analog switch. When the super-low-frequency NAND gate oscillator closes the switch, capacitor C3 charges to $V_{\rm DD}$ through R2. When the analog switch is opened, C3 discharges through R3. Because the voltage across C3 controls the vco frequency, the result is an updown siren effect.

Experiment with the various RC time constants to alter the sound of the siren. Components R1 and C1 control the cycle time, R4 and C2 control the frequency, and R3 and C3 control the wail.

To be Continued. In Part 2 we'll examine several PLL applications for the 4046. In the meantime, get some practical experience with this versatile chip by experimenting with circuits presented this month.

BUILD THIS

a 4066 analog switch to vary the sound.



Telephone Activated Remote Control

SAVES ENERGY, DETERS CRIME, PROVIDES GREATER SAFETY, COMFORT AND CONVENIENCE!

Computer Age Electronic Innovation permits user to save energy by keeping air conditioners, heating systems, appliances, pool heaters, machines, lights etc. off when away from home or business and remotely turning them on before returning or when the need arises, by simply calling their own telephone number and letting it ring for a predetermined number of times.

Self contained unit is completely portable and requires no connections to the telephone lines. A built-in microphone senses the sound created by the bell of a telephone. This sound signals are processed and counted by the product's logic circuit to command the unit to turn the appliance either on or off, as the user desires.

The product comprises 4 integrated circuits, 15 semiconductors plus 45 additional electronic components. All neatly arranged on two easy-to-assemble printed circuit

boards, housed in a vinyl clad metal housing $1\frac{1}{2}$ " x $3\frac{1}{8}$ " x $5\frac{1}{8}$ ". All diodes and resistors are machine formed to simplify assembly of the kit. In these days of high energy cost and crime, this is a kit most certainly worth building. A one evening's project that will prove to be useful for years to come.

Easy to assemble kit \$42.20 Factory Assembled \$62.20

Shipping and handling charges included.

New York residents include applicable sales tax.


ALL MAJOR CREDIT CARDS ACCEPTED

memco, incorporated

37-05 College Point Boulevard Flushing, New York 11354 (212) 359-6190 Put Professional Knowledge and a

COLLEGE DEGREE

in your Electronics Career through



No commuting to class. Study at your own pace, while continuing your present job. The Grantham home-study program leads first to the A.S.E.T. and then to the B.S.E.T. degree. Our free bulletin gives full details. Write for *Bulletin ET-80*.

Grantham College of Engineering 2500 So. LaCienega Blvd. Los Angeles, California 90034

GRANTHAM'S FCC LICENSE STUDY GUIDE

—377 pages, 16 FCC-type practice tests, 1465 questions with answers and discussions—covering third, second, and first class radiotelephone license exams. Preparation for each separate class of license is presented is a separate section of the book. \$15.75 postpaid. Order from:

GSE Publications
P. O. Box 35499, Los Angeles, Calif. 90035
POPULAR ELECTRONICS

Hobby Scene

By John McVeigh, Technical Editor

Wireless Microphones

Q. Do you have a schematic for a broadcast-band wireless microphone?—Randy Drezdon, Milwaukee, WI.

A. Your question is ambiguous—do you want the schematic of a wireless microphone for the AM broadcast band or the FM broadcast band? To cover both possibilities, I am including two schematics. Shown at A is the schematic diagram of a wireless microphone for the AM band that employs two germanium transistors. The circuit functions as follows. Audio stage Q1 amplifies signals from the crystal microphone and amplitude-modulates oscillator Q2. The frequency of oscillation is governed by the resonant LC network L1C2 and can be varied by rotating the shaft of C2. Feedback necessary to sustain oscillation is provided by the tap on L1. R-f energy generated by the circuit is radiated by the antenna connected to the tuned circuit

Radio Shack pnp germanium transistors (RS2007) are suggested for use in the wireless microphone. Inductor LI is a J.W. Miller No. 2004 ferrite strip antenna/coil with an inductance of 240 μ H. It has a frequency range of 540 to 1650 kHz and is designed for use with a variable capacitor having a maximum capacitance of 365 pF such as the J.W. Miller No. 2112. A short length of copper wire (one to two meters) connected to the top of the LIC2 tuned circuit functions as an antenna.

To use the microphone, tune an AM broadcast receiver to a dead spot on the dial. Then speak into the transducer and, with the antenna positioned near the receiver, adjust C2 until you hear your voice coming through the radio's loudspeaker. Range of the wireless microphone is typically 50 to 100 feet (15 to 30 m).

Shown at B is a wireless microphone for the FM broadcast band that first appeared as a reader's circuit by Thomas Duncan in the Solid State column for October 1971. It employs a standard rectifier (D1) as a voltage-variable capacitance in the frequency-determining network of modified Hartley oscillator Q3. The circuit operates as follows.

Dc bias is applied across D1 through R8, R9 and RFC1. The instantaneous bias across the diode varies in step with the amplified microphone signal delivered by Q1 and Q2. The capacitance of the diode junction and the frequency of oscillation vary accordingly. In this manner, an FM signal detectable by a standard vhf receiver is generated.

Good vhf wiring practice should be observed in the r-f portion of the circuit. Either printed-circuit or point-to-point wiring construction techniques can be employed to reproduce the wireless microphone. Standard components are used except for L1. This is a handwound coil consisting of four turns of No. 18 AWG solid copper wire wound on a 1/4-inch (6.4-mm) noninductive form 1 inch (2.54 cm) long. The turns should be evenly spaced and the coil

tapped at the second turn above ground.

A Radio Shack No. 273–102 choke can be used for *RFC1*, and Radio Shack RS-2009 general-purpose npn silicon transistors for *Q1*, *Q2* and *Q3*. The Radio Shack replacement for the 1N4817 is the 276–1114, a 1000-volt, 2.5-ampere rectifier. The circuit can be driven by a crystal or dynamic microphone. Switch *S1* functions as a push-totalk switch, controlling the application of power and microphone output to the circuit. Plug *P1* and jack *J1* are standard ¹/₄-inch (6.4-mm) phone-type stereo connectors. A short length of copper wire connected to the emitter of *Q3* functions as an antenna.

After the circuit has been assembled, position its antenna near that of an FM broadcast receiver. Apply power to the receiver and tune to a dead spot on its dial. Close S1 and speak into the microphone with the wiper of R9 set to the midpoint of its travel. Adjust C7 until you can hear your voice coming through the receiver's speaker. Finally, adjust R9 for optimum modulation and the best quality audio as reproduced by the receiver. Retune C7 if necessary.

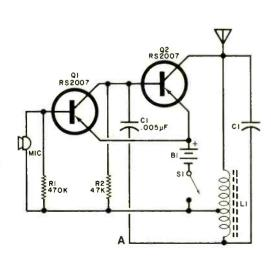
These circuits have relatively short ranges but many uses such as monitoring a baby in another room, paging another member of the family, etc. They also act as self-contained broadcast stations that allow you to entertain friends and family by putting on your own radio shows

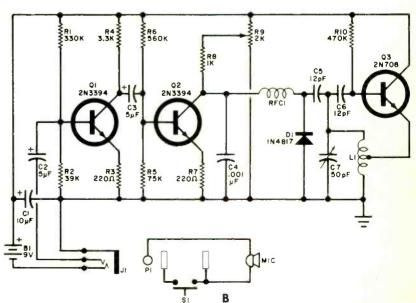
Adding a Center Tap

Q. Do you know how to add a center tap to a transformer without rewinding the secondary?—B. Paddock, Masury, OH.

A. No, I don't.

Have a problem or question in circuitry, components, parts availability, etc? Send it to the Hobby Scene Editor, POPULAR ELECTRONICS, One Park Ave., New York, N.Y. 10016. Though all letters can't be answered individually, those with wide interest will be published.







McIntosh has received peerless acclaim from prominent product testing laboratories and outstanding international recognition! You can learn why the "more than a preamplifier" C 32 has been selected for these unique honors.

Send us your name and address and we'll send you the complete product reviews and data on all McIntosh products, copies of the international awards, and a North American FM directory. You will understand why McIntosh product research and development always has the appearance and technological look to the future.

Keep up to date. **Send now** - - -

McIntosh La	bora	tory Inc.
Box 96 East	Side	Station
Binghamton,	NY	13904

Name			_
Address			
City	State	Zip	

If you are in a hurry for your catalog please send the coupon to McIntosh. For non-rush service send the Reader Service Card to the magazine.

CIRCLE NO. 40 ON FREE INFORMATION CARD



DX Listening

By Glenn Hauser

Fantastic Intercontinental TV-DX

AST autumn, a hardy breed of TV DXers had their heyday during the peak of solar Cycle 21. They succeeded in pulling in European TV stations via the heavily ionized F₂ layer of the ionosphere. Some used imported or modified domestic TV receivers to pick up sound or pictures or both while others employed scanners or police-band radios to detect sound portions only. The reception window was in the hours of sunrise to noon local time.

Here's a summary of some of the F, TV-DX reported in VHF-UHF Digest, by members of the Worldwide TV-FM DX Association (P. O. Box 97, Calumet City, IL 60409). Glenn Jacobs, Moscow, PA, had snow-free video from Dublin, Ireland, on 53.25 MHz (close enough to American Ch. 2—55.25 MHz—that it could be tuned in on an unmodified U.S. set, with nothing but rabbit ears for antenna!). It was so strong on Nov. 11 that his closest Ch. 2 station, Utica, NY, was unwatchable. Jacobs reported another peak Dec. 8-16 with Ch. F-4 audio on 54.40 MHz and lots of stations on Ch. E-2, including West Germany. Jerry Pulice, Staten Island, NY, with an impressive array of equipment, logged Swiss and German video; Czechoslovakia tentatively. On Nov. 4, using a modified TV set, he viewed a credit roll on Russian Ch. 1 (49.75 MHz) with Cyrillic letters.

During November, Pat Dyer in San Antonio, TX, had frequent reception of video on 49.75 MHz, from the northeast in the morning (eastern Europe), and from the northwest in the afternoon (China and Soviet Far East). Pat had a few days of watchable 45-MHz BBC Ch. 1 video, and Ch. B-2 video received as radio signals on 51.75 MHz. By careful attention to offset frequencies, DX-ers such as Rich Turcsany in Shelton, CT, were able to identify several different stations in different parts of Great Britain on channels B1 and B2.

Television DXers farther to the north and west were not so fortunate, since their more northerly paths to Europe were subject to lower maximum frequencies and more auroral absorption. Still, Buck Battin in Duluth, MN, had almost daily English and French TV audio just above 41 MHz; and Fred McCormack in Fargo, ND, logged some weak audio on Ch. B-1.

It worked both ways. Television DXers in Europe caught signals on American channels. Mike Allmark, for instance, in Leeds, England, received stations on American Chs. 2 and 3 on various dates in October, November and December. Another "season" of intercontinental TV DX is expected during those same months in 1980, but since the solar flux and sunspot counts are declining from their peak, reception will probably not be as exciting as it was last year. After that, it may be another nine years or so before another solar cycle peak produces such DX and by then many of these lower-frequency European TV channels are expected to have been phased out in favor of uhf.

Slow-Scan Broadcasting? continental TV DX of another kind can take place regardless of the solar flux, if SSTV experimenters encourage a few stations that have launched trial balloons on SSTV broadcasting. Owing to its narrow bandwidth, SSTV can be transmitted on ordinary shortwave equipment. The definition is much inferior to regular TV, and each picture takes seven seconds to form. Nevertheless, the prospect of a visual aspect to international broadcasting is exciting. A station with at least two frequencies could run its newscast or feature programming on one, and accompanying slides on another. The catch is, hardly any SWLs have SSTV receiving equipment. Lots of hams do, however, and it's up to them to get the ball rolling (or, should we say, get the electron beam scanning), by writing to the individuals thinking of trying SSTV on their stations (both of whom are hams themselves): Ben Dalfen, DX Corner, Kol Israel, Box 1082, Jerusalem, Israel; and, Warren Moulton, Radio Australia, Melbourne 3000, Victoria, Australia.

Summer Conventions for DX listeners. The major convention is sponsored by the Association of North American Radio Clubs—a rare opportunity for North American listeners to meet each other by the hundreds, and to meet some international broadcasters in person. Among those planning to be at ANARCON 1980 are George Wood, DX Editor of Radio Sweden; Alfonso Montealegre of Radio Nederland; Ian McFarland of RCI (who is also a superb auctioneer); and the editors of the World Radio-TV Handbook, Jens Frost and Andy Sennitt.

(Continued)
POPULAR ELECTRONICS

The VP-111 hobby computer: Start programming for only \$99.



New! VP-111 Microcomputer Assembled* and tested.

Features:

- RCA 1802 Microprocessor.
- 1K Bytes static RAM. Expandable on-board to 4K. Expandable to 32K Bytes total.
- 512 Byte ROM operating system.
- CHIP-8 interpretive language or machine language programmable.
- Hexidecimal keypad.
- Audio tone generator.
- Single 5-volt operation.
- Video output to monitor or modulator.
- Cassette interface—100 Bytes/sec.
- Instruction Manual with 5 video game listings, schematics, CHIP-8, much more! Ideal for low-cost control applications.

Expandable to full VP-711 capability with VP-114 Kit.

*User need only connect cables (included), a 5-volt power supply and speaker



New low price! \$ VP-711, only..... Completely assembled and tested.

All the features of the VP-111 plus:

- A total of 2K Bytes static RAM.
- Power supply.
- 8 Bit input port.
- 8 Bit output port.
- I/O port connector.
- System expansion connector.
- Built-in speaker.
- Plastic cover.

Three comprehensive manuals:

- Instruction Manual—20 video game listings, schematics, much more.
- User's Guide—operating instructions and CHIP-8 for the beginner.
- RCA 1802 User's Manual (MPM-201B)—complete 1802 reference guide.



Add computer power a board at a time.

With easy-to-buy options, the versatile RCA hobby computer means even more excitement. More challenges in graphics, games and control functions. For everyone, from youngster to serious hobbyist.

Built around an RCA COSMAC microprocessor, our hobby computer is easy to program and operate. Powerful CHIP-8 interpretive language gets you into programming the first evening. Complete documentation provided.

Send the coupon now...

Complete the coupon below and mail to: RCA MicroComputer Customer Service, New Holland Ave., Lancaster, PA 17604.

Or call toll free (800) 233-0094

to place your Master Charge or VISA credit card order. In Pennsylvania, call (717) 397-7661, extension 3179.

Please send me the items indicated	d. □ VP-56	5 EPROM Programmer Board—		ACCII kaybaarda	
□ VP-111 New low cost Microcor (See description above)	mputer	Programs 2716 EPROMs.		ASCII keyboards. yboard—128-character AS	CII
□ VP-114 Expansion Kit for VP-1: 3K RAM, I/O Port and c 3K RAM, I/O POR		5 Expansion Board—Provides 4 buffered and one unbuffered	out	coded alphanumeric 8-bit p	
☐ VP-711 The original VIP Micros (See description above		expansion sockets	Asy	yboard—Same as VP-601. ynchronous serial output	
□ VP-44 RAM On-Board Expans 2114 RAM ICs. Expand	ls VP-711		20 16-	yboard—Same as VP-601 p key numeric keypad	\$ 89
memory to 4K Bytes . VP-590 Color Board—Adds co	lor. Four	-	39 16-	yboard—Same as VP-606 p key numeric keypad	\$119
background and eight foreground colors	\$ 69	1 Floating point BASIC for VP-711 on cassette. Requires 16K	VP-	ble—Connects VP-601/61 -111/711	
□ VP-595 Simple Sound Board— 256 programmable fred simple music or sound	quencies. For	Bytes RAM (avail. 7/80) \$ 0 Game Manual—Listing for 16 exciting games	VP-	ble—Unterminated for -601/611nnector—Male "D" mates t	
Includes speaker	\$ 30 UP-72	O Game Manual-II—More games\$	- VI 040 001	-606/616	
VP-111/711 into a mus Two independent soun Outputs to audio	sic synthesizer! d channels. Enclose	ed is \$for items checke			\$3.00.
□ VP-551 4-Channel Super Sour VP-576 and demo cass VP-550 and 4K RAM	nd—Includes Add you sette. Requires Lenctor	ur state and local taxes \$se □ check or □ money order.			ırge.
□ VP-570 Memory Expansion Bo Plug-in 4K RAM memo	ard— Credit o				
☐ VP-580 Auxillary Keypad—Add interactive capability. C	do to a place	Charge Interbank No ure (required for credit orders):			
to VP-590 or VP-585. VP-585 Keypad Interface Boar	\$ 20 Name ((please type or print):			
two VP-580 Auxiliary K to VP-111/711	\$ 15 State &	address: Zip:			
□ VP-560 EPROM Board—Interfa 2716 EPROMS to VP-1	11/711 \$ 34 Make che	ecks payable to RCA Corp. Prices an		,	t notice.
	CINCLE	LITO. S. S.AT HEE INT CHMIX HON CAND			DE

The ANARC Convention has a good mix of formal and informal activities, is open to all interested DX listeners, whether or not they are club members, and prices are extremely reasonable. This year's takes place July 18-20 on the campus of the University of California at Irvine. For further information, send a business-size, self-addressed stamped envelope to convention chairman Stewart MacKenzie, 16182 Ballad Lane,

Huntington Beach, CA 92649.

ANARCON is "all wave", but the emphasis is on shortwave. Two other conventions are mediumwave oriented, sponsored by the two major clubs in this field: International Radio Club of America, Aug. 15-17, Louisville, KY; send SASE to Ted Fleischaker, 3023 Tremont Dr., Louisville, KY 40205. Ted has hosted a number of DX conventions before, and assures a good time. The other: National Radio Club, Aug. 30-Sept. 1, Los Angeles. SASE to John Clements, P. O. Box 33188, Granada Hills, CA 91344, for info.

Frequency Mismanagement. The shortwave broadcast bands are crowded, resulting in inevitable frequency conflicts. Yet these can be kept to a minimum by astute frequency management. Unfortunately, a number of stations operate oblivious to the real situation on the bands, very much to their own detriment and that of would-be listeners.

Some rely exclusively on registrations made with the ITU, some of which are imaginary or out of date (and the ITU pretends jamming does not exist). Others believe that a frequency can be shared with another station broadcasting to a different target zone. In truth, no antenna is wholly unidirectional. Quite often radiation from the back or side is more than sufficient to seriously disrupt a "share." Some examples are:

Radio Bras was doing fine on 15290 to North America at 0300 during our winter, and decided to stay for springbut by then Radio Liberty's jammed service at the same time on the same frequency, wiped out Brazil! If Brazil had been sufficiently alert, it would have changed frequencies before or shortly after the beginning of the conflict.

Radio Lebanon is becoming a laughingstock for its poor choice of frequencies in its North American service. One was underneath the much more powerful TWR-Bonaire; another was underneath Deutsche Welle; and still another mixed with BBC. To make matters worse, Radio Lebanon goes on new frequencies without publicizing them, forcing listeners to search or give up.

Far East Network, Tokyo, used 11750 and 15260 years ago, so when they decided to resume transmissions on those bands in 1980, they came up on the same frequencies—now interfered with in both cases by the BBC, as anyone who took the trouble to turn on a radio would find out.

The Voice of Greece, for reasons unknown, left two good frequencies for two awful ones-both already subject to jamming against RFE/Radio Liberty (17835 and 21455 at 1200 and 1500 GMT).

Other stations make propagation work against them, instead of for them. Argentina's external service is a good example—both 11710 and 9690, the only two frequencies they ever use, are ineffective because of interference and absorption, while much better propagation and clear frequencies could be found on the bands above 15 MHz.

Country by Country. Falkland Islands. Many North American DX listeners got the thrill of a lifetime when they finally received that rarest of catches, FIBS, until sign-off at 0130 GMT on 2370 kHz. Reception peaked during December, when the northern hemisphere was darkest, and it may peak again in July when the southern hemisphere is darkest. FIBS' April-September schedule runs later, to 0200 GMT, except local Sundays to 0100. The reason for FIBS' success in reaching North America at last is a more powerful 2.5-kW transmitter and a directional antenna favoring our azimuth. But according to Bob Donly in SPEEDX-GRAM, they are very partic-

NEW 16K-RAM PERSONAL \$299.00 COMPUTER \$299.00

SPECIAL FACTORY PRICE!!

For \$299.00 you get new Interact Model "R" computer, 16-K-RAM, 2K-ROM, 8080A Microprocessor, color, sound, full 53 Keyboard, cassette deck, AC adapter, R.F. Modulator, Owners Guide, FCC approved.

SPECIAL FACTORY PACKAGE PRICE \$399.

(Lists for over \$800.) Everything you get for \$299.00 plus: Level II Users Manual, Level II Basic Program Tape, Level II Command Cards, Basic Examples Book, Two 8-axis action controllers, 12 Programs and Data Tape, 90 day parts & labor warranty. (Everything you need to learn programming and operate a computer).

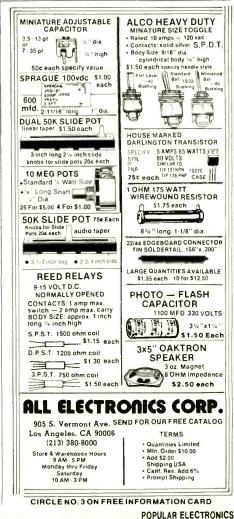
10 DAY FREE TRIAL

Return within 10 days complete and undamaged for full refund of purchase price.

We expect a factory sell out - Hurry - Order - Now! Send bank draft, money order, or check to Protecto Enterprizes, Box 502, Franklin Park, Il 60131 (312 • 382 • 5244)

Add \$15, for handling and shipping via United Parcel

Illinois residents add 6% Sales Tax



ular about the accuracy of reception reports and stingy with their newly designed QSL cards. However, there have been unconfirmed reports of a pirate in Connecticut pretending to be FIBS at the same time on the same frequency. Beware! Should you get tired of hearing FIBS on 2370, no one in North America has yet reported its other frequency, 536 kilohertz!

Guatemala. Union Radio is a new shortwave station operated by Adventist World Radio. The station made a big splash during its first five days on the air in March, since it was radiating a powerful harmonic on 18266 or 17935 kHz. much more easily heard than fundamentals one third of those frequencies (its two intended frequencies are 5980 and 6090). AWR then went off the air for a week, returning with much weaker harmonics and slightly stronger fundamentals. A power increase to 100 kilowatts is planned.

Iceland has long been a tough country to hear-nothing but a domestic program for mariners half an hour per day at 1200 on 12175 kHz using a low-powered transmitter on a frequency with lots of interference. But for the summer, Iceland has registered a new broadcast to Europe at 1800-2000 GMT on 9565 and/or 11855 and/or 15420 kHz. A registration is far from a certainty, and the language is not specified, but it's worth checking.

Malaysia is upgrading its external service with two new 500-kW senders now supposed to be in use on 11900, 15295 and 17725 kHz. They've not said anything about using them to broadcast

to North America.

United Arab Emirates. Dubai Radio & Color TV seems seriously dedicated to starting an international service from a place most Americans have never heard of. They advertised for English language newscasters, offering salaries as high as 17,000 pounds, and carried out test transmissions mainly to Asia and the Pacific, but also heard in North America testing on 21485 and nearby frequencies around 0700 GMT. However, 300 kW transmitters are registered on some frequencies toward us: 11755 at 0030-0230 GMT and 9505 at 0300-0430

Vanuaatu is the name for the newly independent New Hebrides. Its radio station adopted the name Radio Vanuaatu as early as March, per Arthur Cushen. Once a prime DX catch on 3945 kHz, Vila became somewhat easier to hear in North America this year by using 7260 kHz at 0800-1030 GMT. Don't confuse with R. Hong Kong, which has returned to 3943 at 1100 to

1115 only

Yugoslavia has been promising a major expansion in its external broadcasting for years, but this suffered continual delays, topped by Pres. Tito's long illness. Once Yugoslavia's future course is set, perhaps Radio Yugoslavia will fulfill its plan to add new high-powered transmitters and antennas more suitable for serving North America and many other regions.

(continued overleaf)

Start Computing For Just \$129.95 With An 8085-Based Professional Computer Kit-

Explorer/85

100% compatible with all 8080A and 8085 software & development tools!

No matter what your future computing plans may be, Level "A"—at \$129.95—is your starting point.

be, Level "A"—at \$129,95—is your starting point.

Starting at just \$129,95 for a Level "A" operating system, you can now build the exact computer you want. Explorer 85 can be your beginner's system, OEM controller, or IBM-formatted 8" disk small business system. yet you're never forced to spend a penny for a component or feature you don't want, and you can expend in evently offerfields refuglished.

want and you can expand in small, affordable steps! Now, for just \$129.95, you can own the first level of a fully expandable computer with professional capabilities—a com-puter which features the advanced Intel 8085 cpu, thereby giving you immediate access to all software and development tools that exist for both the 8085 and its 8080.4 predecessor (they are 100% software compatible)—a computer which features onboard 8-100 bus expansion—plus instant conversion to mass storage disk memory with either 5-1/4" diskettes or standard IBM-formatted 8" disks.

For just \$129.95 (plus the cost of a power supply, keyboard/terminal and RF modulator, if you don't have them already), Explorer/85 lets you begin computing on a significant level... applying the principles discussed in leading computer magazines... developing "state of the art" computer solutions for both the industrial and leigure environment.

Level "A" Specifications

Level "A" at \$129.95 is a

Explorer/85's Level "A" system features the advanced Intel 8085 cpu, an 8355 ROM with 2k deluxe monitor/operating system, and an 8155 ROM-I/O—all on a single motherboard with room for RAM/ROM/PROM/EPROM as lingle motherboard with room for RAM/ROM/PROM/EPROM and S-100 expansion, plus generous prototyping space.

(Level "A" makes a perfect OEM controller for industrial applications and is available in a special Hex Version which can be programmed using the Netronics Hex Keypad/

PC Board: glass epoxy, plated

PC Board: glass epoxy, plated through holes with solder mask • I/O: provisions for 25-pin (DB25) connector for terminal serial I/O, which can also support a paper tape reader provision for 24-pin DIP socket for hex keyboard/dis-play essette lane recorder in

complete operating system, perfect for beginners, hobbiests, or industrial con-

85 (includes 3 drive S-100 controller, DOS, and extended BASIC with per-

biests, or industrial consocket for hex keyboard/distroller use.
play... cassette tape recorder in
plut... cassette tape recorder output... cassette tape control
output... speaker output... LED output indicator on SOD
(serial output) line... printer interface (less drivers)... total of
four 8-bit plus one 6-bit I/O ports • Crystal Frequency: 6.144
MHz • Control Switches: reset and user (RST 7.5)
interrupt... additional provisions for RST 5.5, 6.5 and TRAP
interrupts onboard • Counter/Timer: programmable, 14-bit
binary • System RAM: 256 bytes located at F800, ideal for
maller systems and for use as an isolated stack area in

omaler systems and for use as an isolated stack area in expanded systems... RAM expandable to 64k via S-100 bus or 4K on motherboard.

System Monitor (Terminal Version): 2k bytes of deluxe system monitor ROM located at F000 leaving 00000 free for user RAM/ROM. Features include tape load with labeling.... tape dump with labeling according to the system of the syste

RAM/ROM. Features include tape load with labeling ... tape dump with labeling ... examine/change contents of memory ... insert data... warm start... examine and change all registers ... single step with register display at each break point, a debugging/training feature... go to execution address move blocks of memory from one location to another... fill blocks of memory with a constant ... display blocks of memory automatic baud rate selection... variable display line length control (1-255 characters/line)... channelized 1/O monitor routine with 8-bit parallel output for high speed printer... serial console in and console out channel so that monitor can

serial console in and console out channel so that monitor can communicate with 1/O ports.

System Monitor (Hex Version): Tape load with labeling...

tape dump with labeling...examine/change contents of mem-ory...insert data...warm start...examine and change all

333 Litchfield Road, New Milford, 06776 Please send the items checked below—plus \$2 pd

Netronics R&D Ltd., Dept. PE-7

☐ Explorer/85 Level "A" Kit (ASCII Version), \$129.95 plus \$3 p&h.

□ Explorer/85 Level "A" Kit (Hex Version), \$129.95 plus \$3 p&h.

8k Microsoft BASIC on cassette tape, \$64.95 postpaid.

□ 8k Microsoft BASIC in ROM Kit (requires Levels "B," "D," and "E"), \$99.95 plus \$2 p&h.

☐ Level "B" (S-100) Kit, \$49.95 plus

Level "C" (S-100 6-card expander)
Kit, \$39.95 plus \$2 p&h.

☐ Level "D" (4k RAM) Kit, \$69.95

☐ Level "E" (EPROM/ROM) Kit, \$5.95 plus 50¢ p&h.

→ ASCII Keyboard/Computer Terminal Kit (features a full 128 character set, upper & lower case, full cursor control, 75 ohm video output convertible

trol, 75 ohm video output convertible to baudot output, selectable baud rate, RS232-C or 20 ma. I/O, 32 or 64 character by 16 line formats, and can be used with either a CRT monitor or a TV

set (if you have an RF modulator), \$149.95 plus \$2.50 p&h.

Hex Keypad/Display Kit, \$69.95

Deluxe Steel Cabinet for Explorer/, \$49.95 plus \$3 p&h.

plus \$2 p&h.



registers...single step with register display at each break point ... go to execution address. Level "A" in the Hex Version makes a perfect controller for industrial applications and can be programmed using the Netronics Hex Keypad/Display.



Hex Keypad/Display Specifications

Specifications
Calculator type keypad with 24
system defined and 16 user
defined keys. 6 digit calculator
type display which displays full
address plus data as well as
register and status information.

Level "B" Specifications

Level"B" provides the S-100 signals plus buffers/drivers to support up to six S-100 bus boards and includes: address decoding for onboard 4k RAM expansion select-able in decoding for onboard 4k RAM expansion selectable in 4k blocks...address decoding for onboard 8k EPROM expansion selectable in 8k blocks...address and data bus drivers for onboard expansion...wait state generator (jumper selectable) to allow the use of slower memories...two separate 5 volt



Explorer/85 with Level

Level "C" Specifications
Level "C" expands Explorer's
motherboard with a card cage,
allowing you to plug up to six
S-100 cards directly into the
motherboard. Both cage and
cards are neatly contained inside

"C" card cage. Explorer's deluxe steel cabinet. Level "C" includes a sheet metal superstructure, a 5-card gold plated S-100 extension PC board which plugs into the mother-board. Just add required number of S-100 connectors

Level "D" Specifications

Level "D" provides 4k or RAM, power supply regulation, filtering decoupling components and sockets to expand your Explorer/85 memory to 4k (plus the original 256 bytes located in the 8155A). The static RAM can be located anywhere from 00000 to EFFF in 4k blocks.

Level "E" Specifications

Level "E" adds sockets for 8k of EPROM to use the popular Intel 2716 or the TI 2516. It includes all sockets, power supply regulator, heat sink, filtering and decoupling components. Sockets may also be used for soon to be available RAM IC's (allowing for up to 12k of onboard RAM).

Order A Coordinated Explorer/85 Applications Pak!

Experimenter's Pak (SAVE \$12.50)—Buy Level "A" and Hex Keypad/Display for \$199.90 and get FREE Intel 8085 user's manual plus FREE postage & handling!

Student Pak (SAVE \$24.45)—Buy Level "A," ASCII Key-board/Computer Terminal, and Power Supply for \$319.85 and get FREE RF Modulator plus FREE Intel 8085 user's manual plus FREE postage & handling!

plus FREE postage & handling!
Engineering Pak (\$AVE \$41.00)—Buy Levels "A," "B,"
"C," "D," and "E" with Power Supply, ASCII Keyboard/
Computer Terminal, and six 5-100 Bus Connectors for \$514.75
and get 10 FREE computer grade cassette tapes plus FREE
8085 user's manual plus FREE postage & handling!
Business Pak (\$AVE \$89.95)—Buy Explorer/85 Levels "A,"
"B," and "C" (with cabinet), Power Supply, ASCII Keyboard/Computer Terminal (with cabinet), 16k RAM, 12"
Video Monitor, North Star 5-1/4" Disk Drive (includes North
Star BASIC) with power supply and cabinet, all for just
\$1599.40 and get 10 FREE 5-1/4" minidiskettes (\$49.95 value)
flus FREE 8085 user's manual plus FREE bostage & handling! plus FREE 8085 user's manual plus FREE postage & handling

Continental U.S.A. Credit Card Buyers Outside Connecticu

CALL TOLL FREE 800-243-7428

Assistano	ce, Etc. Call (203) 354-9375
1, 06776	sonalized disk operating system-just
plus \$2 p&h.	plug it in and you're up and running!), \$699.95 plus \$5 p&h.
Deluxe Steel Cabinet for ASCII	Power Supply Kit for North Star
Keyboard/Terminal, \$19.95 plus \$2.50 p&h.	Disk Drive, \$39.95 plus \$2 p&h.
☐ Power Supply Kit (±8V @ 5 amps)	☐ Deluxe Case for North Star Disk
in deluxe steel cabinet, \$39.95 plus \$2	Drive, \$39.95 plus \$2 p&h.
p&h.	Experimenter's Pak (see above),
☐ Gold Plated S-100 Bus Connectors,	\$199.90 postpaid.
\$4.85 each, postpaid.	Student Pak (see above), \$319.85
RF Modulator Kit (allows you to	postpaid.
use your TV set as a monitor), \$8.95	Engineering Pak (see above),
postpaid.	\$514.75 postpaid.
16k RAM Kit (S-100 Board expands	☐ Business Pak (see above), \$1599.40
to 64k), \$199.95 plus \$2 p&h.	postpaid.
☐ 32k RAM Kit, \$329,95 plus \$2 p&h.	Total Enclosed \$
☐ 48K RAM Kit, \$459.95 plus \$2 p&h.	(Conn. res. add sales tax) By-
☐ 64k RAM Kit, \$589,95 plus \$2 p&h.	☐ Personal Check ☐ M.O./Cashier's
☐ 16k RAM Expansion Kit (to expand	Check Usa Master Charge
any of the above up to 64k), \$139.95 plus \$2 p&h each.	(Bank #)
☐ Intel 8085 cpu User's Manual, \$7.50	Acci. #
postpaid.	
☐ Special Computer Grade Cassette	SignatureExp. Date
Tapes, \$1.90 each or 3 for \$5, postpaid.	Name
☐ 12" Video Monitor (10 MHz band-	. Valle
width), \$139.95 plus \$5 p&h.	Address
☐ North Star Double Density Floppy	
Disk Kit (One Drive) for Explorer/	City

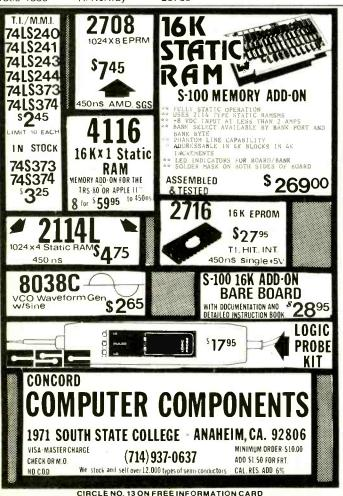
City

Send Me Information

Publication. Radio Communications Guide is the latest compilation of utility station frequencies and schedules by Steve Handler. The 80-page spiral-bound booklet covers mostly military and governmental transmitters on hf and vhf in 51 different categories. Cost is \$6.95 (plus 42¢ tax for Illinois residents; \$1 extra for first class mailing), payable to Handler Enterprises, Inc., P.O. Box 48, Deerfield, IL 60015.

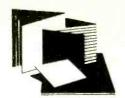
Updating Listing. The following changes and additions should be made in the "English Broadcasts" listing that appeared in the June issue.

GMT	Station	Frequencies
0900-0930	NSB, Tokyo	delete
0900-1030	R. Australia	15145
1100-1200	AFRTS-	6030
	Washington	
1100-1330	BBC	11775 (continuous)
1200-1230	R. Tashkent	11785 9715, 9750, not 11730,
		11925, and 15125
1200-1245	R. Berlin Int'l	delete
1200-1300	V. of Turkey	17860, 15185, ex-17820, 11800
1230-1255	Austrian R.	15290, ex-21655
1230-1551	WYFR	21525, ex-21615 (Sunday)
1300-1345	R. Berlin Int'I	21540, 21465, 17700 (ex-1400-
		1445)
1300-1600	CBC Southern	9580 (17880, 1300-1400, 17710,
	Service	1400-1600) (Sunday)
1400-1430	R. Portugal	delete
1530-1615	NSB, Tokyo	delete
1600-1615	Vatican Radio	17900, ex-1700
1600-1709	BBC	17830, 15260
1605-1655	R. France Int.	25900, 21515, ex-21675
1700-1730	HCJB, Ecuador	26020, 21480, 17790† (ex-1700-
		1800)
1700-2000	4VEH, Haiti	11835, 9770 (Sunday)
1709-1745	BBC	21710, <mark>1507</mark> 0
1800-1830	R. Norway	25730



	1800-2150	R. New Zealand	15485, ex-15345
	1900-2000	HCJB Ecuador	17825†, 15435†, ex-17885,
	1000 2000	TIOOD Educati	15405
	2000-2115	BBC	delete 17840
	2030-2130	V. of Turkey	11895, 11855, ex-11955
	2045-2230	All India R.	15110
	2050-2100	R. Free Europe	17835, 15420, 11825, ex-15290
	2000 2100		(Friday)
	2100-2150	R. RSA	11900, 9585, ex-17780, 21535
	2130-2200	HCJB Ecuador	17825†, 15435†, ex-17885,
	L 100 LL00	1100D Eddador	15405
	2200-2215	R. Japan	15180, ex-15230 (via Portugal)
	2200-2300	BBC	6120
	2200-2300	V. of Turkey	15360, ex-11955
	2200-0200	AFRTS-	17765, ex-25615
	2200 0200	Washington	17703, ex 23013
	2245-2300	UN Radio	11920, ex-11830 (Fri.)
	2300-2330	R. Sweden	15380 ex-15275
	2300-2330	R. Vilnius	15275, 11735
	2300-0300	R. Moscow	15460
	2300-0300	World Service	10400
	2305-2320	Austrian R.	delete
	0000-0030	Kol Israel	21710, not 21555
	0000-0030	R. Berlin Int'l	11975, 9730, ex-0100-0145
		R. Peking	not 15520
	0000-0155 0030-0100	R. Kiev	15275, 11735, 9800
	0030-0100	HCJB, Ecuador	
		·	* *
	0100-0115	Vatican R.	9645, ex-9605
	0100-0125 0100-0130	Kol Israel	21710, not 21555 6000, ex-6105 (Wed & Fri 0030-
	0100-0130	R. Budapest	0130)
	0100 0500	WAVED	
	0100-0500	WYFR	9715, ex-15130 and 11740 15235
	0120-0220	V. Germany R. Berlin Int'l	11975, 9730, ex-0230-0315
	0130-0215	HCJB, Ecuador	
	0130-0700 0200-0230	R. Budapest	1 19 10, ex-1 19 15 6000, ex-6 105
	0200-0250	R. RSA	9610, 9585, 5980, ex-17770,
1	0200-0250	H. HOA	15265, 15155
	0200-0300	Radiobras	15290
	0200-0430	AFRTS-	15430, 9755
	0200-0430	Washington	10400, 0700
Į	0200-0455	R. Peking	15230 not 15600
	0230-0245	R.Pakistan	delete 21730
	0230-0300	R. Lebanon	11820†, ex-11785
	0230-0300	R. Sweden	15290†, ex-9695
	0230-0315	R. Berlin Int'l	11975, 11890, ex-0330-0415
	0230-0445	BBC	15070
	0230-0500	HCJB Ecuador	15155, ex-15250
	0300-0315	R. Budapest	6000 ex-6105 (Wed & Sat; Mon-
	0000		0330)
	0300-0330	R. Portugal	15125, ex-6025
	0330-0400	R. Finland	15400, 15430, ex-9760 and
			11755
	0330-0500	R. Tanzania	delete
	0330-0500	AWR,	5980, 17940, ex-0100-0300
		Guatemala	
	0350-0410	RAI, Italy	21560 not 21561
	0400-0530	Capital R,	3950†
		Transkei	
	0400-0600	R. Moscow	12060 not 12030
	0430-0630	TWR, Swaziland	7175† ex-7290
	0430-0700	AFRTS-	17765, 15430
		Washington	
	0500-0515	Kol Israel	21710 not 21555
	0500-0530	R. Portugal	9575, ex-6185
	0500-0600	R. Australia	21650
	0530-0600	R. New Zealand	
			nightly)
	0600-0630	R. Australia	17795
	0600-1100	HCJB Ecuador	11900, 6135, (0700-1030, also
	0605 0000	TIMD Maste	9745)
	0625-0800	TWR, Monte	9495† ex-9485
	0700-0730	Carlo Swiss R. Int'l	21520
			schedule changes, monitor 'DX
			ernational: Sundays 1807, 1915,
	12015 CMT M	andays 0007 046	77: Wednesdays 2145

2015; GMT Mondays 0007, 0407; Wednesdays 2145.



New Literature

SHAKESPEARE FIBERGLASS ANTENNAS

The 1980 Shakespeare Catalog describes over 100 products, including accessories, for CB, CB marine, land mobile and amateur applications. Featured are the Super Big StickTM, a fully insulated bast station antenna; the two LoadTM, a duo-phased mobile antenna; and the company's new generation of magnetic mounts, whose holding powers are said to be increased 400% over older models. Add: Shakespeare, Electronics and Fiberglass Div., P.O. Box 246, Columbia, SC 29209

AAL SPEAKER CATALOG

Thirty-six models of hi-fi speakers are covered in a new catalog from America Acoustics Labs. Engineering. construction, and performance specifications are given for the Classic, Studio, Micro and new Equation series of speakers. Also included are special units for discos, clubs, etc., and individual drivers for homespeaker builders. Address: American Acoustics Labs, 629 W. Cermak Rd., Chicago, IL 60616.

PHILLIPS INSTRUMENT CATALOG

A new catalog of Phillips products marketed in the U.S. and Canada by PTM1 includes specifications and illustrations of oscilloscopes, counters and counter timers, pulse generators, a logic analyzer and a logic scope. Address: Phillips Test & Measuring Instruments, 85 McKee Dr., Mahwah, NJ 07430.

SEMICONDUCTOR REPLACEMENT GUIDE

The 1980 edition of the Archer Semiconductor Replacement Guide is a 224-page description of Radio Shack's Archer-brand semiconductors and includes data and pin connections for ICs, diodes, SCRs, LEDs, and other devices. It also features a cross-reference/substitution listing for over 100,000 devices available from Radio Shack. Information is included on the care and handling of semiconductors, and there is a glossary of words, symbols and abbreviations. \$1.99 from Radio Shack stores and dealers.

AVIONICS KITS CATALOG

A 16-page catalog from Radio System Technology describes its line of light aircraft avionics and test equipment kits, including audio panels, transceivers, intercoms, battery packs, and antenna splitters. Address: Radio Systems Technology, Inc., 10985 Grass Valley Ave., Grass Valley, CA 95945.

SPEAKER MINI-CATALOG

A pocket-size 12-page catalog of speakers and related components from Heppner Sound includes illustrations and specifications for horns, domes, and compression drivers. Speakers range from 3' to 18', including elliptical and are for use in 2- and 3-way systems. Address: Heppner Sound, Rt. 120, Belvidere Rd., Round Lake, IL 60073.

COMPUTER SUPPLIES AND ACCESSORIES

Included in International Minicomputer Accessories Corp.'s 1980 catalog are new items such as preformatted flexible disks, microcomputer cables, sound enclosures, flexible-disk hanging file folders, and mini-data cartridge binder leafs. In addition to its product line, the catalog contains product/supply compatibility indexes and cross-reference guides for computer accessories and supplies. Address: Dept. BPR, INMAC, 2465 Augustine Dr., Santa Clara, CA 95051.

RECTIFIER TECH TIP

Westinghouse's Tech Tip 1-9 "What Is a Fast Recovery Rectifier—Where and Why Is it Used?" explains the relationship between fast recovery and soft or abrupt recovery, the factors that determine this relationship, and whether a rectifier will be usable in specific applications. Reverse recovery time, voltage rating, circuit design, snubber circuits, and operating frequency are discussed as determinants for such applications as high-frequency rectification, freewheeling diodes, and feedback or clamp diodes. Address: Semiconductor Div., Westinghouse Electric Corp., Youngwood, PA 15697.

INTEL COMPONENT CATALOG

The "1980 Component Data Catalog," available from Intel Corp., contains specifications for commercial, industrial and military devices, support products and services, including megabit bubble memory devices, the 2920 signal processor, and the 8089 16-bit I/O processor and peripherals. LSI memory and microprocessor devices are included along with the 8086 16-bit VLSI CPU and support components. The catalog is \$7.50. Address: Literature Dept., Intel Corp., 3065 Bowers Ave., SC3-3, Santa Clara, CA 95051.

LED CATALOG

The 1980 short-form Catalog from OPCOA features its complete line of LED lamps, display modules, and "chip-on-board" display assemblies. Specifications and dimensions are given on a new line of bi-color LEDs in red, green, orange, and yellow combinations in T-13/4 low-profile and T-1 packages. Digit heights are 0.3" to 1.0". Address: OPCOA, 330 Talmadge Rd., Edison, NJ 08817.

TEST INSTRUMENTS

Features and specifications of test equipment made by 14 concerns are given in a catalog from The Instrument Mart. Included are oscilloscopes, digital multimeters, frequency counters, function and pulse generators, audio analyzers, power supplies, etc. Address: The Instrument Mart, 295 Community Dr., Great Neck, NY 11021.



WE STOCK ALL MAJOR LABELS

HOW TO ORDER: For shipment within 48 hours, send money order or cartified check. Two weeks delay on personal checks. Please add \$3.50 per order for shipping & handling (\$5.50 to roders outside U.S.). N.Y.S. residents add tax. No C. O.D.'s. All merchandise 100% guaranteed, brand new & factory fresh.



33 PARK ROW, DEPT. PE, NEW YORK, N.Y. 10038

ORDER TOLL FREE (800) 221-8180

ALL OTHER MATTERS: CALL (212) 732-8600

CALL OR WRITE FOR FREE 160 PAGE CATALOG

PARTS MASTERS STOCKING DISTRIBUTOR



10 MHZ DUAL TRACE **OSCILLOSCOPE**

MODEL - 302 LEADER

Sensitivity calibrated Bandwidth DC or 2Hz to 10MHz Time Base Calibrated: 1µS to 0.2S per div:



31/2 DIGIT LAB DMM **MODEL B & K 2830**

0.5% DC Accuracy Autozeroing 100μV, 100 nA, .01 ohm resolution

PARTS MASTERS, INC.

P.O. Box 684 Pinebrook, N.J. 07058 (201) 227-7797

Send for full catalog

CIRCLE NO. 47 ON FREE INFORMATION CARD

Get A GNOME

the original micro-synthesizer

Every day more people discover that PAIA's GNOME is the most versatile, cost effective special effects device on the market today.

John Simonton's time-proven design provides two envelope generators, VCA, VCO and VCF in a low cost, easy to use package. Use alone with it's built in ribbon controller or modify to use with guitar, electronic piano, polytonic keyboards, etc.

The perfect introduction to electronic music and best of all, the Gnome is only \$59.95 in easy to assemble kit form. Is it any wonder why we've sold thousands?



1020 W. Wilshire Blvd. Oklahoma City. OK 73116

-) Send GNOME MICRO- SYNTHESIZER Kit
-) Send GNUME MICHO STATE (S59.95 plus \$2.00 postage)
) GNOME MICHO-SYNTHESIZER (Fully Assembled) \$100.00 plus \$2 postage

	12	,	~~***	01000	O 1 (/(
)	Send	FRE	E C	AŤA	LOG

name	
address	Made and Marie a
city	state zip
visa mc.	card no.

1020 W. Wilshire Blvd. Oklahoma City. OK 73116 CIRCLE NO. 46 ON FREE INFORMATION CARD



Electronics Library

Z80 Assembly Language Programming

by Lance A. Leventhal Written for the serious programmer, this book discusses Z80-based assembly language programming in depth. It presents software development concepts and contains more than 80 programming examples. Included are flow charts, source programs, and object codes. Comparisons between Z80 and 8080A/8085 instruction sets, interrupts, and other pertinent areas are detailed. Separate sections are devoted to subroutines, programming the Z80 interrupt system, I/O devices, interfacing, debugging, and two sample projects. With about 600 pages, small type size and a rather challenging subject, this is not a text that is easily digested. But supported by clear writing, good paper stock, bold type where important, and helpful drawings, a determined person can become truly knowledgeable about assembly programming. Published by Adam Osborne & Associates, Inc../McGraw-Hill Publishing Co., 630 Bancroft Way, Berkeley, CA 94710. Soft cover. \$9.50.

How to Build Your Own **Self-Programming Robot**

by David L. Heiserman The aim of this book is to show the reader how to build a microcomputer-based robot that can "learn" (program itself) based on its environment. The latter need not be static since the robot (based on an 8085 CPU and called "Rodney" by the author) undergoes continuous learning, adapting to any changes in its environment. Fully illustrated, the book contains schematics, photos, and programs to build Rodney and get him into operation. The obvious omission of pc foil patterns and the mechanical work required may restrict the number of readers who actually try to build the robot. So this is an exciting project for only the most daring hobbyist, though others will get vicarious satisfaction by reading how it's all done.

Published by Tab Books. Blue Ridge Summit, PA 17214. Soft cover. 237 pages. \$7.95.

The Video Primer

by Richard Robinson

This is a revised and updated version of a book originally published about 1974. The new edition reflects the latest innovations in telecommunications technology. Without assuming an extensive background in electronics and optics or resorting to complex language, the author gives a sophisticated view of a difficult subject. The first part covers equipment, along with its characteristics and pitfalls, while part two covers techniques and philosophy. You will not be an expert after having read this book, but you will have your feet solidly planted and a good idea of where you are going. Published by Quick Fox, 33 W. 60th St., New York, N.Y. 10023 Paperbound. 400 pages. \$8.95

SAVE!

- QUALITY STEREO EQUIPMENT AT LOWEST PRICES.
- YOUR REQUEST FOR QUOTA-TION RETURNED SAME DAY.
- FACTORY SEALED CARTONS-GUARANTEED AND INSURED.

SAVE ON NAME BRANDS LIKE:

SANSUI PIONEER KENWOOD DYNACO SHURE SONY MARANTZ KOSS

AND MORE THAN 50 OTHERS BUY THE MODERN WAY BY MAIL-FROM



BANK CARDS ACCEPTED

12 East Delaware Chicago, Illinois 60611 312-664-0020

CIRCLE NO. 31 ON FREE INFORMATION CARD

AUDIO-MAIC (800) 223-2706 ELECTRONICS

Hawaii, Puerto Rico Alask. (212) 686-5500

. 49.99 . 35.99 . 77.99

56.99

RECORDS ENTIRE SCHWANN CATALOG ROCK, JAZZ, R&B C-60 UD TDK All 7.98 List . All 8.98 List . All 9.98 List . C-90 SA (Cr) apes - Cassette or 8-track and 4 Record orders by mail only!!! No telephone orders accepted C-90 AD

CAR STEREO Shure V15 Type IV Shure V15 Type III HE . Shure M97-HE . Shure M95-HE . PIONEER KPX 9500 Indash KP8500 Indash . 144.99 Audio-Technica AT15-SS Audio-Technica AT14-SA Audio-Technica AT12-SA (PROOD Indash GM-40 Power Amp GM-120 Power Amp 125.99 PIONEER SPECIALITY tanton 881S Stanton 681EEES K E5000 Indash 249.99

Stanton 6R1FFF Empire 2000Z Empire 2000E3 Pickering XSV4000 Pickering XSV3000

SANYO FT-1490-2 Indash 166.99 FT 646 Indash . FTC-6 Indash . . JENSEN R-420 Indash Cassette . R-402 Indash Cassette . 172.99 JENSEN SPECIAL III

HEADPHONES Koss Pro 4AAA. 49.99 Sennheiser HD-420

We carry a full line of PIONEER TECHNICS Home Stereo and PIONEER, SANYO, JENSEN, CLARION, & BLAUPUNKT Car Stereo + Blank Video Cassettes

FREE CATALOG JPON REQUEST

AUDIO-MAIIC 1263E B'way TRONICS NY, NY 10001 CALL TOLL-FREE 800-223-2706

CIRCLE NO. 7 ON FREE INFORMATION CARD

Operation Assist

If you need information on outdated or rare equipment—a schematic, parts list, etc.—another reader might be able to assist. Simply send a postcard to Operation Assist. POPULAR ELECTRONICS. 1 Park Ave., New York, NY 10016. For those who can help readers, please respond directly to them. They ii appreciate it (Only those items regarding equipment not available from normal sources are published.)

Howard Radio Co., model 318 AM receiver. Need schematic. R. J. Simon. 5555 Shepherdess Ct., Columbia, MD 21045

Jackson model 648 dynamic tube tester. Need chart listings, schematic and instruction manual. W. F. Menard, 6801 Russell Ave. So., Minneapolis, MN 55423.

General Electric YGS-3 R-F signal generator. Need schematic and instruction manual. Date Le Stourgeon, 3 Sugar Creek Rd., North Little Rock, AR 72116.

Monarch model SAT-460X stereo tuner amplifier. Parts list and schematic needed. Joseph P. Stefani, 43 Livingston Ave., New Providence, NJ 07974.

Korting Dynamic model 1030 receiver. Need schematic and/or any other data. Theodore Zahorodny. 1626A Reinburg Cir., Bolling AFB, Washington, DC 20332.

Mostek series MK 50310 calculator, Need pc board layout Duane Kinchelos, Box 287, lota, KS 66749.

Armstrong model 626 tube-type AM/FM receiver. Need service manual, schematic or address of company in England. Pierre Oliver, 830 Melancon #305, St. Jérôme, Québec. Canada J7Z 5X9.

Webcor model 12-8300 AM/FM 8 track. Need schematic or service manual. Carl H. Harp. 3632 Modlin, Ft. Worth. TX 76107.

Kinsman Organ Corp., Crown Princess organ. Need service information. M. Ploennies, 224 Riverside Rd., Marquette, MI 49855.

Unicom model 1610 ac powered desktop calculator. Need schematic, power transformer or electrical specifications of power transformer. Erwin Stanley, Rt. 3, Box 813, Benton, AR 72015.

Hallicrafters model HT 40 transmitter Schematic and instruction manual needed. Dennis L. Whitson, RR1, Box 99, Greenfield, IN 46140.

Hewlett-Packard model 211B square-wave generator and model 431C power meter. Need schematics and operation manuals. Robert J. Zmudzinski, 65 Marie St., N. Lindenhurst, NY 11757.

Knight model KG:2000 scope. Need power supply transformer, service manual or any other information. A. G. Spence, 629 Henderson Ave., Staten Island, NY 10310.

Hammarlund model HQ-129X receiver. Need schematic or operating and technical manuals. Fred Goldberg, 29 Clearview Rd., E. Brunswick, NJ 08816.

Hallicrafters model S-38B shortwave receiver. Need owner's manual. Troy Stuart, 11938 N. Vega Ave., Mequon. WI 53092.

Allen B. DuMont Laboratories, Inc., type 304-AR cathode ray oscillograph. Need schematics and manuals. Alan Pattee, 3690 Madison Ave., Boulder, CO 80303.

Grundig model RTV250 stereo receiver. Need schematic or any information on power and preamp pc boards, G. A. De Pietro, 752-Commerce St., Thornwood, NY 10594.

Split-Dort model R-V-695 battery-operated radio. Need schematic and information on types of tubes used. Jim Lynn, Cecil Lake, British Columbia, Canada VOC-IGO.

Hammarlund Super Pro model SP-600-J-11 receiver. Need operation manual, parts source, schematic and r-f gain control pot. R. Holzapfel, 7249 Old National Rd. East, Richmond, IN 47374.

Ailled Radio Knight Kit Star Roamer II SWR. Schematic and/or assembly manual needed. R. Tomeo, P.O. Box 2362, San Diego, CA 92112.

Amphenol Commander model 870 voltmeter. Need schematic and calibration instructions. David Potter, 406 E. 32, Austin TX 78705

General Radiotelephone Co., model MC-5 AM-transceiver. Need schematic or any available information. John Stefancic, 6201 Atlantic #5, Long Beach, CA 90805.

Friden 132 electronic calculator, Need schematic, operating and service manual. Zvi Rozensher, 141-42 Pershing Crescent, Brianwood, NY 11435

Polymorphic 8813 microcomputer. Need compatible chess program in BASIC or machine language. John C. Therriault, Box 225. RR 1. Newcastle. ME 04553.

New London Instrument Co., model 160 amplifier. Need all available information. Allan Vontorak, 17301 Mapleboro Rd., Maple Hts., OH 44137.

Tung-Sof fluorescent 7-segment display. Need 4 type DT1704-DT1705 displays. Perry Minyard, 5427 Fieldgreen Dr., Stone Mountain, GA 30088.

Precision Apparatus Co. Inc., Series 654 tube and high sensitivity set tester. Need operator's manual. Lyle Mahlberg, 11605 W. Hwy. 23, Duluth, MN 55808.

Gonset G150 FM base and mobile transceivers and Communicator III. Manuals and schematics needed, Sam J. Esposito, 719 Florence Ave., Vineland, NJ 08360.

Measurements Inc., model 65-B signal generator. Need service information. P. Young, 16 W. 76 White Pines, Bensenville, IL 60106

Standel Co., model 530B bass guitar amplifier. Schematic, parts list and service manual needed. Andrew Poston, 209 Hayes Ave., Hartsville, TN 37074.

Measurements Inc., model 82 and model 65B signal generators. Need manual and/or schematics. A. Reges, 16 W. 761 White Pines, IL 60106.

Allied model 435 receiver. Need service manual. Garth Fisher, Walla Walla College, College Place, WA 99324.

Gonset model 3220 antenna. Need schematics, manuals and any available information. C. Cazares Calvillo, Calle B. Juarez No. 27, Patzcuaro, Mich., Mexico.

Eico model 722 VFO. Need schematic and manual. Tom. Cook, 1262 Mississippi Ave., Pittsburgh PA 15216.

Sonar FS-23 CB radio, Schematic needed, Billy H. Leonard., Rt. 1, Box 193-A, Blue Ridge, VA 24064.

Solar CF160 exameter and Triplett 2432 signal generator. Need manuals. James Humphrey, 1006 E. 28 St., Los Angeles, CA 90011.

Knight model R-195 communications receiver. Need schematic and alignment information. Donald Scripter, 5235 N.E. 57th. Portland, OR 97218.

Astrocom-Mariux model 407 tape recorder. Need schematic and manuals. B.H. Mealy, 553 Blue Ridge Dr., Medford, NY

Edison model R5 radio receiver (with Edison power unit type 8P and receiver type 7R). Need schematic and/or manual. Jerome Galiley, 1303 Justin Rd., Cardiff by Sea, CA 92007.

Tektronix 531 oscilloscope. Schematic and manuals needed. Ken Kloppenborg, Jr., 5037 Shimerville. Clarence, NY 14031

Dowvue serial No. SD 013-72 5 video monitor. Need schematic or other information. Honeywell model No. 74100903-003 terminal console. Need keyboard pinout, description of function of other boards and all other information. Michael Olah, 2892 Mogadore Rd., Apt. 1-8, Akron, OH 44312.

Philco model 6100 vacuum tube voltmeter. Need circuit diagram and instructions. J. Goldstein. 2002-4th St., Santa Monica, CA 90405.

Roberts 1770D tape deck. Need mechanical and electronic service manuals. Charles Crawford, PO Box 818, Lomita, CA 90717.

Lafayette model HA-230. Need schematic and operating manual. Mark Schutt, 2403 Peach Stone Ct., Silver Spring, MD 20904.

Precision Apparatus series ES-500 A oscilloscope. Need schematic and operating manual. Walter V. Canon, 542 Butter St., Grass Valley, CA 95945.

Solar model CBB capacitor analyzer. Schematic and operating manual needed. Kurl Bendit, 3927–19th St., San Francisco, CA 94114.

Concord model VTR600-1 video tape recorder. Schematic needed. Daniel Bartko, Rt. 2, Box 377, Greensboro, NC 27405

DISCOUNT PRICES!

Top Quality Money-Back Guarantee All Factory Prime

MICROPE	OCESSOR	R IC'S	
Z-80	8.95	6800	6.75
Z-80A	10.95	6802	11.50
8080A	5.50		9.50
8085A	11.95	6504	9.50
Z8001	189.00	6505	9.50
Z8002	139.00	2901	8.95

MICROPROCESSOR SUPPORT IC'S

MICHOLHOCE	-00UN	SOFFORT IC S	,
8212	. 2.49	Z80-PID	6.95
8214	3.90	Z80A-PIO.	8 25
8216	2.49	Z80-CTC	. 6.95
8224	2.95	Z80A-CTC	8.25
8226	2.25	Z80-DMA	24.95
8228	4.75	Z80A-DMA	. 32.95
8238	4 90	Z80-SI0/0	33.95
3251	5.95	780A-SIO/O	37.95
8253	1950	780-SIO/1	33.95
8255	5 70	Z80Z-SIO/1	37.95
8257	1950	Z80-SI0/2	33.95
8259	1950	Z80A-SI0/2	37.95
6810	4.75	6860	8.95
6820	3.90	6520	6.75
6821	3.90	6522	9.75
6850	4.10	6532	19 95
6852	3 90	6551	13.75
0002	0.50	0001	10.10

MEMORY • RAMS • PROMS • EPROMS

2114L-450 ns	4.50	2101-450 ns	1.95
2114L-200 ns.	5.95	21L02-250 ns.	1.10
4044-450 ns	425	21L02-450 ns	
4116-200 ns	7.95	2111-450 ns	2.95
4116-150 ns	12.95	2112-450 ns	1.95
4096-5.	3.50	2147-85 ns	19.95
MCM 6604 AC		2708-450 ns	8.95
AM 9060 CDC	2.95	2716-450 ns	25.95
5101-3	. 4.95	2732-450 ns	. 79.95

SOUND GENERATORS SN76477 Complex Sound Generator. 2.49 Av3-8910 GI Sound Gen (Add S3 00 for manual) 64 Pgs. 11.95

AY-5-1013A AY-3-1014A	3.95 6.50	AY-3-1015A TR1602A	
LINEAR LM 301N-8 LM 301N-8 LM 307N-8 LM 307N-8 LM 307H LM 31N-8 LM 31N-8 LM 319H LM 320K Senes LM 220T Series LM 329K LM 339N-14 LM 339N-14 LM 339N-14 LM 340K Series	.25 .25 .75 .59 .90 1.35 1.15 .4.95	LM 340T Series LM 387N-8 LM 393N-8 LM 3900N-14 LM 3909N-8 LM 7390C-14 LM 741CN-14 RC 1556NB-8 LM 4250CH. CA 31301 LM 436N-14 LM 3831	

SOCKETS

	JOCKETS								
	Low Wire Wrap #3				Low	Wire W	rap #3		
		Profile	Gold	Tin		Profile	Gold	Tin	
	8 Pin	14	49	.29	22 Pin	28	99	.69	
ŀ	14 Pin	16	.57	.37	22 Pin	16	99	70	
	16 Pin	.20	61	.41	24 Pin	.36	1.10	.85	
	18 Pin	.10	.89	.59	28 Pin	.39	139	1.10	
	20 Pm	28	99	69	40 Pin	55	1 75	1.40	

SPECIALS OF THE MONTH

While Supply Lasts

ı	ECL 10146L RAM 1024X)-29 ns.	6.95
ı	AM 3705 PMDS 8-Ch Multiplexer	8.95
1	MM 500H Dual 25-Bit Shift Register	49
1	TR1671 Asyn./Sync. Receiver - Transmitter.	16.95
ı	95H90 Hi-Speed Div. 10/11 Prescaler	10.95
ı	MCT6 Dual Opto. Isolator 1500V	99
ı	ICL 7107 CPL 3½-Digit A/D Conv LED	11.50
ı	AY-5-2376 Keyboard Encolder, 88 Keys.	10 50
ı	AY-5-3600 Keyboard Encoder, 90 Keys	9.95
ı	1488 or 1489 Liner Driver/Receiver	99
1	18-Pin Low Profile Sockets End Stackable	10

HOW TO ORDER — Pay by check, credit card or C 0 D. Foreign pay in U.S. Fluids. Older by phone or mail. \$100 minimum! Prices valid thru last day of cover date. Shapping —\$200 for the last \$2 0 be for sustant as 403 5c for ea and 16 in For an and 70° for support and the properties of the card and 16 b. Foreign — Add 10° for shapping and handing C 0 0 s add \$1.55 Guaranteed satisfaction or your movey back. We reserve the right to find quantities some items subject to prior sale. We are not responsible for typos. \$\$800 FOR 0.000 FREE FLIFER Foreign state that 174,500 IC 5.



CIRCLE NO. 11.0N FREE INFORMATION CARD

PUT THE REAL LIFE ACTION OF OUR TOWN IN YOUR SHIRT POCKET!

Six channels of local as it happens excitement packed inside "the smallest high-performance scanner package in the world." Four bands of scanning action!

15 channels per second scanning! Big scanner features like built-in Scan Delay, Channel Lockouts and Manual Channel selection. Patented Track Tuning on UHF bands. The Four-Six ThinScan" is small enough to slip easily into a shirt pocket or purse. Now you can take all the excitement of police, fire and emergency broadcasts anywhere you go.


police, fire and emergency broadcasts anywhere you go. Measures 2th x 6th x 1th Rubber ducky antenna included, Frequency range: 33-47, 152-164, 450-508 MHz. List price is \$179.95, but from Communications Electronics² your cost is only \$119.00. These accessories are also available for your Four-Six ThinScan² scanner: SP50 AC Adapter \$12.00. SP51 Battery Charger \$12.00. SP57 Carrying case with belt (ip \$15.00.

scanner: SP30 Ac Adapter 3 12.00.
SP51 Battery Charger 512.00. SP57
Carrying case with belt fulls 515.00.
SP4.1.2V. AAA NiCad's (pack of 4) \$15.00. A-135cc Crystal certificate
\$4.00 each. Add \$5.00 per scanner for U.P.S. ground shipping in the
continental U.S. or \$9.00 for even faster U.P.S. are shipping. Add \$3.00
for all accessories ordered at the same time. Order now by credit Card.
Call our number below.

Bearcat FOUR-SIX THIN SCAN

COMMUNICATIONS
CLECTRONICS

854 Phoenix
Box 1002
Ann Arbor, Michigan 48106 U.S.A. Call TOLL-FREE(800) 521-4414 or outside U.S.A. (313) 994-4444
CIRCLE NO. 1 ON FREE INFORMATION CARD

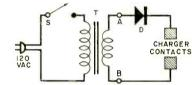




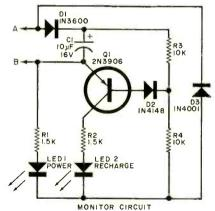
Tips & Techniques

Charge Indicator

Keeping track of the operation of a cordless soldering iron's recharging stand is the function of the circuit shown. The stock charger for a typical quickly rechargeable iron is labelled CHARGER CIRCUIT, while the supplemental indicator circuit is the MONITOR CIR-CUIT. A simple half-wave dc supply comprising stepdown transformer T and diode D is the stock charger. Power switch S permits manual control over the flow of ac to the charger. This can prevent continuous application of charging current after the NiCd cells have been fully replenished-something that can shorten useful battery life. The charger circuit delivers pulses of charging current to the iron's NiCd cells when the voltage between points A and B is positive enough to overcome the forward voltage drop of diode D and the voltage of the cells to be charged.



CHARGER CIRCUIT



The monitor circuit does not affect the recharge rate at all. It functions as follows. Diode D3 conducts during the negative half-cycle of the power waveform, when point B is positive with respect to point A. Current flows through R1. LED1 and D3, causing the LED to glow. Light from the LED indicates that power is applied to the charger.

If the iron is not in its stand, Cl charges during the positive half-cycle of the ac waveform up to the full secondary voltage (neglecting diode voltage drop), which is approximately 10 volts. Diode D2 is reverse biased, so Q2 receives no base drive and LED2 remains dark. This indicates that no NiCd cells are being recharged.

When an iron containing discharged bat-

teries is placed in the stand, the voltage across the charger contacts decreases to approximately 3 volts. Capacitor C1 charges through D1, but only to a lower voltage level. This forward biases D2 and drives Q1 into conduction during the negative (noncharging) half-cycle of the ac waveform. This LED, like LED1, pulses on and off so fast that it appears to glow continuously.

Power for the two LEDs is derived from the charger during the noncharging half-cycle of the ac waveform, so the recharging rate is not affected. Only 0.4 mA or so is taken from the charger circuit during the intervals when the NiCd cells are receiving pulses of charging current. —Scott A. Woods, Madison, WI.

Tools Help In PC Pattern Design

I have developed a set of useful tools for making printed circuit foil patterns with cutand-peel Mylar paper. The tools are made from brass tubes of various diameters and are very effective foil pad cutters. Grind or file one end of a 6-inch (15.2-cm) length of brass tubing to a sharp point so that it will make a clean circular cut. I use tubes with diameters of 1/16" (1.6 mm), 1/8" (3.2 mm), 1/4" (6.4 mm), and 3/8" (9.6 mm) in my pc work, but you can choose other sizes to suit your particular needs.

To use a tool, hold it above and perpendicular to the sheet of cut-and-peel paper. Press the tube down on the desired spot. Twist it about 180° clockwise, then back up to the starting point, and twist the tube 180° counterclockwise. —Dave Nichelini, Oakland, CA.

The world of electronics gee-wizardry



-YOURS FREE.

32-pages of test instruments — from the latest digital multimeters to the famous EICO scopes. Security systems. Automotive and hobbyist products. Kits and assembled. EICO quality. EICO value. For FREE catalog, check reader service card or send 50¢ for first class mail.



108 New South Road Hicksville, N.Y. 11801

CIRCLE NO. 22 ON FREE INFORMATION CARD



Digital Color Organ

BY FORREST M. MIMS

THE Project of the Month for March 1980 was a pocket color organ designed around three active filters. This month's project is a digital color organ using an LM3915 LED dot/bar display driver. Both color organs are sensitive to the frequency and amplitude of an incoming audio signal, but their visible reactions to these parameters are quite different.

The analog color organ has three fixed frequency-response ranges indicated by red (low), yellow (midrange), and green (high) LEDs. The brightness of a single color at any instant indicates the relative amplitude of that portion of the signal in the appropriate frequency range.

In the digital color organ, the opposite is true. The number of glowing LEDs indicates something about frequency, while increasing amplitude is indicated by changing colors. A more dramatic difference between the two kinds of color organs is the apparent motion of the lights. The LEDs in the analog circuit brighten and dim in fixed spots on the screen, but the LEDs in the digital version appear to bounce about in flashing clusters and moving strings.

The schematic diagram here is for one of several digital color organs with which I've been experimenting for several years. In operation, signals generated by a transistor radio are coupled via its phone jack directly to the input of an LM3915 LED dot/bar display driver.

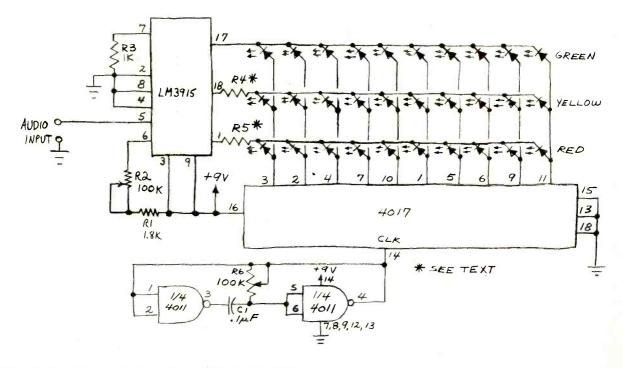
The sensitivity of the LM3915 is adjusted by means of potentiometer R2 so that radio signals having maximum amplitude activate the green LEDs while low and intermediate levels activate the red and yellow LEDs, respectively. Potentiometer R2 might have to be readjusted if the radio's volume is changed.

The total display consists of ten tricolor clusters, each of which is scanned by a 4017 counter/decoder at a rate determined by a clock made from two of the gates in a 4011. In accord with good design practices, the inputs of the remaining two 4011 gates are grounded. When the radio is silent, the display is blank. Sound from the radio causes a flurry of scintillating activity, as lights appear to bounce up and down while racing across the display in bursts and filaments. Slow, smooth music with restricted dynamic

range does not cause a dramatic display, but a strong beat gives a very flashy show.

Before making a permanent version of the circuit, build a test circuit on a pair of solderless breadboards (one for the circuit and one for the display). This will allow you to evaluate both the circuit's operation and the relative brightness of the LEDs. For best results, operate the circuit in a darkened room and select the brightest LEDs you can find. Once the circuit is operating, experiment with the values of R4 and R5 to balance the brightness of the LEDs. You can initially use 1000-ohm potentiometers for R4 and R5, and then substitute fixed resistors having the appropriate values after achieving a good brightness match. Also, be sure to experiment with the clock frequency by adjusting R6 to find the most interesting level of display activity.

If you build a permanent version of the circuit, don't be afraid to experiment! Arranging the LEDs in concentric circles (with red LEDs the innermost) will produce starburst patterns. Finally, you can expand the display by adding additional 4017s and LEDs.



Schematic of a color organ having a display of ten tricolor clusters.

Now get OHIO SCIENTIFIC personal computer products with guaranteed, quick, mail order delivery.



ONLY \$299

Ohio Scientific Superboard II

The first complete computer system on a board. Includes keyboard, video interface and audio cassette interface. 8K BASIC-in-ROM; 4K RAM. Requires power supply +5V

"We heartily recommend Superboard II for the beginner who wants to get into microcomputers with a minimum cost, A real computer with full expandability." POPULAR ELECTRONICS, MARCH, 1979

"The Superboard II is an excellent choice for the personal computer enthusiast on a budget."

BYTE, MAY, 1979

Ohio Scientific C1P Series.



The Challenger 1P. The best bargain in personal computer anywhere! BK BASIC-in-ROM. 4K RAM. Cassette based with 53-key keyboard. B&W video interface, 30 rows x 30 columns. Upper and lower case.

Ohio Scientific C1P MF. Mini-floppy version of the C1P. 8K BASIC-in-ROM. 20K RAM and OS-65D software. Fully expandable. \$1250.

SOFTWARE
Cassettes
Add Game \$ 6.00 BASIC Tutor Series
Torpedo \$29.00 \$ 6.00
Address Book \$ 8.00
Programmable

Savings Account \$ 6.00 \$ 6.00 Breakout \$ 6.00 \$ 6.00 Battleship Bowling

Destroyer \$ 6.00 \$ 6.00 Space War Star Trek Tiger Tank \$12.00

Disks When ordering, specify High Noon, more Challenger 1P, 4P or 8P

MDMS Education System

MDMS Checking and Savings Account \$29.00

MDMS Personal Calendar/Address Rook \$29.00 Home Control II \$29.00 DAC | Music

Generation \$39.00 Baseball I & II, Golf, Bowling, Hockey Poker, Black Jack,

Spades, Hearts, more \$29.00 Tiger Tank, Space Attack, Etch-A-Sketch, more

\$29.00 Star Wars, Zulu 9, \$29.00

Monster, Kite, Three Little Pigs, Humpty tion Dumpty and more \$29.00 (2 Disk Set) \$29.00

Many, many more software systems are available to you. See our catalog for complete listings.

Accessories

AC-3P 12" B/W monitor, TV AC-15P 12" Color monitor	5	125 450
AC-16P 2-8 Axis Joysticks with cable	\$	39
AC-11P Answer/Originate 300 baud modern with cable AC-17P Home Security Starter Set. 1 fire detector, 2 window	\$	199
alarms, 1 door unit.	\$	249
AC-18P 8½" aluminized paper printer. Upper/lower case. AC-9TP Centronics 799 110cps	\$	695
tractor feed, business printer with interface AC-12P AC-Remote starter set. Console. 2 lamp modules, 2	\$	1250
appliance modules, OS 65D home control operating system Disk Drives	\$	175
CD 3P Single 5" mini floppy	\$	499
CD 2P Dual 8" Disk with interface and OS-65D DOS	\$	1599
Power Supplies PS 1. 5-volt @ 3 amps regulated. For use with Superboard II	\$	29
Boards (Assembled and tested) CM 9P. 24K Static.	\$	399
610. BK Static. Expandable to 24K and dual mini-floppy controller. CA-14A. Votrax® voice	\$	298
synthesizer.	\$	399
CA-15 Universal Telephone Inter- face, rotary or touch tone CA-15V UTI with Votrax® CM-6 48K Dynamic memory	\$	499 799
board. 4KP. 4K static RAM chip set. CA12. 96 line parallel I/O	555	499 69 175
Books: How to Program Microcomputers, By William Barden Basic and Personal Computer	\$	8.95

125

Freight Policies

All orders of \$100 or more are shipped freight prepaid. Orders of less than \$100 please add \$4.00 to cover shipping costs. Ohio Residents add 5.5% Sales Tax.

By Dwyer & Critchfield \$12.95 Howard Sams C1P Service Manual Howard Sams C4P Service Manual \$15.95

Guaranteed Shipment Cleveland Consumer Computers & Components quarantees shipment of computer systems within 48 hours upon receipt of your order. Our failure to ship within 48 hours entitles you to \$35 of software, FREE.

Ohio Scientific C4P Series.



The Challenger 4P. A 4-slot computer with one open slot. Highly sophisticated 16 color video interface. 32 rows x 64 columns, upper and lower case. 8K BASIC-in-ROM, 8K RAM. 200-20KHz programmable tone generator. AC remote interface. Expandable to 32K RAM and two mini-floppy drives.

The Challenger 4P MF. Mini-floppy version of the 4P. Two to three times faster than competitors. More I/O built-in than any other in its class. 24K RAM. Real time clock. Modem interface. Printer interface Foreground/Background operation and much, much more. \$1795.

Ohio Scientific 8P Series.



Challenger 8P. Ohio Scientific's mainframeclass. Personal computer. 8 slots with 6 open. Cassette based with 8K BASIC-in-ROM. 8K static RAM, expandable to 32K RAM, and dual 8-inch floppy disk drive. **\$950.**

Challenger 8P DF. A top of the line personal Challenger BP DF. A top of the line persor and small business computer. 32K RAM, expandable to 48K. Features dual 8" floppy disk drives. Audio output 200 20KHz. DAC for voice generation. Keypad interfaces. Joystick [2] interfaces. AC Remote. Real Time Clock. Printer & Modem interfaces. And more. \$2895.

To Order:

Or to get our free catalog

CALL 1-800-321-5805 TOLL FREE.

Charge your order to your VISA or MASTER CHARGE ACCOUNT Ohio Residents Call: [216] 464-8047. Or write, including your check or money order, to the address listed below.



Hours: Call Monday thru Friday 8:00 AM to 5:00 PM E.S.T.

ELAND CONSUMER
PUTERS & COMPONENTS

P.O. Box 46627 Cleveland, Ohio 44146 **TO ORDER: CALL** 1-800-321-5805 TOLL FREE





Part No.

4K (4K x 1 TMS4060-20 4K (4K x 1) 200ns 22 PIN

2102-35 1K (1K x 1) 35ONS 16 PIN

P2111-45 1K (256 x 4) 450ns 18 PIN

P2112-35 1K (256 x 4) 350ns 18 PIN 2114L

AY5-1013A 0 to 40K BAUD 40 PIN

Low Power 4K (1024 x 4) 300ns TMS4060-30

MOS Dynamic RAM's

300ns 22 PIN

AY3-1015 0 to 30K BAUD 40 PIN Single 5V supply

5101 1K (256 x 4) 450ns 22 PIN Low Power

P4315-45L 4K (4K x 1) 450ns 18 PIN

SHIFT REGISTERS
3341APC FIFO 1 MHz

ECL RAM 10410ADC/HM2106 256 x 1 Bit Fully Decoded 15ns 16 PIN

P6504 4K (4K x 1) 550ns 18 PIN 110MW

P6514 4K (1K x 4) 450ns 18 PIN 110MW

3342PC 64 Bit Shift Register 3347PC 80 Bit Shift Register

\$195.00 16 Bit CPU with segmented address space to 8 Megabytes Z8001 78002 \$150.00 16 Bit CPU with non segmented address space to 64K bytes

All Products Stocked in Depth Largest Zilog Inventory

13					
	Z80-CPU	2.5 MHz	\$10.40	Z80-SIO/0 2.5 MHz	30.50
	Z80A-CPU	4.0 MHz	12.05	Z80A-SIO/0 4 0 MHz	36.70
	Z80-PIO	2.5 MHz		Z80-SIO/1 2.5 MHz	36.00
	Z80A-PIO	4.0 MHz	8.00	280A-SIO/1 4 0 MHz	44.10
	Z80-CTC	2.5 MHz		Z80-SIO/2 2.5 MHz	36.00
	Z80A-CTC	4.0 MHz	8.00	Z80A-SIO/2 4.0 MHz	44.10
	Z80-DMA	2.5 MHz			
100	Z80A-DMA	4 0 MHz	28 00		

MOS MEMORIES

MOS Static RAM's

UART'S

1K CMOS RAM

1.49

3.50

3 25

3 25

3 95

6.95

14.95

13.95

5.50

4.45 3.95

.54 .69 .65 .79

Special 1.95

MICROPROCESSOR CHIP SETS

Part No.	Price	Part No.	Price	Part No.	Price
8080A	\$5.95	6800	\$6.50	6502	\$9.95
8085	11.95	6802	11.95	6504	9.95
-				6505	9.95
8212	2.75	6810	3.75		
8214	3.95	6820	4.95	6520	6.95
8216	2.95	6821	3.75	6522	9 95
8224	3.45	6850	3.95	6532	13.95
8226	2.95	6852	3.75	6551	13.95
8228	4.98				
8238	4.98			-	

Memory | special

SCR's and TRIAC's

C106D	.34	SCR 5 amp 400V TO-220
TIC116B	.97	SCR 8 amp 200V TO 220
TIC126B	1.09	SCR 12 amp 200V TO-220
TIC216B	.99	Triac 6 amp 200V TO-220
TIC226D	.95	Triac 8 amp 400V TO-220
TIC236D	1.45	Triac 12 amp 400V TO-220
TIC246D	1.45	Triac 16 amp 400V TO-220

Bi-Fet OP AMPS

TL071CP .59 TL072CP 1.19	Dual low noise	TL082CP .99	J-FET input Dual J-FET input Quad J-FET input
TL072CP 1.19		TL084CN 1.95	Quad J-FET inpu

1980 IC MASTER

over 2700 PAGES

Complete integrated circuit data selector. Master guide to the latest I.C.'s including microprocessors and consumer circuits. 45,000 device types listed. 5,000 new device types added. Complete new section on MPU boards & Systems.

Free Quarterly Updates

Special \$49.95



16K MOS DYNAMIC RAM's (16 PIN)

416-3 (200ns) CERAMIC \$6.95

LINEAR I.C.'s

.34 .89 .29 .89 .95 1.29 1.49

LC.'S LM723CH LM723CN-14 LM725CN-8 LM733CN-14 LM739CN-14 LM741CN-8 LM741CN-14 LM741CN-14 LM744CN-8 LM148EN-14 LM148EN-14 LM148EN-14 LM148EN-14 LM3046N-14 LM3046N-14 LM3046N-14 LM3046N-14 LM3046N-14 LM3046N-14 LM3046N-14

1K BiPolar RAM (25ns)

6.95

10.95

6.95

10.95

12.95

93425APC/2511-1

LM301AN-8

LM301AN-LM304CH LM307N-8 LM308N-8 LM309CH LM309K LM311N-8 LM311TN-8 LM317T

(TO-220) LM318N-8 LM318CH LM324N LM339N LM348N-14 LM358N-8 LM380N-14

LM555N-8 LM556N-14

8251

8253

8255

8257

8259

\$8.95

.69 .49 1.25 1.59 .65 .44 .59 .39 1.29 .69 .69 .99 .55 .89

month EPROM'S C2708 1K x 8 450 ns TMS2532

32K (4096 x 8) 450 ns TMS2716 16K (2K x 8) 450 ns (3 power supplies) T.I. Version

C2716/TMS2516
16K (2K x 8) 450 ns
(Single 5V supply—Intel version)

Extra
Special \$18.95



S 6.95

\$119.95

\$24.95

10% qty discount on 100 pieces per device type (offer valid until August 31 1980) "ACTIVE IS AGGRESSIVE"

	השוו			COL	LUUI
w	PROFILE -	. LC	SOCI	CETS	

DUAL-IN-LINE - LOW PROFILE

CONTACTS	PRICE	CONTACTS	PRICE
8 PIN	.07	22 PIN	.21
14 PIN	.11	24 PIN	.23
16 PIN	.13	28 PIN	.27
18 PIN	.17	40 PIN	.39
20 PIN	.19		

LOWEST PRICES ANYWHERE FOR THE HIGHEST QUALITY, AN UNBEATABLE COMBINATION.



CMOS

					_				
CD4000BE CD4001BE CD4002BE CD4006BE CD4007BE CD4008BE CD4011BE CD4011BE CD4011BE CD4012BE CD4013BE CD4014BE CD4014BE CD4014BE CD4014BE CD4015BE CD4015BE	.19 .39 .34 1.29 .84 .69 .49 .39 .59 .89	CD4021BE CD4022BE CD4023BE CD4022BE CD4025BE CD4026BE CD4027BE CD4029BE CD4029BE CD4033BE CD4033BE CD4034BE CD4034BE CD4034BE CD4034BE CD4034BE CD4034BE	.99 1.29 .39 .79 .39 1.79 .49 .89 1.29 .79 1.79 2.99 1.39	CD4046BE CD4047BE CD4049BE CD4050BE CD4051BE CD4053BE CD4053BE CD4066BE CD4066BE CD4066BE CD4069BE CD4070BE CD4071BE CD4071BE	1.25 1.25 .69 .69 .99 1.25 1.25 1.99 .34 .34 .49 .39 .29	CD4081BE CD4082BE CD4085BE CD4086BE CD4093BE CD4099BE CD4104BE CD450BE CD4510BE CD4511BE CD4512BE CD4514BE CD4514BE CD4514BE CD4514BE CD4514BE CD4514BE	.29 .79 .95 .79 1.75 2.95 1.45 1.99 1.25 .99 .99 2.45 2.45	CD4522BE CD4526BE CD4527BE CD4528BE CD4531BE CD4532BE CD4532BE CD4553BE CD4553BE CD4555BE CD4556BE CD4556BE CD4581BE CD4582BE CD45828E	1.75 .99 1.45 .99 .99 1.50 1.15 1.65 3.95 .89 .89 2.25 .99
CD4016BE CD4017BE	.59	CD4040BE CD4041BE	1.89	CD4072BE CD4073BE	.29	CD4515BE CD4516BE	2.45 1.75	CD4584BE CD4585BE	1.50
CD4018BE	.89	CD4042BE	.89	CD4075BE	.59	CD4518BE	1.25	CD4702BE	9.95
CD4019BE CD4020BE	1.39	CD4043BE CD4044BE	.99	CD4076BE CD4078BE	1.29	CD4519BE CD4520BE	.89	CD4724BE	1.95

PLASTIC POWER TRANSISTORS

111/	~11 V	
TIP29	.39	NPN 1 AMP 100V
TIP30	.39	PNP 1 AMP 100V
TIP31	.42	NPN 3 AMP 100V
TIP32	.43	PNP 3 AMP 100V
TIP41	.59	NPN 6 AMP 100V
TIP42	.64	PNP 6 AMP 100V
TIP115	.59	PNP 2 AMP 60V
TIP120	.64	NPN 5 AMP 60V
TIP122	.74	NPN 5 AMP 100V
TIP125	.74	PNP 5 AMP 60V
TIP127	.85	PNP 5 AMP 100V
TIP2955	.83	PNP 15 AMP 60V
TIP3055	.70	NPN 15 AMP 60V
FT3055	.59	NPN 10 AMP 60V

OPTO SALE

		JE TO SALL	•	
LED209 LED211 LED212	T-1 T-1	3 mm Red 3 mm Green 3 mm Yellow	S-	.09 .19 .14
LED222 LED224	T-1% 5 mm Red T-1% 5 mm Green T-1% 5 mm Yellow			.11 .24 .16
		DISPLAYS		
FND357	375"	Common Catho	ode	.99
FND367	.360"	Common Catho (high brightness		1.24
FND500	.500	Common Catho	ode	.99
FND507	.500"	Common Anod		.99
FND560	.500"	Common Catho (high brightness		1.24
FND567	.500"	Common Anod		1.24
FINDSO7	.500	(high brightnes		1.27
DL704	.300"	Common Catho		1:29
DL707	.300"	Common Anod	е	1.29
DL747	.630	Common Anod	e	2.29
		ISOLATORS		
ILD74	Dual (Opto Isolator	1500V	1.29
ILQ74	Quad	Opto isolator	1500V	3.95
MCT6		Opto Isolator	1500V	1.29
TIL111	Opto	Coupler	1500V	.54

74LS447N .59

BCD to 7 segment decoder/driver o/c



P.O. BOX 1035 FRAMINGHAM, MASSACHUSETTS 01701

Over-the-counter sales. 12 Mercer Rd., Natick, Mass 01760 Behind Zayres on Rtc Telephone Orders & Enquiries (617) 879-0077 Massachusetts customers add 5% sales tax.

IN CANADA

5651 FERRIER ST. MONTREAL, QUEBEC H4P 2K5 Tel.: (514) 731-7441

4800 DUFFERIN ST. DOWNSVIEW, ONTARIO M3H.5S9 Tel.: (416) 661-1115

MINIMUM ORDER \$10.00 . ADD \$2.00 TO COVER POSTAGE & HANDLING

Foreign customers please remit paymen an international bank draft or internation postal money order in American dollars.

K2C 3P2 Tel.: (613) 820-9471

3070 KINGSWAY VANCOUVER, B.C. V5R 5J7 Tel.: (604) 438-3321



CompuPROFESSIONAL

high-reliability program (200 hour burn-in, more).

CAREFUL . . . NOT ALL CPU BOARDS ARE CREATED EQUAL!

You'll appreciate the extras that go into our CPU boards; take IEEE spec compatibility, for example. While others may claim compatibility, we meet all timing specs — and we'll be glad to send you timing diagrams for our CPUs to prove it (just include an SASE). You don't have to compromise on another "me-too" choose CompuPro.

THE ENHANCED/ADVANCED Z-80A S-100 CPU BOARD

Superior design in an IEEE-compatible board gives the power for future expansion as well as system flexibility. Includes all standard Z-80A features along with power on jump/clear, on-board fully maskable interrupts for interrupt-driven systems, selectable automatic walt state insertion, provision for adding up to 8K of on-board EROM, 4 MHz operation, IEEE compatible 16/24 bit extended addressing. \$225 unkit, \$295 assm, \$395 CSC.

NEW! S-100 DUAL PROCESSOR CPU BOARD

The Dual Processor Board is here... and CPU boards will never be the same again. 8086 CPU gives true 16 bit power with a standard 8 bit S-100 bus; an 8085 gives compatibility with CP/M and 8080 software. Accesses up to 16 megabytes of memory. meets IEEE S-100 bus specifications, runs 8085 and 8086 code in your existing main-frame as well as Microsoft 8086 BASIC and Sorcim PASCAL/M™, runs at 5 MHz for speed as well as power, and is built to the same stringent standards that have established our leadership in S-100 bus components. Introductory prices: \$385 unkit, \$495 assm, \$595 CSC.

8085 single processor version of above: introductory prices \$235 unkit, \$325 assm, \$595 CSC.

■ 16K DYNAMIC RAM SPECIAL: 8/\$69! ■

Expand memory in TRS-80* -I and -II, as well as machines made by Apple, Exidy, Heath H89, newer Pets, etc. Low power, high speed (4 MHz). Add \$3 for 2 dlp shunts plus TRS-80* conversion instructions.

SPECIAL ON H8 MEMORY

Limited quantity; 32K x 8 static memory in kit (not unkit) form. With all parts, documentation, mounting bracket, etc. Includes solder masked, fully legended board for easy assembly. 32K kit: \$549.

TERMS: Call res add tax. Allow 5% for shipping, excess refunded. VISA*/Mastercard* orders (\$25 min) call (415) 582-0638, 24 hrs. COD OK with street address for UPS. Prices good through cover month of magazine.



Edmund Scientific

85

Explore Astronomy, Biofeedback,

Optics, Lasers, Magnets, Weather, Magnifiers, Microscopes, Photography . . . Over 4,000 Fascinating Products in Our FREE 100 page color

Catalog! Send for your FREE
Edmund Scientific Catalog, Today!

☐ Yes! Rush me your FREE catalog!

Edmund Scientific Co., Dept. 2020 AVI4 Edscorp Bldg., Barrington, N.J. 08007

Clip and Mail Coupon Today to:

No. 156 91980 Edmund Scientific Co.

38 Years Of Service!

Name

City_

State

Address .

Free!

Catalog

Bldg. 725, Oakland Airport, CA 94614 (415) 562-0636 CIRCLE NO. 26 ON FREE INFORMATION CARD

For faster service

USE CODE

Save on Calculators

Model	Your Cost
HP-41C Scient	\$244.95
Card Reader/41C	177.95
Printer/41C	319.95
HP-34C Scient	123.95
HP-38C Bus	123.95
HP-38E Bus	93.95
HP-33C Scient	99.95
HP-33E Scient	72.95
HP-37E Bus, prog	58 95
HP-32E Adv Scient	53.95
HP-31E Scient	41 50
HP-67 Scient Prog	297 95
HP-97 Scient Print	579.95
HP-92 Bus, Print	397.95
"C"stands for conti-	nuous mem

We carry an enormous stock of HP accessories. All units complete. One year guarantee by HP

PACKARD HEWLETT



We are now taking orders to the HP85. Call us for the bes deal in the country. Buy from

TEX	AS IN	ISTR	UME	NTS		
TI-59	\$208.95	TI-5100	39.99		Speak and Spell	58.95
TI-58C TI-57	93.95 48.95	TI-5200	Call us		TI-Programmer Invest, Analyst	47.95
PC-100C	144.95	T1-5223	Call us	133	Bus Card	38 95
PC-100A	169.95	TI-5230	Call us	10000	MBA	57.95
TI-55	34.95			1	Bus. Analyst ii	38.95
TI-5040 TI-5015	89.95 59.95		1	111	Business Analyst I TI-50	22 95 35 95
TI-5025	67 95				11-30	33 33

Huge inventory of TI accessories on hand at all times. Guarantee by TI

Digiana SS Cartier Typ "Tank" ladies Cartier Typ "Tank" men Music Alarm Chrono SS Calc Watch with Alarm Dual Chronogi aph SS Dual Time Zone SS Memory Bank Calendar Divers 500Ft qtz 60581 Soliar Alarm Chrono SS Multi Alims SS	149.95 169.95 169.95 179.95 189.95 109.95 89.95 149.95 189.95 179.95	RCA Select VDT625 RCA Select VDT600 SDNY TVs at unbetble prices Craig translator for bst price TI Speaking translator TI four station thermostat Navtrome filte computers APPLE COMPUTERS and per at unbeatable prices Texas Instruments \$9/4 Com; Including color monitor APF Computer "Imagination"	Call us 199.95 89.95 99.00 up Ipherals Call us outer 1,099.95 Call us
Solar Alarm Chrono SS Multi Airm SS	179.95 119.95	Including color monitor	1.099.95 Call us
Single Alarm SS Alarm Chrongraph SS	89.95 139.95	Casio-Sharp-Canon- Sanyo-Pe Polaroid-Panasonic-Amana Lif from \$7.95 up Chess gam	ton-Boris
	30 Seike watches to cheese Organa SS. Carrier Typ "Tank" ladies Carrier Typ "Tank" men Music Alarm Chrono SS Calc Watch with Alarm Dual Chronograph SS Dual Time Zone SS Memory Bank Calendar Divers 500Fr qtz 60581 Solar Alarm Chrono SS Muth Alrm SS Worldfim altm. perp cal Single Alarm SS Alarm Chronofts SS SS Alarm Chronofts SS SS Alarm Chronofts SS SS Alarm Chronofts SS SS SS SS SS SS SS SS SS SS SS SS	320 Seiko watches to choose from Drigiana SS 149 95	1936 Select VV1625 Carrier Typ "Tank" lades Learner Typ "Tank" men Music Alarm Chrono SS Dual Time Zone SS Dual Time Zone SS Dual Time Zone SS Bush Lime Zo

Prizel are fight I.A. Add \$4.95 for shipping handheld calcs in USA CA residents add 6% sales tax as the goods on han

800-421-8045

OLYMPIC SALES COMPANY. INC 216 South Oxford Avenue • P.D. Box 74545 • Los Angèles, CA 90004 (213) 381-3911 or (213) 381-1202 • Telex 67-3477

CIRCLENO. 44 ON FREE INFORMATION CARD

BULLET ELECT DODICS

Box 401244P Garland, TX. 75040 (214) 278-3553

Sound Effects Kit 17.50



contains all the parts to build a programmable sound effects generator Designed around the new Texas Intruments the new Texas Intruments board provides banks of MINI DIP swirches and pots to program the various com-binations of the SLF Desillator. VCO, Noise, One SLF Desillator. VCO, Noise, One SLF, Desillator. VCO, Noise, One SLF, Desillator. And Multiplex Oscillator for even more versatility. The 3th v. 57 PC Board features a prototybe area to allow for user added circultry. Easily programmed Phasor Guns, Stam Teales, or almost an infinite number of other sounds. The unit has a multiple of applications. The low price microbes all parts.

. 76477 CHIP IS INCLUDED. EXTRA CHIPS 3.10 EACH

. \$17.50 LESS SPEAKER & BATTERY

SILICON **POWER** TRANSISTOR

Vceo = 60V Pd 40W IC = 44 Hfe 25-100 @ 1.5A

3/\$1.00 100/\$25.00 MOST POPULAR NPN
GEN. PURPOSE
TRANSISTOR. Pd = .5W Hfe = 100 - 300 TO - 90 Vceo = 40V

PN2222 (2N2222A)

10/\$1.00 100/\$9.00

THE PERFECT TRANSFORMER

117VAC primary. 12VAC secondary @ 200ma Great for all you CMOS, or low power TTL projects. PC board mount.

99¢ ea. 3/\$2.50 Size: 4.5" W x 1.25" D x 1.25" H

AY3-8910 PROGRAMMARI E SOUND GENERATOR

AY3-931 PROCRAMMABLE SOUND GENERATOR The AY3-8910 IP SOCRAMMABLE SOUND GENERATOR THE AY3-8910 Is a 40 pin I, SI, chio with three oscillators, three amplitude controls, programmable noise generator, three mixers, an envelope generator, and three D/A converters that are controlled by 8 BIT WORDS. No external pots or caps required. This chip hooked to an 8 bit indicroprocessor chip for puss (8000, 280, 6800 etc.) can be software controlled to produce almost any sound. It will play three note chords, make bangs, whistless, strens, gunshots, explosions, bleets, whines, or grunts. In addition, it has provisions to control its own memory chips with two IO ports. The chip requires *50 @ 75ma and a standard TTL clock oscillator. A truly incredible circuit.

streuit.
\$14.95 W/Basic Spec Sheet (4 pages)
page manual with S-100 interface instructions and several programming examples. \$3.00 extra

1/2W RESISTOR ASSORTMENT
of mix of 5% and 10% values in both full lead and PC lead devices. All new, first quality

(Asst.) 200 pieces/2.00

ULTRASONIC RELAY KIT

INVISIBLE BEAM WORKS LIKE A PHOTO ELECTRIC EYE. USE UP TO 25 FT. APART. COMPLETE KIT. ALL PARTS & PC BOARDS. \$21.50

7 WATT AUDIO AMP KIT

T WATT AUDIO AMP KIT

SMALL SINGLE HYBRID IC. AND COMPONENTS FIT ON A 2" x 3" PC
BOARD (INCLUDED) RUNS ON 12 VDC GREATFOR ANY PROJECT THAT
NEEDS AN INEXPENSIVE AMP LESS THAN 3% THD @ 5 WATTS
COMPATIBLE WITH SE-01 SOUND KIT. \$5-95

TUNES SYNTHESIZER

The AY3-1350 is a MOS microcomputer synthesizer of preprogrammed tunes for applications in roys, music boxes, and door chimes. The standard device has a set of 25 different popular and classical tunes. In addition there are 3 chimes making a total of 28 tunes, 28 pin IC.

Automatic switch-off sprant and of tune for power saving.

Automatic switch-off sprant and of tune for power saving.

Sequential tune mode.

4 door capability when.

- Sequential tune mode
 d door capability when used as door chime
 Operation with tunes in external PROM If required (2708)
 Single supply (+59) operation
 Tunes include: STAR WARS, BEETHOVEN'S 9th & 5th, JINGLE
 BELLS YANKEE DOODLE, STAR SPANGLED BANNER
 CLEMENTINE, GOD SAVE THE QUEEN, O SOLE MIO.
 WESTMINISTER CHIME and DESCENDING OCTAVE CHIME PLUS

MANY MORE! WITH OFFAILED SPECS AND INSTRUCTIONS \$14.50

COMPONENTS



LM324 QUAD DP AMP
7812 IA 12V REG
IL-1 OPTO ISOLATOR MINI DIP
"MEM 631 DUAL CATE MOSFET.
DIODE PROTECTED. SIMILAR
TO 40673
MV1624 VARICAP DIODE 10 PFD
IN5148 VARICAP DIODE
47 PFD NOM. 3:1 RATIO
IN4003 IA 200V DIODE 49 15/1 00

TIP30 TAB PNP PDWER

"MCI351P FM JF. GISC IC

TL490 BAB RAPH DRWER

7805 SV IA RESULATOR

"SMUS" ASV REC. TO 5

LM3911 TEMP. TRANSDUCER

IC W. SPECS

LM3902 QUAD COMPARATOR IC

"SSS TIMER IC

"MC3401 QUAD NORTON AMP 3/1 00 50 2 50 99 60

1.10 50 .49 39 "INDICATES ITEM IS "HOUSE NUMBERED"

JUMBO GREEN 4/ 89 5/ 89 .15 .16 JUMBO RED JUMBO RED JUMBO RED MEDIUM RED MEDIUM GAN OR YELLOW BI-POLAR LED TWO COLOR RED/GRN

.59

CALL OR WRITE FOR FREE CATALOG. *

THE FINE PRINT

NO C.O.D.'S SEND CHECK, MONEY ORDER, CREDIT CARD & ADD 5% FOR SHIPPING TX. RES. ADD 5% TAX FOREIGN ORDER (EXCEPT CANADA) ADD10% (20%) ARMAIL) U.S. FUNDS ONLY PHONE ORDERS ON MASTER CHARGE & VISA ONLY (214) 278-3553 ل<u>را مروم و مروم و مروم و مروم و المروم و</u>

POPULAR ELECTRONICS

Make The Shack® Your Parts Place! Low Prices and New Items Every Day



Pro-Quality Wiring

Quick-Wrap Tool™ is ideal for daisy chain or point-to-point wiring between std. 0.025" square wrapping posts. Cuts strips, easy to load! 12.95 276-1572

30-Gauge Kynar Wire. For above, 50 ft. spool. Red. 278-501

White. 278-502 Blue. 278-503 1 99 1.99 **Project Case** With Panel

Flip-Open Cover

8-Position

DIP

Switch

Easy-to-work reversible inner panel accepts a meter, switches or readouts. 51/2x33/8x2



Tricolor and Pulsing **LEDs** Low 129

A Red on DC, green on reverse DC, yellow on AC! 25 mA max. at 2.2VDC. T-1% case. 276-035 1. B Red. Built-in 3 Hz flasher! 20 mA max. at 5VDC 276-034

Accurate Sensitive

195



 27 Ranges · 30K Ohms/Volt

Ideal for testing solid-state circuits! 4"-wide color-coded, mirrored scale. Reads DC Volts: 0 to 0.3-1-3-10-30-100-300-1000, AC Volts: 0 to 10-30-100-300-1000, DC Current: 0 to 100μA-3mA-30mA-300mA-10A, Resistance: 0 to 1K-0VL-14-4-10-Med. Decipled 1-10-10-10-10-10 10K-1 Meg-10 Meg Ω . Decibels: - 10 to + 62 in 5 ranges. Accuracy: \pm 3% DC, \pm 4% AC. $6^{1/2}x4^{1/2}x1^{1/4}$ " With 47" leads. Requires one 9V, one "AA" batteries. 22-203

Alarm Clock/Thermometer Module



User Programmable 12 or 24-Hour Format!

8 SPST sections. Fits stan-

dard 16-pin DIP socket

Ideal for digital and low

current circuits

275-1301

95

24.95 Temp. Sensor IC. LM-334, 276-1734 1.99 Power Transformer. For above. 273-1530

12-Hour Auto **Clock Module**

Reg. 21.95

Save 21%



For all 12V neg. ground vehicles. Mounts in dash or with case (below). Bright green display has automatic dimmer, leading Sale 16.95 zero blanking. With data. 277-1003 Pushbutton Switches, For above. 275-1547 Pkg. 5/2.49 (Reg. 5.95) Sale 3.95 Custom Case. 270-303

High Performance Op Amps



A LF353N. Dual. Low noise JFET inputs, wide bandwidth. Fast $13V/\mu S$ slew rate. ± 18V supply. 8-pin DIP

B TL084C, Quad. 13V/μS slew rate ± 18V supply. 14-pin DIP.

Engineer's Notebook of **IC Circuits**

199

Sold Only At Radio Shack

This "must-have" sourcebook gives applications and circuit examples for most popular linear and digital ICs. 128 pages.

Sound Generator IC



SN76477. Creates music and sound effects from phaser guns to steam whistles! Line level audio output. Microprocessor compatible. 28-pin DIP With data. 276-1765

Semiconductor Reference Handbook

Only **1**99



Cross reference/substitution listings for over 100,000 devices! Pin outs and data for transistors, ICs, diodes, SCRs, LEDs and more. 224 pages. 276-4003



Mini DPDT Switches

Contacts Rated 6 Amps @ 125VAC As

A DPDT Right Angle. Ideal for PC board mounting. On-Center Off-On contacts. 275-665 B DPDT, PC mtg. On-Center Off-On

contacts. 275-668 © DPDT. Solder lugs for panel mounting. On-None-On contacts.

4" 120VAC Cooling Fan


Very Quiet Operation

Ideal for cooling power supplies, Ham and hi-figear, computers and more! Delivers 70 CFM. Sealed bearings. Diecast venturi. U.L. recognized motor. Corrosion-resistant metal parts. Low power consumption — only 11 watts!

WHY WAIT FOR MAIL ORDER DELIVERY? IN STOCK NOW AT OUR STORE NEAR YOU!

A DIVISION OF TANDY CORPORATION . FORT WORTH, TEXAS 76102 **OVER 7000 LOCATIONS IN 40 COUNTRIES**


Prices may vary at individual stores and dealers







CIRCLE NO. 10 ON FREE INFORMATION CARD



NEW PRODUCTS!

Super Color S-100 Video Kit \$129.95

Expandable to 256 x 192 high resolution color graphics. 6847 with all display modes computer controlled. Memory mapped, 1K RAM expandacontrolled. Memory mapped, 1K RAM expanda ble to 6K, S-100 bus 1802, 8080, 8085, Z80 etc Delivery January '80.

1802 16K Dynamic RAM Kit \$149.00 Expandable to 32K. Hidden refresh w/clocks up to 4 MHz w/no wait states Addl. 16K RAM \$63

Quest Super Basic

Quest, the leader in inexpensive 1802 systems announces another first. Quest is the first company worldwide to ship a full size Basic for 1802 systems. A complete function Super Basic by Ron Cenker including floating point capability with scientific notation (number range ± .17E³⁸), 32 bit integer ± 2 billion; Multi dim arrays; String arrays; String manipulation; Cassette I/O, Save and load, Basic, Data and machine language programs; and over 75 Statements, Functions and Operators

Easily adaptable on most 1802 systems. Requires 12K RAM minimum for Basic and user programs. Cassette version in stock now. ROM versions coming soon with exchange privilege Elf II Adapter Kit \$24.95 Plugs into Elf II providing Super Elf 44 and 50 pin plus S-100 bus expansion. (With Super Expansion). High and low address displays, state

Gremlin Color Video Kit \$ 69.95

and mode LED's optional \$18.00

32 x 16 alpha/numerics and graphics; up to 8 colors with 6847 chip; 1K RAM at E000. Plugs into Super Eff 44 pin bus. No high res. graphics.

allowing some credit for cassette version. New improved version with improved speed and accuracy now avail. Source list for I/O now incl.

Super Basic on Cassette

Tom Pittman's 1802 Tiny Basic Source listing now available. Find out how Tom Pittman wrote Tiny Basic and how to get the most out of it. Never offered before

S-100 4-Slot Expansion \$ 9 95

Super Monitor VI.I Source Listing

Coming Soon: Assembler, Editor, Disassembler, DA/AD, Super Sound/Music, EPROM programmer, Stringy Floppy System



RCA Cosmac Super Elf Computer \$106.95

Compare features before you decide to buy any other computer. There is no other computer on the market today that has all the desirable benefits of the Super Elf for so little money. The Super Elf is a small single board computer that does many big things. It is an excellent computer for ing and for learning programming with its machine language and yet it is easily expanded with additional memory, Full Basic, ASCII Keyboards, video character generation, etc.

Before you buy another small computer, see if it includes the following features: ROM monitor; State and Mode displays; Single step: Optional address displays; Power Supply; Audio Amplifier and Speaker, Fully socketed for all IC's: Real cost of in warranty repairs; Full documentation.

The Super Elf includes a ROM monitor for program loading, editing and execution with SINGLE STEP for program debugging which is not included in others at the same price. With SINGLE STEP you can see the microprocessor chip operating with the unique Quest address and data hus displays before, during and after executing in-structions. Also, CPU mode and instruction cycle are decoded and displayed on 8 LED indicators.

An RCA 1861 video graphics chip allows you to connect to your own TV with an inexpensive video modulator to do graphics and games. There is a speaker system included for writing your own music or using many music programs already written. The speaker amplifier may also be used to drive relays for control purposes

Super Expansion Board with Cassette Interface \$89.95

This is truly an astounding value! This board has been designed to allow you to decide how you want it optioned. The Super Expansion Board comes with 4K of low power RAM fully address-able anywhere in 64K with built-in memory protect and a cassette Interface. Provisions have been made for all other options on the same board and it fits neatly into the hardwood cabinet alongside the Super Elf. The board includes slots for up to 6K of EPROM (2708, 2758, 2716 or Tl 2716) and is fully socketed. EPROM can be used for the monitor and Tiny Basic or other purposes.

A IK Super ROM Monitor \$19.95 is available as an on board option in 2708 EPROM which has been preprogrammed with a program loader/ editor and error checking multi-file cassette read/write software, (relocatible cassette file) another exclusive from Quest. It includes register save and readout, block move capability and video graphics driver with blinking cursor. Break points can be used with the register save feature to isolate program bugs quickly, then follow with single step. The Super Monitor is written with

plus load, reset, run, wait, input, memory pro-tect, monitor select and single step. Large, on board displays provide output and optional high and low address. There is a 44 pin standard connector slot for PC cards and a 50 pin connector slot for the Quest Super Expansion Board. Power supply and sockets for all IC's are in-cluded in the price plus a detailed 127 pg. instruction manual which now includes over 40 pgs. of software info, including a series of lessons to help get you started and a music program and graphics target game. Many schools and universities are using the Super Elf as a course of study. OEM's use it for training and R&D.

A 24 key HEX keyboard includes 16 HEX keys

Remember, other computers only offer Super Elf features at additional cost or not at all. Compare before you buy. Super Elf Kit \$106.95, High address option \$8.95, Low address option \$9.95. Custom Cabinet with drilled and labelled plexiglass front panel \$24.95. Expansion Cabinet with room for 4 S-100 boards \$41.00. NiCad Battery Memory Saver Kit \$6.95. All kits and options also completely assembled and tested. Questdata, a 12 page monthly software publication for 1802 computer users is available by subscription for \$12.00 per year. Issues 1-12 bound \$16.50

Tiny Basic Cassette \$10.00, on ROM \$38.00, original Elf kit board \$14.95. 1802 software; Moews Video Graphics \$3.50. Games and Music \$3.00, Chip 8 Interpreter \$5.50.

subroutines allowing users to take advantage of monitor functions simply by calling them up Improvements and revisions are easily done with the monitor. If you have the Super Expansion Board and Super Monitor the monitor is up and running at the push of a button. Other on board options include Parallel Input

and Output Ports with full handshake. They allow easy connection of an ASCII keyboard to the input port. RS 232 and 20 ma Current Loop for teletype or other device are on board and if you need more memory there are two \$-100 slots for static RAM or video boards. Also a 1K Super Monitor version 2 with video driver for full capability display with Tiny Basic and a video interface board. Parallel I/O Ports \$9.85, RS 232 \$4.50. TTY 20 ma I/F \$1.95, S-100 \$4.50. A 50 pin connector set with ribbon cable is available at \$15.25 for easy connection between the Super Elf and the Super Expansion Board

Power Supply Kit for the complete system (see Multi-volt Power Supply below).

Same day shipment. First line parts only Factory tested. Guaranteed money back Quality IC's and other components at factory prices

INTEGRATED CIRCUITS

7400TTL	19	LM323K-5 LM320K-12	5.95	CD4026 CD4027	2.50		ELEC.	TRONICS
7402N	.20	LM320K-15	1.50	CD4028	85	4116 200ns 9.50		KEYBOARDS
7404N 7409N	.25	LM320T-5 LM320T-8	1.35	CD4029 CD4030	1.35	8/4116 200ns 60.00		56 key ASCII keyboard kil \$67.50
7410N	20	LM3201-8	1.35	CD4030	1.35	2513B 6.30	-	Fully assembled 77.50
7414N	.70	LM320T-15	1 35	CD4040	1.35	MM5262 .40 MM5280 3.00		53 key ASCII keyboard kit 60 00 Fully assembled 70 00
7420N	.20	LM324N	1.40	CD 4042	.85	MM5320 9 95	CONNECTORS	Enclosure Plastic 14.95
7422N 7430N	.39	LM339N LM340K-5	1.00	CD4043 CD4044	.85	MM5330 5.94	30 pin sdge 2.50	Metal Enclosure 29.95
7442N	.58	LM340K-8	1.35	CDADAS	1.67	PD411D-3 4.00 PD4110-4 5.00	44 pin edge 2.75	LEGS
7445N	.74	LM340K-12	1.35	CD4049 CD4050	.45	P5101L 8 95	100 pin edge 4 50 100 pin edge WW 5.25	Red T018 .15
7447N 7448N	.58	LM340K-15 LM340K-24	1.35	CD4050 CD4051	1.13	4200A 9.95	-	Green, Yellow T018 .20
7450N	20	LM340T-5	1 25	CD4060	1.42	82S25 2.90 91L02A 1.50	NC SOCKETS Solder Tin Low Profile	Jumbo Red .20
7474N	.35	LM340T-8	1.25	CD4066	.71	HD0165-5 6.95	PIN 1 UP PIN 1UP	Green, Orange, Yellow Jumbo .25 Cliplite LED Mounting Clips 8/\$1.25
7475N 7485N	.88	LM340T-12 LM340T-15	1 25	CD4068 CD4069	.40	MM57100 4.50	8 15 22 .30	(specify red, amber, green, yellow, clear)
7489N	1.85	LM340T-18	1 25	CD4070	.50	GIAY38500-1 9.95 MCM66751A 9.95	14 .14 24 .35 16 .16 28 .42	CONTINENTAL SPECIALTIES In stock
7490N	.43	LM340T-24	1.25 7.50	CD4071	45	9368 3.50	18 27 36 58	Complete line of breadboard test equip.
7492N 7493N	.43	LM350 LM377	3.50	CD4072 CD4073	.45	4100 10 00	20 .29 40 .57	MAX-100 8 digit Freq. Ctr. \$128.95
7495N	.69	LM379	5 00	CD4075	.45	416 16.00	2 level 14 pin ww 20	OK WIRE WRAP TOOLS In stock
74100N	1.20	LM380N	1.00	CD4076	1.65	CLOCKS	WIRE WRAP LEVEL 3	Portable Multimeter \$18.00
74107N 74121N	.35	LM381 LM382	1.60	CD4078 CD4081	.40	MM5311 5 50 MM5312 3.90	PIN PIN 14 32 24 .86	Complete line of AP Products in stock
74123N	.59	LM703H	.65	CD4082	.35	MM5314 3.90	16 .33 28 1.00	
74125N	.45	LM709H	.28	CD4116	.47	MM5369 2.10	18 .57 40 1 23	SPECIAL PRODUCTS MM5865 Stopwatch Times
74145N 74150N	1.20	LM723H/N LM733N	.50	CD 4490 CD 4507	5.50	MM5841 14.45 MM5865 7.95	CRYSTALS	with 10 pg. spec. 9.00
74151N	.69	LM741CH	.35	CD 4508	4 25	CT7001 5.80	1 MHz 4 50 2 MHz 4.50	PC board 7.50
74154N	2 00	LM741N	.38	CD4510	1 02	CT7010 8 95	4 MHz 4.25	Switches Mom. Pushbutton .27 3 pos. skide 25
74157N 74161N	69	LM747H/N LM748N	75 .35	CD4511 CD4515	.94 2.52	CT7015 8.95 MM5375AA/N 3.90	5 MHz 4.25	Encoder HD0165-5 6.95
74162N	1.25	LM1303N	1 75	CD4516	1.10	MM5375AG/N 4 90	10 MHz 4 25 18 MHz 3.90	Paratronics 190A Logic
74163N	.87	LM1304	1.10	CD4518	1.02	7205 16 50	20 MHz 3.90	Analyzer Kit \$224.00 Model FD Trigger
74174N 74175N	.96 95	LM1305 LM1307	1.27	CD4520 CD4527	1.02	7207 7.50 7208 15.95	32 MHz 3 90	Expander Kit \$229.00
74190N	1.15	LM1310	2.75	CD4528	79	7209 4.95	32768 Hz 4.00 1.8432 MHz 4.50	Model 150 Bus
74192N 74193N	.87	LM1458	.47	CD4553	3 50	DS0026CN 3.75 DS0056CN 3.75	3 5795 MHz 1.20	Grabber Kit \$369.00 Sinclair 31/2 Olgit
74221N	2.75	LM1800 LM1812	1.75 7.50	CD4588 CD4583	2 25	DS0056CN 3.75 MM53104 2.50	2 0100 MHz 1.95	Multimeter \$59.95
74298N	1.65	LM1889	3.00	CD4585	1.10	MICHOPROCESSOR	2.097152 MHz 4.50 2.4576 MHz 4.50	Clock Calendar KI1 \$23.95
74365N 74366N	.89	LM2111 LM2902	1.75	CD40192	3.00	8502 10.95	3.2768 MHz 4.50	2.S MHz Frequency Counter Kil \$37.50
74367N	.89 89	LM2902 LM3900N	.60	74C00 74C04	35	6504 9.95	5.0688 MHz 4.50	30 MHz Frequency
		LM3905	1.75	74C10	.35	6522 9.95 6800 6.95	5.185 MHz 4.50 5.7143 MHz 4.50	Counter Kit \$47.75
74LS00 TTL 74LS00N	.35	LM3909N MC1458V	.95	74C14 74C20	1.95	6802 11.95	6.5536 MHz 4.50	
74LS02N	.35	NE550N	1.00	74030	35	6820 4.95 6850 5.95	14.31818 MHz 4.25 18.432 MHz 4.50	TRANSFORMERS 6V 300 ma 3.25
74LS04N	55	NE555V	39	74C48	2.25	8080A 5.95	22.1184 MHz 4.50	12 Volt 300 ma transformer 1 25
74LS05N 74LS08N	40	NE556A NE5654	1.00	74C74 74C76	1.75	8085 12.95	KEYBOARD ENCODERS	12.6V CT 600 ma 3.75
74LS10N	.45	NE566V	1.50	74090	1.75	8086 75 00 Z80 9.95	AY5-2376 \$12.50	12V 250 ma wall plug 2.95 12V CT 250 ma wall plug 3.50
74LS13N 74LS14N	1.25	NESTOB	1.00	74093	1 75	Z80A 11.95	AY5-3600 17.95 AY5-9100 10.50	24V CT 400 ma 3.95
74LS20N	45	78L05	60	74C154 74C160	3.00	8212 2.90	AY5-9200 16.50	10V 1.2 amp wall plug 4.85.
74LS22N	45	78LQ8	.60	74C175	1 35	8214 3.95 8216 2.90	740922 5.50	12V 6 amp 12.95 12V 500 ma wall plug 4.75
74LS28N 74LS30N	45	78M05 75108	1.75	74C192 7.4C221	2.25	8224 3.45	74C923 5.50 HD0165-5 6.95	12V 1 amp wall plug 6 50
74LS33N	75	75491CN	.50	740905	6.00	8228 4.95	AY5-9400 10.50	12V 3 amp 8.50 10/15 VAC 8/16 VA wall plug 9.75
74L536N	75 75 1 25	75492CN	55	740906	.75	8251 6.95 8253 15.00	O Connectors RS232	TOTIS VAC BYTE VA WAIT PIQUE 9.75
74LS74N 74LS75N	1 25	75494CN	89	74C914 74C922	6.00	8255 5.75	DB25P 2.95	DISPLAY LEDS
741 S90N	1.00	A to D CON		740923	6.00	8257 10.95 8259 14.95	DB25S 3.95 Cover 1.50	MAN1 CA .270 2 90
74LS93N 74LS95N	1.00	80388	4.50	74C925 74C926	7.50	1802CP nlac 13 95	DE9S 1 95	MAN3 CC .125 39 MAN72/74 CA:CA .300 1 00
74LS107N	.65	8700CJ 8701CN	22.00	740926	6.95	1802DP plas. 17.95	DA15P 2.10 DA15S 3.10	DL704 CC .300 1 25
74LS112N	.65	8750CJ	12 05		0.00	1861P 11.50 CDP1802CD 19.95		DL707/DL707R CA 300 1.00 DL727/728 CA/CC 500 1.90
74LS113N 74LS132N	.45	LD130 9400CJV/F	9.95 7.40	INTERFACE 8095	.65	CDP1802D 25 00	Hickok 31/2 Olgit LED mul- timeter 89.95	DL727/728 CA/CC 500 1.90 DL747/750 CA/CC 600 1.95
74LS136N	.65	ICt 7103	9.50	8096	.65	CDP1861 12.95	Stopwatch Kit 26.95	DL750 CC 600 1.95
74LS151N 74LS155N	1.10	ICL7107	14.25	8097	.65	UART/FIFO	Auto Clock Kit 17,95	FND359 CC 357 70 FND500/507 CC/CA 500 1 35
741 5157N	1.10	CMOS		8098 8T09	1.25	AY5-1013 5.50 AY5-1014 7.50	Digital Clock Kit 14,95	FND503/510 CC/CA 500 .90
74LS162N	1.65	CD 4000	25	8T10	4.50	3341 6.95		FND800/807 CC/CA .800 2.20
74LS163N	1.65	CD4001 CD4002	.35	8T13	3.00	PROM	8K/16K Eprom KII (less PROMS) \$89 (3 digit Bubble .50 30 4 digit Bubble .80
74LS174N 74LS190N	2.00	CD4006	.35 T 10	8T20 8T23	5.50	1702A 4.		n DG8 Fluorescent 1.75
74LS221N	2 50	CD4007	35	8T24	3.50	25138 upper case 6 2708 7	95 Motherboard \$39.0 75 Extender Board \$8.9	gg DG10 Fluorescent 1.75
74LS258N 74LS367N	1.65	CD 4008 CD 4009	.28	8T25 8T26	3.20 1.69	2716T1 24.50		5 digit 14 pin display 1 00 10 digit display 1.25
	1.03	CD4010	.45	8T28	2.75	2716 Intel 34.95 8/2716 Intel 240.00	RESISTORS 14 watt 5%	7520 Clairex photocells .39
LINEAR		CD4011	.35	8797	1.69	2732 85 00	10 per type .03	TIL311 Hex 9.50 MAN3640 CC .30 1.10
CA3045 CA3046	.90	CD4012 CD4013	.28	8798	1 69	2758 22.50	25 per type .025 100 per type .015	MAN4610 CA .40 1.20
CA3081	1 80	CD4014	1 25	MOS/MEMO	RY RAP	8741A 85.00 8748 75.00	1000 per type .012	MANA640 CC 10 1 20
CA3082 CA3089	1.90	CD4015 6D4016	1 00	2101-1	2.95	8748-8 70.00	350 piece pack	MAN4710 CA 40 95 MAN4740 CC 40 1 20
LM301AN/AH	2.95	CD4017	.55	2102-1 2102AL-4	.95	8755A 65.00 N82S23 2.95	5 per type 6 75	MAN6640 CC 58 2.95
LM305H	.87	CD4018	.94	2102AN-2L	1.60	N82S123 6.50	1/2 watt 5% per type 05	MAN6710 CA .60 1.35 MAN6740 CC .60 1.35
LM307N	.35	CD4019	.45	21L02-1	1.18	N82S126 3 75		

Rockwell AIM 65 Computer

6502 based single board with full ASCII keyboard and 20 column thermal printer. 20 char. alphanumeric display, ROM monitor, fully expandable. \$375.00. 4K version \$450.00. 4K Assembler \$85.00. 8K Basic Interpreter \$100.00

Special small power supply for AIM65 assem. in frame \$49.00. Complete AIM65 in thin briefcase with power supply \$485.00. Molded plastic enclosure to fit AIM65 plus power supply \$47.50. Special Package Price 4K AIM, 8K Basic, power supply, cabinet \$599.00

AIM65/KIM/VIM/Super Elf 44 pin expansion board; 3 female and 1 male bus. Board plus 3

connectors \$22.95.
AIM65/KIM/VIM I/O Expansion Kit; 4 parallel and 2 serial ports plus 2 internal timers \$39.00. PROM programmer for 2716 \$150.00, 32K RAM Board assem. \$419.00. 16K RAM assem. \$360.00

Multi-volt Computer Power Supply 8v 5 amp, \pm 18v .5 amp, 5v 1.5 amp, -5v .5 amp, 12v .5 amp, -12 option. \pm 5v, \pm 12v are regulated. Kit \$29.95. Kit with punched frame \$37.45, \$4.00 shipping. Kit of hardware \$14.00 Woodgrain case \$10.00, \$1.50 shipping.

PROM Eraser

Will erase 25 PROMs in 15 minutes. Ultraviolet assembled \$37.50 \$69.50 Safety switch/Timer version

60 Hz Crystal Time Base Kit \$4.40 Converts digital clocks from AC line frequency to crystal time base. Outstanding accuracy.

NiCad Battery Fixer/Charger Kit Opens shorted cells that won't hold a charge and then charges them up, all in one kit parts and instructions \$7.25 1 BC 7000 + Printer \$389.00

10/64 column dot matrix impact, std. paper Interface all personal computers

MA1002A MA1002E MA1012A 102P3 transl MA1012A Tr

P.O. Box 4430C, Santa Clara, CA 95054

(408) 988-1640

Will calls: 2322 Walsh Ave.

8.95 8.95 8.95 2.25 2.25

S-100 Computer Boards

8K Static RAM Kit 8K Static Godbout Econo IIA Kit \$129.00 145.00 16K Static Godbout Econo XIV Kit \$285.00 24K Static Godbout Econo VIIA-24 Kit 435.00 32K Static Godbout Econo X-32 Kit \$575.00 199.00 16K Dynamic RAM KIt 32K Dynamic RAM Kit 64K Dynamic RAM Kit 310.00 470.00 \$129.00 Video Interface Kit

80 IC Update Master Manual \$55.00 Complete IC data selector, 2700 pg. master reference guide. Over 51,000 cross references. Free update service through 1980. Domestic postage \$3.50. 79IC Master closeout \$29.95.

Z80 Microcomputer

16 bit I/O, 2 MHz clock, 2K RAM, ROM Bread-board space. Excellent for control. Base Board \$28.50. Full Kit \$99.00. Monitor \$20.00. Power Supply Kit \$35.00.

Video Modulator Kit \$8.95

Convert TV set into a high quality monitor w/o affecting usage. Comp. kit w/full instruc. Modem Kit \$60.00

State of the art, orig., answer. No tuning necessary. 103 compatible 300 baud. Inexpensive acoustic coupler plans included.

BSR Controller \$39.95

Connect your computer to the BSR Home Control System. Computer controlled ultrasonic trans-mitter for your BSR. Software for 1802 user.

TERMS: \$5.00 min. order U.S. Funds. Calif residents add 6% tax. BankAmericard and Master Charge accepted. Shipping charges will be added on charge cards.

FREE: Send for your copy of our NEW 1980 QUEST CATALOG. Include 28¢ stamp.

Popular Electronics

ADVERTISERS INDEX

		_
RS n	o. ADVERTISER	PAGE no.
0	Active Electronics Sales Corp.	95
	Active Electronics Sales Corp.	
	Ancrona Corporation	
5	Apple Computer	Cover 2 1
6	AP Products	44 45
_	Audio Matic	
	Audio Technica	15
	Addio recimios sansarginarios	
8	Beckman Instruments	32
	B & K Precision	
	Bullet Electronics	
10	Chaney Electronics	
	Classified Advertising	7, 108, 109
55	Cleveland Consumer Computer	
	Cleveland Institute of Electronics, Inc34	, 35, 36, 37
56	Cobra Communications Electronics	Cover 3
1	Communications Electronics	91
11 12	Components Express, Inc.	
13	Concord Computer Components	
14	Cooper Group, The	
15	CPU Shop	81
16	Delta Electronics	
17	Digi-Key Corp.	
	Discwasher	42
21	D.W.S. Marketing	41
	Edmund Scientific Co.	96
22	EICO	92
23	Electronic Technical Institute	40
2.0		
	Fiberfab	
24	Firestik Antenna Corp.	
	Fordham Radio Supply	
		100
25	General Engines Company	109
26	Godbout Electronics, Bill	
27	Guardian Electronics	13
2.1	Guardian Electronies State Sta	
28	Heath Co.	
29	Heath Co	
30	Hemco Industries	
		00
31	Illinois Audio	
32	information Unimited	
33	Jameco Electronics	104.105
34	J&R Music World	
	JS & A National Sales Group	
35	Magnavox	
36	Maxell Corp. of America	
	MICROCOMPUTER MART	
37	Media Marketing	
39 40	Mercury International	
40	MCINIOSII Laboratory, Inc.	
	Netronics R & D Ltd.	
	Netronics R & D Ltd.	
	NRI Schools	.8, 9, 10, 11
42	OK Machine & Tool Corp.	
43		
44	Olympic Sales Omnisonix	
45	Oninisonix	
46	PAIA Electronics, Inc.	
	Parts Masters	
	Percom Data Company, Inc.	
49	Phoenix Systems	
	Poly Paks	
51	Protecto	,
F 0	Ower Electronics	100
52	Quest Electronics	100
	Radio Shack	
57	RCA	
	Sabtronics	6

20% DISCOUNT

Take 20% Off The Total Price Of Any Items Shown Below

	. \$2.99
200 PC-SEMICON SPECIAL, assorted semis of all types. Untested material, (=3300)	2.99
200-LONG LEAD DISCS, prime, marked caps, assorted material, (#2598) 1(10-PLASTIC TRANSISTORS, untested, TO-92, asst. types (#2604)	2.99
50-SLIDE SWITCHES, various shapes, sizes, and types (#2726)	2.99
75-TRANSISTOR ELECTROLYTICS, epoxy encapsulated, asst. values, (#2747)	2.99
250-HALF WATTERS, 100%, color-coded resistors, asst. values, (#3046)	2.99
25-SLIDE VOLUME CONTROLS, various values & types, for Hi-Fi, etc. (#3057)	2.99
	2,99
20-MINI POTS, pc slyle, single turn, assorted values, (#3345) 20-JUM8O RED LEDS, 3V 10 mA, 1001s good material, red dome lense, (#3369)	2.99
20-JUMBO RED LEDS, 3V 10 mA, 100% good material, red dome lense, (#3369) 3-SOUND TRIGGERS, sound activated amp, SCR triggered, on 3" board, (#3625)	2.99
S0-TRANSISTOR SOCKETS, assortment may include: TO-19,5,66,3, etc, (#3845)	2.99
100-CABLE TIES, 4" non-slip white plastic, like Ty-wrap, (#521B)	2.99
150-FEEDTHRU CAPS, assorted types & sizes, for RF, UHF, etc. (#5668A)	2.99
250-14 WATT RESISTORS, asstd. carbons, carbo-films, some 5%ers, (#5797A)	2.99
30-HOBBY LEDS, assorted types & colors, mostly dims, some good, (#6225)	2.99
100-TTLs, 7400 series, incl. gates, flip-flops, etc. untested, (#6226)	2.99
30-NE-2 BULBS, neon, for 110 VAC, requires resistor, (not incl.) (#2613)	2.99
5-BRASS LOCKS, with key, 1½" long, for doors, windows, etc. (#6253) 250-MOLEX SOCKETS, "nn-a-strip", make your own pc sockels, (#6255)	2.99
ISO-TERMINAL STRIPS, assl. screw and solder lug types, (#6251)	2.99
50-RCA PHONO PLUGS, popular audio/speaker plugs, 100% material, (#3293)	2.99
25-CRYSTALS, assorted types, some H6/Ü, some frequency marked, (#6256)	2.99
60-SQUARE OHM RESISTORS, prime resistors, asst. values, grab 'em! (#6261)	2.99
30-MICRO MINI REED SWITCHES, 1" long, for alarms, relay systems, etc. (#6263)	2.99
200 PCCAPACITOR SPECIAL, asst. mylars, polys, micas, etc. 100% good, (#6264)	2.99
500° PCHARDWARE SURPRISE, ('approx.) 1 lb. asst. screws, washers, etc. (#6271)	2.99
30-9V BATTERY CLIPS, snap connector, coded, insulated leads, (#6286)	2.99
6-WATCH GUTS, 5-function, LED style, assorted sizes, unlested, (#6287) 10-HEAVY DUTY LINE CORDS, white, 2 cond. 6 ft. 16 gauge, (#6292)	2.99
20. SINGLE PIN LEDS green micro style, 3V 10mA 100% (#6293)	2.99
20-SINGLE PIN LEDS, green, micro style, 3V 10mA, 100%, (#6293) 40-LED/TRANSISTOR SOCKETS, "snap-in", 3 pc leads, for TO-5,18,46,etc, (#6297)	2.99
200-PRE-FORMED 1/2 WATTERS, popular values, some 5 & 10 %ers, (#6246)	2.99
50-SCRs & TRIACS, assorted values, 10 Amp TO-220, untested, (#6337)	2.99
1-CB CONVERTER, receives CB on car radio, 12 VDC operation, (#5193)	2.99
40-EDGE CONNECTORS, asst. 4 & 6 pin, 2-sided, pc leads, (=6364) 20-6 CELL BATTERY HOLDERS, lor AA size cells, 9V clip receptacle,(=6386) 60-THERMAL FUSES, break at 257 F. 14 gauge axial leads, (=6367)	2.99
60-THERMAL FUSES, break at 257 F. 14 gauge axial leads, (#6367)	2.99
4-0.8" HOBBY READOUTS, 4 digit panels, Com. Cathode, untested. (#6384) 25-TINY SLIDE SWITCH, only 3/7" cube, SPDT, PC leads, (#6385)	2.99 2.99
50-TO-5 TRIACS, 50-600 prv., 3 lead TO-5 cans, 60%+ yield, (#6321)	2.99
30-PLASTIC POWERS, 25 walt, npn & pnp, 50-200 bycbo, TO-220, (#6237)	2.99
100-2 WATT RESISTORS, assorted carbons, films, etc. some 5%ers, (#623B)	2.99
25-MAGNETIC DISCS, Plastalloy 13/16 dia. x 1/8" discs, (#6294)	2.99
150-PLUGS & SOCKETS, assorted types & styles, wide variety, (#3527)	. 2.99
15-PA-263 PC BOARDS, for GE PA-263 stereo amps, pre-etched, (#2013)	2.99
40-800V 1A RECTIFIERS, type IN4006, epoxy, axial leads, (#6245)	2.99
4-2A 500V BRIDGES, silicon, full wave rectifiers, TO-5 case, (#6248)	2.99
10-QUAD PHONO JACKS, 4 RCA jacks on 2 x 1½" Bakelite strip, (#6249) 50-MODULAR SWITCHES, by Centralab, "push-on" DPDT, 6PDT, etc., (#3150A)	2.99
150-"4000" RECTIFIERS, IN4000 series, may include; 50 to 1000V, (#2417)	2.99
15-THUMBWHEEL TRIM POTS, snap-in type, assorted values, (#6299)	2.99
150-MtCA CAPS, popular values by assorted manufacturers, (#6265)	2.99
200-BULLPLATES, asst. resistor-capacitor networks, various values, (#6282)	2.99
150-METAL CAN TRANSISTORS, asst. 2N #'s in TO-5,1,18, some unmarked, (#2603)	. 2.99
24-LM-340T VOLTAGE REGULATORS, unlested TO-220, may incl. 5-24V, (#2635)	2.99
150 BOLVETYBENE CARE second day of stude P sixes all good (#2729)	
150-POLYSTYRENE CAPS, assorted types, styles, & sizes, all good, (#2729)	
150-POLYSTYRENE CAPS, assorted types, styles, & sizes, all good, (#2729) 100-PLASTIC LENSES, assorted styles, & colors, (#6266) 250-CERAMIC CAPS, assi, tubulars, NPO's, temp. coefficient, etc. (#5839)	·· 2.99
150-POLYSTYRENE CAPS, assorted types, styles, & sizes, all good, (#2729) 100-PLASTIC (ENSES, assorted styles, & colors, (#26266) 250-CERAMIC CAPS, assi, tubulars, NPO's, temp. coefficient, etc. (#5839) 60-THERMISTORS, various types & styles, neg. Coefficient, 100%, (#2089)	2.99 2.99 2.99
150-POLYSTYRENE CAPS, assorted types, styles, & sizes, all good, (#2729) 100-PLASTIC (ENSES, assorted styles, & colors, (#26266) 250-CERAMIC CAPS, assi, tubulars, NPO's, temp. coefficient, etc. (#5839) 60-THERMISTORS, various types & styles, neg. Coefficient, 100%, (#2089)	2.99 2.99 2.99 2.99
150-POLYSTYRENE CAPS, assorted types, styles, & sizes, all good, (#2729) 100-PLASTIC LENSEs, assorted styles, & colors, (#62666) 250-CERAMIC CAPS, asst. tubular, NPO's, temp. coefficient, etc. (#5839) 60-THERMISTORS, various types & styles, neg. coefficient, 100%, (#4089) 25-IC SOCKETS, asst. 24.28, & 40 pin sockets on G-10 board, (#6380) 25-MINI PLUG & CABIL SETS, 3.5mm plug, 6' insulated 2 cond. leads, (#6269) 20-RCA PHONO JACKS, popular Hilf; jack on a 8akelit strip, (#6230)	2.99 2.99 2.99 2.99 2.99 2.99 2.99
150-POLYSTYRENE CAPS, assorted types, styles, & sizes, all good, (#2729) 100-PLASTIC (ENSES, assorted styles, & colors, (#62664) 250-CERAMIC CAPS, assi, tubulars, NPO's, temp. coefficient, 100%, (#2089) 25-IC SOCKETS, assi, 24.28, & 40 pin sockets on G-10 board, (#6380) 25-IC SOCKETS, assi, 24.28, & 40 pin sockets on G-10 board, (#6380) 25-MINI PLUG & CABLE SETS, 3.5mm plug, 6' insulated 2 cond. (#6469) 20-RCA PHONO JACKS, popular Hifi jack on a Bakelit strip, (#6230) 250-PRE-FORMED DISCS, caps w/leads for PC use, mixed values, (#2605)	2,99 2,99 2,99 2,99 2,99 2,99 2,99 2,99
150-POLYSTYRENE CAPS, assorted types, styles, & sizes, all good, (#2729) 100-PLASTIC (ENSES, assorted styles, & colors, (#62664) 250-CERAMIC CAPS, assi, tubulars, NPO's, temp. coefficient, 100%, (#2089) 25-IC SOCKETS, assi, 24.28, & 40 pin sockets on G-10 board, (#6380) 25-IC SOCKETS, assi, 24.28, & 40 pin sockets on G-10 board, (#6380) 25-MINI PLUG & CABLE SETS, 3.5mm plug, 6' insulated 2 cond. (#6469) 20-RCA PHONO JACKS, popular Hifi jack on a Bakelit strip, (#6230) 250-PRE-FORMED DISCS, caps w/leads for PC use, mixed values, (#2605)	2.99 2.99 2.99 2.99 2.99 2.99 2.99 2.99
150-POLYSTYRENE CAPS, assorted types, styles, & sizes, all good, (#2729) 100-PLASTIC LENSEs, assorted styles, & colors, (#6266) 250-CERAMIC CAPS, asst. tubulars, NPO's, temp. coefficient, 100%, (#4089) 25-IC SOCKETS, asst. 24.28, & 40 pin sockets on G-10 board, (#6380) 25-MINI PLUG, & CABIE SETS, 3.5mm plug, 6' insulated 2 cond. leads, (#6269) 20-RCA PHONO JACKS, popular Hiff-jack, on a Bakelit strip, (#6230) 250-PRE-FORMED DISCS, caps w/leads for PC use, mixed values, (#2605) 50-AXIAL ELECTROS, asst. values, volts, sizes, What a buly. (#3277) 100-POWRES POWERS, 3 to 7 watt power resistors, (#6281)	2,99 2,99 2,99 2,99 2,99 2,99 2,99 2,99
150-POLYSTYRENE CAPS, assorted types, styles, & sizes, all good, (#2729) 100-PLASTIC (ENSES, assorted styles, & colors, (#02666) 250-CERAMIC CAPS, assi, tubulars, NPO's, temp. coefficient, 100%, (#2089) 25-IC SOCKETS, assi, 24.28, & 40 pin sockets on G-10 board, (#6380) 25-IC SOCKETS, assi, 24.28, & 40 pin sockets on G-10 board, (#6380) 25-MIN PLUG, & CABLE SETS, 3.5mm plug, 6' insulated 2 cond. (#6480) 20-RCA PHONO JACKS, popular Hiff jack on a Bakelit strip, (#6230) 20-RCA PHONO JACKS, caps w/leads for PC use, mixed values, (#2605) 50-AXIAL ELECTROS, assit values, volts, sizes, What a buy', (#3227) 100-METALIC RESISTORS, mostly % watters, asst; val. 1-5% tol. (#6280) 100-POWERS POWERS, 3 to 7 watt power resistors, (#6281) 15-CINITION SUPPRESSION CAPS, for auto radios, decks, etc., 0.5 mi (#6224)	2.99 2.99 2.99 2.99 2.99 2.99 2.99 2.99
150-POLYSTYRENE CAPS, assorted types, styles, & sizes, all good, (#2729) 100-PLASTIC LENSEs, assorted styles, & colors, (#6266) 250-CERAMIC CAPS, asst. tubulars, NPO's, temp. coefficient, 100%, (#4089) 25-IC SOCKETS, asst. 24,28, & 40 pin sockets on G-10 board, (#6380) 25-IC SOCKETS, asst. 24,28, & 40 pin sockets on G-10 board, (#6380) 25-IMNI PLUG, & CABIE SETS, 3.5mm plug, 6' insulated 2 cond. leads, (#6269) 25-IPRE-PORNED DISCS, caps w/leads for PC use, mixed values, (#6280) 250-PRE-FORNED DISCS, caps w/leads for PC use, mixed values, (#2605) 50-AXIAL ELECTROS, asst. values, volts, sizes, What a buy!, (#3227) 100-POWRES POWRES, 3 to 7 watt power resistors, (#6281) 15-ICINITION SUPPRESSION CAPS, for auto radios, decks, etc. 0.5 mi (#6224) 200-COLIS & CHORES, asst. RE-OSC. If and peaking types, (#6283)	2.99 2.99 2.99 2.99 2.99 2.99 2.99 2.99
150-POLYSTYRENE CAPS, assorted types, styles, & sizes, all good, (#2729) 100-PLASTIC LENSES, assorted styles, & colors, (#6266) 250-CERAMIC CAPS, assi, tubulars, NPO's, temp. coefficient, 100%, (#4089) 25-IC SOCKETS, assi, 24,28, & 40 pin sockets on G-10 board, (#6380) 25-IC SOCKETS, assi, 24,28, & 40 pin sockets on G-10 board, (#6380) 25-ININ PLUC & CABLE SETS, 3.5mm plug, & insulated 2 cond. leads, (#6269) 20-RCA PHONO JACKS, popular Hiffi jack on a Bakelit strip, (#6230) 250-PRE-FORMED DISCS, caps w/leads for PC use, mixed values, (#2605) 50-AXIAR LECTROS, assi values, volts, sizes, What a buy, (#3227) 100-METAILIC RESISTORS, mostly % watters, asst. vol. 1-5% tol. (#6280) 15-ICAITION SUPPRESSION CAPS, for auto radios, decks, etc. 0.5 mi (#6224) 200-COILS & CHOKES, asst. R.F.OSC.II, and peaking types, (#6283) 50-POWER TAB TRANSISTORS, plastic NPN, TO-220, asst. types, untested, (#2425) 24-SKINNY TRIM POTS, multi & single turn, asst. values & types, (#6285)	2.99 2.99 2.99 2.99 2.99 2.99 2.99 2.99
150-POLYSTYRENE CAPS, assorted types, styles, & sizes, all good, (#2729) 100-PLASTIC LENSES, assorted styles, & colors, (#6266) 250-CERAMIC CAPS, assi, tubulars, NPO's, temp. coefficient, 100%, (#4089) 25-IC SOCKETS, assi, 24,28, & 40 pin sockets on G-10 board, (#6380) 25-IC SOCKETS, assi, 24,28, & 40 pin sockets on G-10 board, (#6380) 25-ININ PLUC & CABLE SETS, 3.5mm plug, & insulated 2 cond. leads, (#6269) 20-RCA PHONO JACKS, popular Hiffi jack on a Bakelit strip, (#6230) 250-PRE-FORMED DISCS, caps w/leads for PC use, mixed values, (#2605) 50-AXIAR LECTROS, assi values, volts, sizes, What a buy, (#3227) 100-METAILIC RESISTORS, mostly % watters, asst. vol. 1-5% tol. (#6280) 15-ICAITION SUPPRESSION CAPS, for auto radios, decks, etc. 0.5 mi (#6224) 200-COILS & CHOKES, asst. R.F.OSC.II, and peaking types, (#6283) 50-POWER TAB TRANSISTORS, plastic NPN, TO-220, asst. types, untested, (#2425) 24-SKINNY TRIM POTS, multi & single turn, asst. values & types, (#6285)	2.99 2.99 2.99 2.99 2.99 2.99 2.99 2.99
150-POLYSTYRENE CAPS, assorted types, styles, & sizes, all good, (#2729) 100-PLASTIC (ENSES, assorted styles, & colors, (#6266) 250-CERAMIC CAPS, assi, tubulars, NPO's, temp. coefficient, 100%, (#2089) 25-IC SOCKETS, assi, 24.28, & 40 pin sockets on G-10 board, (#6380) 25-IC SOCKETS, assi, 24.28, & 40 pin sockets on G-10 board, (#6380) 25-MIN PLUG & CABLE SETS, 3.5mm plug, & insulated 2 cond. leads, (#6269) 20-RCA PHONO JACKS, popular Hiff jack on a Bakelit strip, (#6230) 20-RCA PHONO JACKS, caps w/leads for PC use, mixed values, (#2605) 50-AXIAL ELECTROS, asst, values, volts, sizes, What a buy, (#3227) 100-METALIC RESISTORS, mostly % watters, asst, val. 1-5% tol. (#6280) 100-POWERS POWERS, 3 to 7 watt power resistors, (#6281) 15-IGNITION SUPPRESSION CAPS, for auto radios, decks, etc., 0.5 mi (#6224) 200-COILS & CHONES, asst, RF,OSC,IF, and peaking types, (#6283) 20-POWER TAB TRANSISTORS, plastic NPN, TO-220, asst, types, untested, (#2425) 24-SKINNY TRIM POTS, multi & single turn, asst, values & types, (#6285) 30-HOBRY OPTO COUPTERS, untested, min JDP, 1500V isolation, (#2629) 10-2N3055 HOBBY TRANSISTORS, manuf, fallout, TO-3, U-lest, (#6624) 1100-DTI ICF, mostly dud Ik Ifin floors maked 100% norme.	2,99 2,99 2,99 2,99 2,99 2,99 2,99 2,99
150-POLYSTYRENE CAPS, assorted types, styles, & sizes, all good, (#2729) 100-PLASTIC (ENSES, assorted styles, & colors, (#6266) 250-CERAMIC CAPS, assi, tubulars, NPO's, temp. coefficient, 100%, (#4089) 25-IC SOCKETS, assi, 24,28, & 40 pin sockets on G-10 board, (#6380) 25-IC SOCKETS, assi, 24,28, & 40 pin sockets on G-10 board, (#6380) 25-IC SOCKETS, assi, 24,28, & 40 pin sockets on G-10 board, (#6380) 25-MIN PLUC & CABLE SETS, 3.5mm pulg, & insulated 2 cond. leads, (#6269) 20-RCA PHONG JACKS, popular HiFi jack on a Bakelit strip, (#6230) 20-PRE-FORMED DISCS, caps wileads for PC use, mixed values, (#2605) 50-AXIAL ELECTROS, asst. values, volts, sizes, what a buy!, (#3227) 100-METALIC RESISTORS, mostly % walters, asst. val. 1-5% tol. (#6280) 100-POWERS POWERS, 3 to 7 watt power resistors, (#6281) 15-ICINITION SUPPRESSION CAPS, for auto radios, decks, etc. 0.5 mi (#6224) 200-COLIS & CHOKES, asst. R.JOSC, II, and peaking types, (#6283) 50-POWER TAB TRANSISTORS, plastic NPN, TO-220, asst. types, untested, (#2425) 24-SKINNY TRIM POTS, multi & single turn, asst. values & types, (#6285) 30-HOBBY OPTO COUPLERS, untested, mini DIP, 1500V isolation, (#2629) 10-2N305 HOBBY TRANSISTORS, manuf. fallout, 1-0-3, U-lest, (#6624) 100-DTLIC's, mostly dual Ix Hip flops, marked, 100% prime, (#6444)	2,99 2,99 2,99 2,99 2,99 2,99 2,99 2,99
150-POLYSTYRENE CAPS, assorted types, styles, & sizes, all good, (#2729) 100-PLASTIC (ENSES, assorted styles, & colors, (#6266) 250-CERAMIC CAPS, assi, tubulars, NPO's, temp. coefficient, 100%, (#2089) 25-IC SOCKETS, assi, 24.28, & 40 pin sockets on G-10 board, (#6380) 25-IC SOCKETS, assi, 24.28, & 40 pin sockets on G-10 board, (#6380) 25-IC SOCKETS, assi, 24.28, & 40 pin sockets on G-10 board, (#6380) 20-RCA PHONO JACKS, popular Hiff jack on a Bakelit strip, (#6230) 20-RCA PHONO JACKS, caps w/leads for PC use, mixed values, (#2605) 50-AXIAL ELECTROS, assit values, volts, sizes, What a buy, (#3227) 100-METALIC RESISTORS, mostly % watters, asst; val. 1-5% tol. (#6280) 100-POWERS POWERS, 3 to 7 watt power resistors, (#6281) 15-IGNITION SUPPRESSION CAPS, for auto radios, ecks, etc., 0.5 mi (#6224) 200-COILS & CHONES, asst, RE,OSC, IF, and peaking types, (#6283) 201-GOBIS OFTAB TRANSISTORS, plastic NPN, TO-220, asst, types, untested, (#2425) 24-SKINNY TRIM POTS, multi & single turn, asst, values & types, (#6285) 100-POUER OPTO COUPIERS, unstessed, min DIP, 1500V isolation, (*2629) 10-2N3055 HOBBY TRANSISTORS, manuf, fallout, TO-3, U-lest, (#6624) 200-ONE WATTERS, asst. IW resistors, mostly carbons, some 5%ers, (#6484) 200-ONE WATTERS, asst. IW resistors, mostly carbons, some 5%ers, (#6484)	2.99 2.99 2.99 2.99 2.99 2.99 2.99 2.99
150-POLYSTYRENE CAPS, assorted types, styles, & sizes, all good, (#2729) 100-PLASTIC (ENSES, assorted styles, & colors, (#6266) 250-CERAMIC CAPS, assi, tubulars, NPO's, temp. coefficient, 100%, (#2839) 25-IC SOCKETS, assi, 24,28, & 40 pin sockets on G-10 board, (#6380) 25-IC SOCKETS, assi, 24,28, & 40 pin sockets on G-10 board, (#6380) 25-IC SOCKETS, assi, 24,28, & 40 pin sockets on G-10 board, (#6380) 25-MIN PLUC & CABLE SETS, 3.5mm plug, 6' insulated 2 cond. leads, (#6269) 20-RCA PHONG JACKS, popular Hiff jack on a Bakelit strip, (#6230) 20-PRE-FORMED DISCS, caps wileads for PC use, mixed values, (#2605) 50-AXIAL ELECTROS, assit values, volts, sizes, What a buy', (#3227) 100-METALIC RESISTORS, mostly % watters, asst val. 1-5% told. (#6280) 100-POWERS POWERS, 3 to 7 watt power resistors, (#6281) 15-ICONITION SUPPRESSION CAPS, for auto radios, decks, etc. 0.5 mi (#6224) 200-COLIS & CHOKES, assit, RJOSC,II, and peaking types, (#6283) 30-HOBBY OPTO COUPLERS, untested, mini DIP, 1500V isolation, (#2629) 10-2N305 HOBBY TARNSISTORS, must, fallout, 10-3, U-lest, (#6244) 100-DTL IC's, mostly dual Ix Hig flops, marked, 100% prime, (#6444) 100-DTL IC's, mostly dual Ix Hig flops, marked, 100% prime, (#6444) 40-INSTRUMENT KNOBS, for half round shafts, some w/pointers, (#6488) 15-LINE CORDS, heavy-deaty, 18 gauge, 6, molded plug, 2-cond. (#6499)	2.99 2.99 2.99 2.99 2.99 2.99 2.99 2.99
150-POLYSTYRENE CAPS, assorted types, styles, & sizes, all good, (#2729) 100-PLASTIC (ENSES, assorted styles, & colors, (#26266) 250-CERAMIC CAPS, assi, tubulars, NPO's, temp. coefficient, 100%, (#2089) 25-IC SOCKETS, assi, 24,28, & 40 pin sockets on G-10 board, (#6380) 25-IC SOCKETS, assi, 24,28, & 40 pin sockets on G-10 board, (#6380) 25-IC SOCKETS, assi, 24,28, & 40 pin sockets on G-10 board, (#6380) 25-MIN PLUC & CABLE SETS, 3.5mm plug, & insulated 2 cond. leads, (#6269) 20-RELFORMED DISCS, caps w/leads for PC use, mixed values, (#2605) 50-AXIAL ELECTROS, assis, values, volts, sizes, What a buy!, (#3227) 100-METAILIC RESISTORS, mostly % watters, asst; val. 1-5% tol. (#6280) 100-POWER POWERS, 5 or 7 watt power resistors, "#62811 15-ICINITION SUPPRESSION CAPS, for auto radios, decks, etc. 0.5 mi (#6224) 200-COILS & CHORES, assis, R.F.OSC, if, and peaking types, (#6288) 50-POWER TAB TRANSISTORS, plastic NPN, TO-220, assi, types, unlested, (#2425) 20-HOBBY OPTO COUPLERS, untested, mini DIP, 1500V isolation, (#2629) 10-2N30S HOBBE TRANSISTORS, mostly carbon, some 5/gen (#6444) 100-DTL IC's, mostly dual IK flip flops, marked, 100% prime, (#6444) 100-DTL IC's, mostly dual IK flip flops, marked, 100% prime, (#6444) 101-STRUMENT KNOBS, for half round shalts, some w/pointers, (#6484) 101-SIRUMENT KNOBS, for half round shalts, some w/pointers, (#6484) 101-SIRUMENT KNOBS, for half round shalts, some w/pointers, (#6484) 101-SIRUMENT KNOBS, for half round shalts, some w/pointers, (#6484) 101-SIRUMENT KNOBS, for half round shalts, some w/pointers, (#6484) 101-SIRUMENT KNOBS, for half round shalts, some w/pointers, (#6484) 101-SIRUMENT KNOBS, for half round shalts, some w/pointers, (#6484) 101-SIRUMENT KNOBS, for half round shalts, some w/pointers, (#6584) 101-SIRUMENT KNOBS, for half round shalts, some w/pointers, (#6584)	2.99 2.99 2.99 2.99 2.99 2.99 2.99 2.99
150-POLYSTYRENE CAPS, assorted types, styles, & sizes, all good, (#2729) 100-PLASTIC, (ENSES, assorted styles, & colors, (#26266) 250-CERAMIC CAPS, assi, tubulars, NPO's, temp. coefficient, 100%, (#2639) 251-IC SOCKETS, assi, 24.28, & 40 pin sockets on G-10 board, (#6380) 25-IC SOCKETS, assi, 24.28, & 40 pin sockets on G-10 board, (#6380) 25-IC SOCKETS, assi, 24.28, & 40 pin sockets on G-10 board, (#6380) 20-RCA PHONO JACKS, popular Hiffi jack on a Bakelit strip, (#6230) 20-RCA PHONO JACKS, popular Hiffi jack on a Bakelit strip, (#6230) 20-RCA PHONO JACKS, caps w/leads to rPC use, mixed values, (#2605) 50-AXIAL ELECTROS, assi, values, volts, sizes, What a buy', (#3227) 100-POWERS POWERS, 3 to 7 watt power resistors, (#6281) 100-POWERS POWERS, 3 to 7 watt power resistors, (#6281) 100-POWERS POWERS, asst, RF,OSC,IF, and peaking types, (#6283) 200-COILS & CHOKES, asst, RF,OSC,IF, and peaking types, (#6283) 201-COILS & CHOKES, asst, RF,OSC,IF, and peaking types, (#6283) 201-OSP OPTO COUPLERS, untested, mini DIP, 1500V isolation, (*2629) 102-SN90SS HOBBY TRANSISTORS, manuf. fallout, TO-3, U-lest, (#6624) 200-ONE WATTERS, asst. IW resistors, mostly carbons, some 5%ers, (#6284) 201-ONE WATTERS, asst. IW resistors, mostly carbons, some 5%ers, (#6284) 15-LINE CORDS, heavy-duty, 4 iny 0.1" (#gits), 12 pin, miply, (*56448) 15-LINE CORDS, heavy-duty, 4 iny 0.1" (#gits), 12 pin, miply, (*56464) 15-ASST, READOUTS, *tatpus kypes, colors, and styles, (*2580)	2.99 2.99 2.99 2.99 2.99 2.99 2.99 2.99
150-POLYSTYRENE CAPS, assorted types, styles, & sizes, all good, (#2729) 100-PLASTIC, (ENSES, assorted styles, & colors, (#26266) 250-CERAMIC CAPS, assi, tubulars, NPO's, temp. coefficient, 100%, (#2639) 251-IC SOCKETS, assi, 24.28, & 40 pin sockets on G-10 board, (#6380) 25-IC SOCKETS, assi, 24.28, & 40 pin sockets on G-10 board, (#6380) 25-IC SOCKETS, assi, 24.28, & 40 pin sockets on G-10 board, (#6380) 20-RCA PHONO JACKS, popular Hiffi jack on a Bakelit strip, (#6230) 20-RCA PHONO JACKS, popular Hiffi jack on a Bakelit strip, (#6230) 20-RCA PHONO JACKS, caps w/leads to rPC use, mixed values, (#2605) 50-AXIAL ELECTROS, assi, values, volts, sizes, What a buy', (#3227) 100-POWERS POWERS, 3 to 7 watt power resistors, (#6281) 100-POWERS POWERS, 3 to 7 watt power resistors, (#6281) 100-POWERS POWERS, asst, RF,OSC,IF, and peaking types, (#6283) 200-COILS & CHOKES, asst, RF,OSC,IF, and peaking types, (#6283) 201-COILS & CHOKES, asst, RF,OSC,IF, and peaking types, (#6283) 201-OSP OPTO COUPLERS, untested, mini DIP, 1500V isolation, (*2629) 102-SN90SS HOBBY TRANSISTORS, manuf. fallout, TO-3, U-lest, (#6624) 200-ONE WATTERS, asst. IW resistors, mostly carbons, some 5%ers, (#6284) 201-ONE WATTERS, asst. IW resistors, mostly carbons, some 5%ers, (#6284) 15-LINE CORDS, heavy-duty, 4 iny 0.1" (#gits), 12 pin, miply, (*56448) 15-LINE CORDS, heavy-duty, 4 iny 0.1" (#gits), 12 pin, miply, (*56464) 15-ASST, READOUTS, *tatpus kypes, colors, and styles, (*2580)	2.99 2.99 2.99 2.99 2.99 2.99 2.99 2.99
150-POLYSTYRENE CAPS, assorted types, styles, & sizes, all good, (#2729) 100-PLASTIC, (ENSES, assorted styles, & colors, (#26266) 250-CERAMIC CAPS, assi, tubulars, NPO's, temp. coefficient, 100%, (#2639) 251-IC SOCKETS, assi, 24.28, & 40 pin sockets on G-10 board, (#6380) 25-IC SOCKETS, assi, 24.28, & 40 pin sockets on G-10 board, (#6380) 25-IC SOCKETS, assi, 24.28, & 40 pin sockets on G-10 board, (#6380) 20-RCA PHONO JACKS, popular Hiffi jack on a Bakelit strip, (#6230) 20-RCA PHONO JACKS, popular Hiffi jack on a Bakelit strip, (#6230) 20-RCA PHONO JACKS, caps w/leads to rPC use, mixed values, (#2605) 50-AXIAL ELECTROS, assi, values, volts, sizes, What a buy', (#3227) 100-POWERS POWERS, 3 to 7 watt power resistors, (#6281) 100-POWERS POWERS, 3 to 7 watt power resistors, (#6281) 100-POWERS POWERS, asst, RF,OSC,IF, and peaking types, (#6283) 200-COILS & CHOKES, asst, RF,OSC,IF, and peaking types, (#6283) 201-COILS & CHOKES, asst, RF,OSC,IF, and peaking types, (#6283) 201-OSP OPTO COUPLERS, untested, mini DIP, 1500V isolation, (*2629) 102-SN90SS HOBBY TRANSISTORS, manuf. fallout, TO-3, U-lest, (#6624) 200-ONE WATTERS, asst. IW resistors, mostly carbons, some 5%ers, (#6284) 201-ONE WATTERS, asst. IW resistors, mostly carbons, some 5%ers, (#6284) 15-LINE CORDS, heavy-duty, 4 iny 0.1" (#gits), 12 pin, miply, (*56448) 15-LINE CORDS, heavy-duty, 4 iny 0.1" (#gits), 12 pin, miply, (*56464) 15-ASST, READOUTS, *tatpus kypes, colors, and styles, (*2580)	2.99 2.99 2.99 2.99 2.99 2.99 2.99 2.99
150-POLYSTYRENE CAPS, assorted types, styles, & sizes, all good, (#2729) 100-PLASTIC (ENSES, assorted styles, & colors, (#6266) 250-CERAMIC CAPS, assi, tubulars, NPO's, temp. coefficient, 100%, (#2079) 250-CERAMIC CAPS, assi, tubulars, NPO's, temp. coefficient, 100%, (#2089) 25-IC SOCKETS, assi, 24,28, & 40 pin sockets on G-10 board, (#6380) 25-IC SOCKETS, assi, 24,28, & 40 pin sockets on G-10 board, (#6380) 25-MIN PLUG & CABLE SETS, 3.5mm plug, 6' insulated 2 cond. leads, (#6269) 20-RCA PHONO JACKS, popular Hiff jack on a Bakelit strip, (#6230) 20-RCA PHONO JACKS, caps w/leads for PC use, mixed values, (#2605) 50-AXIAL ELECTROS, assit values, volts, sizes, What a buy, (#3227) 100-METALIC RESISTORS, mostly % watters, asst; val. 1-5% tol. (#6280) 100-POWERS POWERS, 3 to 7 watt power resistors, (#6281) 15-IGNITION SUPPRESSION CAPS, for auto radios, ecks, etc., 0.5 mi (#6224) 200-COILS & CHONES, assi, RE,OSC,IF, and peaking types, (#6283) 20-POWER TAB TRANSISTORS, plastic NPN, TO-220, asst, types, (#6283) 30-HOBRY OPTO COUPLERS, untested, min DIP, 1500V isolation, (#6290) 10-2N3055 HOBBY TRANSISTORS manuf, fallout, TO-3, U-lest, (#6624) 100-DTL ICS, mostly dual IK flip flops, marked, 100% prime, (#64444) 200-ONE WATTERS, asst. IW resistors, mostly carbons, some 5%ers, (#6284) 40-INSTRUMENT KNOBS, for half round shafts, some w/pointers, (#6484) 15-LINE CORDS, heavy-duty, 18 gauge, 6' molded plug, 2-cond, (#1499) 10-MICRO LED DISPLAYS, 4 inty 0.1" (#igts, 12 pin, mltply, (#50641) 15-DIANEC ORDS heavy-duty, 18 gauge, 6' molded plug, 2-cond, (#1499) 11-ASST_READOULTS, various types, colors, and stybubble mag, 120° high, 14 pin, (#5558) 15-DIANED LEDS, assorted style and colors, all new & 100%, (#2079) 15-DIANED LEDS, assorted styles and colors, all new & 100%, (#2079) 15-DIANED CROSS of the colors and stybubble mag, 1287) 15-DIANED LEDS Assorted styles and colors, all new & 100%, (#2079)	2.99 2.99 2.99 2.99 2.99 2.99 2.99 2.99
150-POLYSTYRENE CAPS, assorted types, styles, & sizes, all good, (#2729) 100-PLASTIC (ENSES, assorted styles, & colors, (#6266) 250-CERAMIC CAPS, assi, tubulars, NPO's, temp. coefficient, 100%, (#2079) 250-CERAMIC CAPS, assi, tubulars, NPO's, temp. coefficient, 100%, (#2089) 25-IC SOCKETS, assi, 24,28, & 40 pin sockets on G-10 board, (#6380) 25-IC SOCKETS, assi, 24,28, & 40 pin sockets on G-10 board, (#6380) 25-MIN PLUG & CABLE SETS, 3.5mm plug, 6' insulated 2 cond. leads, (#6269) 20-RCA PHONO JACKS, popular Hiff jack on a Bakelit strip, (#6230) 20-RCA PHONO JACKS, caps w/leads for PC use, mixed values, (#2605) 50-AXIAL ELECTROS, assit values, volts, sizes, What a buy, (#3227) 100-METALIC RESISTORS, mostly % watters, asst; val. 1-5% tol. (#6280) 100-POWERS POWERS, 3 to 7 watt power resistors, (#6281) 15-IGNITION SUPPRESSION CAPS, for auto radios, ecks, etc., 0.5 mi (#6224) 200-COILS & CHONES, assi, RE,OSC,IF, and peaking types, (#6283) 20-POWER TAB TRANSISTORS, plastic NPN, TO-220, asst, types, (#6283) 30-HOBRY OPTO COUPLERS, untested, min DIP, 1500V isolation, (#6290) 10-2N3055 HOBBY TRANSISTORS manuf, fallout, TO-3, U-lest, (#6624) 100-DTL ICS, mostly dual IK flip flops, marked, 100% prime, (#64444) 200-ONE WATTERS, asst. IW resistors, mostly carbons, some 5%ers, (#6284) 40-INSTRUMENT KNOBS, for half round shafts, some w/pointers, (#6484) 15-LINE CORDS, heavy-duty, 18 gauge, 6' molded plug, 2-cond, (#1499) 10-MICRO LED DISPLAYS, 4 inty 0.1" (#igts, 12 pin, mltply, (#50641) 15-DIANEC ORDS heavy-duty, 18 gauge, 6' molded plug, 2-cond, (#1499) 11-ASST_READOULTS, various types, colors, and stybubble mag, 120° high, 14 pin, (#5558) 15-DIANED LEDS, assorted style and colors, all new & 100%, (#2079) 15-DIANED LEDS, assorted styles and colors, all new & 100%, (#2079) 15-DIANED CROSS of the colors and stybubble mag, 1287) 15-DIANED LEDS Assorted styles and colors, all new & 100%, (#2079)	2.99 2.99 2.99 2.99 2.99 2.99 2.99 2.99
150-POLYSTYRENE CAPS, assorted types, styles, & sizes, all good, (#2729) 100-PLASTIC (ENSES, assorted styles, & colors, (#26266) 250-CERAMIC CAPS, assi, tubulars, NPO's, temp. coefficient, 100%, (#2089) 25-IC SOCKETS, assi, 24,28, & 40 pin sockets on G-10 board, (#6380) 25-IC SOCKETS, assi, 24,28, & 40 pin sockets on G-10 board, (#6380) 25-MIN PLUG & CABLE SETS, 3.5mm plug, 6' insulated 2 cond. leads, (#6269) 20-RCA PHONO JACKS, popular Hiff jack on a Bakelit strip, (#6230) 20-RCA PHONO JACKS, popular Hiff jack on a Bakelit strip, (#6230) 20-RCA PHONO JACKS, caps wileads for PC uses mixed values, (#2605) 50-AXIAL ELECTROS, assit values, volts, sizes, What a buy, (#3227) 100-METALIC RESISTORS, mostly % walters, asst; val. 1-5% tol. (#6280) 100-POWRES POWRES, 3 to 7 walt power resistors, (#6281) 15-IGNITION SUPPRESSION CAPS, for auto radios, decks, etc., 0.5 mi (#6224) 2011-COILS & CHOKES, asst REJOSC, If, and peaking types, (*6283) 30-HOBBY OFTO COUPLERS, untested, mini DIP, 1500V isolation, (#2629) 102-NOSS HOBBY TRANSISTORS, manu. Lallout, 10-3, U-lest, (*6624) 100-DTL IC's, mostly dual Is Hig flops, marked, 100% prime, (#6444) 101-CNISS HOBBY TRANSISTORS, manu. Lallout, 10-3, U-lest, (*6624) 101-DTL IC's, mostly dual Is Hig flops, marked, 100% prime, (#6444) 101-STRUMENT KNOBS, for half round shalts, some w/pointers, (#6488) 15-LINE CORDS, heavy-duty, 18 gauge, 6', molded plug, 2-cond. (*6484) 101-STRUMENT KNOBS, for half round shalts, some w/pointers, (#6488) 15-DIGIT READOUTS, talt pak w/bubble mag, 120' high, 14 pin, (*5558) 104-ASST READOUTS, various types, colors, and styles, (*5862) 15-SIUMBO LEDS, assorted styles and colors, all new & 100%, (*2079) 4-0.3" READOUTS, various types, colors, and styles, (*5862) 1-5-SIUMBO LEDS, assorted styles and colors, all new & 100%, (*2079) 4-0.3" READOUTS, carrious types, colors, and styles, (*5862) 1-5-SIUMBO LEDS, assorted styles and colors, all new & 100%, (*2079) 4-0.3" READOUTS, etc PNO 507, common anode, PC leads, 7-seg, ED, (*2950) 2-RUBBER DUCKE, scanner ante	2.99 2.99 2.99 2.99 2.99 2.99 2.99 2.99
150-POLYSTYRENE CAPS, assorted types, styles, & sizes, all good, (#2729) 100-PLASTIC (ENSES, assorted styles, & colors, (#26266) 250-CERAMIC CAPS, assi, tubulars, NPO's, temp. coefficient, 100%, (#2089) 25-IC SOCKETS, assi, 24.28, & 40 pin sockets on G-10 board, (#6380) 25-IC SOCKETS, assi, 24.28, & 40 pin sockets on G-10 board, (#6380) 25-IC SOCKETS, assi, 24.28, & 40 pin sockets on G-10 board, (#6380) 20-RCA PHONO JACKS, popular Hiff jack on a Bakelit strip, (#6230) 20-RCA PHONO JACKS, popular Hiff jack on a Bakelit strip, (#6230) 20-RCA PHONO JACKS, caps w/leads for PC use, mixed values, (#2605) 50-AXIAL ELECTROS, assit values, volts, sizes, What a buy, (#3227) 100-METALIC RESISTORS, mostly fw authers, asst; val. 1-5% tol. (#6280) 100-POWERS POWERS, 3 to 7 watt power resistors, (#6281) 15-IGNITION SUPPRESSION CAPS, for auto radios, eccks, etc., 0.5 mi (#6224) 200-COILS & CHONES, assit, RE,OSC, IF, and peaking types, (#6283) 201-COILS & CHONES, assit, RE,OSC, IF, and peaking types, (#6283) 201-ODBY TRANSISTORS, plastic NPN, TO-220, asst, types, (#6284) 201-ODBY DEPOTO COUPLERS, unsteader, mini DPI, 1500V isolation, (*2629) 10-2N3055 HOBBY TRANSISTORS, manuf, fallout, TO-3, U-lest, (#6624) 100-DTL IC's, mostly dual It flip flops, marked, 100% prime, (#64444), 200-ONE WATTERS, asst. IW resistors, mostly carbons, some 5½ers, (#6284) 40-INSTRUMENT NOOSE, for half round shalts, some w/pointers, (#64441), 15-LINE CORDS, heavy-duy, 18 gauge, 6', molded plug, 2-cond, (#1499) 110-MICRO LED DISPLAY, 1/8' high digits, 12 pin, mltpls, (*55064) 15-DIGIT READOUTS, strious types, colors, and stybubile mag, (*1897) 6-8-1/2 DIGIT LED DISPLAY, 1/8' high digits, com, calhode, 2V, 25 mA (#6009) 8-INCANDISCENT READOUTS, st. 15-6, 600, mltpls, (*5604) 4-0.3' DIGIT SON A DIP, com, calhode, mltpls, w/bubbile mag, (*1887) 6-8-1/2 DIGIT LED DISPLAY, 1/8' high digits, com, calhode, 2V, 25 mA (#6009) 8-INCANDISCENT READOUTS, st. 5-6 volt, 5/16' high, com anode, (*6645) 4-0.3' "GIGTS ON A DIP, com cannode, mltpls, w/bubbile mag, (*6645)	2.99 2.99 2.99 2.99 2.99 2.99 2.99 2.99
150-POLYSTYRENE CAPS, assorted types, styles, & sizes, all good, (#2729) 100-PLASTIC (ENSES, assorted styles, & colors, (#26266) 250-CERAMIC CAPS, assi, tubulars, NPO's, temp. coefficient, 100%, (#2089) 25-IC SOCKETS, assi, 24.28, & 40 pin sockets on G-10 board, (#6380) 25-IC SOCKETS, assi, 24.28, & 40 pin sockets on G-10 board, (#6380) 25-IC SOCKETS, assi, 24.28, & 40 pin sockets on G-10 board, (#6380) 20-RCA PHONO JACKS, popular Hiff jack on a Bakelit strip, (#6230) 20-RCA PHONO JACKS, popular Hiff jack on a Bakelit strip, (#6230) 20-RCA PHONO JACKS, caps w/leads for PC use, mixed values, (#2605) 50-AXIAL ELECTROS, assit values, volts, sizes, What a buy, (#3227) 100-METALIC RESISTORS, mostly fw authers, asst; val. 1-5% tol. (#6280) 100-POWERS POWERS, 3 to 7 watt power resistors, (#6281) 15-IGNITION SUPPRESSION CAPS, for auto radios, eccks, etc., 0.5 mi (#6224) 200-COILS & CHONES, assit, RE,OSC, IF, and peaking types, (#6283) 201-COILS & CHONES, assit, RE,OSC, IF, and peaking types, (#6283) 201-ODBY TRANSISTORS, plastic NPN, TO-220, asst, types, (#6284) 201-ODBY DEPOTO COUPLERS, unsteader, mini DPI, 1500V isolation, (*2629) 10-2N3055 HOBBY TRANSISTORS, manuf, fallout, TO-3, U-lest, (#6624) 100-DTL IC's, mostly dual It flip flops, marked, 100% prime, (#64444), 200-ONE WATTERS, asst. IW resistors, mostly carbons, some 5½ers, (#6284) 40-INSTRUMENT NOOSE, for half round shalts, some w/pointers, (#64441), 15-LINE CORDS, heavy-duy, 18 gauge, 6', molded plug, 2-cond, (#1499) 110-MICRO LED DISPLAY, 1/8' high digits, 12 pin, mltpls, (*55064) 15-DIGIT READOUTS, strious types, colors, and stybubile mag, (*1897) 6-8-1/2 DIGIT LED DISPLAY, 1/8' high digits, com, calhode, 2V, 25 mA (#6009) 8-INCANDISCENT READOUTS, st. 15-6, 600, mltpls, (*5604) 4-0.3' DIGIT SON A DIP, com, calhode, mltpls, w/bubbile mag, (*1887) 6-8-1/2 DIGIT LED DISPLAY, 1/8' high digits, com, calhode, 2V, 25 mA (#6009) 8-INCANDISCENT READOUTS, st. 5-6 volt, 5/16' high, com anode, (*6645) 4-0.3' "GIGTS ON A DIP, com cannode, mltpls, w/bubbile mag, (*6645)	2.99 2.99 2.99 2.99 2.99 2.99 2.99 2.99
150-POLYSTYRENE CAPS, assorted types, styles, & sizes, all good, (#2729) 100-PLASTIC (ENSES, assorted styles, & colors, (#26266) 250-CERAMIC CAPS, assi, tubulars, NPO's, temp. coefficient, 100%, (#2039) 25-IC SOCKETS, assi, 24,28, & 40 pin sockets on G-10 board, (#6380) 25-IC SOCKETS, assi, 24,28, & 40 pin sockets on G-10 board, (#6380) 25-IC SOCKETS, assi, 24,28, & 40 pin sockets on G-10 board, (#6380) 25-MIN PLUG & CABLE SETS, 3.5mm plug, 6' insulated 2 cond. leads, (#6269) 20-RCA PHONO JACKS, popular Hiffi jack on a Bakelit strip, (#6230) 20-RCA PHONO JACKS, caps wileads for PC uses mixed values, (#2605) 50-AXIAL ELECTROS, assit values, volts, sizes, What a buy', (#3227) 100-METALIC RESISTORS, mostly % walters, asst; val. 1-5% tol. (#2600) 100-POWRES POWRES, 3 to 7 walt power resistors, (#6281) 15-IGNITION SUPPRESSION CAPS, for auto radios, decks, etc. 0.5 mi (#6224) 200-COURS ALB TRANSISTORS, plantic NPN, TO-220, asst; types, (#6283) 30-POWRE TAB TRANSISTORS, plantic NPN, TO-220, asst; types, (#6283) 30-HOBBY OPTO COUPLERS, undested, mini DIP, 1500V isolation, (#2629) 100-DTL IC's, mostly dual IN flip flops, marked, 100% prime, (#6444) 40-INSTROMENT KNOSS, for half round shafts, some w/pointers, (#6484) 40-INSTROMENT KNOSS, for half round shafts, some w/pointers, (#6484) 10-STRUMENT KNOSS, for half round shafts, some w/pointers, (#6484) 10-STRUMENT KNOSS, for half round shafts, some w/pointers, (#6484) 10-STRUMENT KNOSS, for half round shafts, some w/pointers, (#6484) 10-STRUMENT KNOSS, for half round shafts, some w/pointers, (#6484) 10-STRUMENT KNOSS, for half round shafts, some w/pointers, (#6484) 10-STRUMENT KNOSS, for half round shafts, some w/pointers, (#6484) 10-STRUMENT KNOSS, for half round shafts, some w/pointers, (#6484) 10-STRUMENT KNOSS, for half round shafts, some w/pointers, (#6484) 10-STRUMENT KNOSS, for half round shafts, some w/pointers, (#6484) 10-STRUMENT KNOSS, for half round shafts, some w/pointers, (#6484) 10-STRUMENT KNOSS, for half round shafts, some w/pointers, (#6484) 10-STRUMENT K	2.99 2.99 2.99 2.99 2.99 2.99 2.99 2.99
150-POLYSTYRENE CAPS, assorted types, styles, & sizes, all good, (#2729) 100-PLASTIC (ENSES, assorted styles, & colors, (#26266) 250-CERAMIC CAPS, assi, tubulars, NPO's, temp. coefficient, 100%, (#2089) 25-IC SOCKETS, assi, 124.28, & 40 pin sockets on G-10 board, (#6380) 25-IC SOCKETS, assi, 124.28, & 40 pin sockets on G-10 board, (#6380) 25-IC SOCKETS, assi, 124.28, & 40 pin sockets on G-10 board, (#6380) 25-MIN PLUG, & CABLE SETS, 3.5mm plug, 6' insulated 2 cond. leads, (#6269) 20-RCA PHONO JACKS, popular Hiff jack on a Bakelit strip, (#6230) 20-RCA PHONO JACKS, caps w/leads for PC use, mixed values, (#2605) 50-AXIAL ELECTROS, assit values, volts, sizes, What a buy, (#3227) 100-METALIC RESISTORS, mostly fw authers, asst; values, (#2605) 100-POWERS POWERS, 3 to 7 watt power resistors, (#6281) 100-POWERS POWERS, 3 to 7 watt power resistors, (#6281) 101-CONITO SUPPRESSION CAPS, for auto radios, ecks, etc., 0.5 mi (#6224) 200-COILS & CHONES, asst, RE,OSC,IF, and peaking types, (#6283) 201-OONE TAB TRANSISTORS, plastic NPN, 10-220, asst, types, (#6285) 100-POTIC COUPLERS, unesteed, mini DIP, 1500V isolation, (*2629) 10-2N3055 HOBBY TRANSISTORS, manuf, fallout, 10-3, U-lest, (#6624) 100-DTLIC's, mosily dual It flip flops, marked, 100% prime, (#64441) 200-ONE WATTERS, asst. IW resistors, mostly carbons, some 5% ers, (#6284) 40-INSTRUMENT NNOBS, for half round shalts, some w/pointers, (#64841) 15-LINE CORDS, heavy-duty, 18 gauge, 6', molded plug, 2-cond, (#6499) 10-MICRO LED DISPLAY, 1/8' high digits, 12 pin, mltpls, (*50641) 15-DIGIT READOUTS, study types, clops, and stybublie mag, (*1867) 16-ASST, READOUTS, study types, clops, and stybublie mag, (1887) 6-B-IVZ DIGIT LED DISPLAY, 1/8' high digits, com. cathode, 2V, 25 mA (#6009) 8-INCANDESCENT READOUTS, st. 14-HAD, 14-HA, 14-	2.99 2.99 2.99 2.99 2.99 2.99 2.99 2.99
150-POLYSTYRENE CAPS, assorted types, styles, & sizes, all good, (#2729) 100-PLASTIC (ENSES, assorted styles, & colors, (#26266) 250-CERAMIC CAPS, assi, tubulars, NPO's, temp. coefficient, 100%, (#2089) 25-IC SOCKETS, assi, 124.28, & 40 pin sockets on G-10 board, (#6380) 25-IC SOCKETS, assi, 124.28, & 40 pin sockets on G-10 board, (#6380) 25-IC SOCKETS, assi, 124.28, & 40 pin sockets on G-10 board, (#6380) 25-MIN PLUG, & CABLE SETS, 3.5mm plug, 6' insulated 2 cond. leads, (#6269) 20-RCA PHONO JACKS, popular Hiff jack on a Bakelit strip, (#6230) 20-RCA PHONO JACKS, caps w/leads for PC use, mixed values, (#2605) 50-AXIAL ELECTROS, assit values, volts, sizes, What a buy, (#3227) 100-METALIC RESISTORS, mostly fw authers, asst; values, (#2605) 100-POWERS POWERS, 3 to 7 watt power resistors, (#6281) 100-POWERS POWERS, 3 to 7 watt power resistors, (#6281) 101-CONITO SUPPRESSION CAPS, for auto radios, ecks, etc., 0.5 mi (#6224) 200-COILS & CHONES, asst, RE,OSC,IF, and peaking types, (#6283) 201-OONE TAB TRANSISTORS, plastic NPN, 10-220, asst, types, (#6285) 100-POTIC COUPLERS, unesteed, mini DIP, 1500V isolation, (*2629) 10-2N3055 HOBBY TRANSISTORS, manuf, fallout, 10-3, U-lest, (#6624) 100-DTLIC's, mosily dual It flip flops, marked, 100% prime, (#64441) 200-ONE WATTERS, asst. IW resistors, mostly carbons, some 5% ers, (#6284) 40-INSTRUMENT NNOBS, for half round shalts, some w/pointers, (#64841) 15-LINE CORDS, heavy-duty, 18 gauge, 6', molded plug, 2-cond, (#6499) 10-MICRO LED DISPLAY, 1/8' high digits, 12 pin, mltpls, (*50641) 15-DIGIT READOUTS, study types, clops, and stybublie mag, (*1867) 16-ASST, READOUTS, study types, clops, and stybublie mag, (1887) 6-B-IVZ DIGIT LED DISPLAY, 1/8' high digits, com. cathode, 2V, 25 mA (#6009) 8-INCANDESCENT READOUTS, st. 14-HAD, 14-HA, 14-	2.99 2.99 2.99 2.99 2.99 2.99 2.99 2.99
150-POLYSTYRENE CAPS, assorted types, styles, & sizes, all good, (#2729) 100-PLASTIC, (ENSES, assorted styles, & colors, (#26266) 250-CERAMIC CAPS, assi. tubulars, NPO's, temp. coefficient, 100%, (#2839) 251-IC SOCKETS, assi. 24.28, & 40 pin sockets on G-10 board, (#6380) 25-IC SOCKETS, assi. 24.28, & 40 pin sockets on G-10 board, (#6380) 25-IC SOCKETS, assi. 24.28, & 40 pin sockets on G-10 board, (#6380) 25-MIN PLUG & CABLE SETS, 3.5mm plug, 6' insulated 2 cond. leads, (#269) 20-RCA PHONO JACKS, popular HiFi jack on a Bakelit strip, (#6230) 20-RCA PHONO JACKS, popular HiFi jack on a Bakelit strip, (#6230) 100-POWER STORMED DISCS, caps w/leads to rPC use, mixed values, (#2605) 50-AXIAL ELECTROS, assit values, volts, sizes, What a buy, (#3227) 100-POWERS POWERS, 3 to 7 watt power resistors, (#6281) 100-POWERS POWERS, 3 to 7 watt power resistors, (#6281) 100-POWERS POWERS, 3 to 7 watt power resistors, (#6281) 201-COILS & CHORES, assit RE, OSC, IF, and peaking types, (#6283) 201-COILS & CHORES, assit RE, OSC, IF, and peaking types, (#6283) 201-OSP TRANSTORS, plastic NPN, 10-22, assit types, unrested, (#2425) 210-STORT AND	2.99 2.99 2.99 2.99 2.99 2.99 2.99 2.99
150-POLYSTYRENE CAPS, assorted types, styles, & sizes, all good, (#2729) 100-PLASTIC (ENSES, assorted styles, & colors, (#26266) 250-CERAMIC CAPS, assi, tubulars, NPO's, temp. coefficient, 100%, (#2089) 25-IC SOCKETS, assi, 24.28, & 40 pin sockets on G-10 board, (#6380) 25-IC SOCKETS, assi, 24.28, & 40 pin sockets on G-10 board, (#6380) 25-IC SOCKETS, assi, 24.28, & 40 pin sockets on G-10 board, (#6380) 25-MIN PLUG, & CABLE SETS, 3.5mm plug, & insulated 2 cond. leads, (#269) 20-RCA PHONO JACKS, popular Hiff jack on a Bakelit strip, (#6230) 20-RCRAPHONO JACKS, caps w/leads for PC use, mixed values, (#2605) 50-AXIAL ELECTROS, assit values, volts, sizes, What a buy', (#3227) 100-METALIC RESISTORS, mostly by walters, asst; values, (#2681) 100-POWERS POWERS, 3 to 7 watt power resistors, (#6281) 100-POWERS POWERS, 3 to 7 watt power resistors, (#6281) 100-POWERS POWERS, assit, RE,OSC, JF, and peaking types, (#6283) 200-COILS & CHONES, assit, RE,OSC, JF, and peaking types, (#6284) 200-COILS & CHONES, assit, RE,OSC, JF, and peaking types, (#6284) 203-CHORY OPTO COUPIERS, untested, mini DP, 1500V isolation, (*2629) 10-2N3055 HOBBY TRANSISTORS, manuf, fallout, TO-3, U-lest, (#6624) 100-DTL IC's, mostly dual IK lipi flops, marked, 100% prime, (#64441) 200-OME WATTERS, asst. IW resistors, mostly carbons, some 5%ers, (#6284) 40-INSTRUMENT NNOBS, for half round shafts, some wypointers, (#64481) 15-LINE CORDS, heavy-duty, 18 gauge, 6, molded plug, 2-cond, (#6498) 15-LINE CORDS, heavy-duty, 18 gauge, 6, molded plug, 2-cond, (#6498) 15-LINE CORDS, sasorted styles and colors, all new & 100%, (#2079) 16-ASST, READOUTS, various types, colors, and styles, (*5862) 15-5 [UMBO LEDS, assorted styles and colors, all new & 100%, (#2079) 40-HAUJALITE READOUTS, set, 56 over 100-HAUJALITE, 100-HAUJALITE, sielded, 2 motorola plug to 1 motorola jack, (*6527) 40-STREADOUTS, recomment and colors, all new & 100%, (#6645) 4-0.3" DIGIT SON A DIP, com cathode, milpls, wbubble mag, (*1887) 6-8-HV2 DIGIT LED DISPLAY, 1/8" high digits, com cathode, 2V,	2.99 2.99 2.99 2.99 2.99 2.99 2.99 2.99
150-POLYSTYRENE CAPS, assorted types, styles, & sizes, all good, (#2729) 100-PLASTIC (ENSES, assorted styles, & colors, (#26266) 250-CERAMIC CAPS, assi. tubulars, NPO's, temp. coefficient, 100%, (#2089) 25-IC SOCKETS, assi. 24.28, & 40 pin sockets on G-10 board, (#6380) 25-IC SOCKETS, assi. 24.28, & 40 pin sockets on G-10 board, (#6380) 25-IC SOCKETS, assi. 24.28, & 40 pin sockets on G-10 board, (#6380) 25-MIN PLUG & CABLE SETS, 3.5mm plug, 6' insulated 2 cond. leads, (#6269) 20-RCA PHONO JACKS, popular Hiff jack on a Bakelit strip, (#6230) 20-RCA PHONO JACKS, caps wileads for PC use, mixed values, (#2605) 50-AXIAL ELECTROS, asst. values, volts, sizes, What a buy', (#3227) 100-METALIC RESISTORS, mostly % watters, asst. val. 1-5% tol. (#6280) 100-POWERS POWERS, 3 to 7 watt power resistors, (#6281) 15-IGNITION SUPPRESSION CAPS, for auto radios, ecks, etc. 0.5 mi (#6224) 200-COILS & CHORES, asst. RF,OSC.IF, and peaking types, (#6283) 30-HOBRY OPTO COUPIERS, untested, mini DP, 1500 Visolation, (#6249) 10-2N3055 HOBBY TRANSISTORS, plastic NPN, TO-22Q, asst. types, (#6283) 30-HOBRY OPTO COUPIERS, untested, mini DP, 1500 Visolation, (#6249) 10-2N3055 HOBBY TRANSISTORS manuf. Lallout, TO-3, U-lest, (#6624) 100-DTLIC's, mostly dual IX flip flops, marked, 100% prime, (#64841) 200-ONE WATTERS, asst. IW resistors, mostly carbons, some 5'kers, (#6284) 40-NSTRUKENT KNOBS, for half round shafts, some w/pointers, (#64841) 15-LINE CORDS, heavy-duly, 18 gauge, 6', molded plug, 2-cond. (#6499) 10-MICRO LED DISPLAYS, 41 paw, bubble mag, 12 Pin, mitpl. (#6502) 10-ASST, READOUTS, various types, colors, and skyles, (*6489) 11-STEURD LEDS, assorted skyles and colors, all new & 100%, (#6437) 10-STECHOLUTS, various types, colors, and skyles, (*6622) 4-0.3" BLODUTS, carbon styles, and colors, all new & 100%, (#6437) 4-0.3" CIGITS ON A DIP, com. carbode, mitpl.; w'bublie mag, (*12 Pin, *6558) 11-ASST, READOUTS, ref FND 507, common anode, PC (#648) 1-6-1/2 DIGIT ED DISPLAY, 178" high digits, com. carbode, 2V, 25 mA (*6609) 1-8-HIGEDED AUDI	2.99 2.99 2.99 2.99 2.99 2.99 2.99 2.99
150-POLYSTYRENE CAPS, assorted types, styles, & sizes, all good, (#2729) 100-PLASTIC (ENSES, assorted styles, & colors, (#6266) 250-CERAMIC CAPS, assi. tubulars, NPO's, temp. coefficient, 100%, (#2089) 25-IC SOCKETS, assi. 24.28, & 40 pin sockets on G-10 board, (#6380) 25-IC SOCKETS, assi. 24.28, & 40 pin sockets on G-10 board, (#6380) 25-IC SOCKETS, assi. 24.28, & 40 pin sockets on G-10 board, (#6380) 25-MIN PLUG & CABLE SETS, 3.5mm plug, & insulated 2 cond. leads, (#6269) 20-RCA PHONO JACKS, popular Hiff jack on a Bakelit strip, (#6230) 20-RCA PHONO JACKS, oppular Hiff jack on a Bakelit strip, (#6230) 20-RCA PHONO JACKS, assi. values, volts, sizes, What a buy, (#3227) 100-METALIC RESISTORS, mostly % watters, asst. values, (#2605) 50-AXIAL ELECTROS, asst. values, volts, sizes, What a buy, (#3227) 100-METALIC RESISTORS, mostly % watters, asst. val. 1-5% tol. (#6280) 100-POWERS POWERS, 3 to 7 watt power resistors, (#6281) 15-IGNITION SUPPRESSION CAPS, for auto radios, ecks, etc. 0.5 mi (#6224) 200-COILS & CHONES, asst. RE,OSC.IF, and peaking types, (#6283) 30-HOBRY OPTO COUPIERS, untested, mini DIP, 1500V isolation, (#6229) 10-2N3055 HOBBY TRANSISTORS, manuf. Lallout, TO-3, U-lest, (#6624) 100-DTL (TC, smostly dual Ik flip flops, marked, 100% prime, (#64840) 200-ONE WATTERS, asst. IW resistors, mostly carbons, some 5½ees, (#6284) 40-INSTRUKENT NOOSS, for half round shafts, some w/pointers, (#64841) 15-LINE CORDS, heavy-duty, 18 gauge, 6, moleded plug, 2-cond, (#6498) 15-LINE CORDS, heavy-duty, 18 gauge, 6, moleded plug, 2-cond, (#6498) 15-LINE CORDS heavy-duty, 18 gauge, 6, moleded plug, 2-cond, (#6498) 15-LINE CORDS heavy-duty, 18 gauge, 6, moleded plug, 2-cond, (#6498) 15-LINE CORDS heavy-duty, 18 gauge, 6, moleded plug, 2-cond, (#6498) 15-LINE CORDS heavy-duty, 18 gauge, 6, moleded plug, 2-cond, (#6498) 15-LINE CORDS heavy-duty, 18 gauge, 6, moleded plug, 2-cond, (#6498) 15-LINE CORDS heavy-duty, 18 gauge, 6, moleded plug, 2-cond, (#6498) 15-LINE CORDS heavy-duty, 18 gauge, 6, moleded plug, 2-cond, (#6498) 15	2.99 2.99 2.99 2.99 2.99 2.99 2.99 2.99
150-POLYSTYRENE CAPS, assorted types, styles, & sizes, all good, (#2729) 100-PLASTIC (ENSES, assorted styles, & colors, (#02666) 250-CERAMIC CAPS, assi. tubulars, NPO's, temp. coefficient, 100%, (#04893) 25-IC SOCKETS, assi. 24.28, & 40 pin sockets on G-10 board, (#6380) 25-IC SOCKETS, assi. 24.28, & 40 pin sockets on G-10 board, (#6380) 25-IC SOCKETS, assi. 24.28, & 40 pin sockets on G-10 board, (#6380) 25-IC SOCKETS, assi. 24.28, & 40 pin sockets on G-10 board, (#6380) 25-IC SOCKETS, assi. 24.28, & 40 pin sockets on G-10 board, (#6480) 20-RCA PHONO JACKS, popular Hiff jack on a Bakelit strip, (#6280) 20-RCA PHONO JACKS, popular Hiff jack on a Bakelit strip, (#6280) 100-POWERS POWERS, 3 to 7 watt power resistors, (#6281) 100-POWERS POWERS, 3 to 7 watt power resistors, (#6281) 100-POWERS POWERS, 3 to 7 watt power resistors, (#6281) 100-COILS & CHORES, assi. RF,OSC,IF, and peaking types, (#6283) 30-POWER TAB TRANSISTORS, plastic NPN, IO-220, asst. types, (#6283) 30-HOBRY OPTO COUPIERS, untested, mini DP, 1500 Visolation, (#6224) 102-DTLIC'S, mostly dual IK lijp (lops, marked, 100%) prime, (#6484) 200-ONE WATTERS, assi. IW resistors, mattly carbons, some 5%ers, (#6284) 401-NSTRUMENT NAOIS, for half round shafts, some w/pointers, (#64841) 15-LINE CORDS, heavy-duly, 18 gauge, 6, molded plug, 2-cond, (#6499) 10-MICRO LED DISTLAYS, 4 limp 0.1" digits, 12 pin, milps, (#6490) 11-STS LINE LED AUDIC CARES assi. See Solors, and skyles, (#6481) 15-LINE CORDS, heavy-duly, 18 gauge, 6, molded plug, 2-cond, (#6499) 10-MICRO LED DISTLAYS, 4 limp 0.1" digits, 12 pin, milps, (#6582) 10-ASST READOUTS, various types, colors, and skyles, (#6481) 15-LINE CORDS, heavy-duly, 18 gauge, 6, molded plug, 2-cond, (#6499) 10-MICRO LED DISTLAYS, 4 limp 0.1" digits, or carbon, some size, (#6582) 10-ASST READOUTS, various types, colors, and skyles, (#6582) 10-ASST READOUTS, various types, colors, and skyles, (#6582) 10-ASST READOUTS, various types, colors, and skyles, (#6582) 10-ANEL SHOULS, canner anienna, VHF-Hi, 1/8" threaded stud, (#6137)	2.99 2.99 2.99 2.99 2.99 2.99 2.99 2.99
150-POLYSTYRENE CAPS, assorted types, styles, & sizes, all good, (#2729) 100-PLASTIC (ENSES, assorted styles, & colors, (#6266) 250-CERAMIC CAPS, assi. tubulars, NPO's, temp. coefficient, 100%, (#2089) 25-IC SOCKETS, assi. 24.28, & 40 pin sockets on G-10 board, (#6380) 25-IC SOCKETS, assi. 24.28, & 40 pin sockets on G-10 board, (#6380) 25-IC SOCKETS, assi. 24.28, & 40 pin sockets on G-10 board, (#6380) 25-MIN PLUG & CABLE SETS, 3.5mm plug, & insulated 2 cond. leads, (#6269) 20-RCA PHONO JACKS, popular Hiff jack on a Bakelit strip, (#6230) 20-RCA PHONO JACKS, oppular Hiff jack on a Bakelit strip, (#6230) 20-RCA PHONO JACKS, assi. values, volts, sizes, What a buy, (#3227) 100-METALIC RESISTORS, mostly % watters, asst. values, (#2605) 50-AXIAL ELECTROS, asst. values, volts, sizes, What a buy, (#3227) 100-METALIC RESISTORS, mostly % watters, asst. val. 1-5% tol. (#6280) 100-POWERS POWERS, 3 to 7 watt power resistors, (#6281) 15-IGNITION SUPPRESSION CAPS, for auto radios, ecks, etc. 0.5 mi (#6224) 200-COILS & CHONES, asst. RE,OSC.IF, and peaking types, (#6283) 30-HOBRY OPTO COUPIERS, untested, mini DIP, 1500V isolation, (#6229) 10-2N3055 HOBBY TRANSISTORS, manuf. Lallout, TO-3, U-lest, (#6624) 100-DTL (TC, smostly dual Ik flip flops, marked, 100% prime, (#64840) 200-ONE WATTERS, asst. IW resistors, mostly carbons, some 5½ees, (#6284) 40-INSTRUKENT NOOSS, for half round shafts, some w/pointers, (#64841) 15-LINE CORDS, heavy-duty, 18 gauge, 6, moleded plug, 2-cond, (#6498) 15-LINE CORDS, heavy-duty, 18 gauge, 6, moleded plug, 2-cond, (#6498) 15-LINE CORDS heavy-duty, 18 gauge, 6, moleded plug, 2-cond, (#6498) 15-LINE CORDS heavy-duty, 18 gauge, 6, moleded plug, 2-cond, (#6498) 15-LINE CORDS heavy-duty, 18 gauge, 6, moleded plug, 2-cond, (#6498) 15-LINE CORDS heavy-duty, 18 gauge, 6, moleded plug, 2-cond, (#6498) 15-LINE CORDS heavy-duty, 18 gauge, 6, moleded plug, 2-cond, (#6498) 15-LINE CORDS heavy-duty, 18 gauge, 6, moleded plug, 2-cond, (#6498) 15-LINE CORDS heavy-duty, 18 gauge, 6, moleded plug, 2-cond, (#6498) 15	2.99 2.99 2.99 2.99 2.99 2.99 2.99 2.99

ORDERING DEADLINE: September 1, 1980
Discount To Be Taken BEFORE Postage Is Added.

VISA

POLY PAK

P.O. BOX 942, E7 SOUTH LYNNFIELD, MASS. 01940 e honor MASTERCHARGE, VISA, check, and COE rder by phone or mail. Minimum order \$10

Please state Cal. No. & description, name & month of magazine. POSTAGE. USA: add \$3, CAMADIAN, add \$5, EOREIGN: add \$10. US tunds. Excess will be returned. DPER ACCOUNTS: must be listed & rated in D&B. Net 30.\$22 Minimum; PMONE:iS17, 245.382E. Co.0. ORORRS: Payment must be made in Cask, Postal Money Order, or Certified Check. C.O.C Charges will be added to the order.

NEW! NEW! NEW EW! NEW! NEW! NE MEW! NEW! NEW! EW!NEW!NEW!NE EW!NEW!NEW!NE EW!NEW!NEW!N EW!NEW!NEW!N EW!NEW!NEW!N NEW! NEW! NEW IEW! NEW! NEW! NEW! NEW! NEW! NEW! NEW! NEW NEW! NEW! EW! NEW! NEW! NEW! NEW! MEW!NEW!NEW! NEWINEWINEWI NEW! NEW! NEW! NEW! N



GENERAL APPLICATIONS:

- TO PROGRAM EPROMS 2704 and 2708.
- DEVELOPMENTAL SYSTEM FOR MICRO-COMPUTER CIRCUITS
- TO READ THE CONTENTS OF A PRE-PRO-GRAMMED EPROM.
- TO COMPARE EPROM(S) FOR CONTENT DIFFERENCES
- TO EMULATE A PROGRAMMED EPROM
- TO STORE PROGRAM IN RAMS FOR ALTER-ATIONS

JE608 PROGRAMMER

2704/2708 EPROM PROGRAMMER

- 3 separate Display Registers: 8 LED's for Hex Key entries, 10 LED's (2°-2°) for Address Register and 8 LED's for Data Memory Register. The Data Memory Register displays the content of the EPROM.
- Development of microprocessor systems by means of a ribbon cable from the programmer panel test socket to the EPROM socket on the microprocessor board.
- Rapid checking verification of programmed data changes.
- User may move data from a master to RAM's or write into RAM's with keyboard entries.
- Allows manual stepping manipulation (up and down) at any address location.
- Stand-alone EPROM Programmer consisting of:
- A 19-key Hexadecimal Keyboard assembly, Programmer Board assembly with 4 power supplies and a LED/Test Socket Panel Board assembly. The Test Socket is zero force insertion type. Power requirements: 115VAC, 60Hz, 6W.
- Compact desk-top enclosure: Color-coordinated designer's case with light tan panels and end pieces in molded mocha brown. Size: 3%"H x 11"W x 8%"D. Weight: 5 lbs.

The JE608 EPROM Programmer is a completely self-contained unit which is independent of computer control and requires no additional systems for its operations. The EPROM can be programmed from the Hexadecimal Keyboard or from a pre-programmed EPROM. The JE608 Programmer can emulate a programmed EPROM by the use of its internal RAM circuits. This will allow the user to test or pretest a program, for a system, prior to programming a chip. Any changes in the program can be entered directly into the memory circuits with the Hexadecimal Keyboard so that rewriting the entire program will not be necessary. The JE608 Programmer contains a Programmer/Board with 25 IC's and including power supplies of: -5V, +5V, +12V and +26V. The Hexadecimal Keyboard and LED/ Test Socket Panel board are separate assemblies within the system.

JE608

JE610 ASCII Encoded Keyboard Kit



The JE610 ASCII Keyboard Kit can be interfaced into most any computer system. The kit comes complete with an industrial grade keyboard switch assembly (62-keys), IC's, sockets, connector, electronic components and a double-sided printed wiring board. The keyboard assembly requires +5V @ 150mA and -12V @ 10mA for operation. Features: 60 keys generate the full 128 characters, upper and lower case ASCII set. Fully buffered. Two user-define keys provided for custom applications. Caps lock for upper-case-only alpha characters. Utilizes a 2376 (40-pin) encoder read-only memory chip. Outputs directly compatible with TTL/DTL or MOS logic arrays. Easy interfacing with a 16-pin dip or 18-pin edge connector.

JE610 ASCII Encoded Keyboard Kit only . . \$79.95

Desk-Top Enclosure for JE610 ASCII Encoded Keyboard Kit

Compact desk-top enclosure: Color-coordinated designer's case with light tan aluminum panels and molded end pieces in mocha brown. Includes mounting hardware. Size: $3\%''H \times 14\%''W \times 8\%''D$.

SPECIAL: JE610/DTE-AK PURCHASED TOGETHER (Value \$129.90) \$124.95

JE600 Hexadecimal Encoder Kit

FULL 8-BIT LATCHED OUTPUT 19-KEY KEYBOARD



The JE600 Encoder Keyboard Kit provides two separate hexadecimal digits produced from sequential key entries to allow direct programming for 8-bit microprocessor or 8-bit memory circuits. Three additional keys are provided for user operations with one having a bistable output available. The outputs are latched and monitored with 9 LED readouts. Also included is a key entry strobe. Features: Full 8-bit latched output for microprocessor use. Three user-define keys with one being bistable operation. Debounce circuit provided for all 19 keys. 9 LED readouts to verify entries. Easy interfacing with standard 16-pin IC connector. Only +5VDC required for operation.

JE600 Hexadecimal Board Kit only \$59.95

Desk-Top Enclosure for JE600 Hexadecimal Keyboard Kit

Compact desk-top enclosure: Color-coordinated designer's case with light tan aluminum panels and molded end pieces in mocha brown. Includes mounting hardware. Size: $3\%''H \times 8\%''W \times 8\%''D$.

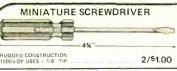
SPECIAL: JE600/DTE-HK PURCHASED TOGETHER (Value \$104.90) \$99.95

AVAILABLE TODAY ONLY THROUGH JAMECO!

7-80



\$10.00 MINIMUM ORDER - U.S. FUNDS ONLY - CALIF. RESIDENTS ADD 6% SALES TAX - POSTAGE: ADD 5% PLUS \$1.00 INSURANCE - 1980 CATALOG AVAILABLE (IF DESIRED SEND 41-CENT STAMP TO:



MAGNETIC RETRIEVER TOOL



CONTINENTAL SPECIALTIES

LOGIC PROBE KIT



SPECIFICATIONS

Input Impedance: 300,000 Ohms.
Thresholds: "Lo" 30%Vcc - "Hi" 70%Vcc
Maximum Speed: 300 nsec., 1.5MHz
Input Protection: ±50VDC continuous 117VAC

Power: 30mA @5V - 40mA @ 15V - 25V max. reverse voltage protected; 36" cable with color

coded clips included.

Operating Temp.: 0-50°C Dimensions: 5.8L x 1.0W x 0.7D in (147 x 25 x 18mm)

Weight: 30 oz. (85 gm) LPK-1,.... \$21.95/Kit

prepret

Proto Clips

14-PIN CLIP	PC-14			\$ 4.50
16-PIN CLIP	PC-16			\$ 4.75
24-PIN CLIP	PC-24			\$10.00
40-PIN CLIP	PC-40		×	\$16.00

Proto Boards



Jumbo 6-Digit Clock Kit

- * Four .630"ht. and two .300"ht.
- Common anode displays
 Uses MM5314 clock chip
 Switches for hours, minutes an
 Hours easily viewable to 30 feet
- Simulated wainut case 115 VAC operation
- 12 or 24 hour operation
- * Includes all components, case and wall transformer * Size: 6% x 3% x 1%

JE747 \$29.95



- **JE701**
- Stripht 300 ht, comm. cathodeclisplay
 Uses MM5314 clock chip
 Switches for hours, minutes
 and hold modes
 Hrs. easily viewable to 20 ft.
 Simulated walnut case
 115 VAC operation
 12 or 24 ht, operation
 linci. all components, case &
 wall transformer
 Size: 6%" x 3-1/8" x 1%"

6-Digit Clock Kit \$19.95

Regulated Power Supply

Uses LM309K. Heat sink Uses LM309K. Heat sink provided. PC board construction. Provides a solid 1 amp @ 5 volts. Can supply up to ±5V, ±9V and ±12V with JE205 Adapter. Includes components hardware and instructions. nents, hardware and instructions. Size: 3½" x 5" x 2"H

此



ADAPTER BOARD - Adapts to JE200 - $\pm 5V$, $\pm 9V$ and $\pm 12V$

DC/DC converter with +5V input. Toriodal hispeed switching XMFR. Short circuit protection. PC board construction. Piggy-back to JE 200 board. Size: 3½" x 2" x 9/16"H

JE205 \$12.95

MICROPROCESSOR COMPONENTS

8080A/8080A SUPPORT DEVICES SINIMAM GOSSSONGOOM M-CDP1 M-2650 e-norry Interrupt Control Bi-Directional Bus Driver Clock Generator/Driver Bus Driver System Controller Bus Driver System Controller -ROM'S -Character Generator(upper case) Character Generator(lower case) Character Generator 2048-8it Read Only Memory 2513(2140) 2513(3021) 9.95 10.95 1.95 System Controller Prog Comm, 1/0 (USART) Prog Interval Timer Prog Periph 1/0 (PPI) Prog DMA Control Prog. Interrupt Control MM5230N - RAM'S 9.95 19.95 19.95 \$1.49

Static
Dynamic
Static
Static 6800/6800 SUPPORT DEVICES-MC6800 BROWSBOU SUPPORT DEVICES
MPU
MPU with Clock and Bam
128X8 Static Ram
Periph Inter, Adapt (MC8820)
Priority Interrupt Controller
1024X8 Bit ROM (MC68A30-8) 2111(8111) 2112 2114 2114L 2114L 2114-3 2114L-3 5101 5280/2107 862 2400 bps Modulator 880A Quad 3-State Bus. Trans. (MC8T26) — MICROPROCESSOR CHIPS MISCELLANEOUS 7489 748290 93421 UPD414 16X4 256X1 256X1 4K Z80(780C) Z80A(780-1) CDP1802 2650 S13.95 4 95 2 95 4 95 Bynamic 16 pin 16K Dynamic 16 pin 250ns 7.95 8-Bit MPU w/clock, RAM, 1/0 lines 4K Static 14 95

(MK4027) UPD416 (MK4116) TMS4044-CPU
16-Bit MPU w/hardware, multiply
& divide
SHIFT REGISTERS 45NL TMS4045 2117 49.95 SHIFT REGIST
Dual 25 8st Dynamic
Dual 50 8st Dynamic
Dual 16 8st Static
Dual 100 8st Static
Dual 100 8st Static
Dual 604 8st Accumula
500/512 8st Dynamic
1024 Dynamic MM5262 2KX1 4/1 00 PROM'S -(2716) TMS2532 1024 Dynamic Hex 32 Bit Static Dual 132 Bil Static 512 Static 1024 Dynamic Dual 256 Bit Static Dual 250 Static Dual 240 Bit Static Guad 80 Bil Static _5V +5V +12V 5203 6301-1(7611) 6330-1(7602) 82523 825115 825123 FAMOS 14.95

74188

5.95

- UART'S A-Y-5-1013 30K BAUD

251B

Function Generator Kit

JE2206B \$19.95

Fife 4X4 Register File (TriState)



Provides 3 basic Provides 3 basic waveforms: sine, triangle and square wave. Freq. range from 1 Hz to 100K Hz. Output ampli-tude from 0 volts to over 6 volts (peak to peak). (peak to peak). Uses a 12V supply or a ±6V split supply. Includes components & instructions.

DIGITAL THERMOMETER KIT



Dual sensors—switching control for in-door/outdoor or dual monitoring Continuous LED. 8" ht. display shapes: 40% of 100 pc. 100 p

JE300\$39.95

DESIGNERS' SERIES Blank Desk-Top Electronic Enclosures



- High strength epoxy molded end pieces in mocha brown finish.
- Sliding rear/bottom panel for service and component accessibility.
- Top/bottom panels.080 thk alum. Alodine type 1200 finish (gold tint color) for best paint adhesion after modification.
- Vented top and bottom panels for cooling efficiency.
- Rigid construction provides unlimited applications.

The "DTE" Blank Desk Ton Electronic Enclosures are designed to blend and complement The "DIE" Blank Desk Top Electronic Enclosures are designed to blend and complement today's modern computer equipment and can be used in both industrial and home. The end pieces are precision molded with an internal slot (all around) to accept both top and bottom panels. The panels are then fastened to ¼" thick tabs inside the end pieces provide maximum rigidity to the enclosure. For ease of equipment servicing, the rear/bottom panel slides back on slotted tracks while the rest of the enclosure remains intact. Different panel widths may be used while maintaining a common profile outline The molded end pieces can also be painted to match any panel color scheme.

174 7 6 477	Enclosure Model No.	Panel Width
11	DTE-8	8.00"
233	DTE-11	10.65"
1 1 1 1 1 1 1 1 1 1 1 1 1 1 1 1 1 1 1 1	DTE-14	14.00"

\$10.00 Min. Order — U.S. Funds Only Calif. Residents Add 6% Sales Tax Postage — Add 5% plus \$1 Insurance (if desired)

Spec Sheets - 25¢ 1980 Catalog Available - Send 41¢ stamp



PHONE ORDERS WELCOME (415) 592-8097

PRICE

\$29.95

\$32.95

\$34.95

MAIL ORDER ELECTRONICS - WORLDWIDE 1355 SHOREWAY ROAD, BELMONT, CA 94002 PRICES SUBJECT TO CHANGE

CIRCLE NO. 33 ON FREE INFORMATION CARD

The Incredible Pennywhistle 103 \$139.95 Kit Only The Pannywhistle 103 is ca Pannywhistle 103 is capable of recording data to and from audio table with call speed requirements for the recorder and it is able to communicate directly with their modern and terminal for telephone. "hamming" and communications, tion, it is free of critical adjustments and is built with non-precision, readily availab. .300 Baud. .300 Baud. Aksynchronous Serial (return to mark level required between each character). 2025 Hz for space. 2225 Hz for mark. Swifch selectable Low (normal) = 1070 space. 270 mark. High = 025 space. 2225 mark. —46 obm accoustically coulped. —15 obm norminal. Adjustable from —6 dbm to –20 dbm. Receive Frequency Tolerance Frequency reference automatically adjusts to allow for operation between 1809 Lt and 2400 Hz. ELA RS-222C or 20 mA current loop (receiver is optiosolated and non polar) . 120 VAC, single phase, 10 Watts All components mount on a single 5 by 9' printed circuit board. All components included Frequency Counter and/or Oscilloscope to allign Digital Data Interlace Power Requirements

TRS-80 16K Conversion Kit

Expand your 4K TRS-80 System to 16K.

Expand your 4K THS-80 System to TBK.

Kit comes complete with:

* 8 each UPD416-1 (16K Dynamic Rams.) 250NS

* Documentation for conversion TRS-16K \$59.95

• 30 AWG wire

• 0.025" square posts

• Built-in cut off
• Includes 50 ft. wire No stripping or just wrap slitting required-

Part No. Blue \$14.95 JW-1-W JW-1-Y 14.95 14.95 White JW-1-R Red 14.95

JUST WRAP Replacement Wire Blue 50 ft. roll . . \$2.98

R-JW-B R-JW-W R-JW-Y 2.98 2.98 Yellow 50 ft. roll R-JW-R Red 50 ft. roll 2.98

JUST WRAP" Unwrap Tool \$3.49



Vacuum Vise


and assemblles. ABS construction. 1½" jaws, 1½" travel, Can be permanently installed.

VV-1.....\$3.49

ADJUSTABLE WRENCH Two Sizes: 6" and 10"
Professional Quality
Chrome Vanadium Steel

6"- AW-6..\$4.95 10"- AW-10..\$6.95

JOYSTICK VIDEO CONTROLLER



IDEAL FOR ALL VIDEO GAMES OR REMOTE CONTROL PROJECTS

SMALL CASE SIZE: 1-1/2"H x 2-3/8"W x 4-5/16"L

2 MINIATURE POTENTIOMETERS - 40K OHM EACH SPST PUSH BUTTON CONTROL

5-WIRE CONNECTION CABLE - 5 FEET LONG RUGGED PLASTIC CASE

JVC-40\$4.95each

Electronics (

REGULAR CLASSIFIED: COMMERCIAL RATE: For firms or individuals offering commercial products or services, \$2.75 per word. Minimum order \$41.25.EX-PAND-AD® CLASSIFIED RATE: \$4.10 per word. Minimum order \$61.50. Frequency discount: 5% for 6 months; 10% for 12 months paid in advance. PERSONAL RATE: For individuals with a personal item to buy or sell, \$1.60 per word. No minimum! DISPLAY CLASSIFIED: 1" by 1 column (2-1/4" wide), \$330, 2" by 1 column, \$660.00. 3" by 1 column, \$990.00. Advertiser to supply film positives. For frequency rates, please inquire. GENERAL INFORMATION: Ad copy must be typewritten or clearly printed. Payment must accompany copy except when ads are to be billed on credit cards — American Express, Diners Club, Master Charge, VISA (supply expiration date) — or when ads are placed by accredited advertising agencies. First word in all ads set in caps. All copy subject to publisher's approval. All advertisers using Post Office Boxes in their addresses MUST supply publisher with permanent address and telephone number before ad can be run. Advertisements will not be published which advertise or promote the use of devices for the surreptitious interception of communications. Ads are not acknowledged. They will appear in first issue to go to press after closing date. Closing Date: 1st of the 2nd month preceding cover date (for example, March issue closes January 1st). Send order and remittance to Classified Advertising, POPULAR ELECTRONICS, One Park Avenue, New York, N.Y. 10016. For inquiries, contact Linda Lemberg at (212) 725-7686

FOR SALE

FREE! Bargain Catalog - I.C.'s, LED's, readouts, fiber optics, calculators parts & kits, semiconductors, parts. Poly Paks, Box 942PE, Lynnfield, Mass. 01940.

GOVERNMENT and industrial surplus receivers, transmitters. snooperscopes, electronic parts, Picture Catalog 25 cents. Meshna, Nahant, Mass. 01908.

LOWEST Prices Electronic Parts. Confidential Catalog Free. KNAPP, 4750 96th St N., St. Petersburg, FL 33708.

ELECTRONIC PARTS, semiconductors, kits, FREE FLYER, Large catalog \$1.00 deposit. BIGELOW ELECTRONICS. Bluffton, Ohio 45817

T.V. Tubes - 49 cents each. Send for free catalog. Cornell, 4213 University, San Diego, Calif. 92105

AMATEUR SCIENTISTS, Electronics Experimenters, Science Fair Students ... Construction plans - Complete, including drawings, schematics, parts list with prices and sources . . . Robot Man — Psychedelic shows — Lasers — Emotion/Lie Detector — Touch Tone Dial — Quadraphonic Adapter - Transistorized Ignition - Burglar Alarm - Sound Meter . . . over 60 items. Send \$1.00 (no stamps) for complete catalog. Technical Writers Group, Box 5994, University Station, Raleigh, N.C. 27650.

SOUND SYNTHESIZER KITS - Surf \$16.95, Wind \$16.95, Wind Chimes \$22.95, Musical Accessories, many more Catalog free. PAIA Electronics, Box J14359, Oklahoma City, OK 73114

TELETYPE EQUIPMENT: Copy Military, Press, Weather. Amateur, Commercial Transmissions. Catalog \$1.00. WEATHER MAP RECORDERS: Copy Satellite Photographs, National-Local Weather Maps. Learn How! \$1.00. Atlantic Sales, 3730 Nautilus Ave., Brooklyn, NY 11224. Phone: (212) 372-0349.

BUILD AND SAVE TELEPHONES, TELEVISION, DETECTIVE, BROADCAST Electronics. We sell construction plans with an Engineering Service. Speakerphones, Answering Machines, Carphones, Phonevision, Dialers, Color TV Converters, VTR, Games. \$25 TV Camera, Electron Microscope, Special Effects Generator, Time Base Corrector, Chroma Key. Engineering Courses in Telephone, Integrated Circuits. Detective Electronics. PLUS MUCH MORE. NEW Super Hobby Catalog PLUS year's subscription to Electronic News Letter, \$1.00. Don Britton Enterprises, 6200 Wilshire Blvd., Los Angeles, Calif. 90048.

NAME BRAND Test Equipment. Guaranteed discounts up to 50%. Free catalog. Salen Electronics, Box 82, Skokie, II 60077

UNSCRAMBLERS FOR any scanner. Several models available. Free literature. Capri Electronics, 8753T Windom, St. Louis, MO 63114

Telephone Listening Device

Each

\$18.95


Record telephone conversations in your office or home. Connects between any cassette or tape recorder and your telephone or telephone. LINE. Starts automatically when phone is answered Records both sides of phone conversation. THE STATE OF THE S

Stops recorder when phone is hung up This device is not an answering service

Super Powerful

Wireless Mic

10 times more powerful than other mics. Transmits up to ¼ mile to any FM radio Easy to assemble kit. 15V battery (not incl.)



UNSCRAMBLERS, seven models available to decode police. ambulance, and fire coded transmissions. Other scanner devices. Tone encoders/decoders. Telephone accessories, etc. Free Catalog. KRYSTAL KITS, Box 445, Bentonville, AR 72712. (501) 273-5340.

POLICE/FIRE SCANNERS, crystals, antennas, CBs, Radar Detectors, HPR, Box 19224, Denver, CO 80219.

CB RADIOS, VHF-UHF Scanners, Crystal, Antennas, Radar Detectors. Wholesale. Southland, Box 3591, Baytown, TX 77520

PRINTED CIRCUIT supplies, chemicals, tools, artwork, plating solutions. Major credit cards. Catalog \$2.00, refundable. CIRCOLEX. Box 198, Marcy, NY 13403.

RECONDITIONED TEST EQUIPMENT \$1,00 for catalog. WALTER'S TEST EQUIPMENT, 2697 Nickel, San Pablo, CA 94806, (415) 758-1050.

NEGATIVE ION GENERATORS AND ACCESSORIES. (Kits). Fascinating details - \$1.00. Golden Enterprises, Box 1282-PE, Glendale, Arizona 85311

SATELLITE TELEVISION — Build or buy your own earth station. Article gives much hard to find, necessary information. Send \$3.00. Satellite Television, R.D 3, Box 140, Oxford, NY 13830

NEW CATALOG of low cost electronic parts. Send for FREE copy. ALL ELECTRONICS CORP., Dept. F, 905 S. Vermont Ave., Los Angeles, CA 90006

RF POWER TRANSISTORS plus TV, audio, radio, VTR transistors, and more. IC's, diodes. B & D Enterprizes, P.O. Box 32, Mt. Jewett, PA 16740. (800) 458-6053

FREE CA3140 OpAmp with every order. All top quality merchandise. Send for bargain catalog. KEY ELECTRONICS, Box 3506P. Schenectady, NY 12303.

ELECTRONIC CATALOG. Over 300 pages. Parts & components. Everything needed by the hobbyist or technician. \$2.00 (U.S. funds) Postage & handling, refundable with first \$15.00 order. T & M Electronics, 472 East Main St., Patchogue, NY 11772. (516) 289-2520.

POLICE SCANNERS - WHOLESALE PRICES. Over 25 models. Bearcat 300—\$379.95. Regency M 100—\$209.95. Bearcat 220 &250—\$269.95. Same day shipping. VISA/MC (415)573-1624. Free catalog. Write: Scanners Unlimited, 1199 A Laurel Street, San Carlos, CA 94070.

SAVE 50%. Build your own speaker system. Write: McGee Radio Electronics, 1901 McGee Street, Kansas City, Missouri

HOW TO BUILD CROSSOVERS. Send S.A.S.E. for catalog of crossover information publications. Mesalab, Dept. PE, 3942 Mesa Avenue, Sarasota, FL 33583.

OSI CHALLENGER 1P — Superboard II. 90 page step-bystep programming manual, \$5.95 + \$1.00 P&H. TIS, Box 921-PE, Los Alamos, NM 87544.

PRINTED CIRCUIT BOARDS, your artwork. Quick delivery. Reasonable. Atlas Circuits, Box 974, Waynesville, NC 28786 (704) 456-3739.

PCB AS LOW AS 15¢ sq-in., Free Drilling, Also PTH. International Enterprise, 12507 Brent, Cerritos, CA 90701.

UNSCRAMBLERS \$19.95 and up. Free information. Dealers inquiries invited. Oak Valley Enterprises, Route 1, Grand Marsh, WI 53936

HORNS-WOOFERS-MIDS-TWEETERS at tremendous OEM savings. Altec, Electro-Voice, Philips, Peerless Polydax and many others. Dozens of hard to find items used in major manufacturers most expensive systems. Huge selection of crossover network components, automobile systems, and musical instrument loudspeakers. Send \$2.00 for catalog, refundable with purchase. SRC Audio, Dept. PE7, 3238 Towerwood Dr., Dallas, TX 75234.

OLD RADIO, TV, Phono Schematics, send \$1.00, refundable, stating needs to: Oldies, 6116 Mary Ellen Ave., Van Nuys, CA 91401

SATELLITE TV RECEPTION 36-page "How-To" Book. Complete reprint of Bob Cooper's 7-article series from Radio-Electronics Magazine, \$6.00 postpaid U.S. and Canada, All others add \$3.00 postage. N.Y.S. residents add 48¢ sales tax. SAT-ELLITE TV RECEPTION, Box A, Radio Electronics, 45 East 17th Street, New York, NY 10003.

ELECTRONIC SURPLUS, You can have a list of over 50 Electronic Surplus Dealers. You can buy from or sell to. These are some of the dealers your local Electronic Store is probably buying from now, and marking it up to you. Send \$2.00 to ELECTRONIC SURPLUS DEALERS, P.O. Box 2483, Orange, CA 92669

HAMS, CBERS, SWLS, ELECTRONICS BUFFS! Parts, kits and plans now available for Popular Electronics projects. MORSE-A-WORD: Circuit boards \$24.00; Essential parts kit \$99.95; Complete four character kit \$149.95; Eight character kit \$169.95; Wired \$249.95, RTTY READER; Boards \$24.00; Complete kit \$189.95; Wired \$269.95. S&H \$5.00 kits; \$1.50 boards. Use VISA/Mastercard. (414) 241-8144. Write for catalog. MICROCRAFT, POB 513PE, Thiensville, WI 53092.

SATELLITE TV FOR THE HOME

Our receiver lets you get over 75 channels of television directly from earth-orbiting cable TV satellites!: HBO, Showtime, super stations, sports and movies from around the world.



Sick of Network TV? **Buy Complete or**

Build our kit and save!

Our 24-channel receiver provides "studio quality"
TV reception. Easy to install! Ultra low power consumption! Brilliant color! Works anywhere! FCC licensing no longer required. Order today!
Complete details covered in our Home Earth Station manual. Send \$7.95 today (retundable against any purchase) arcell: purchase), or call:

> 24-hour C.O.D. Hotline (305) 869-4283 SPACECÓAST RESEARCH

Dept. H, P.O. Box 442, Altamonte Springs, FL 32701

TREMENDOUS BUYS In New And Gov't Surplus Equipment

Dial Telephone "SUPER BUY"

 Save us the labor costs of cleaning and polishing and save \$555 on standard dial telephones. Work on any commercial system Complete. (no ports missing) in good working order Your choice of desk or woll models. These are take-outs from commercial service (not toys.) Instructions furnished.



\$7.95 PREPAID IN U.S.A. Does not include HAWAII ALASKA, P.R.

FREE CATALOG Shows BIG SAVINGS On PONICS - ELECTRICAL - ALARM STSTEMS
CULARS - GEAR MOTORS - WINCHES ATORS - COMPRESSORS - HTDRAULICS R PLANTS - CHEMICAL SPRAYING - TAR

Surplus Center Box 82209-PE Lincoln, Ne. 68501

NEW ELECTRONIC PARTS. Continuously stocked. Stamp brings catalog. Daytapro Electronics, 3029 N. Wilshire Ln. Ar-

SATELLITE TELEVISION_SATELLITE WEATHEREAV WIII your receiving antenna clear local obstructions? Get ANTEN-NA AIMING DATA for geostationary satellites, custom computed for your latitude and longitude. Included is chart of U.S. and International satellites around the globe and instructions on how to find them in the sky. Send \$5.00 to: COMPUSAT. 643 South Route 83, Elmhurst, IL 60126.



I.C. PULLER TOOL

Save time! 8 to 40 pin 🦲 plug-in chips removed easily. Slimline, rugged and nickel plated for long life. Send \$6.95 plus 50¢ postage to:

Steve Robinet, Box 144 Hospers, Iowa 51238

AUDAX and SEAS raw drivers and speaker kits. Wholesale Retail. Dynaco replacement woofers and tweeters. For comprehensive catalogue of specifications, technical information, and accessories for the speaker builder, send \$2, refundable upon purchase to: The Speaker Works, Box 303, Dept. P.E., Canaan, NH 03714

RECORDS - TAPES! Discounts to 73% All labels; no purchase obligations; newsletter; discount dividend certificates. 100% guarantees. Free details. Discount Music Club, 650 Main St., Dept. 5-0780, New Rochelle, NY 10801.

SOLAR BREAK-THRU!


x 6" solar panel powers anything operating on 3V, 6V or 9V up to 50ma. Includes reflectors and patch cord. \$24.95—use VISA/MC (800) 638-2000

In Md'(301) 933-4801 Solar World, Suite 603 10750 Columbia Pike Silver Spring, MD 20901



SHORT WAVE LISTENERS! Check out our new all hand KRS "active" receiving antenna! Covers 200 KHZ-50 MHZ and is under 4 ft. in length. Works anywhere! Great for mobile homes or in town condos. Introductory price \$115.00. Free catalog. Radio West, 3417 Purer Road, Escondido, CA 92025. (714)

RESISTORS 1/4W, 1/2W5%CF. 2.2-ohm through 4.7 meg. stocked. .03¢ ea. plus \$1.00 shipping. JR INDUSTRIES, 5834-A Swancreek, Toledo, OH 43614.



Audiokit 62, 6 in/2 out pro mic mixer perfect for live recording. Can be assembled in just hours. Features treble, bass, pan, cue, echo, gain control on all inputs. Kit. . \$265. Assembled . . \$395. Send check or money order to: Audiomarketing, 652 Glenbrook Rd., Stamford, CT 06906 or call us Toll Free at 800-243-2598.

CABLE TV DESCRAMBLERS AND CONVERTERS. Build or buy. Plans and parts. For information send \$2.00. C&D Company, P.O. Box 26, Hudsonville, MI 49426.

ION GENERATOR. Output 10X others. \$79.95, \$64.95 (kit). Professional Ionizers, 204-PE N. Hydraulic, Wichita, KS

COMPUTER EQUIPMENT

Now decode exotic radio signals Field Days a real computer that roads all stids of coded radio transmissions. Not only Marse code, but radio eletype, press wile reports an ASCII computer tall figures code speeds. Builtin 24 hour clock Wired, insted, full-year warranty 15-day trail. East book up to any receiver. \$46, 195 UPS this Charge, check or C 0 D. No risk! & 1202 E. 23rd St Kantronics, Inc. Amateur radio manufacturers Lawrence, KS 66044 (913) 842-7745

FLOPPY DISKS and COMPUTER PERIPHERALS at DIS-COUNT PRICES. AB COMPUTERS, 115-E East Stump Road, Montgomeryville, PA 18936. (215) 699-5826.

APPLE HOBBYISTS, dealers send \$2.00 for Volume One Dandelion Report. Contains programming, applications instructions, software. Dandelion Micro Products, P.O. Box 615, Mt. Vernon, IL 62864.

PASCAL WANTED? Need 6800 CPU, 6850 serial I/O port. 32K memory, video term and KC cassette on port! Information: Stein, Box 313, Raritan, NJ 08869.

ATTENTION HOME COMPUTER OWNERS: Take some of the drudgery out of the kitchen with KITCHEN AIDE. Helps plan daily menus, makes shopping lists, and more. Programmed in BASIC. Send \$35.95 to: COMPU-HOME PROD-UCTS, Box 405, North Versailles, PA 15137

COMPUTER COVERS-TRS-80, Apple, Pet, Printers, Disks, eta. Far sample/prices write: COMPUCOVER, Box 324-PE, Mary Esther, FL 32569. (904) 243-5793

METRIC CONVERSION PROGRAM. Converts Metric to English and English to Metric. Can be used on Pet computers with 8K memory. Send \$9.95 to: D.E. Britton, St. Rt. Box 38, Pritchett, CO 81064

HARD COPY PRINTER-For Your Computer. Completely refurbished, Model 33, Friction Feed Receive only. Table Model, 110 Baud, 8 level ASCII, 20 MA Loop, \$279.95. Complete line of options available. Check or M.O. \$50 Deposit on COD orders. N.J. Residents add 5% Sales Tax. Red Arrow Electronics Corp., 1217 Summit Ave., Union City, NJ 07087. (201) 863-

TRS-80 USERS™: We have hardware and software. Write for current list. HARTMANN-LANG, Box 693, Chatham, NJ

AMATEUR RADIO

AMATEUR RADIO EQUIPMENT. All major brands plus accessories. New/Used. Call/write for quotes: AMATEUR RA-DIO SUPPLY OF NASHVILLE, 615 South Gallatin Rd., Dept. PE, Madison, TN 37115. (615) 868-4956.

THE FAVESDROPPER® ANTENNA Your ear to the world's international shortwave broadcast bands (13 through 60 meters). Fully assembled. \$64.00 plus \$2.50 U.P.S. Literature 50¢. VISA/Mastercharge. ANTENNA SUPERMARKET, Dept. PE7, Box 563, Palatine, IL 60067. (312) 359-7092.

C.B. EQUIPMENT

HI-FREQUENCY XTALS. All radios — regular and special, .99¢ each. Walkie-Talkie xtals \$1.00/pair. Dealer inquiries invited. BUENA PARK STEREO, 8204-P Commonwealth, Buena Park, CA 90621. (714) 522-0202.

PREPARE FOR NEW CB CHANNELS! Frequency Expanders, books, boosters, plans. Catalog \$1. CB CITY, Box 31500PE, Phoenix, AZ 85046.

PLANS AND KITS

FREE KIT Catalog contains Test and Experimenter's Equipment, Dage Scientific Instruments, Box 1054P, Livermore, CA 94550



FOR THE DO-IT-YOURSELFER NOW! a high quality CD ELECTRONIC

IGNITION SYSTEM in kit form Contains all components and solder to

build complete Solid-State Electronic CD Ignition System for your car. Assembly requires less than 3 hours

- Increases MPG 15%
- Plugs and Points last 50,000 miles
- . Eliminates 4 or 5 tune-ups Increases horsepower 15% • Instant starting, any weather
 - Dual system switch Fits only 12 volt neg. ground Only \$26.95 postpaid

P.O. Box 1727 Grand Junction Colorado 81501

PRINTED CIRCUIT Boards from sketch or artwork. Kit projects. Free details. DANOCINTHS Inc., Dept. PE, Box 261, Westland, Mt 48185.

SPEAKERPLANS - Build ANY size speakers without special tools, experience. FOOLPROOF, illustrated instructions, parts sources. 80% SAVINGS! Rush \$4. SPEAKERPLANS, 334 Pursel, Phillipsburg, NJ 08865.

NEW-UNSCRAMBLER PLANS. State of art integrated circuit design. Fits all scanners. Complete plans, \$3.95. Innovative Marketing, Box 7577, Huntington, WV 25777.

TOP QUALITY SPEAKERS AND KITS. Send \$1.00. Speaker Warehouse, 809 North Route 441, Hollywood, FL 33021.

FIBER OPTIC EXPERIMENTER'S KIT. Includes fiber, cable, tools and instructions. Send \$6.00 to: FIBERTRONICS, Box 322, Primos, PA 19018.

NEGATIVE ion generator; build with easy-to-get parts for less than kit prices! Complete plans \$5.00. LUNATRIX, Box 891, Yucaipa, CA 92399

STUDIO II Conversion to Microcomputer! Plans \$5.00 Kits available. ARESCO, Box 1142, Columbia, MD 21045. (301) 730-5186

LASERS HANDBOOK with burning, cutting, Ruby Reds, CO's complete plans, books, and parts. Send \$4.00 to: Famco, Dept. PE, Box 1902. Rochester, NH 03867.

KIT CATALOG. Send 50¢ to GI KITS, Dept. PE, Box 2329, Garland, TX 75041. Electonic kits, solar art, P.C. paste-up pads, electronic word puzzles, electronic study courses. Discount coupons.

STOP THE AGONY. Get yourself a set of custom high quality speakers. For ultra unique speaker design book send \$3.50 to: Wood "N" Things Workshop, P.O. Box 1043, Binghamton, NY

PRINTED CIRCUIT BOARDS, send your sketches or artwork, kit projects. Quick Service. Free Estimates. ELECTRONIC DESIGN CONCEPTS, 2780 Skyline Circle, Memphis, TN

TESLA COIL RESONANT TRANSFORMERS. 50,000 -5,000,000 Volts, 520W - 3000 Kilowatts, Arcs - 100". Illustrated Construction Manual includes: 5 Powerful Coil Plans (Tube. Sparkgap), Electrical Theory, Designing Procedures, 25 High-Voltage, High-Frequency Experiments, History, Part Suppliers Manual \$15.00. Information Photo \$2.00. ASTRO-ENGI-NEERING, 2706 Harbor Bl., Costa Mesa, CA 92626.

CATALOG OF ELECTRONIC DESIGNS. Preamps, speakers, crossovers, transmitters, linears and more. Catalog and Construction Guide, \$1.00. Peter Schmitt Enterprises, Dept. EP, P.O. Box 07071, Milwaukee, WI 53207.

BURGLARS BEWARE—Make your own Auto Protection System. Booklet of 5 easy circuits, \$3.00. Omni Enterprises, Box 2572(E), Muscle Shoals, AL 35660.

NEGATIVE ION GENERATOR — Easy to build. Plans and source of parts. \$5.00. EMCO, P.O. Box 02223-PE, Portland, OR 97202

ALARMS

Burglar · Fire Protection



Burdex Security Co. Box 82802-PE Lincoln, No. 68501

POLICE DIALER \$29.95. Free burglar alarm equipment catalog. Sasco, 5619P St. John, Kansas City, MO 64123. (816) 483-4612

BURGLAR, FIRE, CAR! Finest equipment! Save! Free Catalog, Refundable! AAS, 186A Oxmoor Road, B'ham, AL 35209.

HIGH FIDELITY

DIAMOND NEEDLES and Stereo Cartridges at Discount prices for Shure, Pickering, Stanton, Empire, Grado, Audio Technica, Osawa, Satin and ADC. Send for free catalog. LYLE CARTRIDGES, Dept. P, Box 69, Kensington Station, Brooklyn, New York 11218. Toll Free 800-221-0906 9AM -8PM except Sunday.

AUDIO, VIDEO, ELECTRONIC PRODUCTS: Best Pricing, Delivery! Personalized Service! SONY, DBX, Hewlett-Packard, BSR X-10, Multi-Track Equipment, WYCO SALES, P.O. Box 887, Cary, NC 27511. 1-800-334-2483 (N.C 919-467-8113).

TUBES

RADIO & T.V. Tubes — 49 cents each. Send for free Catalog. Cornell, 4213 University, San Diego, Calif. 92105.

TUBES: "Oldies", Latest. Supplies, components, schematics. Catalog Free (stamp appreciated). Steinmetz, 7519-PE Ma-plewood, Hammond, Ind. 46324.

TUBES-RECEIVING, Industrial and Semiconductors Factory Boxed. Free price sheet including TV, Radio and audio parts list. Transleteronic, Inc., 1365 39th St., Brooklyn, New York 11218. Telephone: (212) 633-2800. Toll free: 800-221-5802.

PERSONALS

ý

MAKE FRIENDS WORLDWIDE through international correspondence, illustrated brochure free. Hermes-Verlag, Box 110660/Z, D-1000 Berlin 11, W. Germany.

MAILORDER SUCCESS! Interested? Free exposé. TWP-V, Box 6226, Toledo, Ohio 43614.

HOBBIES



3 OLD LIBERTY HEAD NICKELS Only \$1,00, Issued before 1913. Limit 1 set. (Adults Only). Plus price lists. Littleton Coins, HL-17, Littleton, NH 03561.

WANTED

GOLD, Silver, Platinum, Mercury, Tantalum wanted, Highest prices paid by refinery. Ores assayed. Free circular. Mercury Terminal, Norwood, MA 02062.

GOVERNMENT SURPLUS

MANUALS for Govt Surplus radios, test sets, scopes. List \$1.00 (cash). Books, 7218 Roanne Drive, Washington, D.C. 20021

SURPLUS JEEPS-\$19.30!!--CARS--\$13.50!!--650,000 ITEMS!-GOVERNMENT SURPLUS!!-Most COMPRE-HENSIVE DIRECTORY AVAILABLE tells how, where to buy!! YOUR AREA-\$2.-MONEYBACK GUARANTEE! "Government Information Services", Department GE-31, Box 99249. San Francisco, California 94109.


INSTRUCTION

UNIVERSITY DEGREES BY MAIL! Bachelors, Masters, Ph.D's. Free revealing details. Counseling, Box 317-PE07, Tustin, California 92680.

LEARN WHILE ASLEEP! HYPNOTIZE! Astonishing details, strange catalog free! Autosuggestion, Box 24-ZD, Olympia, Washington 98507

RADIO BROADCASTING: Become DJ, engineer. Start your own station - investment/experience unnecessary! Receive equipment, records. Free details. Broadcasting, Box 130-A7, Paradise, CA 95969.

LEARN ELECTRONIC ORGAN SERVICING at home. Completely revised course covers latest models including digital, LSI's, synthesizers, etc. NILES BRYANT SCHOOL, PO Box 20153, Sacramento, CA 95820.



MEDICAL ELECTRONICS TECHNOLOGY, home study. Troubleshoot medical instruments. University Reme 5, Box 9622, Fresno, CA 93793.

COLLEGE DEGREES BY MAIL! No classes. Fast. Economical, Accredited. FREE Revealing details. Success, Box 13151-R7, Columbus, Ohio 43213.

HAMS: ADVANCED CLASS TEST GUIDE! Accurate! Send \$11.50 to Dick Bash - KL7IHP, Box 4325, San Leandro, CA

AVIONICS Aircraft Electronics. Accredited School. Excellent Employment Opportunities. Aero Technicians, P.O. Box 7PE. Rexburg, ID 83440.

INTENSIVE 5 week course for Broadcast Engineers. FCC First Class license. Student rooms at the school. Badio Engineering Inc., 61 N. Pineapple Ave., Sarasota, FL 33577 (813) 955-6922

FOR INVENTORS

PATENT AND DEVELOP Your invention. Registered Patent Agent and Licensed Professional Engineer, Send for FREE PATENT INFORMATION every inventor should have. Richard L. Miller, P.E., 3612 Woolworth Building, New York, NY 10007, (212) 267-5252

PATENT SEARCHES, LOW FEE, Since 1940. Whitehurst, Box 8022, JFK Post Office, Boston, MA 02114

INVENTIONS WANTED

FREE CONSULTATION

Distinues registration. Potential cost or markles from manufactures seeking ne ideas. For free information or how to organize your ideas. Earl or write.

AMERICAN INVENTORS CORP.

59 Interstate Dr. Dept PE West Springfield, MA 01089 (413) 737-5376 A Fee Based Service Company

NEW! "Patenting Your Invention Yourself!" \$29.95 Registered Patent Attorney, 7400 ZD Benjamin Franklin Sta. Washington, DC 20044

INVENTORS Patent your invention. Free initial consultation. We are registered by the U.S. Government. VICTOR J. EV-ANS & CO., 4637 Eastern Ave. N.E., Washington, DC 20018. Since 1898

CUSTOM PROTOTYPING from your ideas. Confidential. SU-PER WIDGETS & Gizmos. (817) 387-2189.

BUSINESS OPPORTUNITIES

I MADE \$40,000.00 Year by Mailorder! Helped others make money! Details 25¢. Torrey, Box 318-NN, Ypsilanti, Michigan

FREE CATALOGS. Repair air conditioning, refrigeration. Tools, supplies, full instructions. Doolin, 2016 Canton, Dallas, Texas 75201.

NEW LUXURY CAR WITHOUT COST! Free Report. Codex-ZZ, Box 6073, Toledo, Ohio 43614. (419) 865-5657.

MECHANICALLY INCLINED individuals desiring ownership of Small Electronics Manufacturing Business vestment, Write: BUSINESSES, 92-K2 Brighton 11th, Brooklvn. New York 11235.

MILLIONS in Mail!!! Free Secrets. Transworld-17, Box 6226, Toledo OH 43614

MECHANICALLY INCLINED INDIVIDUALS

Assemble electronic devices in your home Knowledge, or experience not necessary. Get started in spare time. Above average profits. \$300 \$600/Wk possible. Sales handled by others. No investment - Write for free details

ELECTRONIC DEVELOPMENT LAB Box 1560PE, Pinellas Park, FL 33565

ERASE DEBTS with little-known law -- create wealth!! Details FREE - Blueprints, No. EE7, Box 100, LaGrangeville, NY 12540

BIG MONEY! Interested? Free disclosure. Febre-V. Box 6073, Toledo, Ohio 43614. (419) 865-5657.

FREE Inflation-Beater Book "2042 Unique, Proven Enterprises." Fabulous "Little Knowns." Work home! Haylings-M, Carlsbad, CA 92008.

DIGITAL WATCH REPAIR - Learn to repair digital watches provide service to jewelry and department stores - part time or full time. We supply training - equipment - replacement parts. Zantech. Inc., 13 Greentree Rd., Trenton, NJ 08619. (609) 586-5088.

\$625/WEEKLY! Home mailing program. Free postage — supplies! - \$20 bonus! Write immediately. Treasure-7Y, Morrison, CO 80465.

MAKE DURABLE BUILDING PLASTIC EASILY. Waterproof, Fireproof, Economical. Bays Laboratory, 2086-2075 Drive, Cedaredge, CO 81413.

WHOLESALE DISTRIBUTORS WANTED! Achieve financial independence. Free information. Ace Merchandise Co. (PE), 20 Knight Lane, Epsom, NH 03234.

START BIG BUSINESS AT HOME. No experience needed: Earn \$25.00 per hour in spare time. Write: Victor, Room MC-376-JH, 1512 Jarvis, Chicago, IL 60626.

MAKE YOUR HOBBY YOUR CAREER! High demand electronic job market! Get unique guide booklet citing, rewarding jobs. Send \$3.95 to: Files, Box 459E, Massapegua, NY 11758.

REAL ESTATE

BIG FREE CATALOG! Over 2 700 top values coast to coast!! UNITED FARM AGENCY, 612-EP West 47th, Kansas

RUBBER STAMPS

RUBBER STAMPS, BUSINESS CARDS. Many new products. Catalog. Jackson's, E-100, Brownsville Rd., Mt. Vernon, III 62864

EMPLOYMENT OPPORTUNITIES

ELECTRONICS AVIONICS EMPLOYMENT OPPORTUNI-TIES. Report on jobs now open. Details FREE. Aviation Employment Information Service, Box 240E, Northport, New York 11768

INSTANT CASH COMMISSIONS Full or part time. Free sales kit features America's largest line low-priced Business, Printing, Advertising Specialties, Signs, Calendars and other necessities used daily by business people. Profitable repeat order. No experience. No investment. No collections or deliveries. Write today, National Press, Dept. 069, North Chicago, IL 60064.

HOW TO BECOME A COMPUTER PROGRAMMER . . . free details: Dept. CP3, Box 5734-PE7, Pittsburgh, PA 15208.

ELECTRONIC ENGINEERING and TECHNICIAN EMPLOY-MENT information for anywhere in the U.S. FREE details. Write: NATIONAL ELECTRONIC EMPLOYMENT SER-VICES, Box 14766, Austin, TX 78761.

REPAIRS & SERVICES

PRODUCTS ASSEMBLED with American Labor and Know-How. Seek contracts from electronic firms and manufacturers to assemble your product. For details write: Production Development, Inc., 1320 Water St., Brownsville, PA 15417.

TV TUNERS REBUILT, VHF or UHF only \$11.90. Send for free mailing kit. JW Electronics, Box 51A, Bloomington, IN

DO-IT-YOURSELF

AUDIO ANALOG/SYNTHESIS. Plans, parts, kits, etc. for the most exciting sound projects ever. Get on our mailing list, send 25¢ to: CFR Associates Inc., Newton, N.H. 03858

PRINTED CIRCUITS. Photo-sensitive boards and masters made without darkroom and chemicals. Easy, inexpensive. Materials readily available, Details \$3.00, Boreal Electronics, S.R. 140A, Menominee, MI 49858.

SATELLITE TV ... Build your own satellite receiving station. For information write ... Robert Coleman, Rt. 3, Box 58-A, Travelers Rest, SC 29690.

BOOKS AND MAGAZINES

ELECTRONIC MUSIC and home recording in Polyphony magazine. Advanced applications, interviews, projects, computer music. Sample \$1.50. Subscription (6 issues). \$8.00 US/\$10.00 foreign. POLYPHONY, Box P20305, Okla. City, OK 73156

"CRIME BY COMPUTER", \$6.95 Postpaid. 300 pages. Comp-U-Tronix, Box 3401, Kent, WA 98031.

SATELLITE TELEVISION BUYERS GUIDE. Exclusive comparisons plus how to install your own saving big \$. Worldwide movies, news, sports, religion, entertainment on your set. Well over 35 channels. Where to find all parts, kits, plans and distributors. Signal strength maps. Become a dealer. Book quaranteed, US funds please, \$12.95 postpaid or \$14.95 First Class (Airmail). Reed Publications, Box 219-X, Maitland, FL

HOW TO DO IMPORTANT MATHEMATICS with your SCI-ENTIFIC CALCULATOR? Differentiating . . . Integrating . . . Solving differential equations — Algorithms . . . Limits . Trigonometry . . . ? "I'll show you how in just 10 days or money back!! Order my GIANT NEW GUIDEBOOK today — 271 pages . . . quick . . . easy . . . guaranteed . . . fun." Send \$14.95 to: Professor McCarty, Box 974-E1, Laguna Beach, CA 92652

BUY, SELL, TRADE new and used amateur radio and computer equipment. Monthly publication. Lifetime subscription \$5.00. Send to: Nuts & Volts, Box 1111-P, Placentia, CA 92670

LEARN VMOS CIRCUIT DESIGN THROUGH EXPERI-MENTS in Audio, RF, Power Supply, Microcomputer and other applications. Book 21686 in the Blacksburg Series \$8.95 plus \$1.00 shipping. GROUP TECHNOLOGY, Box 87D1, Check, VA 24072. (703) 651-3153.

PROGRAM/INTERFACE THE 6502 (Book 21651, \$13.95), Design 6502 Software (Book 21656, \$10.50) using step by step experiments in Blacksburg Continuing Education Series. Shipping \$1.50. GROUP TECHNOLOGY, Box 87D2, Check, VA 24072. (703) 651-3153. VISA/MasterCharge

TESLA CLUB — 37 years of research. Monthly experimental illustrations. See 40" or 100" Arcs, Kirlian Aura Phenomenon (Ghost Images) of TESLA, OUDIN. \$2 Membership. Start Now. 1729 N. 68 St., Milwaukee, WI 53213.

Package Offer **ELECTRONIC TECHNICAL DATA** □ Data Books □ Applications □Price Lists Cross References LOOK AT WHAT YOU'LL GET! 1. Motorola Master Catalog 2. Motorola 1980 Price List 48 3. Motorola Voltage Regulator Handbook 202 Motorola MOS Cross-Reference Guide 4

8. Fujitsu-2716 Data Sheet

9. Silicon General-LM317 Data Sheet

12. Silicon General-Product Catalog 218

10. Silicon General-LM323 Data Sheet

11. Silicon General-1980 Price List.

CVALA	FLUKE 8022A \$139
SYM-1 NEW LOW PRICE	8020A \$179
\$239.00 KTM-2 CRT/TV Kybd Term \$349	8024A
A DI ECCEV	AD DECEMENT



HYPNOTISM

\$26.00

Drawer H400, Ruidoso, New Mexico 88345.

MOTION PICTURE/VIDEO FILMS

FREE Hypnotism. Self-Hypnosis. Sleep Learning Catalog!

BRAND NEW! Marlon Brando "Godfather I" (Para.) full color 400' mag/snd. "Battlestar Gallactica" (Univ.). "Dracula, a

Love Story", S-8 col/snd 400' reels \$54.95 ea* (\$62. reg

price). Columbia Features: "Anderson Tapes" Sean Connery;

"Buck & the Preacher" S. Poitler, only \$49,95 ea PPD, save \$10. a film. Pre-owned prints OK for plenty of entertainment,

as is, S-8 400' color (Col.) "Queen Boxer" female Bruce Lee karate: (Univ.) A. Hitchcock's "Frenzy" incl shower scene:

(20th Cent.) "Poseidon Adventure"; \$24.95 ea deld. List order

of preference. You don't have to drive to enjoy auto racing-

show it right at home. Order J. Rutherford's '76 Indy '500' \$18.95 ea' — 200' S-8 Color — salute A. J. Foyt's '77 Indy

win (script), \$21.95 ea*. American Auto (sound) Racing (Mo-

vietone). Squealing cars, skids, action in '40's; 200' BIW snd

\$25.95°. Nostalgia buffs, 2 great Blackhawk releases, "Sports

In the 20's" & "Sports Immortals", ea 200' + S-8 B/W reels

only \$16.95 ea". Col. Pix Sci Fi horror films S-8 B.W 400' snd "Straltjacket" (J. Crawford) & "Creature with the Atom Brain"

\$41.95 ea — both \$80. del. 1st time: Miniature boxing glove

key ring & jogging tennis show key chaln — \$1.50 ea + 25¢ ship. Minimum order 3 asstd. 'Add \$1.50 ea ship. Ill res +

6%. Hollywood Gold Video movie cat \$1.50; Sportfite maj. lea.

baseball, All + others \$1.; Univ. S-8 sil, snd, 16mm cat \$1.25:

Univ. 20 pg III. S-8 col snd cat. \$1.; asst broch. Sportlite, Ring

Classics, Paramount, 50¢ ea. SPORTLITE FILMS. Elect-7.

MPG INCREASED! Bypass Pollution Devices easily. RE-

VERSIBLY!! Free details - Posco GEE7, Box 300, La-

ALCOHOL Fuel Legally. Free information. Write: Geans Pub-

Box 24-500, Speedway, IN 46224.

lishing, Box 98Z, Payson, UT 84651.

MISCELLANEOUS

Grangeville, NY 12540.



2

12

SD Systems Z-80 STARTER SYSTEM



The ZBO Starter Kh by SD Systems uses the power-full ZBO microprocessor es the heart of the complete microcomputer on a single board. Learn a step-by-step introduction to microcomputers with a keyboard and display, audio cassatte interface, PROM pro grammer, wire-wrap expansion area. 4-chennic Counter Timer and on Board RAM and PROM. Com-plete Operation and Instruction Menual included ZBUG Monitor in ROM

\$340.00 Assembled & Tested......\$450.00

Power Sunnies from ADTECH POWER

	OWEL 30	դիկութե	ITOIII	2011	LCII	10	LAF
	Model	Vdc	Amps	Model		Vdc	Am
-	APS 5-3	5	3.0	APS 5	6	5	6.0
100	AP\$ 12.	1.6 12	1.6	APS 12	-4	12	5.0
200	APS 15-	1.5 15	1.5	APS 15	-3	15	3.0
1.3	APS 24-	24	1.0	APS 24	-2.2	24	2.2
	1-9	10 up	25up	1.9	10 0	IP.	25 W
	\$37.25	\$35.55	\$34.05	\$59.7	5 557	10 5	54 6

			_	MC14896	1.15	MCSRAS P1	39.90
NU		ROL	A	MC14941	0.53	MCREATP	16.00
MC76L12CP	\$ 57	MC857P	1.50	METAGEG	2.07	MCBRSOP	8.0
	57				6.00	INC6857P	7.33
MC70L24CP		MCB67L	2.27	MC1560P			
MC70MOSCT	1.75	MC958L	4.43	MC1808P	1.36	MCBF54P	30.72
MC78MD6CT	1.75	MC1013P	3 10	MC1805P	1.36	MCBHSOP	12.92
MC78MOSCT	1.75	MC1310P	6.29	N#C30624	5.25	MCEBEZP	16.75
MC78M12CT	1.75	MC1330A1P	2 70	M C3350P	4.50	00 C 6 0 7 5 L	10.61
MC76M15CT	1 75	MC1350P	1 44	MC34161	23 14	MCBBBOAP	3.14
MC78M18CT	1.75	MC1351P	2 10	MIC34361	433	MCSESTP.	5 35
MC78M74CT	1.75	MC1352P	2 0 1	M C4024P	5,75	MICEBBZAL	6.11
MCJ9L12CP	1 12	MC1358P	1.91	M C4026P	1.05	MICEBESP.	2.72
MC79815CP	1 12	MC1364P	2 0 1	M C4044P	\$ 75	M C6886 P	2.72
MC79124CP	1.12	MC1372P	6 48	M C6800P	13.90	WC5487P	2 72
MC664P	3.70	MC1391P	1.44	M-C6801L1	65 84	NACESSSP.	2.72
MC8304	2.27	MC1398P	4.14	M C6802P	19.90	MC6889P	3.14
MICE 321	2,27	MC140816	3,04	M-068034	59.35	MC7805CT	1.71
MC633P	1.36	MC140BL0	5.55	MCSSOSP	13.90	MC7812C1	175
MC8354	2.46	60C1433L	5.02	MC6809P	45 39	B# C1907C1	2.35
MC838P	1 50	MC1475L	4.33	MCSBZ1P	7.33	MIC2SOSCT	2.31
MC8351	5.88	MC1437P	3.14	MC6828P	30.65	MC7924CT	2 31
M CB35P	3.56	MC1450CP1	07	MCGSADP	12.22	MC8311P	3 91
MCS40P	1.50	MC1450P1	9.4	M C58431	45 39	MCI0131P	3 04
MCB481	3.17	MC14891	5 1 93	MCSS44L	45.39	MCMA119AC	
MC8571	5 2 46	MC1409AL	1 99	M CERASP	541 20	MCR103	M

Intersil LED or LCD 31/2 DIGIT PANEL METER KITS

BUILD A WORKING DPM IN 1/2 HOUR WITH THESE COMPLETE EVALUATION KITS

\$29.95 ICL7107EV (LED) ICL7106EV (LCD)

8 Digit - 10 MHz Universal Counter Kit

- Kit Includes: ICM7226AIDC IC
- 10 MHz Quartz Crystal
- (8) 7 Segment 3" LED Displays PC Board
- Order Part Number ICM7226AEV.
- ResistorsCapacitorsDiodes

TUCSON

Switches IC Socket ..., \$74.95

SUNNYVALE

CULVER CITY

SANTA ANA

ATLANTA

ulver City, CA 90230. Celifornia restax. Minimum Order; \$10.00. Advage and hendling. Master Charge and

PHONE ORDERS (213) 641-4064

HOUSTON

PORTI AND

TRID \$ 7.90

TR50 \$17.90

CIRCLE NO. 4 ON FREE INFORMATION CARD

FREE INFORMATION! Fuel-economy tuning secrets ex plained. Techneering, Box 12191DD, Norfolk, VA 23502.

MICROFILM EDITIONS AVAILABLE. Copies of POPULAR ELECTRONICS Magazine are available on microfilm from Xerox University Microfilm, Ann Arbor, Michigan; Microfiche from Bell & Howell, Micro Photo Division, Wooster, Ohio.

STÉREO DIRECTORY& BUYING GUIDI

1980 STEREO DIRECTORY & BUYING GUIDE

All the latest information stereo and quadraphonic systems and com-ponents for your home. A complete guide to more than 2500 products in all with complete specifi cations, descriptions and

prices. PLUS bonus teature articles. A must for anyone concerned with good sound.

Order from STEREO DIRECTORY Dept. 01251. P.O. Box 278, Pratt Station, Brooklyn, NY 11205 Enclose \$3.50 (postage and handling included)

Residents of CA, CO, DC, FL, IL, MI, MO, NY STATE, and VT add applicable sales tax.

1980 Electronic Experimenter's Handbook



This latest edition includes a Micro computer Buying Section in addition to a host of exciting construction projects with complete construction plans, parts lists, and printed circuit board patterns. PLUS-A Com puter Buying Directory with product specifications, latest prices, and photos. Only \$2.50!

Order from ELECTRONIC EXPERIMENTER'S HAND BOOK, Dept. 01237, P.O. Box 278, Pratt Station, Brooklyn. NY 11205. Enclose \$3° (\$2.50 plus postage and handling). Outside U.S.A. \$4.

*Residents of CA, CO, DC, FL, IL, MI, MO, NY STATE and VI add applicable sales tax.

BEAT HIGH GAS PRICES!

Capacitance Meter @

30 MHz HITACHI Dual Trace Oscilloscope

More sensitive to your input HYBRID AUDIO POWER AMPLIFIERS

SI-1010G(10W) \$ 6.95

SI-1020G(20W) \$13.95 A-SI 8(Socket for above)

SI-1050G(50W) \$27.80

A SI-10(Socket for abov

LIQUID CRYSTAL DISPLAY

High Contrast Ratio
Wide Viewing Angle

0.5 in. Digit Height

ULTRA Low Power Consumption

(5MHz)

TV sync-separater circuit

High-sensitivity 1mV/dlv

Sweep-time magnifier (10 times)

Z-axis input (Intensity modulation)

Signal delay line
 X-Y operation
 Trace Rotation
 Trace Rotation

Essay to use-plug in capacitor, push range button and read the velue to 0.1%

0.5 in, liquid crystal diapley
Exclusive "Acharge/Avoit" measurement circuit (patent pending) holds ±0.1% besic accuracy for a full year.
Upto 200 hrs operation on stenderd 9V Bart 8 seay pushbutton ranges covar 0.1pf 1999 microferads.

8 sest of all it's easy on the budget - only

MODEL 938

8038CP

s3.90 each

2708 EPROM

\$10.50 ea



Electrify Your Bike!

PEDALPOWER exciting new bike drive tames tough hills. Be independent. Shop when you want. Fits all Bikes, Adult Trikes. Installs in minutes. Thousands sold. Recharges overnite. Travels 100 miles for a dime. Get your exercise without strain. Pedal easily with motor engaged to help improve your health. Visit friends. Travel to work or ride for fun. Starts without pedaling. Noiseless, nonpolluting. Virtually maintenancefree operation!

CALL TOLL FREE 800-257-7955*

For Free Booklet and Special Offer or write: General Engines Co. 5957 Mantua Blvd. Sewell, NJ 08080

* In AK, HI, NJ call collect (609) 468-0270



CIRCLE NO. 25 ON FREE INFORMATION CARD.

NO FUEL MOTOR - PATENTED! Soon to obsolete fossil fuels, solar, wind, nuclear - all other sources of energy. Details \$10. Includes copy of patent. Jim Stoddard, Dept. PEB, P.O. Box 22469, Robbinsdale, MN 55422.

www.americantadiohistory.com

ELECTRONICS WORLD®

Personal Electronics News

AM STEREO BROADCASTING WINS FCC APPROVAL. The stereo system chosen was designed by Magnavox Consumer Electronics Co. Criteria used to evaluate systems suggested as standards included the effect of the AM stereo signal on adjacent-channel protection ratios, directional antenna operation, out-of-band emissions, and compatibility with existing monophonic receivers. AM stereo is expected to find its major use in automobile radios.

XEROX OPENED COMPUTER RETAIL STORES in two test market areas (Dallas/Ft. Worth and Denver) to sell and service Apple II computers, Centronics printers, Hewlett-Packard calculators and ADT office security systems. They will also sell The Xerox 510 small business computer. Xerox will buy Apple computers and related products direct from the factory, and plans to perform service on-site or in an authorized repair center.



MICROPROCESSORS CREATE THE SOUND OF BAGPIPES

without the need to master difficult blowing techniques. "Keltic Pipes," produced in Scotland, is expected to retail for \$495. It consists of an electronic chanter, an amplifier, and a sound box with pitch, volume and tuning electronically controlled. Traditional fingering is used on the pipes, but the notes are created electronically. For group music playing, the pipes can be switched from the bagpipe scale or mode to the standard tonic major scale. A 9-volt battery is said to provide 30 hours of playing time. (British Information Services, 845 Third Ave., New York, NY 10022).


A SOLAR-POWERED FM/AM RADIO will soon be available to the public at a cost of about \$70. Developed by Aldermaston, Inc. (Locust Valley, NY), the "Solar-E" radio, believed to be the first of its kind, is powered by six solar cells. (An AM-only Solar-E has been available for about a year.) It has a ferrite bar antenna for AM and a monopole FM antenna, an earphone jack, and provision for inserting two AAA batteries for use when sun power is not available.

PERSONAL COMPUTERS FOR EDUCATION at home and in schools are getting a boost from an agreement between Atari (supplying the computers) and Science Research Associates, Inc. (developing educational courseware programs). The latter will cover reading, language arts, mathematics, science and social studies. Atari will market the courseware to its computer owners. SRA will also produce courseware for schools and market it, along with Atari computer systems, to educational institutions.

A DIGITAL EARPHONE capable of executing digital-to-analog conversion as well as transduction was demonstrated recently at the Salt Lake City meeting of the Acoustical Society of America. Invented by James L. Flanagan of the Acoustic Research Department of Bell Telephone Labs., the device reproduced speech recordings made in a four-bit code with high intelligibility and surprisingly tolerable quantization noise. The earphone works by associating either a fixed radiating area or a fixed excursion with each bit of the PCM word, according to its significance. Thus, the least significant bit might have a unit area, the next most significant bit twice that, etc. Or the same thing can be done using the amount of excursion of an area. Smoothing of the acoustically generated sampled signal is performed by an acoustic low-pass filter that fits onto the transducer. For larger digital words (for better resolution and S/N ratio) it would be necessary to use elements of area and excursion in combination as either alone would have to encompass an impractically large range.

SPEECH COMPRESSION OF TV COMMERCIALS might come to broadcast and you'll never know the difference. Compression is achieved without changing the actual frequency of the audio. The secret is in removing the pauses and lapses that occur in normal speech and providing a faster style of delivery, which is reported to be imperceptible to listeners. And there are no "chipmunk" side effects, say the developers. The system is reported to enable commercial producers to compress 30 seconds of voiceover information into as little as a 20-second time span. By doing this, recording retake costs to eliminate running overtime will be reduced. The system was developed by Integrated Sound Systems, Long Island City, NY.

COBRA'S PUNCH-THROUGH SOUND COMES TO CAR STEREO.





Model 4245 (Diagonal) with

OLER PICTURE.

MORE LINES OF RESOLUTION MARKE THE DIFFERENCE. Lines of resolution determine how sharp your color TV picture will be. The more lines, the sharper the picture

260 LINES FOR THE ORDINARY TV. 30 LINES FOR MAGNAVOX. Ordinary 4 pictures have 260 lines of resolution. Magnavas track-line color line visits delivers 330 track 25% mass fines of resolution for Magnavas. That species a 25% sharper, crisper, clearer allor picture for

WE CAN PROVE IT. For documentation, write: Magnavox, Dept. 700, Fori Wayne, IN 46804.

WE MAKE STAYING HOME FUN.

BATTORO MAGNAVOX CONSUMER FLECTRON ES CO