

For Motorists: A Road-Icing Alert

For Computerists: Alarm/Control Clock


For Experimenters: Accurate In-Circuit Ohms Tests

Electronic Games for 1981

 From Talking Dolls to Hand-held Games to Video Games, New Electronic Technology is Changing the Face of Leisure Fun & Education.

> Flash: Carl Warren Reveals Details on Radio Shack's New 6809-CPU Communication Computer

TINYA 6549



ng and the Apple.

If you could talk to Orville Wright, he'd tell you the problems he faced as a turnof-the-century engineer. You could tell him all about the technological solutions available to today's engineer and scientist... particularly a 20th century phenomenon that tests assumptions and defines models before a project gets off the ground. The Apple personal computer.

Computation, calculation, analysis...the power to pilot your projects.

With a highly-integrated system from the extensive Apple personal computer family, Orville and brother Wilbur would have increased their productivity. Perhaps even launched the Kitty Hawk Flyer well before 1903.

An Apple in their hangar would have freed them from the time and tedium of crunching numbers by hand.

An Apple in your lab or office will give you the problem-solving capabilities you demand from a big computer...without the time-consuming problems typical of remote processing.

But the Apple system solution doesn't stop there. It keeps on soaring with proven performance, power and expandability



Apple's existing software library includes a program that plots the shape of an airfoil, given its parameters.

that's unparalleled for analyzing alternative paths of design and modeling a wide variety of physical processes.

Want more memory? Depending on your choice of system, Apple has memory expandable to 64K bytes or 128K bytes. Prefer wide displays? Choose 40 or 80 characters. Need to control instruments in the lab? Get on the IEEE 488 bus. Over 100 companies also supply peripherals for Apple because Apple is the most popular personal computer with the least complicated interface.

Want an efficient system of data storage and access? Apple's 5 ¼'' disk drive not only offers you increased application versatility, but high density (143K bytes), high speed and low cost. You can even add up to four or more drives to your

Apple system. With proven reliability, no wonder it's the most popular drive on the market today. your own programs, the Apple also speaks in languages other than FORTRAN: Pascal, BASIC, PILOT and 6502 assembly language.

Where to learn more about Apple, the small-yetserious solution.

Let your imagination soar with Apple.

Discover the 20th century tool versatile enough to monitor quality controls and manufacturing schedules, orchestrate tolerance tests and determine alternative

Wilbur determined that birds didn't have to constantly flap their wings to fly. With an Apple, he could've determined the fixed-wing design of the Kitty Hawk Flyer much faster.

FORTRAN that helped to design a 20th century flying machine.

Fluent in the same language that helped to design the 747, Apple FORTRAN lets you tackle differential equations at the touch of a key. And since more the 170 companies also offer software for the Apple family, you can have one of the most impressive program libraries ever...including vast subroutine libraries for math, science, engineering and statistics. When you write parts selection. Learn why Apple emerges as the technological leader of reliable personal computer products that increase your productivity.

Let the Apple dealer show you how, by putting the system of your choice through its paces. He'll tell you about our extended warranty, support and service. And he'll prove that a personal computer is not just a flight of fancy but a serious solution. Don't let history pass you by. Visit your nearest Apple dealer, or call 800-538-9696. In California, 800-662-9238.

CIRCLE NO. 4 ON FREE INFORMATION CARD

apple computer

Quality is the real difference. Low price is merely a dividend.

High quality. Competitive pricing. And a proven track record.

Three reasons why Percom is the industry's number one independent manufacturer of mini-disk systems for microcomputers.


And if you're looking at mini-disk drives, extra storage capacity is an added bonus.

In fact, you store almost one fifth more data on Percom TFD-100tm drives and over two-and-one-fourth times as much on TFD-200tm drives.

Besides extra testing and superior design, you get free, with each system, a software patch on minidiskette that not only upgrades TRSDOS* for operation with the newer 40- and 77-track drives, but also deglitches version 2.1.

Available in 1-, 2- and 3-drive configurations, Percom drives for the TRS-80* computer start as low as \$399. CIRCLE NO. 57 ON FREE INFORMATION CARD

The gift of speech



Called Speak-2-Me-2tm, this clever interface module makes a Texas Instruments'

Speak & Spellt the voice of your computer — announcing, imploring, commanding with expressions and sentences created from the Speak & Spellt vocabulary.

Speech is controlled either at the keyboard or by your own Level II BASIC programs. Or by Percom minidiskette word games (available soon).

Speak-2-Me-2tm is installed in the battery compartment of your Speak & Spell[‡], and power is provided from an ordinary calculator power pak. Supplied with an interconnecting cable, operating software and a comprehensive users manual, Speak-2-Me-2tm costs only \$69.95. (Speak & SpelF^M not included.) (DE HORM)

the Separator:tm End "CRC error. Track locked out!"



This plug-in adapter virtually eliminates data read errors, a problem that plagues

TRS-80* computer systems. The SEPARATORtm, so called, is installed in the Expansion Interface without modifying the host system. When installed, data and clock signals are reliably separated during playback, an essential function that the separator circuitry of the host computer performs very poorly. Price is only \$29.95.

Note. Opening the Expansion Interface may void the Tandy limited 90-day warranty.

CIRCLE NO. 59 ON FREE INFORMATION CARD

OS-80tm uses Level II BASIC commands

With OS-80tm, Level II BASIC commands are used for DOS and Disk BASIC functions.

You extend the OS-80tm utility set indefinitely with your own BASIC disk-resident utilities.

OS-80tm resides in less than 7-Kbytes of RAM.

The program is supplied on minidiskette along with a simple file manager,BASIC disk utilities and an OS-80tm "Handbook" that you expand and maintain.

All are helpful programming examples.

Price, with instruction manual, \$29.95.



CIRCLE NO. 60 ON FREE INFORMATION CARD

Quality Percom products are available at Percom dealers nationwide. Call Percom's toll-free order number, 1-800-527-1592, for the address of your nearest dealer or to order direct.

PRICES AND SPECIFICATIONS SUBJECT TO CHANGE WITHOUT NOTICE.

PERCOM DATA COMPANY, INC 211 N. KIRBY GARLAND, TEXAS 75042 (214) 272-3421



im trademark of Percom Data Company. Inc.

* trademark of Tandy Radio Shack Corporation which has no relationship to Percom Data Company.

* trademark of Texas Instruments, Inc.

Popular Electronics[®]

NORLD'S LARGEST-SELLING ELECTRONICS MAGAZINE

Feature Articles	
ELECTRONIC GAMES: SPACE-AGE LEISURE ACTIVITY / Jerry and Eric Eimbinder	53
Part 1: How new chips are changing the name of the game.	
OPTIMUM BIAS FOR YOUR TAPE RECORDER / Craig Stark	65
USE YOUR TRS-80 AS A TIMER OR ALARM CLOCK / Howard Berenbon	72
ACCURATE WAYS TO MEASURE IN-CIRCUIT RESISTANCES	— 76
ENGLISH BROADCASTS AUDIBLE IN NORTH AMERICA / Glenn Hauser	90

Construction Articles

BUILD AN INFRARED ROAD ICING ALERT / Thomas R. Fox	61
Detects when conditions for ice on the road exist.	
ADD A "KEY-DOWN" AUDIBLE SIGNAL TO YOUR COMPUTER KEYBOARD / Roy Auer, Jr.	74
Provides confirmation that a key has been struck properly.	

Equipment Reviews

NAKAMICHI HIGH-COM II NOISE REDUCTION SYSTEM	·	24	ī
SYLVANIA 19" E53 COLOR TV		32	5
		02	-

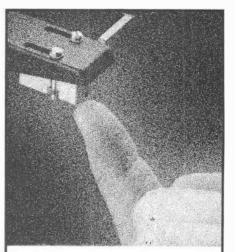
Columns	
ENTERTAINMENT ELECTRONICS/Harold A. Rodgers	20
Notes on Sound and Hearing.	
COMPUTER BITS/Carl Warren	44
Low-Cost Machine Spells Communication.	
COMPUTER SOURCES/Leslie Solomon	49
SOLID-STATE DEVELOPMENTS/Forrest M. Mims	80
Do-It-Yourself Logic Chips	00
HOBBY SCENE / John J. McVeigh	84
EXPERIMENTER'S CORNER / Forrest M. Mims	86
Experimenting with Shift Registers.	00
PROJECT OF THE MONTH / Forrest M. Mims	96
Hall-Effect Magnetic Sensor.	

Departments EDITORIAL / Art Salsberg 4 Electronic Games - The New Wunderkind. LETTERS 8 **OUT OF TUNE** 8 **NEW PRODUCTS.** 10 AUDIOPHILE RECORDINGS / Harold A. Rodgers 22 OPERATION ASSIST 95 ADVERTISERS INDEX 106 PERSONAL ELECTRONICS NEWS. 112

Cover Photo: Fred Burrell Copyright @ 1980

COPYRIGHT © 1980 BY ZIFF-DAVIS PUBLISHING COMPANY. All rights reserved. Popular Electronics (ISSN 0032-4485) October 1980, Volume 18, Number 4. Published monthly by Ziff-Davis Publishing Co., at One Park Ave., New York, NY 10016. Philip B. Korsant, President; Selwyn Taubman, Treasurer; Bertram A. Abrams, Secretary. One year subscription rate for U.S. and Possessions, \$14.00; Canada, \$17.00; all other countries, \$19.00 (cash orders only, payable in U.S. currency). Controlled circulation Postage Paid at Salem, IL 62881. Authorized as second class mail by the Post Office Dept., Oftawa. Canada, and for payment of postage in cash. POPULAR ELECTRONICS including ELECTRONICS WORLD, Trade Mark Registered, Indexed in the Reader's Guide to Periodical Literature. Ziff-Davis also publishes Boating, Car and Driver, Cycla, Flying, Popular Photography, Skiing, Stereo Review, Electronic Experimenter's Handbook, and Tape Recording & Buying Guide. Forms 3579 and all Subscription Correspondence: POPULAR ELECTRONICS, Circulation Dept., P.O. Box 2774, Boulder, CO 80302, Please allow at least eight weeks to change of address, enclosing, if possible, an address label from a recent issue, Permissions, Material in this publication may not be reproduced in any form without permission. Requests for permission should be directed to Jarry Schneider, Rights and Permissions, Zlft-Davis Publishing Co., One Park Ave., New York, NY 10016.





SC-2 gives your cartridge more than The Finger!

The famous SC-1 stylus brush (standard of the record and hifi industries) now has a synergistic fluid called SC-2.

SC-2 Fluid enhances and speeds cleaning and yet protects diamond adhesives, cartridge mounting polymers and fine-metal cantilevers against the corrosive effects of many other "cleaners."

The Discwasher SC-2 System. Stylus care you can finger as clearly superior.





Electronic Games—The New Wunderkind

t's expected to be a boom year for electronic games and toys-a fortuitous situation created by the same electronic technology successfully used in calculators, watches and personal computers.

Whereas the industry started with TV games, nonvideo electronic games—especially hand-heldshave overtaken these in raw number of units sold. For example, there are some 130 of these small, relatively low-cost games on the market.

The talk of the industry is voice, of course, made possible by speechsynthesis circuits. The advent of synthesized speech in consumer products, in fact, prompted us to feature a female figure on the front cover-Fisher-Price's "Baby Soft Sounds" talking doll. Movement

and position triggers its electronic circuitry, which randomly generates 16 different lifelike words and sounds. Texas Instruments spearheaded the consumer talking machine with its educational products. National Semiconductor and Vortex have been very aggressive in the field, too.

The Japanese are on the U.S.'s heels in this area, though, using Nippon Telegraph and Telephone's "Parcor" (partial correlation) system. Hitachi, interestingly, used it for its first electronic speech machine, an abacus trainer. (Don't knock it, as the production rate is said to be 5,000 per month.)

Our first of a two-part series on electronic games discusses their beginnings and the role played by integrated circuits. Next month, we will detail a truckload of games and compare many of them within their particular category. In addition, we'll present a weighted rating sheet so that you can compare similartype games yourself.

art Salsberg

JOE MESICS Publisher ARTHUR P. SALSBERG Editorial Director

HAROLD A. RODGERS Executive Editor

LESLIE SOLOMON Senior Technical Editor JOHN R. RIGGS Managing Edito EDWARD I. BUXBAUM Art Director

ALEXANDER W. BURAWA Features Editor

JOHN J. McVEIGH Technical Editor

ANDRE DUZANT Technical Illustrator

CARMEN ROBLES Production Editor

JEFF NEWMAN Editorial Assistant

Contributing Editors **Carl Warren, Stan Prentiss** Glenn Hauser, Julian Hirsch, Forrest Mims

> MARIE MAESTRI Executive Assistant OLIVIA WILSON Promotion Coordinator

PEARL HARRINGTON Assistant to the Publishing Director SIDNEY HOLTZ Publishing Director

Popular Electronics[©]

Editorial and Executive Offices One Park Avenue New York, New York 10016 212 725-3500

Publisher Joe Mesics 212 725-3568

New York Office Advertising Manager: Richard Govatski (725-3939)

Eastern Advertising Manager Bonnie B. Kaiser (725-3580) Richard B. Eicher (725-3578)

Midwestern Office Suite 1400, 180 N. Michigan Ave., Chicago, IL 60601 (312 346-2600) Sales: Ted Welch

Western Representative Norman S. Schindler & Associates, Inc. 7050 Owensmouth Ave., #209 Canoga Park, CA 91303 (213 999-1414) Sales: Norm Schindler, Jon Marshall

Representation In Japan James Yagi Oji Palace Aoyama 6-25, Minami Aoyama, 6 Chome, Minato-Ku Tokyo, Japan (407-1930/6821, 582-2851)

.Com

Ziff-Davis Publishing Company Philip B. Korsant President **Richard** Friese Senior Vice President Senior Vice President Phillip T. Heffernan Sidney Holtz Senior Vice President Edward D. Muhlfeld Senior Vice President Senior Vice President Philip Sine Albert S. Traina Senior Vice President Robert Bavier Vice President Paul Chook (Research) Vice President Baird Davis (Production) Vice President Edgar G. Hopper (Marketing) Vice President George Morrissev Vice President Selwyn Taubman Treasurer Bertram A. Abrams Secretary

W. Bradford Briggs

Ziff Corporation William Ziff	Chairman
I. Martin Pompadur	President
Hershel B. Sarbin	Executive Vice President
Furman Hebb	Vice President
Bruce Maggin	Vice President
Lawrence Sporn	Vice President


Editorial correspondence: POPULAR ELECTRONICS, 1 Park Ave., New York, NY 10016. Editorial contributions must be accom-panied by return postage and will be handled with reasonable care; however, publisher assumes no responsibility for return or safety of manuscripts, art work, or models submitted.

The publisher has no knowledge of any proprietary rights which ill be violated by the making or using of any items disclosed in this will be issue.





Vice Chairman



Miracle Fuzz

A new space-age invention and the same effect as lightning combine to create the world's first home oxygen regeneration system.

The new Energaire ionized oxygen generator will make a handsome addition to any desk.

You need oxygen to live. You can live without food for 60 days, without water for seven days, but without oxygen, you won't make it past two minutes.

That small piece of fuzz located on top of the cylinder shown above emits negativelycharged electrons which attach themselves to molecules of oxygen, thus creating ionized oxygen.

You are already familiar with ionized oxygen if you've smelled the air after a thunderstorm. You feel great, revitalized, and alert. The lightning from the storm adds a small negativelycharged electron to each oxygen molecule in a process called ionization.

SCIENTISTS DISCOVER

Scientists discovered that air quality can actually affect your moods, your feelings and your sense of well being. Air that is positively charged caused people to be depressed, moody and tired. Negatively-charged air made people feel good. We have all experienced air that is positively charged in air-conditioned buildings or in a polluted environment.

Scientists looking for a way to turn positively charged air into negatively charged air developed the negative ion generator-a product that produces negatively charged particles that attach themselves to air molecules and thus create the same fresh feeling you get after a thunderstorm.

The new space-age product shown above is an ionized oxygen generator called the Energaire air purifier. The copper mesh fuzz on top of the unit is one of the secrets of the system.

Although it has no moving parts, you can actually feel a wind of ionized oxygen produced from the fuzz which spreads to fill an average-sized room in one minute.

CIGARETTE SMOKE TEST

To show the dramatic effect of ionized oxygen, you can take the Energaire, blow cigarette smoke into a clear bowl, and hold the bowl inverted over the system. The smoke will vanish. The charged oxygen particles appear to dissolve the smoke particles, precipitating them from the air.

In a room, the Energaire air purifier surrounds you with these oxygen ions and cleans and purifies the air so that even in a smokefilled room, you will be breathing cleaner, country-fresh air all day long.

WALL TEST

Take our unit and place it next to a wall. Also

OCTOBER 1980

put a large piece of paper on the wall. Within a few days notice how black the paper gets. That black film is finite carbon particulate matterthe same pollutants you would normally breathe and that would pass through most air filters. By placing the unit in the center of a room or away from a wall, that same matter falls to the ground as dust.

A trip into the mountains exposes you to nature's freshly ionized oxygen. The Energaire produces this same effect. It will clean your room of odor-causing bacteria and stale, musty, or smoky air.

lonized oxygen should not be confused with ozone. Ozone has a molecular formula of O3, whereas the molecular formula for ionized oxygen is O₂ with a negatively-charged ion.

DON'T BE CONFUSED

After we announced the Energaire last year, many companies came out with their own ion generators. We purchased a unit from each company and tested them at an independent laboratory. The results are shown below:

Name	*lons	Price
Energaire	438,000	49.95
Omega 700	63,000	245.00
AirCare	72,000	149.95
Modulion	75,000	79.95
*Measurements in per cubic centim meter. These figu minus 10%.	dicate total nu eter per secu res may vary	mber of ions ond at one by plus or

Note: One unit not mentioned above produced no ions and actually produced ozone or several times the maximum ozone concentration allowed by federal government standards.

USED IN HOSPITALS

Many hospitals are now using ionized oxygen systems in their operating rooms and burn centers. Their units not only purify the air, but they also eliminate pollen and other irritants.

Working in a clean air environment, you think clearer, are more alert, and you function better. The Energaire is actually a miniature lightning machine. The minute you plug it in, energy is converted into ionized oxygen. This efficient system uses one watt of power or less than a penny per day to operate, so you leave it plugged in continuously.

mericanRadioHiste

We are so impressed with the pleasant effect of Energaire that we urge you to personally test it yourself in your home or office. Order one at no obligation. Put it by your desk, or in any room where you spend a great deal of time. See if it doesn't rid your room of odorcausing bacteria and stale, musty or smoky air. Try the smoke and paper tests mentioned in this advertisement.

SLEEP FASTER

At home, use the Energaire by your bed and see how country-fresh air allows you to sleep easier, deeper, and more relaxed.

You should notice the difference within one day-especially in a work environment. But use the Energaire for a full month. Then, if you do not feel totally convinced of the positive effects of ionized oxygen, return your unit for a prompt and courteous refund.

The Energaire is manufactured by the lon Foundation, a leading ion research and development company.

Service should never be required, but if it is, there's a prompt service-by-mail center as close as your mailbox. JS&A is America's largest single source of space-age productsfurther assurance that your modest investment is well protected. The Energaire measures 9" high by 3" in diameter and weighs 24 ounces.


To order your Energaire ionized oxygen generator, send \$49.95 plus \$3.00 for postage and handling (Illinois residents, please add 6% sales tax) to the address shown below or credit card buyers may call our toll-free number below. We will send your Energaire ion generator complete with 90-day limited warranty on the electronics, a five-year warranty on the fuzz, and complete instructions.

Let space-age technology revitalize your life with the world's first home ionized oxygen generator. Order one at no obligation today.

NEW LOW PRICE



The Age of Affordable Pers



a revolutionary new low cost computer — the Superboard II. This computer provides all important personal computer features on a

single board at a cost of under \$300. The Superboard II received rave reviews by microcomputer experts such as:

"We can heartily recommend the Superboard II computer system for the beginner who wants to get into microcomputers with a minimum of cost. Moreover, this is a 'real' computer with full expandability." POPULAR ELECTRONICS MARCH, 1979

"The Superboard II weighs in at \$279 and provides a remarkable amount of computing for this incredible price." KILOBAUD MICROCOMPUTING FEBRUARY, 1979

"The Superboard II and its fully dressed companion the Challenger 1P series incorporate all the fundamental necessities of a personal computer at a very attractive price. With the expansion capabilities provided, this series becomes a very formidable competitor in the home computer area." INTERFACE AGE APRIL, 1979

"The graphics available permit some really dramatic effects and are relatively simple to program...The fact that the system can be easily expanded to include a floppy means that while you are starting out with a low-cost minimal system, you don't have to throw it away when you are ready to go on to more complex computer functions. At \$279, Superboard II is a tough act to follow." RADIO ELECTRONICS JUNE, 1979

"The Superboard is an excellent choice for the personal computer enthusiast on a budget." BYTE MAY, 1979

Since the introduction of Superboard II, the cost of personal computers has actually gone up with new models by major manufacturers ranging from \$1000 to well over \$4000 due to the general cost of inflation and the increasing functionality included in these computers. Today Cleveland Consumer Computers is offering you the original Superboard II at its original price of just \$279. In today's economy this is by far the best buy

in personal computing ever!

The Superboard II can entertain your whole family with spectacular video games and cartoons, made possible by its ultra high resolution graphics and super fast BASIC. It can help you with your personal finances and budget planning, made possible by its decimal arithmetic ability and cassette data storage capabilities. It can assist you in school or industry as an ultra powerful scientific calculator, made possible by its advanced scientific math functions and built-in

"immediate" mode which allows complex problem solving without programming! This computer can actually entertain your children while it educates them in topics ranging from naming the Presidents of the United States to tutoring trigonometry — all possible by its fast extended BASIC, graphics and data storage ability.

The machine can be economically expanded to assist in your business, remotely control your home, communicate with other computers and perform many other tasks via the broadest line of expansion accessories in the microcomputer industry.


This machine is super easy to use because it communicates naturally in BASIC, an English-like programming language. So you can easily instruct it or program it to do whatever you want, but you don't have to. You don't because it comes with a complete software library on cassette including programs for each application stated above. Ohio Scientific also offers you hundreds of inexpensive programs on readyto-run cassettes. Program it yourself or just enjoy it; the choice is yours.

The Superboard II comes fully assembled and tested. It requires +5V at 3 Amps and a video monitor or TV with RF converter to be up and running. \$279.00

Standard Features:

- Uses the ultra powerful 6502 Microprocessor.
- 8K Microsoft BASIC-in-ROM. Full feature BASIC runs faster than currently available personal computers and all 8080 based business computers.
- 4K static RAM on board expandable to 8K.
- Full 53-key keyboard with upper/lower case and user programmability.
- Kansas City standard audio cassette interface for high reliability.
- Full machine code monitor and I/O utilities in ROM.

onal Computing is Still Here.



Direct access video display has 1K of dedicated memory (besides 4K user memory), features upper case, lower case, graphics and gaming characters for an effective screen resolution of up to 256 x 256 points. Normal TV's with overscan display about 24 rows of 24 characters without overscan up to 30 x 30 characters.

Optional Extras:

- Available 610 expander board features up to 24K static RAM (additional), dual mini-floppy interface, and an OSI 48 line expansion interface.
- Assembler/Editor and Extended Machine Code monitor available.

• 630 I/O Expander. RGB color and NTSC composite color outputs with up to 16 colors, Dual 8-axis joystick interface, AC remote control interface which mates with AC-12P, home security interface which mates with the AC-17P, 16-line parallel I/O interface, 16-pin I/O bus interface which allows the connection of parallel I/O lines or high speed analog I/O module, or a PROM blaster or solderless interface prototyping board, programmable sound generator and program selectable modem and high speed printer ports, and more.

Freight Policies All orders of \$100 or more are shipped freight prepaid. Orders of less than \$100 please add \$4.00 to cover shipping costs. Ohio Residents add 5.5% Sales Tax.

Guaranteed Shipment Cleveland Consumer Computers & Components guarantees shipment of computer systems within 48 hours upon receipt of your order. Our failure to ship within 48 hours entitles you to \$35 of software, FREE.



Hours: Call Monday thru Friday 8:00 AM to 5:00 PM E.D.T.

Software:

Ohio Scientific and independent suppliers offer hundreds of programs for the Superboard II, in cassette and mini-floppy form. Here is a sampling of popular Ohio Scientific programs for the Superboard II.

	-
EDUCATIONAL PROGRAMS BASIC Tutor Series Clock Tutor Continents Quiz Definite Integral French Drill & Tutor German Tutor & Drill Hangman (8K) Log Tutors 1-3 Math Blitz Math Intro Mathink Matrix Tutors 1-3 Metric Tutor & Quiz Spanish Drill & Tutor Spelling Quiz Ting Tutor (8K) 1 & 11 BUSINESS PROGRAMS Address Book Advertisement Demo Inventory Demo Mailing List (8K) Straight & Constant Depreciation Time Calculator PERSONAL PROGRAMS Blorhythm Calorie Counter Checking Account Loan Finance Personal Calendar	SBIL& C1P SCE-336 SCE-333 SCE-332 SCE-332 SCE-326 SCE-324 SCE-324 SCE-324 SCE-324 SCE-329 SCE-319 SCE-325 SCE-325 SCE-335 SCE-335 SCE-335 SCE-335 SCE-335 SCE-335 SCE-338 SCE-718 SCE-718 SCE-718 SCE-718 SCE-718 SCE-728 SCE-718 SCE-728 SCE-
Savings Account GAME PROGRAMS Baseball I Black Jack Civil War Destroyer High Noon Hockey Lander New York Taxi Poker Racer Space War Star Trek Star Wars Tic-Tac-Toe Tiger Tank	SCG-975 SCG-955 SCG-955 SCG-951 SCG-960 SCG-979 SCG-925 SCG-925 SCG-949 SCG-949 SCG-949 SCG-949 SCG-948 SCG-946 SCG-946 SCG-945 SCG-945 SCG-950
	610 Board



To Order:

Or to get our free catalog **CALL 1-800-321-5805 TOLL FREE.** Charge your order to your **VISA** or **MASTER CHARGE** ACCOUNT Ohio Residents Call: (216) 464-8047. Or write, including your check or money order, to the address listed below.

C3 Sams Challenger III Manual.

C4P Sams C4P Manual

supplies.

CS-600

Hardware:

as specified in the advertisement.

drives. Requires + 5V@ 4.5 amps.

DOS software and connector cable. Compatible with 610 expander board. Requires + 12V@ 1.5 amps and + 5V@ 0.7 amps.

As specified in the advertisement.

12" combination black and white TV/video monitor.

CIP/Superboard II Manual. V3.2 Disk Operating System with 9-digit extended BASIC, random

Metal case for Superboard II, 610 and 630 board and two power

Metal case for single floppy disk

modules for use with 630 board.

Home security system. Includes

console, fire detector, window

use with 630 board.

drive and power supply. Wireless AC remote control system.

Includes control console, two lamp modules and two appliance

protection devices and door unit for

5V 4.5 amp power supply for Superboard II.

Mini-floppy power supply.

access and sequential files

as specified in the advertisement. **610 Board** For use with Superboard II and Challenger IP, 8K static RAM expandable to 24K or 32K system total. Accepts up to two mini-floppy d:sk

Mini-Flappy Disk Drive Includes Ohio Scientific's PICO

4K RAM chip set.

\$279

298

299

229

159

79

35

29

49

49

49

175

249

16

40

8

Superboard II

630 Board

AC-3P

PS-005

PS-003

OS-65D

CS-600

CS-610

AC-12P

AC-17P

ClP Sams

4KP

Price \$35.00 6.50 6.50

6.50 6.50 6.50

9.00 6.50 6.50

6.50 9.00 6.50

6.50

6.50

6.50

6.50

9.00 6.50 6.50

6.50

9.00

9.00 6.50 9.00

6.50 6.50

9.00

6.50

6.50

6.50 6.50 6.50

6.50 6.50

6.50

6.50 6.50


6.50

6.50 6.50

14.00



CIRCLE NO. 10 ON FREE INFORMATION CARD



Full 8-bit parallel port – Acoustic modem RS-232-C port (up to 19,200 baud) TRS-BUS connector for future expan. Connects directly to the keyboard Includes terminal software



Send \$1. for our complete catalog featuring HARDWARE/SOFTWARE/BOOKS FOR THE TRS-80, Apple, Atari and Pet. You also get a \$2. credit toward your first order.

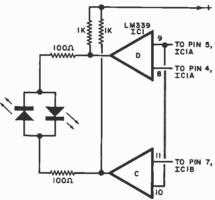


CIRCLE NO. 27 ON FREE INFORMATION CARD



A Pat On The Back

Robert Krieger deserves a pat on the back for his "Audible Logic Probe" (July 1980). This was one of the fastest and most satisfying projects I've ever breadboarded. I recall, however, that someone once wrote that you should never waste part of an IC if you can think of something it can do. With this in mind, I decided to add a LED visual indicator to the Audible Probe. As shown in the schematic, I jumpered the inputs of *IC1C* and *IC1D* to the inputs of *IC1A* and *IC1B*, respectively, and added pull-up resistors to the outputs of *IC1C* and *IC1D*, whose outputs are then coupled to a tristate LED via 100-ohm resistors. The only extra cost here is for the LED and resistors.—Jim Cox, Stockton, CA



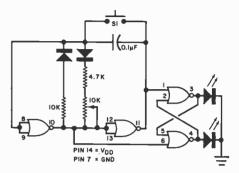
Moped Owner Responds

As a new moped owner, I found "How Far Did You Cycle Today?" (May 1980) very timely. The odometer project presented should serve two purposes for me: to determine fuel consumption and when to refill my fuel tank. However, I plan to simplify construction by substituting an inexpensive Unisonic Model LC-200 calculator for the digital counter described.

To utilize the calculator, the wires from the wheel motion-sensor switch are connected to the contacts of the calculator's M+ key. Operation is as follows: turn on the calculator and key in .1, \div , (number of revolutions to travel 1 mile), =. Then, after each trip, distance traveled can be obtained by pressing the MR key and reading the display. Since these calculators usually shut down automatically if no entries are made in an 8-minute period, record the mileage after each trip. The number of revolutions to travel a distance of 0.1 mile is 75 for 27" wheels, 88 for 23" wheels.—Markus Epstein, Boynton Beach, FL.

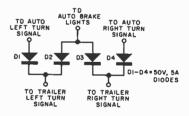
Another Way of Doing It

I noted with interest the CMOS coin tosser circuit in the April 1980 "Project of the Month" column. A circuit that works equally well can be built with a single 4011 or 4001 CMOS IC, half of either used as the clock, the other half as a bistable multivibrator, as shown here.



(Note that IC pin numbers in the diagram apply for both the 4001 and 4011.) With this circuit, it is necessary to adjust for a 50% clock duty cycle, using the potentiometer. If you don't have an oscilloscope to do this, simply measure the direct current flowing through each LED while adjusting the pot. When the same current level flows through each LED, the clock will be adjusted for a 50% duty cycle. —Ed Johnston, Oshawa, Ontario, Canada.

The "Turn/Brake Indicator for Trailers" (July 1980) has an interesting way of converting the four-circuit wiring used in newer cars to the three-wire scheme used in older cars. I've used the following circuit to accomplish the same



thing in my Volvo for several years. Note that my circuit is much simpler and has the added advantage that it can be housed inside a compact 35-mm film container. —Rod Cleckler, Concrete AFS, ND.

Out of Tune

In "Coupling to TTL Logic" (July 1980, p. 30), load resistor $R_{\rm L}$ is shown incorrectly connected from the transistor's emitter to ground. It should be connected from collector to the +20-volt line, and the emitter should be grounded.

INTRODUCING HOBBY-BLOX

The new modular circuit building system designed especially for electronic hobbyists.

OUTPUT GND.

GND.

+5V

Until now, you had to buy "professional" solder-less breadboards for your projects and pay "professional" prices. Now there's Hobby-Blox,™ a totally new circuit-building system thats not only economically priced but offers many more

advantages to the hobbyist. At the core of the system are two expandable starter packs (priced under \$7.00), one for

discrete component projects, the other for integrated circuit projects, the other follows with a number of Hobby-Blox modules that fit into a tray and an illustrated project booklet. In addition, the system includes 14 separate component packs you can purchase individually terminal, distribution and bus strips, speaker panels, binding posts, etc. - priced from \$1.29 to \$3.59.

The Hobby-Blox system is easy to use because the modules are color-keyed and letter/number

indexed. It's time-seving, because they're soldenless. It's compatible with DIP's of all sizes and a wide variety of discrete components. And you save money, because the parts can be reused again and again.

How far can you go with the Hobby-Blox system? Take a bok at the example above. Then you'll knew why we say, "your only limit is your own imagination!

For a free catalog and the name of your nearest Hobby-Blox dealer call toll-free (800) 321-9668.

Patents Pending A P PRODUCTS INCORPORATEO 1980 Prices shown are current suggested U.S. resale:

INP'JT

A P PRODUCTS INCORPORATED 1359 West Jacksor Street Painesville, Ohio 44077 (216) 354-2101

CIRCLE NO. 11 ON FREE INFORMATION CARD

INPUT

In Europe, contact A P PRODUCTS GmbH Baeumlesweg 21 • D-7031 Weil 1 • W. Germany



Additional information on new products covered in this section is available from the manufacturers. Either circle the item's code number on the Free Information Card or write to the munufacturer at the address given.

Luxury-Class Receiver



The Revox Model B780 receiver teams a sophisticated integrated stereo amplifier with a synthesizer stereo-FM tuner and microprocessor. The tuner section permits instant access to 18 user-preset stations (accurate to within $\pm 0.005\%$) or two-speed manual tuning. Station frequency appears in a LED numeric display. An internal battery prevents loss of station memory when power is turned off. Tuner specifications: 34.8 dBf sensitivity for 50 dB quieting; 78-dB alternate-channel selectivity; 0.25% stereo harmonic distortion; 70 dB S/N. The amplifier, monitored by a sophisticated protection circuit, is rated at 75 watts/channel into 8 ohms, 20 Hz to 20,000 Hz, with no more than 0.04% THD and IM. Features include threeway tone controls and capability for dubbing while listening to a different source. \$2699.

CIRCLE NO. 94 ON FREE INFORMATION CARD

Double Density for TRS-80



Percom's new Doubler is a doubledensity disk controller that enables a TRS-80 Model I to store up to 354K formatted bytes on a 5" minidiskette (for comparison, a conventional 8" diskette stores 256K bytes). The system works with 5" drives rated for double density. The Doubler reads, writes and formats either single- or double-density diskettes and allows the use of TRSDOS, NEWDOS and Percom OS-80 single-density programs without hardware or software modification. The DBLDOS, the double-density DOS, is said to be fully TRSDOS compatible and a utility in DBLDOS converts files and programs from single- to double-density format and vice versa. The Doubler adapter plugs into the disk controller IC socket of the host controller, and no circuit modifications are required. The Doubler including DBLDOS and the utility is \$219.95.

CIRCLE NO. 93 ON FREE INFORMATION CARD

Touch-Switch Multimeter



Nonlinear Systems' new 31/2-digit LED "Touch Test 20" multimeter uses modern touch switches on its front panel in place of mechanical switches to control function, range and power. In addition to traditional DMM tests, it includes capacitance, temperature, and conductance measurement capabilities. Test parameters

Regency Programmable Scanner



Regency Electronics' Model Touch M400 is a six-band, 575-channel vhf/ uhf scanner intended for fixed or mobile monitoring of the public-service bands. A factory-programmed ROM


are ac/dc volts from 10 μ V to 750 volts rms (1 kV in dc), ac/dc current from 0.01 μ A to 10 A, resistance from 10 milliohms to 20 megohms, capacitance from 1 pF to 200 μ F, temperature in both C and F (-40° to +320°F), audible continuity, conductance from 0.01 to 1.999 nanosiemens (equivalent to 5 to 100,000 megohms), and diode test. Features include 0.55" LEDs, auto polarity and overload indication, in-circuit test capabilities, and LED indication of function in use. Size is only 2.9" × 6.4" × 7.5" and weight is less than 3 lb without batteries. Accessories include OSHA-style test leads, a temperature probe, and a component test adapter for radial lead components. \$399 for line operation; \$425 with rechargeable batteries and charger.

CIRCLE NO. 92 ON FREE INFORMATION CARD

enables the receiver to tune in 545 commonly used PSB channels. An additional 30 channels can be programmed by the user to scan frequencies of special interest. Programming is performed by means of a 20-element, touch-sensitive keypad. En-tering the BANK SEARCH command causes the scanner to search ROM channels across an entire band for a transmitted signal. Activating the SEARCH HOLD function allows the user to retain instant access to a given ROM channel without having to load it into one of the 30 user-programmable, scanned RAM channels. An internal NiCd battery maintains the data stored in the RAM when power is removed from the scanner, which is compatible with ac and dc sources. A seven-segment LED readout displays either the received frequency or the time (supplied by an internal clock) at either of two brightness levels. \$379.

CIRCLE NO. 91 ON FREE INFORMATION CARD

Microprocessor-Controlled Darkroom Timer



The Heathkit PT-1500 Darkroom Timer features a programmable Attractive wood-grain unit adds to any decor and will Time Control your entire home. Measures: 5³/4"x5¹/4" x3 1/8"

In the fall of 1978, an English company, BSR Electronics introduced a remarkable new product, the X-10 Space Controller. The X-10 allowed you to page up to 16 appliances and lights throughout your house remotely from any location. It was an instant success and rightly so. But the most vital part of the system was still in development. Not any more — with Time Control —the system is complete.

"12:34

Now you can turn your lights or appliances on and off anytime, even when you're on vacation. It can program your TV or radio to wake you and start your coffee all before you get out of bed every day. These are just a few of many things that Time Control does to increase your security and convenience. It can do much more!

IT'S REALLY QUITE SIMPLE

BSR's X-10 Space Controller is really quite simple. It's made up of a central transmitter and receivers, all of which are plugged into your 110 volt wall sockets. You press a number on the calculator-type keyboard of the central control and an electronic signal is transmitted through your existing house wiring to remote modules in which lamps and appliances are plugged.



Simple plug-in modules. No wiring required. Operates over existing inhouse wiring.

Outside or overhead lights are controlled by installing a wall switch module that also receives commands from the central controller. Each remote module has a numbered thumb dial. The digital controller activates only those modules set to the desired number. You can control one or up to 16 modules with the system. Time Control adds the missing dimension to Space Control.

NOW THERE IS TIME CONTROL

Time Control consists of a computer memory and digital clock. You can now program the exact time you want a light or appliance to turn on or off. One mode allows you to even produce a random pattern automatically to make your home appear occupied when you're away.

SPACE AGE ROBOT

Time Control is your own space age robot with four-in-one modes for up to 16 separate functions in your home. Time Control will add conveniences and it may save you thousands of dollars when you're not at home.

• Security Mode is used primarily when you're away either one day or the entire summer. Selected lights and appliances

Now, a new computer development lets you control <u>and</u> time your entire home even when you're 1,000 miles away!

TIME

CONTROL

are sequenced on and off to give that livedin appearance. First, a light in one room and then another, a radio in a third, plus the den TV, all can be programmed to fool any would-be burglar "casing" your home. You just select the lights or appliances and the times you want each to be on. Time Control can be programmed in minutes using the calculator type keyboard. One avoided robbery and Time Control pays for itself many fold. Think of the increased beace of mind.



Easy to program Time Control keyboard times lamps, appliances and even outside or overhead lights.

• Daily Timer Select any one or all of 8 modules to time daily, then set in any time you want each to turn on and then off. Program your TV or radio to come on to wake you each morning. Turn the outside lights on at 7:00 p.m. and off at 6:30 a.m. Timed to the exact minute of each day automatically. Turn your coffee pot on each morning and shower while your coffee is brewing. Your life may never be the same again.

• Quartz Clock Digital Quartz accuracy in an attractive wood-grain finish. Attractive enough to add to the decor of any room. Accuracy unsurpassed by expensive chronometers costing \$200 or more. With large easy to read green numbers. May be worth the price of the unit for this feature alone.

• Panic Button This bonus feature allows you to turn on all of your lights from your bedside to frighten away peeping toms or intruders. Further peace of mind when you're away and your spouse is home alone.

NO WIRES NEEDED

One of the nice features of time control is that no wires are required. All appliances and lamp modules simply plug into your wall sockets. For outside or overhead light control, you merely change your existing light switch with BSR's wall switch module. Time Control takes it from there.

BUILD YOUR OWN PERSONAL SYSTEM

If you already have a BSR X-10 Space Controller, all you may need is the timer at \$74.99. If not, we recommend a starter kit at \$119.95 consisting of the timer, two lamp modules and one appliance module. You save \$6. We sell all BSR X-10 Accessories so you can add additional modules as you need them to Time Control your *entire* home.

CIRCLE NO. 38 ON FREE INFORMATION CARD

RadioHisto

30 DAY NO-RISK TRIAL Test the Time Control for 30 days at no risk. If Time Control does not provide the convenience and peace of mind we say it can, or for *any* reason, return it to us. We will promptly refund your purchase price. What have you got to lose?

WARRANTED FOR ONE FULL YEAR

Time Control is an all solid state unit. It should provide you with many years of trouble-free service. If in the unlikely event anything should go wrong during one full year, it is factory warranted by a sizable company, BSR.

HURRY! QUANTITIES ARE LIMITED

When we were given the opportunity to introduce Time Control in this country, we jumped at the chance. We also knew quantites would be limited this year. BSR has set aside quantities of Time Controls for us. But there may not be enough. So to be assured of being one of the first to get your Time Control—Don't wait, order now!


TO ORDER your Time Control Simply fill out the coupon and send it along with check or money order to the address below. For even faster service credit card customers can call: Toll Free 1-800-527-7066; in Texas call collect: 1-214-349-3120

•	MEDIA MARKETING 10155-9 Plano Road • Dallas, TX 75238 YES! Send meTimer(s) only at \$74.99, add \$2.50 shipping, handling & insurance. Save \$6.00. Send meTime Control Kit(s) at \$119.95 (includes 1 timer, 2 lamp, and 1 appliance module). Add \$3.50 shipp- ing, handling & insurance. Send me the following modules. Add \$1.00 shipping & handling. Lamp Modules at \$15.99 Appliance Modules at \$15.99 Wall Switch Module at \$17.99 Texas residents add 5% sales tax.
	Ask for other BSR X-10 Accessory Prices
	NameAddress City StateZip Check or money order enclosed. Charge to: CMastercharge CVisa Acct. #
	Expires
	Signature
	Order Toll Free: 1-800-527-7066 In Texas Call: 1-214-349-3120 collect
	 MMI-1980 PE-100

memory that can hold times for up to nine processing steps and an enlarger step while an auto-step function sequences the timer. A 4-digit LED display times to 99 minutes and 59 seconds or to 999.9 seconds. A touch-control switch turns off LEDs and backlighting for complete darkness. Four alarm settings of 1-, 30- or 60-second intervals, selectable in any combination, are also provided. Enlarger and safelight outlets alternate; if an optional PTA-1500-3 Auxiliary Outlet accessory is used to connect the timer to an external device (color drum, etc.), the PT-1500 turns on the auxiliary outlet during countdowns in the process mode. The front panel is impervious to darkroom chemicals. Remote control of the start or focus is provided by an optional PTA-1500-1 foot switch, or both controls can be operated with the optional PTA-1500-2 foot switch. \$119.95.


CIRCLE NO. 90 ON FREE INFORMATION CARD

Panavise Work Station



Panavise Products, Inc. has amalgamated four of its component products—the Model 300 Standard Base, the Model 312 Tray Base Mount, the Model 315 Circuit Board Holder, and the Model 371 Solder Station—into

Graphics Plotter



Strobe's Model 100 combined alphanumerics and graphics plotter is a drum-type system that uses 4-phase stepping motors to achieve 0.004-inch (0.1 mm) motions on each axis. It accepts any 8'/2'' by 11'' paper and a variety of conventional pens. An interactive digitizing mode enters pen data

its new Model 324 Panavise Work Center. The unit simplifies construction of electronic projects by holding a circuit board to be worked on at any convenient angle. The Tray Base Mount portion of the Panavise Work Station provides several storage trays in which hardware and electronic components can be stored temporarily. The Solder Station includes a heatdissipating soldering-iron holder and a solder-spool holder. \$49.95.

CIRCLE NO. 96 ON FREE INFORMATION CARD

JRC Synthesized Communications Receiver

Japan Radio Company's Model NRD-515 general-coverage communications receiver tunes continuously from 100 kHz to 30 MHz in 100-Hz increments. Its PLL synthesizer is said to drift less than 50 Hz/hour. The dual-conversion receiver employs an upverter (70.455-MHz first i-f), passband tuning, and a photo-chopper

dbx Tape Noise Reducer



Model 224 Type II, a noise-reduction system from dbx, provides up to 40 dB increase in usable dynamic range in tape recording, and can decode db \mathbf{x} encoded phonograph discs as well. Capable of encoding and decoding simultaneously, it provides full monitoring capability with three-head recorders. It can also be used with twohead decks. A unique rms detector is said to measure the program's dynamic content and set the gain of a voltage-controlled amplifier to perform compression and expansion during recording and playback. Compression and expansion ratios are 2:1 and 1:2 (fixed), dynamic range is 110 dB, frequency response is 30 to 20,000 Hz ± 1 dB, and THD and IM are typically 0.5% and 0.2%. \$275.

CIRCLE NO. 95 ON FREE INFORMATION CARD

into the computer. The software package allows for flexible alphanumeric generation, variable character sizes, horizontal and vertical character strings, 90° character rotation, and vector plotting. It works with most versions of BASIC and FORTRAN. Demonstration software is also provided. The plotter comes with assembly language support for 8080, 8085, Z-80 and 6502 machines (source listings and flowcharts are provided) and the printer requires two 8-bit parallel ports and one 8-bit input port. Interfaces for the TRS-80, Apple II, CBM, PET, and S-100 machines are available (RS-232 and IEEE 488 bus systems in the near future). \$680.

CIRCLE NO. 97 ON FREE INFORMATION CARD

tuning dial that's claimed to eliminate backlash and "play." Two tuning rates are available—10 kHz per rotation of the tuning knob or +200 or -200 kHz per step by means of an UP/DOWN paddle switch. Included in the unit are a switchable 10- or 20-dB




r-f attenuator, variable bfo, LSB/ USB/RTTY offsets, four selectivity positions (two supplied, two optional), a noise blanker, switchable age, RIT, S meter, and a six-digit LED frequency readout. Rated sensitivity for 10 dB (S+N)/N is 0.5 μ V CW/SSB, 2 μV AM from 1.6 to 30 MHz; 2 μV CW/SSB, 6 µV AM, from 100 kHz to 1.6 MHz. Image and i-f rejection is said to be 70 dB, audio output 1 watt into 4 ohms. An optional Model NDH-515 memory unit makes possible storage of and quick access to 24 often-monitored frequencies. Other options include two narrow i-f filters for CW reception and a matching speaker. Receiver, \$1,395; memory unit, \$250; 300-Hz crystal filter, \$70; 600-Hz mechanical filter, \$50; and matching speaker, \$42.50. Address: Gilfer Assoc., Inc., P.O. Box 239, Park Ridge, NJ 07656.

TV Splitter/Switcher

"The Switcher" from Fidelitone is an r-f splitter/switcher that provides an interface between a standard TV receiver, video cassette recorder (VCR), and cable/pay TV "premium device."

Beckman brings a new dimension to hand held Digital Multimeters



True RMS capability at an affordable price

Now you can measure the exact power content of any signal – regardless of waveform. Beckman delivers the new TECHTM 330 multimeter with true RMS capability and many more fine performance features for just \$200.

Unlike the common average responding multimeters calibrated to measure only sine waves, the TECH 330 with true RMS capability gives you accurate readings of both sine and non-sine waveforms.

True RMS makes a significant difference in accuracy when measuring switching power supplies, flyback power circuits, SCR or TRIAC controlled power supplies or any other circuit generating a non-sine signal.

The TECH 330 also accurately measures the entire audio band up to 20 kHz. But that's not all you can expect from Beckman's top-of-the-line multimeter.

Measurement Comparison Chart				
Waveferms (Peak = 1 Volt)	Average Responding Meter	Beckman TECH 330	Correct Reading	
Sine Wave	0.707V	0.707V	0.707V	
Full Wave Rectified Sine Wave	0.298V	0.707V	0.707V	
Half Wave Rectified Sine Wave	0.382V	0.500V	0.500V	
Square Wave	1.110V	1.000V	1.000V	
Triangular Sawtooth Wave	0.545V	0.577V	0.577V	

You also get 0.1% basic dcV accuracy, instant continuity checks, 10 amp current ranges, a separate diode test function, 22 megohm dcV input impedance, and an easy-to-use rotary switch.

With so much capability in hand, you'll be able to depend on the TECH 330 for a long time. That's why Beckman designed it tough enough to go the distance.

Enclosed in a rugged water-resistant case, the TECH 330 can take a 6-foot fall onto concrete and still perform up to spec. And to further ensure reliable, trouble-free operation, the TECH 330 gives you 1500 Vdc overload protection, RF shielding, 2000-hour battery life, gold switch contacts, and fewer electronic components to worry about.

Add another dimension to your world of electronics. Visit your Beckman distributor today for more information on the TECH 330 and Beckman's complete line of digital multimeters, starting at \$110.

To find out which of our 500 distributors is nearest you, call: (714) 993-8803 or write Beckman Instruments, Inc., Electro-Products Group, 2500 Harbor Boulevard, Fullerton, CA 92634.

BECKMAN

Using The Switcher, the TV receiver can be tuned to the output channel of the VCR, premium TV device, or directly to the cable system or antenna. Thus, one can watch one channel on the receiver while recording another channel on the VCR. Three r-f cables are provided with the device to simplify installation. Specifications: isolation, greater than 50 dB; shielding, greater than 45 dB; loss between CATV connection and CATV device, less than 4 dB; loss to VCR and direct connection to TV receiver, less than 9 dB. Address: Fidelitone Inc., 3001 Malmo Rd., Arlington Heights, IL 60005.

Thorens Belt-Drive Turntable



A dc-motor/belt-drive system, with motor mechanically isolated from the chassis, is featured in Thorens' new



There's only one originate/answer modem that gives you the performance and reliability of a direct connect modem with the portability and price of an acoustic. Novation's new D-Cat.

D-Cat is the only direct modem that's FCC approved for handset jack connection with any modular phone. Use it at home or at work on a 50-pin, six line business phone. Talk to D-Cats, Cats, or any other Bell 103 compatible modem.

D-Cat also has all the features you want: full duplex capability, voice/data

monitor, up to 20 dB performance improvement over acoustic, hold function, privacy button, self-test, and a remarkable price. Only \$199.

But best of all, it's from Novation. The recognized world leader in personal communications.



Available at Avnet Electronics, Hamilton Electro, Hamilton Avnet, Kierulff Electronics, Byte Shops, Computerland, and your local computer store. Novation, Inc., 18664 Oxnard Street, Tarzana, California 91356

abon, mc., 18664 Oxnard Street, Jarzana, Cantornia 913

CIRCLE NO. 43 ON FREE INFORMATION CARD

Model TD 115 turntable. A loadcompensating circuit in the motor's servo system detects load variations and compensates to maintain accurate 331/3- or 45-rpm speed. The included Model TP 30 tonearm (with TP 70 cartridge wand) has an antiskating force applied with repelling magnets. Tonearm friction is reduced to less than 15 mg via jeweled pivot bearings that are, in turn, protected by a spring loading system. Shutoff is automatic at end of play. An "orthoinertial" suspension damps external shocks. Specifications: wow and flutter, approximately 0.05% (DIN 45507); rumble, -48 dB unweighted, -64 dB weighted (DIN 45539); pitch control, $\pm 6\%$; effective tonearm mass, 7.5 grams; cable capacitance, 230 pF $\pm 10\%$; 1.3-kg zinc-alloy turntable platter. \$435.

CIRCLE NO. 98 ON FREE INFORMATION CARD

RS-232 Data "Sponge"

The Micro-Sponge, an RS-232 version of the famous Exatron Stringy Floppy, connects to the RS-232 port of any computer and can store up to 80 kilobytes on a 75-foot-long stringy floppy wafer. Baud rates are selectable between 300 baud and 76.8 kilobaud. The software protocol consists of Read, Write, Go to Beginning of Tape, and Space File Forward. Rewind is unnecessary due to the Wafer's continuous-loop design. The sponge buffers up to 1000 bytes in internal RAM before writing out to the wafer and requires 4.5 seconds to transfer 5.3K bytes at 9600 baud, and 24 seconds to locate the beginning of the tape. \$349.

CIRCLE NO. 99 ON FREE INFORMATION CARD

Digital Capacitance Meter



The Micro-C PROBE from International Instrumentation Inc. is a microprocessor (6502) based digital capacitance meter having a range from 0.1 pF to over 100 F full scale, a resolution of 0.1 pF, and a claimed accuracy of 0.1%. Auto ranging and auto zero are featured. Readout annunciators are provided for pF, nF, μ F, mF and F. The display is four-digit LCD. Average testing time is 1/10 second, while maximum time for 100 μ F is 3/10 second. An optional multiple-limit comparator allows up to 16 sets of limits to be used. A 16-key keypad is used for operator control and entry. \$299.95.

CIRCLE NO. 100 ON FREE INFORMATION CARD

We've got it all together.



Weller





Nicholson



Boker Crescent Lufkin Nicholson Weller, Wiss Xcelite

Take a quick look round this ad and you'll agree that "All together" is no exaggeration. Whether you're making or mending, cutting or joining, measuring or stripping, there's a Cooper tool that's just right for the job. Don't take chances on tools. Specify Cooper and get 'em right the first time!







from Cooper The Toolmaker.



The Cooper Group BOKER*CRESCENT*LUFKIN*NICHOLSON*WELLER*WISS*XCELITE* PO, Box 728, Apex, North Carolina 27502 Tel (919) 362-7511. Telex: 576497.

CIRCLE NO. 16 ON FREE INFORMATION CARD

nericanRadioHistory.Com

NRI will train you at home to be an electronics professional in the growing world of communications.

Learn to service, repair, and install everything from microwave antennas to two-way radios... from radar sets to TV transmitters.

> **TV Tape Recorders**





TV Broadcasting



Antenna Systems



Marine Communications



Aviation Communications & Navigation Systems



Direction Finders, Loran

mericanRadioHistory.Com

No other home-study course gives you such complete, professional training in so many fields of communication. No other gives you the actual bench training with kits and demonstration units specially designed for learning. Only NRI gives you the thorough preparation and training you need to achieve professional competence in the wide world of communications.

Learn at Home in Your Spare Time

Learn at your own pace, right in your own home. There's no need to quit your job or tie up your evenings



Mobile Radio



Aircraft Guidance & Landing Systems



Microwave Relay

with night classes. No time or gas wasted traveling to school...NRI brings it all to you. You learn with NRI-pioneered "bite-size" lessons and proven, practical "power-on" training.

Build Your Own 2-Meter, Digitally Synthesized VHF Transceiver

NRI training is "hands-on" training. You get honest bench experience as you build and test this industrial-quality two-way radio and power supply. You reinforce theory lessons as you induce and correct faults, study individual circuits and learn how they interface with others. Or, at your option, you can train with a fully-assembled forty-channel mobile CB and base-station power supply converter.

You also build and keep for use in your work a transistorized volt-ohm



CB Radio

nericanRadioHistory.Com



AM & FM Broadcasting

meter and digital CMOS frequency counter. NRI even gives you special lessons to get your Amateur License so



you can go on the air with your VHF transceiver.

FCC License or Full Refund

In all, you get 48 lessons, 9 special reference texts, and 10 training kits...the training you need to become a professional. And NRI includes training for the required FCC radiotelephone license examination. You pass or *your tuition will be refunded in full*. This money-back agreement is valid for six months after the completion of your course.


Free Catalog, No Salesman Will Call

NRI's free, 100-page full-color catalog shows all the equipment you get, describes each lesson and kit in detail, tells more about the many specialized fields we train you for. It includes all facts on other interesting areas like TV and audio servicing or digital computer electronics. Mail the postage-paid card and see how we can make you a pro.

If the card has been removed, write to:



NRI Schools McGraw-Hill Continuing Education Center 3939 Wisconsin Ave. Washington, D.C. 20016



Notes on Sound and Hearing

HOW is a high-quality audio component to be distinguished from one that is mediocre? According to current practice, two methods are available: (1) Measure its input and output signals and verify that the relationship between them is correct or at least acceptable. (2) Set the component up as part of a system and listen to it, possibly comparing it to another unit of the same kind.

Though these methods are to a degree complementary, each contributing information inaccessible to the other, great controversy has arisen concerning their relative merits. One school of thought holds that every measurable approach to the ideal situation in which the output signal of a device is identical to its input (except possibly for level) constitutes an improvement. A second viewpoint considers measurements virtually meaningless, insisting that sensitive and properly trained ears can make discriminations that test equipment cannot. Fairly recently, members of the engineering community have begun to examine the subjective response scientifically. It is just possible that research of this kind will eventually reconcile these antagonistic positions.

Objectifying the Subjective. At the London convention of the Audio Engineering Society, held in late February of this year, Stanley P. Lipshitz and John Vanderkooy of the University of Waterloo in Canada delivered a paper describing some of their research into this subject. They postulate that certain conditions must be met for subjective tests to be meaningful to others: (1) They must be conducted by technically competent people who know how to keep external effects, subtle or obvious, from influencing the outcome. (2) Linear differences (frequency and phase response, acoustic polarity, and level) must be accounted for before conclusions can be reached about nonlinear differences. (3) The subjective judgement must be simple, as, for example, distinguishing between two components. (4) The test must be blind or, preferably, double blind. Lipshitz and

By Harold A. Rodgers Executive Editor

Vanderkooy go on to advocate the use of A/B switch-boxes, allowing that the box itself can be tested for intrusive effects.

audio

One significant pitfall warned against by these authors is reliance on listener preference. It has been observed that, in some circumstances, listeners asked to choose between two components will prefer the one with higher distortion. Reliance on commercially available program material as a test signal can also lead to false results. This can be especially true when qualities such as "ambience" and "imaging," which are as much or more properties of the source material as are the reproduction equipment under consideration.

In evaluating results, the authors point out, it is important to distinguish between audible and significant differences. A difference can be shown to be audible when, after a sufficiently large number of trials, statistical analysis shows that the listeners participating in the test can make a discrimination with a frequency better than would occur by chance. But an error that can be easily corrected, as by equalization, or that would be likely to go unnoticed outside the laboratory (e.g., a frequency response error of 0.5 dB) could well be deemed insignificant.

The conclusion of this paper states that the authors have not encountered any audible phenomena for which they could not measure a possible cause. Further, they found that they could easily measure differences that were not audible. Level differences as small as 0.2 dB were shown to be audible if present over a wide enough bandwidth.


Investigation of the audibility of nonlinear distortion showed that crossover distortion in a Class B amplifier is not as audible as many people think. With a sine-wave test signal, crossover distortion was detectable at a level that averaged about 0.1%. When a music signal was used, the threshold rose to about 1%. Interestingly, solo piano is most sensitive to the effects of crossover distortion, which is heard in this case, as noise modulation.

Amplifier Clipping. A paper prepared for the same convention by Drs. P.A. Fryer and Gareth P. Millward of Rank Hi Fi in England investigated the matter of amplifier clipping and offered the surprising conclusion that it is often more problematic for the loudspeakers than for the listeners. Using a test setup that allowed controlled amounts of clipping to be added to the program material before it reached the power amplifier (which was never permitted to clip), these researchers tested for the audibility of clipping, using various test signals and different musical selections played at sound pressure levels (SPL) from 85 to 105 dBA. Clipping was quantified according to the fraction of the total duration of the program segment over which it occurred. Thus, a clipping level of 1% for a five-second selection would denote 50 ms of clipping.

It was found that white noise can be clipped with little change in perceived quality other than in level. Sine waves, on the other hand, show audible change quite readily. The authors suggest that the less a signal resembles a sine wave and the more it is like white noise, the less it will change in tonal quality when clipped.

On loud classical music, clipping was just detectable in the range of 1-4% over the whole passage and 7-15% on peaks, with the threshold falling as the level increased. Listeners did not, however, find the effect seriously objectionable until levels of 5% on average and 20% on peaks were exceeded. With direct musics difference the series of the

With disco music, clipping became



Six new Scanners! New 800 MHz!

Communications Electronics," the world's largest distributor of radio scanners, welcomes the addition of Fanon to our product line. Fanon introduces two new high performance hand-held scanners. More importantly, Fanon has a complete selection of useful accessories to compliment their Slimline models.

Electra Company, manufacturers of Bearcat brand scanners introduces three new scanners including a model that can monitor the exciting 800 MHz. band. The new Bearcat models will be available Fall, 1980, so reserve your scanner now!

A new product made by Electra, the Freedom Phone® is now available from CE. This is the ultimate cordless extention phone that can make and take your calls.

Bearcat[®]300

The Ultimate Synthesized Scanner! Allow 90-120 days for delivery after receipt of

Andow 90° rouge to the high demand for this product. List price \$519.95/CE price \$339.00 4-Band, 50 Channel • Service Search • No-crystal scanner • AM Aircraft and Public Service bands. • Priority Channel • AC/DC Bands: 32-50, 118-136 AM, 144-174, 421-512 MHz. The new Bearcat 300 is the most advanced automatic scanning radio that has ever been offered to the public. The Bearcat 300 uses a bright green fluorescent digital display, so it's ideal for mobile applications. The Bearcat 300 now has these added features: Service Search, Display Intensity Control Hold Search and Resume Search keys Separate Band keys to permit lock-in/lock-out of any band for more efficient service search.

Bearcat® 250 List price \$419.95/CE price \$279.00

List price \$413,95/CE price \$279,00 50 Channels • Crystalless • Searches Stores • Recalls • Digital clock • AC/DC Priority Channel • 3-Band • Count Feature. Frequency range 32-50, 146-174, 420-512 MHz. The Bearcat 250 performs any scanning function you could possibly want. With push button ease you can program up to 50 channels for automatic monitoring.

Bearcat[®] 220 List price \$419.95/CE price \$279.00

Aircraft and public service monitor. Frequency range 32-50, 118-136 AM, 144-174, 420-512 MHz. The Bearcat 220 is one scanner which can monitor all public service bands plus the exciting AM aircraft band channels. Up to twenty frequencies may be scanned at the same time.

Bearcat[®] 211

List price \$349.95/CE price \$229.00 Frequency range: 32-50, 146-174, 420-512 MHz. The Bearcat 211. It's an evolutionary explosion of features and function. 18-channel monitoring. With nocrystal three-band coverage. Dual scan speeds. Color-coded keyboard. Even a digital clock. All at a modest price. More scanning excitement than you bargained for.

NEW! Bearcat[®] 210XL This is a new model. Shipments will begin in Fall, 1980. List price \$319.95/CE price \$219.00 18 Channels • 3 Bands • Crystalless Frequency range: 32-50, 144-174, 421-512 MHz. The Bearcat 210XL scanning radio is the second gener-tice of the world's best colling on control was program. ation of the world's best selling crystalless program-mable scanner-the Bearcat 210. It has almost twice the scanning capacity with 18 channels plus dual scanning speeds and a bright green fluorescent display.



Bearcat® 210 Dear Cat 210 List price \$319.95/CE price \$209.00 10 Channels • 3 Bands • Crystalless Frequency range: 32-50, 146-174, 420-512 MHz. Use the simple keyboard to select the 10 channels to be scanned. Automatic search finds new frequencies. The 210 features patented selectable scan delay, push button lockout, single antenna, patented track tuning,

AC/DC operation. With no crystals to buy. Ever! NEW! Bearcat® 160 This is a new model. Shipments will begin in Fall, 1980. List price \$279.95/CE price \$199.00

List price \$273:357CE price \$199.00 16 Channels • 3 Bands • AC only • Priority Dual Scan Speeds • Direct Channel Access Frequency range: 32-40, 144-174, 440-512 MHz. The Bearcat 160 presents a new dimension in scanning form and function. form and function. The keyboard is smooth. No buttons to punch. No knobs to turn. Instead, finger-tip pads provide control of all scanning operations, including On/Off, Volume and Squelch. Green easy to read fluorescent display. Requires (2) 9 Volt batteries to retain memory when disconnected from AC Power.

Bearcat[®] 12

List price \$179.95/CE price \$119.00 10 Crystal Channels • 3 Bands • AC or DC Frequency range: 33-48, 146-174, 450-512 MHz. More features, more channels, more action. The Bearcat 12 has automatic squelch, individual lockout and more.

NEW! Bearcat® 5/800 MHz The world's first 800 MHz. scanner! This is a new model. Shipments will begin in Fall, 1980. List price \$179.95/CE price \$129.00

A Crystal Channels • 4 Bands • AC only Frequency range: 33-50, 144-174, 440-512, 806-870 MHz. The Bearcat 5/800 MHz is the only scanner on the market today that offers coverage of the 800 MHz. public service band and the other public service bands. Individual channel lockout. Scan Delay. Manual Scan.

Bearcat[®] 5

List price \$129.95/CE price \$94.00 8 Crystal Channels • 3 Bands • AC only Frequency range: 33-50, 146-174, 450-508 MHz. The Bearcat 5 is a value-packed crystal scanner built for the scanning professional — at a price the first-time buyer can afford. Individual lockout switches.

Bearcat[®] Four-Six ThinScan[™] List price \$179.95/CE price \$119.00 Frequency range: 33-47, 152-164, 450-508 MHz. The incredible, new Bearcat Four-Six Thin Scan[™] is like having an information center in your pocket. This three band, 6 channel crystal controlled scanner has patented Track Tuning on UHF. Scan Delay and Channel Lockout. Measures 2¾ x 6¼ x 1." Includes rubber ducky antenna.

NEW! Fanon Slimline 6-HLU List price \$169.95/CE price \$109.00 Low cost 6-channel, 3-band scanner! The new Fanon Slimline 6-HLU gives you six channels of crystal controlled excitement. Unique Automatic Peak Tuning Circuit adjusts the receiver front end for maximum sensitivity across the entire UHF band. Indi-vidual channel lockout switches. Frequency range 30-50, 146-175 and 450-512 MHz. Size 2% x6% x 1/ Includes rubber ducky antenna. Order crystals for each channel.

NEW! Fanon Slimline 6-HL

NEW: FallOIT Similar Commercial List price \$149.95/CE price \$99.00 **6-Channel performance at 4-channel cost!** Frequency range: 30-50, 146-175 MHz. If you don't need the UHF band, get this model and save money. Same high performance and features as the

model HLU without the UHF band. Order crystal certificates for each channel.

OTHER SCANNER ACCESSORIES

\$12.00 SP50 AC Adapter \$12.00 \$15.00 \$15.00 \$15.00 \$18.00 \$15.00 \$15.00 \$6.00 \$4.00 \$3.00 \$4.00 Add \$3.00 shipping for all accessories ordered at the same time.

INCREASED PERFORMANCE ANTENNAS you want the utmost in performance from your If Scanner, it is essential that you use an external antenna. We have six base and mobile antennas specifically designed for receiving all bands. Order #A60 is a magnet mount mobile antenna. Order #A61 is a gutter clip mobile antenna. Order #A62 is a trunk-lip mobile antenna. Order #A63 is a ¾ inch hole mount. Order #A64 is a ¾ inch snap-in mount, and #A70 is an all band base station antenna. All antennas are \$30.00 and \$3.00 for UPS shipping in the continental United States.

TEST ANY SCANNER FREE

Test any scanner purchased from Communications Electronics" for 31 days before you decide to keep it. If for any reason you are not completely satisfied, return it in original condition with all parts in 31 days, for a prompt refund (less shipping/handling charges and rebate credits).

CIRCLE NO. 1 ON FREE INFORMATION CARD

NEW!Regency®: M400

List price \$379.95/CE price \$259.00 30 Channel • Synthesized • Service Search Digital clock • Digital timer • M100 styling Search/Store • Priority Channel • AC/DC Frequency range: 30-50, 144-174, 440-512 MHz. The new Regency M400 is a compact programmable FM monitor receiver for use at home or on the road.

OTHER REGENCY® SCANNERS Aircraft Touch 720-A..... \$229.00 Touch K100..... \$199.00 Touch M100.....\$199.00

NEW! Telephone Products Electra's cordless Freedom Phone does everything

an ordinary phone does and more. Because it is cordless you can take it anywhere, inside or outside-on the patio, by the pool, in the garage, in the workshop...even next door at the neighbor's.

Model FF-500 has pushbutton dialing. Rechargeable ni-cad batteries included. Battery low light. Secure feature. Telescopic antenna. Your cost is \$179.00. Model FF-1500 has the same features as the FF-500 but also includes a charger/cradle that allows the phone's handset to be recharged away from the base station. Your cost for this cordless phone is \$199.00. The model FF-3000 has all the standard features (except charger/cradle) plus interchangeable telescop ic and rubber ducky antenna. Redial feature. Belt clip. Carrying case. Greater range. Your cost is \$229.00.

World Scanner Association[™] The WORLD SCANNER ASSOCIATION is spon-sored as a public service by Communications Electronics.[™] When you join, you'll receive a quarterly newsletter with scanner news and fea-tures. You'll also get a wallet I.D. card, an Official WSA Membership Certificate, and more. FREE classified add for morehers as you get setted classified ads for members so you can contact other scanner owners when you want to sell or buy a scanner. FREE membership in the WSA Buyer's Co-op. Your Co-op membership will allow you to get special discounts on scanners and scanner related products. Since the WSA Buyer's Co-op gives you group purchasing power, you can easily pay for your membership dues the first time you make a Co-op purchase. To join, send \$12.00 (\$17.00 outside U.S.A.) for your membership materials.

BUY WITH CONFIDENCE

To get the festest delivery from CE of any scanner, send or phone your order directly to our Scanner Distribution Center." Be sure to calculate your price using the CE prices in this ad. Michigan residents please add 4% sales tax. Written purchase orders are accepted from approved goverment agencies and most well rated firms at a 10% surcharge for net 30 billing. All sales are subject to availa-bility. All sales on accessories are final. Prices and specifications are subject to change without notice. Out of stock items will be placed on backorder automatically unless CE is instructed differently. International orders are invited with a \$10.00 surcharge for special handling in addition to shipping charges, All shipments are F.O.B. Ann Arbor, Michigan, No COD's please. Non-certified and foreign checks require four weeks bank clearance.

Mail orders to: Communications Electronics Box 1002, Ann Arbor, Michigan 48106 U.S.A. Add \$6.00 per scanner or phone product for U.P.S. ground shipping, or \$12.00 for faster U.P.S. air shipping to some locations. If you have a Master Charge or Visa card, you may call anytime and place a credit card order. Order toll free in the U.S.A. 800-521-4414. If you are outside the U.S. or in Michigan, dial 313-994-4444. Dealer inquiries invited. All order lines at Communications Electronics" are staffed 24 hours.

WSA," Scanner Distribution Center" and CE logos are trademarks of Communications Electronics."

Bearcat and Freedom Phone are federally registered trademarks of Electra Company, a Division of Masco Corporation of Indiana.

‡ Regency is a federally registered trademark of Regency Electronics Inc.

Copyright*1980 Communications Electronics"



COMMUNICATIONS **ELECTRONICS**[™] 854 Phoenix Box 1002 Ann Arbor, Michigan 48106 U.S.A. Call TOLL-FREE (800) 521-4414 or outside U.S.A. (313) 994-4444

We're first with the best." far more tolerable. Listeners did not notice it until it reached 6-16% average and 12-28% on peaks, and were not disturbed by it until it reached 23-30% average and 33-36% on peaks.

Since clipping of a signal can raise the amount of power an amplifier delivers, a loudspeaker can be placed at considerable risk if the higher power is permitted to occur for a substantial length of time. The danger is compounded by the fact that listeners may not detect clipping audibly and may not reduce the level in time.

Sound Pressure Levels and Health. Damage to one's hearing is not the only risk associated with exposure to high SPLs, according to *The Mind and Sound*, a paper written by Martin Polon of UCLA, also for the London AES convention. Actually, the title is somewhat misleading, as the paper shows many of the effects of such exposure to be physiological and not just psychological. In particular, Polon states that blood levels of hormones associated with stress have been shown to double or triple after prolonged exposure to loud sounds.



By Harold A. Rodgers Executive Editor

HANDEL: Water Music Suite; Air from Concerto Grosso Op. 6, No. 12. J.S. BACH: Air for the G String. PA-CHELBEL: Canon in D. Zoltan Rozsnyai conducting the Philharmonica Hungarica. M & K RealTime Re-cords RT 206 (dbx PS-1007). The combination of dbx-encoded disc plus digital master tape is truly amazingeven to the point of being a little unsettling at times. There's a tiny 'thud" as the stylus settles into the lead-in groove and then silence . . . then music coming at you from out of nowhere. At least in the concert hall there's a sudden hush when things are about to get goingand you can see the conductor.

First-rate playing and ensemble are in evidence in the *Water Music Suite*, with the horns producing an especially lovely tone. This, however, makes it all the more frustrating that authenticity is given such short shrift. This "Water Music" bears only a slight resemblance to anything penned by He cites deleterious effects on the endocrine, reproductive, circulatory, and nervous systems.

The SPLs attributed to concerts of "new wave" and "punk rock" music are surprisingly high, reaching 125-135 dBA consistently. It is said that, of 39 concerts surveyed in Los Angeles over a six-month period, only two had SPLs below 120 dBA.

Numerous deleterious effects are associated with such high sound levels and the physiological stress they create. Constriction of peripheral blood vessels with an accompanying rise in blood pressure and elevated levels of cholesterol and triglycerides has been shown to contribute to degeneration of the arteries and the heart muscle itself. In other cases, high levels of epinephrine and norepinephrine due to sonic exposure have been associated with the onset of psychotic episodes. Neural disturbances as severe as epilepsy have been shown to occur in sensitive individuals exposed to bursts of high-level sound.

Sensory dysfunction can occur too. Audio levels on the order of 130 dBA have been shown to cause dizziness,

Handel. Excerpts are taken from Suite No. 1 in F, rearranged in order for some reason, and one number from Suite No. 2 in D is grafted on, with timpani, which are *not* in the original, added. (Suite No. 3 in G is allowed to escape entirely.) The final lapse is that the harpsichord continuo, which is *de rigeur* (Handel would have conducted from the keyboard) is omitted. And Bach and Pachelbel fare no better.

Even granted that this is a "pops"type presentation of baroque music, there is no reason to let performance practice stray so far afield.

SHOSTAKOVICH: Festive Overture: RAVEL: Bolero; GINASTERA: Estancia Ballet Suite; WEINBERGER: Polka and Fugue from "Schwanda". Morton Gould conducting the London Symphony Orchestra. Chalfont SDG 301 (dbx PS-1019). This is another pops" concert recorded in digital cum dbx, and the sonic result is equally amazing-in fact more so, as the orchestrations are more colorful. The hit of the disc is, of course, the redoubtable—if somewhat over-familiar-Bolero. Gould gives this piece the "funkiest" performance I've yet heard, emphasizing jazzlike turns of phrase and timing. I don't know what Ravel would think about this, but it seems to work very well.

What is particularly interesting about this reading is that it lets you hear details of the scoring. Frequently, the melody is taken by what sounds like a familiar instrument, but not quite. On this recording you can hear the familiar instrument with one of its vertigo, and uncontrollable movements of the eyes. Other visual disturbances may include narrowing of the field of vision, loss of visual acuity, changes in color perception, and reduction of night vision. Polon points out that some people experience these effects at levels as low as 95-100 dBA and suggests that driving an automobile with the stereo system producing SPLs of this order may be questionable in terms of safety.

Overexposure to loud sound, according to the paper can also interfere with sexual and reproductive functioning. In particular, it has been shown that stress induced on a pregnant woman in this fashion can affect the developing fetus, often posing considerable risk. As a final point, it is suggested that changes in brain chemistry caused by high SPLs may cause sleep disturbances if exposure occurs close to bedtime.

Certainly, this paper brings to light some startling facts that should be investigated further. In the meantime, a survival kit for discos and rock concerts might well include a sound-level meter and ear protection.

overtones doubled softly by another.

The other works also seem well performed. Execution is precise and spirited, with brilliant orchestral color.

W. A. MOZART: Two Concertos for Flute and Orchestra: G major, KV 313; D Major, KV 314. Andante in C Major, KV 315. András Adorján, flute; Hans Stadlmair conducting the Münchener Kammerorchester. Denon PCM OX-7180-ND. According to the liner notes, András Adorján studied with Jean-Pierre Rampal, and his tone certainly sounds it. He plays with a big, opulent sound that has a neat vibrato and just enough edge tone to stand out over the orchestra. In fact, it may be just that little touch of brilliance that keeps this big tone from overpowering Mozart's rather delicate phrasing. And this young flutist has even risen to the challenge of preparing his own cadenzas.

Stadlmair, for his part, projects a rather romantic Mozart. Attacks, for example, are scattered in time by just enough to sound "softened," although without disturbing the rhythmic flow. This is by no means objectionable, but for my ear, a little more precision is called for. Part of the problem may be that the recording environment is a bit too reverberant. Nonetheless, these are pleasing performances by highly competent personnel.

Remastered Releases:

NEIL DIAMOND: *Hot August Night.* Mobile Fidelity MFSL 2-024.

EARL KLUGH: *Finger Paintings.* Mobile Fidelity MFSL 1-025.

American Radio History Com

Write and run programs-the very first night-even if you've never used a computer before!

ELE II by Netronic

Own a powerful home computer system, starting for just \$99.95-a price that

nets you up and running the very first night ... with your own TV for a video

display. \$99.95 ELF If includes RCA 1802 8-bit microprocessor addressable to 64k

hytes with DMA interrunt 16 registers ALU 256 hyte RAM full her keyhoard

two digit hex output display, stable crystal clock for timing purposes, RCA 1861

video IC to display your programs on any video monitor or TV screen and 5-slot plug-in expansion bus (less connectors) to expand ELF // into a giant?

Master ELF II's \$99.95 capabilities, then expand with GIANT BOARD . KLUGE BOARO...4k RAM BOAROS...TINY BASIC...ASCII KEYBOARO.

. . and, another great reason for getting your ELF now-

Master This Computer In A Flash!

RCA 1802 will hold any mysteries for you.

canabilities you need!

understand what they're doing.

never used a computer before.

LIGHT PEN. ELF-BUG MONITOR...COLOR GRAPHICS & MUSIC SYSTEM... TEXT EDITOR...ASSEMBLER...DISASSEMBLER...VIDED DISPLAY BOARD

BREAKTHROUGH

Netronics proudly announced the release of

the first 1802 FULL BASIC, written by L.

Sandlin, with a hardware floating point RPN

math package (requires 8k RAM plus ASCII and

video display boards), \$79.95 plus \$2 p&h. Also

available for RCA VIP and other 1802 systems Board includes area for a ROM version.

Regardless of how minimal your computer background is now, you can learn to program an ELF II in almost no time at all. Our Short Course On Micropro

cessor & Computer Programming-written in non-technical language-guides you

through each of the RCA COSMAC 1802's capabilities, so you'll understand

everything ELF II can do ... and how to get ELF II to do it! Don't worry if you've

been stumped by computer books before. The Short Course represents a major advance in literary clarity in the computer field. You don't have to be a computer

engineer in order to understand it. Keyed to ELF II, it's loaded with "hands on

illustrations. When you're finished with the Short Course neither ELF II nor the

In lact, not only will you now be able to use a personal computer creatively.

you'll also be able to read magazines such as BYTE. ..INTERFACE AGE. ..POPU-LAR ELECTRONICS and PERSONAL COMPUTING and July understand the

articles. And you'll understand how to expand ELF II to give you the exact

If you work with large computers, ELF II and the Short Course will help you

\$99.95 ELF II includes all the hardware and software you need to start writing

and running programs at home, displaying video graphics on your TV screen and

designing circuits using a microprocessor - the very first night-even il you've

ELF II connects directly to the video input of your TV set, without any addi

tional hardware, Or, with an \$8.95 RF modulator (see coupon below), you can

ELF II has been designed to play all the video games you want, including a fascinating new target/missile gun game that was developed specifically for ELF II. But games are only the icing on the cake. The real value of ELF II is that it gives you a chance to write machine language programs—and machine language

is the fundamental language of all computers. Of course, machine language is

only a starting point. You can also program ELF II with assembly language and

tiny BASIC. But ELF II's machine language capability gives you a chance to develop a working knowledge of computers that you can't get from running only

Get Started For Just \$99.95, Complete!

connect ELF II to your TV's antenna terminals instead.

Featuring

RCA 1802 COSMAC CPU 1802

ELF II Explodes Into A Giant!

You're up and running with video graphics for just \$99.95 then use low cost add-ons to create your own personal system that rivals home computers sold for 5-times ELF II's low price! -recorded tane cassettes

ELF II Gives You The Power To Make Things Happen! Expanded, ELF II can give you more power to make things happen in the real world than beavily advertised home computers that sell for a lot more money. Thanks to an ongoing committment to develop the RCA 1802 for home computer use, the ELF II products-being introduced by Netronics-keep you right on the outer fringe of today's small computer technology. It's a perfect computer for engineering, business, industrial, scientific and personal applications.

Plug in the GIANT BOARD to record and play back programs, edit and debug programs, communicate with remote devices and make things happen in the outside world. Add Kluge (protolyping) Board and you can use ELF II to solve special problems such as operating a complex alarm system or controlling a printing press. Add 4k RAM Boards to write longer programs, store more and solve more sophisticated problems.

ELF II add ons already include the ELF II Light Pen and the amazing ELF BUG Monitor-two extremely recent breakthroughs that have not yet been duplicated by any other manufacturer.

The ELF-BUG Monitor fets you debug programs with lightening speed because the key to debugging is to know what's inside the registers of the microproces-sor. And, with the ELF-BUG Monitor, instead of single stepping through your programs, you can now display the entire contents of the registers on your TV screen. You find out immediately what's going on and can make any necessary changes.

The incredible ELF II Light Pen lets you write or draw anything you want on a TV screen with just a wave of the "magic wand." Netronics has also introduced the ELF II Color Graphics & Music System-more breakthroughs that ELF II owners were the first to enjoy! **ELF II Tiny BASIC**

Ultimately, ELF II understands only machine language-the fundamental coding required by all computers. But, to simplify your relationship with ELF II, we've introduced an ELF II Tiny BASIC that makes communicating with ELF II a hreeze

Now Available! Text Editor, Assembler,

Disassembler And A New Video Display Board!

The Text Editor gives you word processing ability and the ability to edit programs or text while it is displayed on your video monitor. Lines and charac ters may be quickly inserted, deleted or changed, Add a printer and ELF II can type fetters for you-error free-plus print names and addresses from your mailing list!

ELF It's Assembler translates assembly language programs into hexidecimal machine code for ELF II use. The Assembler features mnemonic abbreviations rather than numerics so that the instructions on your propriams are easier to read-this is a big help in catching errors.

ELF II's Disessembler takes machine code programs and produces assembly language source listings. This helps you understand the programs you are working with . . and improve them when required. The new ELF II Video Display Board lets you generate a sharp, professional

32 or 64 character by 16 line upper and lower case display on your TV screen or video monitor-dramatically improving your unexpanded \$99.95 ELF II. When you get into longer programs, the Video Oisplay Board is a real blessing!

Now Available!

A-D/D-A Board Kit includes L channel (expandable to 4) D-A, A-D converters, \$39.95 plus \$2 postage & handling.

Infg., PILOT Language—A new text-oriented language that allows you to write educational programs on ELF II with speed and ease! Write programs for games...unscram-bling sentences...spelling drills..."fill in the missing word" tests, etc.! PILOT is a must for any ELF II owner with children. PILOT Language on cassette tape, only \$19.95 postpaid! Game Package on cassette tape (requires 4k RAM).

\$9.95 plus \$2 postage & handling.

	Clip Here :	and Attach to Your Order Below!	To Order From Coope
Netronics R&D L 333 Litchfield Ro Yes!! want my own of	td., Dept PE-10 ad, New Milford, CT 06776 computer! Please rush me-	ONE ORDERS ACCEPTED! Call (203) 354-9375	To Drder From Conne Assistance, Etc. (Netronics R&D Ltd., D
kit at \$99.95 plus \$3 postac	ELF II language it s a learning breakthrough for eng ge and aike \$5 posipaid power Obure Metal Cabinet with plexiglas dust \$29 95 plus \$2 50 p&n Jam also enclosing payment (including post the items checked below ¹	Cover lor ELF II (Conn res add tax) age & handling) tor Urisa	333 Litchfield Road, No Please send the items check □ Netronics Stand Alone Terminal Kit, \$149.95 p □ Deluxe Steel Cabinet fo
Iom Pittman's Short Course On Microprocessor & Cor Programming teaches you just about everything there is to about ELF II or any RCA 1802 computer Written in non-tec ALSO AVAILABLE FOR ELF II	o know - 1802 User's Manual and Short Course—all for chnical - \$3 p&h.	bower supply. RCA (Bank #) just \$149.95 plus Account # proorums and produces assembly language source list-	nal In Blue/Black Finis and handling, Video Display Board Kin plus \$3 postage & handl
Light to band by the monto classifier for Charles for Carlo matriculans and a system monitor/editor \$39.95 push of those states and the second states for the second states for the states of the second states and the second states and the states of the second states and the second states and the of the states of the second states and the second states and the states of the second states and the second states and the states of the second states and the second states and the second states and the second states and the second states and the second states and the second states and the second states and the second states and the second states and the second states and the second states and the second states and the second states and the second states and states and the second states and the the second states and states and the second states and the the second states and states and the second states and the the second states and states and the second states and the the second states and states and the second states and the the second states and states and the second states and the type of lower class sect states and states and the second states and states and the second states and states and states and the second states and the second states and states and the second states and states and states and the second states and the	6 variables A-Z, LET, IF, THEN, INPUT PRINT GO TO O SUB RETURN END, REN CLEAR LIST RUN, LOT PEEK PDKE Comes lufly documented and in- uides alphanumeric generation required to display lphanumeric characters directly on your to screen with u additional hardware. Also pays tick-tack toe plus a rawing game that uses ELF II is hex keybaard as a py lick 4 km emory required S14 (45) postpaid D Tom Pittman S Short Course on Timy Basic tor ELF II 5 postpaid D ELF-8UG TM Deluxe. System Monitor on cassette pe Allows' displaying the contents of all registers on our to at any point in your program. Also displays 24 ytes of memory with full addresses blinking cursor	programs and produces assembly language source its: migs to help you understand and improve your programs \$19,55 on cassettle tape \$219,55 on cassettle tape purchased together only \$49,951 (Require Video Dis play Board pusk k memory) □ EUFII Light Pen, assembled & tested \$7,95 plus \$1 p&n □ EUFII connects directly to the video input of your tv set without additional hardware. To connect EUF III to pur aniental etiminals instead, order RF Mediutation; \$8,95 pospia. Are D, D:A Converter Controller Board	 12" Video Monitor (10 bled and tested, \$139.95 RF Modulator Kit (to u: \$8.95 postpaid. 5 amp Power Supply (±8VDC @ 5 amps, p postage & handling. Total Enclosed (Conn. res. By Personal Check Visa Master
sharing signals to mate with almost any computer \$64 95 outs \$2 o&h Deluxe metal cabinet for ASCII Keyboard, \$19,95 with the Display Board kit lets you generate a sharp proteissional 32 or 64 character by 16 line upper and 31 otwer case display no unit viscenon video monitor- dramatically improving your unexpanded \$99 95 LET II and IF its inside ASCII Keyboard cabinet \$80,95 pict \$2 obh Display \$2 obh If its inside ASCII Keyboard cabinet \$80,95 LET III mg BASIC on cassette tape Com- ation and the pict of the pict of the pict of the pict of the pict If its inside ASCII with \$80,95 LET III mg BASIC on cassette tape Com- ation and the pict of the pick of the	14.95 postpaid 14.95 postpaid 15 ext Editor on cassette tape gives you the ability to isert, delete or edit lines and words from you programs whic they are displayed on your video monitor. I Add inner and you can use ELE, 11 to type error-tree letters tius insert names and addresses from you: making list } 19.95 postpain 19.95 postpains into hexidecimal machine code for LF. III use Mnemonic abbreviations for instructions after than numerics, make programs easier to read nd help prevent error \$19.95 postpaid 1 <u>Desseembler on cassette tape takes machine code</u>	Address	Acct. # Signature Print Name Address City State Send Me M



Computer FOR ONLY Ś Q 95

The Netronics ASCII/BAUDOT Computer Terminal Kit is a


The Netronics ASCI1/BAUDOT Computer Terminal Kit is a microprocessor-controlled, stand alone keyboard/terminal requiring no computer memory or software. It allows the use of either a 64 or 32 character by 16 line professional display format with selectable baud rate, RS232-C or 20 ma. output, full cursor control and 75 ohm composite video output. The keyboard follows the standard typewriter configuration and generates the entire 128 character ASCI1 upper/lower case set with 96 printable characters. Features include onboard dired entity, shift lock key, alpha lock jumper, a drive capability of one TTY load, and the ability to mate directly with almost any computer, including the new Explorer/83 and ELF products by Netronics. The Computer Terminal requires no 1/O mapping and includes 1k of memory, character generator, 2 key rollover.

includes 1k of memory, character generator, 2 key rollover, processor controlled cursor control, parallel ASCII/BAUDOT to serial conversion and serial to video processing-fully crystal controlled for superb accuracy. PC boards are the highest quality glass epoxy for the ultimate in reliability and long life.

VIDEO DISPLAY SPECIFICATIONS

VDEO DISPLAY SPECIFICATIONS The heart of the Netronics Computer Terminal is the micro-processor-controlled Netronics Video Display Board (VID) which allows the terminal to utilize either a parallel ASCII or BAUDOT signal source. The VID converts the parallel data to serial data which is then formatted to either RS232-C or 20 ma. current loop output, which can be connected to the serial I/O on your computer or other interface, i.e., Modem. When connected to a computer, the computer must echo the character seceived. This data is received by the VID which processes the information, converting to data to video suitable to be displayed on a TV set (using an RF modulator) or on a vietical sync publes and performs the housekeeping relative to

vertical sync pulses and performs the housekeeping relative to which character and where it is to be displayed on the screen Video Output: 1.5 P/P into 75 ohm (EIA RS-170) • Baud Rate: 110 and 300 ASCII • Outputs: RS232-C or 20 ma. current loop • ASCII Character Set: 128 printable characters---



BAUDOT Character Set: A B C D F F G H I J K L M NO P Q R S T U V W X Y Z · ?: * 3 \$ # () . , 9 0 I 4 ! 5 7 ; 2 / 6 8 Cursor Modes: Home, Backspace, Horizontal Tab, Line Feed, Vertical Tab, Carriage Return. Two special cursor sequences are provided for absolute and relative X-Y cursor addressing Cursur Control: Erase, End of Line, Erase of Screen, Form Feed, Delete • Monitor Operation: 50 or 60Hz (jumper selectable.

Continental U.S.A. Credit Card Buyers Outside Connecticut CALL TOLL FREE 800-243-7428

ecticut Or For Technical Call (203) 354-9375 ept. PE-10

w Milford, CT 06776 ed below-ASCII Keyboard/Computer us \$3.00 postage & handling. or Netronics Keyboard/Termi-sh, \$19.95 plus \$2.50 postage


- alone (less keyboard), \$89.95
- MHz bandwidth) fully assem-
- plus \$5 postage and handling. se your TV set for a monitor),
- Kit In Deluxe Steel Cabinet lus 6-8 VAC), \$39.95 plus \$2

Total	Enclosed	(Conn.	res.	add	sales	tax)	\$
By		(. ,	

	cck Cashiers Check/Money Order
Signature	Exp. Date
Print Name	
Address	
City	
	Zip

Hudio Product of the Month

CHOSEN BY THE EDITORS OF POPULAR ELECTRONICS



Nakamichi High-Com II Noise Reduction System

A sophisticated, two-band compander system based on a special integrated circuit from Telefunken

THE Nakamichi High-Com II noise-reduction system is a consumer version of the professional High-Com system developed in West Germany by AEG-Telefunken. Built by Nakamichi under license, it incorporates a special integrated circuit developed by Telefunken. In many respects High-Com bridges the gap between the ubiquitous Dolby B system and the professional Dolby A noise reduction system used on virtually all master tapes.

Operating in two frequency bands (in contrast to the single-band Dolby B and the four-band Dolby A), High-Com II is said to provide at least 12 dB more noise reduction than Dolby B, plus additional high-frequency headroom on the tape. According to Nakamichi, the total dynamic-range advantage over Dolby B is approximately 20 dB.

At present, the Nakamichi High-Com II is available only as an "addon" accessory that connects between the tape deck and the associated amplifier. It is a low-profile, all-black package measuring $19''W \times 105''$ "D $\times 31'/$ " H and is fitted with "ears" for mounting in a standard EIA rack. High-Com II weighs 11 lb (5 kg). Its suggested retail price is \$420.

General Description. While no circuit details of the Nakamichi

High-Com II are available, its block diagram and operating controls show both its similarity to and differences from the Dolby Noise reduction systems. Like Dolby, it is level sensitive, and a "0 dB" operating reference is established by an internally generated calibration tone.

In use, High-Com II takes over the recording and playback level control functions from the recorder, whose controls should be set to maximum gain. A 400-Hz reference tone is recorded on the tape at a level of 0 dB as indicated on the recorder's meters (it simultaneously reads 0 dB on High-Com's two level meters, which are peak reading and have a 50-dB range). Recording level is calibrated with two back-panel knobs.

With the MODE switch of High-Com II set to PLAY, the tape is played back and the input calibration knobs in the rear of the unit are adjusted for 0-dB readings on its meters. All subsequent level adjustments are made from the front panel of High-Com II with its OUTPUT control and three REC LEVEL controls (individual channel controls and a MASTER gain knob).

According to the markings on the meters of the High-Com II, their 0dB level corresponds to a tape flux of 200 nWb/m (standard Dolby level). Not all tape decks calibrate their meters this way, but this is not a rigorous requirement if the High-Com II has been set correctly for the recorder.

Recording levels are set on the recorder's meters, using the High-Com's controls. (High-Com's own meters react to the unprocessed input signal,) Lacking separate recording and playback electronics, High-Com II must be switched between PLAY and REC by its MODE switch. Also, a second High-Com II unit would be required to monitor the playback output of a three-head deck while recording. A PASS position on the MODE switch bypasses the noise-reducing circuits.

Like Dolby, High-Com II can be affected by leakage of the 19-kHz multiplex pilot carrier into an FM program being recorded. It therefore incorporates a switchable 19-kHz rejection filter. Unlike the Dolby B system, which operates only at high frequencies and is not affected by lowfrequency noise, the Nakamichi High-Com II processes the entire audio range. Therefore, a SUBSONIC filter cutting off sharply below 30 Hz is included. The FILTER switch can be set to OFF, SUBSONIC, MPX, or a combination of the two. The filters also work in the PASS mode. Nakamichi's High-Com II compresses and expands the low and high frequencies separately, using appropriate attack and release times for each band in order to suppress audible side effects, such as "breathing." While Dolby operates only on signals below a certain threshold, High-Com II affects signals only above a threshold level.

The compression slope is 2:1, so that for signals above the threshold

IMMORTAL MUSIC SHOULDN'T BE KEPT ON MORTAL TAPE.

Surfin USA

Good music never dies. Unfortunately, a lot of cassette tapes do. At Maxell, we've designed our cassettes to be as enduring as your music. Unlike ordinary cassettes, they're made with special anti-jamming ribs that help prevent tape from sticking, stretching and tearing.

And Maxell cassettes come with something else you won't find on most others. An unconditional lifetime warranty.

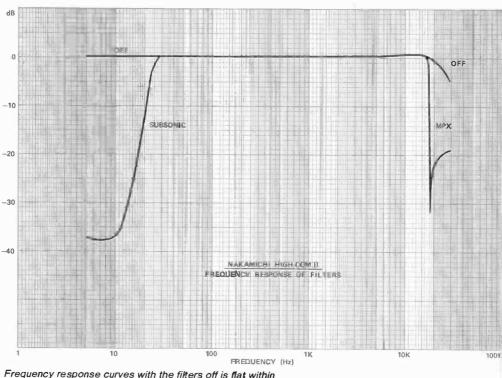
So if you'd like to preserve your old favorites for the years to come, keep them in a safe place. On one of our cassettes.

Gen Ange

IT'S WORTH IT.

CIRCLE NO. 36 ON FREE INFORMATION CARD

audio



Frequency response curves with the filters off is flat within \pm 0.6 dB from 5 to 20,000 Hz. The subsonic filter cuts off below 30 Hz, and the MPX filter notches at 19 kHz.

level (-25 to -45 dB, depending on frequency) a 2-dB level change in the signal appears at the recorder inputs as a 1-dB change. In playback, the inverse operation restores the original dynamic range. The compression range extends above 0 dB (up to at least +10 dB), which has the effect of increasing system headroom, particularly at high frequencies.

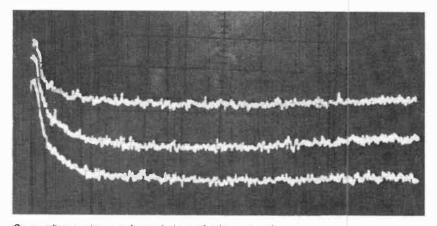
Below the compression threshold High-Com II acts as a linear (1:1) amplifier. This is said to provide further assurance against modulation of background noise by program-level variations. In addition, the separate processing of low and high frequencies minimizes modulation of hiss by low-frequency amplitude envelopes.

Laboratory Measurements. Although we were unable to measure the dynamic operation of the unit (which would have required access to its internal circuits) we did measure static transfer characteristics over a wide range of amplitudes at frequencies of 100 Hz, 1 kHz, and 10 kHz. The results generally confirmed the somewhat idealized plot of encoding and decoding characteristics presented by Nakamichi.

The CAL tone output level was 0.61 volts, and a playback signal of 60 millivolts was sufficient to calibrate the meters of the High-Com II to their 0dB points. Frequency response and filter characteristics were measured in the PASS mode, bypassing the expansion and compression circuits. With the filters OFF, response was flat within ± 0.5 dB from 5 to 20,000 Hz, falling off to -5 dB at 30,000 Hz. Leaving 30 Hz unaffected, the SUBSONIC filter cutoff very sharply below that point, reaching about -37 dB at 10 Hz and below. The MPX filter had no effect at 16 kHz or below, but notched the 19-kHz response to -32 dB, returning to -19 dB at 30 kHz.

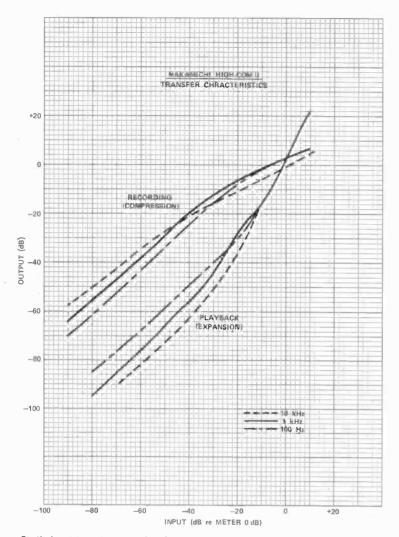
The composite spectrum-analyzer photograph made with a high-quality cassette deck and linear scan from 0 to 20,000 Hz shows the smoothed noise output from a blank but biased TDK SA tape. The upper trace was made with no noise reduction, the middle trace with Dolby B, and the lower trace with the High-Com II set to PLAY (the absolute levels are purely arbitrary). The reduction of the noise level with High-Com II operating is an almost constant 20 dB across the audio range. The 12-dB improvement of High-Com II over Dolby is clearly visible, as is the fact that the Dolby is reducing noise by 9 to 10 dB.

Conventional meter noise measurements using CCIR/ARM weighting do not show such a dramatic difference between High-Com II and Dolby, presumably because the CCIR



Composite spectrum-analyzer photograph of response from 0 to 20,000 Hz with no noise reduction (top), with Dolby B (center) and with High-Com II (bottom). Dolby B reduces noise by 9 to 10 dB, High-Com by about 12 dB more.





Static input-to-output transfer characteristics of High-Com II showing compression and expansion at frequencies of 100 Hz, 1 kHz, and 10 kHz.

weighting discriminates heavily against frequencies below 2 kHz. This, by eliminating hum and rumble, shows the Dolby system to best advantage. High-Com II works at low frequencies too. The weighting clearly diminishes the effect of low-frequency noise reduction performed by High-Com. Even so, the weighted effect of High-Com was 14 dB, 5 dB more than that of Dolby.

User Comment. The real proof of performance of a noise reduction system is its subjective effectiveness, and particularly its freedom from unwanted side effects. High-Com II passed that test with flying colors, eliminating audible noise, for all practical purposes. The total effect is less impressive when FM broadcasts or phonograph records (which may already be contaminated with noise) are used as program sources than with a blank cassette. In the absence of a recorded signal, playback hiss will always be audible if the gain is set high enough. Dolby B will reduce the hiss, perhaps eliminating it at usual listening levels, but at high gain settings it will be audible. High-Com II will remove it almost entirely, except possibly at very high volume levels. In addition, within the range of listening tests we were able to apply, we found no evidence of audible side effects.

audio

An accessory as costly and sophisti-

cated as this will be most in its element extracting the ultimate performance from a top-quality cassette deck, especially when using metal tape (in which case the high-frequency headroom can be used to full advantage). Even with ferric tapes, however, the unit will be very effective. Yet, unless the program material is wide in dynamic range and utilizes this performance, it is unlikely that the benefits of High-Com II will be worth their cost.

To demonstrate the effectiveness and potential of High-Com II, Nakamichi has produced an encoded phonograph record sampler for playback through a High-Com II decoder. To call the sound spectacular would be an understatement! The dynamics, total absence of noise, and lack of "fuzz" or other noise modulation effects are extremely convincing.

On the negative side, the need to manually switch the High-Com II between REC and PLAY modes is annoying, as is the inability to monitor the recording from a three-head machine without a second High-Com II. Finally, the rear-mounted REC and PLAY calibration knobs do the opposite of what one would expect (clockwise rotation decreases gain) with no hint of this given in the instruction manual or on the unit itself. Apparently, the designers, anticipating the need to see the front-panel meter while making the rear-panel adjustments, assumed that the user would reach across the unit to gain access to the knobs. They therefore arranged the controls to rotate as they would on the front panel.

Among noise reduction devices. High-Com II has clear advantages over Dolby B, but there are other payments to be made for this in addition to the cost of the product. First, High-Com II is compatible with no other noise-reduction system, not even other variants of High-Com. Second, undecoded playback is considerably less tolerable with High-Com II than with Dolby B. Yet, when used as its designers intended, the system works so well that many serious recordists will consider these drawbacks minor indeed.-–Julian D. Hirsch.

CIRCLE NO. 101 ON FREE INFORMATION CARD



HEAR WHAT YOU'VE BEEN **MISSING!**

Listen with an 801 Omnisonic Imager,™ a quantum leap forward in sound reproduction!

OMNISONIC IMAGERY" IS HERE!

OMNISONIC IMAGERY" IS HERE! Our innovative state-of-the-art electronics restore the acoustical time-field characteristics and angular sonic positioning of the original recorded signal. The 801 analyzes the nput signal and determines relative positions of instruments and vocals on the original source. They are then placed about the listen ng space creating the physiological sensation of three-dimensional sound – what we call omnisonic imagery" – using only two speakers!* Sound appears to come from many sources within the listening space. A common reaction is to look about for other speakers. And you don't have to sit rigidly fixed at a focal point between the speakers to enjcy the 801! *2 or more speakers! *2 or more speakers!

LIFETIME WARRANTY!

You get a lifetime warranty on the active circuitry and one year on all other components (case and line cord exc uded) provided your 801 is used as specified.

NEW DIMENSIONS IN STEREO AND MONO!

Stereo with an 801 Omnisonic Imager" creates a vivid feeling of "being thera". Depending upon the source, the system and the listener, sound appears to surround you, emanating from well beyond the speakers, above and below, near and far. The music is so alive it envelopes you. It is the sound of the future!

From mono, the 801 creates omnisonic dimensional sound." You can input an AM or TV sou ce (from the earphone jack on your set) via the 801 and into your stereo system. The result is a "live" scund with depth and clarity, as well as separation. Televis on sound is vastly improved with the 801!

RETROFITS TO MOST STEREO SYSTEMS!

Any system with an internal tape locp can connect to the 801. Component systems can insert the 801 between pre-amp, other accessories, and the amplifier. There's a built-in tape monitor button on the 801, so you don't lose your existing tape monitor facility. The 801 works on any stereo or mono source - FM, tapes, records, AM, TV. You can record selections via the 801 and replay them on conventional home-use stereo equipment. conventional home-use stereo equipment.

Now that you've read all about our 801 Omnisonic Imager", den't you think it's time to hear one? If we have stimulated your interest in seeking the finest sound reproduction in the purest sense, please ask your dealer for a live demonstration. If you have any questions, or need to know the name of the dealer nearest you, call or write to:

QMNISONIX, LTD.

P.O. Box 430 Northford CT U.S.A. 06472 (203) 239-6213



QMNISONIX LTD.

Omnisonic Imager", Omnison c Imagery", Omnisonic Dimensional Sound", and HBX" are trademarks of Omnisonix, Ltd. All rights reserved.

© 1980 OMNISONIX, LTD.

DON'T MISS. Highway HiFi Imagery With The 801-A Auto Urit Comina Soor

Heath/Zenith Instruments:



Heath/Zenith instruments are professional units that give you good value for your money. A wide selection to let you choose the unit with the features you need - without paying for a lot of bells and whistles you don't. Manufactured to strict Heath/ Zenith standards. Inspected at every step of assembly to assure performance to specifications. They're built to last; built to give

you reliable service. 61 U.S. and Canadian locations offer service. should it ever be necessary. Whether you need a test instrument for electronics service work, manufacturing and design, or serious hobby applications, Heath/Zenith instruments are a good choice. The selection offered here is just part of our total instrument line. Order TOLL FREE 800-253-0570.



Hand-held Multimeter gives 0.1% accuracy

\$12995

- Measure voltage, current, resistance
- Easy-to-read Liquid Crystal Display
- Five DC voltage ranges 200mV-1000V
 Five AC voltage ranges 200mV-750Vrms
- Four DC current ranges 2mA-2000mA
- Four AC current ranges 2mA-2000mA
- Six resistance ranges 200 Ω-20 MΩ
- Uses one 9V battery or 120/240 VAC
- 2.0" H x 3.5" W x 7.5" D

SM-2215 (\$1.75 shipping & handling) IMA-2215-1 Leather Carrying Case ... 14.95 (\$1.60 shipping & handling) PS-2350 120VAC Battery Eliminator . . 4.95 (\$1.60 shipping & handling) PS-2450 240VAC Battery Eliminator . . 14.95 (\$1.60 shipping & handling)





12301

New Hand-held

512 MHz Counter

\$17995

- Easy-to-read 7-digit display
- 10 mV typical sensitivity
- Includes nickel-cadmium batteries
- AC or battery operation
- .1 second and 1 second time gates with automatic decimal point placement
- Leading zero blanking
- Crystal-controlled time base
- Full voltage protection
- 2.0" H x 3.38" W x 8.25" D

SM-2400 179.95 (\$1.90 shipping & handling) PS-2404 120V Battery Eliminator/ Charger (required) . 4.95 (\$1.60 shipping & handling) PS-2405 240V Battery Eliminator/ Charger (required) (\$1.60 shipping & handling) SMA-2400-1 Telescopic Antenna 9.95 (\$1.60 shipping & handling)

professional quality, excellent value

General-purpose Power Supply



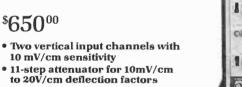
\$21000

- Supplies B+, C- and filament voltages
- 0-400 VDC output at 0-100 mA continuous (125 mA intermittent)
- Output variation less than 1% from no load to full load for 100-400VDC
- Ripple less than 10 mVrms
- Output impedance 10 Ω from
- DC-1 MHz • C- Voltage 0 to -100 VDC at 1mA
- Filament voltage 6.3 VAC at 4 amp.
- 5.5" H x 13.38" W x 11.25" D

SP-2717 (\$4.40 shipping & handling)

Dual-trace DC-10 MHz Oscilloscope

\$650°°



- 19-step horizontal time base from 0.2 sec/cm to 0.2 usec/cm
- Vertical accuracy within 3%
- X5 horizontal expansion
- Calibrated 1V peak-to-peak square wave signal
- 35 ns vertical rise time
- Automatic triggering
- 120/240 VAC, switch-selectable
- 6.9" H x 12.9" W x 19.3" D

SO-4550 650.00 (\$5.50 shipping & handling)

Order TOLL-FREE: 800-253-0570

8:00 AM to 8:00 PM Eastern Time M-F. Sorry, toll-free service not available in Alaska, Hawaii or Michigan. Call 616-982-3411, 24 hours a day, seven days a week. TLX: 72-9421

To receive your order faster, charge it! Use your Visa, MasterCard or Heath Revolving Charge. Please have your card or account number handy when you call.



Tri-Power Supply



\$18.500

- Fixed 5 VDC at 1.5A and two continuously-adjustable 0-20 VDC at 500mA
- Interconnect outputs in any combination
- Clutch-coupled 20 VDC supplies for dual-tracking operation
- All outputs short-circuit proof
- Ripple and noise less than 5 mVrms
- Load or live regulation provides less than 0.1% (20 mV) variation on 20V supplies and less than 2% variation on 5V supply
- 4.5" H x 10.75" W x 9.0" D

..... 185.00 SP-2718 (\$3.15 shipping & handling)





\$18500

- 1 Hz-100 kHz frequency range
- 0.003-10 Vrms sine wave output (10k Q load)
- 0.003-1 V sine wave output (600 Ωload)
- Meter calibrated in volts and dB
- -62 to +22 dB ranges
- 0.1-10 V square wave output (2000 Ω load)
- 50 nanosecond risetime • 5.13" H x 13.25" W x 7.0" D
- SG-5218

(\$2.85 shipping & handling)

Combination x1, x10 **Scope Probe**





- Switch-selectable x1 and x10 attenuation at probe tip
- Center (ground) switch position allows quick zero level check
- DC to 15 MHz (x1) and DC to 80 MHz (x10) bandwidths
- 4.0 nS (x10) rise time
- Insulating tip, BNC tip adapter, IC tip, insulated compensation capacitor adjustment tool, vinyl case
- **PKW-105** 29.95
- (\$1.60 shipping & handling)




Instruments For information on other Heath/Zenith Instruments write: Dept. 010-708 #Benton Harbor, MI 49022

61 Service locations throughout the United States and Canada Heathkit Electronic Centers In the U.S.^{*} and Canada are listed in phone directory white pages.


Units of Veritechnology Electronics Corporation

GX-383





Popular Electronics Tests Sylvania's 19" E53 Color TV



11SOMETHING old, something new, something borrowed, something blue" (the latter being circuit boards) probably describes Sylvania's new E51/E53 chassis even better than it does many of today's bridal outfits. Drop in a bevy of modern features and functions, such as a circuit to adjust color and contrast as room lighting changes and a six-inch oval speaker with tone control, and you have Sylvania's deluxe color chassis for 1981. Particularly noteworthy in the E51/E53 series are discrete four-stage video i-f strips and betterthan-average serviceability in the home or shop.

The set we tested and will analyze here was the Model CX0178WR, complete with 100° 19" in-line picture tube with 29-mm neck, E53 aluminum chassis, and one minor and three major pluggable circuit boards. It comes in a high-impact plastic cabinet with walnut-grain finish and measures $16 \frac{3}{4''}$ H $\times 26 \frac{3}{4''}$ W $\times 17 \frac{3}{8''}$ D. All integrated circuits mounted on the boards are in sockets for easy access and substitution. Even the redesigned flyback transformer with its internal high-voltage diodes is screwremovable, and all tuners and remote receivers are conveniently plug-connected. Only the CRT board, which contains the final RGB amplifiers, is hard-wired into the chassis.

This is one of the few modern sets available that can be easily sweepaligned without removing anything but the protective back cover. Though most TV manufacturers claim that a combination of low impedances and ac coupling and loading make mixer tuner coils and i-f alignments unnecessary, a sharper picture can always be obtained with tuners and i-f circuits connected during any swept, tuned-circuit alignment. Furthermore, when parts are changed in such r-f/i-f circuits, bandpass reshaping is more the rule than the exception.

Frequency **Synthesis** Tuning. Like other leading U.S. TV manufacturers, Sylvania is adopting frequency synthesis for its tuning voltages and crystal-controlled phaselocked loop (PLL) for its Varactor uhf/vhf tuners. In dealing with nonstandard or offset-carrier CATV, MATV, and video games systems, automatic fine tuning (aft) is also included to capture signals within 1 MHz of normal frequency after an internal delay of 92 milliseconds. Standard receiver and remote tuning sys-(Continued on page 38)

"There has never been a watch with these features for less than \$1,000."

"In fact," he said, "most of what the industry calls "Money Watches"watches as thin as this-sell for \$1,000.00 to \$7,000.00. This one's a real breakthrough!"

I could hardly believe my good luck. This was exactly what I had come to New York to look for. But I hadn't expected to find it at a price so incredibly low.

Thinner than even the batteries in other electronic watches. At an incredible 3.9 millimeters thin, this

watch definitely falls into the category of what the watch industry calls a "Money Watch." My assignment was to find a watch like this that



Roy Thomas & Associates might offer to customers at a price of no more than \$249.95 -hopefully, as low as \$199.95.

With most Money Watches starting at \$1,000.00 and ranging up to \$7,000.00, that seemed like a tall order. You can imagine my astonishment when I discovered this remarkable timepiece at this unusual price.

Compare it with the

Concord Royal Mariner.

A recent ad for the Concord Royal Marinerunquestionably an extremely fine timepiece boasts a thinness of "4 millimeters, case and all" and an accuracy "to within 60 seconds a year."

Compare this with the thinness and accuracy of this Criterion LCD Quartz Alarm/

Chronograph. And compare the price . .

FEATURE	CONCORD	CRITERION
Thinness	4 mm.	3.9 mm.
Accuracy	To 60 sec./yr.	To 45 sec./yr.
Price	\$1,390.00	\$ 99.95

What's the difference? It's a matter of gold. We've all seen some of the things that have happened to precious metals in the last year or so. In today's market, a substance such as gold must be looked on primarily as an investment.

So why wear an investment. So why wear an investment on your wrist? There's no longer any need. This Criterion LCD Quartz Alarm/Chronograph puts all of the other Money Watch features on your wrist for only \$99.95—so you can leave your gold in the bank vault where it belongs.

A remarkable wedding of science and art. I'd like you to wear a Criterion Alarm/ Chronograph for 15 days. When you do I know the first thing to strike you will be its incredible beauty.

Truly, this newly-developed, ultra-thin design makes your Criterion not just a watch but a masterpiece of the jeweler's art. Its character is one of refinement, elegance, taste, a reflection of graceful living. From the unobtrusive activator buttons to the handsome bracelet with infinite setting adjustment, this is a timepiece to take its place among the very finest



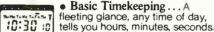
The remarkable ultra-thin-design Criterion LCD Quartz Alarm/Chronograph.

We'd thought \$199.95 would be rock bottom. It's a pleasure to be able to offer it for this astonishingly low price.

Try the features that ought to cost you hundreds—even thousands—more! There isn't room in an advertisement this size

to completely describe everything your Criterion Alarm/Chronograph can do to make timekeeping so much simpler and more convenient. That's why I want you to put it on your wrist and wear it for 15 days.

Let me at least touch on some of the features I'd like you to try during your 15 days



• Instant Calendar ... Touch a button and get weekday, month

1 17 • Full Memory Alarm ... Quickly set to the exact hour and

minute you want. Uses a back mounted piezo ceramic transducer for versatility in case

design • 1/10 Second Chronograph

... Records elapsed time up to 23 hrs., 59 mins., 59 secs. 12- or 24-Hour Format... For multi-

purpose timekeeping

• Stainless Steel Back On Bracelet ... For corrosion-free comfort.

 Brilliant Back Light... Illuminates face display in the dark-quick as a wink!

• Mineral-Hardened Crystal ... Rugged,

tough, scratch-resistant and extra durable.

Plus an important feature that's an industry secret!

To a layman, it doesn't mean much. But, to someone in the watch industry, it's one of the first things to look for—especially in a "Money Watch!" It's a 4-screw back.

95 plus \$3.95 shipping and handling When you're holding your Criterion Alarm/ Chronograph in your hand, turn it over and see. Instead of the usual "pry-it-off" watch back, you'll see that yours is firmly screwed in place with four tiny screws—one in each corner. Ask a watch expert and he'll tell you that this feature is

an immediate indication of the very finest craftsmanship.

Would you prefer gold tone or silver tone? When you call, just tell the operator your choice. Here's the number...

ALL TOLL-FREE 800-621-5839 (In Illinois, call 800-972-5858)

For faster service, give this number 50-3600 as soon as the operator answers. Lines are open 24 hours, 7 days a week.

If you're using your credit card, use our tollfree number. If you prefer, send a check to Roy Thomas & Associates, Inc. at the address below. (Illinois residents add 6% sales tax.)

Use it risk free for 15 days. You must be completely satisfied. If, for any reason, you're not happy with your Criterion Alarm/Chronograph, simply return it within 15 days for a full refund. No questions asked. Use the carton it comes in to return it.

Whatever you decide, I know you'll thoroughly enjoy wearing this watch for 15 days. Order it now.



733 Lee Street, Dept. 50-3600 Des Plaines, IL 60016


CIRCLE NO. 54 ON FREE INFORMATION CARD

and date

7: 10 R



You gotta shop around.



When you do, you'll probably pick CIE. You can't afford to settle for less when it comes to something like electronics training that could affect your whole life. When you shop around for tires, you look for a bargain. After all, if it's the same brand, better price—why not save money?

Education's different. There's no such thing as "same brand?" No two schools are alike. And, once you've made your choice, the training you get stays with you for the rest of your life.

So, shop around for your training. Not for the bargain. For the best. Thorough, professional training to help give you pride and confidence.

* *

If you talked to some of our graduates, chances are you'd find a lot of them shopped around for their training. They pretty much knew what was available. And they picked CIE as number one.

Why you should shop around yourself.

We hope you'll shop around. Because, frankly, CIE isn't for everyone.

There are other options for the hobbyist. If you're the ambitious type—with serious career goals in electronics—take a close look at what we've planned for you at CIE.

What you should look for first.

Part of what makes electronics so interesting is it's based on scientific discoveries—on ideas! So the first thing to look for is a program that starts with ideas and builds on them!

That's what happens with CIE's Auto-Programmed[®] Lessons. Each lesson takes one or two principles and helps you master them—before you start using them!

How practical is the training?

This is the next big important question. After all, your career will be built on what you can do—and on how well you do it.

05

Here are ways some of CIE's troubleshooting programs help you get your "hands-on" training...


With CIE's Personal Training Laboratory... you learn and review the basics perform dozens of experiments. Plus, you use a 3-in-1 precision Multimeter to learn testing, checking, analyzing!



When you build your own 5 MHz Triggered-Sweep, Solid-State Oscilloscope you take your first real professional step. You use it as a doctor uses an X-ray machine— to "read" waveform patterns... lock them in...study, understand and interpret them!

When you get your Digital Learning Laboratory you'll be into

digital theory—essential training today for anyone



who wants to keep pace with the state of the art of electronics in the eighties. With CIE's Digital Lab, you'll be applying in dozens of fascinating ways the theory you've learned. For example, you'll compare analog and digital devices. You'll learn to make binary to decimal conversions and to work with semiconductor devices and circuits. You'll see how digital equipment is vital in today's exciting, growing fields such as

security where digital theory provides the brains for space-age alarm and protective devices.

Of course, CIE offers even more advanced training programs, too. But the main point is simply this: All this training takes effort. But you'll enjoy it. And it's a real plus for a troubleshooting career!

Do you prepare for your FCC License?

Avoid regrets later. Check this out before you enroll in any program.

More than half of CIE's courses prepare you for the government-administered FCC License exam. In continuing surveys, nearly 4 out of 5 CIE graduates who take the exam get their Licenses!

Associate Degree

Now, CIE offers an Associate in Applied Science Degree in Electronics Engineering Technology. In fact, all or most of every CIE Career Course is directly creditable towards the Associate Degree.

Shop around...but send for CIE's free school catalog first!

Mail the card. If it's gone, cut out and mail the coupon. If you prefer to write, mention the name and date of this magazine. We'll send you a copy of CIE's FREE school catalog—plus a complete package of independent home study information! For your convenience, we'll try to have a representative contact you to answer your questions. Mail the card or

coupon—or write: CIE, 1776 East 17th St., Cleveland, OH 44114.



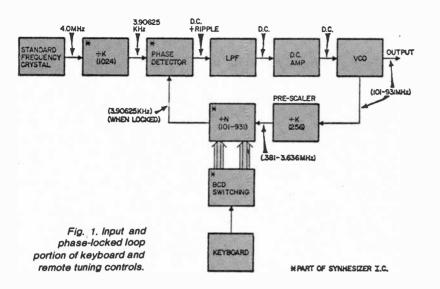
1776 East 17th Street, Cleveland, Ohio 44114 Accredited Member National Home Study Council

PE-24

☐ YES...1'm shopping around for the right kind of career training in electronics troubleshooting — and CIE sounds well worth looking into. Please send me my FREE CIE school catalog — including details about the Associate Degree program — plus my FREE package of home study information!

Print Name		
Address	Apt	
City		
State	Zip	
Age Phone (area code)		
Check box for G.I. Bill information:		

Mail today!



tems without channel scan have 10 keyboard command buttons for selecting any vhf or uhf channel. (Single-digit channel numbers must be keyed in preceded by zero, such as 02,03,04, etc.) Receivers with up/ down channel scan have 12 buttons. Neither type of channel-selection system has receiver or remote programming for channel scan; stations must be sequenced in strict up or down numerical order.

Like competing PLL systems, this one has a divide-by-256 counter, 4-MHz crystal oscillator with divideby-1024-counter, phase detector operating at 3.90625 kHz, control logic, read-only memory, and numeric LED channel-number display. Scan rate is 1.5 channels per second. A simplified block diagram of the frequency synthesizer (PLL) portion of the tuner is shown in Fig.1.

The low-pass filter (LPF) smooths the output of the phase detector into an error voltage that causes the voltage-controlled oscillator (VCO) to operate as a very stable local oscillator. The remote-controlled transmitter consists of three infrared diodes, remote encoder, and oscillator modulators, all operating on a 9-volt battery.

I-f Amplifiers. Sylvania's i-f amplifier system is unique. It consists of four stages of video i-f, conjugate tuner and i-f impedance coupling, simple diode envelope detector, several series interstage inductors, and i-f emitter back-bias agc control (Fig.2). Resur-

". . . four-stage i-f strips offers increased reliability and additional gain."

rected from proven solid-state Sylvania sets of the past, such as the Ell, the first, third, and fourth stages are common-emitter amplifiers. The second stage is a common-base, high-voltagegain amplifier that is biased directly from the + 24-volt supply.

Input signals between -76 and -48 dBm are handled by agc action

on the first i-f, while information above -48 dBm causes r-f tuner agc to become increasingly active, with i-f agc increasing by only a few millivolts at best. Measurements up to -20dBm reveal that r-f agc swings from +4.7 V to +9.07 V as the input signal increases.

This unusual i-f arrangement was designed for better signal amplification, maximum first i-f voltage swing with little agc loading, minimum overall agc interference, and a clever split in sound and aft takeoffs shared between the third and fourth i-f stages. Ordinarily, in a three-stage i-f, the third amplifier carries both sound and aft loads and is usually the first semiconductor to fail in the i-f strip. This *four*-stage arrangement offers a considerable increase in reliability and some additional gain.

Hot Chassis. Like many other contemporary table model receivers, this 19" set has a combination hot/cold chassis and a switching low-voltage regulator (Fig.3). A four-diode bridge rectifier passes current from the ac line to a switching regulator that develops 110 V for the 19" (112 V for the 25") models. All other operating voltages are isolated from the line by the flyback transformer. Consequently, only the low-voltage and horizontal output stages actually occupy the Iso-Ground hot portion of the chassis. (Oscilloscope measurements must be referenced accordingly.)

Startup begins with bridge-rectified voltage being applied through predriver and regulator driver switching regulator output via T502 and two transistors called the "startup switch." Outputs from this switch go to the horizontal/vertical processor and horizontal coupling driver. This turns on the horizontal output, which delivers current to the flyback transformer for the high-voltage and -40-, +19-, +25-, +110-, and +220-volt supplies. Feedback from

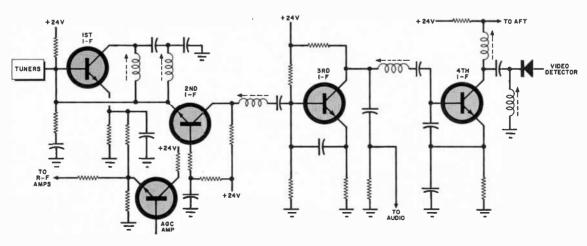


Fig. 2. Partial schematic of the automatic gain control circuit and four-stage video i-f strip.

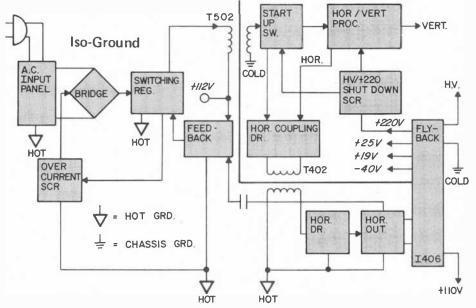


Fig. 3. Block diagram of the power supply system showing how two ground points (hot and chassis) are used.

the horizontal output stage keeps the switching regulator operating at 15.734 kHz. A reference voltage applied to the base of a feedback amplifier permits more or less current flow from the switching regulator through the primary of T502, to deliver a 110/112-volt regulated output.

Protection for these circuits is supplied by a pair of silicon-controlled rectifiers (SCRs), one for low voltage and the other for high voltage. The low-voltage overcurrent SCR fires when hot chassis currents cause a reference resistor drop in excess of 0.8 V dc, turning off the entire set. A second SCR continuously monitors the +220-volt output from the flyback in the cold chassis section. Should the potential of the 220-volt supply exceed 242 volts, the SCR conducts and removes horizontal drive, shutting down the entire high-voltage subsystem. Startup switch transistors may also be affected by the overvoltage condition since the zener-regulated 12-volt source at this point is shunted to ground.

Video/Chroma Processor. The most interesting circuit in this receiver (Fig.4) is IC900. A carefully selected RLC network allows delayed and undelayed video to enter 1C900 in the dc control and aperture corrector section. The term "aperture" comes from transmitter terminology, where such a circuit is used to correct spot scanning sizes in studio camera tubes. Since overcorrection increases receiver picture tube noise resulting from large high-frequency components, Sylvania has developed this IC to produce equal preshoots and overshoots and thus faster rise and fall times for video transients. Conventional peaking comes from a front-panel sharpness control that is part of an RC network that rolls off high frequencies.

Luminance information from the video amplifier and dc control attenuator is routed to a black level clamper that samples outgoing video and returns it to *IC900*. The result is that overshoots into the black portion of any video waveform cannot be de-

adioHistory.

tected by the black level circuit. A dc voltage and manual brightness (actually black level) control are in this loop to permit dc levels to be operator adjustable to suit viewer preferences.

Nominal vertical pulse serrations are eliminated by additional vertical blanking out of the vertical/horizontal blanking section. This vertical/ horizontal portion of *IC900* receives horizontal blanking and composite sync pulses from the usual sources to develop a pedestal for the video signal applied to the black level clamper. Consequently, the video signal is normally blanked by vertical and horizontal blanking pulses. Slight adjustments of the horizontal pulse width and phase and the black level control alter blanking pedestal height. After the IC, a special horizontal blanking transistor (not shown) eliminates the 11.1-µs horizontal retrace interval via a pulse from the primary of the flyback transformer.

According to Sylvania, peaking currents in *IC900* are not blanked and, therefore, the video driver has a special vertical circuit connected to it to turn off this discrete transistor during the 1.4-ms vertical blanking interval so that VIRS and VITS reference impulses do not appear as disturbing images in the final video outputs.

A white peaking detector draws samples from the emitter of the video driver and returns certain control to the video amplifier dc control attenuator in the video/chroma processor IC. Sylvania states that, when the combined currents of the red, green, and blue (RGB) output stages at its

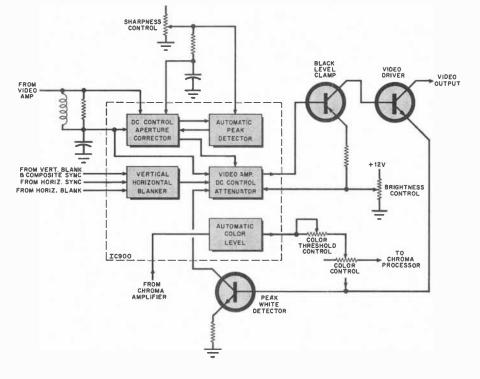


Fig. 4. Diagram showing operation of the IC900, the video clamp/processor and color amplitude noise limiter.

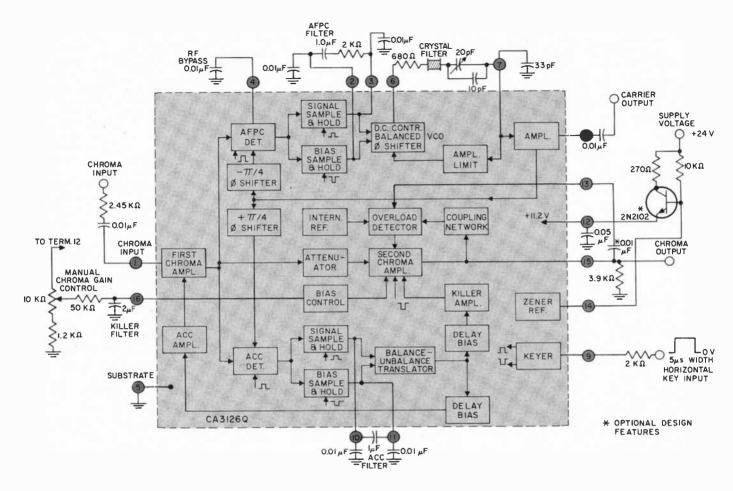


Fig. 5. Block diagram of IC600, an RCA CA3126Q chip which makes up the complex chroma processor circuit.

base exceed the emitter voltage, this transistor conducts and the drop in collector voltage reduces *IC900*'s gain, producing less output current. This results in a constant peak white level that is influenced by the brightness control's setting and a black level that is not upset by noise. The auto color-level circuit includes a peak detector and noise gate to keep chroma gain constant during noise pulses. Color threshold and color control potentiometers permit manual adjustment of chroma amplitudes prior to demodulation.

Chroma Processing. Sylvania uses an RCA CA3126Q in its chroma-processing circuits. While not new, this IC is a key part of several two-IC processor-demodulation systems and deserves special recognition.

A fairly detailed block diagram from RCA (Fig.5) illustrates significant signal flow and circuit operation. Burst and chroma signals enter the CA3126Q processor through an RCL network (the inductor is not shown in Fig.5) at the input chroma amplifier. Gain in this amplifier is influenced by an automatic chroma control (ACC) loop, with unbalance translator and delay bias sections providing a control signal. Output from the first chroma amplifier goes to the automatic frequency and phase control detector (AFPC), the automatic chroma control detector (ACC), and the second chroma amplifier through a 12-dB attenuator. The AFPC and ACC circuits are doubly balanced synchronous detectors that deliver keyed burst to a pair of sample-and-hold circuits. The ACC circuit detects inphase components of the burst signal. Each of these two circuits produces pulses that are proportional to the amplitude of the burst. One sample-andhold circuit in the AFPC section admits detected information during horizontal keying and stores any peak error signal in an external capacitor. The other produces a quiescent reference level during horizontal line scanning. Differences in sampling potential are passed to the dc control balance phase shifter for frequency adjustment of the VCO. The sampleand-hold circuits in the ACC section generate a control signal for balanceunbalance translator.

In the second chroma amplifier, the burst component is horizontally blanked so that only chroma continues through the system. A chromagain control on the receiver's front panel permits manual control of bias for the second amplifier.

Although it is initially crystal-controlled, the VCO can drift slightly. A dc control voltage from the phase shifter produces sufficient correction to return it to the 3.579545-MHz subcarrier frequency for the following amplifier, which generates the carrier output, the amplifier feedback limiter, and a true signal for the $-\pi/4$ (-45°) and $+\pi/4$ $(+45^{\circ})$ phase shifters at the AFPC and ACC detector circuits.

Operation of the second chroma amplifier is interrupted when the color killer threshold, which is lower than that of the ACC loop, turns on the color killer and prevents further output. When the color killer operates, feedback from the second chroma circuit prevents the final video stages from being driven into visible saturation. An internal reference and a coupling network provide inputs to an overload detector for purposes of comparison and chroma threshold control. A linear relationship is maintained between manual chroma adjustments and chroma output.

Comments. The 50% light emissivity dark CRT faceplate on this receiv-

TUNE IN AMERICA'S LAND, SEA AND AIR SCANNER.

The incredible, no-crystal Bearcat 220 Scanner tunes in all the real excitement of AM aircraft communications plus FM public service frequencies, with pushbutton ease.

Now.

Tune in all the real excitement of the wild blue yonder, at the touch of a button.

The no-crystal Bearcat 220 Scanner searches and tunes in aircraft communications. Jets at 30,000 feet. All the tense towertalk. Everything is pre-programmed in spaceage memory banks.

The 7-band Bearcat 220 Scanner also brings home public service frequencies, too. Preprogrammed Marine frequencies. Police action. Fire calls. Weather warnings. You name it.

The Bearcat 220 has all the features and quality Bearcat Scanners are famous for. Track tuning. Decimal display readout. Automatic aircraft and marine search. Selective Scan Delay. Automatic squelch and lockout. Priority. And much, much more.

After all, Bearcat invented Scanning. And we'll stop at nothing to bring you all the excitement— of land, sea, and air.



SCUELCH

The number one way to real excitement.

VALUME

Eectra Copyright 1980 Electra Company • Division of Masco Corp. of Indiana • 300 East County Line Road. Cumberland, Indiana 46229

PI9dL 121.250

CIRCLE NO. 21 ON FREE INFORMATION CARD

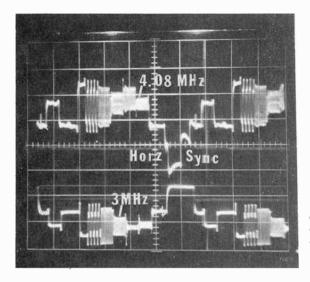



Fig. 6A. At top is multiburst at the video detector's output. Bottom trace shows that luminance bandpass allows only 3 MHz to reach the CRT.

Fig. 6B. Swept chroma frequencies of 3.02, 3.56, and 4.08 MHz at the video detector output (top) and at the CRT (bottom), with vector representation between.



MODEL CX0178WR RECEIVER LABORATORY DATA

Parameter	Measurement
Tuner/receiver sensitivity (min. signal for snow-free picture):	vhf (Ch. 3) —54 dBm uhf (Ch. 40) —50 dBm
Voltage regulation (line varied from 105 to 130 V):	Low voltage: 25-V supply (95.6%) 110-V supply (96%) High voltage: 27 kV (96%)
Luminance bandpass at CRT:	3 MHz
S/N at CRT:	34 dB
Horizontal overscan:	12%
Agc response:	>45 dB
Audio bandpass (3 dB down):	100 Hz to 9.8 kHz
Auxiliary audio output impedance:	16 ohms
Chassis power requirement	115 W (incl. remote)

er, which Sylvania has been featuring for several years, is favored by those who dislike glare and scattered reflections. It does suggest a more distinct picture by sharply contrasting dark and light colors. No amount of screen filtering, however, will take the place of maximum horizontal resolution and definition, which this set does not reach. While you can see 4-MHz multiburst at the video detector's output (Fig.6A), low-frequency rolloff occurs during the horizontal-pulse transition. (Also, i-f alignment could be touched up a bit to center the 3.56-MHz multiburst.) Thus, only 3 MHz is available at the cathode ray tube.

This receiver is doing the best it can without a synchronous video detector or a luminance/chroma comb filter. The 4.08-MHz bar (third from left in Fig.6B) at the video detector is down in amplitude somewhat, but that's not unusual. However, we found some amplitude modulation on all three swept chroma frequencies out of the video detector. A little of it also showed up around 3.02 MHz at the CRT, even though the 4.08-MHz portion was clean. The diagonal between the two, by way of explanation, was derived from a specially phased 3.56-MHz signal generator waveform that excites only the blue gun, providing what can be considered a simple sine wave of color. The vector representation between the two chroma swept frequencies reveals some phase crossover and could be improved by either a little closer channel tuning or a somewhat cleaner bandpass amplifier response, probably the latter.

As for tuning control, both tuner keyboard and remote transmitter didn't always precisely tune selected channels on the first-production-run receiver we tested. We expect this anomaly to be cleaned up in full production models, given the quartzlocked circuit used.

It is a pleasure to have in this Sylvania receiver a flat chassis layout, replaceable module boards, and all ICs in sturdy sockets. Sylvania has certainly designed this chassis for easy home/shop servicing. Furthermore, we observed no CB interference, even on channel 2, and its 1.9-V auxiliary audio output amplitude had an exact 16-ohm impedance.

The Laboratory Data gives the results of our lab tests for important receiver parameters. Not reflected in this table are conclusions reached for nonmeasureable parameters. For example, under actual viewing conditions, we would estimate convergence in this receiver at about 95%, dc coupling/restoration at better than 80%, and color response at 90%. These estimates reflect our opinion of how close the receiver's performance comes to expectations. —Stan Prentiss

CIRCLE NO. 102 ON FREE INFORMATION CARD.

(signal applied):

The computer that gives you fast relief

H89

Heathkit

Heath takes the headache out of buying a balanced computer system. The H89 All-In-One Computer includes Z80 CPU's, smart terminal, disk storage, keyboard and keypad in one compact unit. We keep it simple.

The H89All-In-One gives you fast relief with a wide selection of easy-to-use software. Hundreds of programs for business, home and family are available from Heath User's Group. Also word processing and Microsoft[™] BASIC and FORTRAN. And more programs are being developed all the time to give you efficient solutions to your processing needs.

The Heathkit Catalog even offers self-study programs for businessmen and hobbyists that show how to get the most from computers. Language programming courses are available for BASIC, COBOL and Assembly.

Visit your Heathkit Store

ere sector of the

ON FUH CHECKLISTS

In the U.S. and Canada visit your nearby Heathkit Electronic Center* where Heathkit products are displayed, sold and serviced. See the white pages of your phone book for location nearest you.

*Units of Veritechnology Electronics Corporation in the U.S.



And no one supports you like Heath. Thorough, reliable documentation of hardware and software makes the H89 easy to operate. Relief is always just a phone call away, and service, if needed, is available at 55 locations throughout the U.S.

Heathkit

H77

Complete details and prices on the Heath H89 All-In-One Computer are in the new, *free* Heathkit Catalog. Write for yours today or pick one up at your nearby Heathkit Electronics Center.



Heath[®]

Send for FREE CATALOG Write to Heath Company, Dept. 010, 204

Dept. 010-704, Benton Harbor, MI 49022.

Complete support, so you're never left out in the cold.

CIRCLE NO. 28 ON FREE INFORMATION CARD



Low-Cost Machine Spells Communication

HE system about which there have been rumors for months has finally been announced. Dubbed the TRS-80 Videotex, Radio Shack's latest marvel is based on the Motorola 6809 microprocessor, has a built-in modem, and incorporates the MC6847 video display generator along with 16K bytes of internal RAM memory. What makes the \$399 machine exciting are its many features, which include:

• The unit exhibits color graphics generated by the Motorola MC6847 VDG IC. This chip permits a picture

• The unit is easy to use since the assumption was made that the buyer would not necessarily be inclined to learn how to program a computer.

 Videotex is more than a machine. It implies a complete communication philosophy. This communication feature is enhanced by an agreement between Compuserve (see "Computer Bits," PE June) and Radio Shack for a low-cost timesharing system. To fully support the communication concept for Videotex and the total TRS-80 line of computers, Radio Shack is offering a communication package that



Radio Shack's TRS-80 Videotex displays color graphics.

element display (pixel) of 256×192 in 8 colors. The alphanumeric display is 32 characters by 16 lines. This character display is a function of the characteristics of the video generator IC and of a standard television set. The standard TV has a bandwidth of about 3 to 4 MHz and, consequently, inhibits the number of characters that can be displayed with clarity. However, the MC6847 takes this into account and displays a 5×7 font character in an 8×12 box.

• Videotex takes advantage of the two most powerful data processing and communication devices you own: your television receiver and telephone. The unit plugs into both with, at most, the help of a screwdriver.

 Videotex has a built-in keyboard and is small enough to fit into a standard-size attaché case.

includes: required protocol software, Compuserve password and one hour of free time. All of this is priced at \$29.95 and is available from any Radio Shack store.

Although Radio Shack mainly markets its own, and supporting, products, it is also planning to offer the communication software for the Apple, Atari and PET microcomputers. The purpose of this is to provide maximum support for the age of electronic mail

Further enhancing the communication concept, Radio Shack will be offering a 16-channel multiplexer for the company's Model II. This, according to Charles Philips, senior vice president of USA operations, will permit companies to set up their own communication systems. The multi-plexer will allow up to 16 calls at a time and the Model II has the functional ability to store and forward messages. This, tied into the use of Videotex, will make it easier for field personnel to communicate vital information to their home offices, asserts Philips.

Videotex is available now in limited quantities, but by the first quarter of 1981, it is expected to be available in all Radio Shack stores.

The Compuserve connection is of vital importance to the success of the Videotex concept. The Compuserve people currently market the Micronet system and, as mentioned last month, began altering the system so that it would be more "people" oriented. According to Compuserve's director of corporate communication, John Meier, in order to fully support the color graphics functions of Videotex, they are developing very special user software and some exciting surprises. Some of the latter include the AP news wire service and full news from more than 10 newspapers nationwide.

More Printers. Both Okidata and Epson have printers that should interest personal computerists. Although



The Videotex can be plugged easily into your television receiver and telephone.

Start learning and computing for only \$129.95 with a Netronics 8085-based computer kit. Then expand it in low-cost steps to a business/development system with 64k or more RAM, 8" floppy disk drives, hard disks and multi-terminal I/O.

THE NEW EXPLORER/85 SYSTEM Special! Full 8" floppy, 64k system for less than the price of a mini! Only \$1499.95!

(Also available wired & tested, \$1799.95)

gine — for only \$129.95 you can own the starting of Explorer/85, a computer that's expandable into Imagine full business/development capabilities — a computer that can be your beginner system, an OEM controller, or an IBM-formatted 8" disk small business system. of an IBM-formaties of unsk small ousness system. From the first day you own Explorer/85, you begin computing on a significant level, and applying princi-ples discussed in leading computer magazines. Ex-plorer/85 features the advanced Intel 6065 cpu, which is 100% compatible with the older 8080A. It offers on-board S-100 bus expansion, Microsoft BASIC in ROM, plus instant conversion to mass storage disk memory with standard IBM-formatted 8" disks. All for only 129.95, plus the cost of power supply. keyboard/ terminal and RF modulator if you don't have them (see our remarkable prices below for these and other, ac-cessories). With a Hex Keypad/display front panel. Level "A" can be programmed with no need for a ter-minal, ideal for a controller, OEM, or a real low-cost start



Level "A" is a complete operating system, perfect for beginners, hobbyists, industrial controller usc. \$129.95

LEVEL "A" SPECIFICATIONS Explorer/85's Level "A" system features the advanced Intel 8085 cpu, an 8355 ROM with 2k deluxe monitor/ operating system, and an advanced 8155 RAM I/O... all on a single motherboard with room for RAM/ROM/ PROM/EPROM and S-100 expansion, plus generous production express

PROM/EPROM and 5-100 explosion, pro-prototyping space. PC Board: Glass epoxy, plated through holes with solder mask. + I/O: Provisions for 25-pin (DB25) con-nector for terminal serial I/O, which can also support a nector for terminal serial I/O. which can also support a paper tape reader . . . cassette tape recorder input and output . . cassette tape control output . . . LED output indicator on SOD (serial output) line . . printer inter-face (less drivers) . . total of four 8-bit plus one 6-bit I/O ports. • Crystal Frequency: 6.144 MHz. • Control Switches: Reset and user (RST 7.5) interrupt . . addi-tional provisions for RST 55, 6.5 and TRAP interrupts onboard. • Counter/Timer: Programmable. 14-bit bi-nary. • System RAM: 256 bytes located at F800, ideal for smaller systems and for use as an isolated stack

ontoard. • Counter, mathematic Programmable, 14-bit di-nary. • System RAM. 1256 bytes located at F400, ideal for smaller systems and for use as an isolated stack area in expanded systems ... RAM expandable to 64K via S-100 bus or 4k on motherboard. System Monitor (Terminal Version): 2k bytes of deluxe system monitor ROM located at F#60, leaving 60% free for user RAM/ROM. Features include tape load with labeling ... examine/change contents of memory... insert data ... warm start ... examine and change all registers ... single step with register display at each break point, a debugging/training feature ... go to execution address ... move blocks of memory with a constant ... display blocks of memory ... automatic baud rate selection to 9600 baud ... variable display line length control (1-255 characters/line) ... chan-nelized I/O monitor routine with 8-bit parallel output for high-speed printer ... serial console in and console out channel so that monitor can communicate with 1/0 out channel so that monitor can communicate with I/O ports.

System Monitor (Hex Keypad/Display Version): Tape load with labeling ... tape dump with labeling ... examine/change contents of memory ... insert data ... warm start ... examine and change all registers ...

..................... Please send the items checked below:

Explorer/85 Level "A" Idt (Terminal Version).... \$129.95 plus

- \$3 post. & insur. Explorer/85 Level "A" kit (Hex Keypad/Display Version)....
- Lixplorer/BS Level "A" All (Hex Keypad/Display Version)...
 \$129.95 plus \$3 post. & insur.
 Bk Microsoft BASIC on casselle tape. \$64.95 postpaid.
 Bk Microsoft BASIC in ROM kit (requires Levels "B", "D" and
 "E")... \$99.95 plus \$2 post. & insur.
 Level "6" (\$-100) kit... \$49.95 plus \$2 post. & insur.
 Level "6" (\$-100 ecard expander) kit... \$39.95 plus \$2 post.

- Å insur.
 Level "P" (4k RAM) kit... \$69.95 plus \$2 post. & insur.
 Level "P" (5PROM/ROM) kit... \$5.95 plus \$0¢ p&h.
 Deluxe Steel Cabinet for Explorer/85... \$49.95 plus \$3 post.
- Detuxe Steel Cabinet (in Explorer/85... \$49.95 plus \$3 post. & insur.
 Detuxe Steel Cabinet ... \$15.00 plus \$1.50 post. & insur.
 Dar For Cabinet ... \$15.00 plus \$1.50 post. & insur.
 ASCII Keyboard/Computer Terminal kit: features a full 128 character set. u& l case: full cursor control: 75 ohm video output: convertible to baudot output: selectable baud rate. R5232-C or 20 ma. I/O. 32 or 84 character by 16 line formats. and can be used with either a CRT monitor or a TV set (if you have an RF modulator) ... \$149.95 plus \$3.00 post. & insur.
 DeLuxe Steel Cabinet for ASCII keyboard/terminal ... \$19.95 plus \$2.50 post. & insur.
 New! Terminal/Monitor: (See photo) Same features as above. except 12" monitor vith keyboard and terminal is in deluxe single cabinet: kit ... \$399.95 plus \$7 post. & insur.
 Hazelthe terminals/printers: Our prices too low to quote. CALL US
 Hex Keypad/Display kit ... \$69.95 plus \$2 post. & insur.
- Hex Keypad/Display kit . . . \$69.95 plus \$2 post. & insur



Full 8" disk system for less than the price of a mini (shown with Netronics Explorer/85 computer and new terminol). System features floppy drive from Control Data Corp., world's largest maker of ory storage systems (not a hobby brand!)



Level ''A'' With Hex Keypad/Display.

single step with register display at each break point go to execution address. Level "A" in this vers in this version go to execution address. Level "A in this version makes a perfect controller for industrial applications, and is programmed using the Netronics Hex Keypad/ Display. It is low cost. perfect for beginners. HEX KEYPAD/DISPLAY SPECIFICATIONS Calculator type keypad with 24 system defined and 16 user-defined keys. Six digit calculator-type display, that displays full address plus data as well as register and status information. LEVEL "B" SPECIFICATIONS

LEVEL "B" SPECIFICATIONS Level "B" provides the S-100 signals plus buffers/ drivers to support up to six S-100 bus boards, and in-cludes: address decoding for onboard 4k RAM expan-sion selectable in 4k blocks... address decoding for onboard 8k EPROM expansion selectable in 8k blocks.

address and data bus drivers for onboard expansion wait state generator (jumper selectable), to allow the use of slower memories . . . two separate 5 volt regula-

LEVEL "C" SPECIFICATIONS

LEVEL "C" SPECIFICATIONS Level "C" expands Explorer/85's motherboard with a card cage, allowing you to plug up to six S-100 cards directly into the motherboard. Both cage and card are neally contained inside Explorer's deluxe steel cabinet. Level "C" includes a sheet metal superstruc-ture, a 5-card, gold plated S-100 extension PC board that plugs into the motherboard, just add required number of S-100 connectors.



LEVEL "D" SPECIFICATIONS

Level "D" provides 4k of RAM, power supply regula-tion. filtering decoupling components and sockets to expand your Explorer/85 memory to 4k (plus the origi-

- AP-1 Power Supply KI1±8V @5 amps) in deluxe steel cabinet
 S39.95 plus \$2 post. & insur.
 Gold Plated S-100 Bus Connectors... \$4.85 each. postpaid.
- C RF Modulator kit (allows you to use your TV set as a monitor)

- ☐ 66k RAM kit (\$ 100 board expands to betk)... erbeider preis exposit. & insur.
 ☐ 22k RAM kit ... \$299.95 plus \$2 post. & insur.
 ☐ 84k RAM kit ... \$399.95 plus \$2 post. & insur.
 ☐ 64k RAM kit ... \$490.95 plus \$2 post. & insur.
 ☐ 64k RAM Kit ... \$490.95 plus \$2 post. & insur.
 ☐ 64k RAM bit... \$490.95 plus \$2 post. & insur.
 ☐ 16k RAM Expansion kit (to expand any of the above in 16k blocks up to 64k)... \$990.95 plus \$2 post. & insur.
 ☐ Intel 8065 cpu Users' Manual ... \$7.50 postpaid.
 ☐ 12' Video Monitor (10MHz bandwidth) ... \$139.95 plus \$5 post. & insur.
 ☐ Beginner's Pak (see above) \$169.95 plus \$4 post. & insur.
 ☐ Experimenter's Pak (see above) ... \$219.95 plus \$6 post. & insur.
- □ Experimenter 3 ren (nature) insur.
 □ Special Microsoft BASIC Pak Milhout Terminal (see above)... \$329.95 plus 57 psits & insur.
 □ Same as above, plus ASCII Keyboard Terminal With Cabinet, Get Free RF Modulator (see above)... \$499.95 plus \$10 post.

- Drive Cable Set-up For Two Drives . . . \$25 plus \$1.50 post. &

nal 256 bytes located in the 8155A). The static RAM can be located anywhere from *fieldid* to EFFF in 4k blocks.

LEVEL "E" SPECIFICATIONS

Level "E" adds sockets for 8k of EPROM to use the popular Intel 2716 or the TI 2516. It includes all sockets, power supply regulator, heat sink, filtering and decoupling components. Sockets may also be used for 2k x 8 RAM IC's (allowing for up to 12k of onboard RAM). DISK DRIVE SPECIFICATIONS Data capacity: 401.016 bytes (SD). 802.032 bytes (DD).

- 8" CONTROL DATA CORP. professional drive. LSI controller.
- unformatted.
 Access time: 25ms (one Write protect. Single or double density. (rack)
- **DISK CONTROLLER/ I/O BOARD**
- DISK CONTROLLER SPECIFICATIONS Controls up to four 6° drives 1771A LSI (SD) floppy disk controller. Onboard data separator (IBM compatible). 2 Serial I/O porta Autoboot to disk system when system reset.

- when system reset. (glass epoxy.) DISK DRIVE CABINET/POWER SUPPLY Deluxe steel cabinet with individual power supply for max-imum reliability and stability.

ORDER A COORDINATED EXPLORER/85 APPLICATIONS PAK!

PAK! Beginner's Pak (Save \$26.00!) — Buy Level "A" (Ter-minal Version) with Monitor Source Listing and AP-1 5-amp Power Supply: (regular price \$199.95), now at SPECIAL PRICE: \$169.95 plus post. & insur. Experimenter's Pak II (Save \$3.40!) — Buy Level "A" (Hex Keypad/Display Version) with Hex Keypad/Display, Intel 8085 User Manual, Level "A" Hex Monitor Source Listing, and AP-1 5-amp Power Supply: (regular price \$279.35), all at SPECIAL PRICE: \$219.95 plus post. & insur. Special Microsoft BASIC Pak (Save \$103.00!) — In-cludes. Level "A" (Terminal Version), Level "B", Level "D" (4k RAM), Level "E", 8k Microsoft in ROM, Intel 8085 User Manual, Level "A" Monitor Source Listing, and AP-1 5-amp Power Supply: (regu-lar price \$439.70), now yours at SPECIAL PRICE: \$328.95 plus post. & insur. ADD A TERMINAL WITH CABINET, GET A FREE RF MODULATOR: Save

- GET A FREE RF MODULATOR: Save

over \$114 at this SPECIAL PRICE: \$499.95 plus post. & insur. Special 8" Disk Edition Explorer/85 (Save over \$104!) - Includes disk-version Level "A". Level "B". two \$-100 connectors and brackets, disk controller, 64k S-100 connectors and brackets, disk controller, 64k RAM, AP-15-amp power supply, Explorer/85 deluxe steel cabinet, cabinet fan, 6' SD/DD disk drive from famous CONTROL DATA CORP. (not a hobby brand!), drive cabinet with power supply, and drive cable set-up for two drives. This package includes everything but terminal and printers (see coupon for them). Regular price \$1630.30, all yours in kit at SPECIAL PRICE: \$1499.95 plus post, & insur. Wired and tested, only \$1799.35.

Special! Complete Business Software Pak (Save Special Complete Distries Software Pak (Save \$625.001) — Includes CP/M 2.0. Microsoft BASIC. General Ledger, Accounts Receivable, Accounts Payable, Payroll Package: (regular price \$1325), yours now at SPECIAL PRICE: \$699.95.

Disk Controller Board With 1/0 Ports . . . \$199.95 plus \$2 post.


- Unisk controller basic erner searce erner searce end of the s

		Continental C.S.A. Credit Card Buyers Outside Contrectical
Í		CALL TOLL FREE: 800-243-7428
•		To Order From Connecticut Or For Technical
	-	Assistance. call (203) 354-9375
		tal Enclosed (Conn res. add sales tax) \$
	Pa	id By:
		Personal Check 🛛 Cashier's Check/Money Orde
		VISA 🛛 Master Charge (Bank No
	Ac	ct. No Exp. Date

ACCL NO.	Exp. Date
Signature	
Print	
Name	
Address	
City	
	Zip

NETRONICS Research & Development Ltd. 333 Litchfield Road, New Milford, CT 06776

2716 PROM socket included for use in custom applications.
 Onboard crystal controlled.
 Onboard I/O baud rate generators to 9900 baud.
 Double-sided PC board



900 REM *** SPI 1000 CLEAR 1000 SPIRAL PATTERN *** DEMO PROGRAM 1000 CLEAR 1000 1010 L=0:M=0:N=0 1020 KEY=0:K=10 1030 Q=0:R=0 1040 CLS 1041 As="" 1050 FFs="WELLCOME TO THE DKIDATA BOOTH." 1050 GGS=" " 1070 HHS="OKIDATA EXHIBITS ** MICRO LINE PRINTER FAMILY *** MICRO LINE PRINTER FAMILY ***" 1080 II5="** SPIRAL PATTERN **" 1090 JJ="X=M*R*COS(0)+54" 1100 KK\$="Y=N*R*SIN(0)+24" 1110 LL\$="Q=L*3.14/180" 1120 MM\$="* M * 15 AMP OF * X * " 1130 NN\$="* N * 15 AMP OF * Y * " 1140 PP\$="* L * IS STEP IN DEGREE. IS STEP IN DEGREE. " 1140 PP\$="* L * IS STEP IN DEGREE. " 2100 PRINT FF\$ 2110 PRINT GG\$ 2120 PRINT HH\$ 2130 PRINT GG\$ 2140 INPUT "PLS KEY IN (1) ONLY KEY= ":KEY 2150 IF KEY=1 THEN GOTD 2170 2150 IF REY=1 2160 GOTD 2140 2170 CLS 3200 PRINT IIS 3210 PRINT JJS 3220 PRINT KKS 3230 PRINT LLS 3240 PRINT GGS 3250 PRINT MMS 3250 PRINT NNS 3270 PRINT PP PRINT GG 3280 3290 3300 INPUT "PLS KEY IN * M= ";M PRINT GGS INPUT "PLS KEY IN * N= ";N 331Ø 332Ø 3330 PRINT GG\$ 3340 INPUT "PLS KEY IN * L= ";L 3350 GOSUB 4000 3360 Q=L+3, 14/180 X=M*R*COS(Q)+64 3370 Y=N+R+SIN(Q)+24 3380 3390 3400 IF X)127 3410 IF X(0 3420 IF Y)47 THEN GOTO 3500 THEN GOTO 3500 THEN GOTO 3500 3430 IF Y(0 THEN GOTO 3500


3450 SET(X,Y) 3460 R=R+0.1 3470 L=L+K 3480 3490 GOTO 3360 3500 LPRINT FF\$: LPRINT GG\$: LPRINT HHS: LPRINT GGS 3510 LPRINT IIS 3520 LPRINT GGS 3530 LPRINT JJS 3540 LPRINT KKS 3550 LPRINT LLS 3560 LPRINT GGS: LPRINT GGS: LPRINT GGS: LPRINT GGS: LPRINT GGS 3570 GOSUB 5000 3580 FOR LC=1 T(3590 LPRINT GG\$ 70 5 3600 NEXT 3601 LPRINT "THIS GRAPHIC PATTERN WAS PRINTED DN A MICROLLINE SO ANDALL PATTERN WAS PAINTER DN A MICROLLINE SO ARIVIER CONNECTED A TRS-80 PERSONAL COMPUTER WITHOUT EXPAN SIGN INTERFACE. USE RADIO SHACK CAELE 26-1411." 3605 FOR LC=1 TO 10 3606 FOR LC=1 TO 10 3606 NEXT 3610 GOTO1000 4000 REM *OUTER FRAME ** 4010 CIS 4010 CLS 4020 A=0:B=0 4030 FOR X=0 TO 127 4040 SET(X,0) 4050 NEXT X 4060 FOR Y=0 YO 47 4070 SET(127,Y) 4080 NEXT 4090 FOR A=0 TO 127 4100 X=127-A 4110 SET(X. 47) 4120 NEXT 4130 FOR B=0 TO 47 4140 Y=47-B 4150 SET(0, Y) 4160 NEXT 4170 RETURN 5000 FOR J=0 TO 15 : A\$="" 5010 FOR I=0 TO 63 5020 A\$=A\$+CHR\$(PEEx(15360+I+(64*J))): NEXT LPRINT AS INEXT J 5030 RETURN

Okidata's Microline 80 printer can print graphics such as the above. The software, also shown, is straightforward and requires no special routines.

they are not letter-quality printers, they are good for first-draft material.

Okidata's printers, which are fairly new, include the Microline 80 for \$800. This model is designed specifically to work with units like the TRS-80 and can print graphics, as illustrated. Notice that the software (for the TRS-80) is straightforward and requires no special routines to accommodate the printer.

Okidata also offers mid-range printers that feature better print quality, bidirectional printing and forms control. The Microline 82 is priced at \$895 and is an 80-column unit, while the Microline 83 at \$1195 is a 136column unit. The latter can handle The Epson Model TX-80 dot-matrix printer interfaces directly to a TRS-80.



forms as wide as 15 inches, and operates at 120 char/s. All three units print condensed, double width, and enhanced characters as well as graphics characters.

As an enhancement to the Microline 80, Asent Computer Services has developed a \$74.95 set of software products for the Apple computer. This software is extremely powerful and dumps every point on the Hi-Res Apple screen. If you want to get an idea of how powerful this software is, send a self-addressed, stamped envelope to Tim Dysert, National Sales Manager, Asent Computer Services, and ask for a Microline 80 dump of Donald Duck.

Offering similar features as the Microline 80 is the Epson Model TX-80 dot-matrix printer, priced at \$799. This printer has PET-type graphics and is designed to interface directly to a TRS-80. However, for an additional \$55, you can obtain the serial interface, which allows you to use either RS-232C or 20-mA current loop.

Should you want to use the TX-80 with a Heath/Zenith H-89, you will need the serial interface, configured in the following manner. First, mount the unit in the printer box, as shown in the manual. Next, set the word length to 8 bits rather than the factory-set 7 bits. Disable parity and enable serial data entry by cutting the jumper marked JNOR. (There is an error in the documentation at this point, so in most cases this jumper will need to be cut.) Also, solder in a jumper at JRÉV; this will set the reverse channel = MARK, and TTY-TXD = SPACE. This last jumper is important since it makes the interface compatible with Heath software. You will also find that it is necessary to put together a connection cable with male DB-25 connectors on both ends to allow for proper system connection.

Those of you that have or plan to buy an Apple computer will require the Apple interface for the TX-80. This unit is priced at \$99. The card is designed to sit in the first slot of the Apple motherboard and can handle the correct electrical and software protocols with no modifications.

The TX-80 is a strong, consistent printer and, according to Epson's marketing manager, Chris Rutowski, PET owners are finding the unit a flexible and excellent addition to their systems.

Want to Ring Your Chimes? If you are not familiar with Epson as a printer company, you probably have heard of its melody ICs. The latest 7910 series offers renditions of "Greensleeves," "Home On The Range," and "Mary Had a Little Lamb." It can also operate as a door chime or a beeping alarm.

The board, which includes the melody chip, but without battery or speaker, costs \$14. The little unit is great for that special music box you

Licenced by Sinclair Research Ltd. A Microcomputer

Micro Price

for everyon

The unique and valuable components of the MicroAce

Micro Ace

or

IMMEDIATE IMDELIVERY

The MicroAce is not just another personal computer. Quite apart from its exceptionally low price, the MicroAce has two uniquely advanced components: the powerful BASIC interpreter, and the simple teach yourself BASIC manual.

The unique versatile BASIC interpreter offers remarkable programming advantages:

- Unique 'one-touch' key word entry: the MicroAce eliminates a great deal of tiresome typing. Key words (RUN, PRINT, LIST, etc.) have their own single-key entry.
- Unique syntax check. Only lines with correct syntax are accepted into programs. A cursor identifies errors immediately. This prevents entry of long and complicated programs with faults only discovered when you try to run them.
- Excellent string-handling capability takes up to 26 string variables of any length. All strings can undergo all relational tests (e.g. comparison). The MicroAce also has string input - to request a line of text when Strings do not need to be necessary. dimensioned.
- Up to 26 single dimension arrays.
- FOR/NEXT loops nested up 26.
- Variable names of any length.
- BASIC language also handles full Boolean . arithmetic, conditional expressions, etc.
- Exceptionally powerful edit facilities, allows modification of existing program lines. Randomise function, useful for games and
- secret codes, as well as more serious annlications
- Timer under program control
- 280 A microprocessor Sockets for Your MicroAce kit TV, cassette chip, widely recognised the best ever made. recorder. contains... supply Expansion Connector UHF TV SUPER odulator ROM. Rugged, RAM flush Clock chips Keyboard

- PEEK and POKE enable entry of machine code instructions, USR causes jump to a user's machine language sub-routine.
- High-resolution graphics with 22 standard graphic symbols.
- All characters printable in reverse under program control.
- Lines of unlimited length.

'Excellent value' indeed!

For just \$149.00 (excluding handling charge) you get everything you need to build a personal computer at home ... PCB, with IC sockets for all ICs; case; leads for direct connection to a cassette recorder and television (black and white or color); everything!

Yet the MicroAce really is a complete, powerful, full-facility computer, matching or surpassing other personal computers at several times the price.

The MicroAce is programmed in BASIC, and you can use it to do quite literally anything, from playing chess to managing a business.

The MicroAce is pleasantly straightforward to assemble, using a fine-tipped soldering iron. It immediately proves what a good job you've done: connect it to your TV ... link it to the mains adaptor ... and you're ready to go.

Fewer chips, compact design, volume production-more power per Dollar!

The MicroAce owes its remarkable low price to its remarkable design: the whole system is packed on to fewer, newer, more powerful and advanced LSI chips. A single SUPER ROM, for instance, contains the BASIC interpreter, the character set, operating system, and monitor. And the MicroAce 1K byte

Printed circuit board, with

Complete components set,

manufactured by selected

world-leading suppliers. New rugged keyboard, touch-sensitive, wipe-clean. Ready-moulded case. Leads and plugs for connection to domestic TV and cassette recorder. (Programs can be SAVEd and LOADed on to a portable cassette recorder.) Mains adaptor of 600 mA at 9VDC nominal unregulated. FREE course in BASIC

programming and user

manual.

IC sockets for all ICs.

including all ICs-all

The Microfice - a new generation of miniature computers A COMPLETE COMPUTER for \$149.00 for 1K Kit Post and Packing FREE

(Add 6% Tax for Shipments inside California)

RAM (expandable to 2K on board) is roughly equivalent to 4K bytes in a conventional computer - typically storing 100 lines of BASIC. (Key words occupy only a single byte.)

The display shows 32 characters by 24 lines. And Benchmark tests show that the MicroAce is

faster than all other personal computers.

No other personal computer offers this unique combination of high capability and low price.

The MicroAce teach-yourself **BASIC** manual.

If the features of the BASIC interpreter mean little to you-don't worry. They're all explained in the specially-written book free with every kit! The book makes learning easy, exciting and enjoyable, and represents a complete course in BASIC programming-from first principles to complex programs. (Available separately-purchase price refunded if you buy a MicroAce later.)

A hardware manual is also included with every kit.

The MicroAce Kit: \$149.00 with IK COMPLETE \$169.00 with 2K

Demand for the MicroAce is very high: use the coupon to order today for the earliest possible delivery. All orders will be despatched in strict rotation. If you are unsuccessful in constructing your kit, we will repair it for a fee of \$20.00, post and packing FREE. Of course, you may return your MicroAce as received within 14 days for a full refund. We want you to be satisfied beyond all doubt - and we have no doubt that you will be.

JOIN THE REVOLUTION - DON'T GET LEFT **BEHIND - ORDER YOUR MICRO ACE NOW!!**

Send Check, Money Order or quote your Credit Card No. to: MicroAce 1348 East Edinger, Santa Ana, California, Zip Code 92705 or phone (714) 547 2526 quoting your Credit Card Number.

Quantity	Description	Unit Price	TOTAL	Amex.
	MicroAce Kit 1K	\$149.00		Diners
	MicroAce Kit 2K	\$169.00		Check Money Order
	Manual	\$10.00		Master Charge Visa
	1K Upgrade Kit	\$29.00		Card No.
Shipments inside California add 6% TAX		TOTAL		Exp. Date
Name				
Address				
City		State		Zip

computers.

Even after 100 plays your records will sound BETTER THAN NEW with Lifesaver!

Introducing LIFESAVER[™] with DiscProtec[™] formula, the multipurpose record treatment from Audio-Technica. It's a longterm antistatic agent which lasts 100 plays or more. And a record preservative which protects against environmental attack and improves the effectiveness of any wet or dry record cleaner.

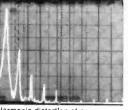
But LIFESAVER is also a dry lubricant which sharply reduces record-stylus friction. Tests* prove lower harmonic distortion from a disc treated with LIFESAVER after 100 plays than from the first play of an identical untreated record!

Your records will sound cleaner and quieter from the very first play with LIFESAVER. And 50 or even 100 plays later they'll still sound better than new. Just one easy application protects your library for years.

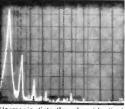
Enjoy better sound today and tomorrow with LIFESAVER! See dramatic proof at your Audio-Technica dealer today. Audio-Technica U.S., Inc., 1221 Commerce Drive, Stow, Ohio 44224. Dept. 100P. In Canada: Audio Specialists, Inc., Montreal, P.Q.

* From independent lab tests reported by Len Feldman in Audio Magazine, February, 1980. Write for your free reprint.

VECTOR ALIGNED"



Harmonic distortion of an untreated disc during first playing.

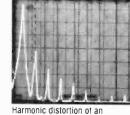


Harmonic distortion of an identical disc. first playing after LIFESAVER treatment. Distortion is immediately reduced


audio-techr

AUDIO-TECHNICA PROFESSIONAL AND HOME PRODUCTS FOR BETTER SOUND

INNOVATION D PRECISION D INTEGRITY



untreated disc after 100 playings.



Harmonic distortion of a than a new, untreated disc.

LIFESAVER LS-1

with DiscProtec™

formula. Treats 60 sides. \$12.95

LIFESAVER-treated disc after 100 playings. Distortion remains lower want to make for your little girl; or, if you're really inventive, a special function alarm or audible reminder in the darkroom

If you live in Illinois and like dealing with a timesharing computer system, do the following three things: First purchase your favorite micro system. Then contact Universal Data Systems and order a model UDS 103 LP data Modem. This is a 300-bps, full-duplex unit for \$195 that's designed to connect directly to the tele-



Epson's melody evaluation board provides a choice of four tunes.

phone. Once you have everything together, wait until the first Friday of the month. Then, in Illinois, dial 312-726-8260 and watch the screen of your system respond with the lobby of the Gamemaster's house.

The Gamemaster is a unique communication system with a number of games, mail, technical data and so on. Basically, the system has a \$50 signup fee and costs about \$2.75/hr connect time. If you want more information, either wait for the free time from 10 a.m. to 10 p.m. on the first Friday of the month or contact them on the 24-hour hotline.

MORE INFORMATION

For additional information about products mentioned, contact the companies directly.

> Asent Computer Services **RR** 3 Columbia City, IN 46725 219-625-3600

Epson America Inc. 23844 Hawthorne Torrance, CA 90505 213-378-2220


Gamemaster P.O. Box 1483 Evanston, IL 60204 312-236-7522

Okidata Corp. 111 Gaither Dr. Mt. Laurel, NJ 08054 609-235-2600

Radio Shack 1400 One Tandy Center Fort Worth, TX 76102

Universal Data Systems 4000 Bradford Dr. Huntsville, AL 35805 205-837-8100






Hardware

TRS-80 Memory Expansion. The MT-32 Printer/Memory expansion module for the TRS-80 will add 16 or 32K of RAM to a basic 16K machine. The module also drives a Microtek MT-80P dot-matrix or any Centronics-compatible printer. No hardware modification is required, simply plug it in the TRS-80 bus connector. Without RAM, MT-32K kit is \$79.50; MT-32A assembled is \$99.50; MT-32A assembled is \$99.50; MT-32B, with 16K of RAM, assembled is \$159.50; and MT-32C, with 32K of RAM, assembled is \$199.50. Address: Microtek Inc., 9514 Chesapeake Drive, San Diego, CA 92123 (Tel: 714-278-0633).

80-Column Apple Board. The Sup'R'Terminal from M&R Enterprises plugs directly into an Apple II



and provides 80 columns by 24 lines, upper and lower case on a 5×8 dot matrix. Connection to the video monitor is via an on-board jack. The 2K of firmware includes upper/lower case shift, cursor movement, cursor and scrolling modes, clearing and linefeed functions, variable scrolling window, and character definition. The user can define his own characters and switch back and forth among up to 10 different character sets including different alphabets, scientific notation, graphic symbols, etc. These user-defined characters can be printed with a user-programmable dot matrix printer. \$395. Contact your local Apple dealer.

AIM Programmer/Editor. The CO-ED A65-901 module features a PROM programmer and code editor in a single plug-in for the AIM-65 and SYSTEM-65 machines. The module provides PROM check, read, and verify in addition to programming. Data load, verify, and dump, each with offset, and an object code editor are additional features. The latter controls the editor program pointer and can search, disassemble, and modify R6500 object-code programs. The module includes 1K byte of RAM, which, when used with the 4K RAM AIM-65, allows single-pass programming of 4K \times 8 PROMs. It includes logic to select 2758, 2716, 2732, TMS 2508, 2516, or 2532 PROMs without switch or jumper changes. \$265. Address: Electronic Devices Div., Rockwell Intl., Box 3669, Anaheim, CA 92803 (Tel: 714-632-3729).

Atari Expansion. This new kit enlarges any Atari 8K RAM board to 16K to provide more space for highresolution (GR 7) graphics and allows

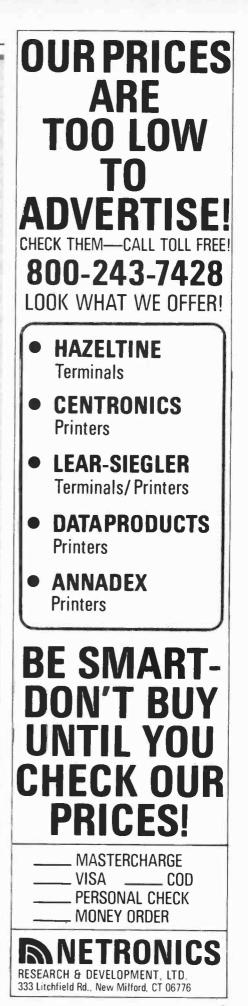


access to higher-resolution (GR 8) 320×192 graphics. \$79.95. Address: Mosaic Electronics, Box 748, Oregon City, OR 97045.

British S-100. The Tuscan S-100 is a Z80-based computer using the IEEE standard S-100 bus. Five S-100 cards can be plugged into the bus. The Tuscan has powerful I/O capabilities and is ready for immediate expansion. Both BASIC and PASCAL are available. Address: Transam, 12 Chapel St., London, NW1 5DH, England.

Apple NTSC. The Adwar Apple Proc Mod device is a plug-in circuit board which converts the nonstandard Apple video output into a format sufficiently close to NTSC standards to permit using a conventional video tape recorder. \$800. Address: Adwar Video, 100 Fifth Ave., New York, NY 10011 (Tel: 212-691-0976).

Six Monitors on One Printer. The PC-1 Printer Controller provides means to hard copy the output of up to six CRT monitors on one printer. The PC-1 connects to any RS-232 printer and contains six channels that remain operative even if one or more of the monitors is down or off. A pushbutton allows the operator of any terminal to access the printer. When printing is finished, another



push of the button frees the printer for selection by any other operator. The small unit has a built-in power supply and no adjustments are needed. \$375. TC-20 cables are \$65 and the CP-15 Controller-Printer cable is \$35. Address: Teleray, Box 24064, Minneapolis, MN 55424 (Tel: 612-941-3300).

AIM-65 Auto Vector. The model AV65, for use with the Rockwell AIM-65 computer, passes program control from the AIM monitor to user-written code. Thus, when the computer is turned on, user programs are automatically executed while retaining access to the Rockwell monitor. No modification of AIM hardware is required. \$29.95. Address: Cubit, 2267 Old Middlefield Way, Mountain View, CA 94043 (Tel: 415-962-8237).

Low-Cost Modem. The D-CAT modem is FCC approved for handset jack connection with any modular phone, and the Bell 103 compatible unit works with a single line or 50-pin,



six-line business phone. It features a separate power supply and a mode switch that allows the user to monitor whether voice or data is being transmitted. \$199. Address: Novation, 18664 Oxnard St., Tarzana, CA 91356.

H8 Prototype Board. The HKB-1 is a prototyping board for the Heath H8 computer. It features a hooded 44pin edge/cable connector opposite the bus connector and 0.042" diameter plated-through holes on 0.1" centers. Locations are provided for three 5volt regulators along the mounting bracket/heat sink. There is also space for two filter capacitors, and extra holes are grouped near the +16-volt bus connectors for additional regulators. \$46. Address: Mullen Computer Products, Box 6214, Hayward, CA 94544 (Tel: 415-783-2866).

Apple Data Acquisition. Three different components and an Apple interface board make the miniMUX 800 Series components suitable for use in almost any area of data aquisition and control. A starter kit consisting of an RS-232-C or Apple II interface, one miniMUX 801 I/O terminal having eight discrete inputs and seven discrete outputs, one miniMUX 802 analog terminal with one input of eight bits resolution and seven discrete outputs is available for \$895. Address: American Multiplex Systems, Inc., 1148 E.Elm Ave., Fullerton, CA 92801 (Tel: 714-870-5821).

Software

CP/M Word Processor. To use the VTS/80 word processor that runs under CP/M, keytops of the terminal keyboard are replaced with custom keytops that are color coded by function and have the function written on the side of the key. It can be made available for 1802, 9900, 6800, and 8086 in PL/M. The processor is available in English, Spanish, German, Italian, and French. Four function keys allow insertion, erase, cut, and paste; there is automatic word wraparound; functions are by character, paragraph, word, page, sentence, screen, line, or variable; and five different tab stops are provided. Other functions include global find and substitute, phrases and cuts stored on disk, and automatic indenting. \$549. Address: Micro Software Producers, 3169 Filmore St., San Francisco, CA 94123 (Tel: 415-346-7025).

OS PASCAL. This UCSD PAS-CAL system operates on Ohio Scientific computers having 48K of RAM, and two disk drives. The package has its own operating system and includes a screen-oriented text editor, a PAS-CAL compiler, and FORTRAN based on a subset of ANSI 77 standard FORTRAN. A compatible assembler and run-time linker, utilities for file maintenance, diskette initialization, and duplicating are also pro-vided. The package includes several diskettes, a PASCAL primer, and PASCAL and FORTRAN user manuals. \$450. Address: Ohio Scientific, 1333 South Chillicothe Rd., Aurora, OH 44202 (Tel: 1-800-321-6850).

TRS-80 Sequential Access. KFS-80 is an indexed sequential access method for a TRS-80. It provides keyed and sequential access to multiple files, with records of up to 240 bytes. Features a relatively constant number of disk accesses to reach a record no matter how large the file grows. A sector buffering mechanism minimizes disk accesses by "remembering" which sectors are in memory. The program is designed for inventory, accounts payable or receivable, or any application where direct record access is needed. Requires less than 8K bytes and a 2-drive 32K Model I or Model II system. \$49.95 for Model I and \$79.95 for Model II. Address: Automated Resource Management Inc., Box 4353, Irvine, CA 92716.

Apple Pie. Apple Computer Inc. recently introduced three new items. The first, called Apple Plot, enables users to create, revise, and print detailed charts and graphs quickly and easily. The user enters up to 100 data points and selects the format. The finished chart is then produced automatically. The six graphic formats are line, multiline, bar, multibar, bar with line overlay, and scattergraph. The user can label axes and plots, automatically center labels, extend grid lines, change graph color, and selectively insert and delete x and y values. Graph parameters can be changed. This software provides high-resolu-tion video and hard-copy graphics. Requires 48K Apple II Plus and disk. \$70. The second is DOS 3.3, an improved operating system for Disk II. It uses a 16-sector capacity format that increases diskette capacity to 143K bytes and can copy a program from one diskette to another using a single drive. It also includes a program that converts existing libraries and data files in 13-sector format to run under DOS 3.3. \$60. Thirdly, Apple pilot, a high-level language for educators and CAI, has two modes: Author and Lesson. In Author, lessons are created using one of the four editors. Text, pictures, sound or foreign language characters can be used. Students use the Lesson mode. Requires Apple II with 48K and two disk drives. \$150.

APF Space Destroyer. Pitting three space destroyers against a wall of phasor-firing aliens, this APF program for the Imagination Machine



can be used by two players. This game is similar to the arcade version currently available. \$19.95. Available from APF dealers.

Hard Disk Reclaiming. Winchester hard-disk media cannot be replaced like a floppy if a track or two becomes unreliable. The Reclaim CP/M2 utility program tests floppy and hard disk systems for error-prone tracks and allocates those parts to files that are "invisible" to the user. Tests are made with or without disk data files and during operation, the

computers

program continuously displays its progress as it examines each track and sector. At the completion of the program, it announces the number of blocks hidden from the file system. \$80. Address: Lifeboat Associates, 1651 Third Ave., New York, NY 10028 (Tel: 212-860-0300).

Small-C for CP/M. A Small-C Compiler is now available to CP/M users on a single-density 8-inch diskette. The compiler supports a subset of the C Programming Language, and provides interface to assembly language with its "#asm. . . #endasm" feature. The diskette includes a Small-C compiler, run-time support library, CP/M I/O functions, the source code for Small-C, and a demo program written in Small-C. \$15. Address: The Code Works, Box 550, Goleta, CA 93017 (Tel: 805-967-0905).

Measurement / Control BASIC. XYBASIC offers all the standard features of regular BASIC plus ROMability, machine-language linkage, debugging commands, software interrupts, control commands, and a number of bit-manipulation commands. Versions are available for SBC/80, CP/M, INTELLEC 8 MOD 80, and MDS-800 systems. Nonstandard versions with patchable I/O are available for 8080, Z80, or 8085 systems. XYBASIC is available in integer (7K) or extended (14K) forms and provides the speed of integer arithmetic operations combined with full floating point and string functions. The Run-Time/Compiler package compresses the code and reduces execution time. Manual is \$20. XYBASIC is \$350. Address: Mark Williams Co., 1430 W. Wrightwood Ave., Chicago, IL 60604 (Tel: 312-472-6659).

North Star FORTH. OmniFORTH, modelled after fig-FORTH is now available for the North Star computer. FORTH combines structured programming, stack organization, virtual memory, compiler, assembler, and file system into an extensible macro-language. Organized as a dictionary of words, FORTH allows defining new words that extend the vocabulary to suit any application. Words are compiled on entry into code ready for immediate use and execute ten times faster than BASIC. It also supports coding time-critical outlines in assembler for fastest response. Requires 24K and NS DOS. \$49.95. Introduction to FORTH manual is \$15. Address: Interactive Computer Systems, Inc., 6403 DiMarco Rd., Tampa, FL 33614 (Tel: 813–884–5270).

TRS-80 Symbolic Math. Written in muSIMP, a superset of LISP, muMATH provides facilities to do algebra, trigonometry, calculus, integration, differentiation, and other symbolic math operations on a TRS-80 having 32K of RAM and a single disk drive. To take advantage of all the capabilities of muMATH, including exact rational arithmetic and automatic algebraic simplification, requires 48K. The user can control such transformations as expanding powers of polynomials and placing expressions over a common denominator. Other capabilities include trigonometric and logarithmic simplifications are to 611 digits. \$74.95. Address: Microsoft Consumer Products, 10800 Northeast Eighth, Suite 507, Bellevue, WA 98004 (Tel: 206-454-1315).

Monopoly. "Monty Plays Monopoly," for the Apple II or TRS-80 Level II, is a computer opponent program designed to be used with a standard Monopoly game in accordance with the official rules. In essence, Monty acts as another player. Each human player can communicate with Monty via the game paddles.Comes as cassette or disk. Address: Ritam Corp., Box 921, Fairfield, IA 52556 (Tel: 515-472-8262).



Wire Wrapping Kit

Model WK-5 is a unique new Wire Wrapping Kit that contains a complete range of tools and parts for prototype and hobby applications, all conveniently packaged in a handy, durable plastic carrying case.

The kit includes Model BW-630 battery wire wrapping tool complete with Lit and sleeve; Model WEU-30, a remarkable new hand wire-wrapping/unwrapping/stripping tool; a universal PC board; an edge connector with wire-wrapping terminals, a set of PC card guides and brackets; a mini-shear with safety clip; industrial quality 14, 16, 24 and 40 pin DIF sockets; an assortment of wire-wrapping terminals; a DIP inserter; a DIP extractor and a unique 3-color wire dispenser complete with 50 feet each of red, white and blue Eyrar[®] insulated, silver plated solid AWG 30 copper wire.



OK Machine & Tool Corporation 3455 Conner St., Bronx, N.Y. 10475 U.S.A. Tel.(212) 994-6600 Telex 125091

*Minimum billings \$25.00, add shipping charge \$2.00. New York 3 ate residents add applicable tax (R) Pennwalt

AmericanRadioHistory.Com

sinclair Multimeters

Repeatable Quality at Unrepeatable Prices! Take advantage of this super special offer of professional quality DMMs.




52



and in the beginning... CHECKERS was invented by a Greek during the Trojan War. Chess originated in India. The Romans gambled with dice. Board games were played in ancient Crete. The advent of the electronic game, however, brought a whole new dimension to the art and science of games. For the first time, the opponent could be a computer program and the game could be played at a preselected level of difficulty. Integrated circuits made it economically possible to create new concepts in visual and sound effects, and microprocessors permitted continuous change and advancement.

There were many pioneers in electronic games. Let's look back to see how it all started.

In 1962, a graduate student at the Massachusetts Institute of Technology





named Steve Russell wrote a computer program for a game called "Spacewar." Research buffs estimate that Russell's ingenuity cost companies possessing computers several million dollars during the following four or five years because many employees, enthralled by the game, used computer time to guide rocket ships across computer displays.

"Spacewar" continued to be popular through the late 1960s. At this time, two students who learned the game on college campuses were Nolan Bushnell at the University of Utah and Bill Pitts at Stanford University's Artificial Intelligence Center.

Both Bushnell and Pitts set out independently to develop commercial versions of "Spacewar." Bushnell's model, "Computer Space," was finished first, in 1970. It used the raster monitor from a 19" G.E. television set and 185 commercially available integrated circuits, mostly transistor-transistor logic (TTL) devices.

Although Bushnell didn't actually produce the game (the rights were sold to another company), he learned much about user interest from studying reactions to "Computer Space" in the marketplace. The game wasn't a successful financial venture, though, because it was too complicated for most players. Not giving up, Bushnell developed an easy-to-play electronic game for the company he founded in 1972—Atari.

Bushnell installed a coin-operated table-tennis game, "Pong," in a bar in Sunnyvale, CA, called Andy Capp's. The machine ceased working after two days and he stopped by to see what was wrong. A complete check of its TTL logic circuitry uncovered nothing wrong and, finally, Bushnell checked the coin box. It was jammed to capacity! Bushnell then knew that he had a winner.

Meanwhile, Pitts completed a prototype unit in 1971 and followed with a second model called "Galaxy Game" a year later. He placed it in the Tressider Union Coffeehouse at Stanford, a few miles from where Bushnell's "Pong" game was under evaluation at Andy Capp's. Pitts' game, employing a Digital Equipment Corp. PDP-11 computer, challenged some and discouraged many. The machine still stands there today. No more have ever been built.

The score in electronic game evolution at this time was one successful idea ("Pong") and two failures ("Computer Space" and "Galaxy Game"). The "Pong" paddle game survived and prospered. (Eventually, space war games, in simplified versions, would also capture the public's fancy.) Nolan Bushnell went on to build Atari into a major factor in the electronic games industry. Besides producing coin-operated machines, he moved Atari into the home video game business in 1975, marketing "Pong" through Sears and Roebuck stores. By the end of 1976, there were some 70 companies in the TV-game business. Atari was then sold to Warner Communications for a reported price of \$28 million.

The Thomas Edison of the home TV game was Ralph Baer. In 1966, as manager of the equipment design division of Sanders Associates, Manchester, NH, supervising a staff of up to 500 engineers and technicians, Baer was in a position to authorize work on TV games. He built a couple of symbol generators and soon had two spots chasing each other around the screen of a black-andwhite TV set. Having convinced himself that the concept was feasible, he hired Bill Harrison to begin full-time work on TV-game development. Shortly afterwards, he also added engineer Bill Rusch to the project.

A 17-inch RCA color-TV set was purchased and, by early 1967, Baer, Harrison and Rusch were playing table tennis against a green background and hockey against a background of blue ice. Color signal generation was handled very simply. The parts used were a 61/2¢ transistor, two diodes, a few resistors and capacitors, a 3.58-MHz chroma crystal, and a 15¢ oscillator tank coil. With these parts, they built the chroma oscillator and, through the use of the center-tapped secondary on the tank coil, they obtained two 3.58-MHz signals 180° out of phase with each other. Taking an output from one side of the secondary and gating it into video with horizontal sync pulses produced an adequate approximation of a color burst reference signal. Next, an RC phaseshift network was connected across the outer terminals of the secondary, using a potentiometer as a resistor, so that the phase at the junction of the resistor and capacitor could be varied from 0 to 180° with respect to the color burst reference phase. Horizontal sync was used to gate out the new phase signal via one of the 3¢ diodes, again into video, and background color was produced.

The project was a closely guarded secret. Harrison and Rusch worked in an enclosed 10-by-15-foot office containing two desks, a workbench and support electronic equipment. The door was kept locked at all times; only Baer, Harrison and Rusch had keys. Despite secrecy of these measures, the area was referred to as "The Game Room." Because Harrison and Rusch had a habit of playing recorded guitar music while working, most of their fellow employees assumed that the room was being used to develop an electronic guitar.

A working multi-game model was completed in mid-1967 and Sanders Associates began looking for licensees. Demonstrations for potential customers continued through 1969, when, after a deal with RCA fell through at the last minute, an agreement with Magnavox was arranged. Magnavox modified the design for high-volume production and demonstrated the game to the press in May 1972. By summer, the game, called "Odyssey," was on the production line. Nearly 100,000 Odyssey games were sold that year!

The original Odyssey contained approximately 305 discrete parts in its master control unit and hand controls. Overlays for the television screens were supplied with Odyssey to simulate field backgrounds. The Odyssey package also included dice, play money, card decks and game boards. Twelve games, some very similar, were offered.

The first version of Odyssey was manufactured until 1975, when large-scaleintegration (LSI) parts became available. Nine complex integrated circuits were designed for use in Odyssey. The use of these chips cut the total number of parts needed to approximately 200 and reduced both cost and assembly time. Several advanced technologies were employed in the nine chips, including newly developed integrated injection logic (I²L). Electronics also produced the TV-screen backgrounds, so overlays were no longer needed.

Not all nine chips were necessarily used in a particular model of Odyssey. By appropriate selection from the master set of nine chips, 18 possible combinations of chips were possible.

the front cover

The first of a new generation of electronic talking dolls, "Baby Soft Sounds" by Fisher Price, is shown. Behind it is a wafer of hundreds of speech-synthesis chips made for the doll by Precision Monolithics, Inc. Siltronics then dices the wafer to produce the chips. Subsequently, in 1976, Magnavox further cut the number of components needed to build a video game to 75 by introducing a single-chip LSI system. The chip contained all of the spot generator, logic, sync, multitone sound and digital scoring circuitry, but offered less flexibility than provided by the multichip system.

GI's 6-in-1 TV-Game Chip. Prior to the development of one-chip game systems, a number of companies were testing the marketplace for TV games with models using TTL circuitry. One of these companies was First Dimension Corp., founded in mid-1975 in Nashville by Norvell L. Olive. First Dimension manufactured 7,000 games in time to ship for the Christmas 1975 season. Next, preparing for mass-volume production of its \$129 game in 1976, it purchased \$1.5 million worth of parts.

But in early 1976, General Instrument introduced the product that changed the nature of the video games industry. General Instrument put most of the circuitry needed for designing a video game on a single chip, the AY38500. The game designer was provided with one chip that provided four paddle games and two different rifle games. In addition, capability for fast ball and slow ball, steep angle and shallow angle, and long paddle and short paddle operation was offered.

For companies thinking about going into the TV-game business, the GI chip was the convincer. For First Dimension, sitting with a huge inventory of discrete parts, it was a crushing blow.

The cost of the GI chip ranged from \$5 to \$6, depending on the volume involved. It promised total system costs of \$25 to \$30 and retail prices in the \$60 to \$75 range. Development of the chip had been initiated for Salora OY in Finland for use in a television set; subsequently, Telefunken GmbH and Loew-Opta GmbH in West Germany and Vanguard S.A. in Spain had also ordered the device. In order to market the IC in the U.S., General Instrument's Hicksville,



NY plant developed a 525-line, 60 halfframes-per-second NTSC system version of the original chip, designed for 625-line, 50 half-frames-per-second PAL systems in GI's Glenrothes, Scotland plant.

The GI chip made it possible for companies to establish simplified production lines and build lower-cost games.

Hard times loomed ahead for many video game builders, however. Many small-games companies found they couldn't get parts unless they paid in advance. Delays were encountered in getting FCC Class-I-device approval. Others learned, sometimes belatedly, that the demand for the GI chip far exceeded the supply and other integrated-circuit suppliers weren't ready to fill the void. For example, Lloyd's Electronics said it received only 20% of the chips it had ordered from General Instrument for games planned for the Christmas 1976 season. As readers might recall, the supply of games ran out during the Christmas 1976 season in many parts of the United States.

Coleco was the first major customer for General Instrument's industry-revolutionizing game chip and, as a result, received early delivery of the part. Approval for its game also came early from the FCC and, by May 1976, many stores had sufficient stock to meet Father's Day demands. Reorders poured in, encouraging Coleco to build up heavy production capability. Coleco president Arnold Greenberg estimated that his company's 1976 game sales exceeded \$110 million. Sales for TV games during the Christmas 1976 season lifted the industry into the big business category.

The first home TV-game system to accommodate replaceable *cartridges* was introduced by Fairchild Camera and Instrument in August 1976. The unit had hockey and tennis built-in. The key to its versatility, of course, was its capability to accept a never-ending number of new cartridges as they were developed—blackjack, baseball, tank battle, etc.

Each Videocart cartridge contained a semiconductor memory programmed to reproduce specific games on the television screen in full color. The game console used a Fairchild F8 microprocessor and four semiconductor random-access memories to provide the basic game system electronics. For sports the score and elapsed time were displayed continuously at the bottom of the screen.

As 1977 began, RCA followed Fairchild into the plug-in-game business using its 1802 integrated circuit in a microprocessor-based, black-and-white video-game system. The RCA unit combined keyboard console control with read-only-memory cartridge game inputs. Bowling was among the games offered by RCA.

The outlook for video games was never brighter. National Semiconductor had sold over 200,000 Adversary video games in 1976, containing built-in hockey, tennis and handball. A newer model adding soccer, pinball and a game called "Wipeout" was being readied for June delivery. Fairchild had been backordered since it started delivering limited quantities of its Video Entertainment System the previous August. Although delays in getting approval for its system from the FCC had set back its time-table, in January 1977, it doubled the cartridges in its line from three to six and announced that it would bring out a new cartridge every month.

Also in January 1977, General Instrument shipped its seven-millionth 6in-1 TV-game chip (the AY38500) and announced that a series of new chips, providing racing and combat games, would soon be available.

Magnavox, planning to use the new GI chips, announced that it would supply a 24-game, 4-player video system in September priced under \$100. A backgammon game, in pilot production by Allied Leisure, was heralded as the beginning of the next evolution of electronic games. At least as impressive was a chess-playing game designed by Mostek that not only permitted playing against the computer, but let the player select the skill level at which the computer would operate. Mostek offered to provide the software for the game to any manufacturer who would build the game with Mostek microprocessors. Connected to a TV set, the control unit was used for entering moves. The board and the pieces were displayed on the screen. It was an exciting time. Few realized that the Camelot era of video games was about to end.

Despite the shortage of TV games during the Christmas 1976 season, the market collapsed in 1977. Allied Leisure went bankrupt before it could deliver its backgammon games. National Semiconductor stopped development of its improved version of Adversary; Magnavox cancelled its top-of-the-line 24game system. Atari, thanks to a fresh infusion of money by Warner Communications, hung in. So did Coleco, somehow surviving losses of \$30 million for 1977. One by one, most of the video game manufacturers dropped out. The casualties included the three semiconductor companies who were building games with their own chips: Fairchild, National Semiconductor, and RCA.

But as one electronic game industry suffered, another was being born. (Continued overleaf) electronic games...

Hand-Held Games. Until Texas Instruments introduced the hand-held learning aid called "Little Professor" in 1976, all of the activity in electronic games involved TV games. Another indication of what was soon to come took place late the same year when Mattel brought out two hand-held games, "Football" and "Auto Race," both controlled by Rockwell PPS-4 4-bit microprocessors. The Mattel games retailed in the \$25 to \$35 range.

At least 20 semiconductor companies had the technology in 1977 for massive penetration of the toy industry, but Texas Instruments moved the quickest. It explained to toy manufacturers that the same chip used in the "Little Professor," through appropriate programming, could play many other roles.

In designing the "Little Professor" as a learning aid for children five years or older, TI had combined electronics with an old educational practice, flash cards. The game generated a sequence of preprogrammed problems in addition, subtraction, multiplication and division; more than 16,000 individual problems could be presented. After the child selected one of four levels of difficulty, the "Little Professor" asked questions and the child replied. Answers were "graded" and a score was displayed.

According to a TI spokesman, the "Little Professor" may have been the best semiconductor salesman in the industry's history. TI's four-bit microcomputer caught on fast and in the threeyear period which followed, it won over toy company after toy company. Today it is by far the most popular IC in the U.S. hand-held electronic-game market.

As the TMS1000 began to catch on in 1977, TI's own consumer products operation and the company's customers conveniently moved in different directions. TI continued to develop educational aids, while its customers concentrated on games of fun, chance, and skill. But TI's next learning aid, like the "Little Professor," also demonstrated features that the toy industry could appreciate.

The product was called "Data Man." It introduced a "beat-the-clock" timing feature and rewarded winners with "whiz-bang," a highly visual actionpacked display styled after the "home

run" antics provided by some stadium scoreboards. It also provided suitable commentary for errors (although Fairchild's "You lose, turkey," was probably the best of all display messages to losers). "Data Man" was a calculatorbased learning aid like the "Little Professor," but it was more sophisticated and it included math strategy problems.

Many of the hand-held electronic games on the market are controlled by TI's TMS1000. Some of these games use only the TMS1000 for all functions, including memory and sound generation. Others have supplementary chips to expand memory capability or enhance sound effects. At the present time, Texas Instruments produces 27 different versions of the TMS1000 microcomputer chip.

First of the "Talkies." Encouraged by the success of the "Little Professor" and "Data Man," in late 1977, Texas Instruments decided to build a learning aid that could speak electronically, but with human inflection and fidelity. A massive research study was made to see if a market for such a product existed.

The conclusions reached were that the concept was viable, that a neutral, masculine voice was more acceptable than an unusual or artificial voice, and that the public would accept a \$55 retail selling price (the price rose to \$64.95 by Christmas 1979 and increased to \$74.95 in mid-1980).

TI, after deciding that the talking aid would have to speak at least 200 words, consulted educators and selected words commonly misspelled for the product's vocabulary. At this point responsibility for development of the product was assigned to Paul Breedlove.

Breedlove found that he could generate audible speech from coded digital information for the desired 200 words through the use of four chips. One of these chips, obviously, would be the TMS1000, which was assigned to handle all of the control functions. Two of the chips were 128K-bit TMC0280 read-only memories, already designed by TI. The fourth chip, however, a speech synthesis integrated circuit, would have to be developed.

The job of designing the speech chip, designated the TMC0350, went to Larry Brantingham and Richard Wiggins. They decided, in effect, to develop an electronic model of the vocal tract. Just as human speech is created by air impelled through the vocal tract, synthetic speech would be generated by processing pulses through a rapidly changing electronic filter.

The concept was based on converting

speech into frames of 12 digital codes, each at the rate of 40 frames per second. As each frame of a motion picture stops the action for that instant of time, each frame of speech "stops the action" of the vocal tract for 1/40th of a second. This action is then converted into twelve codes that represent the pitch for that instant. Thus, to artificially produce speech, the microcomputer recalls speech frames from the memory. The pitch characteristic for each frame determines if the electronic impulse will be a vowel or a hard consonant sound.

The sound is combined with a loudness level characteristic to determine how loud it should be, and it is then processed through a 10-stage lattice filter where it is combined with the 10 vocal tract characteristics. In effect, this filter acts on the electronic signal to accomplish what the vocal tract does to the air signals from the lungs. Next, the signal is passed through a digital-to-analog converter to a small loudspeaker.

"Speak and Spell." The new product was named "Speak and Spell." It was introduced to buyers in June 1978 at the Consumer Electronics Show.

Operation of Speak & Spell is simple. A child presses a button and is asked to spell a word. As the child presses each letter, the machine announces the letter. When the child has finished spelling the word, he presses "Enter," and the machine replies "That is correct," or "Wrong. Try again." After ten words, the learning aid plays a tune, and says, "Here is your score." If all ten words have been spelled correctly, it congratulates the player.

"Speak & Spell" was joined by two more TI learning products in 1979, "Spelling B" and "Mr. Challenger." Recently TI added an ear phone, an ac adapter plug and automatic powerdown (after five minutes of nonuse) to "Speak and Spell." It also brought out a plug-in module that converts the unit into a Japanese-speaking model. And, by Christmas 1980, it will market two advanced versions, "Speak & Read," and "Speak & Math."

Sometimes the requirements of an electronic game can't be satisfied by configuring the metalization layer of a microprocessor to correctly link up each individual IC element. In this case, the IC manufacturer will retain much of the microcomputer circuitry while replacing unneeded portions with specific circuits designed to answer the customer's needs. American Microsystems, Inc. used this approach in modifying its S2150 microcomputer for use in Parker Brothers' pinball game, "Wildfire."

how new chips are changing the name of the game

THE 4-bit microcomputer, heart of the hand-held electronic game since 1977, is expected to remain popular for several years.

In January 1978, Joseph W. Willhide, a leading electronic-game design consultant, was invited to choose and describe the semiconductor industry's best microcomputers for hand-held games (at a "Gametronics" seminar in San Francisco). Willhide selected the following seven 4-bit microcomputers:

Microcomputer SX2000	Manufacturer American Micro- systems
SX200	Essex Group
COPS-MM5799	National Semiconductor
μCOM-44	NEC Microcomputers
MN1400	Panasonic (Matsushita)
PPS-4/1-MM76E	Rockwell International
TMS1000	Texas Instruments

He praised the SX2000 for off-chip expandability and a counter designed for timing applications; he criticized the SX200 and the MN1400 for being less efficient than the other devices with respect to addressing instructions (such as jumps, branches and subroutine calls). He applauded the MN1400 for being the only one of the seven microcomputers to directly address RAM registers without using data pointers, and he commended the SX2000 for its speed.

Willhide concluded that the group of seven devices didn't contain a clear-cut OCTOBER 1980

winner and that the specific needs would dictate the right device to use. He even speculated that an 8-bit microcomputer might put all of the seven devices out of contention.

Yet, Texas Instruments was clearly the winner of the game-chip business competition by the end of 1978. Its triumphs were strongly attributed to marketing strategy coupled with low price quotations, high-volume production capabilities and the impressive success of its "Little Professor" learning aid.

The field of contenders hasn't changed greatly since Willhide composed his original list. Today it reads:

Microcomputer S2000	Manufacturer American Micro- systems
COPS-II	National Semiconductor
μCOM-44/45	NEC Microcomputers
MN1400, MN1500	Panasonic (Matsushita)
PPS-4/1	Rockwell International
TMS1000	Texas Instruments
1872/2272	Westem Digital

As the foregoing list suggests, the "new" microcomputer chips for handheld games are actually improved versions of the previous chips; advancements are in expanded memories, faster speeds, reduced power requirements, and added functions. The present state of the 4-bit microcomputer art is summarized up as follows.

TMS1000. It is estimated that Texas Instruments shipped at least 20 million TMS1000s in 1979. TI has added costsaving features to its basic chip, such as triac output drives and an analog-to-digital converter. It also supplies a complementary-symmetry metal-oxide semiconductor version of the TMS1000 which has a 6-microsecond instruction execution time (compared to 15 microseconds for the basic TMS1000) and a "halt" reduced power mode that drops power to 500 microwatts. (Motorola is a second source for the CMOS microcomputer chip.)

The basic TMS1000 is a 4-bit p-channel MOS calculator-type microcomputer. The chip executes 43 instructions and includes a 64-by-4-bit data randomaccess memory, a 1K-by-8-bit instruction read-only memory, four keyboard inputs and eight segment-driver outputs with 11 strobe multiplex outputs.

PPS-4. An early version of Rockwell's PPS-4 was one of the industry's first two commercially available microprocessors. The other was Intel's 4004; both were announced in 1971.

The PPS-4 was the first microcomputer to be used in hand-held games. Mattel used it in "Football" and "Auto Racing," both designed in 1976, and is still using it today.

The PPS-4, a p-channel MOS device, employs split-memory architecture; it uses 8-bit instruction words and 4-bit data words, and it can provide up to 2048 bits of ROM and up to 128 bits of RAM. Its set of 50 instructions includes instructions for moving strings of 4-bit words for multiple precision operations. A special version, the MM78, has a 2channel 8-bit A/D converter.

COPS-II. National Semiconductor's original p-channel COPS line has been redesigned in n-channel MOS and CMOS versions; both of these families provide faster speed than offered by pchannel MOS devices.

Two new COPS-II versions, designed in 1980, are the 444L with a 128-by-4 RAM, and the 420C with low-battery drain and an "asleep" operating mode. Like Rockwell's PPS-4, the COPS-II uses split-memory architecture (8-bit instruction and 4-bit data words).

S2000. American Microsystems has added the S2200 to its n-channel S2000 family and expects to complete designs of two more microcomputers, the S2210 and the S2400, by late 1980.

The S2200 has an 8-channel, 8-bit analog-to-digital converter, three fastacting interrupts and a more complex timer. It also has 12 new instructions. The S2400 will have all of the S2200's features but double its ROM memory (4K-by-8 vs. 2K-by-8). The S2210 will be a CMOS version of the S2200. Previously available S2000 devices have a 51-instruction set and up to 80-by-4 RAM and 1.5K-by-8 ROM. The three new 63-instruction devices have 128-by-4 RAM.

Western Digital was recently licensed by National Semiconductor to make COPS devices; this could influence it to phase out its less powerful 1872/2272 family of n-channel devices.

It can be concluded from this discussion that the current 4-bit microcomputer, although refined, improved and expanded, is still very similar to its 1977 counterpart.

How then will games change?

It is likely that the next wave of handheld electronic games will differ more from existing games in voice and sound capabilities than in any other respect. A fiercely competitive battle similar to the 1977 microcomputer war is shaping up for 1981 among semiconductor suppliers. This time, however, the combatants will be vying for the speech synthesis chip business.

Again, Texas Instruments is a prime contender and its close ties with the

57



game industry are certain to help. This time, "Speak & Spell" could be called upon to play the same role performed four years ago by the "Little Professor."

Three different techniques are used by semiconductor manufacturers to synthesize human speech. They are formant synthesis (also known as terminal analog synthesis), linear-predictive coding, and waveform digitization systems with compression.

Formant synthesis, the least expensive of the three approaches, is used in "Baby Soft Sounds," Fisher-Price's new talking doll. In this approach, formant frequencies are generated that correspond to the natural resonances created during speech. A modulated signal with controlled amplitude is generated and passed through two levels of filtering creating an analog of the corresponding mouth resonance. The center frequencies of the signal shift with time in accordance with changing resonances of the voice.

Coefficients for the filters are stored in ROM. Studies by the Bell System indicate that approximately 400 bits of memory are required to store a second of speech in a formant synthesis system.

Baby Soft Sounds uses two chips: a formant-synthesis speech chip and a controller/memory chip. The speech synthesis chip contains a pitch oscillator, a gain control, two formant filters, and an output amplifier, capable of directly driving a speaker.

Although the doll speaks 16 words, cries and hiccups, only eight words are contained in the memory; the additional words are created through speaking the same eight words at a different speed. Motion and position trigger the doll to talk; it contains no on/off switch. If the doll is laid down to sleep, it cries for awhile and goes to sleep; at this time the circuitry is powered down to only a few microamperes of current.

TI's Talking-Chip Set. Texas Instruments based its speech synthesis system on a voice-compression technique called linear predictive coding (LPC). LPC is based on a linear equation which formulates a mathematical model of the human vocal tract in order to predict a speech sample based on previous ones. TI combined a pipeline multiplier, an adder/subtracter and delay circuits on a chip to simulate a 10-stage filter. Codes for 12 synthesis parameters (10 filter coefficients, pitch and energy) serve as inputs to the synthesizer chip.

Processing of signals by the chip is depicted in Fig. 1. The input signal may be either periodic impulses or pseudorandom noise. The periodic inputs are used to reproduce voiced sounds that have a definite pitch such as vowel sounds or voiced consonants such as Z, B or D. A random input models unvoiced sounds such as S, F, T and SH.

A separate read-only memory (ROM) chip stores the coded digital data needed to specify the type of input signal, degree of amplification, and a set of filter coefficients. Pitch bits vary the

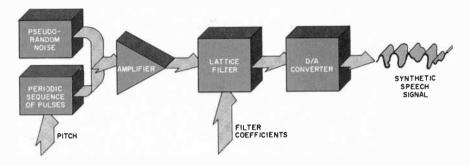


Fig. 1. The excitation signal for Texas Instruments' speech synthesizer system can be periodic impulses for voiced sounds or pseudorandom white noise for unvoiced sounds. Data needed to select type of excitation, determine degree of amplification, and specify filter coefficients is stored in ROM.

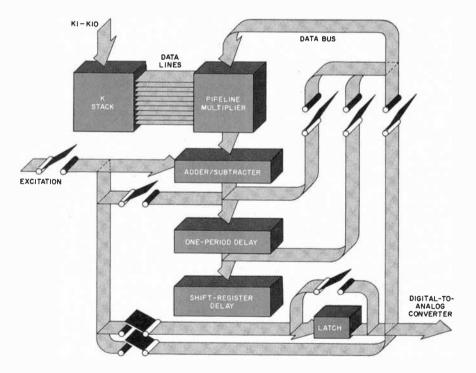


Fig. 2. In the 10-stage filter on TI's speech synthesizer chip, the pipeline multiplier performs all 20 of the multiplications required. It receives data and coefficients from the k stack of shift registers through the data lines and initiates a different multiplication operation every 5 microseconds. The multiplier's output consists of 13 data and one sign bits in parallel. Output of the adder/subtracter is also 14 parallel bits, but is delayed one time period before being stored in the shift register. frequency of the periodic impulses being supplied or, if all are zero, select random data to excite the multi-stage filter.

The rate at which the memory delivers updating filter coefficient data determines the quality of the created speech. However, while increasing the rate improves the quality of the speech, it also adds to the amount of memory needed to store this data. For its system, TI decided that updating the filter coefficients every 20 milliseconds would provide good speech quality without requiring heavy storage.

Each stage of the 10-stage filter (except the last one) carries out two multiplications and two additions on its two digital inputs before moving the results back and forth to adjoining stages. The operations of the 10 stages take place sequentially, as do the four operations within each stage.

The pipeline multiplier carries out all 20 of the multiplications required by the lattice filter. A different multiplication operation starts every five microseconds. There are eight stages in the multiplier and, thus, eight multiplications, in various stages of completion, are taking place at any one time. The output from the multiplier is one of two inputs fed to the adder/subtracter circuit. The other input is controlled by digital switches and, at various times, arrives from the adder, multiplier or latch memory. The output from the adder/subtracter is delayed one time period and stored in one of 13 shift registers, each of which has eight stages. See Fig. 2.

The chip contains an 8-bit digital-toanalog converter that transforms the digital information processed through the filter into synthetic speech. The converter has an accuracy of one-half of the least-significant bit and the ability to drive a 200-milliwatt speaker.

The speech synthesizer is teamed with a read-only memory (a 131,072-bit, p-channel metal-oxide-semiconductor memory) and a controller chip, the TMC0270 (actually it is a custom TMS1000) in Speak & Spell. The TMC0350 ROM can accommodate approximately 165 words or 115 seconds of speech plus pitch, amplitude and filter parameter data.

In April 1980, Texas Instruments announced the availability of the TMS5000 single-chip synthesizer and the TMS6100 ROM, updated versions of the Speak & Spell chips, at \$13 a set in production quantities.

Who is the Competition? National Semiconductor and General Instrument are also sampling speech synthesis chips. National's SPC uses the waveform digitization with compression technique (Fig. 3); General Instrument's LISP-0256 uses a technique similar to TI's.

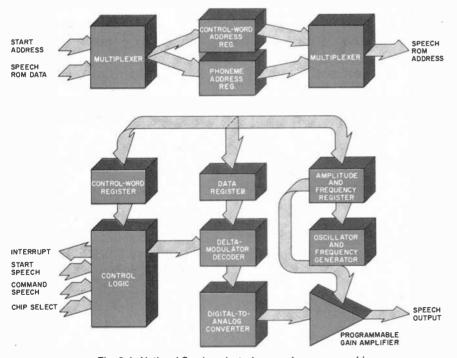


Fig. 3. In National Semiconductor's speech processor chip each block of data has a control word that provides a complete description of how to process the data. It gives frequency and amplitude information for recreating natural inflection; specifies ROM location, type of waveform to be generated, and number of times to repeat it; and indicates if it is the last control word. Waveform digitization with compression was the first of the three speech synthesis techniques to be developed. With this system, the input signal is sampled and digitized at twice the highest frequency of concern (known as the Nyquist rate). The speech data is then compressed significantly to reduce storage requirements. Later, on a command from a microcomputer, the speech processor recreates the original signals from the compressed data.

Several game manufacturers are evaluating National Semiconductor's SPC two-chip set. Introduced in June 1980, the set consists of the speech-processor chip and a 16K-bit ROM, capable of storing 25 words; for larger vocabularies, the speech-processor chip can address up to 128K of ROM directly or, with the aid of almost any microprocessor, up to two megabits of ROM.

The speech data is created by simply talking into a microphone to produce the analog signals that represent the basic speech information. Next, these signals are passed through a differentiator to retain the higher frequency components. The differentiated waveform is then sampled and digitized. The ROM compresses the frequency and amplitude information as well as the speech data by employing three different compression techniques. One removes redundant pitch periods, portions of pitch periods, and redundant phonemes.

The second compression technique, known as adaptive delta modulation, operates on the speech waveform. Because this waveform is relatively smooth, the difference in amplitude between two successive digitizations is generally small. Less information has to be stored if the difference in amplitude between successive digitizations is used instead of the actual amplitudes. The third compression operates on the direction component of a speech waveform.

After digitization, compression and re-creation, using the National chips, speech is not only intelligent, but the voice of the speaker, male or female, can be clearly identified. Male voices require about 1,000 bits to store a word of speech; the female voice requires a larger number of bits per second because of its higher frequency.

National sells the two-chip set for \$10 to \$12 in quantities of 25,000.

General Instrument's LISP-0256 contains 16K bits of on-chip ROM and can handle up to 60 seconds of "computer-like" speech or four to ten seconds of specific voice emulation (depending on whether you'd rather have a talking robot or Humphrey Bogart).

Next month: Comparing Electronic Games.

Amoricon Padio History Com



ROAD-SURFACE icing is one of the most dangerous hazards of winter driving. To warn drivers, icewarning indicators for automobiles have indeed been developed. However, most of these indicators merely monitor air temperature a few inches from the road and alert the driver when that temperature falls to about 36°F. Unfortunately, this approach can deliver false alarms or, worse, fail to indicate danger when air and road temperatures are different.

The infrared road icing alert (IRIA) system described here overcomes this problem by responding to both air and road temperatures. It senses infrared radiation emitted by the road and warns drivers both audibly and visually that the conditions for icing are present.

Sensor Operation. The sensor used in this project is a thermistor—a semiconductor device whose electrical resistance varies with temperature. Like any other material body, a thermistor can change temperature by conduction or radiation. As shown in Fig. 1, conduction is the exchange of heat between the air surrounding the thermistor and the thermistor, or the exchange of heat between the thermistor and any object

BY THOMAS R. FOX


making direct contact with it. In some remote cases, thermistor body temperature changes can occur by heat flowing along the thermistor leads. In all cases, the heat flow continues until the thermistor is at the temperature of the heat source and thermal equilibrium between the two is reached.

Temperature change through radiation occurs when the thermistor intercepts infrared radiation, that is electromagnetic radiation whose wavelength is just longer than visible light. When exposed to infrared radiation, the thermistor increases its internal temperature until it re-radiates energy at the same rate as it is being absorbed, and thus reaches equilibrium. Its electrical resistance, of course, changes accordingly.

A thermistor can also be heated by current flowing through it. However, in most applications, this current heating is small enough to be ignored.

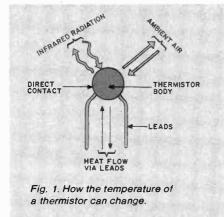
While one does not usually consider ice or a road surface at or below freezing to be a source of infrared radiation, these objects like any in the universe that are above absolute zero $(-273.16^{\circ}C.)$, emit some electromagnetic energy. The magnitude and spectrum of the radiation vary with temper-

Detects when conditions for ice on the road exist, even in the dark or if air temperature seems too warm



icing alert.

ature and the characteristics of the radiating body in a fairly complex way, but it is sufficient for our purposes to note that as temperature rises, the radiation increases in intensity and the peak of its spectrum moves to shorter and shorter wavelengths. Objects at normal temperatures (including the freezing point) radiate substantial infrared, to which a thermistor can respond.



The Sensor Mead. If a thermistor is mounted at the focal point of a parabolic reflector (a curved surface that has the property of focusing all incoming rays to a single point), and if the open end of the reflector is covered with a material that keeps air from circulating around the thermistor but allows infrared radiation to pass through, a sensor for infrared radiation is produced. This is shown in Fig. 2. Since the reflector and thermistor are not thermally insulated, the thermistor will have some response to ambient air temperature.

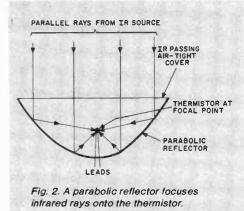
The reflector arrangement shown in Fig.2 is the approach used in the IRIA project. Such a sensor is mounted to the underside of the vehicle front bumper, with the open end facing the road underneath the vehicle. The temperature of the thermistor represents a weighted average of the road and air temperatures—with the road temperature predominating. If there were a perfect vacuum surrounding the thermistor, and the thermistor leads had the absolute minimum of support, the thermistor temperature would closely approximate that of the road.

The Sensor Assembly. The thermistor used in the author's prototype has a resistance of 1000 ohms at 25° C, is relatively small and inexpensive. It has a time constant of 10 seconds, and a diameter of 0.1 inch (see Parts List). The parabolic reflector used was a 4" type salvaged from a discarded lantern flashlight. Other sizes of reflectors can be used, but experiments show that a $2^{1}/2^{11}$ diameter is the smallest that can be used efficiently.

To determine the focal point of your reflector, remove the bulb and holder and temporarily attach a piece of styrofoam or balsa wood to the back of the reflector so that it covers the bulb holder hole. Stick a thin wood toothpick into the exact center of the holder hole so that it is supported by the styrofoam or balsa. On a clear, sunny day, aim the open end of the reflector to the midday sun until the toothpick begins to smoke. Remove the reflector from the sunlight and note that the charred part is at the reflector's focal point. Carefully measure and record the distance from the bottom of the reflector to this focal point as this is where the thermistor will be placed for maximum effect.

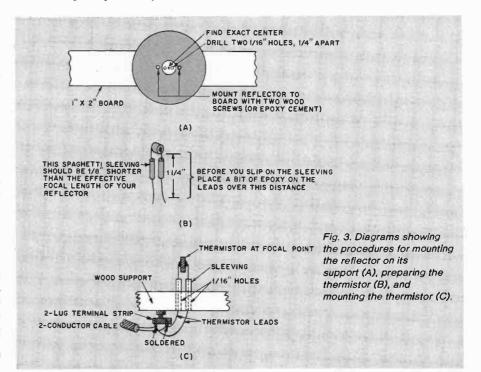
The reflector is mounted on a short length of 1" x 2" wood board, which in turn, is affixed to the car underside, far enough from the front so that direct sunlight will not strike the sensor. Once you determine where the wood element is to be mounted, you can then determine its length and method of mounting.

After the wood has been cut to length, the reflector is mounted to it using a pair of wood screws or epoxy as shown in Fig. 3A. After securing the reflector, carefully drill two ¹/16-inch holes, ¹/4 inch apart and straddling the center point, through reflector and wood support. Cut two pieces of small-diameter insulated sleeving, about ¹/8 inch shorter than the "focal length" previously determined. Mix a small batch of quick-setting epoxy and place some on each thermistor lead from the body to about $1\frac{1}{4}$ inches down. Slip the sleeving over each thermistor lead as shown in Fig. 3B. Insert the bare (unsleeved) thermistor leads through the two $\frac{1}{16}$ -inch holes drilled through the wooden support. As shown in Fig. 3C, adjust the height of the thermistor body so that it is centered



at the "focal point" previously recorded. Use a dab of epoxy at each lead to secure the two leads to the board. Make sure bare leads do not make contact with the metal reflector.

On the underside of the board, mount a two-lug terminal strip and connect both the two thermistor leads and a small two-conductor cable to the two terminals as shown in Fig. 3C. After the epoxy is cured, paint a thin coat of flat-



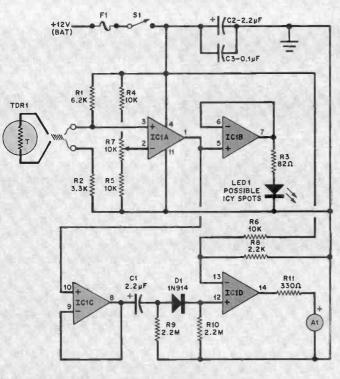


Fig. 4. The thermistor is part of a bridge that drives comparator IC1A. When this comparator tums on (detected temperature below preset), it activates a LED and an audible alarm.

black, oil-based paint on the thermistor body. Cover the open end of the reflector with a thin transparent plastic shield (transparent food packaging material or other thin flexible plastic is fine). Transparent plastics pass more infrared energy than does glass.

Circuit Operation. The circuit is shown in Fig. 4. At a temperature of 32° F (0°C), the thermistor called for in the Parts List has a resistance of approximately 2.8 k Ω . Thus, at 32° F, pin 3 of op amp *IC1A* is just under 6.8 volts (assuming the vehicle's electrical system is delivering about 13.6 volts when the generator is operating).

The output of IClA is coupled to follower IClB which in turn drives LEDlthrough current-limiting resistor R3.

Reference voltage control R7 is adjusted so that the LED is just below the point of glowing at the user-selected "critical point" (this is usually between 32 and 36°F). Once R7 has been adjusted, the reference voltage at pin 2 of *IC1A* is just a fraction of a volt below that at its noninverting input (pin 3).

The noninverting input of ICIA is connected to the junction of RI and TDRI in series with R2. As the temperature of TDRI drops, its resistance increases, and the voltage at ICIA pin 3 increases above the reference voltage applied at pin 2. This causes ICIA to switch "on" which, in turn, forces buffer ICIB to supply current to LEDI causing it to glow. This visually indicates that there is the possibility of an icy spot in the road.

The output (pin 1) of ICIA is also coupled to buffer ICIC, which drives a differentiator consisting of CI and R9. The output of this differentiator consists of a positive-going pulse when ICIAswitches off. Diode DI allows only the positive-going pulse to pass to the noninverting input (pin 12) of ICID. The inverting input (pin 13) is referenced to


PARTS LIST

A1-6- or 12-volt alarm (Sonalert or similar) C1,C2-2.2-µF, 25-volt tantalum capacitor C3-0.1-µF, 25-volt ceramic capacitor D1-1N914 or similar diode F1-1/4-ampere fuse and holder IC1-LM324N quad op amp LED1-orange or red LED The following are 1/4-watt composition resistors unless otherwise specified: R1-6.2 kΩ, 5%, film R2-3.3 kΩ, 5%, film R3-82 Ω R4,R5,R6-10 kΩ, 5%, film R7-10 kΩ, 10-turn pc mount potentiometer R8-2.2 kΩ R9,R10-2.2 MΩ R11-330 Ω S1-Spst switch TDR1-1 kΩ @ 25°C thermistor, (Fenwall JB31J1 or similar) Misc .- 21/2" or larger parabolic reflector (lantern or flashlight component), spaghetti sleeving, epoxy cement, 1" x 2" wood board, wood screws, machine screw, two-lug terminal strip, two-conductor cable, cable ties, etc. Note: The following are available from

Magicland Electronics, 4380 South Gordon Ave., Fremont, MI 49412: Fenwall JB31J1 thermistor at \$2.95; thermistor and LM324N at \$4.25 (klt IRIA1).

about 2.5 volts developed by network R6 and R8. Therefore, ICID will switch on only when its noninverting input is greater than the reference voltage (2.5 volts). When ICID is activated, it supplies current to alarm AI via current-limiting resistor RII. This alarm turns on a fraction of a second after ICIA operates. After a time period determined by the values of R6, R8, R9, and CI, the alarm goes off. When the thermistor "sees" a higher temperature, its resistance drops, turning off ICIA and ICIB, and the LED goes dark.

The circuit is protected by fuse F1,



author's prototype loing Alert is shown at left. Head assembly is mounted on piece of wood with the thermistor at the focal point.

63



mericanRadioHistory.Cor

icing alert_

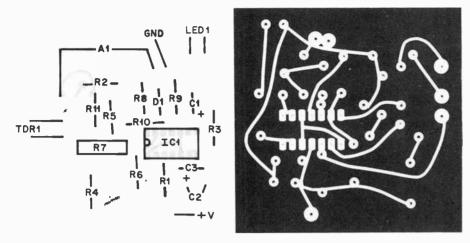


Fig. 5. Actual-size etching and drilling guide for a printed circuit board for the Infrared Road Icing Alert is shown above right. Component layout above left.

and capacitors C2 and C3 remove voltage transients that might produce a false alarm.


Circuit Construction. Although the circuit is simple enough to use direct point-to-point wiring on conventional perforated board, an actual-size foil pattern is shown in Fig. 5 along with the component installation. Note that TDR1, F1, S1 and A1 are not mounted on the small board. Though a singleturn potentiometer can be used for R7, a 10-turn type is recommended. If your alarm (A1) is a 6-volt version, use R11. If Al is a 12-volt type, R11 can be eliminated. Resistor R8 determines the "on" time for the alarm. Making this resistor smaller in value increases the Al "on" time. Conversely, for a shorter "beep," increase the value of R8 to 3.3 k Ω .

The circuit board can be mounted in almost any type of small (usually plastic) container. Power on-off switch S1 and *LED1* are mounted to the front panel. The two leads to *TDR1* and the power-ground leads exit via small holes at the rear.

Initial Test. Connect a source of 12 to 15 volts dc to the pc board, and turn power switch S1 on. Adjust trimmer potentiometer R7 until the alarm sounds and *LED1* glows. Carefully back down on R7 to the point where the LED just turns on.

Place the palm of your hand near the open end of the reflector for a brief period of time and note that the LED goes dark. Remove your hand, and note that after a few seconds, the LED glows and the alarm sounds off.

To create a "home-made" 37°F day, place the detector-reflector assembly in a common brown-paper bag and lay it on a shelf in the middle of your refrigerator (not the freezer!). Leave the sensor in this position for about 15 minutes.



Since the temperature of the sensor is now approximately 37° F (the usual temperature that a refrigerator is set to), adjust R7 until the LED just turns on. The system is now set up to sound off when the sensor "sees" a temperature below 37° F.

Installation. The sensor must be mounted under the vehicle, the open end pointed down at the road, and protected from direct sunlight. Any means can be used to affix the wood sensor support to the vehicle frame. Make sure that the reflector does not extend too far below the vehicle, or it will be knocked loose at the first large bump.

After the sensor is mounted, carefully pass its cable through the engine compartment making sure that the cable does not contact any hot or moving elements. Cable ties can be used to secure the twin-lead conductor to appropriate supports.

The slender sensor cable is passed through the firewall and snaked to the upper part of the dashboard where it is connected to the electronics. The ground can be made to any metal part of the chassis, and the +12-volts should be obtained from any source that is "live" when the ignition key is used.

If the sensor has been calibrated at 37°F, you will have to wait until the ambient temperature drops into the 30's. A nearly perfect day would be one with cloudy skies and a temperature well below freezing in the morning, and an afternoon temperature over 38°F.

Park the car in the shade so that the reflector is positioned over an accurate thermometer placed on the ground. If you are on the cautious side, adjust R7 until the LED barely lights with a ground temperature of 36°F. If desired, you can make the calibration at lower temperatures of about 32 or 33°F. If the weather is too warm, you can always use a pan of ice under the reflector to simulate 32°F.

The only maintenance required is keeping the reflector clean. You should wipe the reflector transparent cover at regular intervals. Contingent on the amount of road tar, sand, pebbles, etc., on the roads you use, you might have to replace the reflector cover when it becomes damaged.

Note that the IRIA does *not* detect road ice per se. Like conventional alarms, it responds to conditions under which icing may occur. The special characteristic of this system is that it assesses such conditions more accurately and offers a greater margin of safety when air and road temperatures are different, as they often are at dawn or early evening.

Internal view of the author's prototype shows circuit board in container with LED and switch on front and power leads exiting through back. Terminal strip on side is for leads to the thermistor. A S MANY recordists know in theory but forget as a matter of practice, optimum performance from a tape and recorder depends as much or more on a happy marriage between the two than on what each is capable of individually. To purchase a tape formulation for its high-frequency headroom or high output level is folly unless you are reasonably certain that your deck can extract the performance you are paying for. Similarly, the most sophisticated of recorders will founder on a diet of tape for which it was not intended.

Another obstacle that stands in the way of getting the best from a tape/ recorder combination is the variability of batches of tape. Two cassettes of a given type produced several months apart will probably match within a dB or two, but $\pm 2 \text{ dB}$ still does not represent optimum performance-although it is often an acceptable compromise. To put the matter simply, if you demand the best that your tape and hardware can deliver, you will have to play matchmaker and execute far more critical adjustments of recording parameters than can be made via the customary frontpanel switches. And, the variance between different tape types using the same switch settings is greater still.

User-accessible controls that allow fine tuning of bias are an increasingly frequent front-panel feature of today's high-quality cassette and open-reel recorders. Some are even semiautomatic, using microprocessors to make the adjustments for you at the touch of a button. Others work in conjunction with built-in tone generators and special metering. Still others require the use of external test instruments, and some let you adjust Dolby circuitry at the same time you adjust bias. A few also allow adjustment of record equalization.

It is sometimes overlooked that there may be legitimate differences of opinion about just what "optimum bias" for a given tape *means*. Is it "the bias level that maximizes high-frequency sensitivity"? Or that yields maximum low-frequency output? Or minimum distortion? Or is it the bias level that produces flattest frequency response when used with a specific amount of record equalization? All of these are, in fact, "optimum bias" points, so before you start

OPTIMUM BIAS FOR YOUR TAPE RECORDER

BIAS AND EQ SETTINGS ARE COMPROMISES ON MOST TAPE RECORDERS. WITH A LITTLE WORK, YOU CAN GET THE "BEST" COMPROMISE

BY CRAIG STARK

"tweaking" bias level in your deck, it might be well to understand how these factors interrelate.

What is Blas? Let's define bias and what it does, ignoring the more difficult question of precisely how it works. As applied to analog tape recording, "bias" is a current of ultrasonic frequency (typically 75 to 150 kHz in home recorders) that is fed to the record head along with the audio signal to be recorded. The amplitude of the bias current is about 10 times that of the audio signal current. Using ac bias dramatically reduces distortion and increases the level of undistorted signal that can be recorded.

Unfortunately, however, the bias level that produces these beneficial effects varies with the frequency of the audio signal and with the tape speed involved: that is, it is related to the *wavelength* of the recorded signal. (At a tape speed of 15 inches per second, the length of each wave of a 15-kHz tone is 0.001 of an inch; at 17% ips the wavelength of the same frequency is only 1/8 as great, i.e. 125 microinches). When bias level is excessive, short-wavelength (high-frequency) response declines rather precipitously, and low-frequency distortion actually begins to rise again.

To develop a picture of where and how compromises are going to have to be made, the type of curves most tape engineers would use are presented in Fig. 1. They show several parameters of tape performance plotted as functions of bias. The 0-dB reference for bias is the factory setting of the Nakamichi 582 for this specific tape (TDK MA, metal alloy). The 0-dB level on the vertical scale corresponds to the "Dolby level" of 200 nanoWebers/meter. The curves shown in Fig. 1 are labelled as follows:

(A) Maximum Operating Level (MOL). The maximum output the tape can deliver for a low-frequency tone (315 Hz) at a third-harmonic distortion level of 3%.

(B) Saturation Level at 15 kHz. The high-frequency complement of (A), but since the third harmonic, 45 kHz, lies beyond the passband of the deck, saturation is used as the reference level. Saturation is the level at which the tape output begins to decrease as the driving signal gets stronger.

optimum bias

(C,D,E) Tape Sensitivity at 315, 6,300, and 15,000 Hz. Measured at a low level (-20 dB re nominal VU) to ensure that high-frequency overload does not occur.

(F) Low-frequency Third-harmonic Distortion. Measured with a 315-Hz tone, with the tape recorded to a constant level of 200 nWb/m. The plot is customarily shown on a dB scale, where 10% = -20 dB, 1% = -40 dB, etc. As a convenience to those accustomed to thinking of distortion in percentages, these figures have been included at appropriate points.

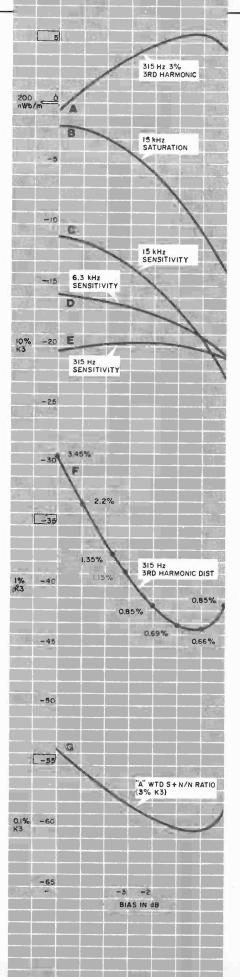
(G) Signal-to-noise Ratio. S+N/N(A-weighted) for a 315-Hz tone recorded to a level where 3% third-harmonic distortion occurs. Actually the noise level does not itself change much, the variation has to do with the level of signal the tape can handle.

Now that we've assembled all of this data, what conclusions can we draw from it about "optimum" bias for this particular tape? Nakamichi, as I indicated, uses the "0 dB" bias level, that corresponds to the peak low-frequency MOL point, lowest distortion at 0 VU, and maximum signal-to-noise. Many authorities would determine optimum bias on an open-reel deck basically the same way. What makes that possible in the cassette is the fact that metal-alloy tape has more high-frequency storage capacity than conventional tape.

But the three sensitivity curves reveal a couple of anomalies, One is trivial and can be dismissed at the outset: At a 0-dB bias level, 6.3 and 15 kHz are about 1 dB high relative to 315 Hz. That will show up on an ordinary frequencyresponse plot, but it's hardly serious, and it's probably caused by a batch-to-batch variation between this particular cassette and the one used to set up the deck. (Also, by being just a tiny bit "hot" at 15 kHz, you make sure that you'll make it easily to the upper frequency limit-20 kHz-without too much strain.) To correct it (I wouldn't), you'd just back down the record equalization by a dB.

The second peculiarity concerns the 315-Hz sensitivity curve. If you pick maximum low-frequency sensitivity as the criterion for optimal bias, you'll end up using a lot less bias (-2.5 dB) than Nakamichi recommends for this tape on this deck. Now 0-VU distortion will rise a bit (to about 1.1%, or -40.6 dB) which, although not terribly serious in itself, puts you on the steeply descending portion of the distortion curve. This

Fig. 1. Parameters (see text) of tape performance as functions of bias.



means that anything that makes the bias level fluctuate could affect distortion fairly markedly. Besides, you'll lose a couple of dB in low-frequency MOL (and, consequently, in signal-to-noise ratio). On the other hand, at this lower bias level, high-frequency saturation and sensitivity are improved by approximately 5 dB.

The Role of Record Equalization. Record equalization is the selective boosting of frequencies (principally in the treble range) before they are fed to the tape to compensate-in advance-for known losses that will occur in the record process. The specific record equalization curves used in the Nakamichi 582 for metal, high-bias, and ferric tapes are shown in Fig. 2. Looking at the metal curve we see that at 15 kHz the boost is approximately 13 dB. In conjunction with the 0-dB bias level, that degree of boost gives approximately flat frequency response with low-level signals, and a 15-kHz saturation level of -11 dB re 200 nWb/m (Fig. 1). If we selected a lower bias (-2.5 dB) the amount of this boost would have to be lowered by 5 dB. This shows why it is important to have adjustable record equalization as well as adjustable bias to maintain flat frequency response. At the same time, however, the high-frequency capacity of this tape would go up by 5 dB and the input signal would be subjected to 5 dB less equalization, further reducing the possibility of driving the tape into saturation. This is not to argue that the -2.5-dB bias level is a better choice for this tape than the level Nakamichi has chosen; it is only to show that there is a certain amount of room where reasonable men may differ.

When it comes to tapes that do not have the tremendous high-frequency potential of metal alloy-tapes, for example, where the 15-kHz sensitivity curve crosses over on the underbias side of the 315-Hz sensitivity peak-the choice is going to be much more painful. Then it will not be possible even to consider setting the bias for minimum distortion without raising the equalization requirements beyond all reason. Distortion, maximum low- and high-frequency output, and equalization all interact; and if you want to "optimize" bias for a given tape and deck, you have to know just how they interact.

Fortunately, finding out may be easier than you think. You have to go inside your recorder, but all the curves shown in Fig. 1 required only the attachment of a single test lead and a ground lead. The curves of Fig. 2 used the same test point and required only lifting one end of a jumper wire. So, if you can read a man-

POPULAR ELECTRONICS

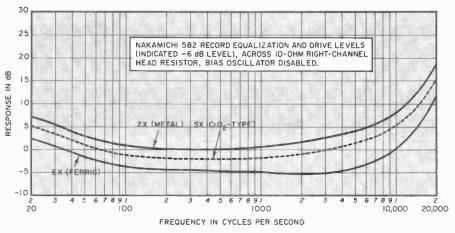


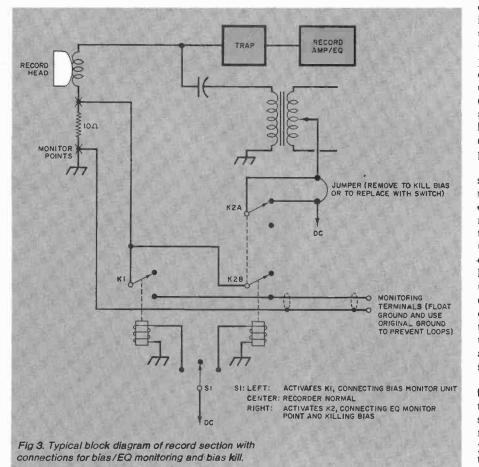
Fig. 2. Record equalization curves for Nakamichi 582 with three different tapes.

ufacturer's schematic—and *do* get one!—and have ordinary audio test equipment (sensitive ac voltmeter, audio generator, harmonic distortion meter, and a scope, the latter being handy, but not essential) you, too, can turn your deck into a tape-measuring system.

Inside the Deck. The reason it's likely to be so easy is simply that deck manufacturers must be able to set up their

machines on a production-line basis, and so generally design into them just the facilities you'll need. It is assumed that you have a three-head deck. While it is *possible* to measure all the tape data I've presented in Fig. 1 with a 2-head deck, it would take a great deal of patience and time.

The time-honored method of specifying bias is as a current, so you can measure it by reading the voltage drop



across a 10-ohm resistor inserted in the ground lead of the record head, as shown in Fig.3. Given the physical construction of most cassette decks, inserting such a resistor might prove difficult; fortunately, however, since the deck manufacturer has to measure bias himself, you'll almost always find a neat little pair of 10-ohm resistors-often with test-point terminals to clip a lead ontobuilt-in for you. For greatest accuracy in measuring bias level you'll want to turn down any audio signal (your audio generator simply goes into the line-level input of the deck, as you'd expect), though the level of normal audio signals is so low (about 1/10th) in comparison with bias that it will barely show up in a meter reading.

To measure record equalization you can use the same resistor (and a sensitive voltmeter or chart recorder), with the deck set to "source" and "record." But you need a way to turn off the bias oscillator, since its output would swamp out the readings. In the old tube days this was easy: pull out the oscillator tube! With modern transistorized recorders it could be more difficult; but, again, since the deck manufacturer has to be able to set up the record equalization, he generally makes it easy. The dc operating voltage for the bias oscillator is normally fed to the transistors through the center-tap of the oscillator transformer. (If it isn't on your deck, you'll have to find the feed point). This center-tap is generally connected to the dc supply via a jumper-wire on the underside of the pc board. Two seconds and a soldering iron are all you need to lift (and subsequently restore) this connection, just as the technician on the production line does.

If you wish, you can route the necessary monitoring and bias-killing facilities to front-panel jacks or-as I've done-via a short cable to a minibox. I recommend low-cap shielded cable for the connection across the resistors and using the original ground spot (the other end of the resistor) to prevent ground loops. When I made up my system, I used a pair of dpdt relays inside to ensure that unnecessary lengths of leads could be disconnected. I've since found that the measuring circuit doesn't seem to affect performance on this machine in any way. Details of my own setup are shown as part of Fig.3.

In Conclusion. Is it all worth it? I think so, but then tape and tape measurements are both a passion and a business with me. In any case, I've shown you how and what to look for if you want to explore the multiple meanings of optimum bias for your recorder.

EQUIPMENT AND TRAINING NO OTHER SCHOOL CAN MATCH. NTS HOME TRAINING INVITES YOU TO EXPLORE MICROCOMPUTERS, DIGITAL SYSTEMS AND MORE, WITH STATE-OF-THE-ART EQUIPMENT YOU ASSEMBLE AND KEEP.

Without question, microcomputers are the state of the art in electronics. And NTS is the only home study school that enables you to train for this booming field by working with your own production-model microcomputer.

We'll explain the principles of troubleshooting and testing your microcomputer and, best of all, we'll show you how to program it to do what you want.

You'll use a digital multimeter, a digital logic probe and other sophisticated testing gear to learn how to localize problems and solve them. Send for the full color catalog in the electronics area of your choice – discover *all* the advantages of home study with NTS!

NTS also offers courses in Auto Mechanics, Air Conditioning and Home Appliances. Check card for more information.

1.

We

believe that training on productionmodel equipment,

rather than home-made learning devices, makes home study more exciting and relevant. That's why you'll find such gear in most of NTS's electronics programs.

For instance, to learn Color TV Servicing you'll build and keep the 25-inch (diagonal) NTS/HEATH digital color TV.

In Communications Electronics you'll be able to assemble and keep your own NTS/HEATH 2-meter FM transceiver, plus test equipment.

But no matter which program you choose, NTS's Project Method of instruction helps you quickly to acquire practical know-how.

Simulated TV Reception

3.

12 : 01 : 36

4.

HEATHRIT



Resident and H 4000 SO. FIGUEROA ST., LOS ANGELES, CA. 90037 N

NATIONAL TECHNICAL SCHOOLS 4000 South Figueroa Street. Los Angeles, California 90037
Please rush FREE color catalog on course checked below
MicroComputers/MicroProcessors Auto Mechanics

Commur	Ications Electronics lectronics Intechnology	 Air Conditioning Home Appliances Color TV Servicing 	
Na m e		Age	
Address			
Apt.	City		
State		Zip	

Check if interested in G.I. information.

Check if interested ONLY in classroom training in Los Angeles.

1. The NTS/Rockwell AIM 65

Microcomputer A single board unit with on-board 20 column alphanumeric printer and 20 character display. A 6502-based unit 4K RAM, expandable. 2. The NTS/KIM-1 Microcomputer A single board unit with 6 digit LED display and on-board 24 key hexadecimal calculator-type keyboard. A 6502 based microcomputer with 1K RAM, expandable.

3. The NTS/HEATH H-89 Microcomputer features floppy disk storage, "smart" video terminal, two Z80 micro-processors, 16K RAM memory, expandable to 48K. 4. The NTS/HEATH GR-2001 Digital Color TV (25" diagonal) features specialized AGC-SYNC muting, filtered color and new solid-state high voltage tripler rectifier.

Heathkit H83

Ī

ī

TRS-80 CLOCK PROGRAM

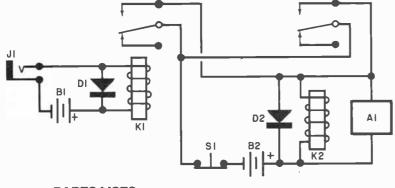
USE YOUR TRS-80 AS A AS A TIMER OR ALARM (LOCK

You can program your computer to time an event lasting up to 24 hours or to sound an alarm at any desired time

A TRS-80 microcomputer can be used as a timer or stopwatch (with alarm) for timing anything from eggs to long-distance telephone calls. It can also be set to wake you up at some predetermined time. To accomplish this, all you need do is add a simple hardware attachment to the cassette port and feed into the computer a relatively simple program.

BY HOWARD BERENBON

100 CLS 110 PRINT CHR\$(23) *12/24 HR DIGITAL ALARM CLOCK: * 120 PRINT 130 PRINT "STOPWATCH-PHONE CALL TIMER" 140 PRINT "COFYRIGHT (C) 1979 BY HOWARD BERENBON" 150 PRINT 160 FRINT "SELECT PROGRAM 1 OR 2" 170 FRINT 180 PRINT 'ENTER '1' FOR CLOCK, '2' FOR STOPWATCH" 200 INPUT A 210 IF A=1 THEN 470 220 IF A=2 THEN 1000 230 GOTO 160 240 CLS 250 PRINT CHR\$(23) 470 FRINT "12/24 HR CLOCK" 480 INPUT 'ENTER '1' FOR 12, '2' FOR 24";A 490 IF A=1 THEN 1300 495 IF A=2 THEN 1340 500 GOTO 470 510 PRINT 520 INPUT "SET ALARM? '1'-YES, '2'-NO";W 530 IF W=1 THEN 560 540 IF W=2 THEN 570 550 GOTO 490 560 INFUT "ENTER ALARM TIME-(HR,MN)";H,M 565 GOTO 580 570 H=0:M=0 580 INPUT 'ENTER TIME TO START-(HR,MN,SC)';Z,Y,X 590 CLS 600 FRINT CHR\$(23) 610 PRINT TAB(05); T; * HR ALARM CLOCK* 620 PRINT: FRINT TAB(10); "ALARM SET: ";H;" : ";M 630 FRINT: FRINT @ 448, "HRS ";Z;" : MIN ";Y;" : SEC ";X, 640 GOSUB 800 650 X=X+1 660 IF X=60 THEN 700 670 GOTO 630 700 X=0 710 Y=Y+1 720 IF Y=60 THEN 850 730 IF (Y=M) * (Z=H) * (W=1) THEN 915 740 GOTO 630 800 FOR A=1 TO 330 810 NEXT A 820 RETURN 850 Y=0 860 Z=Z+1 870 IF Z=T+1 THEN 900 880 IF Z=1000 THEN 1060 890 GOTO 630 900 Z=1 910 GOTO 630 915 X=0:GOSUB 1400 920 PRINT: PRINT "ALARM ACTIVATED" 925 X=4 930 PRINT #-1,A 940 GOTO 590 1000 CLS 1010 PRINT CHR\$(23) 1020 FRINT "STOPWATCH-PHONE TIMER" 1030 INPUT "ENTER A '1' TO START";A 1040 CLS 1045 PRINT CHR\$(23) 1050 PRINT: PRINT "PRESS 'BREAK' TO STOP TIMER" 1060 W=0:T=1000 1070 X=0:Y=0:Z=0 1080 GOTO 630 1300 T=12 1310 GOTO 510 1340 T=24 1350 GOTO 510 1400 PRINT @ 448, "HRS ";Z;" : MIN ";Y;" : SEC ";X, 1410 RETURN



PARTS LISTS

- A1-6-volt alarm (Sonalert or similar)
- B1—9-volt battery and holder
- B2-6-volt lantern battery and holder
- D1,D2-1N914 or similar silicon diode
- J1-Subminiature phone jack
- K1,K2-6-volt dc relay, 500-ohm coil (Ra-
- dio Shack No. 275-004 or similar)
- S1---Normally closed spst pushbutton switch
- Misc.—Perforated board, suitable enclosure, interconnecting cable, machine hardware, hook-up wire, solder, etc.
- Note: The program is available on cassette for \$4.95 postpaid from Software Exchange, 2681 Peterboro, W. Bloomfield, MI 48033.


The simple, two-relay circuit shown here can be wired through J1 to the computer's cassette interface. The alarm can be deactivated by pressing pushbutton switch S1. The 12/24-hour alarm-clock program written in Level II Basic is given in the table and the circuit in the diagram.

The Program. The program begins by asking whether you want the clock (1) or stopwatch (2). If you use the clock program, you can request either 12- or 24-hour operation. If desired, the alarm setting can be requested and you can enter hours and minutes. Finally, the program requests starting time in hours, minutes, and seconds. The program responds by displaying setting of the alarm and time.

When displayed time corresponds to alarm setting, the alarm circuit is activated. The alarm can be deactivated by pressing normally closed pushbutton switch SI. To use the timer mode, enter a 1 (and carriage return to start timing) when the program begins. When the event being timed is complete, press the BREAK key on the TRS-80 to stop the timer.

The Hardware. The simple two-relay circuit can be built on a perforated board and wired to the TRS-80's cassette interface. Alarm *A1* can be a buzzer or Sonalert.

The printer you always wanted but could never afford,



Epson.

now you can afford.

The most revolutionary thing about the Epson MX-80 isn't the bidirectional printing or the logical seeking func-

tion. It isn't even the disposable print head — although that's pretty revolutionary. The most revolutionary thing about the MX-80 is the price. How, you may ask, could a printer that does as much as the MX-80 cost less than \$650?

Frankly, it wasn't easy. But the MX-80 could only have come from the world's largest manufacturer of print mechanisms. Epson.

The world's first <u>disposable</u> print head: when it wears out, just snap it out and throw it away. A new one costs <u>less</u> than \$30, and you can install it yourself with one hand. We spent three long years designing the MX-80 from the ground up to have all the functions people wanted, to

> be reliable like all Epson Printers, and to be produced on a scale that would allow us to charge less for each one. The MX-80 is our proof that it can be done.

Among its features, the MX-80 prints 96 ASCII, 64 graphic and eight international characters in a tack-sharp 9x9 matrix. It prints bidirectionally at 80 CPS with a logical seeking function to maximize throughput. And it has the world's first *disposable* print head.


If you've ever wanted a printer that could do it all at a price you could afford, you've got to see the Epson MX-80.

Because seeing is believing.

EPSON AMERICA, INC. 23844 Hawthorne Boulevard, Torrance, California 90505 • Telephone (213) 378-2220

CIRCLE NO. 23 ON FREE INFORMATION CARD

73



HE action of some modern comput-Ler keyboards is extremely "light." As a result, even an attentive user may press a key but not cause generation of the desired character. Presented here is a simple circuit that produces a brief audible tone every time a key contact is actuated and a character is generated. It gives the user audible reassurance that the selected key has been properly pressed, and thus improves his efficiency. The circuit can be assembled on a compact circuit board and tucked into a small, free space inside the keyboard enclosure. Its modest power requirement can be easily satisfied by the host keyboard's power supply.

About the Circuit. The tone generator is shown schematically in the Figure. It employs the two timer circuits contained in the readily available NE556 dual timer chip. One section is used as a monostable multivibrator, the other as an astable multivibrator.

The monostable generates a 100-mil-

lisecond pulse upon the receipt of a "keystrobe" pulse from the keyboard. Such a pulse is generated every time a key contact is actuated and the corresponding character is generated. Duration of the monostable multivibrator's output pulse, which appears at pin 5, is determined by the values of RI and CI. When pin 5 switches from ground potential to +V, the astable multivibrator begins to oscillate and produces an audio-frequency pulse train at pin 9. The frequency of the pulse train is determined by the values of R3, R4, and C4, and the duty cycle by the relative values of R3 and R4. For the values specified, the frequency of the pulse train is about 1 kHz with 67% duty cycle.

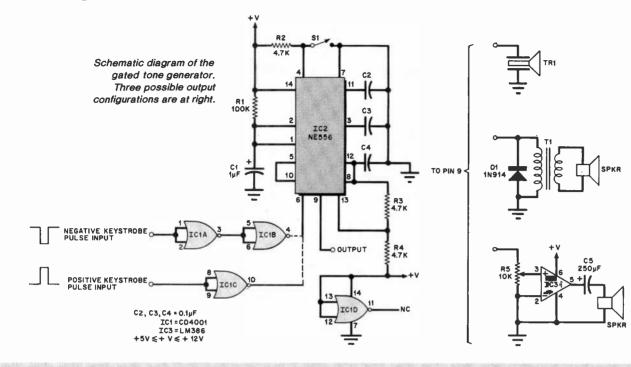
Note that three CMOS NOR gates are employed in the circuit. Actually, either *IC1A* and *IC1B* or *IC1C* will be used. If the keyboard with which the circuit will be used generates a positive keystrobe pulse, *IC1C* must be employed to invert it into the negative pulse that the monostable multivibrator requires for triggering. In that case, pins 8 and 9 of *IC1C* should be connected to the keyboard's keystrobe pulse line and pin 10 of *IC1C* to pin 6 of *IC2*. Pins 1 and 2 of *IC1A* should be connected to either +V or ground and pin 4 of *IC1B* should be left unconnected.

If the keyboard generates a negative keystrobe pulse, no inversion is necessary. In this case, however, ICIA and ICIB should be used as a noninverting buffer between the keystrobe pulse line and the trigger input of the monostable multivibrator. Pins 1 and 2 of ICIA should be connected to the keystrobe pulse line, pin 4 of ICIB to pin 6 of IC2, pins 8 and 9 of ICIC to either +V or ground, and pin 10 of ICIC should be left unconnected.

Three possible output configurations are shown in the Figure. At the top is a high-impedance crystal transducer. This transducer (TRI) can be driven directly by the circuit and can be either a conventional crystal earphone or one of the recently developed piezoelectric "wafer"

AmericanRadioHistory.Com

audible signal.



ţ

C1—1-µF, 25-volt electrolytic C2, C3, C4—0.1-µF disc ceramic capacitor C5—250-µF, 25-volt electrolytic D1*—1N914 signal diode IC1—CD4001 quad NOR gate IC2—NE556 dual timer IC3*—LM386 audio amplifier

PARTS LIST

The following, unless otherwise specified, are 1/4-watt, 10% tolerance fixed carboncomposition resistors.

R1-100 kΩ

R2, R3, R4-4.7 kΩ

R5—10-kΩ logarithmic-taper trimmer potentiometer S1—Spst switch SPKR*—8-Ω dynamic speaker T1*—10-kΩ to 8-Ω audio transformer TR1*—High-impedance crystal transducer Misc.—Printed circuit or perforated board, IC sockets or Molex Soldercons, suitable power source and enclosure, hookup wire, solder, hardware, etc.

*- Optional; see text.

transducers. If an earphone with a screw-in earplug is employed, best results will be obtained with the earplug removed. The author reports that a suitable crystal earphone can generate sound levels audible at distances of up to ten feet.

The middle alternative is to have the circuit drive a low-impedance dynamic loudspeaker. Here, a small audio output transformer (T1) couples the output of the astable multivibrator to the speaker. Diode D1 protects the astable multivibrator's output transistor from inductive spikes that can appear across the transformer primary.

The output configuration appearing at the lower right can provide a considerable sound pressure level. The output signal at pin 9 of *IC2* is applied to potentiometer *R5*, which functions as a level control. Audio amplifier chip *IC3* boosts the signal present at its noninverting input and drives a low-impedance dynamic loudspeaker via coupling capacitor *C5*. As shown, *IC3* has a voltage gain of 20. This is adequate for most applications but can be increased to 200 by connecting a $10-\mu$ F electrolytic capacitor between pins 1 and 8 of IC3. The IC can be powered from the same source as the rest of the circuit because its current demand is modest.

Toggle switch SI controls the action of the monostable timer section of IC2. When the switch is open, the positive supply voltage is applied to the monostable multivibrator's RESET input (pin 4). This allows the timer to function normally. However, when the switch is closed, the monostable's RESET input is grounded and that timer's output (pin 5) is frozen at ground potential. When this happens, the astable multivibrator is disabled and no tone can be produced. Therefore, if the user does not want a tone to be generated each time a key contact is actuated, SI should be closed.

Construction. Because the project is relatively simple, it can be assembled on a small perforated or printed-circuit board. The use of IC sockets or Molex Soldercons is recommended. Be sure to observe the polarities of power supply leads, semiconductors, and electrolytic capacitors. Employ the minimum amount of heat and solder consistent with the formation of good solder joints. The project can be connected to the keyboard by suitable lengths of insulated, stranded hookup wire. If space permits, the project can be mounted inside the keyboard enclosure. Alternatively, it can be installed in a small enclosure of its own.

In Conclusion. Auditory confirmation of a proper key-contact actuation can speed and simplify the use of an ASCII or similar keyboard. The circuit that has been presented here will provide such confirmation and make the time spent at a keyboard more productive and enjoyable. If desired, the values of the resistors and capacitors associated with the two timer sections of IC2 can be changed to suit the taste of an individual user. Increasing the time constant of RICI will result in a longer "beep." Decreasing it will shorten the time that the astable multivibrator oscillates. The frequency and duty cycle of the audio output can be modified by appropriate changes in the values of R3, R4, and C4. Consult a 556 data sheet for the appro- \diamond priate design equations.

American Radio History Com

BY FRANK WITNER AND DIANE JASINSKI

Save time and avoid possible circuit damage with little-known techniques of component testing.

ACCURATE VAYS TO MEASURE IN-CIRCUIT RESISTANCES

IN-CIRCUIT measurement of a re-sistance offers several advantages compared to the alternative method of unsoldering one lead of the component to be measured. For example, it saves time and does not pose the risk of damage to printed-circuit boards and the components mounted on them. Presented in this article are techniques that provide accurate in-circuit resistance measurements. These are not to be confused with the use of so-called "lowpower" ohmmeters that measure in-circuit resistance if the only shunting components are semiconductors. Rather, these techniques give accurate in-circuit resistance measurements even if the component to be measured is shunted by other resistors!

Measurement Basics. If an ohmmeter is used to measure the resistance of a component wired in a circuit, an inaccurate result will be obtained if there is any resistance in parallel with the resistance to be measured. Obviously, the parallel resistance causes a decrease in the overall resistance. The amount of error depends upon the ratio of the shunting circuit resistance to the value of the resistance to be measured. It is shown graphically in Fig. 1.

Seldom is a resistor in a given circuit placed directly in parallel with another resistor. Rather, any resistors connected to either side of it usually run to other circuit nodes. The delta-network model of a typical circuit shown in Fig. 2 reflects this. The resistor whose value is to be determined is designated RI, and the shunting circuit paths are embodied in R2 and R3.

The node at the junction of R2 and R3 makes it possible to electrically isolate the resistor to be measured without physically disconnecting one end of it. This is accomplished by placing each end of part of the shunt path at the same voltage. Because there is no voltage drop across part of the shunt path, the entire shunt path behaves like an open circuit and will not affect an in-circuit resistance measurement of the component under test. This technique can be used even in a complex circuit because any number of shunt paths can be reduced to an equivalent of a single path by connecting together their junction points (homologous to the node R2R3).

There are several circuits, most of them designed around the operational amplifier, that can perform the required isolating function. Two of the qualities of the ideal operational amplifier make it well suited for this application. Firstly, no current flows into either the in-

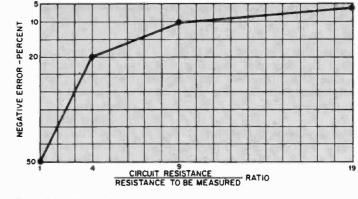


Fig. 1 Graphical analysis of the error in a resistance measurement caused by uncompensated shunting circuit resistances.

verting or noninverting input terminals. Secondly, in a noninverting amplifier with 100% feedback, there is no voltage difference between the inverting and noninverting inputs. These statements are true of ideal, not practical, operational amplifiers. However, contemporary practical op amps can, within certain limits, offer levels of performance closely approaching those of ideal amplifiers. The differences are then slight enough that they can be ignored.

The Voltage Follower shown in Fig. 3 can electrically isolate the resistance to be measured from the shunting circuit resistances in the following manner. This stage has unity voltage gain and sets up at its output terminal the same voltage that appears at its noninverting input. When the ohmmeter is connected to the delta network as shown, a positive voltage appears at the HIGH TERMINAL and the follower's noninverting input. The follower then sources current into R2 so that the node R2R3 is at the same voltage as the HIGH TERMINAL. Therefore, no voltage drop appears across R3, and effectively no resistance is in parallel with R1, the component whose resistance is to be measured. This isolation causes the ohmmeter to provide an accurate resistance reading.

Two factors determine how much current the follower must source through R2—the measuring potential impressed across the network by the ohmmeter and the value of the shunt resistance driven by the follower (in this case, R2). If the voltage impressed across the network by the ohmmeter is too high, the necessary current level might exceed the maximum amount of current the follower can safely provide or the heat generated by the driven shunt resistance might exceed the component's dissipation capability.

Reversing the follower leads might prove helpful if either of the problems just mentioned is expected to be encountered. This will cause the follower to source current into the other shunt element (R3), which might have a higher resistance. The best solution, however, is to use an ohmmeter that employs a low measuring potential. A moment's reflection on the familiar equation $P = E^2/R$

RESISTANCE TO BE MEASURED SHUNT RESISTANCES

Fig. 2. Generalized model of a circuit containing a resistance to be measured and shunting components.

in-circuit resistances.

reveals that the power dissipated by a resistance decreases according to the square of the reduction in voltage but only linearly to an increase in the resistance value.

The Inverting Amplifier shown in Fig. 4 is another op-amp circuit that can be used for in-circuit resistance meas-

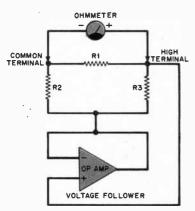


Fig. 3. Here, the voltage follower prevents shunting components from influencing theohmmeter reading.

urement. One well-known property of the inverting amplifier is that its voltage gain equals the ratio of the feedback resistance to the input resistance. In the in-circuit measurement application shown in Fig. 4, the component whose resistance is to be determined (RI)functions as the feedback resistance. Resistor R4 behaves as the stage's input resistance. If the input resistance is a stable, known value, the op amp's output voltage is proportional to the feedback resistance.

The inverting op amp can be used to measure an in-circuit resistance if the junction of the two shunt components (the node R2R3) is connected to ground. A constant-current source drives the input resistance, and the op amp sources current into R3 so that the same voltage appears across it as appears across R1, the resistance to be measured. Because of the feedback provided by R1, the HIGH TERMINAL is forced to virtually ground potential. Therefore, no voltage difference appears across shunt component R2, and the desired isolation of R1is achieved.

If the amplitude of the driving constant-current source is accurately known, the voltmeter reading can be converted to a resistance measurement by simple arithmetic. Alternatively, if an analog meter is used along with a constant-current source of known output, the meter's scale can be redrawn so that it reads directly in ohms. For resistance measurements over a wide range, it will probably be necessary to employ several meter scales and either a number of current sources with different output ratings or a single current source whose output can be varied in fixed, accurate increments.

Miller-effect analysis of this circuit reveals that resistances are reflected between the HIGH TERMINAL and ground and between the LOW TERMINAL and ground. These reflected resistances parallel shunt components R2 and R3 such that R2 is in parallel with a resistance equivalent to R1/(1-(1/A)) and R3 is in parallel with a resistance equivalent to R1/(1-A), where A is the voltage gain of the stage. The effective resistances of the shunt paths thus depend upon both the value of the component to be measured and the values of the shunt components-not upon the values of the shunt components alone. Because of the Miller effect, in a practical circuit, the operational amplifier can work with a lower value of shunt resistance between the LOW TERMINAL and ground than between the HIGH TERMINAL and ground.

Another inverting op-amp circuit that can be used for in-circuit resistance measurement appears in Fig. 5. Here, the resistance to be measured (R1)functions as the stage's input resistance and a constant-voltage source drives the network. The output voltage generated by the op amp is *inversely* proportional to the value of the component to be measured, and is monitored by a voltmeter placed across the feedback resistor. As was the case in the previous circuit, feedback forces the HIGH TERMI-NAL to virtually ground potential. No voltage drop exists across R2, so the desired isolation of R1 is achieved. Shunt component R3 has no effect on the resistance measurement because it is connected directly across the constant-voltage source.

There are advantages that this inverting op-amp circuit has over the one previously presented. For example, the possibility exists in the constant-current case that the driven shunt resistance will be called upon to dissipate more heat than it is rated to do. This tends to be less of a problem when the constantvoltage circuit is employed. Also, the constant-voltage measuring circuit provides a faster response time when the resistance to be measured is shunted by one or more capacitors. The reason for this is simple. When a constant-current source is connected to a capacitive circuit, the voltage across the capacitor increases linearly to its maximum value. However, when a constant-voltage source is connected to an uncharged capacitor, the voltage across the capacitor increases exponentially until the capacitor is fully charged. This causes the ca-

AmericanRadioHistor

pacitor to attain its ultimate voltage considerably faster than is the case when a constant-current source charges it, and allows for much shorter settling times during in-circuit resistance tests.

Bridge Measurements. A form of the classic Wagner bridge that can be used for in-circuit resistance measurements appears in Fig. 6. It can be thought of as two resistive bridges sharing common elements R7 and R1, which is the component whose value is to be measured. As was the case in the circuits presented earlier, R2 and R3 are the in-circuit shunting components. Shunt resistor R3 is placed across the null meter when S1 is switched to its WAGNER position. This reduces the sensitivity of the null indicator for the Wagner adjustment but does not affect the balance of either bridge. Successive balancing of the bridge by means of potentiometers R4 and R6 (with S1 switched alternately to each of its positions) results in no voltage drop across R3, the nondriven shunt resistance.

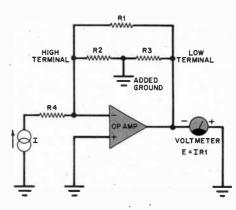


Fig. 4. An inverting op-amp circuit that can be used for in-circuit resistance measurements.

Measurement of the unknown value of RI now depends on the balancing out of shunt resistance R3 such that the following relationship holds true:

 $R_{1/R7} = R_{2/R4} = R_{5/R6}$.

Note that this statement includes the standard balance equation of a four-arm resistive bridge.

An alternative bridge configuration has the side of potentiometer R4 that was formerly connected to the node R6R7B1- shifted to the node R5R6S1. In effect, this is the same as interchanging the battery and the null detector in the bridge of Fig. 6. Measurement of R1now depends on the balancing out of shunt resistance R2 so that:

R1/R5 = R3/R4 = R7/R6.

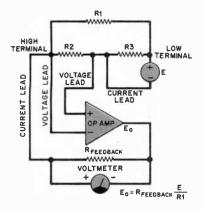


Fig. 5. Another inverting op-amp circuit where unknown resistance forms amplifier's input resistor.

In this latter configuration, a voltage drop will appear across each shunt resistor when the bridge is balanced.

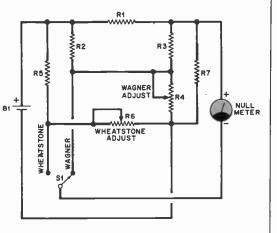
Practical Tips. A number of in-circuit measurement techniques have been presented in this article. However, there are several practical effects that should be considered before these techniques

Fig. 6. A Wagner bridge circuit such as that shown here can be used to measure resistance of an in-circuit component.

commonly employed in precision, computerized procedures that are used to measure resistance.

If the measured resistance is of low value, test-lead resistance can be a source of significant error. The standard remedy for this is to use separate current-carrying and voltage-measuring leads. This avoids measurement of the IR drop in each current-carrying lead and is known as the *Kelvin* technique.

The in-circuit measurement techniques that have been presented can also eliminate the effects of semiconductors upon the resistance reading. However, any semiconductor present in the circuit might be called upon to dissipate power if it is part of the driven shunt path. Two practices are advised if this is the case. In a constant-voltage circuit, employ a measuring voltage that is less than the conduction threshold of the pn junction. In a constant-current circuit, reverse the polarity of the meter probes. These steps will effectively turn the semiconductor junction into an open circuit for the purposes of the resistance measurement and eliminate a source of potential error.



are implemented. These will now be summarized.

Thermoelectric voltages can be set up at the junctions of dissimilar conductors, as well as between points on the same conductor across which a thermal gradient exists. Although they are very small for ordinary working temperatures and materials commonly fabricated into probes and leads, these voltages can cause significant error if they are amplified as part of the measuring process. They can also be troublesome if the test potential of the ohmmeter is kept low to prevent semiconductor junctions from becoming forward-biased and influencing the reading. This type of error can be reduced by certain design techniques or by determining its magnitude and then subtracting it from the overall reading. The latter technique is

In measuring circuits containing an operational amplifier, certain precautions should be observed. It is wise to install 0.01-µF disc ceramic bypass capacitors close to the IC package from the positive and negative power-supply leads to ground. This will enhance circuit stability. Input overvoltage and output short-circuit protection must also be considered. Many contemporary op amps, such as the Motorola MC1456, provide such protection internally. In those measurement situations which call upon the op amp to source more current into the driven shunt resistance than is available from the op amp, a current booster such as the Motorola MC1438R can be employed. Details on the use of the latter chip can be found in the manufacturer's Applications Handbook and its Linear Circuits Manual.

mericanRadioHiste

McIntosh "A Technological

Masterpiece..

McIntosh C 32

"More Than a Preamplifier"

McIntosh has received peerless acclaim from prominent product testing laboratories and outstanding international recognition! You can learn why the "more than a preamplifier" C 32 has been selected for these unique honors.

Send us your name and address and we'll send you the complete product reviews and data on all McIntosh products, copies of the international awards, and a North American FM directory. You will understand why McIntosh product research and development always has the appearance and technological look to the future.

Keep up to date. Send now - - -

McIntosh Laboratory Inc. Box 96 East Side Station Binghamton, NY 13904		
Name		
Address		
Citv	State	Zip

send the coupon to McIntosh. For non-rush service send the **Reader Service Card** to the magazine.

79



By Forrest M. Mims

Do-It-Yourself Logic Chips

IN THIS day of ultra-sophisticated semiconductor technology, largescale and very-large-scale integrated circuits (LSI and VLSI respectively) containing hundreds or even thousands of logic gates have become commonplace. Nevertheless, examine any board containing one or more LSI or VLSI chips and you'll probably find an assortment of small- and medium-scale integrated circuits (SSI and MSI) with relatively few gates or flip-flops package.

Circuit designers have long wanted to combine in a few packages the relatively small number of gates and flip-flops required to support most LSI and VLSI chips. Custom ICs are usually out of the question because of their high price and long development time. And what happens if a design change is necessary?

Semi-custom integrated circuits are a better choice. These chips contain arrays of gates which have not been *metalized*. In other words, the gates are independent of one another since they've not yet been connected together electrically by a metalization pattern on the top surface of the chip. The customer tells the custom IC house how he wants the gates interconnected, and the gate chips are

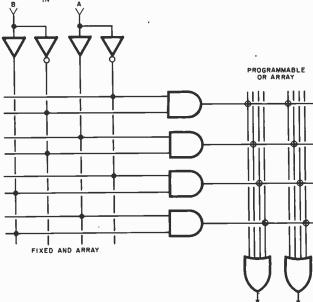


Fig. 1. A PROM of four two-bit words The AND array is fixed; the OR is programmable.

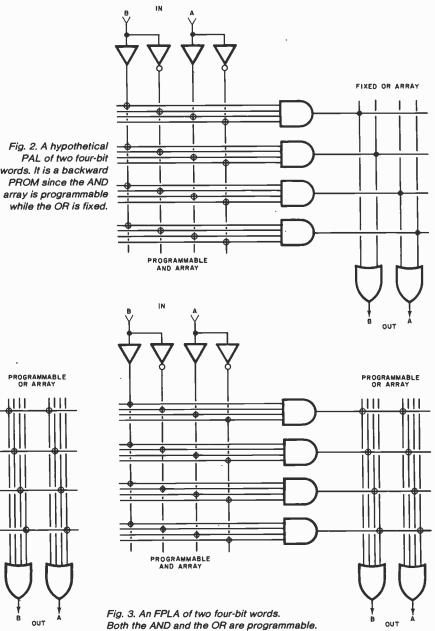
then metalized according to the customer's specifications and installed in DIPs.

This procedure is faster and cheaper than the custom IC route, but it's still relatively expensive since the customer usually must agree to buy a thousand or more chips. And as in the case of the custom IC, what happens if a design change is necessary?

A third alternative is the do-it-yourself logic chip. Included in this category are *field programmable logic array* (FPLA) and *programmable array logic* (PAL, a trademark of Monolithic Memories, Inc.) chips. These chips contain arrays of logic gates interconnected via the same kind of fusible links used to make programmable read-only memories (PROMs). By selectively applying high-current pulses to the programming pins of an FPLA or PAL, fusible links can be opened in various patterns to produce a customized integrated circuit.

The PROM is itself a versatile do-ityourself logic chip since it can be used to implement any truth table for which it has sufficient inputs and outputs.

You can better understand the operation and compare the differences of PROMs, FPLAs and PALs be referring to Figs. 1, 2 and 3. They show the internal circuitry of ultra-simple, hypotheti-



POPULAR ELECTRONICS

solid-state _

cal versions of each of these three kinds of programmable logic arrays.

As is readily apparent from these figures, all three circuits contain an AND array followed by an OR array. The input word applied to the AND array can be considered an address, data word or bit pattern. In any case, the effect is the same since a particular input switches the output of one of the AND gates from low to high. The outputs then reflect whether or not connections are present at the junction of the output line from a selected AND gate and the input lines to the OR gates.

A solid dot at the intersection of two array lines means the connection was unalterably programmed when the chip was made. User programmable fusible links are indicated by small circles at intersection array lines.

In the PROM (Fig. 1), the AND array is permanently programmed or *fixed* while the OR array is programmable. The AND array in Fig. 1 is programmed to address in turn each of the AND gates from top to bottom according to a standard 00, 01, 10, 11 input sequence.

The PAL (Fig. 2) is a backward PROM since the AND array is programmable while the OR array is fixed. In real PALs the OR array is factory programmed to give some of the most commonly used logic functions.

The FPLA (Fig. 3) is the ultimate doit-yourself logic chip since *both* the AND and OR arrays are programmable. While this provides the highest

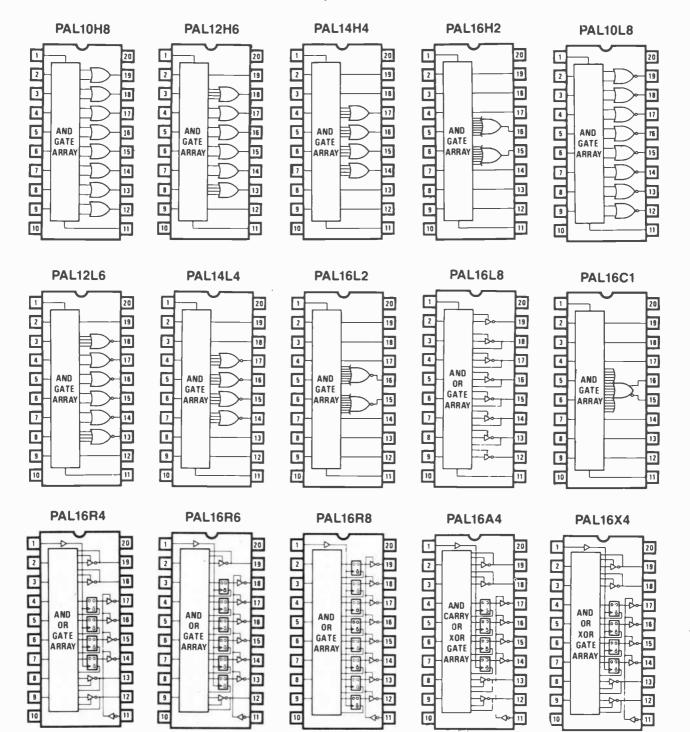



Fig. 4. Pin outlines and internal block diagrams of the PAL family of chips.



NOW—the best in Electronics training can cost <u>you</u> less—

No school, large or small, gives you better electronics training than E.T.I. Nor, at a fairer price. Compare quality, price, service, background. ETI has been training men & women for entry into or advancement in electronics since 1909, utilizing the very latest in educational techniques. Only ETI combines Autotext programmed learning, "listen & learn" cassettes and "hands-on" projects designed for learning at home, quickly, easily. Wide course choice.



SEND TODAY for all new FREE catalog or for faster service, use the toll free telephone number below, day or night. No obligation—no salesmen will call.



solid-state _

degree of flexibility, in practice the FPLA is much more dificult to use and more expensive than either the PROM or the PAL. All three kinds of chips can be programmed using standard PROM programmers, but the programming procedure for the FPLA is at least twice as cumbersome since both the AND and OR arrays must be programmed.



bouncing and made from a *single* Signetics 82S105 FPLA!

You can find the aforementioned articles in any good public or university library. For manufacturer's literature, check the yellow pages and call local electronics distributors or reps. If they can't help you, ask for the phone number of an authorized rep in any nearby

Fig. 5. Alphanumeric liquid-crystal displays from Epson America, Inc.

Some PALs and FPLAs include flipflops to store output states and feed results back to the inputs. This makes possible such functions as counting, shifting and sequencing.

PALs without flip-flops can perform virtually any task now accomplished with SSI and MSI logic chips up to and including a 4-bit arithmetic logic unit! In many applications a single PAL can replace up to ten SSI/MSI packages.

A clever feature of PAL chips is a data security fuse. After the PAL has been programmed, the security fuse is blown to disable the circuit's internal verification logic. This prevents the internal program from being read out by a potential copier, thereby making the chip proprietary.

The PAL concept was pioneered by John Birkner of Monolithic Memories, Inc., and that firm now makes a family of fifteen PAL chips with National Semiconductor as a second source. Figure 4 shows the pin outlines and internal block diagrams for all fifteen chips. As you can see, considerable flexibility is provided by this lineup.

Information about PALs and FPLAs is not too abundant. The best way to learn more about PALs is to contact a Monolithic Memories or National distributor or representative. Try to obtain a copy of the excellent "PAL Programmable Array Logic Handbook" published by Monolithic Memories (1165 E. Arques, Sunnyvale, CA 94086). Signetics (P.O. Box 9052, Sunnyvale,

Signetics (P.O. Box 9052, Sunnyvale, CA 94086) is a major maker of FPLAs. Their "Bipolar and MOS Memory Data Manual" contains FPLA data sheets and related information. Two Signetics engineers, Napoleone Cavlan and Stephen J. Durham, have written an excellent two-part article of the subject for *Electronics* (July 5, 1979, pp. 109-114 and July 19, 1979, pp. 132-139). In an article for *Computer Design* (April 1980, pp. 141-147), Mr. Durham described a complete 60-character keyboard encoder complete with key decity or state. If necessary, call the company direct. The cost of a few long distance calls may be well worth the results you'll harvest.

Do-it-yourself logic chips require careful design procedure and a PROM programmer so they're not necessarily suited for the typical hobbyist or experimenter. But if you want to greatly simplify a favorite logic circuit while learning about one of the latest trends in digital circuit design, get your hands on some manufacturer's literature and warm up your PROM zapper.

Component News. In a packet of recently received specification sheets for new National ICs was one which immediately attracted my attention. The new chip is the LH0082 Optical Communication Receiver. It's housed in a 14-pin metal DIP and includes a fast FETinput amplifier, output comparator with hysteresis (to prevent output oscillations near the reception threshold) and the feedback and coupling resistors and capacitors necessary for a complete receiver. With a suitable photodiode connected to its input, the LH0082 can receive 20-MHz analog signals sent via lightwaves through free space or by way of an optical fiber.

The new chip is housed in a metal DIP to reduce stray noise pickup and to




Fig. 6. Epson's programmable clock-pulse generator contains a quartz crystal oscillator.

provide a hermetic seal. That means it will be more expensive than ICs packaged in plastic. If the price is reasonable, I'll try to describe this chip in more detail in a future article.

News From Japan. Have you heard of Seiko watches? Seikos are made by Suwa Seiko Industrial Group in Nagano, Japan. Shinshu Seiki Co., Ltd., a member of the Suwa Seiko Industrial Group, makes a variety of interesting integrated circuits and liquid crystal displays and sells them in the United States through Epson America, Inc. (23844 Hawthorne Blvd., Torrance, CA 90505).

Figure 5 will give you an idea of the level of sophistication attained by the Shinshu Seiki Co. The dot-matrix alphanumeric liquid-crystal displays shown in the photograph include integral CMOS control and drive circuitry and are microprocessor compatible. The smallest display features a single 16character line. The largest features two 32-character lines.

Shinshu Seiki also makes the 7910 melody IC, a 16-pin DIP that can play two 128-note tunes and sound an alarm and doorbell chimes. The chip is available with any two of ten preprogrammed tunes scored by the manufacturer or tunes specified by the customer.

Still another Shinshu Seiki chip you should know about is the 8640 series of CMOS clock-pulse generators. These novel chips are packaged in 16-pin DIPs (Fig. 6) complete with a self-contained quartz-crystal oscillator!

Custom versions of the 8640 can be supplied with an oscillator frequency ranging from 500 kHz to 1 MHz. Standard frequencies are 600 kHz, 768 kHz and 1 MHz. From these standard oscillator frequencies, 64 separate output frequencies can be obtained by means of six program pins connected to the chip's internal divider string. A nonprogrammable version, the 8640P, has fixed outputs of 50 and 60 Hz only. Cost is \$8.00 each in single quantities.

I've described these new Japanese products to illustrate the level of sophistication attained by a company practically unknown to most electronics engineers, technicians and hobbyists. If you keep up with what's happening in electronics, you already know how far Japanese semiconductor technology has come in recent years. Now the Japanese show the beginnings of a challenge to the dominance by U.S. semiconductor firms of the microprocessor and memory chip market.

While the role of the United States as the world's leader in semiconductor technology is being eroded by technological advances in Japan and Western Europe, there's a positive side to this increased competition. Companies, in the United States are already meeting the foreign challenge with newer and more creative designs of their own, and the 1980s will surely be an exciting decade in the history of electronics.



OCTOBER 1980

	TED NO 150D
	TED NO. 1 FOR CE & RELIABILITY"
THIS N	MONTH'S
SUPER S	PECIALS!
	PIONEER-continued
IN-DASHW/RADIO	GM-12 (6 waits/ch) 28 90 GM-40 (20 waits/ch) 49,90 GM-120(60 waits/ch) 109,90 CD-5 (7-17 band equalizer) 89,90 CD-7 (7-17 band equalizer) 124,90
kP.1500 .09,90 kP.2500 .104,90 kP.3500 .119,90 kP.3500 .127,90 kP.8500 .142,90 kF.3500 .174,90 kF.3000 .209,90	JENSEN CAR SPEAKERS
KE-3000 244.90 KE-5000 244.90 KP-3500-(fureign cars) 129.90 KP-4502 (foreign cars) 144.90	J1001(6x9 separates) 94 50(pt) J1005(5x9 train 50walts) 62 50(pt) J1033(6x9 train 100w) 79 50(pt) J110(1(4x10 train 50w1) 70 50(pt) J1130(1(4x10 train 50w1) 70 50(pt) J1174_(1(5)train 50walts) 62 50(pt)
KPX-9500 (requires amp)	J1130(4410 https: 50 with 7, 30(pt.) J1124 (5% https://5 withs 62 50(pt.) J1124 (5% https://5 withs 62 50(pt.) J1049 (649 caal – 54 withs 40 50(pt.) J1037 (649 caal – 54 withs 41 50(pt.) J1041 (5% caal + 5 withs), 49,50(pt.)
CASSETTE UNDERDASH KP-272 69.90 KP-373 84.90 KP-375 94.90	SANYO CASSETTE
CASSETTE UNDERLASH KP-272 60,00 KP-373 84,90 KP-575 44,90 KP-575 104,40 KP-500 129,90 KP-500 129,90 KP-306 (request amo) 79,90 KP-366 (request amo) 10,400 KP-366 (request amo) 10,400 KP-366 (request amo) 10,400 KP-366 (request amo) 10,400	IN-DASHW/RADIO FI-1490A 139,90 FI-1498 259,90 FI-646 154,90 FI-646 154,90
KPX-600 (requires amp) 124.90 KPX-600 (requires amp) 124.90 KP.7076 (requires amp) 144.90 CAR SPEAKERS	F1-1490-2 164.90 F1-1495 169.90 F1C-2 54.90 F1C-4 64.90 F1C-6 71.90
15-M2 28.90 pr. 15-13 34.90 pr. 15-121 34.90 pr. 15-107 37.90 pr. 15-107 49.90 pr.	RC-8 99.90 CASSETTE UNDERDASH FT-606 74.90 FT-1400_ 95.90
13-108 64 9O pt. 15-108 64 9O pt. 15-411 47 9O pt. 15-505 69 9O pt. 15-405 69 9O pt. 15-305 129 9O pt. 15-X9 129 9O pt.	BLAUPUNKT CR2000D 229.95 CR2001 269.95
POWER AMPS/EQUALIZERS BP-32O (20 waits/ch) 54.90 AD.36O(20 waits/ch) 119.90	WE ALSO CARRY THE FULL LINE OF
AD-30 (30 watts/ch = equalizer) . 89.90 AD-50 (50 watts/ch = equalizer) . 144.90	CAR STERED BY; GRUNDIG, MITSU- BISHI, CONCORD, PARASONIC, MA- Ranty, Concord, Parasonic, Ma- gate, Audiovox, Craig and Sony- Sendfor Catalog
BLANK	TAPES
CASSE AMPEX Grand Master for IIC 90. 2.99 BASE Profil Bior IIIC 90. 2.99 PULIFX1 or IIIC 90. 2.99 SCOTCH Low Netsic 90.3/pack. 5.99	TTE TAPES TDK ADC 60 168 TDK ADC 90 245 TTK 60 215
MEMOREX High Blas C 90 . 3.79 SONY FeCr C 90 3.25 SONY L 90 1.64	IDK ADC 50 108 IDK ADC 50 2.45 IDK AC 50 2.15 IDK SAC 50 2.99 IDK MAC 50 ineun 6.29 IDK MAC 50 ineun 6.29 IDK MAC 50 ineun 7.99 IDK MAC 50 ineun 7.99
TDK 0 C 50 L 19 TDK 0 C 90 L 68 REEL-TO-REEL TAPES	too low to octvertise call or write for prices
SCOTCH Moster (1800 ft.) 5.99 SCOTCH 207 (1800 ft.) 5.19 MAXEL UD 35-90 (1800 ft.) 5.49 TDK L-1800 (1800 ft.) 5.22	ALL BETA L-500. 12.95 ALL BETA L-750. 15.95 ALL VHS I-120 (except HG). 14.95
WE CARRY: AMPEX BASE, FULL .	EO TAPES NC, MAXELL PANASONIC, MEMOREX, H. SONY, RCA
WE ALSO STOCK VIDEO REC	ORDERS AND HOME VIDEO MOVIES
audio-technica.	
AT-20 SS 134 90 AT-15 SS 69,95 AT-14 SA 49,95 AT-14 SA 39,95 AT-10 12,95	V15 type IV. 89.90 V15 type III. 69.95 M97 HE 51.95 M95 HE 34.90
S1(1)(91) 8815	M05 HE 34.90 M91 ED 20.50 M44 E 14.90 M70 EL 11.90
681EE 49.95 680 EE 27.95 500 € 14.95	C PICKERING XSU 5000 109.90 XSV 4000 68.50
EVPISE 2000Z 49.95 20001 29.95 2000 Enii 18.50 EDR 9 114.50	XSV/4000.68.50 XSV/3000.45.90 XV15/750.34.90 XV15/625.22.90 XV15/6400.24.50
ACCE	SORIES
DISCWASHER COMPLETE SYSTEM 10.95 DISKIT 34.95 DISCORGANIZER 9.95	HEADPHONES KOSS pro 4/AAA 46 50 KOSS HV1AC 34 50 KOSS HV7AC 48 50 KOSS HV7AC 48 50 KOSS HV7AC 42 95
DISCORGANIZER. 9.95 16 OZ. D3 REFIL. 10.95 ZEROSIAT ANTI-STATIC GUN. 14.95 SC-1 STYLUS CLEANER 4.95 DISCROOT 15.95	KOSSHVX. 4295 SENNHEISER HD-420 52 50 SENNHEISER HD-430 72 50 AUDIO TECHNICA ATH-7 9495
RUZZBUSTER II rodar detector	CASKO C 80 CaVWatch 4500 CODE-A-PHONE 1400 (remote) 164 95 TEXAS INSTRUMENTS 11 57 46 50
BEAM BOX FM-10 antenna 64 95	ATARICX 200 (game) 139.95
ALL ROCK, JA	ZZ & CLASSICAL
All 7 98 List	\$4.99
All 9.98 List	te or 8-track
	L MAJOR LABELS
cartified Check. Two weeks of	Lwithin 48 hours, send money order or delay on personal checks. Please add & handling (\$5.50, for orders outside (x.No C.Q.D.'s, All merchandise 100%
guaranteed, brand new & lact	IX. No C. U.D.'s. All merchandise 100% ory fresh. REE (800) 221-8180
	RS.CALL (212) 732-8600
	MODIC
	WORLD
	R.T, NEW YORK, N.Y. 10038

CALL OR WRITE FOR FREE 160 PAGE CATALOG

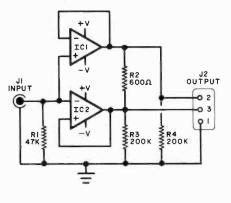
CIRCLE NO. 34 ON FREE INFORMATION CARD

Hobby Scene

By John McVeigh, Technical Editor

Hi-Z/Low-Z Balun

Q. I noted your answer to Doug Hulstine's question in the February 1980 issue concerning a solid-state substitute for low-impedance balanced to high-impedance unbalanced transformers. How about a little help for those of us who want to go the other way? Do you have a simple, inexpensive method of matching the unbalanced output of a tape deck, microphone, or similar signal source to the input of a balanced system?—S. A. Newsom, Alpine, TX.



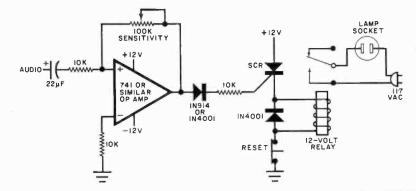
A. The circuit shown in the figure should work well for you. Two op amps functioning as voltage followers are employed. One follower (*IC1*) delivers a noninverted version of the input signal, but the other (*IC2*) inverts it. The outputs of the op amps appear across R2 180° out of phase with respect to each other and are applied to the signal-carrying terminals of balanced connector J2 (Cannon XLR-3-13 or equivalent). Resistors R3 and R4 reference the "hot" output terminals to system ground.

Although separate component numbers have been given to the op amps (suggesting the use of two IC packages), a dual or quad op amp IC can be used. The selection of low-noise, high-performance op amps is recommended. If a bipolar supply is employed, the use of coupling capacitors before the output jack might not be necessary. Consider whether the subsequent balanced stage has direct coupling and what effect a dc offset might cause. Any dc offset appearing at the output of an op amp can be suppressed by careful matching of supply voltages and the use of an offsetnulling potentiometer.

Light Alarm For a Fireman

Q. I need a circuit that can be connected to the audio output jack of my volunteer fire department monitor receiver to also turn on a light in the room when a call comes during the night. This way, I won't be stumbling around in the dark before I am thoroughly awake. Then I will be able to get ready and be out of the house faster.—John D. McKinney.

A. You could try the circuit shown here. Audio from the earphone jack is amplified by the op amp and rectified by the diode. The rectified signal provides gate drive for the SCR which then latches on and energizes the relay. Power is thus supplied to a lamp plugged into the socket. Since the SCR is dc powered, it remains on (with the lamp glowing) until the normally closed pushbutton switch is depressed. You may have enough audio signal from your monitor to operate the rectifier/SCR combination without the op amp.



Adding Basic to the COSMAC Elf

Q. I have recently revised my COSMAC Elf minicomputer, and now want to add the TINY BASIC ROM chip that has become available. I have two questions. How is the ROM chip connected to the bus, and how is a keyboard connected to the bus? I built my Elf from scratch, and I want to do everything the same way! -Patrick Peters, Danville, CA.

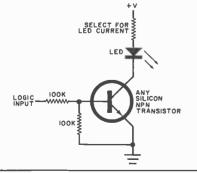
A. The ROM is connected to the data lines of the bus, and an address trap (a decoder) is used to cause the ROM to present data bits to the bus when the appropriate address is "called." If the ROM lacks tri-state outputs, a tri-state buffer chip must be used to gate the ROM data onto the bus and to isolate the ROM from the bus when it is not being addressed. A keyboard can be added to an Elf by using either a serial or parallel port.

Elf users should be aware (if they are not already) that there is an excellent source of information about Elf applications. It is the Association of Computer Experimenters (A.C.E.), a very active Elf Club in Canada. This group publish-es a newsletter called *IPSO FACTO* which is a gold mine of information about Elf hardware and software. Membership dues (including newsletter subscription) are \$15 per year for Canadians. \$18 Canadian for members elsewhere. For more information about the club, write to the Association of Computer Experimenters, c/o M.E. Frank-lin, Treasurer, 24 Duby Road, Acton, Ontario, Canada L7J 2P1. Another reliable source of Elf information and products is Netronics R&D Ltd., 333 Litch-field Road, New Milford, CT 06776.

Basic Logic Probe

Q. I need a circuit to drive a discrete LED from either a TTL or CMOS logic signal. Do you know of such a circuit?— Chris Manning.

A. This is probably one of the most widely used circuits in logic probes. Variations of it have been given many times in our construction articles. Here is the basic schematic.



Have a problem or question in circuitry, components, parts availability, etc? Send it to the Hobby Scene Editor, POPULAR ELECTRONICS, One Park Ave., New York, N.Y. 10016, Though all letters can't be answered individually, those with wide interest will be published.

UNIVERSAL	A REAL PROPERTY	PARAMOU	INT
COLUMBIA	1 Stan	τνχ	VCX
NOSTALGIA		20th	CENTURY
WARNER BROS.	Ser -	ALLIED AR	TIST
		onderful World of Vide and Adult Tapes in ir	
PLEASE CHECK BOX AND	FILL IN AMOUNT	CHECK FORMAT: D Beta	a 🗆 VHS
 SOUPERMAN 64.95 10 64.95 ALIEN 54.95 JAWS 54.95 DEERHUNTER 69.93 COAL MINERS DAU (New Release) 		 HALLOWEEN 54.95 BUDDING OF BRIE (Adult) BABYLON PINK (Adult) EROTIC ADVENTURES 0. (Adult) 89.95 CALIFORNIA GIGOLO (Adult) ALL TAPES 100% (Adult) 	89.95 F CANDY Jult) 89.95
Enclosed is my 🗆 check	money order	0.1	
□VISA □MC (cash	not accepted)	Subtotal Calif. Res. add 6% tax	
Please send me your: 🗆 Fa	amily Play List	Postage, handling	
Send Order to:	🗆 Adult Play List		
Wonderful World of Video Inc.	Card #		
6315 Hollywood Blvd.			
Hollywood, CA 90028			
1-800-421-0482			
in Callfornia: 1-213-465-8677	Signature		
NOTE: No order can be ship			m of legal age)

CIRCLE NO. 62 ON FREE INFORMATION CARD

BUILD A MASTERPIECE OF SOUND

percussion and sustain. Wersi's famous string orchestra and bass guitar. Exclusive Sound Computer for 32-128 "One Stop Sounds" (total organ presets). Transposer. And lots more.

Build your own masterpiece of sound. No technical knowledge required. Just follow the clearly illustrated, easy to understand instructions. Step by step. Choose from at least 10 models. (Also factory assembled.)

Send \$6.00 with coupon for your Wersi Demo-Package (LP with 104-page color catalog).



Wersi has combined select features of the electronic music field, added its own creations and years of research by top engineers and musicians, to produce an incomparable line of organs.

Space-age technology. True-to-life voicing with full drawbar system. Polyphonic

Wersi Electronics, Inc. Dept. 11 1720 Hempstead Road Lancaster, PA 17601	Wersi Organs & Kits Dept. 11 14104 E. Firestone Blvd. Santa Fe Springs, CA 90670
Enclosed is \$6.00 for r 104-page color catalog Name	ny Demo-Package (LP with g.)
Address	
City	State Zip



By Forrest M. Mims

Experimenting with Shift Registers

SHIFT registers are among the most versatile of digital logic circuits. This month, we'll cover the basics of shift register operation and design. We'll also look at some of the most important applications for shift registers. Next month, we'll look at some of the more important CMOS and TTL integrated shift registers. We will also present some application circuits you'll enjoy building.

The Basic Shift Register. Figure l is a block diagram of a very simple 4-bit shift register made from four D flip-flops connected in series. To understand the operation of this circuit, assume that the Q output of each flip-flop is at logic 0. When a clock pulse is applied to the SHIFT line, the logic level at the D input of each flip-flop is loaded into the corresponding flip-flop. Thus, if all of the Q outputs are initially at logic 0, the status of the four outputs (0000) will not be changed after the arrival of the clock pulse.

If a logic l is applied to the SERIAL INPUT, a logic l will be loaded into the first flip-flop when the next clock pulse arrives. The four-bit output nibble appearing at the PARALLEL OUT-PUTS will then be 1000. If the logic level applied to the SERIAL INPUT is then changed to logic 0, the logic l will move one position to the right when the next clock pulse arrives. The four-bit

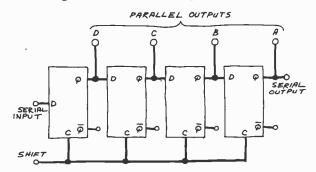


Fig. 1. Basic block diagram of a D flip-flop shift register.

Fig. 2. Schematic diagram for an experimental CMOS shift register made from D flip-flops.

LOGA

LOGI

INPUT

SELECT

nibble stored in the register will then be 0100. The rightward movement of the logic 1 will continue as additional clock pulses are received. The nibble changes to 0010 and then to 0001. Upon receipt of the fifth clock pulse, the logic 1 is pushed entirely out of the register and replaced by a logic 0. The register will then again contain the nibble 0000.

Several significant things have occurred during the course of applying five clock pulses to the basic shift register. First, the logic 1 applied to the SERIAL INPUT appeared at the SERIAL OUTPUT only after the arrival of four clock pulses. Therefore, the shift register has functioned as a *digital delay line*. Secondly, the logic 1 migrated through the register, appearing at one of the four Q outputs at any given time in a sequence controlled by the clock rate. Taken together, the PARALLEL OUT-PUTS can be used to actuate sequentially or *strobe* a series of external circuits in accordance with any pattern of bits presented to the SERIAL INPUT. In general, the ENABLE inputs of many logic ICs are active when a logic 0 is applied to them, so a logic 0 would usually be used as an activating strobe bit.

Thirdly, the bit pattern appearing at the four PARALLEL OUTPUTS can be considered a binary word. As the logic 1 moved from left to right, the magnitude of the word was halved at each clock pulse (1000 = 8; 0100 = 4; 0010 = 2 and 0001 = 1). Thus, the shift register performed a numerical divide-by-two operation. Finally, between clock pulses, the shift register has acted as a conventional data storage register. The register stored data without changing or modifying them, and data were always available at the PARALLEL OUTPUTS

Experimental Shift Register. Many different kinds of integrated shift registers are available, and we'll examine several of them next month. However, if you would like to build and experiment with your own flip-flop shift register, you can try the circuit shown in Fig.2. It is made from a pair of CMOS dual D flip-flops, and does everything the basic register of Fig. 1 does.

4

øľ

LED ON =LOGIC O

LED OFF =LOGIC

IC 3C

IC 3D

R6 100 K WV NC

IC

+91

R2 IK

D O

ICZA

4013

ξ

Ł

13

ø

R3

IK

D

ICLB

1/2 4013 CLOC#

K

IC 3B

Ľ,

IC1, IC2 = CD4013 IC3 = CD4011

ξ

φ

ICIA

1/2 4013 Ik

D

8

IC/B

4013

LOCK

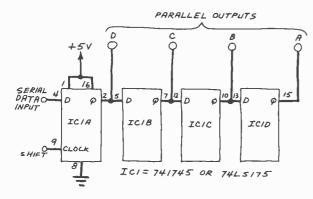


Fig. 3. A four-bit shift register made from a single quad D flip-flop.

Two NAND gates (IC3A and IC3B) connected as a bistable latch provide a bounce-free pulse to the clock inputs of each flip-flop when S2 is placed in its LOGIC 1 position. This switch and the INPUT DATA SELECT switch allow you to cycle the shift register and change the input data in any fashion you choose. The logic level of each Q output is indicated by a LED.

If you prefer, you can use flip-flops other than those contained in the 4013 to make a shift register. For example, the 7474 is a TTL dual D flip-flop. The 74175 contains four D flip-flops in a single DIP and, as you can see in Fig. 3, readily lends itself to use as 4-bit TTL shift register.

Incidentally, if you don't have any D flip-flops on hand, but do have some JK flip-flops (such as the 4027, 7473, 7476, etc.), you can convert the JK units into D flip-flops. Simply connect the input and output of an inverter to the J and K inputs, respectively. The node comprising the flip-flop's J input and the inverter input behaves as a data (D) input.

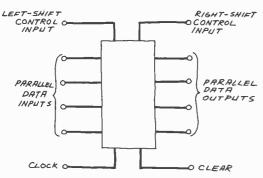
Shift Register Types. Now that we've seen what a basic shift register can do and how it does it, let's examine some of the technical jargon used to characterize various types of shift registers. First, that shown in Fig. 1 is called a *serial-in/paral-lel-out and serial-out* shift register. It is a *serial-in* register because data can be entered bit by bit (serially) into the input of only the first flip-flop. It is a *parallel-out* register since all four outputs are simultaneously available. Because the final output is always available, the circuit also provides a *serial-out* capability. A *parallel-in* capability is not available with the circuit in Fig. 1, but can be added with the help of a suitable logic network.

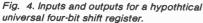
These descriptive terms allow us to specify the most important kinds of shift registers:

Serial-In/Serial- \overline{Out} . This is the basic shift register. It can be as simple as a 2-bit register or as complex as a million-bit bubble memory.

Serial-In/Parallel-Out. This register is more flexible than a simple serial-out register because all of the contents of the register are always available.

Parallel-In and Serial-In/Serial-Out. Such a register allows





OCTOBER 1980

all of the bits in a complete digital word to be loaded simutaneously and then clocked out one bit at a time.

Parallel-In and Serial-In/Parallel-Out and Serial-Out. This is the "complete" shift register. It can be used as a conventional data register or as a universal shift register.

Although the basic register shifts bits only to the right, some registers can shift bits in *both* directions. These are the most versatile of all shift registers. Figure 4 shows all the input, output and control lines of a 4-bit universal shift register.

Shift Register Applications. Shift registers have literally dozens of applications. In the remainder of this column we'll examine several important applications conceptually. We'll experiment with some specific circuits next month.

Multiplication. Shift registers are vital components in many digital computing circuits. Consider, for example, this problem in binary multiplication: Multiply 110₂ by 101₂.

110 multiplicand

101 multiplier

110

000 partial products

110

11110 final product.

The rules for binary multiplication are: (0) (0) = 0; (0) (1) = 0; (1) (0) = 0; and (1) (1) = 1. The rules for binary addition are: 0 + 0 = 0; 0 + 1 = 1; 1 + 0 = 1; and 1 + 1 = 0, carry 1, or 10.

Refer again to the multiplication problem above and you'll discover a binary-multiplication shortcut: When one bit in the multiplier is 0, its partial product is 000; when the bit is 1 the partial product equals the multiplicand. Therefore, to multiply two binary numbers, inspect the least significant bit in the multiplier. If it is 0, write down a string of 0s equal in length to

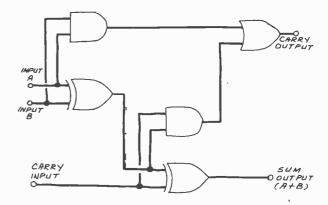


Fig. 5. Logic diagram of a binary full adder.

the number of bits in the multiplicand. If it is 1, write down the multiplicand. This entry becomes the first partial product.

Next, move to the second-most significant bit in the multiplier. Repeat the foregoing procedure to arrive at the second partial product. Then shift the result one bit position to the left and add the two partial products.

Continue inspecting, shifting and adding until all the bits in the multiplier have been accounted for. The sum of the last two partial products becomes the final product.

This exercise illustrates a very important characteristic of digital arithmetic—binary multiplication can be accomplished by shifting left and adding. The arithmetic-logic unit (ALU) in virtually every microprocessor includes a logical comparator, an adder and a shift register. Multiplication can be performed by a relatively straightforward program that makes alternate comparisons, shifts and additions. If you would like to know more, Lou Frenzel has written a very clear explanation of this procedure in an excellent book, *Getting Acquainted with Microcomputers* (Howard W. Sams & Co., 1978, pp. 197-203).

Multiplication and Division by Two. Another neat binaryarithmetic trick that shift registers can perform is multiplication or division by a factor of two. As we have already

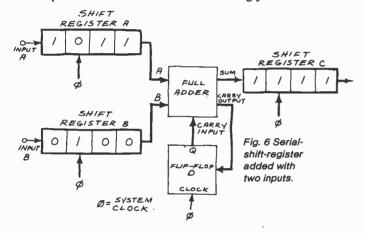
experimenter's corner.

observed, shifting any binary word one bit to the right divides the word integrally by two. For example, 1110 (14) shifted right one bit is 0111 (7). Similarly, shifting any binary word one bit position to the left multiplies the word by two. For example, 1001 (9) shifted left one bit is 10010 (18).

Serial Addition. A binary full adder is a straightforward combinational circuit made from two exclusive -OR gates and several additional gates connected as shown in Fig. 5. The circuit is called a full adder since it can both accept and generate carry bits.

A single full adder can add only two data bits plus one carry bit. Therefore a number of adders arranged in parallel are required to simultaneously add all of the bits in two data words. For example, the simultaneous addition of all of the bits in two bytes requires a parallel array of eight full adders.

It's possible to add two data words using just one adder if



Get A GNOME the original micro-synthesizer

Every day more people discover that PAIA's GNOME is the most versatile, cost effective special effects device on the market today.

John Simonton's time-proven design provides two envelope generators, VCA, VCO and VCF in a low cost, easy to use package. Use alone with it's built in ribbon controller or modify to use with guitar, electronic piano, polytonic keyboards, etc.

The perfect introduction to electronic music and best of all, the Gnome is only \$59.95 in easy to assemble kit form. Is it any wonder why we've sold thousands?



For more information on advertised products, equipment tested, etc., circle appropriate number on postpaid Free Information Card. the addition is performed one bit position at a time. Two shift registers are required to store the words being added, and a third is required to store the sum. A single D flip-flop is needed to store the carry bit which will result when the two bits to be added are both 1 or if the sum of the two bits and carry bit which might be present is 10 or 11. Figure 6 is a block diagram of a serial-shift-register adder.

The operation of a shift-register serial adder is a very good example of a sequential logic circuit. Referring to Fig. 6, the two words to be added are loaded into shift registers A and B. They are then clocked through the adder a pair of bits at a time and the resulting partial sums are loaded into shift register C. The complete addition requires only four clock cycles.

Can you think of a way to simplify the serial adder in Fig. 6? Shift register C can be eliminated entirely by feeding the output of the adder back to the input of Shift Register A, which then becomes an *accumulator*.

Although the operation of the serial adder seems simple enough, a control circuit is required to prevent the application of any more clock pulses once the addition has been completed. Otherwise, any new data that happens to be at the inputs of Shift Registers A and B will be cycled through the adder, and the sum stored in Register C will be pushed out and lost.

You can learn about an important aspect of the operation of the control section of a microprocessor or digital computer by designing a simple circuit. The circuit should monitor the operation of a serial adder and save the final sum by either disabling the clock pulses or moving the sum into still another register. Hint—the use of a 2-bit counter offers one solution.

Data Transmission. Computer data is usually transmitted in serial fashion one bit at a time. A shift register at the transmitting end reduces each word to be transmitted into its component bits, and one bit is transmitted each time a clock pulse arrives. A second shift register at the receiving end reconstructs the transmitted words bit by bit. It passes them to a storage register each time a complete word has been received and reconstructed. Figure 7 summarizes a shift-register datatransmission system.

A shift register that transmits a word one bit at a time is called a *parallel-to-serial converter*. A shift register that assembles data words from a stream of incoming bits is called a *serial-to-parallel converter*. Both applications find use in many operations other than data transmission. Closely related to data transmission are applications in which a shift register acts as a temporary storage register or delays the arrival of a data word by a preselected number of clock pulses.

Memory Stack. A memory stack consists of two or more data registers used to hold temporary data. In a microcomputer, a stack is implemented within the main memory (RAM) or by a special set of data registers. A pointer register keeps track of where data is stored in the stack.

Shift registers can be used to make a memory stack. In the version shown in Fig. 8, four shift registers are arranged in

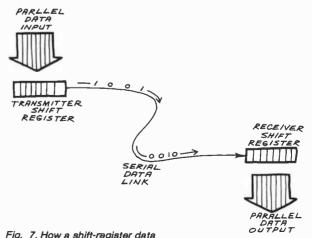


Fig. 7. How a shift-register data transmission system operates. parallel so that up to four 4-bit data words or nibbles (half of an 8-bit byte) can be stored. The clock (shift) lines of all four registers are tied together so that a 4-bit nibble can be loaded into the stack in one operation. The nibble can then be pushed down into the stack as more are loaded.

If the nibble moves in only one direction through the stack, the first nibble to enter is the first to exit. This is a FIFO (first in/first out) stack. Several variations are possible. For exam-

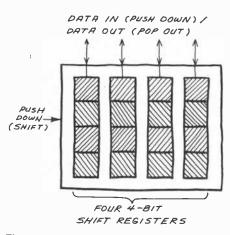


Fig. 8. Four 4-bit words can be stored in this memory stack.

ple, the capability of shifting in both directions means that a nibble can be pushed into and popped out of the stack. In a LIFO (last in/first out) stack, the last nibble pushed into the stack is the first to be popped out of the stack.

Reader's Letters. Several readers have sent comments that many followers of this column might find helpful. R.C. Amendola, for example, detected an error in the circuit of the six-digit event counter described in the February 1980 "Experimenter's Corner." In Fig. 3 (p. 100), the strobe signals to QI-Q3 must be inverted for the display to work properly. Mr. Amendola suggests inserting inverters in the strobe lines. A better way is to do what I did in the prototype version and use pnp transistors for QI-Q3. To do this, you'll need to reverse the collector and emitter connections of each transistor, as they appear in the schematic.

Incidentally, this same error appears on page 35 in the first printing of *Engineer's Notebook*, a circuit sourcebook I recently wrote for Radio Shack. Subsequent printings include the corrected circuit.

Noah T.W. Givens, a former research technician at Bell Laboratories in Norcross, GA, wrote to reaffirm my warning about the hazards of working with glass fibers (May 1980, p. 86). Mr. Givens states,"... if you place (a) fiber on your index finer to score it, you risk getting an extremely nasty piece of optical fiber in your finger. A worse splinter you'll never find. Besides being so very small in diameter, the thing is virtually invisible."

He also suggests using a fresh razor blade to prepare fiber for cleaving. He doesn't like the word *score* as that implies "dragging the blade across the fiber." He points out all that's necessary is simply to *touch* the blade to the fiber at the desired point of separation and then apply tension to separate the fiber.

Finally, some readers continue to make requests for custom circuit designs or detailed information about specialized technical topics. Because of the great volume of mail I receive, it is not possible to repond personally to such requests. Nevertheless, I very carefully read all letters and I will consider describing in a future column those topics or circuits which appear to have wide reader interest. Letters pointing out errors receive prompt attention.

In short, although individual replies are impracticable, your suggestions, criticisms and comments about this column are always welcome.

WE WILL NOT BE UNDERSOLD

40 track, 102K Bytes. Fully assembled and tested. Ready to plug-in and run the moment you receive it. Can be intermixed with each other and Radio Shack drive on same cable. TRS-80* compatible silver enclosure. 90 day warranty. One year on power supply. External card edge included.

car	d edge included.	
FOR TRS-80*		
	40 Track (102K Bytes) for N	
	77 Track (197K Bytes) for N ive for Model II (½ Meg By	Aodel I \$549 tes) \$795
For Zenith Z89	ve for model in (22 meg by	ies) \$795
	40 Track (102K Bytes) add-	on drive \$394
Z-87 Dual	5¼" add-on drive system	\$995
	f 10 (51/4") - <u>with</u> plastic lib	rary case \$24
8" double density f	or Model II (box of 10)	\$36
16K MEMORY	UPGRADE KITS	2 for \$85 \$15
	II, (specify): Jumpers	² for \$85 \$45 \$2.50
PRINTERS		¥2.00
FRINTERS	NEC Spinwriter	
50-2-10-	Letter Quality High Spec	ed Printer
	Includes TRS-80* interfa	
and the second s	change print fonts, 55 high resolution plotting,	cps, bidirectional,
	tional spacing: R.O.	, graphing, propor- \$2579
R.O. with Tractor Fee		actor Feed \$2995
779 CENTRONICS TR	ACTOR FEED PRINTER	\$969
Same as Radio Sh		4000
737 CENTRONICS FR	ICTION & PIN FEED PRIN	TER \$799
9×7 matrix		
	ICTION & PIN FEED PRIN	
	as Radio Shack line prin	ter II
P1 CENTRONICS PRI		\$269
Same as Radio Sh		
PAPER TIGER (IP440)	and graphics option	\$939
TI-810 Faster than R	adio Shack line printer III	
Parallel and se	erial w/TRS-80* interface s	oftware
with upp	er and lower case and pa	per tray \$1599
OKIDATA Microline 80	Friction and pin feed	\$559
Tractor Feed, frictio	on, and pin feed	\$679
	4 columns, plain paper	\$299
	·9500 \$1359	DP-8000 \$825
COMPLETE	SYSTEMS	
ALTOS 64K, DD, SS, 2	Drive, 1MB	\$3995
TRS-80* Model II-64K		\$3499
TRS-80* LEVEL II-16K		\$689
TRS-80* Expansion In APPLE 16K	terface	\$249
HEWLETT PACKARD	HD.86	\$989
ZENITH Z89, 48K all-in		\$2999 \$2555
ZENITH Z19	one computer	\$740
TELEVIDEO	912B \$745	920B \$769
ATARI 400 \$489		ATARI 800 \$769
MATTEL INTELLIVISI		\$249
DISK OPERA	TING SYSTEM	S
PATCHPAK #4 by Perc		\$ 8.95
CP/M for Model I, Zeni	th \$145 • for Model	II, Altos \$169.00
NEWDOS Plus	40) track \$ 99.00
NEWDOS 80		\$135.00
CAT MODEM Originate		\$148
Radio Shack Teleph		
LEEDEX MONITOR VI		\$119
ZENITH Color Monitor		\$379
The		
	PU SAL	
TO ORDER CALL T	OLL FREE 1-800-343-	6522 master charge
5 Dexter Row, Dept. Pl	E-10M, Charlestown, MA (
Hours: 10AM-6PM (ES	ST) M-F (Sat. till 5)	
Mass.Residents: Call 6	17/242-3361, add 5% sale	es tax VISA
*TRS-80 is a Tandy Co	orp. T.M. • Prices subject to	change

DEALER (NATIONAL/INTERNATIONAL) INQUIRIES INVITED CIRCLE NO. 13 ON FREE INFORMATION CARD

Put Professional Knowledge and a COLLEGE DEGREE in your Electronics Career through HOME



No commuting to class. Study at your own pace, while continuing your present job. The Grantham home-study program leads first to the A.S.E.T. and then to the B.S.E.T. degree. Our free bulletin gives full details. Write for *Bulletin ET-80*.

Grantham College of Engineering 2500 So. LaCienega Blvd. Los Angeles, California 90034

GRANTHAM'S FCC LICENSE STUDY GUIDE

-377 pages, 16 FCC-type practice tests, 1465 questions with answers and discussions—covering third, second, and first class radiotelephone license exams. Preparation for each separate class of license is presented is a separate section of the book. \$15.75 postpaid. Order from:

GSE Publications P. O. Box 35499, Los Angeles, Calif. 90035



English Broadcasts Audible in No. America

by Glenn Hauser

T IME C D T	TIME UTC/GMT	STATION	QÚAL.	FRÉQUENCIES, kHz
4:00 4 . 15 a m.	0900-0915	88C	A	15070, 11955, 11750, 9640,
	00.00.0015	n	0	9510, 6195
4 00-4.15 a.m.		R. Japan ¹	8 8	9505 15145
4 00 5 30 a.m.	0900-1030	R. Australia	ō A	13145
4 00 6 00 a.m. 4 15 6 00 a.m.	0900-1100 0915-1100	AFRTS Washington 8BC	C	17790, 17695, 15070, 21710, (21660 Sat. & Sun.)
4:30 5:30 a.m.	0930.1030	V. of Germany	С	17780
5 00-5:15 a.m.		UN Radio	A	15250, 11090-LSB t 9565, (TueSat.)
5 00 5·30 a.m.	1000-1030		B	9505
5.00 5.30 a m.		V. of Vietnam	С	12033, 10080
5 00-6 00 a.m.	1000-1100		С	11725, 9570, 15570, 9870
5 00 lade out	1000	R. Australia	В	6045, 5995
5 00-9 00 a.m.	1000-1400	R. Moscow (via Cuba)	В	9600, 600 (5045-1100)
5 00 11 02 a.m.	1000-1602	ABC, Perth	В	9610
5 30 6 30 a m.	1030 1130	Sri Lanka Br. Corp.	С	17850, 15120, 11835 (not all Eng.)
5 30 7 00 a.m.	1030-1200	V. of Asia, Taiwan	D	5980 (Sun 1030-1040) (time varies)
5 30 8 00 a.m.	1030 1300	CBC Northern Service	B·C	9625, 6065 (English: Mon. Fri.
				1200-1213; Sat. 1030-1200;
				Sun. 1103-1600)
5 55 6 55 a.m.	1055 1155	R. Thailand	С	11905, 9655
6.00 6 15 a.m.	1100 1115	R. Japan	В	9505
6 00 6 30 a.m.		V. of Vietnam	С	12035, 10080
6 00 6 30 a.m.		R Mogadishu	D	9585
6 00-6 56 a.m.	1100-1156		С	25790, 21535
6 00 7 00 a.m.		AFRTS Washington	A	6030
6 00 7 30 a m.		TWR Bonaire	A	11815
6 00 7 50 a.m.	1100-1250		C	9977
6 00 8 00 a.m.	1100-1300	R Australia	A	9580 25650, 21710, 21660, 21550, 11775,
6 00 8 30 a.m.	1100 1330	88C	A-B	
0 00 0 00	1100 1400	AVEN Harts	В	11750, 9510, 6195 11835, 9770
6 00 9 00 am		4VEH, Haiti R. Moscow	8	15150, 12010, 17845, 15135
6 00 10 00 a m	1100-1500 1100-1500		B	11715,9565
6 00 10 00 a m. 6 00 11 00 a m	1100-1500	AFRTS-Washington	A	15430, 15330, 11805, 9700
6 15 6 30 a.m.	1115-1130	Vatican R	C	21485, 17840 (not Sun.)
6 30 6 45 a m	1130 1145	R.R.I. Yogyakarta	C	5046
6 30 6 55 am	1130 1155	R. Nacional, Angola	D	11955, 9535 (Mon. Fri.)
7 00 7 15 a.m.	1200 1215	R. Japan	В	9505
7 00 7 15 a m	1200 1215		С	11938, 9694
7 00 7 20 a m		Vatican R.	В	21485 17900, 17840 (not Sun.)
7 00 7 30 J m	1200-1230		С	25640, 17612.5
7 00 7 30 a.m.	1200-1230	R. Tashkent	С	15460, 11785, 9750, 9715
7 00 7 45 a.m.	1200 1245	V. of Germany	В	21600, 17875, 17765, 15410
7 00 7 45 a.m	1200 1245	R. Serlin International	С	21540, 21465, 17700, 15320
7 00 7 55 a.m	1200 1255		В	15520
7 00 8.00 a.m.	1200-1300		C	17860, 15185
7 00 8 00 a.m.	1200-1300		A	26020, 15115, 11740
7 15 7 30 a.m	1215 1230		D	21455 t, 17835 t, 11730
7:20 7 50 a.m	1220-1250		CB	11825, 6383 (not Sun.) 1 21655
7·30 7 55 a m.	1230 1255	Austrian R. R. Thana	D	11965, 9515
7 30 7.55 a.m	1230 1255		C	21690
7 30 8 00 a.m.	1230-1300		C	21695
7 30 8 00 a.m. 7 30 8 00 a.m.	1230-1300		C	21770 t. 15285
7 30 8 30 a.m	1230 1330		A	15255 (Sat.; Sun1415)
7:30-10:51 a.m.	1230-1551		A	21525, 17845 (Sun. only)
8:00-8:15 a.m.	1300-1315		8	9505
8:00-8:30 a.m.	1300-1330		В	15400
8:00-8:30 a.m.	1300-1330		С	17850, 15250, 11940
8:00-9:00 a.m.	1300-1400	R. Australia	С	11705, 9770, 6080
8:00-9:00 a.m.	1300-1400	R. Korea	С	7550, 11830
8:00-9:30 a.m.	1300-1430	HCJB, Ecuador	A	26020, 17890, 15115, 11740
8:00-10:50 a.m.	1300-1550		В	25790, 21535, 15220
8:00-11:00 a.m.	1300-1600	CBC Southern Service	В	1 1955, (1300-1400, 17860, 1400- 1600 17710) (Sun. only)
8:00 a.m6:00 p.m.	1300-2300	CBC Northern Service	B·C	1500, 1600-1613, 1800-1830, 2200-2230; Sat. 1310 1405, 1500- 1705, 2215-2300; Sun. 1300-1600,
0.15 0.45	1216 1345	Suries R. International	8	1735 1900, 2000-2300) 21570, 21520
8:15-8:45 a.m.	1315-1345		- C	21470, 17730 (Mon. Fri.)
8:30-8:45 a.m.	1330-1345 1330-1420		C	17605
8:30-9:20 a.m. 8:30-9:30 a.m.	1330-1420		6	15400 (Sun. only)
8:30-9:30 a.m.	1330-1430		C	12035, 10080
	1330-1500		C	
8:30-10:00 a.m.				
8:30-10:00 a.m. 8:30-11:00 a.m.	1330-1600	BBC	B-0	25650, 21710, 21660, 21550,

CIRCLE NO. 49 ON FREE INFORMATION CARD

8:57-11:55 a.m. 1357-1655 V. of Philippines 9:00-9:30 a.m. 1400-1430 R. Japan 9:00-9:30 a.m. 1400-1430 R Sweden 9:00-9:30 a.m. R. Norway 1400-1430 9:00-9:30 a.m. 1400-1430 V. Rev. Party, N. Korea 9:00-9.30 a.m. R. Tashkent 1400-1430 9:00-9:45 a.m. 1400-1445 R. Berlin International 9:00-10.00 a m 1400-1500 V. of Indonesia 9:00-12:30 a.m. 1400-1730 R. Australia 9:30-10:00 a.m. 1430-1500 R. Finland 9:30-10:25 a.m. 1430-1525 R. Nederland 9:30-11:00 a.m. 1430-1600 HCJB, Ecuador 9:30-11:00 a.m. 1430-1600 Burma Br. Ser. 9:30 a.m. 5:00 p.m. 1430-2200 UN Radio 9:35-10:20 a.m. 1435-1520 R. Nepal 10:00-10:15 a.m 1500-1515 R. Japan 10:00-11:00 a.m. 1500-1600 V. of Rev. Ethiopia 10:00 11:00 a.m. 1500-1600 BBC 10:00-11:00 a.m. 1500-1600 R. Moscow 10:00-12:30 a.m 1500-1730 BSHKJ, Jordan 10:30-11:00 a.m. 1530-1600 R. Afghanistan 10:30-11:00 a.m. 1530-1600 R. Yugoslavia 10:30-11:00 a.m. 1530-1600 Swiss R. International 10:30-11:30 a.m. 1530-1630 V. of Vietnam 10:45 11:00 a.m. 1545-1600 **B** Canada International 11:00-11:15 a.m. 1600-1615 R. Japan 11:00-11:15 a.m. 1600-1615 R Pakistan 11:00-11:30 a.m. 1600-1630 R. Norway 11:00-11:30 a.m. R. Portugal 1600-1630 11:00 12:00 a.m. 1600-1700 R. Korea 11:00-12:00 a.m. R. Moscow 1600-1700 11:00 a.m. 12.09 p.m. 1600-1709 BBC 11:00 a.m. 1:00 p.m. 1600-1800 AFRTS-Washington 11.00 a.m. 6:00 p.m. 1600-2300 VDA 11:30 a m. 1630 R. Singapore 11-45-12:00 a.m. 1645-1700 R. Canada International 11:45-12:45 p.m. 1645-1745 **B** Pakistan 12 00-12:15 p.m. 1700-1715 R. Japan 12.00 12:15 p.m. 1700-1715 Vatican R. 12.00 12.30 p.m. 1700-1730 HCJB, Ecuador 12:00-1:00 p.m. 1700-1800 WYFR, Family Radio 12:00 1:00 p.m. 1700-1800 R. Moscow 12 00-3:00 p.m. 1700-2000 4VEH, Haiti 1705-1755 12.05-12.55 p.m. R. France International 12:09-12:45 p.m. 1709-1745 BBC 12:10-12:58 p.m. 1710-1755 BRT, Belgium 12:15-1:05 p.m. 1715-1805 V. of Germany 12:45-3:00 p.m. 1745-2000 BBC 12 45-5-30 p.m. All India R. 1745-2230 1 00 1 15 p.m. 1800-1815 R. Japan 1800-1830 1:00 1:30 p.m. R. Canada International 1:00 1:30 p.m. 1800-1830 R. Norway 1:00 2:00 p.m. 1800-1900 V. of Vietnam 1.00 2:00 p.m 1800-1900 R. Moscow 1:00-2.00 p.m 1800-1900 WYFR, Family Radio 1:00-2 00 p.m. 1800 1900 V. of Nigeria 1 00 3 00 p.m. 1800-2000 R. Australia 1.00-4 00 p.m. 1800-2100 R. Kuwait 1 00 5.00 p.m. 1800 2200 B.S.K. Saudi Arabia 1.00 5.00 p.m. 1800-2200 AFRTS Washington 1.00 p.m. 3.15 a.m. 1800-0815 R. New Zealand 1.15-1 45 p.m. 1845 1845 Swiss R. International 1:15 2 15 p.m. 1815-1915 R. Bangladesh 1.30 T:35 p.m. 1830 1835 UN Radio 1:30-2:00 p.m. 1830-1900 V. of Revolution, Guinea 1.452 00 p.m. 1845 1900 R. Senegal 45 2 15 p.m. 1845-1915 Sti Lanka Br. Coro 2 00 2 10 p.m. 1900-1910 B. Tabulu 2 00 2 15 p.m. 1900-1915 R Japan 2.00 2.30 p.m 1900 1930 R. Canada International 2.00 2 30 p.m 1900 1930 R. Afghanistan 2:00 3:00 p.m 1900 2000 HCJB, Ecuador 2:00 3.00 p.m. 1900 2000 R Moscow 1900-2200 WYFR, Family Ratio 2.00 5 00 p.m. 2 30 3 30 p.m. 1930-2030 V. of Iran 2 35.5 00 p m. 1935-2200 TIEC Costa Rica 2.454 15 p.m. 1945-2115 R Free Grenada 3 00 3 15 p.m. 2000-2015 R Japan 3.00 3 30 p.m. 2000-2030 R Algiers 3 00 3 30 p.m. R. Canada International 2000-2030 3:00-3 30 p.m. 2000-2030 Kollsraet

D 11950, 9579 (Sun. 1555) 9505 6 В 21615 В 17840, 21655 (Sun. only) 0 4557, 4109 15460, 11785, 9750, 9715 C 21540 21465 17700 15200 11789 17795, 9770 В 21475, 15400 B 21480. 11735 A 26020. 17890, 15115 Π 5985, 5040 Δ 21670, 15410 (when in session) 0 3425 or 7105 or 9590 9505 0 9560 B 17830, 15260 (Sat, Sun) 6 15150, 12030, 11905, 11720, 9750.9710 n 9560 D 4775 C 15300, 15240 B 21570 15012, 10080 А 17820, 15160, 15325 С 9505 21755, 21635, 21486, 17910, 17660 1 В 15175, 21655 (Sun. only) 21530 в 11830, 9720 В 12030, 11905, 11770, 9750 В 21710. 21550, 17880, 17830, 15260 A 17765 15430 15330 11805 A 26040, 21485, 17870, 17710 15445 (15410 to 2200) 11940 (fade-in time varies) 17820, 15325, 21695 15485, 11675 9505 17900 26020, 21480, 17790 1 21615, 15160 15245, 15150, 12030, 11905, 11720, 11960 11835, 9770 (Sun.) 25900, 25820, 21620, 21580, 21515 17830, 15260 (Sat & Sun only) 21710.15070 17730 t 21600 17705, 15400, 15070, 12095 (11820 from 1800) 11620 9505 17820, 15260 15175, 21655 (Sun. only) 15012 10040 15245, 15240, 15455, 15150, 12050, 12030, 11960, 11905, 11720 21615 15425 15119 15185 21630, 17795 11665 11854 21570, 17765, 15430, 15345, 15330 15485 21585, 17830 17850 15285, 11765 (both vary) 1 19505 SSB, 15410 (Mon. Fri.) 11960, 17740, 15305 15308 (varies) (Mon. and Fri.) (irregular) 11895 17850, 15120, 15115, 11870 15170, 11825 (exc. Sun) 15270 17875, 15325, 21695 17820, 15260 15076 (varies) or 17745 t 26020, 21480, 17825, 15300 15455, 15245, 15240, 15150, 12050 12030, 11960, 11905, 11720 21615, 21525, 15130 9022 9645 (Sun.) 15104 (time varies and irregular) 15270 21635, 9610 or 9510 t (2100 from Oct 31) 17875, 17820, 21695, 15325 21675, 17645, 11610

A

в

Α

В

R

R

Ċ

В

Α

В

A

Α

Ľ.

Π

Δ

B

Δ

В

Δ

B



MICROPRO Z-80. Z-80A 8080A. 8085A. Z8001 Z8002 MICROPRO	. 8.95 10.95 . 5.50		· · · · · · · · · · · · · · · · · · ·
MICROPRO	11.95 189.00 139.00	6802 6502 6504 6505 2901	9.50 9.50 9.50
2212 8214 8216 8226 8228 8238 8251 8253 8255 8257 8259 6810 6820 6821 6850 6852	2.49 3.90 2.49 2.25 4.75 4.95 5.95 19.50 19.50 4.75 4.75 4.75 4.75 4.75 4.75 4.75 4.75	SUPPORT I 280-PIO. 280A-PIO. 280A-CTC 280-ACTC 280-DMA. 280A-DMA. 280A-DMA. 280A-DMA. 280A-SU0/0. 280A-SU0/0. 280A-SU0/1. 280A-SU0/2. 280A-SU0/2. 6860. 6520. 6522. 6532. 6551. PROMS • EI	6.95 8.25 6.95 8.25 32.95 33.95 37.95 37.95 37.95 37.95 37.95 8.95 6.75 9.75 9.75 19.95 13.75
2114L-450 ns. 2114L-200 ns. 4044-450 ns. 4116-200 ns. 4116-150 ns.	4.50 5.95 4.25 7.95 12.95 3.50 3.50 2.95 4.95	2101-450 ns 21L02-250 ns 21L02-450 ns 2111-450 ns 2112-450 ns 2147-85 ns 2708-450 ns 2716-450 ns 2732-450 ns	1.95 1.10 .99 2.95 1.95 19.95 .8.95 25.95
AY-3-8910 GIS UARTS AY-5-1013A AY-3-1014A LINEAR LM 301AH LM 301AH LM 301AH LM 307N-8 LM 307H-8 LM 307H-8 LM 307H-8 LM 307H-8 LM 319H-1 LM 320K Series LM 320K Series LM 320K Series LM 320K Series	3.95 6.50 32 25 75 59 90 1.35 1.15 4.95 98	erator. 3.00 for manual) 64 Pg AY-3-1015A. TR1602A. LM 340T Series. LM 387N-8. LM 390N-14. LM 3909N-8. LM 3909N-8. LM 3909N-14. LM 741CN-14. LM 747CN-14. LM 747CN-14. LM 742CN-14. LM 4250CH. CA 3130T. LM 4136N-14. LM 383T.	5.10 3.50 1.15 .99 .99 .58 .99 .99 .19 .59 .125 .95 .225 .225 .225 .95
SOCKETS Low V Profile 8 Pin .14 14 Pin .16 16 Pin .20 18 Pin .10 20 Pin .28	Vire Wrap #3 Gold Tin 49 .29 57 37 .61 .41 .89 .59 .99 .69	Low Profile 22 Pin 28 22 Pin .16 24 Pin .36 28 Pin .39 40 Pin .55	Wire Wrap #3 Gold Tin .99 .69 .99 .70 .10 .85 1.39 1.10 .10 1.75 1.40 .40
ECL 10146L R Am 3705 PM0: MM 500H Dual TR1671 Asyn // 95H90 H-Spee MCT6 Dual Opt ICL 7107 CPL AY-5-2376 Key AY-5-2376 Key AY-5-2	While St AM 1024X)-291 8-67h Multiple 25-Bit Shift Re Sync, Receiver - 0. Isolator 1500 379-Digit A/D Ct board Encoder, 5 iner Driver/Rect RDER - Pay by - eo mail. S100 nm he first 2 bs. For si your money back.	F THE MC upply Lasts is, ker. jsilar Transmitter scaler V. mv. LEO 88 Keys 30 Keys 30 Keys 30 Keys 30 Keys 30 Keys 30 Keys 51 ackable theck credit card or CO.0 mem. Prices valid thu las thece and 35 (for ea add) upping and handling. CO D we reserve the night to lim sponsible for typos complete list of 74 LSO0	6.95 8.85 4.9 16.95 10.95 11.50 10.50 9.95 .99 .10 Foreign pay in US id day of cover date ih For air add 700 tid day of cover date ih For air add 700 tid S Guard

CIRCLE NO. 12 ON FREE INFORMATION CARD

Santa Ana. CA 92705 (714) 558-3972 'Have you kissed your computer lately?

3:00-4:00 p.m.	2000-2100	R. Moscow
3:00-4:15 p.m.	2000-2115	BBC
3:00-1200 p.m.	2000-0500	R. Moscow (via Cuba)
3:10-4:40 p.m.	2010-2140	R. Habana Cuba
3:30-4:00 p.m.	2030-2100	R. Portugal
3:30-4:20 p.m.	2030-2120	R. Nederland
3:30-4:30 p.m.	2030-2130	V. of Vietnam
3:30-4:30 p.m. 3:45-5:30 p.m.	2030-2130 2045-2230	V. Turkey All India R.
3:50-4:00 p.m.	2045-2230	R. Free Europe
3:50-4:40 p.m.	2050-2100	R. Habana Cuba
4:00-4:15 p.m.	2100-2115	R. Japan
4:00-4:50 p.m.	2100-2150	R. RSA
4:00-5:00 p.m.	2100-2200	R. Andorra
4:00-5:00 p.m.	2100-2200	V. of Nigeria
4:00-5:00 p.m.	2100-2200	R. Moscow
4:00-6:00 p.m. 4:15-5:00 p.m.	2100-2300 2115-2200	CBC Radio BBC
4:15-7:00 p.m.	2115-2200	R. Free Grenada
4:30-5:00 p.m.	2130-2200	R. Canada International
4:30-5:00 p.m.	2130-2200	KGEI, San Francisco
4:30-5:00 p.m.	2130-2200	HCJB Ecuador
4:30-5:00 p.m.	2130-2200	R. Sofia
4:30-5:30 p.m.	2130-2230	R. Baghdad
4:40-5:40 p.m. 5:00-5:15 p.m.	2140-2240 2200-2215	V. of Free China R. Japan
5:00-5:30 p.m.	2200-2215	R. Norway
5:00-5:45 p.m.	2200-2245	BBC
0.0000.0000		
5:00-6:00 p.m.	2200-2300	WYFR, Family Radio
5 00-6:00 p.m.	2200-2300	R. Moscow
5:00-6:00 p.m.	2200-2300	V. of Turkey
5:00-7:00 p.m.	2200-2400	AFRTS-Washington
5:00-7:00 p.m.	2200-2400	CBC Southern Service
5:00-11:30 p.m. 5:00-1:30 a.m.	2200-0430 2200-0630	R. New Zealand
5:15-5:30 p.m.	2215-2230	R. Yugoslavia
5:30-6:00 p.m.	2230-2300	Kol Israel
5:45-6:00 p.m.	2245-2300	BBC
5:45-6:00 p.m.	2245-2300	SOD RE, Uruguay
5:45-6:00 p.m.	2245-2300	UN Radio R. Japan
6:00-6:30 p.m. 6:00-6:30 p.m.	2300-2330 2300-2330	R. Sweden
6:00-6:30 p.m.	2300-2330	R. Vilnius
6:00-6:50 p.m.	2300-2350	Rdif, Argentina
6:00-7:00 p.m.	2300-2400	4VEH, Haiti
6:00-7:30 p.m.	2300-2430	BBC
C:00 7:50	2300-2450	R. Pyongyang
6:00-7:50 p.m. 6:00-8:00 p.m.	2300-2450	R. Pyongyang B. Moscow
0.00.0.00 p.m.	2300.0200	11. 11030044
6:00-10:00 p.m.	2300-0300	R. Moscow World Servi
6:00 p.m.·12:07 a.m.	2300-0507	CBC Northern Service
6:30-7:00 p.m.	2330-2400	V. of Vietnam
6:35-6:55 p.m.	2335-2355	SODRE, Uruguay
6:45-7:45 p.m.	2345-2445	R. Japan
7:00-7:15 p.m.	0000-0015	R. Japan
7:00-7:25 p.m.	0000.0025	R. Tirana
7:00-7:30 p.m.	0000-0030	K ol Israel
7:00-7:30 p.m.	0000-0030	R. Norway
7:00-7:30 p.m.	0000-0030	R. Canada Internationa
7:00-7:55 p.m. 7:00-8:00 p.m.	0000-0055	R. Peking R. Sofia
7:00-8:00 p.m.	0000-0100	WYFR, Family Radio
7:00-9:00 p.m.	0000-0200	A FRTS-Washington
7:00-9:00 p.m.	0000-0200	R. Luxembourg
7:00-9:00 p.m.	0000.0200	VOA
7:00-12:00 p.m.	0000-0500	FEBC Philippines
7:00 p.m4:00 a.m. 7:05-8:55 p.m.	0000-0900 0005-0155	UN Radio Spanish Foreign R.
7:15-8:00 p.m.	0015-0100	BRT, Belgium
7:30-7:50 p.m.	0030-0050	
7:30-8:00 p.m.	0030-0100	R, Prague
7:30-8:00 p.m.	0030-0100	
7:30-8:00 p.m.	0030-0100	
7:30-8:30 p.m.	0030-0130	R. Mexico
7:30-9:00 p.m.	0030-0200	HCJ8, Ecuador
7:30-9:30 p.m.	0030-0230	
7:30-9:30 p.m.	0030-0230	
7:50-8:35 p.m.	0050-0135	
8:00-8:15 p.m	0100-0115	R. Japan

3	15455, 15425, 15240, 15150, 12050,
4	12030, 11905, 11960 21560, 15260, 15070, 6175
	600 15155
A 2	15155 15125, 11800, 9745
8	21640, 17695, 17605, 15220, 9715
5	15012, 10040
2	11895, 11885
3	15110 (Fri.) 21720, 17835, 15420 † 11825
5	17750, 9770
3	15270
3	21535, 17780, 15155 6219 (Sun. only)
5	15185, 15119
3	15455, 15425, 15240, 12050, 11960
A	17875, 15325 (Man Fri.) 15420, 15260, 15070, 6175, 21690
3	15045 (time varies)
Á	17820, 15150, 11945 (17875,
C	15325 Sat./Sun. only) 15280
С	26020, 21480, 17825, 15300
В	15135, 11750 t
C	9745
C B	17890, 15270, 11825 17755, (via Portugal 15180 †)
С	15345, 15175 (Sun. only) 15135
Ą	15420, 15260, 15070, 9590,
Ą	6175, 6120 21525, 15130, 11855
B	17700, 15525, 15425, 15100, 12050,
	11960, 11770, 11750
B	15360, 9515, 7215
A A	25615, 21570, 15430, 15345, 15330 9755, 5960
A	21460
C	17860
C A	9620 21710, 21675, 15582
A	15420, 15260, 15070, 11637,
~	9815, 9590, 6175, 6120
C A	11885, 9515 (time varies) 15225, 11830 or 11920 (MonFri.)
С	17755
8	15270, 11705
B C	15405, 11790, 11770, 11735 11710 (MonFri.)
B	11835, 9770
A	15420, 15260, 15070, 11910,
	9590, 9580, 9410, 7325, 6175, 6120, 5975
С	9977
A	21560, 17700, 15425, 15245, 15100,
	12050, 12030, 11960, 11750,
С	11735, 9685, 9665, 9600, 9530 15460
3-C	9625, 6195 (English: Sun. 0300-0507
	2300-2400, Mon. 0000-
	0100, 0230-0507, TueSat. 0400-0416, 0500-0507)
С	12035, 10080, 10040, 10010
С	11885, 9515 (time varies)
C C	17825, 15270 17755
B	9750, 7065
A	21710, 15582, 11637, 9815
C A	15345, 15170 (Mon. only)
8	9755, 5960 (dropped after Dct.25) 17855, 17680, 15120
8	15330 or 9705
A	17845
A	25615 or 17765, 21570, 15330, 15345
С	6090 (Time varies)
A	17730, 15205, 11740, 9650, 6130
CA	17810 6055 (when in session)
8	11880, 9630
C	15385, 15175
C	11885, 9515 (time varies) 6055
B	11735, 17870, 17845, 15180, 12060
D	4875 (Mon. only)
С	17765, 15430, 11770, 9705, 5985 (Fri. only)
A	15155 t
A	15260, 15070, 11835, 11750, 9580,
8	9410, 7325, 6175, 6120, 5975 26020, 9745, 11915 or 11910
B	11925
C	17755

8:00-8:15 p.m. 8:00-8:20 p.m.		
	0100 0115	aliste o
8:00-8:20 p.m.	0100-0115	Vatican R.
	0100-0120	RAI, Italy
8:00-8:25 p.m.	0100-0125	Kol Israel
8:00-8:30 p.m.	0100-0130	R. Canada International
8:00-8:45 p.m.	0100-0145	R. Berlin International
8:00-8:55 p.m.	0100-0155	R. Praque
8:00-8:55 p.m.	0100-0155	R. Peking
8:00-9:00 p.m.	0100-0200	R. Korea
8:00-9:00 p.m.	0100.0200	V. ol Free China
8:00-10:30 p.m.	0100-0330	R. Australia
		R. Habana Cuba
8:00-11:50 p.m.	0100.0450	
8:00-12:00 p.m.	0100-0500	WYFR, Family R.
8:20 p.m12:10 a.m.	0120-0510	R. Belize
8:20-8:50 p.m.	0120-0150	V. of Germany
8:30-8:45 p.m.	0130-0145	V. of Greece
8:30-8:55 p.m.	0130-0155	Austrian Radio
8:30-8:55 p.m.	0130-0155	R. Tirana
8:30-9:00 p.m.	0130-0200	R. Budapest
6.50-5.00 p.m.	0130-0200	n. bouepest
8:30-9:25 p.m.	0130-0225	R. Bucharest
		and the second second
8:30-9:30 p.m.	0130-0230	R. Japan
8:45-9:15 p.m.	0145-0215	Swiss R. International
	0200-0215	R. Japan
9:00-9:15 p.m.		
9:00-9:25 p.m.	0200-0225	Kol Israel
9:00-9:30 p.m.	0200-0230	R. Canada International
9:00-9:30 p.m.	0200-0230	R. Norway
9:00-9:30 p.m.	0200-0230	R. Budapest
0.00 0 10	0200.0210	D. Dalas
9:00·9:40 p.m.	0200.0240	R. Polonia
9:00-9:50 p.m.	0200-0250	R. RSA
9:00-9:55 p.m.	0200-0255	R. Peking
9:00-10:00 p.m.	0200-0300	R. Nacional, Brazil
9:00-10:30 p.m.	0200-0330	R. Cairo
9:00-11:00 p.m.	0200-0400	R. Moscow
9:00-11:30 p.m.	0200-0430	AFRTS-Washington
9:30-9:45 p.m.	0230-0245	R. Pakistan
9:30-9:45 p.m.	0230-0245	UN Radio
9:30-9:55 p.m.	0230-0255	R. Tirana
9:30-10:00 p.m.	0230-0300	R. Lebanon
9:30-10:00 p.m.	0230-0300	R. Sweden
9:30-10:15 p.m.	0230-0315	R. Berlin International
9:30-10:25 p.m.	0230-0325	R. Nederland
	0230-0330	880
9:30-10:30 p.m.	0230-0330	886
9:30-12:00 p.m.	0230-0500	HCJB, Ecuador
	0300-0315	R. Japan
10:00-10:15 p.m.		
10:00-10:30 p.m.	0300.0330	R. Budapest
	0300-0325	R. Polonia
10:00-10:25 p.m		
10:00-10:25 p.m.	0300-0325	
		·治*: 2111.3
10:00-10:25 p.m. 10:00-10:30 p.m,	0300-0325	R. Canada International
10:00-10:30 p.m,	0300-0330	
10:00-10:30 p.m. 10:00-10:30 p.m.	0300-0330 0300-0330	R. Portugal
10:00-10:30 p.m,	0300-0330	R. Portugal R. Kiev
10:00-10:30 p.m, 10:00-10:30 p.m, 10:00-10:30 p.m.	0300-0330 0300-0330 0300-0330	R. Portugal R. Kiev
10:00-10:30 p.m, 10:00-10:30 p.m, 10:00-10:30 p.m, 10:00-10:30 p.m,	0300-0330 0300-0330 0300-0330 0300-0330	R. Portugal R. Kiev R. Australia
10:00-10:30 p.m, 10:00-10:30 p.m. 10:00-10:30 p.m. 10:00-10:30 p.m. 10:00-10:30 p.m.	0300-0330 0300-0330 0300-0330 0300-0330 0300-0350	R. Portugal R. Kiev R. Australia V. of Free China
10:00-10:30 p.m, 10:00-10:30 p.m, 10:00-10:30 p.m, 10:00-10:30 p.m,	0300-0330 0300-0330 0300-0330 0300-0330	R. Portugal R. Kiev R. Australia
10:00-10:30 p.m. 10:00-10:30 p.m. 10:00-10:30 p.m. 10:00-10:30 p.m. 10:00-10:50 p.m. 10:00-10:55 p.m.	0300-0330 0300-0330 0300-0330 0300-0330 0300-0350 0300-0355	R. Portugal R. Kiev R. Australia V. of Free China R. Prague
10:00-10:30 p.m, 10:00-10:30 p.m, 10:00-10:30 p.m, 10:00-10:30 p.m, 10:00-10:50 p.m, 10:00-10:55 p.m, 10:00-10:55 p.m,	0300-0330 0300-0330 0300-0330 0300-0330 0300-0350 0300-0355 0300-0355	R. Portugal R. Kiev R. Australia V. of Free China R. Prague R. Peking
10:00-10:30 p.m. 10:00-10:30 p.m. 10:00-10:30 p.m. 10:00-10:30 p.m. 10:00-10:50 p.m. 10:00-10:55 p.m. 10:00-10:55 p.m. 10:00-11:00 p.m.	0300-0330 0300-0330 0300-0330 0300-0330 0300-0350 0300-0355 0300-0355 0300-0400	R. Portugal R. Kiev R. Australia V. of Free China R. Prague R. Peking R.AE, Argentina
10:00-10:30 p.m, 10:00-10:30 p.m, 10:00-10:30 p.m, 10:00-10:30 p.m, 10:00-10:50 p.m, 10:00-10:55 p.m, 10:00-10:55 p.m,	0300-0330 0300-0330 0300-0330 0300-0330 0300-0350 0300-0355 0300-0355	R. Portugal R. Kiev R. Australia V. of Free China R. Prague R. Peking RAE, Argentina RAE, Argentina Radiobrås, Brazil
10:00-10:30 p.m. 10:00-10:30 p.m. 10:00-10:30 p.m. 10:00-10:30 p.m. 10:00-10:50 p.m. 10:00-10:55 p.m. 10:00-10:55 p.m. 10:00-11:50 p.m. 10:00-11:00 p.m.	0300-0330 0300-0330 0300-0330 0300-0330 0300-0350 0300-0355 0300-0355 0300-0400	R. Portugal R. Kiev R. Australia V. of Free China R. Prague R. Peking R.AE, Argentina
10:00-10:30 p.m. 10:00-10:30 p.m. 10:00-10:30 p.m. 10:00-10:30 p.m. 10:00-10:50 p.m. 10:00-10:55 p.m. 10:00-11:55 p.m. 10:00-11:00 p.m. 10:00-11:00 p.m.	0300-0330 0300-0330 0300-0330 0300-0330 0300-0350 0300-0355 0300-0400 0300-0400 0300-0400	R. Portugal R. Kiev R. Australia V. of Free China R. Prague R. Peking RAE, Argentina Radiobrás, Brazil TIFC Costa Rica
10:00-10:30 p.m, 10:00-10:30 p.m, 10:00-10:30 p.m, 10:00-10:30 p.m, 10:00-10:55 p.m, 10:00-10:55 p.m, 10:00-10:55 p.m, 10:00-11:00 p.m, 10:00-11:00 p.m, 10:00-11:00 p.m,	0300.0330 0300.0330 0300.0330 0300.0350 0300.0355 0300.0355 0300.0400 0300.0400 0300.0400	R. Portugal R. Kiev R. Australia V. of Free China R. Prague R. Peking RAE, Argentina Radiobrås, Brazil TIFC Costa Rica R. Baghdad
10:00-10:30 p.m. 10:00-10:30 p.m. 10:00-10:30 p.m. 10:00-10:30 p.m. 10:00-10:50 p.m. 10:00-10:55 p.m. 10:00-11:55 p.m. 10:00-11:00 p.m. 10:00-11:00 p.m.	0300-0330 0300-0330 0300-0330 0300-0330 0300-0350 0300-0355 0300-0400 0300-0400 0300-0400	R. Portugal R. Kiev R. Australia V. of Free China R. Prague R. Peking RAE, Argentina Radiobrás, Brazil TIFC Costa Rica
10:00-10:30 p.m. 10:00-10:30 p.m. 10:00-10:30 p.m. 10:00-10:50 p.m. 10:00-10:55 p.m. 10:00-10:55 p.m. 10:00-11:55 p.m. 10:00-11:00 p.m. 10:00-11:00 p.m. 10:00-11:00 p.m. 10:00-11:15 p.m.	0300.0330 0300.0330 0300.0330 0300.0350 0300.0355 0300.0355 0300.0400 0300.0400 0300.0400	R. Portugal R. Kiev R. Australia V. of Free China R. Prague R. Peking RAE, Argentina Radiobrås, Brazil TIFC Costa Rica R. Baghdad
10:00-10:30 p.m. 10:00-10:30 p.m. 10:00-10:30 p.m. 10:00-10:30 p.m. 10:00-10:55 p.m. 10:00-10:55 p.m. 10:00-10:55 p.m. 10:00-11:00 p.m. 10:00-11:00 p.m. 10:00-11:15 p.m. 10:00-11:15 p.m. 10:00-11:15 p.m.	0300-0330 0300-0330 0300-0330 0300-0350 0300-0355 0300-0355 0300-0400 0300-0400 0300-0400 0300-0400	R. Portugal R. Kiev R. Australia V. of Free China R. Prague R. Peking RAE, Argentina Radiobrås, Brazil TIFC Costa Rica R. Baghdad R. Uganda R. RSA
10:00-10:30 p.m. 10:00-10:30 p.m. 10:00-10:30 p.m. 10:00-10:30 p.m. 10:00-10:55 p.m. 10:00-10:55 p.m. 10:00-11:55 p.m. 10:00-11:00 p.m. 10:00-11:00 p.m. 10:00-11:00 p.m. 10:00-11:20 p.m. 10:00-11:28 p.m. 10:00-11:28 p.m.	0300.0330 0300.0330 0300.0330 0300.0350 0300.0355 0300.0355 0300.0400 0300.0400 0300.0400 0300.0400 0300.0415 0300.0426 0300.0430	R. Portugal R. Kiev R. Australia V. of Free China R. Prague R. Peking RAE, Argentina Radiobrås, Brazil TIFC Costa Rica R. Baghdad R. Uganda R. RSA R. Cultural, Guatemala
10:00-10:30 p.m. 10:00-10:30 p.m. 10:00-10:30 p.m. 10:00-10:50 p.m. 10:00-10:55 p.m. 10:00-10:55 p.m. 10:00-10:55 p.m. 10:00-11:00 p.m. 10:00-11:00 p.m. 10:00-11:00 p.m. 10:00-11:26 p.m. 10:00-11:28 p.m. 10:00-11:30 p.m. 10:00-11:30 p.m.	0300-0330 0300-0330 0300-0330 0300-0350 0300-0355 0300-0355 0300-0400 0300-0400 0300-0400 0300-0400 0300-0410 0300-0426 0300-0430 0300-0600	R. Portugal R. Kiev R. Australia V. of Free China R. Prague R. Peking RAE, Argentina Radiobrås, Brazil TIFC Costa Rica R. Baghdad R. Uganda R. Uganda R. RSA R. Cultural, Guatemala HRVC, Honduras
10:00-10:30 p.m. 10:00-10:30 p.m. 10:00-10:30 p.m. 10:00-10:50 p.m. 10:00-10:55 p.m. 10:00-10:55 p.m. 10:00-10:55 p.m. 10:00-11:00 p.m. 10:00-11:00 p.m. 10:00-11:00 p.m. 10:00-11:26 p.m. 10:00-11:28 p.m. 10:00-11:30 p.m. 10:00-11:30 p.m.	0300.0330 0300.0330 0300.0330 0300.0350 0300.0355 0300.0355 0300.0400 0300.0400 0300.0400 0300.0400 0300.0415 0300.0426 0300.0430	R. Portugal R. Kiev R. Australia V. of Free China R. Prague R. Peking RAE, Argentina Radiobrås, Brazil TIFC Costa Rica R. Baghdad R. Uganda R. RSA R. Cultural, Guatemala
10:00-10:30 p.m. 10:00-10:30 p.m. 10:00-10:30 p.m. 10:00-10:50 p.m. 10:00-10:55 p.m. 10:00-10:55 p.m. 10:00-11:55 p.m. 10:00-11:00 p.m. 10:00-11:00 p.m. 10:00-11:00 p.m. 10:00-11:15 p.m. 10:00-11:15 p.m. 10:00-11:26 p.m. 10:00-11:20 a.m.	0300.0330 0300.0330 0300.0350 0300.0355 0300.0355 0300.0400 0300.0400 0300.0400 0300.0400 0300.0400 0300.0415 0300.0426 0300.0430 0300.0430	R. Portugal R. Kiev R. Australia V. of Free China R. Prague R. Peking RAE, Argentina Radiobrås, Brazil TIFC Costa Rica R. Baghdad R. Bgahdad R. Uganda R. RSA R. Cultural, Guatemala HRVC, Honduras VOA
10:00-10:30 p.m. 10:00-10:30 p.m. 10:00-10:30 p.m. 10:00-10:30 p.m. 10:00-10:55 p.m. 10:00-10:55 p.m. 10:00-11:55 p.m. 10:00-11:00 p.m. 10:00-11:00 p.m. 10:00-11:15 p.m. 10:00-11:15 p.m. 10:00-11:130 p.m. 10:00-11:130 p.m. 10:00 p.m1:00 a.m. 10:00 p.m2:30 a.m. 10:30-10:55 p.m.	0300-0330 0300-0330 0300-0330 0300-0355 0300-0355 0300-0400 0300-0400 0300-0400 0300-0400 0300-0415 0300-0415 0300-0426 0300-0430 0300-0430 0300-0530	R. Portugal R. Kiev R. Australia V. of Free China R. Prague R. Paking RAE, Argentina Radiobrås, Brazil TIFC Costa Rica R. Baghdad R. Uganda R. Uganda R. RSA R. Cultural, Guatemala HRVC, Honduras VOA R. Tirana
10:00-10:30 p.m. 10:00-10:30 p.m. 10:00-10:30 p.m. 10:00-10:30 p.m. 10:00-10:50 p.m. 10:00-10:55 p.m. 10:00-10:55 p.m. 10:00-11:00 p.m. 10:00-11:00 p.m. 10:00-11:26 p.m. 10:00-11:26 p.m. 10:00-11:26 p.m. 10:00-11:26 p.m. 10:00-11:25 p.m. 10:00 p.m2:30 a.m. 10:30-10:55 p.m.	0300.0330 0300.0330 0300.0350 0300.0355 0300.0355 0300.0400 0300.0400 0300.0400 0300.0400 0300.0401 0300.0400 0300.0430 0300.0426 0300.0425 0300.0355	R. Portugal R. Kiev R. Australia V. of Free China R. Prague R. Peking RAE, Argentina Radiobrås, Brazil TIFC Costa Rica R. Baghdad R. Uganda R. RSA R. Cultural, Guatemala HRVC, Honduras VOA R. Tirana Austrian Radio
10:00-10:30 p.m. 10:00-10:30 p.m. 10:00-10:30 p.m. 10:00-10:30 p.m. 10:00-10:55 p.m. 10:00-10:55 p.m. 10:00-11:55 p.m. 10:00-11:00 p.m. 10:00-11:00 p.m. 10:00-11:15 p.m. 10:00-11:15 p.m. 10:00-11:130 p.m. 10:00-11:130 p.m. 10:00 p.m1:00 a.m. 10:00 p.m2:30 a.m. 10:30-10:55 p.m.	0300-0330 0300-0330 0300-0330 0300-0355 0300-0355 0300-0400 0300-0400 0300-0400 0300-0400 0300-0415 0300-0415 0300-0426 0300-0430 0300-0430 0300-0530	R. Portugal R. Kiev R. Australia V. of Free China R. Prague R. Paking RAE, Argentina Radiobrås, Brazil TIFC Costa Rica R. Baghdad R. Uganda R. Uganda R. RSA R. Cultural, Guatemala HRVC, Honduras VOA R. Tirana
10:00-10:30 p.m. 10:00-10:30 p.m. 10:00-10:30 p.m. 10:00-10:30 p.m. 10:00-10:50 p.m. 10:00-10:55 p.m. 10:00-10:55 p.m. 10:00-11:00 p.m. 10:00-11:00 p.m. 10:00-11:26 p.m. 10:00-11:26 p.m. 10:00-11:26 p.m. 10:00-11:26 p.m. 10:00-11:25 p.m. 10:00 p.m2:30 a.m. 10:30-10:55 p.m.	0300.0330 0300.0330 0300.0350 0300.0355 0300.0355 0300.0400 0300.0400 0300.0400 0300.0400 0300.0401 0300.0400 0300.0430 0300.0426 0300.0425 0300.0355	R. Portugal R. Kiev R. Australia V. of Free China R. Prague R. Peking RAE, Argentina Radiobrås, Brazil TIFC Costa Rica R. Baghdad R. Uganda R. RSA R. Cultural, Guatemala HRVC, Honduras VOA R. Tirana Austrian Radio
10:00-10:30 p.m. 10:00-10:30 p.m. 10:00-10:30 p.m. 10:00-10:50 p.m. 10:00-10:55 p.m. 10:00-10:55 p.m. 10:00-11:00 p.m. 10:00-11:00 p.m. 10:00-11:00 p.m. 10:00-11:00 p.m. 10:00-11:26 p.m. 10:00-11:26 p.m. 10:00-11:30 p.m. 10:00-11:30 p.m. 10:00-11:55 p.m. 10:30-10:55 p.m. 10:30-10:55 p.m.	$\begin{array}{c} 0300 \cdot 0330\\ 0300 \cdot 0330\\ 0300 \cdot 0330\\ 0300 \cdot 0350\\ 0300 \cdot 0355\\ 0300 \cdot 0400\\ 0300 \cdot 0400\\ 0300 \cdot 0400\\ 0300 \cdot 0400\\ 0300 \cdot 0415\\ 0300 \cdot 0426\\ 0300 \cdot 0435\\ 0300 \cdot 0435\\ 0300 \cdot 0430\\ 0300 \cdot 055\\ 0330 \cdot 0355\\ 0330 \cdot 0355\\ 0330 \cdot 0400\\ \end{array}$	R. Portugal R. Kiev R. Australia V. of Free China R. Prague R. Peking RAE, Argentina Radiobrås, Brazil TIFC Costa Rica R. Baghdad R. Uganda R. Bghdad R. Uganda R. RSA R. Cultural, Guatemala HRVC, Honduras VOA R. Tirana Austrian Radio R. Australia
10:00-10:30 p.m. 10:00-10:30 p.m. 10:00-10:30 p.m. 10:00-10:30 p.m. 10:00-10:55 p.m. 10:00-10:55 p.m. 10:00-11:55 p.m. 10:00-11:00 p.m. 10:00-11:00 p.m. 10:00-11:15 p.m. 10:00-11:15 p.m. 10:00-11:15 p.m. 10:00 p.m1:00 a.m. 10:00 p.m2:30 a.m. 10:30-10:55 p.m. 10:30-11:15 p.m. 10:30-11:15 p.m.	0300-0330 0300-0330 0300-0350 0300-0355 0300-0355 0300-0400 0300-0400 0300-0400 0300-0415 0300-0426 0300-0435 0300-0435 0300-0435 0300-055 0330-0355 0330-0400 0330-0415	R. Portugal R. Kiev R. Australia V. of Free China R. Prague R. Peking RAE, Argentina Radiobrás, Brazil TIFC Costa Rica R. Baghdad R. Uganda R. Uganda R. RSA R. Cultural, Guatemala HRVC, Honduras VOA R. Tirana Austrian Radio R. Australia R. Berlin International
10:00-10:30 p.m, 10:00-10:30 p.m, 10:00-10:30 p.m, 10:00-10:30 p.m, 10:00-10:55 p.m, 10:00-10:55 p.m, 10:00-10:55 p.m, 10:00-11:00 p.m, 10:00-11:00 p.m, 10:00-11:00 p.m, 10:00-11:15 p.m, 10:00-11:26 p.m, 10:00-11:26 p.m, 10:00-11:26 p.m, 10:00-11:26 p.m, 10:00-11:25 p.m, 10:30-10:55 p.m, 10:30-10:55 p.m, 10:30-11:15 p.m, 10:30-11:15 p.m, 10:30-11:15 p.m,	0300.0330 0300.0330 0300.0350 0300.0355 0300.0355 0300.0400 0300.0400 0300.0400 0300.0405 0300.0415 0300.0435 0300.0435 0330.0355 0330.0415 0330.0415 0330.0430	R. Portugal R. Kiev R. Australia V. of Free China R. Prague R. Peking RAE, Argentina Radiobrås, Brazil TIFC Costa Rica R. Baghdad R. Uganda R. RSA R. Cultural, Guatemala HRVC, Honduras VOA R. Tirana Austrian Radio R. Australia R. Berlin International R. Korea
10:00-10:30 p.m. 10:00-10:30 p.m. 10:00-10:30 p.m. 10:00-10:30 p.m. 10:00-10:55 p.m. 10:00-10:55 p.m. 10:00-11:55 p.m. 10:00-11:00 p.m. 10:00-11:00 p.m. 10:00-11:15 p.m. 10:00-11:15 p.m. 10:00-11:15 p.m. 10:00 p.m1:00 a.m. 10:00 p.m2:30 a.m. 10:30-10:55 p.m. 10:30-11:15 p.m. 10:30-11:15 p.m.	0300-0330 0300-0330 0300-0350 0300-0355 0300-0355 0300-0400 0300-0400 0300-0400 0300-0415 0300-0426 0300-0435 0300-0435 0300-0435 0300-055 0330-0355 0330-0400 0330-0415	R. Portugal R. Kiev R. Australia V. of Free China R. Prague R. Peking RAE, Argentina Radiobrás, Brazil TIFC Costa Rica R. Baghdad R. Uganda R. Uganda R. RSA R. Cultural, Guatemala HRVC, Honduras VOA R. Tirana Austrian Radio R. Australia R. Berlin International
10:00-10:30 p.m. 10:00-10:30 p.m. 10:00-10:30 p.m. 10:00-10:50 p.m. 10:00-10:55 p.m. 10:00-10:55 p.m. 10:00-11:50 p.m. 10:00-11:00 p.m. 10:00-11:00 p.m. 10:00-11:26 p.m. 10:00-11:26 p.m. 10:00-11:30 p.m. 10:00-11:30 p.m. 10:00-11:55 p.m. 10:30-11:55 p.m. 10:30-11:55 p.m. 10:30-11:55 p.m. 10:30-11:15 p.m. 10:30-11:55 p.m.	0300.0330 0300.0330 0300.0350 0300.0355 0300.0355 0300.0400 0300.0400 0300.0400 0300.0400 0300.0400 0300.0415 0300.0420 0300.0430 0300.0430 0300.055 0330.0355 0330.0415 0330.0415 0330.0445	R. Portugal R. Kiev R. Australia V. of Free China R. Prague R. Peking RAE, Argentina Radiobrås, Brazil TIFC Costa Rica R. Baghdad R. Uganda R. Cultural, Guatemala HRVC, Honduras VOA R. Tirana Austrian Radio R. Australia R. Berlin International R. Korea BBC
10:00-10:30 p.m. 10:00-10:30 p.m. 10:00-10:30 p.m. 10:00-10:50 p.m. 10:00-10:55 p.m. 10:00-10:55 p.m. 10:00-11:55 p.m. 10:00-11:00 p.m. 10:00-11:00 p.m. 10:00-11:00 p.m. 10:00-11:15 p.m. 10:00-11:26 p.m. 10:00-11:26 p.m. 10:00-11:30 p.m. 10:00-11:30 p.m. 10:30-11:55 p.m. 10:30-11:55 p.m. 10:30-11:55 p.m. 10:30-11:15 p.m. 10:30-11:45 p.m. 10:30-11:45 p.m. 10:30-11:45 p.m. 10:30-11:45 p.m. 10:30-11:45 p.m.	0300.0330 0300.0330 0300.0350 0300.0355 0300.0355 0300.0400 0300.0400 0300.0400 0300.0400 0300.0400 0300.0415 0300.0426 0300.0430 0300.055 0330.0355 0330.0355 0330.0400	R. Portugal R. Kiev R. Australia V. of Free China R. Prague R. Peking RAE, Argentina Radiobrås, Brazil TIFC Costa Rica R. Baghdad R. Uganda R. Uganda R. Cultural, Guatemala HRVC, Honduras VOA R. Tirana Austrian Radio R. Australia R. Berlin International R. Kerea BBC R. Finland
10:00-10:30 p.m. 10:00-10:30 p.m. 10:00-10:30 p.m. 10:00-10:30 p.m. 10:00-10:55 p.m. 10:00-10:55 p.m. 10:00-11:55 p.m. 10:00-11:00 p.m. 10:00-11:00 p.m. 10:00-11:00 p.m. 10:00-11:15 p.m. 10:00-11:15 p.m. 10:00-11:15 p.m. 10:30-10:55 p.m. 10:30-10:55 p.m. 10:30-11:15 p.m. 10:30-11:10 p.m.	0300.0330 0300.0330 0300.0350 0300.0355 0300.0355 0300.0400 0300.0400 0300.0400 0300.0400 0300.0415 0300.0426 0300.0435 0300.0435 0300.0435 0330.0355 0330.0400 0330.0445 0330.0445	R. Portugal R. Kiev R. Australia V. of Free China R. Prague R. Peking RAE, Argentina Radiobrás, Brazil TIFC Costa Rica R. Baghdad R. Uganda R. Uganda R. RSA R. Cultural, Guatemala HRVC, Honduras VOA R. Tirana Austrian Radio R. Australia R. Berlin International R. Korea BBC R. Finland AWR Guatemala
10:00-10:30 p.m. 10:00-10:30 p.m. 10:00-10:30 p.m. 10:00-10:30 p.m. 10:00-10:55 p.m. 10:00-10:55 p.m. 10:00-11:55 p.m. 10:00-11:00 p.m. 10:00-11:00 p.m. 10:00-11:00 p.m. 10:00-11:15 p.m. 10:00-11:15 p.m. 10:00-11:15 p.m. 10:30-10:55 p.m. 10:30-10:55 p.m. 10:30-11:15 p.m. 10:30-11:15 p.m. 10:30-11:15 p.m. 10:30-11:15 p.m. 10:30-11:15 p.m. 10:30-11:15 p.m. 10:30-11:15 p.m. 10:30-11:15 p.m. 10:30-11:15 p.m. 10:30-11:10 p.m.	0300.0330 0300.0330 0300.0350 0300.0355 0300.0355 0300.0400 0300.0400 0300.0400 0300.0400 0300.0400 0300.0415 0300.0426 0300.0430 0300.055 0330.0355 0330.0355 0330.0400	R. Portugal R. Kiev R. Australia V. of Free China R. Prague R. Peking RAE, Argentina Radiobrås, Brazil TIFC Costa Rica R. Baghdad R. Uganda R. Uganda R. Cultural, Guatemala HRVC, Honduras VOA R. Tirana Austrian Radio R. Australia R. Berlin International R. Kerea BBC R. Finland
10:00-10:30 p.m, 10:00-10:30 p.m, 10:00-10:30 p.m, 10:00-10:30 p.m, 10:00-10:55 p.m, 10:00-10:55 p.m, 10:00-10:55 p.m, 10:00-11:00 p.m, 10:00-11:00 p.m, 10:00-11:15 p.m, 10:00-11:15 p.m, 10:00-11:15 p.m, 10:00-11:15 p.m, 10:00-11:15 p.m, 10:30-10:55 p.m, 10:30-10:55 p.m, 10:30-11:15 p.m, 10:30-11:15 p.m, 10:30-11:15 p.m, 10:30-11:15 p.m, 10:30-11:15 p.m, 10:30-11:10 p.m, 10:30-11:00	0300.0330 0300.0330 0300.0350 0300.0355 0300.0355 0300.0400 0300.0400 0300.0400 0300.0400 0300.0405 0300.0426 0300.0435 0300.0435 0300.0435 0330.0355 0330.0400 0330.0415 0330.0445 0330.0440 0330.04500	R. Portugal R. Kiev R. Australia V. of Free China R. Prague R. Peking RAE, Argentina Radiobrås, Brazil TIFC Costa Rica R. Baghdad R. Uganda R. RSA R. Cultural, Guatemala HRVC, Honduras VOA R. Tirana Austrian Radio R. Australia R. Berlin International R. Korea BBC R. Finland AWR Guatemala R. Habana Cuba
10:00-10:30 p.m. 10:00-10:30 p.m. 10:00-10:30 p.m. 10:00-10:50 p.m. 10:00-10:55 p.m. 10:00-10:55 p.m. 10:00-10:55 p.m. 10:00-11:00 p.m. 10:00-11:00 p.m. 10:00-11:00 p.m. 10:00-11:26 p.m. 10:00-11:26 p.m. 10:00-11:30 p.m. 10:00-11:30 p.m. 10:00-11:55 p.m. 10:30-11:55 p.m. 10:30-11:30 p.m. 10:30-11:55 p.m. 10:30-11:30 p.m. 10:30-11:45 p.m. 10:30-11:45 p.m. 10:30-11:00 p.m.	0300.0330 0300.0330 0300.0350 0300.0355 0300.0355 0300.0400 0300.0400 0300.0400 0300.0400 0300.0400 0300.0415 0300.0420 0300.0430 0300.0430 0300.055 0330.0355 0330.0415 0330.0415 0330.0445 0330.0430 0330.0430 0330.0600 0330.0600	R. Portugal R. Kiev R. Australia V. of Free China R. Prague R. Peking RAE, Argentina Radiobrås, Brazil TIFC Costa Rica R. Baghdad R. Uganda R. Cultural, Guatemala HRVC, Honduras VOA R. Tirana Austrian Radio R. Australia R. Berlin International R. Korea BBC R. Finland AWR Guatemala R. Habana Cuba V. of Greece
10:00-10:30 p.m, 10:00-10:30 p.m, 10:00-10:30 p.m, 10:00-10:30 p.m, 10:00-10:55 p.m, 10:00-10:55 p.m, 10:00-10:55 p.m, 10:00-11:00 p.m, 10:00-11:00 p.m, 10:00-11:15 p.m, 10:00-11:15 p.m, 10:00-11:15 p.m, 10:00-11:15 p.m, 10:00-11:15 p.m, 10:30-10:55 p.m, 10:30-10:55 p.m, 10:30-11:15 p.m, 10:30-11:15 p.m, 10:30-11:15 p.m, 10:30-11:15 p.m, 10:30-11:15 p.m, 10:30-11:10 p.m, 10:30-11:00	0300.0330 0300.0330 0300.0350 0300.0355 0300.0355 0300.0400 0300.0400 0300.0400 0300.0400 0300.0405 0300.0426 0300.0435 0300.0435 0300.0435 0330.0355 0330.0400 0330.0415 0330.0445 0330.0440 0330.04500	R. Portugal R. Kiev R. Australia V. of Free China R. Prague R. Peking RAE, Argentina Radiobrås, Brazil TIFC Costa Rica R. Baghdad R. Uganda R. RSA R. Cultural, Guatemala HRVC, Honduras VOA R. Tirana Austrian Radio R. Australia R. Berlin International R. Korea BBC R. Finland AWR Guatemala R. Habana Cuba
10:00-10:30 p.m. 10:00-10:30 p.m. 10:00-10:30 p.m. 10:00-10:50 p.m. 10:00-10:55 p.m. 10:00-10:55 p.m. 10:00-11:55 p.m. 10:00-11:00 p.m. 10:00-11:00 p.m. 10:00-11:00 p.m. 10:00-11:26 p.m. 10:00-11:26 p.m. 10:00-11:30 p.m. 10:00-11:30 p.m. 10:30-11:55 p.m. 10:30-10:55 p.m. 10:30-11:55 p.m. 10:30-11:15 p.m. 10:30-11:15 p.m. 10:30-11:45	0300.0330 0300.0330 0300.0350 0300.0355 0300.0355 0300.0400 0300.0400 0300.0400 0300.0400 0300.0400 0300.0400 0300.0435 0300.0435 0330.0455 0330.0455 0330.0400 0330.0415 0330.0400 0330.0415	R. Portugal R. Kiev R. Australia V. of Free China R. Prague R. Peking RAE, Argentina Radiobrås, Brazil TIFC Costa Rica R. Baghdad R. Uganda R. Cultural, Guatemala HRVC, Honduras VOA R. Tirana Austrian Radio R. Australia R. Berlin International R. Korea BBC R. Finland AWR Guatemala R. Habana Cuba V. of Greece
10:00-10:30 p.m. 10:00-10:30 p.m. 10:00-10:30 p.m. 10:00-10:50 p.m. 10:00-10:55 p.m. 10:00-10:55 p.m. 10:00-10:55 p.m. 10:00-11:00 p.m. 10:00-11:00 p.m. 10:00-11:00 p.m. 10:00-11:26 p.m. 10:00-11:26 p.m. 10:00-11:30 p.m. 10:00-11:30 p.m. 10:00-11:55 p.m. 10:30-11:55 p.m. 10:30-11:30 p.m. 10:30-11:55 p.m. 10:30-11:30 p.m. 10:30-11:45 p.m. 10:30-11:45 p.m. 10:30-11:00 p.m.	0300.0330 0300.0330 0300.0350 0300.0355 0300.0355 0300.0400 0300.0400 0300.0400 0300.0400 0300.0400 0300.0415 0300.0420 0300.0430 0300.0430 0300.055 0330.0355 0330.0415 0330.0415 0330.0445 0330.0430 0330.0430 0330.0600 0330.0600	R. Portugal R. Kiev R. Australia V. of Free China R. Prague R. Peking RAE, Argentina Radiobrås, Brazil TIFC Costa Rica R. Baghdad R. Uganda R. Baghdad R. Uganda R. Cultural, Guatemala HRVC, Honduras VOA R. Tirana Austrian Radio R. Australia R. Berlin International R. Korea BBC R. Finland AWR Guatemala R. Habana Cuba V. of Greece RAI, Italy
10:00-10:30 p.m. 10:00-10:30 p.m. 10:00-10:30 p.m. 10:00-10:50 p.m. 10:00-10:55 p.m. 10:00-10:55 p.m. 10:00-11:55 p.m. 10:00-11:00 p.m. 10:00-11:00 p.m. 10:00-11:00 p.m. 10:00-11:15 p.m. 10:00-11:15 p.m. 10:00-11:15 p.m. 10:00-11:15 p.m. 10:00-11:15 p.m. 10:30-10:55 p.m. 10:30-10:55 p.m. 10:30-11:15 p.m. 10:30-11:15 p.m. 10:30-11:15 p.m. 10:30-11:15 p.m. 10:30-11:10 p.m. 10:30-11:00 p.m. 10:30-11:00 p.m. 10:30-11:00 p.m. 10:30-11:00 p.m. 10:30-11:00 p.m.	0300.0330 0300.0330 0300.0350 0300.0355 0300.0355 0300.0400 0300.0400 0300.0400 0300.0400 0300.0426 0300.0426 0300.0435 0300.0455 0330.0355 0330.0355 0330.0400 0330.0415 0330.0445 0330.0445 0330.0440 0330.04500 0330.0550 0330.0550 0330.0550 0330.0550	R. Portugal R. Kiev R. Australia V. of Free China R. Prague R. Peking RAE, Argentina Radiobrás, Brazil TIFC Costa Rica R. Baghdad R. Uganda R. RSA R. Cultural, Guatemala R. RXA R. Cultural, Guatemala R. VOA R. Tirana Austrian Radio R. Australia R. Berlin International R. Korea BBC R. Finland AWR Guatemala R. Habana Cuba V. of Greece RAJ, Italy V. of Yerevan
10:00-10:30 p.m. 10:00-10:30 p.m. 10:00-10:30 p.m. 10:00-10:50 p.m. 10:00-10:55 p.m. 10:00-10:55 p.m. 10:00-11:55 p.m. 10:00-11:00 p.m. 10:00-11:00 p.m. 10:00-11:00 p.m. 10:00-11:26 p.m. 10:00-11:26 p.m. 10:00-11:30 p.m. 10:00-11:30 p.m. 10:30-11:55 p.m. 10:30-10:55 p.m. 10:30-11:55 p.m. 10:30-11:15 p.m. 10:30-11:15 p.m. 10:30-11:45	0300.0330 0300.0330 0300.0350 0300.0355 0300.0355 0300.0400 0300.0400 0300.0400 0300.0400 0300.0400 0300.0400 0300.0435 0300.0435 0330.0455 0330.0455 0330.0400 0330.0415 0330.0400 0330.0415	R. Portugal R. Kiev R. Australia V. of Free China R. Prague R. Peking RAE, Argentina Radiobrås, Brazil TIFC Costa Rica R. Baghdad R. Uganda R. Baghdad R. Uganda R. Cultural, Guatemala HRVC, Honduras VOA R. Tirana Austrian Radio R. Australia R. Berlin International R. Korea BBC R. Finland AWR Guatemala R. Habana Cuba V. of Greece RAI, Italy
10:00-10:30 p.m. 10:00-10:30 p.m. 10:00-10:30 p.m. 10:00-10:50 p.m. 10:00-10:55 p.m. 10:00-10:55 p.m. 10:00-11:55 p.m. 10:00-11:00 p.m. 10:00-11:00 p.m. 10:00-11:00 p.m. 10:00-11:15 p.m. 10:00-11:15 p.m. 10:00-11:15 p.m. 10:00-11:15 p.m. 10:00-11:15 p.m. 10:30-10:55 p.m. 10:30-10:55 p.m. 10:30-11:15 p.m. 10:30-11:15 p.m. 10:30-11:15 p.m. 10:30-11:15 p.m. 10:30-11:10 p.m. 10:30-11:00 p.m. 10:30-11:00 p.m. 10:30-11:00 p.m. 10:30-11:00 p.m. 10:30-11:00 p.m.	0300.0330 0300.0330 0300.0350 0300.0355 0300.0355 0300.0400 0300.0400 0300.0400 0300.0400 0300.0426 0300.0426 0300.0435 0300.0455 0330.0355 0330.0355 0330.0400 0330.0415 0330.0445 0330.0445 0330.0440 0330.04500 0330.0550 0330.0550 0330.0550 0330.0550	R. Portugal R. Kiev R. Australia V. of Free China R. Prague R. Peking RAE, Argentina Radiobrás, Brazil TIFC Costa Rica R. Baghdad R. Uganda R. RSA R. Cultural, Guatemala R. RXA R. Cultural, Guatemala R. VOA R. Tirana Austrian Radio R. Australia R. Berlin International R. Korea BBC R. Finland AWR Guatemala R. Habana Cuba V. of Greece RAJ, Italy V. of Yerevan
10:00-10:30 p.m. 10:00-10:30 p.m. 10:00-10:30 p.m. 10:00-10:50 p.m. 10:00-10:55 p.m. 10:00-10:55 p.m. 10:00-11:55 p.m. 10:00-11:00 p.m. 10:00-11:00 p.m. 10:00-11:00 p.m. 10:00-11:26 p.m. 10:00-11:26 p.m. 10:00-11:30 p.m. 10:00-11:30 p.m. 10:00-11:30 p.m. 10:30-10:55 p.m. 10:30-11:55 p.m. 10:30-11:15 p.m. 10:30-11:15 p.m. 10:30-11:45 p.m. 10:30-11:10 p.m. 10:50-11:10 p.m. 10:51-10:58 p.m.	0300.0330 0300.0330 0300.0350 0300.0355 0300.0355 0300.0400 0300.0400 0300.0400 0300.0400 0300.0400 0300.0415 0300.0426 0300.0430 0300.0435 0330.0455 0330.0450 0330.0415 0330.0445 0330.0445 0330.0445 0330.0445 0330.0445 0330.0445 0330.0445 0330.0445 0330.0445 0330.0445	R. Portugal R. Kiev R. Australia V. of Free China R. Prague R. Peking RAE, Argentina Radiobrås, Brazil TIFC Costa Rica R. Baghdad R. Uganda R. Baghdad R. Uganda R. Cultural, Guatemala HRVC, Honduras VOA R. Tirana Austrian Radio R. Australia R. Berlin International R. Korea BBC R. Finland AWR Guatemala R. Habana Cuba V. of Yerevan R. Budapest
10:00-10:30 p.m. 10:00-10:30 p.m. 10:00-10:30 p.m. 10:00-10:50 p.m. 10:00-10:55 p.m. 10:00-10:55 p.m. 10:00-11:55 p.m. 10:00-11:00 p.m. 10:00-11:00 p.m. 10:00-11:00 p.m. 10:00-11:16 p.m. 10:00-11:30 p.m. 10:00-11:30 p.m. 10:00-11:30 p.m. 10:30-11:55 p.m. 10:30-11:55 p.m. 10:30-11:55 p.m. 10:30-11:55 p.m. 10:30-11:55 p.m. 10:30-11:55 p.m. 10:30-11:10 p.m. 10:30-11:10 p.m. 10:30-11:10 p.m. 10:30-11:10 p.m. 10:30-11:10 p.m. 10:30-11:10 p.m. 10:30-11:10 p.m. 10:30-11:10 p.m. 10:51-10:58 p.m. 11:00-11:15 p.m.	0300.0330 0300.0330 0300.0350 0300.0355 0300.0355 0300.0400 0300.0400 0300.0400 0300.0400 0300.0415 0300.0435 0300.0435 0300.0435 0300.0435 0300.0435 0300.0430 0300.0430 0330.045 0330.0445 0330.0400 0330.0600 0330.0445 0330.0445 0330.0415 0350.0415	R. Portugal R. Kiev R. Australia V. of Free China R. Prague R. Peking RAE, Argentina Radiobrás, Brazil TIFC Costa Rica R. Baghdad R. Uganda R. Uganda R. RSA R. Cultural, Guatemala HRVC, Honduras VOA R. Tirana Austrian Radio R. Australia R. Berlin International R. Korea BBC R. Finland AWR Guatemala R. Habana Cuba V. of Greece RAI, Italy V. of Yerevan R. Budapest R. Japan
10:00-10:30 p.m. 10:00-10:30 p.m. 10:00-10:30 p.m. 10:00-10:50 p.m. 10:00-10:55 p.m. 10:00-10:55 p.m. 10:00-11:55 p.m. 10:00-11:00 p.m. 10:00-11:00 p.m. 10:00-11:00 p.m. 10:00-11:26 p.m. 10:00-11:26 p.m. 10:00-11:30 p.m. 10:00-11:30 p.m. 10:00-11:30 p.m. 10:30-10:55 p.m. 10:30-11:55 p.m. 10:30-11:15 p.m. 10:30-11:15 p.m. 10:30-11:45 p.m. 10:30-11:10 p.m. 10:50-11:10 p.m. 10:51-10:58 p.m.	0300.0330 0300.0330 0300.0350 0300.0355 0300.0355 0300.0400 0300.0400 0300.0400 0300.0400 0300.0400 0300.0415 0300.0435 0300.0435 0330.0455 0330.0455 0330.0400 0330.0445 0330.0445 0330.0445 0330.0445 0330.0445 0330.0445 0330.0445 0330.0445 0330.0445 0330.0445 0330.0445 0330.0445 0330.0445	R. Portugal R. Kiev R. Australia V. of Free China R. Prague R. Peking RAE, Argentina Radiobrås, Brazil TIFC Costa Rica R. Baghdad R. Uganda R. Baghdad R. Uganda R. Cultural, Guatemala HRVC, Honduras VOA R. Tirana Austrian Radio R. Australia R. Berlin International R. Korea BBC R. Finland AWR Guatemala R. Habana Cuba V. of Yerevan R. Budapest
10:00-10:30 p.m. 10:00-10:30 p.m. 10:00-10:30 p.m. 10:00-10:50 p.m. 10:00-10:55 p.m. 10:00-10:55 p.m. 10:00-11:55 p.m. 10:00-11:00 p.m. 10:00-11:00 p.m. 10:00-11:00 p.m. 10:00-11:16 p.m. 10:00-11:30 p.m. 10:00-11:30 p.m. 10:00-11:30 p.m. 10:30-11:55 p.m. 10:30-11:55 p.m. 10:30-11:55 p.m. 10:30-11:55 p.m. 10:30-11:55 p.m. 10:30-11:55 p.m. 10:30-11:10 p.m. 10:30-11:10 p.m. 10:30-11:10 p.m. 10:30-11:10 p.m. 10:30-11:10 p.m. 10:30-11:10 p.m. 10:30-11:10 p.m. 10:30-11:10 p.m. 10:51-10:58 p.m. 11:00-11:15 p.m.	0300.0330 0300.0330 0300.0350 0300.0355 0300.0355 0300.0400 0300.0400 0300.0400 0300.0400 0300.0415 0300.0435 0300.0435 0300.0435 0300.0435 0300.0435 0300.0430 0300.0430 0330.045 0330.0445 0330.0400 0330.0400 0330.0500 0330.0400 0330.0400 0330.0415 0350.0415 0400.0415	R. Portugal R. Kiev R. Australia V. of Free China R. Prague R. Peking RAE, Argentina Radiobrás, Brazil TIFC Costa Rica R. Baghdad R. Uganda R. Uganda R. RSA R. Cultural, Guatemala HRVC, Honduras VOA R. Tirana Austrian Radio R. Australia R. Berlin International R. Korea BBC R. Finland AWR Guatemala R. Habana Cuba V. of Greece RAI, Italy V. of Yerevan R. Budapest R. Japan
10:00-10:30 p.m. 10:00-10:30 p.m. 10:00-10:30 p.m. 10:00-10:50 p.m. 10:00-10:55 p.m. 10:00-10:55 p.m. 10:00-11:55 p.m. 10:00-11:00 p.m. 10:00-11:00 p.m. 10:00-11:20 p.m. 10:00-11:20 p.m. 10:00-11:20 p.m. 10:00-11:20 p.m. 10:00-11:30 p.m. 10:00-11:55 p.m. 10:30-10:55 p.m. 10:30-11:55 p.m. 10:30-11:30 p.m. 10:30-11:30 p.m. 10:30-11:30 p.m. 10:30-11:15 p.m. 10:30-11:10 p.m. 10:30-11:10 p.m. 10:30-11:10 p.m. 10:30-11:10 p.m. 10:30-11:10 p.m. 10:30-11:10 p.m. 10:30-11:10 p.m. 10:30-11:10 p.m. 10:50-11:10 p.m. 10:50-11:10 p.m. 11:00-11:15 p.m. 11:00-11:13 p.m.	0300.0330 0300.0330 0300.0350 0300.0355 0300.0355 0300.0400 0300.0400 0300.0400 0300.0400 0300.0400 0300.0400 0300.0415 0300.0455 0330.0455 0330.0400 0330.0400 0330.0400 0330.0400 0330.0400 0330.0400 0330.0400 0330.0400 0330.0400 0330.0400 0330.0400 0330.0400 0330.0500 0330.0400 0340.0347 0350.0415 0400.0415	R. Portugal R. Kiev R. Australia V. of Free China R. Prague R. Peking RAE, Argentina Radiobrås, Brazil TIFC Costa Rica R. Baghdad R. Uganda R. RSA R. Cultural, Guatemala HRVC, Honduras VOA R. Tirana Austrian Radio R. Berlin International R. Berlin International R. Korea BBC R. Finland AWR Guatemala R. Habana Cuba V. of Greece RAI, Italy V. of Yerevan R. Bucharest R. Japan R. Bucharest
10:00-10:30 p.m. 10:00-10:30 p.m. 10:00-10:30 p.m. 10:00-10:50 p.m. 10:00-10:55 p.m. 10:00-10:55 p.m. 10:00-11:55 p.m. 10:00-11:00 p.m. 10:00-11:00 p.m. 10:00-11:00 p.m. 10:00-11:26 p.m. 10:00-11:26 p.m. 10:00-11:26 p.m. 10:00-11:30 p.m. 10:30-11:55 p.m. 10:30-11:55 p.m. 10:30-11:55 p.m. 10:30-11:45 p.m. 10:30-11:10 p.m. 10:50-11:10 p.m. 10:50-11:10 p.m. 11:00-11:15 p.m. 11:00-11:15 p.m. 11:00-11:130 p.m.	0300-0330 0300-0330 0300-0350 0300-0355 0300-0355 0300-0400 0300-0400 0300-0400 0300-0400 0300-0400 0300-0430 0300-0430 0300-0430 0300-0430 0300-0430 0300-0430 0300-0430	R. Portugal R. Kiev R. Australia V. of Free China R. Prague R. Peking RAE, Argentina Radiobrås, Brazil TIFC Costa Rica R. Baghdad R. Uganda R. Roat R. Cultural, Guatemala HRVC, Honduras VOA R. Tirana Austrian Radio R. Australia R. Berlin International R. Korea BBC R. Finland AWR Guatemala R. Habana Cuba V. of Yerevan R. Budapest R. Japan R. Bucharest R. Canada International
10:00-10:30 p.m. 10:00-10:30 p.m. 10:00-10:30 p.m. 10:00-10:50 p.m. 10:00-10:55 p.m. 10:00-10:55 p.m. 10:00-11:55 p.m. 10:00-11:00 p.m. 10:00-11:00 p.m. 10:00-11:00 p.m. 10:00-11:15 p.m. 10:00-11:15 p.m. 10:00-11:15 p.m. 10:30-11:15 p.m. 11:00-11:15 p.m. 11:00-11:15 p.m. 11:00-11:15 p.m. 11:00-11:13 p.m.	0300-0330 0300-0330 0300-0350 0300-0355 0300-0355 0300-0355 0300-0400 0300-0400 0300-0400 0300-0415 0300-0426 0300-0430 0300-0430 0300-0415 0330-0455 0330-0455 0330-0455 0330-0455 0330-0455 0330-0455 0330-0455 0330-0455 0330-0415 0400-0415	R. Portugal R. Kiev R. Australia V. of Free China R. Prague R. Peking RAE, Argentina Radiobrás, Brazil TIFC Costa Rica R. Baghdad R. Uganda R. RSA R. Cultural, Guatemala HRVC, Honduras VOA R. Tirana Austrian Radio R. Justralia R. Berlin International R. Korea BBC R. Finland AWR Guatemala R. Habana Cuba V. of Greece RAI, Italy V. of Verevan R. Budapest R. Japan R. Bucharest R. Canada International R. Norway
10:00-10:30 p.m. 10:00-10:30 p.m. 10:00-10:30 p.m. 10:00-10:50 p.m. 10:00-10:55 p.m. 10:00-10:55 p.m. 10:00-11:55 p.m. 10:00-11:00 p.m. 10:00-11:00 p.m. 10:00-11:00 p.m. 10:00-11:26 p.m. 10:00-11:26 p.m. 10:00-11:26 p.m. 10:00-11:30 p.m. 10:30-11:55 p.m. 10:30-11:55 p.m. 10:30-11:55 p.m. 10:30-11:45 p.m. 10:30-11:10 p.m. 10:50-11:10 p.m. 10:50-11:10 p.m. 11:00-11:15 p.m. 11:00-11:15 p.m. 11:00-11:130 p.m.	0300-0330 0300-0330 0300-0350 0300-0355 0300-0355 0300-0400 0300-0400 0300-0400 0300-0400 0300-0400 0300-0430 0300-0430 0300-0430 0300-0430 0300-0430 0300-0430 0300-0430	R. Portugal R. Kiev R. Australia V. of Free China R. Prague R. Peking RAE, Argentina Radiobrås, Brazil TIFC Costa Rica R. Baghdad R. Uganda R. Roat R. Cultural, Guatemala HRVC, Honduras VOA R. Tirana Austrian Radio R. Australia R. Berlin International R. Korea BBC R. Finland AWR Guatemala R. Habana Cuba V. of Yerevan R. Budapest R. Japan R. Bucharest R. Canada International

	11845, 9605, 6015	
	11800, 9575	
•	15582, 11637, 9815, 21710 5960, 17820, 9755	
	11975, 9730	
	11990, 9740, 9540, 7345, 5930	
	17855, 17680, 15120	
	15570, 15375 17890, 15345, 11825	
	21740, 17795	
	11930, 11725	
•	9715	
	3285, 834 15105, 11865, 9565, 9545, 6145,	
·	6100, 6085, 6040	
	11730, 9655, 9515	
	9770, 5945	
	9750, 7120 17710, 15220, 11910, 9835,	
	9585, (Wed., Fri. only)	
	11940, 11840, 11735,	
	9690, 9570, 5990	
	21640, 17825, 17725, 15235 15305, 11715, 9725, 6135	
	17755	
	15582, 11637, 9815	
	11940, 9655, 5960	
	15175, 9595, 9590 (Mon. only) 17710, 15220, 11910, 9835,	
	9585, 6000 (not Mon.)	
	15120, 11815, 9525, 7270, 7145,	
	6135, 6095 (length varies)	
	15155, 11900, 9610, 9585	
	17680, 15230, 15120 15290	
	12050, 9475	
	12030, 11770, 11750, 11720,	
	9700, 9665, 9600, 9530 t	
۸	21570, 17765, 9755, 6030	
á	21590, 17835, 21745 t 15240, 6035, 15752-SSB	
	10869-SSB (TueSat.)	
3	9750, 7120	
	15375 1	
	11705, 9695 t 11975, 9730	
À	9590, 6165	
Ą	11750, 9580, 9410, 7325,	
4	6175, 6120, 5975 15155, 9745, 11910, 26020	
È.	17755	
3	17710, 15220, 11910, 9835,	
	9585, 6000	
2	15120, 11815, 9525, 7270, 7145,	
4	6135, 6095 (length varies) 11940, 11845, 9655, 9535, 5960	
ŝ	11925, 15125	
3	17870, 15180, 11735, 11715, 9655	
	15260 (Fri.)	
3	17890, 15270, 11825 11990, 9740, 9540, 7345, 5930	
3	17680, 15120, 15230	
5	9690 (Tue-Sat)	
2	15290 t	
0000	9645, 5055, (Mon. 0235-0435) 1 1935	
3	15325 (irregular)	
3	11900, 9585, 7270, 5980, 4990	
8 3	3300 (Mon. 0030-) 4820	
Ą	17865, 15240, 9670, 5995	
В	7300, 6200	
0	9770, 5945	
3	21740, 21680, 17890, 17870, 17795, 17725	
3	11975, 11890, 11840	
C	15570	
A	9410, 6175, 5975	
	15430, 15400 5980 t	
A	11760, 11725	
В	11730, 9650, 9515	
C	11905, 17795, 15330	
С	17870, 15405, 15180	
8	(Sun, Wed, Thu, Sat) 17710, 15220, 11910, 9835, 9585,	
	6000, (Wed. & Fri) (Mon. to 0430)	
C	17755	
С	11940, 11840, 11735, 9690, 9570, 5990	
A	11845, 9655, 9535, 5960	
В	11895 (Mon. only)	
С	4855, 3265	-

В

ACBBC

CB

A

A C

R

B

R

C

£

A C

A

A B

8

C B B A B A B A

B

0

£

A



AMAZING
DEVICES
((((PHASERS))))))

PPF-1 PHASER PAIN FIELD - This device recently devel-PPF-1 PPASEH PAIN FIELD — This device recently devel-oped and patented in our tabls is being evaluated by law enforce-ment agencies for (tot and crowd control. It is now available but soon will come under the jurisdiction of weapons and infernat machine control making it unavailable to the public. The device is hand-held and looks like a BUCK ROGERS ray gun. It is hazar-down the device with discound with the source of the public. PPF.1 \$15.00

PPF-1 PLANS 315.00 IPG-1 INVISIBLE PAIN FIELD GENERATOR — This amazing, simple hand-held device is about the size of a pack of cligarettes and generates a directional field of moderate to inten-sive pain in the lower part of i the head up to a range of 50° De-vice is simple and economical to make. IPG-1: PLANS \$8.00 IPG-1K ALL PARTS \$39.50 IPG-10 ASSEMBLE0&TESTE0 FOR ANIMAL CONTROL \$49.50

- LASERS -

RUBY LASER RAY PISTDL — Produces highly intense red beam, capable of burning. A hazardous device: PLANS, PARTS, SOURCES \$15.00 HIGH POWERED CARBON DIOXIOE BURNING AND CUTTING. Complete plans and all parts sources \$15.00 SOLIO STATE IR 12 WATTS with built in power supply plans. \$8.00 Complete kit with collimator \$74.00 \$7.00

7 SECURITY SNP-2. SNOOPER PHONE — Dial home or office phone while on vacation activating sensitive mike without phone ringing, Excellent property protection and Intrusion device. SNP2 PLANS \$7.00 SNP20 ASSEMBLED AND TESTED \$49.50 SNP20 ASSEMBLED AND TESTED \$49.50 LONG RANGE XMTR PLANS. \$8.00 SEE-IN-THE-DARK PLANS \$8.00 DIRECTIONAL SHOTGUN MIKE PLANS \$7.00 SUPER SENSITIVE PARABOLIC MIKE PLANS \$7.00 SOUND & TELEPHONE OPERATED TAPE RECORDER-\$8.00 CATALOG ON PLANS, KITS & FINISHED UNITS \$1.00 nd check or money order to SCIENTIFIC SYSTEMS, Dept. Q11, Box 716 AMHERST, N.H. 03031

The best things in life are stil Like Speakerlab's new catalog.

The 1980 Speakerlab catalog is loaded with information, specs & full color pictures of our speaker kits, (from 10" high to massive corner systems), raw speakers, hi-fi systems & accessories.



11:00-11:55 p.m.	0400-0455	R. Peking	в
11:00-12:00 p.m.	0400-0500	R. Australia	B
11:00 p.m1.00 a.m.		R. Moscow World Service	В
11:00 p.m3:00 a.m.	0400.0800	R. Moscow	В
1. 2. 2. 2.			
11:05-11:50 p.m.	0405-0450	FEBA, Seychelles	С
11:30-11:55 p.m.	0430-0455	Austrian R.	В
11:30-12:00 p.m.	0430-0500	Swiss R. International	В
11:30-12:00 p.m.	0430-0500	R. Sofia	В
11:30 p.m2:00 a.m.	0430-0700	AFRTS-Washington	A
11:45 p.m. 12:45 a.m.	0445-0545	BBC	A
11:55 p.m1:00 a.m.	0455-0600	V. of Nigeria	С
12:00-12:15 a.m. 12:00-12:15 a.m.	0500-0515	Kol Israel	B
12:00-12:30 a.m.	0500-0515 0500-0530	R. Japan R. Portugal	CB
12:00-1:00 a.m.	0500-0600	WYFR, Family R.	A
12:00-1:00 a.m.	0500-0600	R. Australia	c
12100 1100 0.00	0000 0000	n. Australia	U
12:00-2:00 a.m.	0500-0700	HCJB, Ecuador	в
12:00-3:00 a.m.	0500-0800	R. Kuwait	C
12:00-5:00 a.m.	0500-1000	V. of Cuba	В
12:15-1:15 a.m.	0515-0615	Spanish Foreign R.	В
12:22-12:30 a.m.	0522-0530	UN Radio	Α
12:30-12:50 a.m.	0530-0550	V. of Germany	Α
12:30-1:25 a.m.	0530-0625	R. Nederland	В
12:45-1:00 a.m. 12:45-1:00 a.m.	0545-0600	Vatican R.	C
12:45-2:30 a.m.	0545-0600	UN Radio BBC	A
12.45.2.50 d.m.	0040-0730	DOL	В
1:00-1:15 a.m.	0600-0615	R, Japan	С
1:00-1:30 a.m.	0600-0630	V. of Germany	c
1:00-1:30 a.m.	0600-0630	R. Norway	В
1:00-1:30 a.m.	0600-0630	R. Australia	c
1:00-2:00 a.m.	0600-0700	RAE, Argentina	С
1:00-2:00 a.m.	0600.0700	R. RSA	С
1:00-6:00 a.m.	0600-1100	HCJB, Ecuador	С
1:15-1:30 a.m.	0615-0630	R. Canada International	8
1:25-3:00 a.m.	0625-0800	TWR, Monte Carlo	В
1:25-3:55 a.m.	0625-0855	V. of Malaysia	С
1:30-2:00 a.m. 1:30-2:00 a.m.	0630-0700	R. Australia	B
1:30-3:00 a.m.	0630-0700 0630-0800	Radio Polonia R. Habana Cuba	B
1:40-7:15 a.m.	0640-1215	R. New Zealand	c
1:45-2:00 a.m.	0645-0700	R. Canada International	B
			0
1:45-2:00 a.m.	0645-0700	UN Radio	А
1:57-4:55 a.m.	0657-0955	V. of Philippines	С
2:00-2:15 a.m.	0700-0715	R. Japan	С
2:00-2:30 a.m.	0700-0730	Swiss Radio Int.	С
2:00-3:00 a.m.	0700-0800	Xandir Malta	С
2:00-3:00 a.m.	0700-0800	V. of Vietnam	С
2:00-4:00 a.m.	0700-0900	AFRTS	C
2:00-4:00 a.m. 2:07-2:15 a.m.	0700-0900 0707-0715	R. Australia UN Radio	B
2:30-3:25 a.m.	0730-0825	R. Nederland	A B
2:30-3:00 a.m.	0730-0825	R. Korea	B
2:30-4:00 a.m.	0730-0900	BBC	B
2:30-6:30 a.m.	0730-1130	Solomon Isl. Broadcasting	C
2:37-2:45 a.m.	0737-0745	UN Radio	A
2:45-4:30 a.m.	0745-0930	KTWR, Guam	В
2:55 a.mfade	0755	Action Radio, Guyana	С
3:00-3:15 a.m.	0800-0815	R. Japan	В
3:00-3:15 a.m.	0800-0815	UN Radio	Α
2.204.25	0020 0025	O. Mada da ad	0

0830-0925 R. Nederland

0830-1000 FEBC, Philippines

17680, 15230 15120 21740, 21650, 21680, 21525, 17890, 17870, 17795, 17755, 17725, 15240, 15160 12060, 11920, 11735, 11720, 9665 15180, 15100, 12050, 12000, 11720, 11690, 9710 11850 t 12015 11715 9725 11750 t 17765, 15430, 15330, 9755, 6030 15070, 9510, 6175, 5975 15119, 15185, 7255 21710, 15582, 15105, 11638 15270 11925, 9575 9705 21680, 17890, 17870, 17725, 15240, 15160 9745, 6095, 11915, 26020 21545 t 600 11880, 9630 9540, 6055 (Tue.-Sat.) 11905, 11705, 9650, 9545, 6100, 5960 9715,6165 6190 or 6210 9540, 6055 (Tue.-Sat.) 15070, 11955, 11860, 9640, 9510 6175 15270 17875, 15275, 11905, 11765, 9700 9645 (Mon. only) 21680, 21525, 17870, 17795, 17725, 17755, 15240, 15160 9690 (Tue.-Sat.) 21535, 17780, 15220 11900, 6135, (0700-1030 also 9745) 11960, 11825, 9760, 9590, 6140 (Mon-Fri) 9495 t (Sun. to 1000) 15295, 12350, 9750 21680, 17870, 17725, 15240, 15145 9675, 7270 9525 11945 (from 1045, also 6105) 11960, 11825, 9760, 9590, 6140 (Mon-Fri) 15125, 11735 11950 9579 15270 21520, 15305, 9535, 6165 9670 or 9550 t (Sat. only) (irregular) 7512, 9840, 6383 21670 21680, 17725, 15145, 11740, 9570 17815, 15195 (Tue. Sat.) 9770, 9715 11810, 9870 15070, 11955, 9640, 9510 9545 or 5020 17815, 15195 11840 5950 9505 17860, 15235, 15125, 11735 9715 11765 or 11890

Explanatory Notes.

3:304:25 a.m.

3:30-5:00 a.m.

1. Times in first column are CDT. For ADT add 2 hours, EDT, add 1 hour. MDT, subtract 1 hour. PDT, subtract 2 hours. Days of week are in GMT. (Certain broadcasts from Belgium, France, East Germany, Hungary and Vatican are 1 hour earlier until Sept. 28).

2. Quality, A-strong signal and very reliable reception, B-regular reception. C-occasional reception under favorable conditions. D-rarely audible. These ratings are for locations in the central USA. European and African stations are in general, more reliably received in eastern North America. Asian and Pacific stations are more reliably received in western North America. North American stations are received well except in areas too close to the transmitter site.

3. The information in this listing is correct to press time. However, frequencies and schedules are constantly changing. Listen to "DX Digest" on R. Canada International for late changes, Sunday at 1807; 1915 (to Europe); 2015; GMT Mondays at 0006 and 0406. 4. R.-Radio; V.-Voice

t = frequent changes

Operation Assist

If you need information on outdated or rare equipment—a schematic parts list, etc —another reader might be able to assist Simply send a postcard to Operation Assist POPULAR ELECTRONICS 1 Park Ave. New York, NY 10016 For those who can help readers, please respond directly to them They II appreciate it (Only those items regarding equipment not available from normal sources are published)

Westrex 9B2 transceiver and power supply 901B. Need operating manual and schematic. Richard G. Johnson, 405 Hilltop Road, Paoli. PA 19301.

Telegulpment D52 oscilloscope. Need schematic and calibration manual. Arturo Misanes, 90-17 179th Place, Jamaica, NY 11432.

RCA model #167-B test oscillator. Need schematic and operating instructions. Guy Edwards, 104 Hancock, San Francisco, CA 94114.

Lavole model LA 239A-ITX oscilloscope. Need schematic, service manual, or any available data. K.V. Taylor, 844 West Hillsdale Blvd., San Mateo, CA 94403.

Knight model KG-790 recorder, Teac #A-20 cassette and JVC-Nivico CHR-250UB recorder. Need service and maintenance manuals. C. T. Huth, 146 Schonhardt, Tiffin, OH 44883.

Electro Instruments model 883 digital multimeter. Need schematic and manual. Neil Feiereisel, 414 E. Knob Hill Dr., Arlington Hts., IL 60004.

Laboratory for Electronics model 401 oscilloscope. Need schematics and manual. Gary Foss, 1911A W. 38th, Austin, TX 78731.

Conar model 250 oscilloscope. Need schematic. Jim Marinell, 3174 Colony Lane, Plymouth Meeting, PA 19462.

Jackson Electrical Instrument Co., tube tester, model 648 tube tester. Need charts. John N. West, 517 South B St., Arkansas City, KS 67005.

Precision model 912 tube tester. Need schematic and operating manual. Guy Edwords, 104 Hancock, San Francisco. CA 94114.

Weskit model BN-1 radio transceiver. Need schematic. Max R. Otto, 733 West Benton St., Iowa City, IA 52240.

Pilot model 525 stereo receiver. Need schematic. Richard Berner, 12 Doris Lane, Middletown, NJ 07748.

Mercury model 1101 tube tester. Need operating instructions and schematic. Frank Schofield, 37 Leonard St., Smithtown, NY 11787.

RCA model AR-594 radio 44. Need schematic and operations manual. Brian Taussig, 196 E. Lassen Avenue, Chico, CA 95926.

U.S. Army Signal Corps. BC-603-DM radio receiver. Need operation manual or any available information. George Kelm, Box 160, Yap Island, Guam 96943.

Hickock models OS121C/USM-140 oscilloscope, MX30788/ USM horiz, plug-in and MX2930/USM dual trace plug-in. Need manuals and schematics. David Grause, 6800 Betts Ave, Cincinnati, OH 45239.

Precision Radiation Instruments model 107B geiger counter and Harman Kardon model T120 receiver. Need schematics, service manuals and operation manuals. William Johnston, 2513 Cleveland ay, Bakersfield, CA 93304.

Precision Radiation Instruments model 107B professional geiger counter. Need service manual, schematic, parts list. Rudy Vener, 7 Old Hyde Rd, Weston, CN 06883.

Knight-Kit model KG-400 stereo amplifier. Need schematic and service manual. Francis Lentricchia, 3779 Barnes Hill Rd., Horseheads, NY 14845.

Globe Electronics scout deluxe AM/CW transmitter. Need schematic and operation manual. Michael Nadeau, 28 King St., Waterville, ME 04901.

Solar model CF capacitor analyzer. Need operating and service manuals. E.J. Homa, 2936 5th St., Muskegon Hts, Mi 49444.

Hy-Gain 10 channel acanner chassis programmable. Need schematic and any information available. Glen P. Bauer, 4756 Sherwood Drive, Indian River, MI 49749.

001	OBER	4000

This bright new product is an amazing step forward in remote control.



Now you can turn on or off a lamp, television, radio, stereo or any other electrical appliance ... without wires or batteries!!

That's right, Sonic Switch works on thumb power. Pressing the transmitter button forces a rush of high speed air through a specially designed Sonic generator. When these high frequency waves from the transmitter reach the receiver, it instantly responds by turning the appliance on or off.

If you can plug in a lamp you can install the Sonic Switch! The receiver plugs into any standard outlet and the appliance plugs into the receiver. That's it! Now you are ready for the convenience and comfort of remote control by Sonic Switch.

The Sonic Switch is the lightest and most energy-efficient unit available today. The Sonic Switch will operate up to 50 feet and control appliances up to 300 watts.

Order now and start enjoying the comfort of low cost efficient remote control. To order by phone, please call our toll free number: **800-227-1617**, ext. **420**; California Residents: **800-772-3545**, ext. **420**. Or, mail the attached coupon to: K & Z Electronics, Inc., 12307 Hill Country Dr., Poway, CA 92064.

Distributor inquiries invited.

		714-578-0110
K & Z E	Electronics,	Inc.
12307 Hill Count	ry Drive / Powa	y, CA 92064

Please send mefully assembled Sonic Switches
at \$19.95 each; Send me Kits at \$15.95 each.
Enclose additional \$2.00 ea. for shipping & handling.
Check VISA MasterCharge
(Interbank #)
Credit Card # Expires
Signature
Name (print)
Address
City, State, Zip Calif, Res. add 6% sales tax.

alif.	Res.	add	6%	sales	tax.	i
						ĉ

(Minimum Drder-10 Tapes) MAXELL Construction (50 UDXL-11 or 1 2.49 (50 SA (Cr) 2.19 (50 SA (Cr) 2.19 (50 SA (Cr) 2.19 (50 AG (Cr) 2.19	BLANK TAPES	RECORDS
2.60 UD XL-11 or 1 2.49 All 7.80 List Duly 4.55 2.90 SA (Cr) 2.99 2.60 SA (Cr) 2.19 3.60 SA (Cr) 2.19 3.60 Fr (AAA) 9.99 Audio Technica AT14-5.0. 102.99 Audio Technica AT12-5.0. 102.99 Stanton 681 EEE 5.09 Stanton 681 EEE 5.09 Prickering XSV4000 6.39 Prickering XSV4000 6.39 Senheizer MD-320 5.99 Kos Pro 4AAA 49.99 Kos Pro 4AAA 9.99 Kos		ENTIRE SCHWANN CATALOG
2.60 UD XL-11 or 1 2.49 All 7.80 List Duly 4.55 2.90 SA (Cr) 2.99 2.60 SA (Cr) 2.19 3.60 SA (Cr) 2.19 3.60 Fr (AAA) 9.99 Audio Technica AT14-5.0. 102.99 Audio Technica AT12-5.0. 102.99 Stanton 681 EEE 5.09 Stanton 681 EEE 5.09 Prickering XSV4000 6.39 Prickering XSV4000 6.39 Senheizer MD-320 5.99 Kos Pro 4AAA 49.99 Kos Pro 4AAA 9.99 Kos		ROCK, JAZZ, R&B
E-90 UD TOK C-90 SA (Cr) 2.99 C-80 SA (Cr) 2.99 PHONO CARTRIDGES Taper-Casento or B-Track add .40 Shure V15 Type IV 89.99 Shure W15 Type IV 89.99 Shure W15 Type IV 89.99 Audio-Technica AT14-SA. 49.99 Audio-Technica AT12-SA. 49.99 Audio-Technica AT12-SA. 49.99 Santon 881 EES Stanton 881 EES 56.99 Pickering XSV4000 68.99 Pickering XSV4000 68.99 Pickering XSV4000 75.99 Sannton 681 EES 56.99 Pickering XSV4000 75.99 Audio-Technica ATH-7. 99.99 SANYO SPECIAL HEADPHONES K20 Indash 129.94 Kosa HVXLC 48.99 Audio-Technica ATH-7. 99.99 SANYO SPECIAL H20 A JENSEN R430 Indash Casente	C-60 UDXL-II or I	All 7.64 List Only 4.85
2-90 34 (27) 2-93 2-80 3A (27) 2-93 2-80 3A (27) 2-93 2-80 3A (27) 2-93 2-80 3A (27) 2-93 Shure W-15 Type IV. 89.99 Shure W-15 Type IV. 89.99 Shure W-15 Type IV. 89.99 Shure W-16 Type II. 67.99 Shure W-16 50. 102.99 Audio-Technica AT14-SA. 49.99 Audio-Technica AT14-SA. 49.99 Stanton 6815 ES. 77.99 Stanton 6815 ES. 77.99 Stanton 6815 ES. 77.99 Prekering XSV4000 68.99 Prickering XSV4000 68.99 Prickering XSV4000 68.99 Prickering XSV4000 75.99 Sanhvo BY 64AA. 49.99 Koas PV 64AA. 49.99 Koas PV 64AA. 49.99 Koas PV 64AA. 49.99 Sanhvo BY 624 7.99 Sanhvo BY 624 7.99 Subritiser H0-210 7.99 CAS Provet Ana. 49.99 Koas PV 64AA 49.99 Koas PV 64AA <td>6-90 UD 2.79 TOK</td> <td>All 8.99 List. Only 6.35</td>	6-90 UD 2.79 TOK	All 8.99 List. Only 6.35
2:90.0 2:49 PHONO CARTRIDGES Shure V15 Type IV. 99.99 Shure V15 Type IV. 99.99 Shure V15 Type IV. 99.99 Shure W15 Type IV. 99.99 Audio: Technica AT14:SA. 49.99 Audio: Technica AT12:SA. 77.99 Stanton 881 EE 56.99 Pickering XSV4000 68.99 Pickering XSV4000 68.99 Pickering XSV4000 75.99 Sannton 811 EE 75.99 Santon 821 EEE 75.99 Audio-Technica ATH-7. 99.99 DEALUPUNKT	C-90 SA (Cr)	Tapes-Gassette or 8-Track and .40
PHONO CARTRIDGES Shure V15 Type IV. 89.99 Shure V15 Type IV. 89.99 Shure W37.HE 53.99 Shure W37.HE 53.99 Audio Technica AT14.SA. 49.99 Audio Technica AT14.SA. 49.99 Stanton B81S 77.99 Stanton B81E EES 509 Prickering XSV000 68.99 Ros Pro AAA. 49.99 Kos Pro AAA. 49.99 Ros Pro AAA. 49.99 Sannhoizer HD 420 52.93 Audio Technica ATH-7. 99.99 Senheizer HD 420 52.93 Audio Technica ATH-7. 99.99 Car Streac	C-60 SA (Cr) 2.19 C-90 AD 2.49	
Shure V-15 Type IV. 99.99 Shure V-15 Type IV. 99.99 Shure M5-HE 53.99 Shure M5-HE 35.99 Audio Technica AT14-SA. 49.99 Stanton 681EE 57.99 Stanton 681EE 49.99 Fickning XSV4000 68.99 Prekering XSV4000 68.99 Prekering XSV4000 59.99 Audio Technica ATH-7. 99.99 Mcos HVXLC 48.99 Audio Technica ATH-7. 99.99 BLAUPUMKT SANA90		
Shure W15 Type H1 HE 67.39 Shure W35 HE 35.99 Shure W35 HE 35.99 Audio-Technica AT14-SA. 49.99 Audio-Technica AT12-SA. 49.99 Audio-Technica AT14-SA. 49.99 Audio-Technica AT12-SA. 49.99 Audio-Technica AT12-SA. 49.99 Santon 8815 Stanton 8815 77.99 Stanton 811EES 6399 Prickering XSV4000 68.99 Pickering XSV4000 68.99 Pickering XSV4000 75.99 Sannton 681 EEE 64.99 Soa HV 0.2025 64.39 Pickering XSV4000 68.99 Pickering XSV4000 75.99 Sannton 681 EEE 67.99 Kos HVALC 48.99 Kos HVALC 48.99 Kos HVALC 75.99 Sanntoise ATH-7 99.99 CHEE CACACLOS UPON RECUEST 172.93 BLAUPUNKT 75.95 Call Indash Cassette 275.95 BLAUPUNKT 75.99 Santos Call Indash Cassette 275.95 Call Indash Cassette 275.95 Call Indash Cassette 275.95	Shure V-15 Type IV 89.99	PIONEER
Shure M95-HE 35.99 At 30E w/AF 50. 125.99 Audio: Technica AT14:SA. 49.99 Audio: Technica AT12:SA. 45.99 Audio: Technica AT12:SA. 45.99 Santon 815 Stanton 815 77.99 Stanton 815 77.99 Stanton 815 69.99 Prickering XSV4000 68.99 Pickering XSV4000 68.99 Pickering XSV4000 75.99 Sannton 811 75.99 Muio: Technica AT1-X.9 75.99 Santon 812 75.99 Pickering XSV4000 75.99 Sannton 81 75.99 Sannton 81 75.99 Sannton 81 75.99 Audio: Technica ATH-7. 99.99 Audio: Technica ATH-7. 99.99 CREE CACALOS UPON RECUEST 172.99 READPHONES 820 Indash Casette 280.99 Santon 82000 Indash Casette 280.99 120.101 Santon 1620 Indash Casette 280.99 120.101	Shure V15 Type III HE 67.99	KPX 9500 Indash 177.95 KP 8500 Indash 142 95
Audio-Technica AT14-SA. 49.99 Audio-Technica AT12-SA. 49.99 Audio-Technica AT12-SA. 49.99 Stanton 881S 77.99 Stanton 881EEE 47.99 Empire 2000 64.99 Protecting XSV4000 68.99 Pickering XSV4000 68.99 Pickering XSV4000 68.99 Pickering XSV4000 68.99 Pickering XSV4000 49.99 Santon 681EEE 49.99 Musico Technica AT1-7 99.99 Musico Technica AT1-7 99.99 Pickering XSV4000 68.99 Sons HVXLC 48.99 Sons HVXLC 48.99 Sannheiser HD-202 52.99 Audio-Technica ATH-7 99.99 CR 20010 Indisch Cassette 272.95 Sannheiser HD-202 52.99 Audio-Technica ATH-7 99.99 CR 20000 Indisch Cassette 273.95 CR 20000 Indisch Cassette	Shure M95-HE	KP 8000 Indash
Stanton 881S 77.99 Stanton 681EES 569 Stanton 681EEES 569 Empire 2000ES 18.99 Pickering XSV4000 68.99 Pickering XSV4000 68.99 Pickering XSV4000 68.99 Pickering XSV4000 49.99 HEADPHONES Koss HVALC 48.99 Sanheiser HD420 52.99 R420 Indesh Casette 28.92.95 R420 Indesh Casette 28.92.95 R420 Indesh Casette 28.92.95 R420 Indesh Casette 28.92.95 R420 Indesh Casette 27.93.95 R420 Indesh Casette 27.95 R420 Indesh Casett	AT-30E w/AT-630 102.99	K E 5000 Indash 249.99 GM-40 Power Amp 40 00
Stanton 881S 77.99 Stanton 681EES 569 Stanton 681EEES 569 Empire 2000ES 18.99 Pickering XSV4000 68.99 Pickering XSV4000 68.99 Pickering XSV4000 68.99 Pickering XSV4000 49.99 HEADPHONES Koss HVALC 48.99 Sanheiser HD420 52.99 R420 Indesh Casette 28.92.95 R420 Indesh Casette 28.92.95 R420 Indesh Casette 28.92.95 R420 Indesh Casette 28.92.95 R420 Indesh Casette 27.93.95 R420 Indesh Casette 27.95 R420 Indesh Casett	Audio-TechnicaAT12-SA . 35.99	GM-120 Power Amp 107.95
Stanton 681 EEE 47.99 Empire 20002 54.99 Ernbrie 20002 54.99 Pickering XSV4000 68.99 Koss Pro 4AAA 49.99 HEADPHONES R430 Indust Cassette 229.95 Sannheiser HD 420 52.99 Audio-Technica ATH-7 99.99 99.99 Stantor Factory Fresh and complete with Manufacturer's Order, Tabeling in Factory Fresh and complete with Manufacturer's Order, Tabeling in Factory Fresh and complete with Manufacturer's Order, Tabeling in Factory Fresh and complete with Manufacturer's Order, Tabeling in Factory Fresh and complete with Manufacturer's Order, Tabeling in Factory Fresh and complete with Manufacturer's Order, Tabeling in Factory Fresh and complete with Manufacturer's Order, Tabeling in Factory Fresh and complete with Manufacturer's Order, Jesters Tabeling Or Credit Card Orders, Perconal Checks are subject to hold for bank clearance. Shipping and Handling cheage statol (Tabeling Fresh and complete with Manufacturer's Order, Jesters Tabeling Or Credit Card Orders, Perconal Checks are subject to hold for bank clearance. Shipping and Handling cheage statol (LP-S, delivery, For all matteri other than to place ordere place and thange trases and order ordere scorpied.	Stanton 881S 77.99	SANYO
Empire 20002 54.99 Empire 20002 54.99 Empire 20005 18.99 Pickering XSV4000 68.99 Pickering XSV4000 49.99 MEDPHONES 84.99 Koss Pro 4AAA 49.99 Sennheiser HD 420 52.99 Audio-Cachina AT H-7. 99.99 PREE CACACLOS UPON REQUENT CR 2001 Indash 275.95 CR 20001 Indash 275.95 <td< td=""><td>Stanton 681 EEE 47.99</td><td>FT 646 Indash 144.99</td></td<>	Stanton 681 EEE 47.99	FT 646 Indash 144.99
Prekering XSV4000 68.99 Prekering XSV4000 68.99 Prekering XSV4000 49.99 Kos FVo 4AAA 49.99 Kos HVALC 48.99 Sannheiser HD430 75.99 Sannheiser HD420 52.99 Audio-Technica ATH-7. 99.99 Description 2000 Indesh 203.99 REE CACALOG UPON REQUEST 127.95 Bannheiser HD420 52.99 Audio-Technica ATH-7. 99.99 Description 2000 Indesh 203.93 Bannheiser HD420 52.99 Reserve full line of PIONEER, TECHNICS, AKAI, B.I.C. & TEAC Home Stareo Equipment as well as PIONEER, JESSEN CLARION, BLAUPUNKT BLAUPUNKT 200.00 Indesh 203.93 BLAUPUNKT 200.00 Indesh 200.00 BLAUPUNKT 200.00 Indesh 200.00 BLAUPUNKT 200.00 Indesh 200.00	Empire 20002 54.99	FTC 6 Indash 80.99
Petkering XSV3000 49,99 HEADPHONES 43.91 Koss Pro 4AA. 49,99 Sennheiser HD 430 75,99 Audio-technica AT H-7. 99,99 PREEC CATALOG UPON REQUEST CR 20000 Indash 275,95 CR 20000 Indash 273,95 CR 20000 Indash 237,95 CR 200	Empire 2000ES. 18.99 Pickering XSV4000 68.99	1490 A
Interventiones 84.20 Indiath Casette	Pickering XSV3000 49.99	JENSEN
Acces HVXLC 48.39 Sennheiser HD-320 52.99 Bancheiser HD-320 52.99 Audio-Technica ATH-7. 99.99 Bancheiser HD-320 52.99 Baudio-Technica ATH-7. 99.99 Car Double HD-320 52.99 Baudio-Technica ATH-7. 99.99 Car Double HD-320 52.99 Baudio-Technica ATH-7. 99.99 Car Double HD-320 52.99 Car Double HD-320 52.90 Car Double HD-320 <t< td=""><td>HEADPHONES</td><td>R-4.30 Indask Cassette</td></t<>	HEADPHONES	R-4.30 Indask Cassette
Sennheiser HD 420 75.99 Sennheiser HD 420 75.99 Sudio-Technica AT H-7. 99.99 Bradio-Technica AT		K-410 Indash Cassette 209.99
Audio-Technice ATH-7. 99.99 CR 20000 Industr 227.99 CR 20000 Industr 20000 Industr 227.99 CR 20000 Industr 20000 Industr 227.99 CR 20000 Industr 20000	Sennheiser HD-430 75.99	H-402 Indash Cassette 172.95 BLAUPUNKT
<text><text><text><text><text></text></text></text></text></text>	Sennheiser HD-420 52.99	
We carry a full line of PIONEER, TECHNICS, AKAI, B.I.C. & TEAG, BLOE MESTER, ELSSEN CLARIOS, CLARIOS, CLARIOS, MISSUBISH, SANAYO, SANAY		
Home Śierzo Equipment as well as PIONEER, JENSEN CLARION, BLAUPUNKT, PANASONIC, CONCORD, MITSUBISHI & SANYO Car Stereo. OPDERING INSTRUCTIONS All marchandise is Factory Fresh and complete with Manufacturer's Waranty. For immediate shupment, and Cartified Chack, Monse ond Experiment Date, Call at Toli-Free Mon-Fri Bak/PM, St 10 MA7PM (Eastern Time) for Cradit Card orders, Penneal Chacks are subject to hold for bank Gearence. Shipping and Handhing charge S350 (Canada, Puerto Rico, Hawaii, Alska S7.00) Allow 512 days for U.P.S. delivery. For all matters other than to place orders plase call us at 212-886 5600. No C.O.D. orders accepted. NY residents must include Sales Tax.	FREE CATALOG	UPON REQUEST
BLAUPUNKT, PANASONIC, CONCORD, MITSUBISHI & SANYO Car Stereos. DEDERING INSTRUCTIONS Mitaness and the is factory Fresh and complete with Manufacturer's Order, Casher's Check on Master Charge or Visit Sand Card Number and Expiration Date). Call ut Toll-Free Mon-Fri 9AM-7PM, Sat 10AM-7PM (Bastern Time) for Credit Card orders, Personal Checks are subject to hold for bank clearance. Shipping and Handling charge 8350 (Canada, Puero Rino, Hewai, Alsaks 37.00 Alford Nor 5-12 days for LP.S. delivery. For all matter other than to piece orders please call us at 212-886 5600. No C.O.D. orders accepted. NY residents mat include Sales Tax. PROFINITION Construction of the Sale Sale Card Card Card Card Card Card Card Card		
All marchandise is Factor Fresh and complete with Manufacturer's Warranty. For immasdiate shipment, send Cartified Chack, Monay order, Casher's Check on Master Charge or Via IS and Card Number and Expiration Date). Call ut Toll-Free Mon-Fri 9 AM-7PM, Sat 10AM-7PM (Eastern Time) for Credit Card orders, Personal Checks are subject to hold for bank clearance. Shipping and Handling charge SL50 (Candad, Peurce Nico, Hewait, Alsaks 37.00) Alfords 1-2 days for U.S. state, Peurce Nico, Hewait, Alsaks 37.00) Alfords 1-2 days for U.S. state State State State State State State State and Handling charges for the Co.O.D. orders secopted. NY residents must include Sales Tax.	BLAUPUNKT, PANASONIC, CO	NCORD MITSUBISHI & SANYO
All policit is not in the bit construct. Shipping and Hindling Shipping SLOD Change, Paetro Hindling, Hawkin, Allaska 57,001 Allows 57,20 and bit with 212-268 6560. In watch other than to place or yre place with with 212-268 6560. In watch other than to place or yre place with with 212-268 6560. In watch other than to place or yre place with with 212-268 6560. In watch other than to place or yre place watch other than the place of the place of the place of the marking the place of the place of the place of the place of the marking the place of the place of the place of the place of the marking the place of the place of the place of the place of the marking the place of the place of the place of the place of the marking the place of the place of the place of the place of the marking the place of the place of the place of the place of the marking the place of the place of the place of the place of the marking the place of the place of the place of the place of the marking the place of the place of the place of the place of the marking the place of the place of the place of the place of the marking the place of the place of the place of the place of the marking the place of the place of the place of the place of the marking the place of the place of the place of the place of the marking the place of the marking the place of the marking the place of th	ORDERING INS	TRUCTIONS
All policit is not in the bit construct. Shipping and Hindling Shipping SLOD Change, Paetro Hindling, Hawkin, Allaska 57,001 Allows 57,20 and bit with 212-268 6560. In watch other than to place or yre place with with 212-268 6560. In watch other than to place or yre place with with 212-268 6560. In watch other than to place or yre place with with 212-268 6560. In watch other than to place or yre place watch other than the place of the place of the place of the marking the place of the place of the place of the place of the marking the place of the place of the place of the place of the marking the place of the place of the place of the place of the marking the place of the place of the place of the place of the marking the place of the place of the place of the place of the marking the place of the place of the place of the place of the marking the place of the place of the place of the place of the marking the place of the place of the place of the place of the marking the place of the place of the place of the place of the marking the place of the place of the place of the place of the marking the place of the place of the place of the place of the marking the place of the place of the place of the place of the marking the place of the place of the place of the place of the marking the place of the marking the place of the marking the place of th	All merchandise is Factory Fresh Warranty. For immeadiate shipme	and complete with Manufacturer's int, send Certified Check, Money
All policit is not in the bit construct. Shipping and Hindling Shipping SLOD Change, Paetro Hindling, Hawkin, Allaska 57,001 Allows 57,20 and bit with 212-268 6560. In watch other than to place or yre place with with 212-268 6560. In watch other than to place or yre place with with 212-268 6560. In watch other than to place or yre place with with 212-268 6560. In watch other than to place or yre place watch other than the place of the place of the place of the marking the place of the place of the place of the place of the marking the place of the place of the place of the place of the marking the place of the place of the place of the place of the marking the place of the place of the place of the place of the marking the place of the place of the place of the place of the marking the place of the place of the place of the place of the marking the place of the place of the place of the place of the marking the place of the place of the place of the place of the marking the place of the place of the place of the place of the marking the place of the place of the place of the place of the marking the place of the place of the place of the place of the marking the place of the place of the place of the place of the marking the place of the place of the place of the place of the marking the place of the marking the place of the marking the place of th	Order, Cashier's Check of Master C and Expiration Date). Call us 1	Tharge or Visa (Send Card Number oll-Free Mon-Fri 9AM-7PM, Sat
Automatic Electronics CALL TOLL-FREE 800-223-2706 In Y. Havan, Alaska, Puerto Rice, Canada Call (121:686-550)	10AM-7PM (Eastern Time) for Cr are subject to hold for bank cleara	edit Card orders. Personal Checks nce. Shipping and Handling charge
Audiomatic Electronics CALL TOLL-FREE 800-223-2706	\$3.50 (Canada, Puerto Rico, Hawa for U.P.S. delivery, For all matter	sii, Alaska \$7.00) Allow 5-12 days
Audiomatic Electronics CALL TOLL-FREE 800-223-2706	call us at 212-686-5500. No C.O.	D. orders accepted. NY residents
CALL TOLL-FREE 800-223-2706 In N.Y. Hawan, Alaska, Puerto Rico, Canada, Call (212)686 5500		Internet and the second second
CALL TOLL-FREE 800-223-2706 In N.Y. Hawan, Alaska, Puerto Rico, Canada, Call (212)686 5500		
CALL TOLL-FREE 800-223-2706 In N.Y. Hawan, Alaska, Puerto Rico, Canada, Call (212)686 5500		Glas Bass alles
CALL TOLL-FREE 800-223-2706 In N.Y. Hawan, Alaska, Puerto Rico, Canada, Call (212)686 5500	riudiomatic	: Liectronics
In N.Y., Hawaii, Alaska, Puerto Rico, Canada, Call (212)686 5500	CALL TOLL-FR	EE 800-223-2706
1263 Broadway New York, N.Y. 10001	In N.Y. Hawan, Alaska, Puerto R	hco, Canada Call (212)686 5500
	1263 Broadway Ne	w York , N.Y. 10001

	DEMAND THE ORIGINAL FEICESTIC THE #1 WIRE-WOUND AND MOST COPIED ANTENNA IN THE WORLD! CITIZEN BAND 2 METER • MARINE TELEPHONE LAND MOBILE TELEPHONE FIBERGLASS ANTENNAS AND ACCESSORIES. Watch for the New Film SMOKEY and the BANDIT IT Starring BURT, REYNOLDS and 'Firestik' 'Antennas!	
	SPECIAL QUOTES! ON 27 TO 1000 MHZ FIBERGLASS ANTENNAS ANYWHERE IN THE WORLD!	
H	Dealer & Distributor Inquiries Invited SEND FOR FREE CATALOG	H
Na	'Firestik' Antenna Company 2614 East Adams/Phoenix, AZ 85034 ame	U
	reet	-
	ty Zip	-
51	Serving the CB and Communications Market Since 1962.	_
5-Y	EAR REPLACEMENT WARRAN	TY_

CIRCLE NO. 48 ON FREE INFORMATION CARD



Hall-Effect Magnetic Sensor

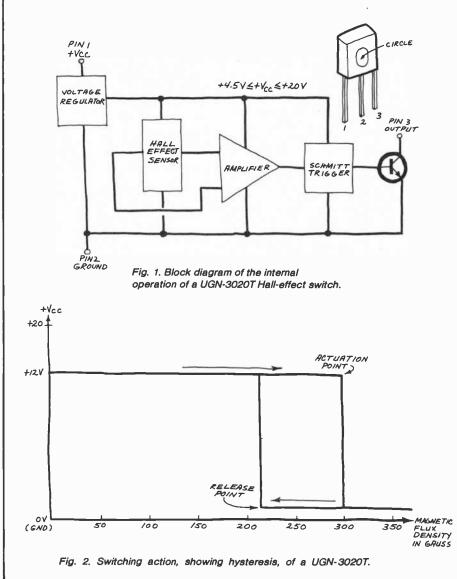
BY FORREST M. MIMS

THE Hall effect, discovered in 1879, is the production of a voltage drop across a conductor or semiconductor through which a current is flowing under the influence of a magnetic field at right angles to the direction of current flow. Several types of semiconductor components that employ the Hall effect have been designed, one of which is the Hall-effect digital switch.

Figure 1 is the pinout and block diagram of a UGN-3020T Hall-effect

switch. The chip, which is manufactured by the Sprague Electric Company, includes a self-contained amplifier that boosts the voltage generated by the Hall sensor and presents it to a Schmitt trigger. When the output of the amplifier exceeds a certain threshold, the Schmitt trigger turns on the output transistor.

The hysteresis of the Schmitt trigger prevents the circuit from oscillating when the amplifier output is near the turn-on threshold. In other words,



the Schmitt trigger turns off only when the intensity of the magnetic field falls well below the level required initially to turn the Schmitt trigger on. Figure 2 summarizes the circuit's operation.

As you can see by referring back to Fig. 1, the UGN-3020T includes its own voltage regulator. This permits the chip to be powered by a supply furnishing from 4.5 volts to as much as 20 volts. Typical current consumption is 12 mA when the supply voltage is 12 volts.

Figure 3 shows a simple circuit that you can use to experiment with the UGN-3020T or similar Hall-effect switch. The UGN-3020T is available from Sprague distributors. Alternatively, you can use Radio Shack's No. 276-1646 Hall effect switch because its specifications are identical to the UGN-3020T.

Figure 4 shows the optimum orientation of the trigger magnet with respect to the Hall-effect switch. To actuate the circuit shown in Fig. 3, place a magnet close to the circle on the package of the Hall-effect switch and adjust its position with respect to the switch package until the LED begins to glow. When this occurs, the south pole of the magnet will be closest to the switch.

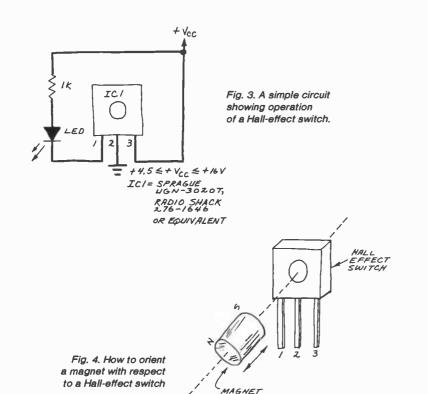
To turn the LED off, move the magnet away from the chip. Note that the hysteresis of the switch allows the magnet to be moved several times more distant from the chip before the LED goes dark than the spacing at which the LED began to glow.

You can use many different kinds of magnets to activate the switch. The flexible magnets used in refrigerator door gaskets work, but not very well. The samples I tried (which are more than ten years old) had to be placed within a millimeter of the chip package's surface before the LED would begin to glow.

Metal magnets work much better. Some that I have tried will cause the LED to glow when the magnet is several millimeters from the chip. The LED will continue to glow until the magnet has been removed as much as a few centimeters from the chip. Incidentally, I tried without success to activate the circuit with lodestones (naturally occurring pieces of magnetite).

PROJECT OF THE MONTH continued

Good sources for powerful magnets include small defective motors and discarded speakers. Try radio and television repair shops and automobile junk yards. You might be able to obtain at a refrigerator repair shop some flexible magnets from now-useless door gaskets. The cost of these items should range from nothing to minition and are very fast—typical rise and fall times of 15 and 100 nanoseconds, respectively. Accordingly, they're ideal for use in keyboards and in mechanical switches connected to digital-logic circuits. Such switches and keys employ self-contained magnets that are moved toward Halleffect switches by plungers or cams.



mal. Edmund Scientific Company (101 E. Gloucester Pike, Barrington, NJ 08007) stocks dozens of magnet types, some of which are rated at 8,000 Gauss!

You might want to activate the Hall-effect switch with an electromagnet. I tried several small electromagnets that I had purchased from Edmund Scientific several years ago (they're no longer in stock) and that worked moderately well. However, the core of a 6-volt relay failed to activate the switch even when it was operated at 12 volts and was placed in direct contact with the Hall-effect switch. You can make your own electromagnet by wrapping several hundred turns of small-diameter enamelled copper wire around a large nail or a bundle of several small ones.

Applications. Now that you know how to use a Hall-effect switch, you've probably begun to think about possible applications. Hall-effect switches provide bounce-free operaThe company that pioneered many Hall effect switch applications, Micro Switch, supplies Hall-effect switches that replace the traditional breakerpoints in the Plymouth Horizon automobile's ignition system. Hall-effect switches made by Micro Switch and other companies are also used in brushless motors, interlocks, telephone line-current sensors, tire-pressure monitors, sewing machines, flow meters and even miniature signal pickups for electric guitars.

How reliable are they? Micro Switch has been testing Hall-effect switches since 1968 and reports that such devices have logged nearly 20 *billion* successful operations! Halleffect switches employed in experimental mechanical hearts that have been implanted in calves have performed more than 42,000,000 operations without failure. In short, the Hall effect switch is an exceptionally reliable component, especially when compared to conventional mechanical switches!



Find out in the latest Heathkit Catalog. It's filled with exciting kits in every price range, all easy to assemble, all at build-it-yourself savings.

Discover the fun you and your family can have building your own home computer, stereo system, color TV. Discover the




pride of saying, "I built it myself." It's easier than you think.

Send today for your FREE Heathkit Catalog.

If coupon is missing, write Heath Co., Dept. 010-702 Benton Harbor, MI 49022

Send For FREE Catalog Today!" Send to: Heath Co. Dept. 010-702 Benton Harbor, MI 49022							
Send my free Heathkit Catalog now. I am not currently receiving your catalog.							
Name							
Address							
City State							
CL 724 P Zin							





CIRCLE NO. 18 ON FREE INFORMATION CARD



				TELEPHONE/KEYBOARD CHIPS
7400 TTL SN7470N .29 SN7472N .29	Simil	JE608 PROGRAMMER 2704/2708 EPROM PROGRAMMER		AY-5-9100 Push Button Telephone Dialler \$14.95 AY-5-9200 Repertory Dialler 14.95 AY-5-9500 CMOS Clock Generator 4.95
SN7400N .25 SN7413N .35 SN7401N .20 SN7474N .35 SN7402N .25 SN7475N .49	SN74160N .89 SN74161N .89 SN74162N .89	- 3 usere Diade Regard - 8 120 'the file Regard Branch - 8 120 'the file Regard Branch - 8 120 'the file Regard Branch - 100 '	a, 19 LED's (2° 2°) r. The Bata Momory M Chup. bbox cable from the the succoprocessor	HD0165 Keyboard Encoder (16 keys) 7.35 74C922 Keyboard Encoder (16 keys) 5.49 74C923 Keyboard Encoder (20 keys) 5.75
SN7403N .25 SN7476N .35 SN7404N .25 SN7479N 5.00 SN7405N .25 SN7480N .50 SN7405N .25 SN7480N .59 SN7405N .35 SN7482N .99	SN74163N .89 SN74164N .89 SN74165N .89 SN74166N 1.25	Fage backup vetilization of programmed data changes. - Rapid backup vetilization of programmed data changes. - User may move data from a sector to RAM's or method - Rapid environ.	ie wata RAM's web	ICM CHIPS CM7045 CM0S Practision Timer 24.95 ICM7205 CM0S LED Stopwatch/Timer 19.95 ICM7207 Oscillator Controller 7.50
SN7407N .35 SN7483N .69 SN7408N .25 SN7485N .89 SN7409N .25 SN7486N .35 SN7410N .25 SN7486N .35	SN74167N 1.95 SN74170N 1.95 SN74172N 6.00 SN74173N 1.25	6 vis	loard assembly with essembly. The Test 115VAC, 80Ho, 8W.	ICM7208 Seven Decade Counter 19.95 ICM7209 Clock Generator 6.95 NMOS READ ONLY MEMORIES
SN7411N .25 SN7490N .49 SN7412N .35 SN7491N .59 SN7412N .40 SN7492N .43	SN74174N .99 SN74175N .89 SN74176N .79	The JEROM Programmer is a complexity will enclaned unit which is independent of computer control and recur	'N e 11''W x 8%''D.	MCM6571 128 X 9 X 7 ASCII Shifted with Greek 13.50 MCM6574 128 X 9 X 7 Math Symbol & Pictures 13.50 MCM6575 128 X 9 X 7 Alpha Control Char. Gen 13.50
SN7414N .85 SN7403N .43 SN7416N .29 SN7494N .65 SN7417N .29 SN7495N .65 SN7420N .20 SN7495N .65	SN74177N .79 SN74179N 1.95 SN74180N .79 SN74181N 1.95	system is or its operations The EPROM acts be programmed from the Haudeemal Kaybourd or from a pre-program. Sector Programmes can moultar a programmed EPROM by the use of its internal RAM occurs. This will allow the user it program, los a system, provide to programming acts Any changes in the program. One sector distribution will be marked with 35 (CL and exclusing power integrables) and the sector distribution of the program of the Sector and the sector distribution of th	ned EPROM. The o test or prefett a r circuits with the rogrammer/Board	MISCELLANEOUS TL074CN Quad Low Noise bi-fet Op Amp 2.49 TL494CN Switching Regulator 4.49
SN7421N .29 SN7497N 3.00 SN7422N .39 SN74100N 1.49 SN7423N .25 SN74107N .35 SN7425N .29 SN74107N .35	SN74182N .79 SN74184N 2.25 SN74185N 2.25 SN74185N 9.95	JE ROAL SUMPLIES when the system JE608K KIT JE608A Assembled and tested	\$399.95	4N33 Photo-Darlington Opto-Isolator 1.25
SN7426N .29 SN74116N 1.95 SN7427N .25 SN74121N .39 SN7429N .39 SN74122N .39 SN7430N .25 SN74122N .59	SN74188N 3.95 SN74190N 1.25 SN74191N 1.25 SN74192N .89	DISCRETE LEDS		MK50240 Top Octave Freq. Generator 17.50 OS0026CH 5Mhz 2-phase MOS clock driver 3.75 TII 306 27" red ours disata w/inten. logic chip 10.95
SN7432N .25 SN74125N .49 SN7437N .25 SN74126N .49 SN7438N .40 SN74132N .75 SN7439N .25 SN74136N .75	SN74193N .89 SN74194N .89 SN74195N .69 SN74195N .89	XC356R .200" read 5/51 MV50 .055" red 6/51 XC111R .190" ref XC556G .200" green 4/51 XC209G .125" ref 5/61 XC111G .190" er XC555F .200" yellow 4/51 XC209G .125" green 4/51 XC111G .190" ref XC555C .200" yellow 4/51 XC209G .125" green 4/51 XC111C .190" ref	een 4/\$1 110w 4/\$1	MM5320 TV Camera Sync. Generator 14.95 MM6330 44 Digit 0PML logic Block (Special) 3.95 LD110/111 34 Digit A/D Converter Set 25.00/set MC_1433P 3½ Digit A/D Converter 13.95
SN7440N .20 SN74141N .79 SN7441N .89 SN74142N 2.95 SN7442N .59 SN74142N 2.95 SN7443N .75 SN74143N 2.95	SN74197N .89 SN74198N 1.49 SN74199N 1.49 SN74199N 1.49 SN745200 4.95	XC22R .200" red 5/\$1 XC526R .185" red 5/\$1 XC22G .200" green 4/\$1 XC526G .185" green 4/\$1 INFRA-REC XC22Y .200" yellow 4/\$1 XC526Y .185" yellow 4/\$1 \u03c8 yellow 4/\$1 \u03c8 yellow 4/\$1	D LED 6" flat	LITRONIX ISO-LIT 1 Photo Transistor Opto-Isolator (Same as MCT 2 or 4N25) Low Power - Programmable
SN7444N .75 SN74145N .79 SN7445N .75 SN74145N .79 SN7445N .75 SN74147N 1.95 SN7446N .79 SN74148N 1.29 SN7447N .69 SN74150N 1.25	SN74251N .99 SN74279N .79 SN74283N 2.25 SN74284N 3.95	M V108 .170" red 4/51 X C526C .185" ctear 4/51 IRL - 5. C.A Common Anode DISPLAY LEDS C.C Common Type Polarity Ht Price Type Polarity H		49¢ each \$3.95 each
SN7448N .79 SN74151N .59 SN7450N .20 SN74152N .59 SN7451N .20 SN74152N .79	SN74285N 3.95 SN74285N .69 SN74365N .69 SN74366N .69 SN74367N .69	MÁN 1 C.A.—red .270 2.95 DL707 C.A.—red . MAN 2 Sx7 D.M.—red .300 4.95 DL728 C.C.—red . MAN 3 C.C.—red .125 .25 DL741 C.A.—red .	,300 .99 .500 1.49 .600 1.25	AY-3-8500-1 and 2.01 MHZ Crystal (Chip & Crystal includes score display, 6 games and select angles, etc. 7, 95/Set XR205 \$8.40 XR2242CP 1.50
SN7453N .20 SN74154N 1.25 SN7454N .20 SN74155N .79 SN7459A .25 SN74156N .79 SN7460N .20 SN74157N .65	SN74367N .69 SN74368N .69 SN74390N 1.95 SN74393N 1.95	MAN 7G C.Agreen .300 1.25 DL.747 C.Ared J MAN 7Y C.Ayellow .300 .99 DL.750 C.Cred J MAN 72 C.Ared .300 .75 DL.33B C.Cred .	.630 1.49 .600 1.49 .600 1.49 .110 .35	xr205 s8.40 EXAR xr224CP 1.50 xr215 4.40 xr256 3.20 xr256 3.20 xr820 1.55 xr8256 3.20 xr8256 3.20 xr8256 3.20 xr8555 1.55 yr82567 1.50 yr82567 1.50 xr8240 1.25 xr8555 1.50 yr82206KB 19.95 xr83403 1.25 xr8555 1.39 xr1010 3.20 xr4116 1.25
CD4000 .39 CMOS CD4001 .39 CMOS CD4002 .39 CD4028 .89	C D 4070 .55 C D 4071 .49 C D 4072 .49	MAN 82 C.Ayellow .300 .49 FND358 C.C. ± 1 MAN 84 C.Cyellow .300 .99 FND359 C.C. ± MAN 350 C.Aorange .300 .49 FND530 C.C. (FND500)	.250 .69 .367 .99 .367 .75 .500 .99	XR555 .39 XR1800 3.20 XR4136 1.25 XR556 .99 XR2206 4.40 XR4151 3.95 XR567CP .99 XR2207 3.85 XR4194 1.45 XR567CP .99 XR2207 3.85 XR4194 1.45 XR567CT 1.25 XR2208 5.20 XR4202 3.60
CD4006 1,19 CD4029 1,49 CD4007 ,25 CD4030 ,49 CD4009 ,49 CD4035 ,99 CD4010 ,49 CD4034 ,149	CD4076 1.39 CD4081 .39 CD4082 .39 CD4082 .39 CD4093 .99	MAN 3640 C.C.—orange .300 .99 5082-7730 C.A.—ved . MAN 4610 C.A.—orange .300 .99 HDSP-3400 C.A.—red .	.500 .99 .300 .99 .800 1.50 .800 1.50	XR1310P 1.95 XR2209 1.75 XR4212 2.05 XR1458CN 3.85 XR2211 5.25 XR4558 .75 XR1458 1.95 XR2212 4.35 XR4739 1.15 XR1489 1.95 XR2240 3.45 XR4741 1.47
CD4011 .39 CD4041 1.49 CD4012 .25 CD4042 .99 CD4013 .49 CD4043 .89 CD4014 1.39 CD4043 .89	CD4098 1.19 MC14409 14.95 MC14410 14.95 MC14411 14.95	MAN 4540 C.C.—yeilow .400 .99 5082-7613 C.C., R.H.D.—red . MAN 6510 C.A.—orange=DD 550 .99 5082-7620 C.A., L.H.D.—yei. MAN 6530 C.A.—orange±I 550 .99 5082-7623 C.C., R.H.D.—yei. MAN 6540 C.C.—orange=DD 550 .99 5082-7730 C.A., L.H.D.—red .	.300 1.25	DIODES TYPE VOLTS W PRICE 114002 100 PIV - AMP 12/1 00 17YPE VOLTS W PRICE 114003 200 PIV - AMP 12/1 00 12/1.00
CD4015 1.19 CD4046 1.79 CD4016 .59 CD4047 2.50 CD4017 1.19 CD4048 1.35 CD4018 .99 CD4049 .49	MC14419 4.95 MC14433 13.95 MC14506 .75 MC14507 .99	MAN 6650 C.Corange 1 560 99 5082-7731 C.A., R.H.Dred MAN 6660 C.Aorange 560 99 5082-7750 C.A., L.H.Dred MAN 6710 C.AredDD 560 99 5082-7751 C.A., R.H.Dred	.300 1.25 .430 1.25 .430 1.25	1N746 3.3 400m 4/1.00 1N4004 400 PIY 1 AMP 12/1.00 1N751 5.1 400m 4/1.00 1N4005 600 PIY 1 AMP 10/1.00 1N752 5.6 400m 4/1.00 1N4006 800 PIY 1 AMP 10/1.00 1N752 5.6 400m 4/1.00 1N4007 1000 PIY 1 AMP 10/1.00 1N753 6.2 400m 4/1.00 1N4007 1000 PIY 1 AMP 10/1.00
CD4019 .49 CD4050 .69 CD4020 1.19 CD4051 1.19 CD4021 1.39 CD4053 1.19 CD4022 1.19 CD4053 2.95	MC14562 11.95 MC14583 2.49 CD4508 3.95 CD4510 1.39	MAN 6760 C.Ared .560 .99 5082-7300 4x7 sg1.dig. RHDP. MAN 6780 C.Cred .560 .99 5082-7302 4x7 sg1.dig. LHDP. DL701 C.Ared ± 1 .300 .99 5082-7304 Overnge.thar.(±1)	.600 19.95 .600 19.95 .600 15.00	1N754 6.8 400m 4/1.00 1N3600 50 200m 6/1.00 1N757 9.0 400m 4/1.00 1N4148 75 10m 15/1.00 1N759 12.0 400m 4/1.00 1N4154 35 10m 12/1.00 1N759 8.2 400m 4/1.00 1N4154 35 10m 12/1.00 1N959 8.2 400m 4/1.00 1N4733 5 1 w 4/1.00
CD4023 .29 CD4059 9.95 CD4024 .79 CD4050 1.49 CD4025 .23 CD4066 .79	CD4511 1.29 CD4515 2.95 CD4518 1.79 CD4520 1.29	RCA LINEAR CALCULATOR CLOCK CHIPS MO	.600 22.50 Otorola	IN965 15 400m 4/1.00 1N4734 5.6 1w 4/1.00 116323 5.6 500m 4/1.00 1N4735 6.2 1w 4/1.00 1165234 6.2 500m 4/1.00 1N4736 6.8 1w 4/1.00 1N5234 6.8 500m 4/1.00 1N4736 8.2 1w 4/1.00 1N5235 6.8 500m 4/1.00 1N4738 8.2 1w 4/1.00
CD4026 2.95 CD4058 .39 CD4027 .69 CD4069 .45 74C00 .39 74C00	C D4566 2.25 74C163 1.69 74C164 1.59	CA3013T 2.15 CA3082N 2.00 MM572S 32.95 MM5309 4.95 MC18 CA3035T 2.48 CA306EN 4.5 MM572B 2.25 MM5309 4.95 MC18 CA3035T 2.48 CA306EN 4.5 MM573B 2.35 MM5812 4.95 MC18 CA3039T 1.35 CA309EN 1.75 DM8885 2.00 MM5812 4.95 MC30	108L8 5.75 139L 2.95	1 M5236 7 5 5 00m 4/1.00 1 M4742 12 1w 4/1.00 1 M5242 12 5 00m 4/1.00 1 M4744 15 1 w 4/1.00 1 M5242 12 5 00m 4/1.00 1 M4744 15 1 w 4/1.00 1 M5245 15 500m 4/1.00 1 M1183 50 PIV 35 AMP 1 60 1 M456 25 40m 6/1 00 1 M1184 100 PIV 35 AMP 1 70
74C04 .39 74C85 1.95 74C08 .39 74C90 1.29 74C10 .39 74C93 1.29 74C14 .75 74C95 1.59	74C173 1.39 74C192 1.69 74C193 1.69 74C193 1.69 74C195 1.59	CA3059N 1.30 CA3130T 1.39 DM8887 .75 MM5116 6.95 MC30 CA3059N 3.25 CA3160T 1.25 DM8889 .75 MM5118 9.95 MC40 CA3050N 3.25 CA3160T 1.25 DM8889 .75 MM518 9.95 MC40	061 P 3.50 16 (74416) 7.50 124 P 3.95	Integer Control Off too Integer Control Control <t< td=""></t<>
74C20 .39 74C107 1.89 74C30 .39 74C151 2.95 74C42 1.39 74C154 3.95 74C48 1.95 74C157 2.25	74C922 5.49 74C923 5.75 74C925 7.50 74C925 7.50 74C926 7.50	CA3081N 2.00 CA3501N 3.50 LED driver 1.50 MM5337 4.95 MC40 MM5309 4.95 MM5387/1998.4.95 MC40 LOW PROFILE SOLDER	44P 4.50	SCR AND FW BRIDGE RECTIFIERS C36D 15A @ 400V SCR(2N1849) 51.95 C36D 35A @ 600V SCR 2.25 C106B1 36A @ 500V SCR .50 2N2328 L6A @ 300V SCR .50
74C73 .79 74C160 1.69 74C74 .79 74C161 1.69 78MG 1.75	80C95 .79 80C97 .79 LM710N .79	(TIN) SOCKETS STANDARI	50-100	MDA 980-1 12A @ 50V FW Bridge Rec. 1.95 MDA 980-3 12A @ 200V FW Bridge Rec. 2.25
LM106H .99 LINEAR LM300H .80 LM301CN/H .35 LM302H 1.75 LM340K-18 1.35	LM711N .39 LM723N/H .55 LM733N 1.00 LM739N 1.19	14 pin LP .20 .19 .18 16 pin ST .20 .27 16 pin LP .22 .21 .20 .18 .16 pin ST .30 .27 16 pin LP .22 .21 .20 .18 .27 .28 .32 .32 16 pin LP .29 .28 .27 .18 pin ST .35 .32 16 pin LP .29 .28 .27 .24 pin ST .49 .45	.24 .25 .30 .42	TRANSISTORS 2N3904 4/1.00 MPSA05 3/1.00 2N3055 .89 2N3905 4/1.00 MPSA06 3/1.00 MLE3055 1.00 2N3905 4/1.00 TISB87 4/1.00 2N3392 4/1.00 2N49013 .65
LM304H 1.49 LM340K-24 1.35 LM305H 79 LM340T-5 1.25 LM307CN/H 45 LM340T-6 1.25 LM308CN/H 1.00 LM340T-8 1.25	LM741CN/H .35 LM741-14N .39 LM747N/H .79 LM748N/H .59	22 pin LP 37 36 35 36 pin ST 1.39 1.26 24 pin LP 38 37 36 40 pin ST 1.39 1.26 28 pin LP 45 44 43	.81 1.15 1.30	TISB8 4/1.00 2HISB8 4/1.00 2HISB 4/1.00 40409 1.75 PH3567 3/1.00 PH4249 4/1.00 40410 1.75 PH3568 4/1.00 PH4249 4/1.00 40613 1.75 PH3568 4/1.00 PH4249 4/1.00 40673 1.75 PH3569 4/1.00 PH4400 4/1.00
LM309H 1.10 LM340T-12 1.25 LM309K 1.25 LM340T-15 1.25 LM310CN 1.95 LM340T-18 1.25 LM311N/H .90 LM340T-24 1.25	LM1310N 1.95 LM1458CN/H .59 MC1488N 1.95 MC1489N 1.95	36 Din LP .60 .59 .58 WIRE WRAPS GOUD) LEV 60 pin LP .63 .62 .61 (GOLD) LEV (GOLD) LEV SOLDERTAIL (GOLD)		2N918 2/1.00 MP53908A 4/1.00 2N4401 4/1.00 2N2219A 2/1.00 MP53702 4/1.00 2N4402 4/1.00 2N2221A 3/1.00 2N3704 4/1.00 2N4403 4/1.00
LM312H 1.95 LM358N 1.00 LM317K 3.95 LM370N 1.95 LM318CN/H 1.95 LM373N 3.25 LM318N 1.30 LM377N 2.95	LM1496N .95 LM1556V 1.75 MC1741SCP 3.00 LM2111N 1.95	^{β²} STANDARD ⁸ pin ww 59 54 ⁵⁹ ⁶⁹ ⁶³ ¹²⁴ ²⁵⁴⁹ ⁵⁰⁻¹⁰⁰ ¹⁴ pin ww 79 73 ¹⁴ pin ww 79 73 ¹⁵ ¹⁵ ¹⁷ ¹⁷	.49 .58 .67 .70	PN2222 Plastic 6/1.00 2N3705 4/1.00 2N5286 4/1.00 2W2369A 2/1.00 MPS3705 4/1.00 2N5087 4/1.00 MPS2369 4/1.00 2N5087 4/1.00 2N5088 4/1.00
LM320K-5 1.35 LM380N 1.25 LM320K-5.2 1.35 LM380N 1.25 LM320K-12 1.25 LM381N 1.79 LM320K-15 1.35 LM381N 1.79	LM201N 1.95 LM3053N 1.50 LM3065N 1.49 LM3065N 1.49 LM3900N(3401).59	14 pin SG 49 45 14 18 pin WW 99 90 15 pin SG 59 49 44 20 pin WW 1.19 1.08 18 pin SG 59 53 46 22 pin WW 1.49 1.35 24 pin SG 79 75 69 24 pin WW 1.49 1.35	.81 .99 1.23 1.14	2N2464 4/1.00 MFS3706 4/1.00 2N5269 4/1.00 2N2606 2/1.00 2N6707 4/1.00 2N5259 4/1.00 2N2907 3/1.00 2N371 4/1.00 PN533 4/1.00 2N2925 4/1.00 2N3724 -65 PN5138 4/1.00
LM320K-13 1.35 NE510A 6.00 LM320K-24 1.35 NE529A 4.95 LM320T-5-2 1.25 NE531H/V 3.95 LM320T-5-2 1.25 NE531T	LM3905N 1.49 LM3909N 1.25 MC5558V .59	Cal pin SG 1.10 1.00 20 Cal pin SG 1.169 1.133 Sã pin SG 1.16 1.00 1.90 28 pin WW 1.69 1.33 Sã pin SG 1.65 1.40 1.26 36 pin WW 2.19 1.39 40 pin SG 1.75 1.59 1.45 40 pin WW 2.29 2.09	1.38 1.79 1.89	NJE2955 1.25 2N3725A 1.00 2N5139 4/1.00 2N3053 2/1.00 2N3772 2.25 2N5210 4/1.00 2N3053 1.00 2N572 1.00 2N549 3/1.00 2N3903 4/1.00 2N5951 2/1.00
LM320T-8 1.25 NE540 6.00 LM320T-12 1.25 NE544N 4.95 LM320T-15 1.25 NE550N 1.30	LM75450N .49 75451CN .39 75452CN .39	1/4 WATT RESISTOR ASSORTMENTS	- 5%	
LM320T-24 1.25 NE566N .99 LM323K-5 5.95 NE560B 5.00 LM324N .99 NE562B 5.00	75453CN .39 75454CN .39 75491CN .79 75492CN .89	68 OHM 82 OHM 100 OHM 120 OHM 150 DHM	61.95 61.95	22 pf .08 .05 .05 .047 µF .08 .06 .05 47 pl .08 .06 .05 014F .08 .06 .05 100 nd .08 .06 .05 .022 µF .09 .07 .06
LM339N .99 LM555N/H 1.25 LM340K-5 1.35 LM566CN 1.75 LM340K-6 1.35 LM567V/H .99 LM340K-8 1.35 NE570N 4.95	75493N 1.25 75494CN 1.25 RC4136 1.25 RC4151 3.95	470 0HM 560 0HM 580 0HM 520 0HM 1h ASST, 3 5 ca 1.2K 1.5K 1.8K 2.2K 2.7K 50 PCS \$	\$1.95	100 VOLT MYLAR FILM CAPACITORS 001m/ 12 10 07 022ml 13 11 08
LM 340K-12 1.35 LM 340K-12 1.35 LM 340K-15 1.35 LM 709N/H .29 74LS00 .35 74LS00TTL	RC4194 4.95 RC4195 4.49 74LS139 1.05	22K 27K 33K 39K 47K	\$1.95 \$1.95	0047ml 12 .10 .07 1ml .27 .23 17 01ml 12 10 07 22ml .33 .27 22 +20% 0IPPE0 TANTALUMS [SOLID] CAPACITORS
74LS01 .35 74LS51 .29 74LS02 .35 74LS54 .29 74LS03 .35 74LS55 .29 74LS04 .42 74LS73 .54	74LS151 1.05 74LS155 1.05 74LS157 1.05 74LS157 1.05 74LS160 1.15	150K 180K 220K 270K 330K	\$1.95	1,15/35V 39 34 29 2,2/35V 51 45 34 22/35V 39 34 29 3/2/35V 51 45 34 33/35V 39 34 29 3/2/5V 53 47 37 33/35V 39 34 29 4/25V 53 56 45 55 55
74LS05 .42 74LS74 .54 74LS08 .35 74LS75 .71 74LS09 .42 74LS76 .54 74LS10 .35 74LS76 .49	74LS164 1.50	ASST. 7 5 ea. 2.7M 3.3M 3.9M 4.7M S6M 50 PCS \$ ASST. 8R Includes Resistor Assortments 1-7 (350 PCS.) \$10.5	61.95 95 ea.	MINIATURE ALUMINUM ELECTROLYTIC CAPACITORS Axial Load Radial Load
74LS11 .75 74LS83 1.05 74LS13 .59 74LS85 1.50 74LS14 1.25 74LS86 .54	74LS175 1.25 74LS181 2.49 74LS190 1.25 74LS191 1.25	\$10.00 Min, Order – U.S. Funds Only Spec Sheets – 254 Calif, Residents Add 5% Sales Tax 1981 Catalog Available – Send Postage – Add 5% plus \$1 Insurance (if desired)	41¢ stamp	41750v .16 .14 .10 47753v .15 .13 .12 1.0/50v .19 .16 .12 47763v .15 .13 .12 3.3/50v .17 .15 .11 10/50v .16 .14 .13 10/728v .18 .15 .11 10/728v .16 .14 .13 10/728v .18 .15 .11 10/728v .16 .13 .12 22/728v .18 .15 .11 10/520v .16 .13 .12 22/750v .19 .16 .12 .4/764v .15 .13 .12 22/750v .19 .16 .12 .4/764v .15 .14 47/754v .28 .21 .19 10/16v .15 .14 47/754v .23 .102 .16 .17 .15 .14 47/754v .23 .23 .102 .16 .14 .13
74LS20 .35 74LS92 .90 74LS21 .35 74LS93 .90 74LS22 .35 74LS95 .99 74LS26 .35 74LS96 1.15	74LS192 1.39 74LS193 1.39 74LS194 1.39 74LS194 1.39 74LS195 1.39	SINEW S OBOOOD OBO	ONE OERS	10/259 .18 .15 .11 1.0507 .17 .15 .14 10/507 .19 .16 .12 47/1674 .15 .14 22/579 .19 .16 .12 47/7674 .15 .14 22/579 .19 .16 .12 47/7594 .16 .14 .13 22/579 .24 .20 .18 47/7594 .15 .14 .15 .14 47/579 .28 .21 .19 10/167 .15 .13 .12 47/589 .25 .21 .19 10/167 .15 .13 .12 47/589 .25 .22 .20 .16 .14 .13 .12
74LS27 .35 74LS107 .54 74LS28 .35 74LS109 .54 74LS30 .35 74LS112 .54 74LS32 .42 74LS12 .54	74LS253 1.25 74LS257 1.05 74LS258 1.75 74LS260 .83	ELECTRONICS (415) 5	COME 592-8097	100/25V .28 .24 .22 10/50V .17 .15 .14 100/50V .41 .37 .34 47/50V .25 .21 .19
74L532 .45 74L5125 1.05 74L540 .35 74L5132 .99 74L542 1.05 74L5136 .59 74L547 1.05 74L5138 1.05	74LS279 .90 74LS367 .75 74LS368 .75 74LS368 .75 74LS670 2.49	MAIL ORDER ELECTRONICS – WORLDWIDI 1355 SHOREWAY ROAD, BELMONT, CA 94002 10/80 PRICES SUBJECT TO CHANGE	C	100/25V 28 24 22 10/50V 17 15 .14 100/50V 41 .37 34 47/50V .25 .21 .19 220/52V .89 .34 .33 100/16V .21 .17 .14 220/52V .89 .34 .33 100/16V .22 .21 .19 220/52V .49 .46 .41 100/54V .25 .22 .21 470/25V .49 .45 100/54V .25 .22 .21 .17 .14 1000/16V .49 .45 100/54V .25 .22 .21 .17 .14 1000/16V .79 .69 .61 .200/16V .37 .34 .31 1000/16V .79 .69 .61 .2200/16V .25 .19 .200/16V .35 .31 .22 2200/16V .89 .79 .69 470/25V .35 .31 .22 </td

-

E.

AmericanRadioHistorv.Com

<section-header><section-header></section-header></section-header>	<section-header><section-header><section-header></section-header></section-header></section-header>	Save on CalculatorsModelYour CostMP 41C ScientS264.95Card Reader/A1C184.95Printer/A1C184.95Printer/A1C184.95HP 34C Scient124.95HP 34C Scient124.95HP 34C Scient124.95HP 34E Bus. prog59.55HP 37E Scient Prog298.95HP 37E Bus. Print398.95CScient PrintStands for continuous memoryHe have the lowest prices in the tactsories. All units complete.We carry an enormous stock of H accessories and peripherats14.95Me arry an enormous stock of H accessori
Explore Astronomy, Biofeedback, Optics, Lasers, Magnets, Weather, Magnifiers, Microscopes, Photog- raphyOver 4,000 fascinating products in our FREE, 112-page color 1980 Catalog! Send for your FREE Edmund Scientific Catalog, Today! 39 Years Of Service!	AVDC MODEL 23200 % 0.95 C23800 % 23800 % 2390 % 2	T1:55 33:50 T1:5221 Call us Bus Analyst 1 20:50 T1:55 33:50 T1:5221 Call us Bus Analyst 1 39:50 T1:35 42:50 T1:5221 Call us Bus Analyst 1 39:50 T1:352 42:50 T1:5221 Call us Bus Analyst 1 39:50 T1:352 42:50 T1:5221 Call us Bus Analyst 1 19:55 T1:352 42:50 T1:5221 Call us Bus Analyst 1 19:55 T1:524 52:50 T1:5221 Call us Bus Analyst 1 19:55 T1:524 52:50 T1:522 52:50 T1
Address City StateZip Clip and Mail Coupon Today to: Edmund Scientific Co., Dept. 2404 AV20 Edscorp Bldg., Barrington, N.J. 08007 No. 196 [©] 1980 Edmund Scientific Co.	And the state of t	Martel Intellivision #2605 249.95 TI Watches 70 models to Martel Keybrd component #149 429.95 Choose from 57.95 up Prices I o.b. A. Minimum Ireight & handling charge—54.95. In CA, add 6% sales tax. Goods subject to availability. We'll beat any advertised price if competitor has yoods on hand. Request our 130 page catalog in writing. UISA* Request our 130 page catalog in writing. OLYMPIC SALES COMPANY. INC. 216 South Oxford Avenue - P.O. Box 74545 - Los Angeles, CA 90004 (213) 381-391 - 1203 381-202 - relex 57-3477 CIRCLE NO. 44 ON FREE INFORMATION CARD
Want a 300% improvement in	throughput compared to 2 MHz systems? IEEE- nd beyond, dramatically increasing computing po	True Measure Performance compatible CompuPro boards are designed over and performance. Don't settle for less

16 BIT POWER ON A 5/6 MHZ IEEE S-100 BUS? YES!!

The Dual Processor Board uses an 8088 CPU for true 16 bit power and an 8085 for compatibility with CP/M and 8080 software. SPECIAL LOW PRICES: \$295 unkit, \$425 assm (both 5 MHz): \$525 qualified under our Certified System Component program (with 5 MHz 8085, 6 MHz 8088).

8 BIT POWER ON A 6 MHZ IEEE S-100 BUS? YES!!

The 280A CPU Board Includes on-board fully maskable interrupts for interrupt-driven systems, provisions for adding up to 8K of on-board EPROM, IEEE compatible 16/24 bit extended addressing, more. 6 MHz operation, supplied with 4 MHz CPU. \$225 unkit, \$295 assm (both 5 MHz). \$395 CSC (6 MHz)

6 MHZ, LOW POWER, STATIC S-100 MEMORY ? YES !!

Includes bank select AND extended addressing, 4/5 MHz standard operation: Certified System Component boards run a 8 MHz.

	unkit XX-16	assm	CSC
16K RAM	XX-16\$249	\$419	\$519
24K RAM	XX-24\$479	\$539	\$649
32K RAM	XX-32\$649	\$729	\$849

10 MHZ MOTHERBOARDS? YES !!

Bldg. 725, Oakland Airport, CA 94614

20 slot motherboard with edge connectors - unkit \$174, assm \$214 12 slot motherboard with edge connectors - unkit \$129, assm \$169 6 slot motherboard with edge connectors - unkit \$89, assm \$129

E F P

Stock up your lab at unprecedented prices . . . we've got to move these out to make room for our ever-expanding CompuPro division. Limited quantities on all items. Sorry, at these low prices we cannot include spec sheets or accept COD/telephone orders. IC numbers must

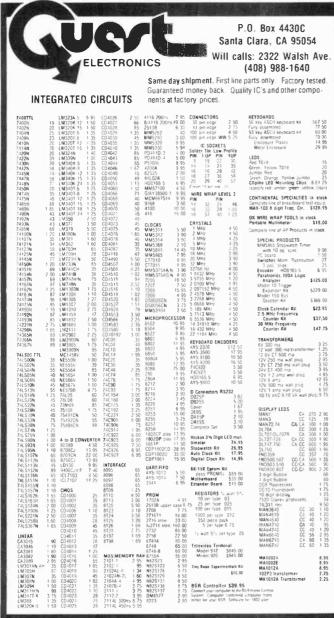
include	include the special -S suffix or you will be charged our regular prices. Parts may be house numbered or dual marked.									
TTL 7403·S 7410·S 7413·S 7438·S 7438·S 7444·S 7450·S 7472·S	21/\$2 21/\$2 6/\$2 21/\$2 8/\$2 21/\$2 21/\$2 21/\$2	74155-S 74159-S 74161-S 74163-S 74164-S 74164-S 74190-S 74192-S	8/\$2 8/\$2 4/\$2 8/\$2 8/\$2 6/\$2 4/\$2 4/\$2	CMO TO-2 RE	4012.5 4020.5 4023.5 4044.5 4046.5 20 (-) V GULA	12/\$2 4/\$2 12/\$2 4/\$2 2/\$2 OLT	4071-S 4093-S 4507-S 4510-S AGE	4/\$2 4/\$2 2/\$2	SOLDERTAIL SOCKETS 8 pin: 100/\$5.95 14. 16. & 18 pin: 50/\$4.95 20 pin: 40/\$4.95 24. 28 pin: 30/\$4.95 40 pin: 20/\$4.95	SPECIAL: 8/\$39!
7493-S 7496-S 74122-S	12/\$2 18/\$2	74195-S 74198-S	4/\$2 6/\$2 4/\$2	7906-S 7908-S 7912-S DUCT	2/\$2 791 2/\$2 792	8-S 2	2/\$2 st 2/\$2 s	hipping: 'exce 15 add \$1 han rders (\$25 m	es add tax. Allow 5% for ss refunded. Orders under dling. VISA '/Mastercard' in) call (415) 562-0636, e include street address for	RODBONF
Gen purp s G15306 N	signal diode IPN Darlingt 2N3904 100	s 50/\$2 on 100/\$8.		4N28-S opto SN76477-S			(J Pr	PS delivery. rices good throug		

NPN sim 2N3904 100/\$7.95 PNP sim 2N3906 100/\$8,95

MA1003-S 12V DC clock module 14.95 SEND FOR FREE FLYER

CIRCLE NO. 26 ON FREE INFORMATION CARD

mericanRadioHiston



PROM Eraser

assembled. 25 PROM capacity \$37.50 (with timer \$69.50). 6 PROM capacity OSHA/ version \$69.50 (with timer \$94.50)

280 Microcomputer 16 bit I/O. 2 MHz clock, 2K RAM. ROM Bread-board space. Excellent for control. Bare Board 282,50. Fulk Kit S99.00. Monitor S20.00. Power Supply Kit S35.00. Tiny Basic \$30.00

S-100 Computer Boards

8K Static Godbout Econo IIA Kit	145.00
16K Static Godbout Econo XIV Kit	
24K Static Godbout Econo VIIA-24 Kit	
32K Static Godbout Econo X-32 Kit	575.00
16K Dynamic RAM Kit	199.00
32K Dynamic RAM Kit	310.00
64K Dynamic RAM Kit	470.00
Video Intertace Kit	\$135.00

80 IC Undate Master Manual \$55,00 Comp. IC data selector, 2700 pg. master reference guide. Over 51,000 cross references. Free update service through 1980. Domestic postage \$3.50.

Modem Kit \$60.00

State of the art. orig., answer. No tuning neces-sary. 103 compatible 300 baud. Inexpensive acoustic coupler plans included

NiCad Battery Fixer/Charger Kit

Opens shorted cells that won't hold a charge Opens shorted cells that work thore a stragge and then charges them up, all in one kit w/full carte and instructions. \$7.25

Rockwell AIM 65 Computer

6502 based single board with full ASCII keyboard and 20 column thermal printer. 20 char. alphanu-meric display. ROM monitor. fully expandable. \$375.00, 4K version \$450.00, 4K Assembler \$85.00, 8K Basic Interpreter \$100.00

\$45.00, 8K Basic interpreter \$100.00. Special small power supply for AIM65 assem. In frame \$54,00. Complete AIM65 in thin briefcase with power supply \$499.00. Molded plastic enclosure to fit both AIM65 and power supply \$47,50. Special Package Price: 4K AIM, 8K Basic, power supply, cabinet \$599.00 AIM65 KIM VIM Super Elf 44 pin expansion Deard: 3 ferrale and 1 male hus Beard plus 3.

board; 3 female and 1 male bus. Board plus 3 connectors \$22.95.

60 Hz Crystal Time Base Kit \$4.40 Converts digital clocks from AC line frequency to crystal time base. Outstanding accuracy.

Video Modulator Kit \$8.95 Convert TV set into a high quality monitor w/o affecting usage. Comp. kit w/full instruc.



RCA Cosmac 1802 Super Ell Computer \$106.95

Compare features before you decide to buy any other computer. There is no other computer on the market today that has all the desirable benefits of the Super Elf for so little money. The Super Elf Is a small single board computer that does many blg things. It is an excellent computer for training and for learning programming with its machine language and yet it is easily expanded with additional memory, Full Basic. ASCII Keyboards, video character generation, etc.

Before you buy another small computer, see if it includes the following features: ROM momtor: State and Mode displays; Single step; Optional address displays; Power Supply; Audio Amp@fier and Speaker: Fully socketed for all IC's; Real cost of in warranty repairs; Full documentation.

The Super Elf includes a ROM monitor for pro gram loading, editing and execution with SINGLE STEP for program debugging which is not in-cluded in others at the same price. With SINGLE STEP you can see the microprocessor chip operating with the unique Quest address and data bus displays before, during and after executing in-structions. Also, CPU mode and instruction tycle are decoded and displayed on 8 LED indicators.

An RCA 1861 video graphics chip allows yeu to connect to your own TV with an inexpensive video modulator to do graphics and games. There is a speaker system included for writing your own music or using many music programs already written. The speaker amplifier may also be used to drive relays for control purposes

A 24 key HEX keyboard includes 16 HEX keys Super Expansion Board with Cassette Interface \$89.95

This is truly an astounding value! This board has been designed to allow you to decide how you want it optioned. The Super Expansion Board comes with 4K of low power RAM fully address-able anywhere in 64K with built-in memory protect and a sassette interface. Provisions have been made for all other options on the same board and it fits neatly into the hardwood cabinet alongside the Super Elf. The board includes slots for up to 6K of EPROM (2708, 2758, 2716 or Ti 2716) and is fully socketed. EPROM can be used for the monitor and Tiny Basic or other purposes.

A IK Super BOM Moinitor \$19.95 is available as an on board option in 2708 EPROM which has been preprogrammed with a program loader/ editor and error checking multi file cassette read/write software. (relocatable cassette file) another exclusive from Quest. It includes register save and readout, block move capability and video graphics driver with blinking cursor. Break

Announcing Quest Super Basic

A new enhanced version of Super Basic now available. Quest was the first company worldwide to ship a full size Basic for 1802 Systems. A complete function Super Basic by Ron Cenker including floating point capability with scientific notation (number range \pm 17²⁸), 32 b11 integer ability with scientific $\frac{1}{2}$ billion; multi dim arrays, string arrays; string manipulation; cassette I/O; save and load, basic, data and machine language programs; and over 75 statements, functions and operations.

Gremlin Color Video Kit \$69.95 32 x 16 alwha/numerics and graphics; up to 8 colors with 6847 chip; 1K RAM at E000. Plugs into Super Elf 44 pin bus. No high res. graphics. On board RF Modulator Kit \$4.95 1000 1CK Dunamia DAM Kit C140 00

TERMS: \$5.00 min. order U.S. Funds. Callf residents add 6% tax. \$10.00 min. order BankAmericard and Master Charge and COD. \$1.00 insurance optional. Shipping charges will be added on charge cards.							
acoustic coupler plans included. LRC 7000 + Printer \$389.00 40/20 column dot matrix impact. std. paper Interface all personal computers. 64/40/32/20 version \$405.00. Optional cables available. LRC 7000 printer Interface cable for Super Ell with software \$26.00	affecting usage. Comp. kit w/full instruc. Multi-volt Computer Power Supply 8v 5 amp. = 18v 5 amp. 5v 1.5 amp 5v .5 amp. 12v 5 amp 12v option. = 5v. = 12v are regulated. Basic Kit S29.95. Kit with chassis and all hardware \$43.95. Add \$4.00 shipping. to f hardware \$14.00. Woodgrain case \$10.00. \$1.50 shipping.	MHz w/no wait states. Addl. 16K RAM S Super Elf 44 pin expansion board, 3 fema male bus. Board plus 3 connectors \$22 Tiny Basic Extended on Cassette (added commands include Stringy, Arra sette I/O etc.) S-100 4-Slot Expansion Super Monitor VI.I Source Listing	le and 1 .95 \$15.00				
State of the art. orig., answer. No tuning neces- sary, 103 compatible 300 baud. Inexpensive	Convert TV set into a high quality monitor w/o	Expandable to 32K. Hidden refresh w/clock	s up to 4				

plus load, reset, run, wait, input, memory protect, monitor select and single step. Large board displays provide output and optional high and low address. There is a 44 pin standard connector slot for PC cards and a 50 pin connector slot for the Quest Super Expansion Board. Power supply and sockets for all IC's are included in the price plus a detailed 127 pg. instruction manual which now includes over 40 pgs. of software info. including a series of lessons to help get you started and a music program and graphics target game. Many schools and univer-sities are using the Super Elf as a course of study. OEM's use it for training and R&D.

Remember, other computers only offer Super Elf features at additional cost or not at all. Compare before you buy. Super Elf Kit \$106.95, High address option \$8.95, Low address option \$9.95, Custom Cabinet with drilled and labelled plexiglass front panel \$24.95. All metal Expansion Cabinet, painted and silk screened, with room for 5 S-100 boards and power supply \$57.00. NiCad Battery Memory Saver Kit \$6.95 All kits and options also completely assembled and tested

Questdata, a software publication for 1802 computer users is available by subscription for \$12.00 per 12 issues. Single issues \$1.50. Issues 1-12 bound \$16.50.

Tiny Basic Cassette \$10.00, on ROM \$38.00, original Elf kit board \$14.95. 1802 software; Moews Video Graphics \$3.50. Games and Music \$3.00, Chip 8 Interpreter \$5.50.

points can be used with the register save feature to Isolate program bugs quickly, then follow with single step. If you have the **Super Expansion Board** and **Super Monitor** the monitor is up and running at the push of a button.

Other on board options include Parallel Input and Output Ports with full handshake. They allow easy connection of an ASCII keyboard to the Input port. RS 232 and 20 ma Current Loop for teletype or other device are on board and if you need more memory there are two S-100 slots for static RAM or video boards. Also a 1K Super Monitor version 2 with video driver for full capability display with Tiny Basic and a video Interface board. Parallel I/O Ports \$9.85, RS 232 \$4.50, TTY 20 ma I/F \$1.95, S-100 \$4.50. A 50 pin connector set with ribbon cable is available at \$15.25 for easy connection between the Super Elf and the Super Expansion Board.

Power Supply Kit for the complete system (see Multi-volt Power Supply).

– SECOND GENERATION

Enhancements include increased speed, built-in provlsions for Stringy Floppy, Floppy Disc, Printer Driver, I/O, user definable command library and statement renumbering.


Easily adaptable to most 1802 systems. Re-quires 16K RAM minimum for Basic and user programs. Source listing for both Serial and programs. Source lis Parallel I/O included. Super Basic on Cassette \$40.00

Elf II Adapter Kit \$24.95

Plugs Into Elf II providing Super Elf 44 and 50 pin plus S:100 bus expansion. (With Super Ex-pansion). High and low address displays, state and mode LED's optional \$18.00.

1	Super Color S-100 Video Kit \$129.95
E	Expandable to 256 x 192 high resolution color
ł	graphics. 6847 with all display modes computer
ł	controlled. Memory mapped. 1K RAM expanda-
ł	ble to 6K. S-100 bus 1802, 8080, 8085, Z80 etc.
	Editor Assembler \$25.00
ľ.	(Requires minimum of 4K for EA plus user
	source)
l	1802 Tiny Basic Source listing \$19.00
ľ	Super Monitor V2.0/2.1 Source Listing \$20.00

FREE: Send for your copy of our NEW 1980 QUEST CATALOG. Include 48¢ stamp.



Popular Electronics

ADVERTISERS INDEX

RS	no.	ADVERTISER PAGE no.
3 4 11 6		Ancrona Corporation
7 8		Beckman
9		Chaney Electronics
10		Advertising107, 108, 109, 110 Cleveland Consumer Computer6, 7 Cleveland Institute of
1 12 14 15 16 13		Electronics, Inc
17 18 19		Delta Products
21 22 23		Edmund Scientific
48		Firestik Antenna Corp95
26		General Engines Company
27 28 29 30		Hardside
31 32		Hobby World
33		Illinois Audio93
35 34		Jameco Electronics100, 101 J&R Music World
25		K-Z Electronics95
36 38 37 42		Maxell Corp. of America
43	i	National Technical Schools
46 44 45		OK Machine & Tool Corp51 Olympic Sales102 Omnisonix29
47 49 50 51 52)	PAIA Electronics, Inc
53	3	Quest Electronics
54	Ļ	Radio Shack60 Roy Thomas Associates33
55 56 57	5	Scientific Systems94 Shure Bros27 Sinclair Electronics52 Speakerlab94
58	3	Tandberg83
59 62		Wersi
		POPULAR ELECTRONICS

ElectronicsClassified

CLASSIFIED RATES: Per Word. 15 Word Minimum. COMMERCIAL: \$3.00. EXPAND-AD*: \$4.50 DISPLAY: 1" x 2¼", \$370.00. 2" x 2¼", \$740.00. 3" x 2¼", \$1,110.00 GENERAL INFORMATION: Frequency rates and prepayment discounts available Payment must accompany order except credit card — Am. Ex., Diners, MC, VISA (include exp. date) — or accredited ad agency insertions. Copy subject to publisher's approval; must be typewritten or printed. First word set in caps. Advertisers using P.O. Boxes MUST supply permanent address and telephone number. Orders not acknowledged. They will appear in next available issue after receipt. Closing date: 1st of the 2nd month preceding cover date (e.g., Mar issue closes Jan. 1). Send order & remittance to: Classified Advertising, Popular Electronics Magazine, 1 Park Avenue, New York, NY 10016. Direct inquiries to Madeline Nolan. (212) 725-3926.

FOR SALE

FREE! Bargain Catalog—I.C.'s. LED's, readouts, fiber optics, calculators parts & kits, semiconductors, parts. Poly Paks, Box 942PE, Lynnfield, Mass. 01940.

GOVERNMENT and industrial surplus receivers, transmitters, snooperscopes, electronic parts, Picture Catalog 25 cents. Meshna, Nahant, Mass. 01908.

LOWEST Prices Electronic Parts. Confidential Catalog Free. KNAPP, 4750 96th St N., St. Petersburg. FL 33708.

ELECTRONIC PARTS, semiconductors, kits. FREE FLYER. Large catalog \$1.00 deposit. BIGELOW ELECTRONICS, Bluffton, Ohio 45817.

RADIO - T.V. Tubes - 49 cents each. Send for free catalog. Cornell. 4213 University. San Diego, Calif. 92105.

AMATEUR SCIENTISTS, Electronics Experimenters, Science Fair Students . . . Construction plans — Complete, including drawings, schematics, parts list with prices and sources . . . Robot Man — Psychedelic shows — Lasers — Emotion/Lie Detector — Touch Tone Dial — Quadraphonic Adapter — Transistorized Ignition — Burglar Alarm — Sound Meter . . . over 60 items. Send \$1.00 (no stamps) for complete catalog. Technical Writers Group, Box 5994. University Station, Raleigh, N.C. 27650.

SOUND SYNTHESIZER KITS — Surf \$16.95, Wind \$16.95, Wind Chimes \$22.95, Musical Accessories, many more. Catalog free. PAIA Electronics. Box J14359, Oklahoma City. OK 73114.

TELETYPE EQUIPMENT: Copy Military, Press. Weather, Amateur, Commercial Transmissions. Catalog \$1.00. WEATHER MAP RECORDERS: Copy Satellite Photographs. National-Local Weather Maps. Learn How! \$1.00. Atlantic Sales, 3730 Nautilus Ave., Brooklyn, NY 11224. Phone: (212) 372-0349.

BUILD AND SAVE TELEPHONES, TELEVISION, DETEC-TIVE, BROADCAST Electronics. We sell construction plans with an Engineering Service. Speakerphones, Answering Machines, Carphones, Phonevision, Dialers, Color TV Converters, VTR, Games, \$25 TV Camera, Electron Microscope, Special Effects Generator, Time Base Corrector. Chroma Key. Engineering Courses in Telephone, Integrated Circuits, Detective Electronics. PLUS MUCH MORE. NEW Super Hobby Catalog PLUS year's subscription to Electronic News Letter, \$1.00. Don Britton Enterprises, 6200 Wilshire Blvd., Los Angeles, Calif. 90048.

NAME BRAND Test Equipment, Guaranteed discounts up to 50%. Free catalog. Salen Electronics, Box 82, Skokie, II 60077.

UNSCRAMBLERS FOR any scanner. Several models available. Free literature. Capri Electronics. 8753T Windom, St. Louis, MO 63114.



PRINTED CIRCUIT supplies, chemicals, tools, artwork, plating solutions. Major credit cards. Catalog \$2.00, refundable. CIRCOLEX, Box 198, Marcy, NY 13403. UNSCRAMBLERS, seven models available to decode police, ambulance, and fire coded transmissions. Other scanner devices. Tone encoders decoders, Telephone accessories, etc. Free Catalog, KRYSTAL KITS, Box 445, Bentonville, AR 72712, (501) 273-5340.

RECONDITIONED TEST EQUIPMENT \$1.00 for catalog. WALTER'S TEST EQUIPMENT, 2697 Nickel, San Pablo, CA 94806, (415) 758-1050.



NEW ELECTRONIC PARTS, Continuously stocked. Stamp brings catalog, Daytapro Electronics, 3029 N. Wilshire Ln., Arlington Hts., IL 60004.

RF POWER TRANSISTORS plus TV, audio, radio, VTR transistors, and more. IC's. diodes. B & D Enterprizes. P.O. Box 32. Mt. Jewett, PA 16740. (800) 458-6053

FREE CA3140 OpAmp with every order. All top quality metchandise. Send for bargain catalog. KEY ELECTRONICS, Box 3506P, Schenectady. NY 12303.

ELECTRONIC CATALOG. Over 4,500 items. Parts, & components. Everything needed by the hobbyist or technician. \$2.00 (U.S. funds) Postage & handling, refundable with first \$15.00 order. T & M Electronics, 472 East Main St., Patchogue, NY 11772. (516) 289-2520.

SPEAKERS SAVE 50%. Build your own speaker system. Write: McGee Radio Electronics, 1901 McGee Street, Kansæs City, Missouri 64108.

HOW TO BUILD CROSSOVERS. Send S.A.S.E. for catalog of crossover information publications. Mesalab, Dept. PE, 3942 Mesa Avenue, Sarasota, FL 33583.

OSI CHALLENGER 1P — Superboard II. 90 page step-bystep programming manual, \$5.95 + \$1.00 P&H. TIS. Box 921-PE, Los Alamos, NM 87544.

RECORDS — TAPES! Discounts to 73% All labels; no purchase obligations; newsletter; discount dividend certificates. 100% guarantees, Free details, Discount Music Club, 650 Main St., Dept. 5-1080, New Rochette, NY 10801. PRINTED CIRCUIT BOARDS. your artwork. Quick delivery. Reasonable. Atlas Circuits, Box 974, Waynesville, NC 28786. (704) 456-3739.

HAMS. CBERS, SWLS, ELECTRONICS BUFFS! Parts, kits and plans now available for Popular Electronics projects. MORSE-A-WORD: Circuit boards \$24.00; Essential parts kit \$99.35; Complete four character kit \$149.95; Eight character kit \$169.95; Wired \$249.95, RTTY READER: Boards \$24.00; Complete kit \$189.95; Wired \$269.95, S&H \$5.00 kits; \$1.50 boards. Use VISA/Mastercard. (414) 241-8144. Write for catalog. MICROCRAFT, POB 513PE, Thiensville, WI 53092.

GIANT SCREEN TV projection kits buy direct, \$9.95, Bell Enterprises. 4616 Belair Rd., Baltimore, MD 21206. Dealer inquiries welcome.

YOU CAN EARN \$1.000/\$3.000 weekly rebuilding CRT's. 90 day equipment sale — save \$1.500. LAKESIDE, 4071-P Elston. Chicago, IL 60618. (312) 583-6565.

RF TRANSISTORS — MRF454 — \$19.75, MRF455A — \$14.50, SRF2027 — \$18.00, SRF2857 — \$18.00. Exclusive parts and service facility for Palomar, Atlas, Pride equipment. Parts catalog available. WESTCOM, 1320 Grand, San Marcos. CA 92069. (714) 744-0728.

COPPER WIRE. Enamel, Tinned, Bare, Insulators. Write: Jug Wire Company, 2234 36th St., Woolsey, NY 11105.

SATELLITE TELEVISION INFORMATION — Build or buy your own Earth Station. \$3.00 U.S. Satellite Television, RD 3, Oxford, NY 13830.

OSCILLOSCOPE, DC to 22 MHz, Dual Trace, Navy equivalent to HP170, \$199. Hammond, 1013 Lafayette Avenue, Colenial Heights, VA 23834.

AUDIO, VIDEO, ELECTRONIC PRODUCTS: Best pricing, prompt delivery! Sony, DBX, Teac, Tascam, Onkyo, Sound Workshop, Maxell, Mobile Fidelity Records, others. SOUND IDEAS, Dept. PE, P.O. Box 340, Cary, NC 27511, 1-800-334-2483. (NC-(919) 467-8462).



CABLE TV DESCRAMBLERS AND CONVERTERS. Build or buy. Plans and parts. For information send \$2.00. C&D Company, P.O. Box 26, Hudsonville, MI 49426.

SCRAMBLED TELEVISION — Encoding/Decoding. New publication. Complete theory, circuits, \$9.95. Workshop, Box 393PE, Bethpage, NY 11714.

KEYBOARDS — High quality 61-note single or dual contact for the organ or synthesizer you are building. Send for information, Devtronix, Dept. 71, 6101 Warehouse Way, Sacramento, CA 95826.

FIBER OPTIC SPECIALS — 100 foot spool of fiber \$3.00 — Experimenter's kit \$6.00 — High Power LED with matched Detector \$10.00 — Data Link construction plans (detailed) \$5.00. Catalog with samples \$1.00. FIBERTRONICS, Box 322-A, Primos, PA 19018.

HIGH PERFORMANCE Speaker Kits, Drivers. Transmission lines. Push-pull reflex. Audax, Dalesford bextrenes, Decca ribbons, Jordan Modules. Brochure \$1.00. Lazer Audio, P.O. Box 943, Union City, CA 94587.

RARE OUT-OF-PRINT ALBUMS. 25,000 in stock (FS). List \$2.00 refundable. Record Warehouse, Box 4617, Dept. PE, Rochester, NY 14613.

GOV'T SURPLUS EQUIPMENT, PARTS, TUBES. Catalog 50c. G&G Radio, 45 Warren St., New York, NY 10007. (212) 267-4605.





AUDIO, VIDEO, ELECTRONIC PRODUCTS: Best pricing. prompt delivery! Sony, DBX, Teac, Tascam, Onkyo, Sound Workshop, Maxell, Mobile Fidelity Records, others, SOUND IDEAS. Dept. PE, P.O. Box 340, Cary, NC 27511. 1-800-334-2483. (NC-(919) 467-8462).

WWVB RECEIVER. The ELEMEK Model LXK receives the 60KHZ WWVB signal. Brochure. Elemek, 6500-P Joy Rd., East Syracuse, NY 13057.

CUSTOM CONTROL PANELS and switch plates for computers, industry, home or auto. Free flyer. CUSTOM CON-TROLS, 4 Fernandes Drive, So. Hadley, Mass. 01075.

LOGIC LAB-CMOS & TTL logic, solderless wiring breadboards, variable generator, regulated supplies, debounce switches, logic indicators \$99,95, Cascade Labs, 4156 S, Alder Ave., Freeland, Wash. 98249.

STEREO PRE-AMP BOARDS. High gain at 12VDC with documentation. \$5.00, prepaid USA (\$6.00 elsewhere). ALL-TRONICS, 15460 Union Avenue, San Jose, CA 95124.

FULLY PORTABLE POWER SUPPLY regulated 12VDC op erates on rechargable battery or (charger built-in) 110VAC. Perfect for technicians, experimenters, hobbyists, sportsmen or campers. Other electronic items available (D.C. Motors, Laser components). Call or write for details: Econolite Laser Systems, 520 N. Chestnut St., Ravenna, OH 44266. (216) 296-2135



SUPREME DIAGRAM MANUALS, Radio-Television, 15 volumes, special only \$24.95. Beitman, 1760 Balsam, Highland Park, IL 60035.

CHEMICALS, Apparatus, Project Books, Wide Selection Catalog send \$1.00 to Pioneer Corp., 14a Hughey Street, Nashua, NH 03060.

34 pages of high technology name-brand products

Send for the 1981 Inovision Catalogue filled with hundreds of electronic products (home computers, TV's, video games, videocassettes, and more) by Sony, JVC, RCA, Atari, and other brand names.



Some items are so new they're not available at retail stores.

Yes,	send	me a	1981	inov	ision	

Catalogue. I have enclosed \$2 payment. Name

Address	
City	
State	Zip
	E10 • 1250 American Parkway x 402425 • Dallas, TX 75240

CAPACITOR KITS: factory direct. Beats distributor costs Aluminum, Tantalum. Send \$3 for info and 3 samples. Steele, Inc., Box 422-P, McKenzie, Tennessee 38201.

POLICE/FIRE SCANNERS, crystals, antennas, CBs, Radar Detectors. HPR, Box 19224, Denver, CO 80219.

SHORT WAVE LISTENERS! Free catalog of short wave receivers, digital frequency displays, Collins filters, active All-Band receiving antennas, loop antennas and special DX modifications! Kenwood - Yaesu - Drake - Sony - Panasonic-Grundig, Radio West, 3417 Purer Road, Escondido, CA 92025. (714) 741-2891.



INTEGRATED CIRCUITS TTL, CMOS, LINEAR, many hard to find "S" and "LS" types. Resistors. Capacitors and more. WESTLAND ELECTRONICS, 34245 Ford Rd., Westland, MI 48185. (313) 728-0650.



lifetime P-Cell. Info package \$2.00 refundable. Johnson Labs, Southold NY 11971

FREE CATALOG! Bargains, Parts, ICs, Kits, Musi-Kits, Specials. GODBOUT ELECTRONICS, Bldg. 725E, Oakland Airport, CA 94614.

VOICE STRESS ANALYZER - LIE DETECTOR. Kit \$89.95. Assembled and tested \$139.95 plus \$2.00 postage. Devices, 502 GC & P Rd., Wheeling, WV 26003.

AMERICA'S ONLY specifically rust preventing, universally accommodating, small tool holder. Write: Solid Flow Technologies, 212 Brown Trail, Hurst, Texas 76053.

COMPUTER EQUIPMENT

Now decode exotic radio signals

Field Day is a real computer that reads all kinds of coded radio transmis-sions. Not only Morse code, but radioteletype, press-wire reports and ASCII computer talk figures code speeds Built-in 24-hour clock Wired, tested, full-year warranty. IS-day trial Easy hook-up to any receiver \$467.95 UPS ship. Charge, check or C 0.D. No risk¹ 1202 F 23rd St

1202 E. 23rd St. Lawrence, KS 66044 (913) 842-7745 Kantronics, Inc., Amateur radio manufacturers.

FLOPPY DISKS and COMPUTER PERIPHERALS at DIS-COUNT PRICES. AB COMPUTERS, 115-E East Stump Road, Montgomeryville, PA 18936. (215) 699-5826.

QUEST ELF OWNERS - Modify your units for full memory address display in monitor mode. Send \$3.00 to: Pearce, Box 237, St. Norbert, Manitoba, Canada R3V 1L6. U.S. Inquiries.

SAVE 90%. Build your own minicomputer. Free details. DIGI-TRONICS CORPÓRATION, 2723C W. Butler Dr., Phoenix, AZ 85021.

SUBPLUS COMPUTER PERIPHERALS: "Selectric" I/O typewriter bargains. World's largest selection. Send 25¢ for bargain-packed flyer. CFR, Box 144, Newton, NH 03858.

TBS80 16K LEVEL 2 OWNERS don't build linear circuits, interactively model them. Cassette, illustrated instructions and experiments-\$14.95. Muirco, Box 5878, Oxnard, CA 93031.

AMATEUR RADIO

MADISON DEEP HAM DISCOUNTS, Kenwood, Yaesu, Icom, Drake, Accessories-Stock, FREE flver, Madison Electronics, 1508-P McKinney, Houston, TX 77002. (713) 658-0268

RADIO AMATEUR CALLBOOKS: Directories of Radio Amateurs around the world. Write for FREE catalog. Radio Amateur Callbook, Dept. PE, 925 Sherwood Dr., Lake Bluff, IL 60044

NO SALES TAX IN MONTANA! Conley Radio offers a full line of amateur and shortwave receivers. Over 50 major lines, including Yaesu, Kenwood, ICOM. We stock the KENWOOD R-1000. Complete catalog \$1.00. 318-P N. 16th, Billings, MT 59101, (406) 259-9554.

SWL LISTENERS! We stock for immediate delivery the sen-sational KENWOOD R-1000 receiver, Call or write for prices. Amateur Radio Supply of Nashville, 615 South Gallatin Rd., Dept. PE, Madison, Tenn. 37115. (615) 868-4956.

C.B. EQUIPMENT

GET MORE CB CHANNELS AND RANGE! We specialize in Frequency Expanders, boosters, how-to books, plans, kits. Catalog \$1. CB CITY, Box 31500PE, Phoenix, AZ 85046.

CHARLES GIZMOTCHY" ANTENNAS AND COAXIAL SWITCHES. Dealer inquiries welcome. Charles Radio Co., 6836-P Pearl City Road, Freeport, IL 61032.

PLANS AND KITS

FREE KIT Catalog contains Test and Experimenter's Equipment. Dage Scientific Instruments, Box 1054P, Livermore, CA 94550.

PRINTED CIRCUIT Boards from sketch or artwork. Kit projects. Free details. DANOCINTHS Inc., Dept. PE, Box 261, Westland MI 48185

LASERS HANDBOOK with burning, cutting, Ruby Reds, CO's complete plans, books, and parts, Send \$4.00 to; Famco, Dept. PE, Box 1902, Rochester, NH 03867.

PRINTED CIRCUIT BOARDS, send your sketches or artwork kit projects. Quick Service. Free Estimates. ELECTRONIC DESIGN CONCEPTS, 2780 Skyline Circle, Memphis, TN 38127

TELEVISION ALIGNMENT - In minutes! Revolutionary, Inexpensive, Free Details, John Kozulko, Box 2702P, Clearwater, FL 33517

BUILD CUSTOM STEREO SPEAKERS. For instructions send \$3.00 to: Constructa Speaker, Box 1124, Melrose Park, IL 60160.

SPEAKERPLANS - Build ANY size speakers without special tools, experience, FOOLPROOF, illustrated instructions, parts sources. 80% SAVINGS! Rush \$4. SPEAKERPLANS, 334 Pursel, Phillipsburg, NJ 08865.

KIT BUILDERS DELIGHT - level controls, ferrite chokes, electrolytic caps, drivers, cabinets, crossovers, plans, car speakers, speaker closeouts below cost! \$2.00 for complete catalog. C.C.L. Enterprises, Inc., 30682 San Antonio St., Hayward, CA 94544. (415) 487-1144.

PARABOLIC SCREEN MESH DISH KITS for weather and television satellite reception. Pre-cut, ready to assemble. Sizes up to 16 foot available. Business size SASE for details to: Marble Electronics, 32 Sea Street, North Weymouth, MA 02191

TOP QUALITY SPEAKERS AND KITS. Send \$1.00. Speaker Warehouse, 809 North Route 441, Hollywood, FL 33021.

LOW-COST TUNER for musical instruments. Complete plans: \$3.00. Edwinn-Robinns Corp., Box 47, Hubbard Woods, Illinois 60093.

RE TRANSFORMERS, TB, Hams-Design, build Z Match 2:1, 3:1, etc-Power Splitter. Theory, Instructions, parts source \$5.00. A & D, 20060 Limecrest Dr., Covina, CA 91724.

DEVICE KIT SAVES UP TO 40% on your electricity bill. Send \$1.00 for information to ELECTRONICS, Rt. 3, Box 74D, Hempstead, Texas 77445.

PSYCHOACOUSTIC IMAGER-Sounds exactly like quess what? Compare Omnisonic's price! \$69 assembled. \$55 klt. \$25 P.C. VISA/Mastercard. (914) 255-5521. L.S. Audio, Box 935, New Paltz, NY 12561,

PLANS! BUILD NEGATIVE ION GENERATOR FOR \$35. Schematic, parts list sources, instructions, Only \$4,50, Other plans available, Send SASE for list. Lunatrix, Box 891, Yucaipa, CA 92399.

ANTI-GRAVITY Solid State Electronic Levitation, No moving parts, magnets, gases, exotic fuels. Data, Schematics, Dia grams. 78 pages 8x10 mimeo. \$15 ppd. A.E.S., Box 132-M, Eureka Springs, Arkansas 72632.

SOLAR ELECTRICITY Play transistor radios, tape recorders day or night without dry batteries. Plans \$2.50, GTE, 231 Portview Ave., Norfolk, Virginia 23503.

EXQUISITE ELECTRONIC KITS for beginners and pros. Free brochure. LOGICAL SYSTEMS, 3314 'H' Street, Vancouver, WA 98663.

ELECTROCUTE Flying Insects. BUG ZAPPER under \$20. Detailed plans \$4.50. Zapper, 1139 Langland, Columbus, Ohio 43220.

ALARMS

AND DESCRIPTION	Our catalog shaws how. Install your own darm systems and devices and sove \$\$\$\$. We offer FREE write-in engineering service. REE CATALOG Lowest Prices on Boliable, Nigh. Guad Adam Systems and Devices
-----------------	---

POLICE DIALER \$29.95. Free burglar alarm equipment cata log. Sasco, 5619P St. John, Kansas City, MO 64123. (816) 483-4612.

BURGLAR, FIRE, CAR! Finest equipment! Save! Free Catalog. Refundable! AAS, 186A Oxmoor Road, B'ham, AL 35209.

LASER DIODE-Perimeter detector. Uses \$10.00 laser. Plans \$4.00. Stripline, 4210 Lullwood, Austin, TX 78722.

HIGH FIDELITY

DIAMOND NEEDLES and Stereo Cartridges at Discount prices for Shure, Pickering, Stanton, Empire, Grado, Audio Technica, Osawa, Satin and ADC. Send for free catalog. LYLE CARTRIDGES, Dept. P. Box 69, Kensington Station, Brooklyn, New York 11218. Toll Free 800-221-0906 9AM 8PM except Sunday.

WANTED

GOLD, Silver, Platinum, Mercury, Tantalum wanted. Highest prices paid by refinery. Ores assayed. Free circular. Mercury Terminal, Norwood, MA 02062.

WANTED: INNOVATIVE ELECTRONIC PRODUCTS for sale by mail order or retail outlet. Must be consumer oriented and less than \$1,000. Send brief descriptions to FUTRONICS, PO Box 157, Boonton, NJ 07005.

TUBES

RADIO & T.V. Tubes - 49 cents each. Send for free Catalog. Cornell, 4213 University, San Diego, Calif. 92105.

TUBES: "Oldies", Latest. Supplies, components, schematics. Catalog Free (stamp appreciated). Steinmetz, 7519-PE Maplewood, Hammond, Ind. 46324,

TUBES-RECEIVING, Industrial and Semiconductors Factory Boxed. Free price sheet including TV, Radio and audio parts list. Transleteronic, Inc., 1365 39th St., Brooklyn, New York 11218. Telephone: (212) 633-2800. Toll free: 800-221-5802. ANTIQUE AND OBSOLETE TUBES \$1.00 to \$5.00. \$1.00 for

list. Preller T.V., Augusta, AR 72006. (501) 347-2281.

GOVERNMENT SURPLUS

MANUALS for Govt Surplus radios, test sets, scopes. List \$1.00 (cash). Books, 7218 Roanne Drive, Washington, D.C. 20021.

JEEPS \$19.30!! --- CARS --- \$13.50!! --- 650,000 ITEMS!! ---GOVERNMENT SURPLUS!! --- Most COMPREHENSIVE DI-RECTORY AVAILABLE tells how, where to buy!! --- YOUR AREA — \$2. — MONEYBACK GUARANTEE!! — "Govern-ment Information Services", Department GE-46, Box 99249, San Francisco, California 94109.

WILL YOU SURVIVE THE 80'S? Get help. Send \$2 for un-usual new catalog. AXIS SURPLUS SALES, Box 9933L, Atlanta, Georgia 30319.

J-E-E-P-S!\$18.88! . . , 675,000 Items! Buy in your area! How! Where! — "Moneyback GUARANTEED 1980 Government SURPLUS Directory" — Including: "Buy G-LANDS," "G-Oil/ G-Gas LOTTERIES." \$2.00, GSURPLUS, Box 2009-M, Syracuse, NY 13220.

"GOVERNMENT SURPLUS DIRECTORY. Buy 500,000 items (including Jeeps)... low as 2c on dollar' Most complete information available — \$2.00. Surplus Disposal, Box 19107-HJ. Washington, DC 20036.

PERSONALS

MAKE FRIENDS WORLDWIDE through international correspondence, illustrated brochure free, Hermes-Verlag, Box 110660/Z, D-1000 Berlin 11, W. Germany.

PENFRIENDS - ENGLAND - USA, through correspondence. Send age, interests. Free reply. Harmony, Box IPE, Brooklyn, New York, 11223.

TRAVEL/VACATIONS

SAVE ON LUXURY CRUISE! (passenger ship or freighter). How? Ask TravLtips, 163-09 Depot L909, Flushing, NY 11358

INSTRUCTION

UNIVERSITY DEGREES BY MAIL! Bachelors, Masters, Ph.D.'s. Free revealing details. Counseling, Box 317-PE10, Tustin, California 92680,



Al nome in your spare une Now you can train for a money-making career in electronics and get your College Degree. No need to quit your job. No time wasted on subjects you don't need...or traveling to class. Learn electronic measurements, circuitry, instrumentation – everything you need to qualify for a degree in elec-tronics. Instructors áre as close as your phone ...and we pay the bill. No obligation. No sales-man will call. MALL COUPON TODAY.

man will call. MALL COUPON TODAY. Center for Degree Studies, Dept. 00000 ICCS College Center, Scranton, PA 18515

Bectronice || Yes! Rush me free facts telling how I can train for a career in electronics and get my college degree at home in spare time. PD090

11	Name	Age
H		
1	Address	
	City/State/7in	

LEARN WHILE ASLEEP! HYPNOTIZE! Astonishing details, strange catalog free! Autosuggestion. Box 24-ZD, Olympia, Washington 98507.

RADIO BROADCASTING: Become DJ, engineer. Start your own station - investment/experience unnecessary! Receive free equipment, records. Free details, Broadcasting, Box 130-A10, Paradise, CA 95969.

LEARN ELECTRONIC ORGAN SERVICING at home. Completely revised course covers latest models including digital, LSI's, synthesizers, etc. NILES BRYANT SCHOOL, PO Box 20153, Sacramento, CA 95820.



COMMAND PRODUCTIONS



Troubleshoot medical instruments. University Reme 5, Box 9622, Fresno, CA 93793.

cal, Accredited. FREE Revealing details. Success, Box 13151-R10, Columbus, Ohio 43213.

P.O. Box 765, Painesville, Ohio 44077.

FOR INVENTORS

PATENT AND DEVELOP Your invention. Registered Patent Agent and Licensed Prolessional Engineer, Send for FREE PATENT INFORMATION every inventor should have. Rich-ard L. Miller, P.E., 3612 Woolworth Building, New York, NY 10007. (212) 267-5252.

INVENTIONS WANTED

FREE CONSULTATION NO IDEA TOO SMALL Disclosure registration. Potential cash or royatties from manufacturers seeking new ideas. For free information on how to register your ideas. Call or write

AMERICAN INVENTORS CORP.

59 Interstate Dr. Dept PF West Springfield, MA 01089 (413) 737-5376 A Fee Based Service Company

NEW! 'Patenting Your Invention Yourself!', \$29.95. Guaran teed! Registered Practitioner, 7400 ZD, Washington, DC 20044. Invention Record Free!

INVENTORS Patent your invention. Free initial consultation. We are registered by the U.S. Government, VICTOR J, EV-ANS & CO., 4637 Eastern Ave. N.E., Washington, DC 20018. Since 1898

PATENT SEARCHES, LOW FEE, Since 1940. Whitehurst, Box 8022, JFK Post Office, Boston, MA 02114.

CUSTOM PROTOTYPING from your ideas. Confidential. SU-PER WIDGETS & Gizmos. (817) 387-2189.

IDEAS, INVENTIONS, new products wanted! Write for Kit-PE, IMI, 701 Smithfield, Pittsburgh, PA 15222.

LATEST PATENT ANNOUNCEMENTS: TV, Camera, VTR. Free sample, Electro-Tech, P.O. Box 11006, Albuquerque, New Mexico 87192.

VALUABLE BOOK shows step-by-step process of how to sell and protect your inventions. Free information, Halls of lyv Press, Dept C-505, 13050 Raymer Street, North Hollywood, CA 91605

BUSINESS OPPORTUNITIES

I MADE \$40,000.00 Year by Mailorder! Helped others make money! Details 25c. Torrey, Box 318-NN, Ypsilanti, Michigan 48197

FREE CATALOGS. Repair air conditioning, relrigeration. Tools, supplies, full instructions. Doolin, 2016 Canton, Dallas, Texas 75201

MECHANICALLY INCLINED individuals desiring ownership of Small Electronics Manufacturing Business - without investment. Write: BUSINESSES, 92-K2 Brighton 11th, Brooklyn, New York 11235.

MECHANICALLY INCLINED INDIVIDUALS

Assemble electronic devices in your home. Knowledge, or experience not necessary. Get started in spare time. Above average profits. \$300 -\$600/Wk possible. Sales handled by others. No investment - Write for free details.

ELECTRONIC DEVELOPMENT LAB Box 1560PE, Pinellas Park, FL 33565

ERASE DEBTS with little-known law - create wealth !! Details FREE --- Blueprints, No. EE10, Box 100, LaGrangeville, NY 12540

DIGITAL WATCH REPAIR --- Learn to repair digital watches - provide service to jewelry and department stores - part time or full time. We supply training - equipment - replacement parts. Zantech, Inc., 13 Greentree Rd., Trenton, NJ 08619 (609) 586-5088

BORROW \$25,000 "OVERNIGHT." Any purpose. Keep indefinitely! Free Report! Success Research, Box 29263-GJ, Indianapolis, IN 46229

SPARE TIME FORTUNE in Vinyl Repair. Huge demand creates exceptional profits. We supply everything. Details free. VIP. 2012 Montrose, Chicago, IL 60618.

PROJECTION TV ..., Make \$200.00 + per evening assem bling Projectors . . . Easy . . . Results equal to \$2,500 projec-tors . . . Your total cost less than \$15.00 . . . PLANS, LENS & Dealer's information \$14.00 . . . Illustrated information FREE ... Macrocomcbx, Washington Crossing, PA 18977.

ENERGY CONSERVATION! America's dynamite industry! Free information. Hale Energy, Dept. G, 4110 Soule, Eureka, CA 95501

\$700 PER MONTH EARNINGS possible filling out income tax forms at home or tax office during tax season. We show you how. Simple, quickly learned, Details mailed free. No salesmen. Hurry. Big demand. Federated Tax, 2012 Montrose, Chicago, IL 60618.

OWN YOUR OWN BUSINESS. SPARE TIME AT HOME! Rubber stamp industry needs small manufacturers. We furnish all equipment and know-how! Particulars free! Write: Bill, Room RC-376-JL, 1512 Jarvis, Chicago, IL 60626.

MAILORDER OPPORTUNITY! Start profitable home business without experience or capital. Write for free book, case histories, plus complete details. No obligation. Mail Order Associates, Dept. 687, Montvale, NJ 07645.

The Original FCC Tests-Answers exam manual that prepares you at home for FCC First and Second class Radioletaphene licensas. Newly revised multiple-choics exams cover all areas tested on the actual FCC exam. Play: "Self-Study Ability Test," Provent 59,95 post(paid, Meneyback Guarantee.

S-ANSWERS FOR

MEDICAL ELECTRONICS TECHNOLOGY, home study.

COLLEGE DEGREES BY MAIL! No classes. Fast. Economi-

SELF-TEACHING texts: Mathematics, electrical circuits, HVAC Systems, Write: Science Correspondence School,





Music For Your Ears

Builet's Electronic Music Maker" Kit has a single 28 Pin Microprocessor Chip with ROM that has here programmed to play the first 6 to 10 notes of the 25 popular tunes histed betwo. Each tune can easily be addressed individuality or played sequencially at the push of a builton. The 3 chime sequences are activated at any time by separate switch closures so when used as a doorbell, one door can play songs while two others will play different chimes The unit has a 5 wall audio Amp and will run on either 12VAC or 12VDC. Opticional 117VAC transformer is available Constructions very simple works with any 8 or 16 ohm speaker, or horn speaker (Not included) Tunes can be remotely programmed using a single rolary switch. (not included), if desired



\$16.95 Transformer \$1.35 (For operation on 117VAC)

-=== reallelujah Chorus * Sta Doodle * America, America Varch * Beathoven's 5th and 9th * Star Vars Theme * Clemenkine Sare The Outpan * Yank Wars Theme * Clem The Ousen * Colone Its Lucia * The En-alminister Chime *

Sound Effects Kit \$18.50

The SE-01 Sound Effects Kill is a complete kit, all you need to build a programmable sound effects machine except a battery and Speaker Our Kit is designed to really ring out the T174677 Sound Chip Only the SE-01 provides you with additional circuitry that includes a PULSE GENERATOR, MUX OSCILLATOR and COMPARITOR to make more complex sounds a snap. We help out in building the kit with a clear, easy-to-follow construction manual and we show you how to easily program the unit. Other manual and we show you how to easily program the unit. Other manual and we show you how to easily program the unit Other manual and we show you how to easily create Guession and the sell you the chip or a "kill" of pairs but you are on your own addithe sell you the chip or a "kill" of pairs but you are on your own addithe sounds. Steam Trains and much more typolonics, Space Sounds, Steam Trains and much more think the Builet SE-01 you can easily create Guession Complete Kit With Ousity Plated CE Board (Less battery & spaker) Users Group Notes: Includes additional programming charts plus quarterly updates \$5.00 The SE-01 Sound Effects Kill is a complete kill all you need to be

7 Watt Audio Amp Kit \$5.95

SMALL, SINGLE, HYBRID IC AND COMPONENTS FIT ON A 2" x 3" PC BOARD (INCLUDED) RUNS ON 12 VDC. GREAT FOR ANY PROJECT THAT NEEDS AN INEXPENSIVE AMP LESS THAN 3% THD @5 WATTS COMPATIBLE WITH SE-**01 SOUND KIT**

AY3-8910 PROGRAMMABLE SOUND GENERATOR A73-8910 PROGRAMMABLE SOUND GENERATOR The A73-6910 is a 40 pn LS (chip with Ihree oscillators, Ihree amplitude controls, programmable noise generator, ihree mixers, an envelope generator, and three D/A converters that are controlled by 8 BIT WORDS. No external pots or caps required. This chip hooked to an 8 bit microprocessor chip or Buss (8060, 250, 6800 etc) can be software controlled to produce almost any sound. Il will play three note chords, make bangs, whistes, sirens, gunshots, explosions, bleets, whines, or grunts. In addition, it has provisions to control its own memory chips with two Ib ports. The chip requires +5V @ 75ma and a standard TTL clock oscillator. A truly incredible circuiti. circuit

circuit. \$14.95 W/Basic Spec Sheet (4 pages) 60 page manual with S-100 interface instructions and several programming examples, \$3.00 extra



\$625/WEEKLY! Home mailing program. Free supplies postage! - \$20 gift! Publishers, Box 8, Broken Arrow, OK 74012

GOLD... from electronics, iewelry, scrap. Guaranteed indus-try procedures, secrets, \$5.95 (Texas + 30¢). AUROTECH, MS103. 2806 Geraghty, Austin, TX 78757.

FREE BOOK "2042 Unique Proven Enterprises." Fabulous "unknowns," second inflation income. Haylings-M. Carlsbad, CA 92008.

TURN ELECTRONIC scrap into gold nuggets! Everything you need to know. \$5.00. Stevil Research, Box 634, Sherman, Texas 75090

EMPLOYMENT OPPORTUNITIES

ELECTRONICS/AVIONICS EMPLOYMENT OPPORTUNI. TIES. Report on jobs now open. Details FREE. Aviation Employment Information Service, Box 240E, Northport, New York 11768.

MAKE YOUR HOBBY YOUR CAREER! High demand electronic job market! Get unique guide booklet - prepare for exciting, rewarding jobs, Send \$3,95 to; Files, Box 459E, Massapegua, NY 11758

REPAIRS & SERVICES

TV TUNERS REBUILT, VHF or UHF only \$11.90. Send for free mailing kit. JW Electronics, Box 51A. Bloomington, IN 47402

ALL T.V. TUNERS repaired \$11.95. Fast, quality work MIKE'S T.V. TUNER SERVICE, Box 187, Bean Station, TN 37708. (615) 581-6393.

PRINTED CIRCUIT BOARD ASSEMBLY. Precision solder ing, reasonable rates. Free info. Solderkraft, 647 Penryn Road, Manheim, PA 17545.

PRODUCTS ASSEMBLED with American Labor and Know-How. Seek contracts from electronic firms and manufacturers to assemble your product. For details write: Production Development, Inc., 1320 Water St., Brownsville, PA 15417.

DO-IT-YOURSELF

PROJECTION TV . . . Convert your TV to project 7 Foot picture. Results equal to \$2,500 projector. Total cost less than \$20.00. PLANS & LENS \$16.00. Illustrated info. FREE: Macrocomcb, Washington Crossing, PA 18977.

MOTION PICTURE/VIDEO

NEW RELEASES! Breaking Away, 1 hr 40" video tape (teen agers addicted to bikes); The Muppet Movie (Miss Piggy, Kermit & the rest), Oscar nominee, 94" - ea. in Beta or VHS, \$59.95 ea PPD. Sportlite presents Columbia Pix home entertainment: your choice of video tape or S-8 col/sd: Bye Bye Birdie (D. VanDyke, great cast sings Broadway) \$54.95 ea + \$2.50 ea ship, or 400' S-8 same price. Mr. Smith Goes to Washington (Jimmy Stewart) won Oscar, choice 400' S-8 B/ W sd film or Beta/VHS video movie, \$54.95 ea + \$2, ship, The Anderson Tapes (best of its time) Beta or VHS or S-8 col/ sd \$54.95 ea + \$2.50. Mail order today, charge your Master Card or VISA, just sign & indicate expiration, Universal Films explosion 2 reel (800') almost full length Eastman col/sd S-8 feature film Battle Star Gallactica (great optical effects); Clint Eastwood in High Plains Drifter (fiery climax), \$92. ea (\$120. value) + \$4. ship. Want to relax? Enjoy life? Order NFL Football Funnies (pro players bloopers) only \$54.95 ea + \$2. ship. NFL Follies (bonehead plays) S-8 col/sil \$24.95 ea + \$1. ship. Illinois res. + 6% tax. Hollywood Gold latest video catalog \$1.50; Sportlite Films, sports, tapes 50¢; Ring Classics list 50c: Universal S-8 sil/sd cat \$1,25; Univ. S-8 Sd only \$1.; Columbia VTR cat. \$1.00. SPORTLITE FILMS, Elect-10, Box 24-500. Speedway, IN 46224.

BOOKS AND MAGAZINES

ELECTRONIC MUSIC and home recording in Polyphony magazine. Advanced applications, interviews, projects, computer music. Sample \$1.50, Subscription (6 issues). \$8.00 US/\$10.00 foreign. POLYPHONY, Box P20305, Okla. City, OK 73156

TOTAL MIND POWER (how to use the other 90% of your mind). FREE BOOKLET. Total Mind Power Institute #37. Larkspur, CA 94939.

CLEARLY ILLUSTRATED, inexpensive do-it-yourself books. From home repairs to furniture construction. Brochure: \$1.00 (refundable). Craftbooks, P.O. Box 726, Concord, NH 03301.

PUBLISHERS' OVERSTOCKS BARGAIN BOOKS 2,000 ti tles, all subjects! Free catalog: Hamilton, 98-84 Clapboard, Danbury, CT 06810,

MICRO MEDIA MAGAZINE. New floppy-disk based computer magazine for Heath and Zenith computers. Write M3, 1316 Elmhurst Garland Texas 75041 for details

ENGINEERING NOTES 1. Notes covering trouble shooting microprocessor based devices \$6.95. Consulting services available, MICRONICS, 4221 Main St., Phila., PA 19127,

THE SUPERMARKET OF ELECTRONICS-thousands of items for sale or trade each month. Free classified ad with subscription. Only \$5.00 to Nuts & Volts, POB 1111-P, Placentia, CA 92670

MUSICAL EQUIPMENT

MUSICAL INSTRUMENTS HOT LINE! Incredible prices: Amps. PA gear. All instruments. Huge selection. Sam Ash. established 1924. 800-645-3518. NYS: (212) 347-7757.

REAL ESTATE

BIG . . . FREE ... FALL CATALOG! Over 2,700 top values coast to coast!! UNITED FARM AGENCY, 612-EP West 47th, Kansas City, MO 64112

RUBBER STAMPS

RUBBER STAMPS, BUSINESS CARDS. Many new products. Catalog. Jackson's, E-100, Brownsville Rd., Mt. Vernon, III 62864

HYPNOTISM

FREE Hypnotism. Self-Hypnosis. Sleep Learning Catalog! Drawer H400, Ruidoso, New Mexico 88345,

MISCELLANEOUS

MPG INCREASED! Bypass Pollution Devices easily. RE-VERSIBLY !! Free details - Posco GEE10, Box 300, La-Grangeville, NY 12540.

RINGS, JEWELRY priced 130% below retail price. Catalog \$1.00 (refundable). Anka-PE, 95 Washington, West Warwick, BI 02893

CORVAIR PARTS-4500 item stock and performance cata-log. \$3.50. Clark's Corvair Parts. Inc. Shelburne, Mass. 01370.

BEERLOVERS! Finest homebrew ingredients, supplies. World famous complete brewing outfits. Free details, hand book. Duane Imports Ltd., Department PE80B, 508 Canal Street, New York, New York 10013.

GASOLINE MILEAGE INCREASED DRAMATICALLY, easily!! Details FREE!! Techneering, Box 12191DD, Norfolk, VA 23502

MAGIC TRICKS - You can do! Baffle, amaze friends, Catalog. \$2.00; Trick. \$1.00. Abracadabra-LP-2. Scotch Plains. New Jersey 07076.

MICROFILM EDITIONS AVAILABLE

Copies of POPULAR ELECTRONICS Magazine are available on microfilm from Xerox University Microfilms, Ann Arbor, Michigan; Microfiche from Bell & Howell, Micro Photo Division, Wooster, Ohio.

1980 Electronic Experimenter's Handbook



This latest edition includes a Microcomputer Buying Section in addition to a host of exciting construction projects with complete construction plans, parts lists, and printed circuit board patterns. PLUS-A Computer Buying Directory with product specifications, latest prices, and photos. Only \$2.50!

Order from ELECTRONIC EXPERIMENTER'S HAND-BOOK, Dept. 01237, P.O. Box 278, Pratt Station, Brooklyn, NY 11205. Enclose \$3* (\$2.50 plus postage and handling). Outside U.S.A. \$4.

*Residents of CA, CO, DC, FL, IL, MI, MO, NY STATE and VT add applicable sales tax,



MICROCOMPUTER MART RATE: 1" x 1 Column (1-5/8") \$125. 1-1/2" x 1 Column (1-5/8") \$187.50. 2" x 1 Column (1-5/8") \$250.00. GENERAL INFORMA-TION: Frequency rates available. Payment must accompany copy except credit card—Am. Ex., Diners, MC, VISA (supply Expiration date)—or accredited ad agency insertions. Orders are not acknowledged. They will appear in next available issue after receipt. Closing date: 1st of the 2nd month preceding cover date (for example, April Issue closes February 1st). Send order and remittance to MicroComputerMart, POPULAR ELECTRONICS, One Park Avenue, New York, NY 10016. Direct



Quality Audio Kits

IMPROVE YOUR COST/PERFORMANCE RA PUT YOUR MONEY WHERE IT REALLY COL COMPONENTS AND A HIGH PERFORMANCE BUY A PHOENIX SYSTEMS KIT.	INTS, IN QUALIT	Y	Name_	Orde	r blanl	k
FOR SALE: PARAMETRIC EQUALIZER KIT ANALOG DELAY LINE KIT (MONO)	P-94-S	DES SHIPPING \$ 99.00 \$150.00		š		Apt.
(STEREO) TAPE NOISE REDUCTION KIT HP/LPF (- 12db/OCT) SAD-4096 ASR	P-25-SDL P-518-S P-91-S	\$250.00 \$65.00 \$15.00 \$45.00	State -	Stk =	Zip Price Ea	To
SEND FOR SPECS/CATALOG PHOENIX SYSTEMS / 375 SPRINGHILL RO "3DB FIGURE BASED ON APPROXIMATE DOUBLING OF DBS (DOLLAR POWER)		, CONN. 06468 203) 261-4904			Tax Total	

CIRCLE NO. 51 ON FREE INFORMATION CARD AmericanRadioHistory.Com

ELECTRONICS WORLD[®] Personal Electronics News

AM STEREO OK DELAY was announced recently by the FCC when it temporarily shelved its approval of the Magnavox system and announced plans to re-evaluate competing designs for stereo systems. Although the original decision was not definitely reversed, the agency cautioned transmission and receiver equipment manufacturers on proceeding with production plans until further notice.

RCA ADDS A NEW TV SCREEN SIZE to its ac/dc monochrome-TV receiver line. Called the "Playmate 5" series, the new receivers with 5" diagonal picture tubes feature AM/FM radio, sun shield, adjustable shoulder strap, and flip-up tilt stand. Optional retail prices are \$159.95 for the Model AER055 and \$199.95 for the deluxe Model AER057. The latter features an LED digital clock/timer with snooze alarm and user-settable automatic shutoff for radio (which includes a weather band) and TV modes.

VOLCANIC ASH CAUSES COMPUTER PROBLEMS (and so can any kind of superfine, abrasive dirt) according to a spokesman at Innovative Computer Products. The amount of down time and service calls necessitated by the fallout from Mt. St. Helens in Washington have emphasized the need for keeping magnetic media in covered containers and equipment covered when not in use. Magnetic reading heads that come in contact with the media should be cleaned on a daily basis.

COMPUTER IS SECOND IN OTHELLO CONTEST, losing only to World Champion Hiroshi Inoue. In a tournament at Northwestern University, IL, an Othello program written by Dan and Kathe Spracklen of San Diego, CA, and soon to be published by Hayden Book Co., defeated all other computer programs and U.S. Champion Jonathan Cerf. Mr. Inoue lost only to an IBM 370, programmed by a team from England, which was later defeated by Spracklens' program.


WORLD'S LARGEST TV SCREEN was used at Dodger Stadium July 8 to show instant replays and close-ups of action in the 1980 All-Star baseball game. The screen is 20-ft high and 28-ft wide and was made and installed by Mitsubishi Electric Corp. The full-color outdoor video display system is reported to present sharp images in full daylight through the use of a system called "Diamond Vision." The screen contains tens of thousands of lighting tubes in groups of three to form a combination of the primary colors. The three tubes form an image element whose brightness is controlled by a 5-bit digital signal from the video display system.

> **FOURTH ANNUAL NATIONAL SMALL COMPUTER SHOW** will be held Oct. 30 to Nov. 1, 1980, in the New York Coliseum. Hardware and software of a wide variety will be shown and demonstrated, and there will be thirty 50-minute lecture presentations. The latter will cover subjects such as software for schools, educational applications in the home, word processing for law offices, and retrieval of personal medical data by numeric encoding. For schedule and information write: National Small Computer Show, 110 Charlotte PL, Englewood Cliffs, NJ 07632.

A NEW PROGRAMMABLE PACEMAKER, from Intermedics, Freeport, TX, enables a physician to alter the instrument's output to suit a patient's changing needs without touching the device. A new program—with a choice of 15 pulse rates, 15 pulse widths, and seven sensitivity levels—is accomplished by placing a wand over the patient's chest and entering data on a programming device. Called the Cyberlith IV A-V (atrium-ventricle) pacemaker, it is also said to be the smallest, lightest and most versatile on the market. Moreover, it releases two electrical impulses (one for each chamber of the heart) for each heartbeat instead of the usual one.

A TALKING CALCULATOR with built-in printer and fluorescent display is being marketed by Canon. Utilizing a speech synthesizer, the Model SP1260-D desktop calculator's "voice" is used when an operator wishes to check entries on the roll paper. Pressing a key, it delivers an oral playback of numbers printed on the paper, eliminating the need for two people to check lists of numbers. Up to 128 pieces of data, including final result of entries, can be stored.

Think system. Grow systematically. HP-85.



The Personal Computer For Professionals: HP-85 specifications: Memory-16K RAM expands to 32K, 32K ROM expands to 80K; CRT-32 chars./line, 16 lines; graphics-256 X 192 dots; thermal printer-2 lines/sec.; magnetic cartridge capacity -200K; 1/O-HP-IB (IEEE 488), RS-232, 16-bit GP-IO, BCD; Application Pacs include Statistics & Regression Analysis, Finance, Math, Linear Programming, Text Editing, Waveform Analysis, Circuit Analysis, BASIC Training, & Games.

A COMPLETE COMPUTING SYSTEM

Encapsulated in a mere 20 lb. package, is a complete computing system. Keyboard, tape unit, CRT with alphanumerics and integrated graphics, printer and read/write memory—all ready for instant use. Just turn it on. That's all. Its language is powerful HP BASIC. The HP-85 is simple to use. Extremely effective. Highly productive. In brief, very professional.

"INSTANT INTERFACE" FOR EASY GROWTH


Now the HP-85 can be configured even further to accommodate your increasing demands. Instantly. Just plug in the HP interface bus and handle up to 14 peripherals or instruments. There's no need to write special operating programs. HP's peripheral ROM's do it for you. Options available now include flexible disc drives, additional read/write memory, graphics plotter, full-width printer, many software Application Pacs. More options are under development. Indeed, Hewlett-Packard is committed to providing solutions that meet your varied and changing needs.

ONLY FROM HEWLETT-PACKARD

There is no comparable computing system in the marketplace that offers you this combination of power, sophisticated growth potential, software, lightweight portability, convenience and ease-of-use. In addition, HP maintains service facilities throughout the world. On-site service, if you wish. For details and address of nearest dealer, CALL TOLL-FREE 800-547-3400, Department 254U; except Hawaii/Alaska. In Oregon, call 758-1010. Or write Hewlett-Packard, 1000 N.E. Circle Blvd., Corvallis, OR 97330, Dept. 254U. 610/16



CIRCLENO. 30 ON FREE INFORMATION CARD



A NEW STANDARD OF RECORD CARE

NEW D4 FLUID

Inherently more active against record contamination. Inherently safe for record vinyl. Preferentially absorptive formula carries all contamination off the record.

NEW D4 FABRIC

Unique directional fibers preferentially remove fluid and contamination. D4 fabric results in clearly better cleaning, better drying and ultimately residue-free surfaces.

UNMATCHED VALUE

The Discwasher D4 System is enhanced by the durability and aesthetics of the hand-finished walnut handle. Included in the D4 System are the DC-1 Pad Cleaner and new instructions.

CIRCLE NO. 19 ON FREE INFORMATION CARD



Discwasher, Inc., 1407 N. Providence Rd., Columbia, MO 65201