
## ular Electronics

## New Single-IC Video Modulator FOR CRISPER TV COLOR FROM COMPUTERS & GAMES

Evaluating the Xerox 820 Personal Computer Elapsed-Time Device Logs TV Use Automatically

## **Buyer's Guide to Telephone Controllers**

STORED MEMORY AUTOMATIC REDIALIS





VT roloo "16 202035 DBK 64204031 1410 DEC83 ument Modules


**ILP Audio Power Amplifier** 

## Reddy Chirra improves his vision with an Apple.

Reddy is an optical engineer who's used to working for big companies and using big mainframes.

But when he started his own consulting business, he soon learned how costly mainframe time can be. So he bought himself a 48K Apple II Personal Computer.

And, like thousands of other engineers and scientists, quickly learned the pleasures of



cutting down on shared time

own tamper-proof data base.

His Apple can handle formulas with up to 80 variables and test parameters on 250 different optical glasses.

He can even use BASIC, FORTRAN,

and having his

Pascal and Assembly languages.

And Apple's HI-RES graphics come in

handy for design.

Reddy looked at other microcomputers, but chose Apple for its in-depth documentation,

reliability and expandability.

You can get up to 64K RAM in an Apple II. Up to 128K RAM in our new Apple III. And there's a whole family of compatible peripherals, including an IEEE-488 bus for laboratory instrument control.

Visit your authorized Apple dealer to find out how far an Apple can go with scientific/technical applications.


It'll change the way you see things.

The personal computer.



EPSON \$449.00 MX-80

INTERFACES & CABLES
IEEE \$55
APPLE INTERFACE
& CABLE \$90.
RS-232 \$70, TRS-80 CABLE \$35.



PERSONAL COMPUTERS

NEC 7710 and 7730 Spinwriter	\$2345.00
NEC JB1201 M 12" Monitor	159.00
Okidata Microline-80	379.00
Okidata Microline-82A	499.00
Okidata Microline-83A	729.00
Diablo 630	1995.00
Televideo 912C	669.00
Televideo 920C	729.00
Televideo 950	929.00
CBM 8032 Computer	1149.00
CBM 8050 Disk Drive	1349.00
CBM VIC-20	269.00
Amdek 100G	169.00
Amdek Color – 1 13"Monitor	329.00
Qume Sprint 9/45 (Full Panel)	2295.00
Atari 400 16K	349.00
Atari 825 Printer	599.00
Atari 850 Interface	139.00
Atari 810 Disk Drive	449.00
Atari 800 16K	749.00
Epson MX-70	349.00
Epson MX-80	449.00
Epson MX-80 FT	549.00
Epson MX-100 FT	729.00

#### CALL OMEGA TOLL FREE! WEST COAST 1-800-235-3581

OMEGA SALES CO.

3533 Old Conejo Rd. #102 Newbury Park, CA 91320 1-805-499-3678

CA. TOLL FREE 1-800-322-1873 **EAST COAST** 

**1-800-556-7586** OMEGA SALES CO.

12 Meeting St. Cumberland, RI 02864 1-401-722-1027

We Accept C.O.D.'s \* Stock Shipments Same Day or Next \* No Surcharge for Credit Cards \* All Equipment Factory Fresh w/MFT Warranty \* We Carry the Complete Line of Personal Saftware \* Prices do not Reflect Shipping Charges Sales Tax Where Applicate

OMEGA SALES COMPANY

PRICES ARE SUBJECT TO CHANGE WITHOUT NOTICE

## Popular Electronics<sup>®</sup>

WORLD'S LARGEST SELLING ELECTRONICS MAGAZINE

l	Feature Articles	W/2016
	NEW TELEPHONE DEVICES TAKE PAIN OUT OF DIALING/Walter Salm	45
I	A roundup of controllers for telephones and their special features are discussed.	00
ĺ	DECIMAL MULTIPLICATION FOR THE ZX-80/Loyd Redman	63
	Construction Articles	1 1 TO 1
I	BUILD A LOW-COST STEREO COMPONENT SWITCHBOX/Bill Arrington and Larry Sanders Facilitates switching in or out of audio devices.	52
	ONE-CHIP R-F MODULATOR FOR CRISP COLOR SIGNALS/Marty Bergan and Ben Scott	59
	BUILD THE TIME-ON RECORDER/Daniel M. Flynn	64
l	Determines time an appliance or TV is being used.	
i	DESIGNING WITH THE 8080 MICROPROCESSOR/ Randy Carlstrom  Part 6: Conclusion—Programming the CPU Module's Program ROM.	69
l		
l	Equipment Reviews	
	ILP AUDIO POWER AMPLIFIER MODULE	
	PANASONIC MODEL CT-3031 13" COLOR TV XEROX MODEL 820 DESKTOP COMPUTER	
l	TWO ALBIA INSTRUMENT MODULES	
	ENTERTAINMENT ELECTRONICS/Ivan Berger	22
l	Live Recording Revisited.	
	COMPUTER BITS/Carl Warren	_ 41
	COMPUTER SOURCES/Leslie Solomon	84
	HOBBY SCENE/Leslie Solomon	
	FUNDAMENTAL FACTS/ Walter Buchsbaum	
	Feedback Fundamentals.	
	SOLID-STATE DEVELOPMENTS/Forrest M. Mims The New Power FETs.	_ 94
	EXPERIMENTER'S CORNER/Forrest M. Mims	_ 98
	DX LISTENING/ Glenn Hauser	102
	More American Shortwave Stations on the Air Soon.	
	PROJECT OF THE MONTH/Forrest M. Mims	109
	Departments	
	EDITORIAL/Art Salsberg	6
	Tilting the Future.	
	LETTERS	
	NEW PRODUCTS	
	OPERATION ASSIST	. 116
	ADVERTISER'S INDEX	121

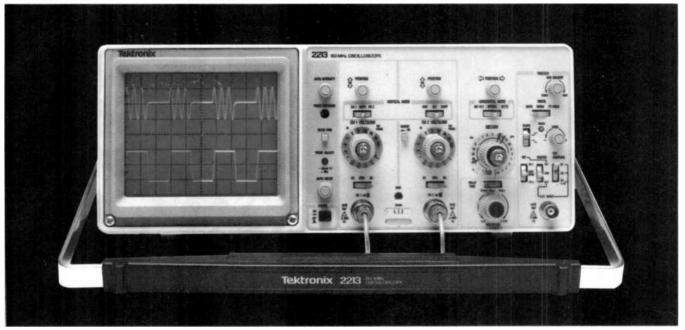
COVER PHOTO BY FRED BURRELL Copyright © 1982

PERSONAL ELECTRONICS NEWS.

COPYRIGHT © 1982 BY ZIFF-DAVIS PUBLISHING COMPANY. All rights reserved. Popular Electronics (ISSN 0032-4485) February 1982, Volume 20, Number 2. Published monthly by Ziff-Davis Publishing Co., at One Park Ave., New York, NY 10016. Richard P. Friese, President; Selwyn Taubman, Treasurer; Bertram A. Absams, Secretary. One year subscription rate for U.S. and Possessions, \$15.00; Canada, \$20.00; all other countries, \$23.00 (cash orders only, payable in U.S. currency). Second Class Postage Paid at New York, N.Y. 10016 and at additional mailing offices. Authorized as second class mail by the Post Office Dept., Ottawa, Canada, and for payment of postage in cash. POPULAR ELECTRONICS including ELECTRONICS WORLD, Trade Mark Registered. Indexed in the Reader's Guide to Periodical Literature. Ziff-Davis also publishes Boating, Car and Driver, Cycle, Flying, Popular Photography, Skiing, Stereo Review, Electronic Experimenter's Handbook, and Tape Recording & Buying Guide. Forms 3579 and all Subscription Correspondence: POPULAR ELECTRONICS. Circulation Dept. P.O. Box 2774, Boulder, CO 80302. Please allow at least eight weeks for change of address, enclosing, if possible, an address label from a recent issue. Permissions. Material in this publication may not be reproduced in any form without permission. Requests for permission should be directed to John Babcock, Rights and Permissions, Ziff-Davis Publishing Co., One Park Ave., New York, NY 10016.

122





## The scope: Tektronix. The performance: extraordinary. The price: now just \$1100!

The 2213 is the oscilloscope you've been waiting for, from the world's largest and most respected scope manufacturer.

Its advanced design makes possible an unprecedented low price for quality, performance and reliability that are unmistakably Tektronix<sup>1</sup>

Now, when you order direct via our new toll-free order desk, you can take delivery on this Tektronix oscilloscope for the lowest price ever offered!

The 2213's radical new design includes 65% fewer mechanical parts, fewer circuit boards, electrical connectors and cabling. Result: a lower price for you plus far greater reliability.

Yet performance is pure Tektronix there's 60 MHz bandwidth for digital and high-speed analog circuits. The sensitivity for low signal measurements. The sweep speeds for fast logic families. A complete trigger system for digital, analog or video waveforms. And new high-performance Tektronix probes are included!

#### 2213 PERFORMANCE

**Bandwidth:** Two channels dc—60 MHz from 10 V div to 20 mV div (50 MHz from 2 mV div to 10 mV div)

Sweep speeds: Sweeps from 0.5 s to 50 ns (to 5 ns/div with X10 mag)

Sensitivity: Sca e factors from 100 V div (10X probe) to 2 mV div (1X probe) Accurate to ± 3% Ac or do coupling **Delayed sweep measurements:** Standard sweep, intensified after delay and delayed

(Need dual time-base performance and timing accuracy to ± 1.5%? Ask about our 2215 priced at \$1400)

Complete trigger system: Modes include TV field normal vertical mode and automatic, internal external, and line sources variable holdoff

**Probes:** High performance positive attachment. 10-14 pF and 60 MHz at the probe tip

The price: Just \$1100 complete\*. Order direct from Tektronix National Marketing Center. Phones are staffed by technical people who can answer your questions about the

2213 Your direct order includes a 15-day return policy and full Tektronix warranty

For 35 years, Tektronix has been bringing the highest standard of performance to professionals throughout the world.

Now it's easier than ever to get your hands on a Tek scope!

ORDER TOLL-FREE 800-547-1845

Ask for Department 200

(In Oregon, Alaska and Hawaii 1-503-627-5402 collect) Lines are open from 8 am EST to 5 pm PST

\*Price FO B Beaverton OR



## personal computer.

#### Introducing the Sinclair ZX81

If you're ever going to buy a personal computer, now is the time to do it.

The new Sinclair ZX81 is the most powerful, yet easy-to-use computer ever offered for anywhere near the price: only \$149.95\* completely assembled.

Don't let the price fool you. The ZX81 has just about everything you could ask for in a personal computer.

#### A breakthrough in personal computers

The ZX81 is a major advance over the original Sinclair ZX80-the world's largest selling personal computer and the first for under \$200

In fact, the ZX81's new 8K Extended BASIC offers features found only on computers costing two or three times as much. Just look at what you get:

- Continuous display, including moving graphics
- Multi-dimensional string and numerical

Plus shipping and handling. Price includes connectors for TV and cassette, AC adaptor, and FREE manual

- Mathematical and scientific functions accurate to 8 decimal places
- Unique one-touch entry of key words like PRINT, RUN and LIST
- Automatic syntax error detection and easy editing
- Randomize function useful for both games and serious applications
- Built-in interface for ZX Printer
- 1K of memory expandable to 16K

The ZX81 is also very convenient to use. It hooks up to any television set to produce a clear 32-column by 24-line display. And you can use a regular cassette recorder to store and recall programs by name.

#### If you already own a ZX80

STI SE TE STI SE TE STI SE STI The 8K Extended BASIC chip used in the ZX81 is available as a plug-in replacement for your ZX80 for only \$39.95, plus shipping and handling-complete with new keyboard overlay and the ZX81 manual.

So in just a few minutes, with no special skills or tools required, you can upgrade your ZX80 to have all the powerful features of the ZX81. (You'll have everything except continuous display, but you can still use the PAUSE and SCROLL commands to get moving graphics.)

With the 8K BASIC chip, your ZX80 will also be equipped to use the ZX Printer and Sinclair software.

#### Order at no risk\*\*

We'll give you 10 days to try out the ZX81. If you're not completely satisfied, just return it to Sinclair Research and we'll give you a full refund.

And if you have a problem with your ZX81, send it to Sinclair Research within 90 days and we'll repair or replace it at no charge.

Does not apply to ZX81 kits



NEW SOFTWARE: Sincialr has published pre-recorded programs on cassettes for your ZX81, or ZX80 with 8K BASIC We're constantly coming out with new programs, so we'll send you our latest software catalog with your computer



ZX PRINTER: The Sinclair ZX Printer will work with your ZX81, or ZX80 with 8K BASIC. It will be available in the near future and will cost less than \$100.




**16K MEMORY MODULE:** Like any powerful, full fledged computer, the ZX81 is expandable. Sinclair's 16K memory module plugs right onto the back of your ZX81 (or ZX80) with or without 8K BASIC) Cost is \$99.95, plus shipping and handling.



ZX81 MANUAL: The ZX81 comes with a comprehensive 164 page programming gulde and operating manual designed for both beginners and experienced computer users. A \$10.95 value, it's yours free with the ZX81





#### Tilting the Future

As we write, the New Year is approaching (which will give you some idea about the lead time required to produce a monthly magazine), and a flood of trend information is coming in, as usual. Of course, we've all forgotten what last year's prognosticators had foretold, so we start fresh once again.

According to a recent study by Venture Development Corp. (Wellesley, MA), there's a trend toward a "new practicality" among upscale-income homeowners. Asked to comment on a wide range of products and services, leading the respondents' list of desirable new electronic products was intrusion/burglar alarms (27.6%). This was followed by flat-panel TV with 25.1%, home heating-cooling efficiency control/monitoring (24.1%), and home computers (23.5%). Home entertainment products of high interest following this group were projection TV (16.4%), video recorder (15.6%), and video disc player (11.6%).

If the foregoing national study rings true, we are leaning toward becoming a people who plan to spend more time at home, and would hope to do so as safely, inexpensively, and enjoyably as possible through management of electronic contrivances.

New corporate marketing concepts, too, appear with greater frequency at this time of the year, as most companies make grist for

annual sales and stockholder meetings. For example, Texas Instruments announced a change in marketing strategy of its 99/4A home computer away from independent computer stores toward the general consumer marketers, now terming its computer an upscale learning aid. In another marketing move, Apple Computer required its authorized dealers to sign a contract modification prohibiting them from selling Apple products by mail so that the maker can properly support the computers. Dealers who did not sign were assumed to have terminated their dealerships effective December 4, 1981.

And what about the new FCC electromagnetic interference regulations? Did you know that it's easier on commercial/business computers than on home computers? Whereas a business computer need only comply with the FCC requirements, with existing Class A equipment given until October 1, 1983 to do so, Class B home equipment had to be certified by the FCC as of January 1, 1981. (Yes, 1981, not 1982). Compliance means that the manufacturer keeps his test data in the event the FCC wishes to see it, while certification means that the test data be sent to the FCC for approval and the hoped-for issuance of the proper certificate. Also, the FCC might still want to see the equipment before okaying the equipment so that it can be legally sold. Consequently, a "business" computer can get on the market faster than a "home" or 'personal" computer. So there's an incentive for some people to call a personal computer a business computer.

Aside from computers, the world of ether has its interesting marketing moves that will influence what people will be viewing and hearing. For example, RCA became an auctioneer at the end of '81. RCA American Communications, Inc., that is. Seven transponders for its not-yet-launched Satcom IV satellite were in the gallery, with 53 bidders competing for a spot that's expected to be operational April 1982. What will this all add to TV programming? We're not sure yet, since speculators can sell their lease to any one they wish (assuming FCC approval that the whole auction is really legal). There'll be more religious programming, it seems, since a religious programmer, Billy Batts, won a transponder-lease bid with \$14.1 million.

One never knows when marketing directions will greatly change our lives. A case in point is the development of a microprocessor by Intel Corp. for the now-defunct Busicom desktop calculator. The CPU-Intel's 4004-turned out to be the birth of the microprocessor industry, changing the course of technology. Oh, yes, it all started only ten years ago, with this CPU created by Intel's Marcian "Ted" Hoff, and work guided by Federico Faggin (who later founded Zilog, Inc.). Happy tenth anniversary!

Art Salaberg

#### **Popular Electronics**

JOE MESICS Publisher

ARTHUR P. SALSBERG Editorial Director

DONALD ME **Executive Editor** LESLIE SOLOMON

Senior Technical Editor JOHN R. RIGGS Managing Editor EDWARD I. BUXBAUM Art Director

JOSEPH DESPOSITO Technical Editor

DAVID M. WEBER

Features Editor

AMDRE DUZANT Technical Illustrator

CARMEN ROBLES
Production Editor

JEFF NEWMAN
Editorial Assistant

Contributing Editors Carl Warren, Stan Prentiss, Glenn Hauser, Julian Hirsch, Forrest Mims, Walter Buchsbaum

MARIE MAESTRI Executive Assistant

**Editorial and Executive Offices** One Park Avenue New York, New York 10016 212 725-3500

Publisher Joe E. Mesics 212 725-3568

New York Office Advertising Manager Richard Govatski (725-7460) Sales: Tom Ballou (725-3578) Ken Lipka (725-3580)

Midwestern Office Suite 1400, 180 N. Michigan Ave. Chicago, IL 60601 (312 346-2600) Sales: Ted Welch

Western Representative Norman S. Schindler & Associates, Inc. 7050 Owensmouth Ave., #209 Canoga Park, CA 91303 (213 999-1414) Sales: Norm Schindler, David Adrian

Representation In Japan J. S. Yagi Iwai Trading Co., Ltd. 603 Ginza Sky Heights Bldg. 18-13, Ginza 7-Chome Tokyo, Japan 104

Ziff-Davis Publishing Company

Richard P. Friese Albert S. Traina

President President, Consumer Magazine Division Executive Vice President

Senior Vice Presidents

Vice Presidents

Furman Hebb Phillip T. Heffernan Sidney Holtz

Edward D. Muhlfeld Philip Sine

Robert Bavier **Baird Davis** 

George Morrissey

Selwyn Taubman

Treasurer Bertram A. Abrams Secretary

Editorial correspondence: POPULAR ELECTRONICS, 1 Park Ave., New York, NY 10016. Editorial contributions must be accompanied by return postage and will be handled with reasonable care; however, publisher assumes no re-sponsibility for return or safety of manuscripts, art work, or models submitted

The publisher has no knowledge of any proprietary rights nich will be violated by the making or using of any items disclosed in this issue.








# In a world where sound reaches new levels every day, ADC delivers the ultimate high.

The ultimate high is total control. And an ADC Sound Shaper \* Frequency Equalizer lets you control your sound and custom-tailor your music with the mastery of a pro.

And no better way demonstrates the benefits of an ADC Sound Shaper than taping. Even without a studio environment, you can recreate your personal recordings by changing the frequency response curve of the source material — making the sound more like the original and more agreeable to your ears.

Our complete ADC Sound Shaper IC line\* has an equalizer that is right for you and your system. The SS-110 ten-band full octave equalizer, a step up from our SS-1, features LED-lit slide controls and one-way tape dubbing. If you desire even more control, our twelve-band SS-II and top-of-the-line SS-III include two-way tape dubbing and sub-sonic filters. Our SS-III Paragraphic™ with 24 ancillary switches that enable you to control 36 bands per channel combines



the ease and control of a graphic equalizer with the precision and versatility of a parametric. All at a price you can afford.

All of our equalizers feature LEDlit slide controls allowing for visual plotting of the equalization curve. And all ADC Sound Shapers embody the outstanding ADC technology that has made us the leaders in the industry.

To really complete your custom-tailored control-ability, our ADC Real Time Spectrum Analyzer is a must. Equipped with its own pink noise generator and calibrated microphone, the SA-1 provides a visual presentation of the changing spectrum through 132 LED displays. So you can actually see proof of the equalized sound you've achieved.

With an ADC Sound Shaper and an ADC Real Time Spectrum Analyzer, you can attain a new level of control. And ultimately, isn't that the musical high you've always wanted?

Frequency Equalizers
and Spectrum Analyzer



Sound thinking has moved us even further ahead.


Write for a free 24-page booklet. "Shaping Sound at Home: A Guide to Equalization" (A \$2.50 value.)
BSR (USA) Ltd., Blauvelt, N.Y. 10913, BSR (Canada) Ltd., Rexdale Ontario

Sound Shaper is a registered trademark of Audio Dynamics Corporation. \*IC indicases new Sound Shaper\* series.

CIRCLE NO. 64 ON FREE INFORMATION CARD

# New from NRI! The first at-home training in videocassette recorder repair with exclusive videotaped lessons.

Learn Video/Audio Servicing...
includes RCA state-of-the-art VCR,
NRI Action Video lessons,
plus full training in
color TV and audio repair.





Learn as you work with equipment you keep.

Now, you can learn the hottest, most wanted skill in home entertainment electronics...servicing and repairing videocassette recorders and video disc players. Well over 2 million units have already been sold and the demand is just starting! Already, qualified VCR technicians are in short supply...people are waiting up to a month for VCR repair.

Good jobs at good pay are going begging. And NRI can get you in on the action with convenient and effective athome training.

Choice of Specialized Training

NRI offers you three Master Courses in Video/Audio Servicing, each complete, each with equipment and training for the specialty you want. Each course thoroughly prepares you for color TV plus audio and video equipment. Then, you take the specialized hands-on training on the equipment you select.

You can get specialized audio experience as you build your own AM/FM stereo system complete with speakers. Or gain real bench experience with hands-on TV training as you build a 25" (diagonal)

fully-computerized, programmable color TV and professional test instruments. Or train with your own RCA videocassette recorder and NRI's exclusive Action Video servicing lessons on videotape.

#### State-of-the-Art VCR

This modern VCR features high-technology design with electronic pushbutton tuning, remote control, three recording speeds with up to 6-hour capacity, high-speed visual search, built-in clock/timer, memory rewind and audio dubbing capability. Direct drive motors and azimuth recording give outstanding picture reproduction.

It's yours to keep, as part of your training. You'll not only use it to learn operation and servicing techniques, but to play the absorbing NRI Action Video lessons that come as part of your specialized training. In word and picture, you'll learn theory, construction, and service procedures, see them explained in graphic closeups. And you get this unique training only with NRI!


#### Learn at Home at Your Convenience

No need to quit your job or tie up your evenings at night school. No time away from your family or expensive travel. NRI comes to you. You are a class of one, getting both theory and practical hands-on training backed up by our staff of experienced educators.

#### NRI the Pros' Choice

More than 67 years and a million and a half students later, NRI is still the first choice in home-study schools. A national survey of successful TV repairmen shows that more than half have had home-study training, and among them, it's NRI 3 to 1 over any other school.

That's because you can't beat the training and you can't beat the value. Only NRI combines exclusive fast-track training techniques with modern state-of-the-art equipment to give you the



Other NRI courses include microcomputers, communications electronics, electronic design.

skills you need for success quickly and easily. Only NRI offers such complete training with so many timely options for specialized bench experience. Send for our free catalog and get all the facts on these exciting Master Courses in Video/Audio servicing.

#### Free Catalog... No Salesman Will Call

Mail the postage-paid card today for your free copy of our 100-page look into tomorrow. It shows all the equipment you get, describes each lesson in detail. And it tells you about other important career opportunities in Microcomputers and Microprocessors, Digital and Communications Electronics, Electronic Design Technology, and more. Send today and get started on a big new future for yourself. If card has been removed, please write to us.



#### NRI SCHOOLS

McGraw-Hill Continuing Education Center 3939 Wisconsin Ave., Washington, D.C. 20016

We'll give you tomorrow.

### LETTERS

#### Sources of Learning

The article "Learn More to Earn More" (October 1981) was most revealing and should be of considerable assistance to your readers. One exploding source of learning is the community college. There are some 1200 of them now, offering scores of programs to train people for jobs in technical fields. There are short courses, degree programs, and weekend offerings. Cost is low and admissions are extremely flexible.—W. A. Harper, American Association of Community and Junior Colleges, Washington, DC.

#### **Obtaining Assistance**

Please tell your readers to try the obvious sources (the "Sams Index" and the manufacturer or his authorized service dealer) before seeking space in your "Operation Assist" column. I know you can't research every request for information that comes in, but a few minutes spent with a "Sams Index" might save space for those of us who really need to find something that is obsolete or rare.-Michael Wilson.

#### Apple II + Evaluation

In your evaluation of the Apple II+ personal computer (September 1981), why did your configuration include the use of two RAM cards (the Language System Card and the Microsoft RAM card)?—J. K. Gee, Cerritos, CA.

We only used one RAM card at a time, finding that replacing the language card with Microsoft's RAM card created no problems.—Ed.

#### **Toxic Gas Alarms**

The article "Toxic Gas Alarm" (September 1981) contained some information which might mislead some readers. First, methane is dangerous only if present in sufficient concentrations to be flammable (5%) or asphyxiating. Second, there are several components of smoke (including carbon monoxide) to which the TGS is sensitive; and, in fact, if calibrated as prescribed in the article, the sensor will probably sound off in the proximity of a cigarette smoker. The reader should also be aware that there are other common household vapors and gases (created by such things as nail polish remover, hair sprays, etc.) that may cause "false alarms."—Norman Burnell, President, Electronic Safety Products Inc., Miami, FL.

#### **Correcting Computer Prices**

We're pleased you covered the new Performance Business Machines Corp. CPC-1000 microcomputer in your November "Computer Bits" column. For the record, the price given (\$3450) is for quantities of 1000, not for a quantity of one, as implied. Actual end-user price will be higher, as distributors will do final assembly and system test at their facilities and will, in turn, sell the machine in smaller quantities to computer dealers and others for retail sale.—Larry Strober, Vice President, Marketing and Sales, Performance Business Machines, San Rafael; CA.

#### Worth Every Bit of It

Every now and then one issue of a magazine is worth the subscription price for a whole year. Your December issue qualifies. "The Electronic World" special on Computer Languages is one of the clearest on the subject that I've seen. And the Craig Stark comparison of Audio Cassette Tapes was neat and to the point.—Glenn Kirkland, Bethesda, MD

#### **New DX Listening Schedule**

I am very sorry that you have decided to eliminate the Hauser DX column (it was not in December). The English Broadcast columns were especially useful.—Marvin T. Schmidt, Rogers, AR.

The Hauser columns have not been dropped. The English Broadcasts listing will be printed twice a year. (It was in the January issue and will appear again in July.) The regular "DX Listening" column will appear in alternate issues. It is felt that this new schedule will enable us to check and verify listings more accurately and keep them up to date.-Ed.

In "Melodic Telephone Ringer" (November, p 57), resistor R11 should be 3.3 kilohms in both the Parts List and the schematic. Also on the schematic, the inputs to *IC1*, the optoisolator, should be pins 1 and 2 not 1 and 3.

In "Oscilloscope Time-Base Generator" (November, p 77), the output pins of IC3 and IC4 should be labelled 3 for the first stage of each IC and 11 for the second stage.

#### Visit Your Heathkit Electronic Center<sup>\*</sup>

where Heath/Zenith Products are displayed, sold and serviced.

PHOENIX, AZ 2727 W. Indian School Rd. 602-279-6247 ANAHEIM, CA 330 E. Bali Rd 714-776-9420 CAMPBELL, CA 2350 S. Bascom Ave. 408-377-8920 EL CERRITO, CA 6000 Potrero Ave. 415-236-8870 LA MESA, CA 8363 Center Dr. 714-461-0110 LOS ANGELES, CA 2309 S. Flower St. 213-749-0261 POMONA, CA 1555 N. Orange Grove Ave. 714-623-3543 REDWOOD CITY, CA 2001 Middlefield Rd. 415-365-8155 SACRAMENTO, CA 1860 Fulton Ave. 916-486-1575 **WOODLAND HILLS, CA** 22504 Ventura Blvd. 213-883-0531 DENVER, CO 5940 W. 38th Ave. 303-422-3408 AVON, CT 395 W. Main St. (Rt. 44) 203-678-0323 HIALEAH, FL 4705 W. 16th Ave. 305-823-2280 PLANTATION, FL 7173 W. Broward Blvd. 305-791-7300 TAMPA, FL 4019 W. Hillsborough Ave. 813-886-2541 ATLANTA, GA 5285 Roswell Rd. 404-252-4341 CHICAGO, IL 3462-66 W. Devon Ave. 312-583-3920 **OOWNERS GROVE, IL** 224 Ogden Ave. 312-852-1304 INCIANAPOLIS, IN 2112 E. 62nd St. 317-257-4321 MISSION, KS 5960 Lamar Ave 913-362-4486 LOUISVILLE KY 12401 Shelbyville Rd. 502-245-7811 KENNER, LA 1900 Veterans Memorial Hwy 504-467-6321 BALTIMORE, MD 1713 E. Joppa Rd. 301-661-4446 ROCKVILLE, MO 5542 Nicholson Lane 301-881-5420 PEABOOY, MA 242 Andover St. 617-531-9330 WELLESLEY, MA

BRIOGETON, MO 3794 McKelvey Rd. 314-291-1850 OMAHA. NE 9207 Maple St. 402-391-2071 **ASBURY PARK, NJ** 1013 State Hwy. 35 201-775-1231 FAIR LAWN, NJ 35-07 Broadway (Rt. 4) 201-791-6935 AMHERST, NY 716-835-3090 JERICHO, L.I. NY 15 Jericho Turnpike 516-334-8181 ROCHESTER, NY 937 Jefferson Rd. 716-424-2560 N. WHITE PLAINS, NY 914-761-7690 CLEVELANO, OH 28100 Chagrin Blvd. 216-292-7553 COLUMBUS, DH 2500 Morse Rd. 614-475-7200 TOLEDO, OH 48 S. Byrne Rd. 419-537-1887 WOODLAWN, OH 10133 Springfield Pike 513-771-8850 OKLAHOMA CITY, OK 2727 Northwest Expressway 405-848-7593 PORTLAND, OR - see Vancouver, WA FRAZER, PA 630 Lancaster Pike (Rt. 30) 215-647-5555 PHILAOELPHIA, PA 6318 Roosevelt Blvd. 215-288-0180 PITTSBURGH, PA 3482 Wm. Penn Hwy. 412-824-3564 WARWICK, RI 558 Greenwich Ave. 401-738-5150 OALLAS, TX 2715 Ross Ave. 214-826-4053 FORT WORTH, TX 6825-A Green Oaks Rd. 817-737-8822 HOUSTON, TX 1704 W. Loop N. 713-869-5263 SAN ANTONIO, TX 7111 Blanco Road 512-341-8876 MIOVALE, UT 58 East 7200 South 801-566-4626 ALEXANORIA, VA 6201 Richmond Hwy. VIRGINIA BEACH, VA 1055 Independence Blvd. 804-460-0997 SEATTLE, WA 505 8th Ave. N 206-682-2172 TUKWILA, WA 15439 53rd Ave. S. 206-246-5357 VANCOUVER, WA 516 S.E. Chkalov Drive 206-254-4441

\*Units of Veritechnology Electronics Corp. CP-199R3

165 Worcester Ave.

18645 W. Eight Mile Rd. 313-535-6480

t8149 E. Eight Mile Rd. 313-772-0416

617-237-1510

DETROIT, MI

E. DETROIT, MI

HOPKINS, MN

ST. PAUL, MN

101 Shady Oak Rd. 612-938-6371

1645 White Bear Ave. 612-778-1211

MILWAUKEE, WI

414-873-8250

## CLEAR.QUICK.QUIET. ALL THREE, ONLY \$1,095.\*

You get sharp, easy-to-read printouts. You get them fast, over 150 characters per second, from a printer that's loaded with convenience features.

The Heath/Zenith 25 Printer is a heavy-duty, high-speed, dot matrix printer. It produces up to 300 lines per minute with whisper-quiet smoothness. The entire 95-character ASCII set prints in upper case and lower case with descenders, in a 9 x 9 matrix. All functions and timing are microprocessor-controlled.

The features described below tell only part of the story. You have to see it in action to know how good it really is.

Pick the store nearest you from the list at left. And stop in today for a demonstration of the Heath/Zenith 25 Printer. If you can't get to a store, send \$1.00 for the new Zenith Data Systems Catalog of assembled commercial computers and also receive free the latest Heathkit Catalog. Write Heath Co., Dept. 010-864, Benton Harbor, MI 49022.


#### HEATH/ZENITH

#### Your strong partner

Adjustable tractor-feed width with dual sets of tractors for smooth, bi-directional paper movement. Adjustable vertical and horizontal tabs.

Character pitch is hardware or software-selectable at 10, 12, 13.2 and 16.5 characters per inch, for a maximum of 222 characters per line. That gives you great flexibility in setting up forms. Standard RS-232C interfacing for compatibility with most systems. Also 20mA current loop serial interface.

Uses standard edgepurched papers in single or multiple forms or fanfold. Software- or hardwareselectable baud rates at 110, 150, 300, 600, 1200, 4800 and 9600.



33 block graphic characters for charts and graphs.

Character set includes

Heavy-duty construction for reliable operation and long life under daily use. Convenient cartridge ribbon for quick, nomess replacement Completely enclosed cabinet muffles sound for quiet operation.

Special detectors tell you when you're out of paper or when paper jams.

<sup>\*</sup>In kit form, F.O.B. Beriton Harbor, MI. Also available completely assembled and tested at \$1,595. Prices and specifications are subject to change without notice

## NEW PRODUCTS

Additional information on new products covered in this section is available from the manufacturers. Either circle the item's code number on the Free Information Card or write to the manufacturer at the address given.

#### Ultra-Miniature Cartridges



Audio-Technica's AT55XE is claimed by the manufacturer to be one of the smallest cartridges made, weighing 2.8 grams. It features a 0.3 x 0.7 mm eliptical diamond stylus and a low-mass tubular cantilever. Tracking force is 1.2 to 1.8 grams. The cartridge mounts on any tonearm with standard ½", centered mounting holes. The AT55XE is a moving-magnet cartridge with a frequency response of 15 Hz to 25 kHz; output at 5 cm/s and 1 kHz,

#### 3-Head Cassette Deck



Radio Shack is now offering a three-head (ferrite), solenoid-operated cassette deck with double Dolby NR, the Realistic SCT-32. The unit has light-touch controls with color-coded LED status indicators. An automatic record-mute feature works in conjunction with the pause control to

permit tape editing. A memory function resets the tape to the desired position, and a timer input permits unattended operation under the control of an external timer (not included). Twin two-color, 14-step fluorescent meters display either the instantaneous signal level, or a real-time view of the highest signal level encountered. A variable bias control and tape selector adjust for normal, chrome, or metal tapes. Specs: frequency response (metal, ±3 dB), 30 Hz to 21 kHz; wow and flutter, 0.6%; THD, 0.8%; S/N, 69 dB. \$400.

CIRCLE NO. 93 ON FREE INFORMATION CARD

3.5 mV; channel separation (1 kHz/10 kHz), 28 dB/18 dB; and channel balance, 1 dB, \$125.

CIRCLE NO. 91 ON FREE INFORMATION CARD

#### **Microcomputer Quay**

The Quay Model 500 is a single-board, dual double-density 51/4" flexible disk-drive computer that is CP/M based. A single-sided disk has a formatted capacity in excess of 400K bytes. Disk access is under DMA control, facilitating high-speed data transfers and multi-tasking CPU (Z80A) operation. Read-after-write verification is automatically performed on all transfers to the disk units. System support includes serial console (RS232C or

20 mA) and parallel line printer ports. Memory consists of 32K bytes of dynamic RAM, expandable to 65K. An expansion port supports two additional disk drives. The desktop cabinet is turnkey operated for system security, \$2995.

CIRCLE NO. 94 ON ERFE INFORMATION CARD

#### **Etching System**



Stellmaker Enterprises has designed a power etching kit that includes air pump, air disperser, base with support for a 4½-pint plastic tank, and mounting screws and instructions for assembly. The system will etch pc boards up to 6" x 6". The action of the air pump in agitating the acid is claimed to make for faster and more even etching. \$34.50. Address: Stellmaker Enterprises, 250 Pequot Tr., Westerly, R1 02891.

#### **Digital Multimeter with Analog Display**



Simpson's Model 467 is a hand-held DMM that has a 22-LCD bargraph to supplement its 3½-digit display. The digital section measures de voltage from 200 mV to 1000 V; de current from 200  $\mu$ A to 2000 mA; ac voltage from 200 mV to 750 V; ac current from 200  $\mu$ A to 2000 mA; and resistance from 200 ohms to 2 megohms. Each of the ranges encompasses five divisions. Basic accuracy is said to be 0.1%. The analog section is

designed for observing trends, peaking, and nulling. Peak-hold accuracy is given as approximately 1% of input. Other features include fast pulse-detection for logic analysis, and a visible/audible continuity indication, i.e., the pulse display is held for approximately 100 ms and is accompanied by a tone. Optional accessories include temperature, r-f, and high voltage probes, Amp-Clamp adapter, and carrying case. \$245.

CIRCLE NO. 92 ON FREE INFORMATION CARD

#### **Ear-Hanging Headphones**



Sony's E33 is a set of two individual MDR-type drivers designed to hang from



## What makes this radar detector so desirable that people used to willingly wait months for it?

Anyone who has used a conventional passive radar detector knows that they don't work over hills, around corners, or from behind. The ESCORT\* radar warning receiver does. Its uncanny sensitivity enables it to pick up radar traps 3 to 5 times farther than common detectors. It detects the thinly scattered residue of a radar beam like the glow of headlights on a dark, foggy road. You don't need to be in the direct beam. Conventional detectors do. Plus, ESCORT's extraordinary range doesn't come at the expense of more false alarms. In fact, ESCORT has fewer types and sources of false alarms than do the lower technology units. Here's how we do it.

#### The unfair advantage

ESCORT's secret weapon is its superheterodyne receiving circuitry. The technique was discovered by Signal Corps Capt. Edwin H. Armstrong in the military's quest for more sensitive receiving equipment. ESCORT's Varactor-Tuned Gunn Oscillator singles out X and K band (10.525 and 24.150Hz) radar frequencies for close, careful, and timely examination. Only ESCORT uses this costly. exacting component. But now the dilemma.

#### The Lady or The Tiger

At the instant of contact, how can you tell a faint glimmer from an intense radar beam? Is it a far away glint or a trigger type radar dead ahead? With ESCORT it's easy: smooth, accurate signal strength information. A soothing, variable speed beep reacts to radar like a Geiger counter, while an illuminated meter registers fine gradations. You'll know whether the radar is miles away or right next to you. In addition, the sound you'll hear is different for each radar band. K band doesn't travel as far, so its sound is more urgent. ESCORT keeps you totally informed.

#### The right stuff

ESCORT looks and feels right. Its inconspicious size (1.5Hx5.25Wx5D).cigarlighterpowerconnector and hook and loop or visor clip mounting make installation easy. flexible, and attractive. The aural alarm is volume adjustable and the alert lamp is photoelectrically dimmed after dark to preserve your night vision. And, a unique city/highway switch adjusts X band sensitivity for fewer distractions from radar burglar alarms that share the police frequency while leaving K band at full strength.

#### Made in Cincinnati

Another nice thing about owning an ESCORT is that you deal directly with the factory. You get the advantage

of speaking with the most knowledgable experts available and saving us both money at the same time. Further, in the unlikely event that your ESCORT ever needs repair, our service professionals are at your personal disposal. Everything you need is only a phone call or parcel delivery away.



#### Corroborating evidence

CAR and DRIVER . . . "Ranked according to performance, the ESCORT is first choice . . . it looks l.ke precision equipment, has a convenient visor mount, and has the most Informative warning system of any unit on the market . . . the ESCORT boasts the most careful and clever planning, the most pleasing packaging, and the most solid construction of the lot."

BMWCCA ROUNDEL . . . "The volume control has a 'silky' feel to it; in fact, the entire unit does. If you want the best. This is it. There is nothing else like it."

PLAYBOY . . . "ESCORT radar detectors . . . (are) generally acknowledged to be the finest, most sensitive, most uncompromising effort at high technology in the field."

PENTHOUSE . . . "ESCORT's performance stood out like an F-15 in a covey of Sabrajets."

AUTOWEEK... "The ESCORT detector by Cincinnati Microwave . . . is still the most sensitive, versatile detector of the lot."

#### The acid test

There's only one way to really find out what ESCORT is all about. We'll give you 30 days to test it for yourself. If you're not absolutely satisfied, we'll refund

your purchase as well as pay for your postage costs to return it. In fact, try an ESCORT and any other detector of your choice. Test them both for 30 days and return the one you don't like. We're not worried because we know which one you'll keep. As further insurance for your investment, ESCORT comes with a full one year limited warranty on both parts and labor. This doesn't worry us either because ESCORT has a reputation for reliability. We know that once you try an ESCORT, radar will never be the same again. So go ahead and do it. Order today.

#### You don't have to wait

Just send the following to the address below:

- ☐ Your name and complete street address.
   ☐ How many ESCORTs you want.
- Any special shipping instructions
- ☐ Your daytime telephone number.
- ☐ A check or money order.





Visa and MasterCard buyers may substitute their credit card number and expiration date for the check. Or call us toll free and save the trip to the mail box.

CALL TOLL FREE . . . 800-543-1608 IN OHIO CALL . . . . . 800-582-2696

ESCORT (Includes everything)....\$245.00 Ohio residents add \$13.48 sales tax.

#### Extra speedy delivery

If you order with a bank check, money order, Visa, or MasterCard, your order is processed for shipping immediately. Personal or company checks regulre an additional 18 days.



☐ CINCINNATI MICROWAVE Department 531 255 Northland Boulevard Cincinnati, Ohio 45246 each ear without a headband. Each earphone weighs approximately 12 grams, and has a frequency response from 40 to 18,000 Hz. The phones are supplied with a mini-stereo plug, i.e., they are for use with portable stereos such as the Walkman. \$35.

CIRCLE NO. 95 ON FREE INFORMATION CARD

#### **Video Cabinet**



The Model 2490 cabinet from the Gusdorf Corp. is designed for all 19" sets, plus

VCR or videodisc equipment. Doors conceal a storage compartment that can house a collection of software and accessories. The VCR shelf glides out for easy access when loading cassettes or discs. Dimensions are 31½"H × 27"W × 15"D. \$87.

CIRCLE NO. 96 ON FREE INFORMATION CARD

### Apple Mass-Storage System



The Apple III ProFile Personal Mass-Storage System is a self-contained hard-disk system featuring an intelligent controller, a 51/4" Winchester-type disk drive, power supply, read/write head, interface card, and driver software. It is said to increase Apple III's on-line storage capacity to 5-million bytes—equivalent to the amount of information stored by 35 floppy diskettes. The increased storage capacity, combined with fast access times, permits, among other things, expanded word processing and graphics capabilities, according to the manufacturer. Seven new software programs have been developed to

take advantage of the system—including programs in Pascal, Business BASIC, and VisiCalc III. Profile can be used with any Apple III that has 128K bytes of RAM when used with Apple's new operating system, called the Sophisticated Operating System 1.1. Price is \$3500 for the Pro-File alone; \$6990 for the Apple III/Pro-File system.

CIRCLE NO. 97 ON FREE INFORMATION CARD

#### **Interface Analyzer**



The Model 700 from Electro Standards Laboratory is an interface analyzer designed as a diagnostic tool for use at the standard ElA RS-232 or CCITT V.24/MIL-188C data interface of modems, multiplexers, terminals, and computers. It monitors all data, timing, and control signals. The Model 700 features tri-state

## The printer you always wanted but could never afford,



## now you can afford. Epson.

The most revolutionary thing about the Epson MX-80 isn't the bidirectional printing or the logical seeking func-

tion. It isn't even the disposable print head—although that's pretty revolutionary. The most revolutionary thing about the MX-80 is the price. How, you may ask, could a printer that does as much as the MX-80 cost less than \$650?

Frankly, it wasn't easy. But the MX-80 could only have come from the world's largest manufacturer of print mechanisms. Epson.

The world's first disposable print head. When it wears out, you can just throw it away, because it's one of the least expensive print heads you can buy. And you can change it yourself with one hand.

We spent three long years designing the MX-80 from the ground up to have all the functions people wanted, to

be reliable like all Epson Printers, and to be produced on a scale that would allow us to charge less for each one. The MX-80 is our proof that it can be done.

Among its features, the MX-80 prints 96 ASCII, 64 graphic and eight international characters in a tack-sharp 9x9 matrix. It prints bidirectionally at 80 CPS with a logical seeking function to maximize throughput. And it has the world's first disposable print head.

If you've ever wanted a printer that could do it all at a price you could afford, you've got to see the Epson MX-80.

Because seeing is believing.






3415 Kashiwa Street, Torrance, California 90505 • Telephone (213) 539-9140

BETWEEN ATARI® COMPUTERS AND ALL OTHERS.





















3.7 million reasons why the ATARI Home Computer is something to see.


The display screen used with our computers is composed of 192 horizontal lines, each containing 320 dots. Delivering color and luminosity instructions to each dot for a second requires 3.7 million cycles...a lot of work for the normal 6502 processor.

That's why the ATARI computer has equipped its 6502 with its own electronic assistant. It's called ANTIC, and it handles all the display work, leaving the 6502 free to handle the rest. What this means to you is uncompromisingly spectacular display capabilities without loss of computer power needed to carry out the demands

of your program.
That's a quality you just don't find in ordinary personal computers. And it's one of the reasons some computer experts say that ATARI computers are so far ahead of their time.

There's more... which is what you'd expect from ATARI.

Language. The ATARI Personal Computer uses several programming languages to give the user maximum control of its extraordi-nary capabilities. PILOT, Microsoft BASIC\* and ATARI BASIC are understood and spoken by the ATARI computer. You'll also find our Assembler Editor cartridge indispensable for machine language programming





rate microchip. This leaves the principal microprocessor chips free to perform other tasks. And you can take full advantage of this capability which is designed for easy programming. Change. ATARI Home Computers have been designed to make change and expansion easy. The ATARI computer has a modular operating system\* that can be easily replaced as new technology develops. If you need it, memory expansion requires no more

than inserting additional RAM modules\*
And the ATARI ROM cartridge system also makes it easy to change languages. In short, your ATARI computer won't be obsoleted by future developments... beause it already incorporates the future.

Sound. An ATARI computer has four sound generators, or voices, activated by a sepa-

Sharing. To learn more about the amazing capabilities of ATARI computers, visit your local computer store for a demon-stration. Or send for our Technical User's Notes, intended for the serious programmer. They are only \$27 and contain a lot more information about our computers' special capabilities than most companies could tell. See your ATARI dealer, or send \$30 (\$27 plus \$3 postage and handling), payable to ATARI, to Technical Users Notes, c/o ATARI Customer Service, 1340 Bordeaux Avenue, Sunnyvale. CA 94086



\*ATARI 800 " computer only.

LEDs to display the polarity, activity, and validity of key interface signals, simultaneously, in red, green, and red-green mixtures. A compartment in the aluminum case holds a folded EIA cable and minipatchcords. Fifty test points access all 25 pins on each of the DTE or CDE connectors. A reference chart provides a description of EIA/CCITT interface signals. Powered by four 1.5-V AA batteries, the Model 700 is pocket-sized and weighs 15 oz. \$275. Address: Electro Standards Laboratory Inc., P.O. Box 9144, Providence, RI 02940

#### Mini Stereo System

The Rotel Micro 70 comprises a tuner, amplifier, and cassette deck. The amp is rated at 20 W/ch into 8 ohms or 24 W/ch into 4 ohms, with 0.08% THD over a frequency range from 20 to 20,000 Hz. The tuner has a MOSFET front end, and phase-locked MPX circuitry. Also, an illuminated dial pointer and tape monitor switch. The tape deck is metal-compatible, uses Dolby NR, and has a 5-LED/ch peak-level indicator. Record/playback

head is laminated high-B permalloy; erase head is ferrite core. Wow and flutter, 0.05%. \$360.

CIRCLE NO. 98 ON FREE INFORMATION CARD

#### 25" Color TV kit



The Heathkit GR-2500 color receiver features remote control and on-screen display of channel/time. A PLL Varactor tuning system is said to eliminate noise, contact wear, and the need for channel-to-channel fine tuning. The tuner is capable of receiving 35 CATV service channels and the 82 standard TV channels, as well as off-frequency signals from cable systems, master antenna, or video games. A solid-state automatic fringe-lock circuit is provided for picture stability and fringe-area reception. Digital picture-hold replaces vertical and horizontal customer controls. A comb-filter circuit is said to reproduce up to 330 lines of resolution. The audio section includes two 6" by 9" woofers and two 2" tweeters. The remote control unit (included) has full channel-select, channel-scan, on/off control, and volume adjust; and gives the owner the ability to answer his phone via the optional Space Phone feature. An indicator light shows when the phone is ringing, and an audible ring can be routed through the TV's speaker system. A sensitive microphone is said to permit conversation from anywhere in the room. The kit includes a crosshatch generator for alignment but does not include the cabinet (available separately). \$640 (Space Phone: \$45).

CIRCLE NO. 99 ON FREE INFORMATION CARD

**Radar Detector** 

The K40 from American Antenna is claimed to detect police radar at a range of 2.96 miles (combined X- and K-bands). The unit may be visor or dash-mounted, attaching with velcro strips. There are separate settings for city (1 mile or less) and highway driving (2 miles or more). A test switch enables a driver to verify that the detector is working properly: a red light flashes and a beeper sounds for ten seconds. The K40 features a waveguidecoupled die-cast antenna said to facilitate radar detection over long distances. Specs: frequency range (X-band) 10.525 GHz ±110 MHz. (K-band) 24.150 GHz ±110 MHz; sensitivity, (X-band) 112 dBm W cm; (K-band) 102 dBm W cm; current, 250 mA from 12 V dc. \$380.

CIRCLE NO. 100 ON FREE INFORMATION CARD

### For truly <u>superb</u> FM-stereo reception...

The GAM STEFFED DIE vertical antenna

- Pulls in stations you never knew existed
- Transforms fuzzy stations into 'tape quality'
- Reduces multipath problems
- Up to twice the power of the conventional dipole antenna
- Receives from all directions
- Sturdy, stainless steel and **PVC construction**
- Silver plated brass joints for ultra-sensitive signal passage
- Built to withstand weather
- May be mounted on a mast, windowsill, balcony, or just stand it in the corner

Test it yourself! We offer an honesuto goodness 30 day MONEY-BACK guarantee. If it doesn't measure up to your standards, send it back for your standards, send it back for a full refund of the purchase price.

The suggested list price for Stereo One is \$69.95.

#### **BUY DIRECT AND SAVE \$10.00**

Send your check or money order for \$59.95 + 3.50 (shipping and handling) to; ► (N.Y. residents, please add 7% sales tax)

VISA & MASTER CARD buvers may call toll free 1-800-448-8490 9-5 EST Mon-Fri N.Y. Residents please call 1-315-482-2589







Holland Street P.O. Box 219 Alexandria Bay. New York 13607

### Save on Scanners! **NEW Rebates!**

Communications Electronics." the world's largest distributor of radio scanners, celebrates 1982 with big savings on Bearcat scanners. Electra Company, the manufacturers of Bearcat scanners is offering consumer rebates on their great line of scanners, when purchased between February 1 and March 15, 1982.

With your scanner, you can monitor the exciting two-way radio conversations of police and fire departments, intelligence agencies, mobile telephones, energy/oil exploration crews, and more. Some scanners can even monitor aircraft transmissions! You can actually hear the news before it's news. If you do not own a scanner for yourself, now's the time to buy your new scanner from Communications Electronics. Choose the scanner that's right for you. then call our toll-free number to place your order with your Visa or Master Card.

We give you excellent service because CE distributes more scanners worldwide than anyone else. Our warehouse facilities are equipped to process thousands of scanner orders every week. We also export scanners to over 300 countries and military installations. Almost all items are in stock for quick shipment, so if you're a person who prefers fact to fantasy and who needs to know what's really happening around you, order your scanner today from CE!

#### NEW! Bearcat®350

The Ultimate Synthesized Scanner! List price \$599 95/CE price \$399.00/\$50.00 rebate Your final cost is a low \$349.00

7-Band, 50 Channel • Alpha-Numeric • No-crystal scanner • AM Aircraft and Public Service bands. • Priority Channel • AC/DC Bands: 30-50, 118-136 AM, 144-174, 421-512 MHz. The new Bearcat 350 introduces an incredible breakthrough in synthesized scanning: Alpha-Numeric Display. Push a button—and the Vacuum Fluorescent Display switches from "numeric" to word descriptions of what's being monitored, 50 channels in 5 banks. Plus, Auto & Manual Search, Search Direction, Limit & Count. Direct Channel Access, Selective Scan Delay, Dual Scan Speeds Automatic Lockout, Automatic Squelch, Non-Volatile Memory. Order your Bearcat 350 today!

#### Bearcat® 300

List price \$549.95/CE price \$349.00/\$50.00 rebate Your final cost is a low \$299.00

7-Band, 50 Channel • Service Search • No-crystal scanner • AM Aircraft and Public Service bands. • Priority Channel • AC/DC Bands 32-50, 118-136 AM, 144-174, 421-512 MHz. The Bearcat 300 is the most advanced automatic scanning radio that has ever been offered to the public. The Bearcat 300 uses a bright green fluo-rescent digital display, so it's ideal for mobile applications. The Bearcat 300 now has these added features: Service Search, Display Intensity Control. Hold Search and Resume Search keys, Separate Band keys to permit lock-in/lock-out of any band for more efficient service search



NEW! Bearcat® 350

FREE Bearcat® Rebate Offer Get a coupon good for a \$50 rebate when you purchase a Bearcat 350 or 300, \$25 rebate on model 250 or 20 20 \$15 rebate on model 210XL \$10 rebate on model 160 or 4-6 rebate on model 210XL \$10 rebate on model 160 or 4-6 Thin Scan To get your rebate, mail rebate coupon with your original dated sales receipt and the \*Bearca\*\* model number from the carton to Electra You'll receive your rebate in four os ix weeks Offer valid only on purchases made betwen February 1 1982 and March 15 1982 All requests must be postmarked by March 31 1982 Limit of one rebate per household Coupon must accompany all rebate requests and may not be reproduced Offer good only in the U.S.A. Void where taxed or prohibited by law Resellers companies clubs and organizations-both profit and non-profit-are not eligible for rebates. Employees of Electra Company their advertising agencies, distributors and retailers of \*Bearcat\* Scanners are also not eligible for rebates. Please be sure to send in the correct amount for your scanner. Pay the listed send in the correct amount for your scanner. Pay the listed CE price in this ad. Do not deduct the rebate amount since your rebate will be sent directly to you from Electra. Orders received with insufficient payments will not be processed and will be returned. Offer subject to change without notice.

Bearcat® 250
List price \$429.95/CE price \$279.00/\$25.00 rebate

List price \$429.95/CE price \$279.00/\$25.00 rebate Your final cost is a low \$254.00 6-Band, 50 Channel • Crystelless • Searches Stores • Recalls • Digital clock • AC/DC Priority Channel • 3-Band • Count Feature. Frequency range 32-50, 146-174, 420-512 MHz
The Bearcat 250 performs any scanning function you could possibly want. With push button ease you can program up to 50 channels for automatic monitoring. Push another button and search for new frequencies There are no crystals to limit what you want to hear A special search feature of the Bearcat 250 actually stores 64 frequencies and recalls them, one at a time, at your convenience.

#### NEW! Bearcat® 20/20

List price \$449 95/CE price \$289.00/\$25.00 rebate

Your final cost is a low \$264.00
7-Band, 40 Channel • Crystalless • Searches
AM Aircraft and Public Service bands • AC/DC
Priority Channel • Direct Channel Access • Delay Frequency range 32-50, 118-136 AM, 144-174-420-512 MHz The Bearcat 20/20 automatic scanning radio replaces the Bearcat 220 and monitors 40 frequencies from 7 bands, including aircraft. A two-position switch, located on the front panel, allows monitoring of 20 channels at a time.

Bearcat® 210XL
List price \$349.95/CE price \$229.00/\$15.00 rebate
Your final cost is a low \$214.00
6-Band, 18 Channel • Crystalless • AC/DC
Frequency range 32-50, 144-174, 421-512 MHz
The Bearcat 210XL scanning radio is the second generation scanner that replaces the popular Bearcat 210
and 211, these almost twice the scanning critication of and 211. It has almost twice the scanning capacity of the Bearcat 210 with 18 channels plus dual scanning speeds and a bright green fluorescent display. Automatic search finds new frequencies. Features scan delay, single antenna, patented track tuning and more!

Bearcat® 160
List price \$299.95/CE price \$194.00/\$10.00 rebate
Your final cost is a low \$184.00

Tour Infal Cost is a low \$104.00 Priority

Bual Scan Speeds • Direct Channel Access
Frequency range 32-50, 144-174 440-512 MHz

The Bearcal 160 is the least expensive Bearcal crystalless scanner Smooth keyboard. No buttons to punch No knobs to turn. Instead, finger-tip pads provide control of all scanning operations

#### NEW! Bearcat® 100

The first no-crystal programmable handheld scenner. Allow 30-120 days for delivery after receipt of order due to the high demand for this product. List price \$449.95/CE price \$299.00
8-Band, 16 Channel • Liquid Crystal Display
Search • Limit • Hold • Lockout • AC/DC
Frequency range 30-50, 138-174 406-512 MHz The world's first no-crystal handheld scanner has compressed into a 3 × 7 × 114 case more scanning power than is found in many base or mobile scanners The Bearcat 100 has a full 16 channels with frequency coverage that includes all public service bands (Low High UHF and "T" bands), the 2-Meter and 70 cm Amateur bands plus Military and Federal Government frequencies. It has chrome-plated keys for functions that are user controlled, such as lockout, manual and automatic scan. Even search is provided, both manual

and automatic. Wow what a scanner!
The Bearcat 100 produces audio power output of 300. milliwatts, is track-tuned and has selectivity of better than 50 dB down and sensitivity of 0 6 microvolts on VHF and 1.0 microvolts on UHF Power consumption is kept extremely low by using a liquid crystal display and

exclusive low power integrated circuits
Included in our low CE price is a sturdy carrying case earphone battery charger/AC adapter six AA ni-cad batteries and flexible antenna. For earliest delivery from CE, reserve your Bearcat 100 today

#### **TEST ANY SCANNER**

Test any scanner purchased from Communications Electronics for 31 days before you decide to keep it If for any reason you are not completely satisfied return it in original condition with all parts in 31 days for a prompt refund less shipping/handling charges and rebate credits.

#### Bearcat<sup>®</sup> Four-Six ThinScan<sup>™</sup>

List price \$189 95/CE price \$124.00/\$10.00 rebate Your final cost is a low \$114.00 Frequency range 33-47, 152-164, 450-508 MHz

The incredible, Bearcat Four-Six Thin Scan is like having an information center in your pocket. This four hand, 6 channel crystal controlled scanner has patented track Tuning on UHF. Scan Delay and Channel Lockout Measures 2<sup>3</sup> x 6<sup>1</sup> x x 1. Includes rubber ducky antenna. Cirder crystal certificate for each channel. Made in Japan

#### Fanon Slimline 6-HLU List price \$169 95/CE price \$109.00

Low cost 6-channel, 3-band scanner!
The Fanon Slimline 6-HLU gives you six channels of crystal controlled excitement. Unique Automatic Peak Tuning Circuit adjusts the receiver front end for maximum. sensitivity across the entire UHF band. Individual chan-rel lockout switches. Frequency range 30-50, 146-175 and 450-512 MHz. Size 234 x614 x 1. Includes rubber ducky antenna. If you don't need the UHF band, get the Fanon model 6-HL for \$99.00 each and save money
Same high performance and features as the model HLU

without the UHF band. Order crystal certificates for each channel. Made in Japan.

**OTHER SCANNERS & ACCESSORIES** WEW! Regency: 1 D810 Scanner
WEW! Rgency: D300 Scanner \$319 00 \$219 00 WEW! Regency D300 Scanner
WEW! Regency D400 Scanner
Regency M400 Scanner
Regency M400 Scanner
Regency M100 Scanner
SCMA-6 Fanon Mobile Adapter/Battery Charger \$169.00 \$129 00 \$259 00 \$199.00 \$149 00 \$49 00 CHB-6 Fanon AC Adapter/Battery Charger
CAT-6 Fanon carrying case with belt clip
AUC-3 Fanon auto lighter adapter/Battery Charger \$15 00 \$15 00 \$15 00 PSK-6 Base Power Supply/Bracket for SCMA-6 SP50 Bearcat AC Adapter SP51 Bearcat Battery Charger SP58 Bearcat 4-6 ThinScan \* carrying case \$20.00 \$9 00 \$9 00 \$12.00 MA506 Regency carrying case for H604 FB-E Frequency Directory for Eastern U.S.A. \$15 00 \$12 00 \$12 00 FB-B Frequency Directory for Eastern U.S.A.
FB-W Frequency Directory for Western U.S.A.
FFD Federal Frequency Directory for U.S.A.
TSG: Top Secret: Registry of U.S. Government Freq.
ASD Frequency Directory for Aircraft Band
E-4.1.2 V.AAA.Nit-Cad batteries (set of four)
A-1.35cc Crystal certificate. \$12.00 \$10 00 \$10.00 \$9.00

Add \$3.00 shipping for all accessories ordered at the same time INCREASED PERFORMANCE ANTENNAS

the utmost in performance from your scanner, it is essential that you use an external antenna We have six base and mobile antennas specifically designed for receiving all bands. Order #A60 is a magnet mount mobile antenna. Order #A61 is a gutter clip mobile antenna. Order #A62 is a trunk-lip mobile antenna. Order #A63 is a ¾ inch hole mount. Order #A64 is a % inch snap in mount, and #A70 is an all band base station antenna. All antennas are \$35.00 and \$3.00 for UPS shipping in the continental United States

#### **BUY WITH CONFIDENCE**

To get the lastest delivery from CE of any scanner send or phone your order directly to our Scanner Distribution Center. Be sure to calculate your price using the CE prices in this ad Michigan residents please add 4% sales tax Written purchase orders are accepted from approved government agencies and most well rated firms at a 10% surcharge for net 10 billing All sales are subject to availability acceptance and verification. All sales on accessories are final. Prices terms and specifications are subject to availability acceptance. change without notice. Out of stock items will be placed on backorder automatically unless CE is instructed differently. Most products that we self have a manufacturer's warranty. Free copies of warranties on these products are available prior to purchase by writing to CE. International orders are invited with a \$20.00 surcharge for special handling in addition to shipping charges. All shipments are F.O.B. Ann. Arbor Michigan No COD's please Non-certified and foreign checks require bank clearance. Minimum order \$35.00

Mail orders to: Communications Electronics. Box 1002, Ann Arbor, Michigan 48106 U.S.A. Add \$7.00 per scanner or phone product for U.P.S. ground shipping and handling, or \$14 00 for faster UPS air shipping to some locations. If you have a Visa or Master Card, you may call anytime and clace a credit card order Order toll free in the U.S.A. Dial 800-521-4414. If you are outside the or in Michigan, dial 313-994-4444 Dealer inquiries invited Order without obligation today!

Scanner Distribution Center" and CE logos are trade marks of Communications Electronics

† Bearcat is a federally registered trademark of Electra Company a Division of Masco Corporation of Indiana Regency is a federally registered trademark of Regency Electronics Inc. AD #1121081 Copyright 1982 Communications Electronics








854 Phoenix - Box 1002 - Ann Arbor Michigan 48106 U.S.A. Call TOLL-FREE (800) 521-4414 or outside U.S.A. (313) 994-4444

CIRCLE NO. 1 ON FREE INFORMATION CARD



## VIES-BY-MAIL CLUB A PAIR OF HITS ONLY \$14.95 EACH.

You can buy these incredible bargains through Fotomat's Movies-By-Mail, a brand new club dedicated to bringing you hit films on videocassette at the most rock-bottom prices you've ever seen. In fact, at 50-60% off the regular retail price.

Our movies are from Fotomat's enormous rental inventory, a film library bigger than any other national club. These previously-rented movies are guaranteed to be top-quality and in excellent condition. If you're ever not completely satisfied with a movie,

you may return it within 15 days for a free replacement.

Fotomat is able to make this offer because of our unique position as America's only national videocassette rental library. We are your best opportunity to save hundreds of dollars while building your own home video library at prices that can't be beat.

Here's how Movies-By-Mail works:

You select 2 titles for only \$29.90 the pair (plus \$3.95 postage and handling). And you simply agree to buy 4 more movies over the next year—at prices starting as low as \$19.95 each.

Every 6 weeks you'll receive a free list of movies to choose from. Coming up, we have 1941, The Blues Brothers, The Incredible Shrinking Woman and Dracula, among many others.

Ordering is quick and simple: just call Movies-By-Mail toll-free at 800-345-8500. (In Pennsylvania: 800-662-5180.) And we'll send your movies out immediately.

Or, you may handle all your transactions by using the order forms available to members.

So check off the two hits you want and fill out the coupon below. You'll be on your way to saving big bucks on the best movies.

Which will really make these hits something to remember.

P	Yes, please enroll me in Fotomat's Movies-
	By-Mail Club and rush my 2 introductory
	movies listed below. As a member of the
	Club, I agree to purchase 4 more movies
	during the next year.
	CHIEGO CARE - DEEL - CARE

CHECK ONE: DBETA DVHS

TITLE

Enclosed is a check or money order (please do not send cash) for \$33.85 (\$29.90 plus\$3.95 postage and handling). Make your check payable to: Fotomat's Movies-By-Mail P.O. Box 1199, Asbury Park, NJ 07712 Add sales tax where applicable.

NAME

ADDRESS.

CITY.

STATE

Required for Credit Card Orders: Please bill my ☐ Mastercard ☐ VISA

ACC'T NO

EXP DATE

SIGNATURE

You may also join by calling toll-free at: 800-345-8500. (In Pennsylvania: 800-662-5180.)

*MAT'S MOVIES-BY-MAIL CLUB* 

## ENTERTAINMENT LECTRONICS

By Ivan Berger

#### Live Recording Revisited

BACK in the days when tape decks still had tubes, I used to do a lot of live recording. My activities were semiprofessional, and so was my equipment: a Premier Tapesonic tape deck (halftrack stereo at 15 ips on 10½-inch reels), an Ampex mixer, and a variety of low-impedance mikes (mainly Shure, Electro-Voice and Bang & Olufsen, with one Sony condenser).

But now the Premier is ailing, the Ampex is in storage and most of my microphones have been ripped off. So when a cellist friend, Chase Morrison, asked me to tape her recital the other night, I had to scramble together the equipment I had handy: an Akai GX-F95 cassette deck, an Aiwa CM-30 stereo electret microphone, a pair of AKG K340 headphones, and a couple of extension cords. (Bringing the cords was the most important thing I learned in my early recording days.)

One difference became noticeable as soon as I headed out the door: a transistorized cassette deck, even a featurepacked one like the Akai, is only about one-third the weight of a big, tube-operated open-reel deck. I was lucky, though, that I had a suitcase the Akai's size—home tape decks don't have handles like the ones designed specifically

for field use.

The mike caused the biggest hassle when I got to the hall. Not that it didn't sound good—it did. But it's designed for handheld or tabletop use with Aiwa's TP-S30 portable stereo cassette recorder, not for this kind of recording situation. The first problem came when I tried to put it on a mike stand-there were no holes threaded for one. When I tried to clamp it to a mike stand, I discovered that this microphone has almost no vibration shielding (there isn't room for much since it's the smallest stereo mike made) and rigid attachment to a stand would make it pick up every footstep and floor vibration. Since it has a small table stand built in, I set that on a beanbag (for a bit of height) and a sponge (for isolation); that worked

Again, because it was designed for use with a hand-held recorder, the mike's cord was only about four feet long. But I had no time to wire up extension cables, nor even any idea how many feet I could extend them without getting into hum problems or high-frequency (probably not too bothersome, though, with a mike impedance under 1,000 ohms). So I was forced to keep my tape deck within four feet of the mikewhich meant I had to put it on stage.

In the old days, working with very low mike impedances and balanced (separate-ground) lines, I'd have only put the mikes on stage, and run a hundred feet or so of cable to some off-stage nook where I could work inconspicuously. Now I could only be inconspicuous if I wasn't there, which meant setting levels at the start of the concert and only sidling up to start and stop the tape

between pieces.

Two modern design trends helped me, there. One was that, instead of my Tapesonic's thin, black VU-meter needle, the Akai had a flourescent bar-This graph recording-level display. made it possible for me to read my levels from more than 30 feet away. Two aspects of this "meter" were especially helpful: The display spots changed color above 0 VU, so I could tell at a glance when my peaks went that high. And a peak-hold feature kept the highest peak illuminated for a second or two; so I didn't have to watch the display like a hawk, but could just look up immediately after hearing each peak.

It also helped that the Akai's dynamic range is wide—not that different, in fact, from my big machine of 15 years ago. (It's rated at 61 dB, on chrome tape without Dolby, plus an additional 10 dB above 5 kHz when Dolby's switched on-as it was, naturally enough.) With less dynamic range, I'd have had to stay right at the controls, "riding gain" as the music got louder or softer. As it was, I had to arrive early enough for Chase to bring her cello out on stage and give me a one-minute recital so I could preset my levels—but that would be good practice even if I could be right at the controls to

ride gain.

The other modern design trend I referred to above was the use of colorcoded, illuminated transport control buttons. Thanks to them, when I got nervous about whether I had, indeed, remembered to push both buttons and release the pause switch at the start of the piece, I had only to glance up and see one red and one green button glowing to know that I had.

One aspect of the Akai's controls got in my way in the recording. But that's not so much the machine's fault as mine, for going out into the field with a machine designed for living-room use. The GX-F95's designers wanted it to be a living-room showpiece, as un-mechanical-looking and sleek as it could be. So

they covered the tape compartment with one smooth, unbroken panel, and recessed most of the controls behind another one, leaving only the electronic displays and control buttons visible.

Even at home, I find covering up the cassette window is a minor nuisance. Without that window, I can't tell when I've wound past the tape's leader (why couldn't cassette leaders be half their present length?) onto the recordable part of the tape, nor can I quickly judge how much unrecorded tape remains.

The recessed controls, though, make a lot of sense at home. Once you've used them to match the deck to your favorite tapes (automatic on the Akai) and so set the line input level to match your system's tape output, you'll rarely need them. So why not cover them up?

In the field, though, some problems arise. The microphone input level controls are the concentric, clutchedtogether type. This makes it easy to turn the gain up and down for both channels at once, but makes it a little hard to adjust one relative to the other-especially when the controls are recessed, as here. My semiprofessional deck's controls were all big, black, separate knobs—and even then, I quickly replaced them with even bigger, colorcoded ones.

The AKG phones worked out fairly well, too. They have a very true sound and wide frequency response. They also have better isolation than any other phones I use. That's doubly important in performance recording, since you can't really monitor recorded sound unless you eliminate outside sounds and you don't want the sounds inside the phone to leak out and distract the audience or performers. My only reservation about the AKGs is low efficiency-few recorders have enough headphone-output power to drive them loudly when the signal levels get low. (On my old semi-pro system, that wouldn't have been a problem: since the Tapesonic had no headphone output at all, I'd added a Shure headphone amplifer, which had plenty of

gain.)

How did the tapes sound? A wee bit hissier than the best of my old 15-ips ones, but less hissy than the worstwhich makes me wonder how good one of today's 15-ips machines would be. There was no overload distortion whatsoever; that and the hiss suggest I set my levels too cautiously. With the controls out of reach, though, I had little chance to adjust things during the performance. I also had trouble balancing the cello and piano—if only I'd had transformers handy to use with my B&O crossed-ribbon stereo mike, I could have solved that problem, and gotten my tape deck off the stage, to boot. If I'd had time to tape the previous night's rehearsal, I'd have found and corrected both problems.

On the whole, though, I'd call the session a success-today's home gear matches 10-year-old semi-professional equipment in performance, if not always

in convenience.

## Audio Product of the Month 🧀

**CHOSEN BY THE EDITORS OF POPULAR ELECTRONICS** 

### ILP Audio Power Amplifier Module

THE ILP MOS200 is an integrated, encapsulated power-amplifier module that, when operated from a ±55-V supply, can deliver 120 W to an 8-ohm load with harmonic and intermodulation distortions typically less than 0.006%. Its rated frequency response (at the -3-dB points) is 15 Hz to 100 kHz. An input of 500 mV is required for rated power output, and the input impedance is 100 kilohms. The amplifier can be used with loads of 4 ohms or higher, although its ratings apply only to 8-ohm operation.

The MOS200 is 3" square and 4.7" deep (much of the latter due to integral heat sinks). It weighs about 2 lb. Since the MOSFET output stages are inherently immune to thermal runaway problems and have no internal current limiting or other protective circuits, the amplifier should be used with external fuses in the power-supply leads to protect itself and the speakers from damage in

the event of a mishap.

The ILP MOS200 modules are priced at \$129.95 each. They are manufactured in Great Britain and distributed in the U. S. by Gladstone Electronics, 901 Fuhrmann Blvd., Buffalo, NY 14203.


General Description. The ILP MOS200 is one of a series of modular power amplifiers designed to permit assembly of a high-quality, high-power amplifier (in a format of one's own choosing) at a moderate cost. The importer carries suitable power-supply components, chassis and panel assemblies, and modular preamplifiers for assembling a complete amplifier.

Another application for these modules is to up-date an existing amplifier if the latter's power supply is adequate. The MOS200 requires a split power supply delivering equal plus-and-minus voltages (nominally  $\pm 55$  V, and not to exceed  $\pm 60$  V). Since all the amplifier components and wiring are within the encapsulated body, the external connections (to solder pins extending from the rear of the epoxy body) consist only of the plus and minus de connections, signal input and output terminals, and a ground terminal. The amplifier must be

connected using a "star ground" technique to avoid ground loops. This requires that all "0-V" connections, both of signal and power leads, and including the speaker return leads, be made at a single point at the power supply.

The recommended dc supply fuses are 2.5-A quick-blow types. These are adequate for high listening levels and will withstand full power peaks for the brief periods during which they occur, yet will protect almost any speaker of nominal 8-ohm impedance against an amplifier or power-supply fault that could place a high dc voltage across the output terminals. Although the amplifier has a 100-V input blocking capacitor, the rest of the circuit is direct-coupled.

The MOS200, having a large heat



sink integral with the amplifier module, requires only the free circulation of air vertically through the fins for safe operation. In confined spaces, or when high average power levels are to be used, a cooling fan may be required.

Laboratory Measurements. We installed a pair of ILP MOS200 modules in the cabinet of an older (and obsolete) amplifier whose power supply was able to deliver ±55 V under load. The modules were entirely within the cabinet, but the fan that had been a part of the

original amplifier provided internal air circulation. Every effort was made to observe the correct grounding techniques during the conversion.

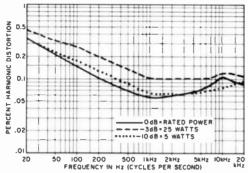
niques during the conversion.

Since the MOS200 is sold singly, we drove only one channel at a time. (Only the power supply would have been stressed by simultaneous operation of both channels.) Although the modules are not rated in accordance with FTC requirements, we preheated them for one hour at 1/3 rated power and five minutes at full power. The heat-sink fins never became too warm to touch.

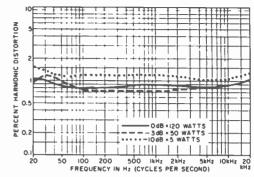
Our initial tests produced disappointing distortion readings, far higher than the published ratings. We found that the amplifier was oscillating (at about 4 MHz) with an output rms amplitude of about 1 V. The total harmonic distortion (THD + N) reading was about 1% at most power levels. Some experimenting with gounding of the signal circuits and bypassing of the power supplies had no effect on the oscillation. However, reducing the supply voltage to less than  $\pm 40$  V eliminated it entirely.

We therefore made two sets of distortion and power measurements, using supply voltages of  $\pm 55$  V (HI) and  $\pm 35$  V (LO). Both modules we tested had essentially similar performance, but we cannot overlook the possibility that the power supply and grounding configuration of our test setup (which could not be conveniently modified) was contributing to, or even causing, the instability.

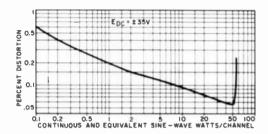
The 1000-Hz clipping power output into 8 ohms was 136 W (HI) and 57 W (LO). The former corresponds to an IHF clipping headroom rating of 0.54 dB. Clipping headroom could not be measured with lower load impedances at the HI voltage, due to blowing the dc power supply fuses; but into 4 ohms, the LO clipping output was about 86 W. The dynamic power output was measured with 20-millisecond bursts of 1000 Hz, in accordance with industry standards. The low duty cycle (two bursts per seccond) made it practical to measure the clipping output into low load impedances with this signal. The maximum dynamic power into 8 ohms was 129 W (HI), for a dynamic headroom rating of

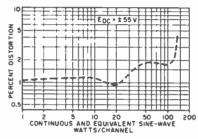


Harmonic distortion at three power levels with ± 35-V power supply. Rated power assumed to be 50 watts.



Harmonic distortion at three power levels with high  $(\pm 55 \text{ V})$  power supply.





Distortion for LO and HI power supply levels at 1000 Hz.

0.3 dB. With the LO voltage, it was 60 W. Into 4 ohms the HI and LO power outputs were measured at 209 and 85 W respectively; and into 2 ohms, the burst waveform clipped at 290 and 129 W.

At the rated 120 W output into 8 ohms (HI), the distortion was between 0.8 and 1% from 20 to 20,000 Hz and did not vary significantly at lower power levels. With the LO supply voltage, the distortion was about 0.35% at 20 Hz, falling to less than 0.06% in the 700-to-2000-Hz range and increasing to about 0.1% at higher frequencies. As before, the distortion was not materially different at reduced power outputs.

At 1000 Hz (and LO voltage) the distortion fell linearly from 0.6% at 0.1 W to 0.055% at 50 W, just before clipping occurred. With the HI voltage the distor-

tion was about 1% up to 25 W, rising to 2% at 125 W. The amplifier was stable with a reactive load simulating a loud-speaker, which introduced a slight overshoot and ringing on an otherwise nearly perfect square-wave output.

The low-level frequency response was down 0.6 dB at 30 Hz and 50 kHz, and -3 dB at 14 Hz and 135 kHz. The IHF slew factor was about 10, with the output waveform becoming slightly triangular at about 200 kHz when the amplifier was driven with a "full power" input signal. The input sensitivity was 43 mV for a reference output of 1 W, and the A-weighted output noise was -68 dB referred to 1 W with the input open-circuited. With the standard 1000-ohm input termination, the noise reading was -54.5 dB.



The only external connections to the totally encased module are solder pins for positive and negative supply voltages, input and output, and a ground.

User Comment. We can assume that the high-frequency oscillation we experienced with the MOS200 modules was not necessarily typical or even inherent in the units themselves. Time limitations prevented us from experimenting with different wiring and grounding configurations, which might have corrected the problem.


Ignoring that factor, the MOS200 clearly represents a simple and direct method of obtaining a high-power, highquality audio power amplifier. It should be especially attractive in cases where an older solid-state amplifier with a suitable power supply is due for replacement since the supply can be used as we did in our test set-up. However, we suggest taking great care to maintain a "star ground" configuration, and it would be advisable to monitor the amplifier output with an oscilloscope to check on its freedom from oscillation. (In our case, the "distortion" was not really audible as such when the oscillation was present, but it seems pointless to invest in amplifiers of this caliber and not obtain the full performance of which they are capable.) The oscillation could be seen at a rather low amplitude even on a narrow-band (500-kHz) scope, but was shown in its full proportions on a wide-band scope, which also enabled its frequency to be determined.

If the available power supply has less than the  $\pm 55$ -V nominal rating of the amplifier, there is no harm in using a lower voltage, except that the amplifier's capability will not be completely utilized. A lower-power version of the amplifier module (the MOS120) is available for  $\pm 45$ -V operation at about  $\frac{2}{3}$  the price of the MOS200. Judging from the dynamic power measurements we made on the MOS200, the ILP modules have exceptional current output capability, and should be able to drive the lowest load impedances one will ever encounter in a home music system to a satisfactory level.

For the user who is "starting from scratch," a complete ILP amplifier can be assembled from the power-supply component kit, a pair of MOS200 modules, and a rack-mount chassis/cabinet, for about \$410.—Julian D. Hirsch







The world's first hands-free consumer mobile communication system lets you keep in touch while on the go.

Do you remember the CB fad? Six years ago Americans jammed the air waves as everybody discovered the fun of personal communications

But like all big fads, CB soon died. People hung up their mikes and gave CB back to the truckers who started the fad in the first place.

The personal communications fad is now back with an entirely new concept. TalkTalk is a headphone with a boom mike that lets you talk hands-free with someone else blocks away. Your voice activates a transmitter. When you stop talking, the transmitter automatically shuts off and you receive. The transmitter, receiver and power supply are located in a small case thinner than a pack of cigarettes which you wear clipped to your belt or placed in your pocket.

#### SAFER THAN HEADPHONES

You hear the receiver through an adjustable headphone which you comfortably wear over your right or left ear. This leaves one ear free to hear the sounds around you-much safer for outside activities than the popular stereo headphones.

You can now communicate, hands-free and in safety, while you cycle, hike, jog, work or play for up to one-half mile and all on a single 9-volt battery that lasts up to 8 hours of typical use. But there's much more.

An antenna circles the headphone so there's no ugly wire protruding from the top of your head and you keep your conversations private because the range is reduced to a block. But if you want to reach out to the unit's half mile range, simply unhook the antenna wire from its damp and presto, you have an ugly wire protruding from the top of your head.

#### **UNIT CAPTURES SIGNAL**

TalkTalk was built in Japan with the same technology used in professional communication systems. For example, the system uses frequency modulation (FM) as opposed to the amplitude modulated signal used in CB. CB frequencies tend to get crowded-with powerful stations often talking on top of each other. Not true with FM. The system's FM receiver uses a "capture effect," to reject all other signals letting you hear only the one signal closest to you. You capture a clear, crisp, easy-to-hear transmission. And since the Federal Communicatons Commission has set aside the TalkTalk's frequency of 49 megahertz for 100 milliwatt maximum power, no other higher power station will bury you. Eut wait, there's even more.

A voice-activated sensitivity switch lets you adjust your boom mike for all outside noise conditions-low for a motorcycle and medium or high for a bicycle. And a two-staged volume control lets you securely adjust the volume level with no fear of accidentally moving it.

You can keep the system's 6-ounce case in your vest pocket or clip it to your belt with its removable pager-styled clip. In fact, even the clip is impressive. It's a heavy-duty device that can be slipped off when you want to keep the unit in your pocket.

The boom portion of the mike is malleable. That means you can bend it in any direction and it will stay there. Wear the mike close to your mouth, far away, or even bend it out of the way completely

Use your imagination. We used ours and came up with over 100 activities that make the TalkTalk useful or fun. Sure, the obvious ones like cycling, hiking, sports, work and play came easy. But how about using a pair in a shopping center to keep in touch? Or how about keeping in contact with your home while you walk the dog? TalkTalk can be used for outdoor treasure hunts, or by tour directors and ski instructors. The list goes on.

#### PLENTY OF UTILITY

And don't forget the surprise of contacting someone else on a TalkTalk like you used to on CB. If enough people use them, you'll be able to ride your bicycle down a path and meet other TalkTalkers as well. There are five separate channels to choose from. If you order a pair, we'll send you a matched frequency set. To order more on that frequency simply specify the frequency on your reorder form.

TalkTalk is manufactured by Standard Communications-an established manufacturer of professional two-way communications systems - assurance that your modest Investment is well protected. The TalkTalk was designed for rugged use but if service is ever required, Standard's convenient service-bymail center is as close as your mailbox.

To order your TalkTalk, send a check for \$119.95 per unit (\$239.90 per pair) plus \$4.00 postage and insured delivery to the address below. Illinois residents please add 6% sales tax. Credit card buyers may call our toll-free number below. We'll send your TalkTalk complete with one 9-volt battery, headphone, transmitter/receiver, boom mike and complete instructions along with a one-year limited warranty.

#### **GIVE IT A WORKOUT**


When you receive your unit, really give it a workout. See how far you can transmit with the antenna up or down. Use it in a shopping center, on a bike ride or in your factory. See how comfortable it feels and how safe you feel with one ear free to hear outside sounds. Then decide if you want to keep it. If for any reason you are not satisfied, return your unit in its original condition within 30 days and we'll refund your money in full including \$4.00 postage and handling.

Every once in a while we discover a product that really is fun yet opens up a new dimension in convenience and utility. The TalkTalk is just that product. Order a pair at no obligation,

Dept.PE One JS&A Plaza Northbrook, III. 60062 (312) 564-7000 Call TOLL-FREE ...... 800 228-5000 In Nebraska Call ...... 800 323-6400

© JS&A Group, inc., 1981

## BUY ONE of these great professional books when you join the




THE BYTE BOOK OF PASCAL Edited by Blaise W. Liffick 340 pp. illus. In this timely book you get up-to-date Byte articles on the subject—from a general introduction to system hardware-from top experts in the field. Includes two versions of a Pascal compiler, one written in BASIC and the other in 808C assembly language ... a p-code interpreter written in both Pascal and 8080 assembly language ... Pascal vs. COBOL ... a coplaying program ... an APL interpreter more

789/673 Pub. Pr., \$29.95 Club Pr., \$22.50

MICROPROCESSORS AND LOGIC DE-SIGN. By Ronald L. Krutz. 467 pp., illus. First microcomputer designed for practicing engineers. This logically organized book provides a thorough understanding of microcomputer hardware, fabrication technology, software, and interfacing

582349-7 Pub. Pr., \$27.95 Club Pr., \$21.50



#### BE SURE TO CONSIDER THESE IMPORTANT TITLES AS WELL

Club Pr., \$17.50

ADVANCES IN COMPUTER PROGRAMMING MANAGEMENT. By T.A. Rulio

582170-2 Pub. Pr., \$29.50 Club Pr., \$23.95

DESIGN AND STRATEGY FOR DISTRIBUTED DATA PROCESSING. By J. Martin

582437-X Pub. Pr., \$37.50 Club Pr., \$26.50

TELECOMMUNICATION SYSTEM ENGINEER-ING ANALOG AND DIGITAL NETWORK DE-SIGN. By R.L. Freeman

582165-6 Pub. Pr., \$32.50 Club Pr., \$25.75

DIGITAL COMPUTER FUNDAMENTALS, 5/e. By

Pub. Pr., \$22.95

038/945

MICROPROCESSORS/MICROCOMPUTERS SYSTEM DESIGN. By Texas Instruments, Inc. 637/58X Pub. Pr., \$24.50 Club Pr., \$19.50

Club Pr., \$19.50

HOW TO DESIGN, BUILD & PROGRAM YOUR OWN WORKING COMPUTER SYSTEM. By R. P.

Pub. Pr. \$14.95 Club Pr., \$12.70

MICROPROCESSORS AND MICROCOMPUT-ERS: One-Chip Controllers to High-End Systems. By Elec


191/417 Pub. Pr., \$27.50 Club Pr., \$21.50

MICROCOMPUTER INTERFACING HAND. BOOK: A/D And D/A. By J

Pub. Pr., \$14.95 582188-5 Club Pr. \$12.70 ASSEMBLERS, COMPILERS, AND PROGRAM

582110-9 Pub. Pr., \$20.95 Club Pr., \$15.95

APPLE PASCAL, By A. Luehrmann & H. Peckham Pub. Pr., \$14.95 Club Pr., \$10.95



AUTOMATIC DATA PROCESSING HANDBOOK. Edited by The Diebold Group. 976 pp., 269 illus. Written by a staff of Internationally recognized authorities on ADP, this comprehensive handbook explains systems, programming and the languages, communications processes, and the design and Installa-

tion of today's computers. 168/075 Pub. Pr., \$49.95 Club Pr., \$37.50

MICROPROCESSOR PROGRAMMING AND SOFTWARE DEVELOPMENT By F.G. Duncan. 320 pp., with diagrams, tables, and index. For the experienced professional who is a newcomer to microprocessors... this is the introduction to microprocessor programming you've been hoping for! One careful step at a time, the author tracks through his subject with thoroughness and clarity. The detailed discussion is based on four widely used processors—the Motorola 6800. Intel 8080 and 8085, and Zilog Z80.

Pub Pr., \$28.00 Club Pr., \$21.50

**COMPUTER NETWORKS.** By Andrew S. Tanenbaum. *517 pp., 201 illus*. Covering a complex subject from the topology design problem to distributed data bases and distributed operating systems, it uses an ISO model in which networks are divided into seven layers and follows the structure of the model to a considerable degree without straining your knowledge of calculus.

582362-4 Pub. Pr., \$28.00 Club Pr., \$21.50

SOFTWARE ENGINEERING Edited by Randall W. Jensen and Charles C. Tonies. 580 pp. illus. This book examines all phases of software engineering. It provides an inte-grated freatment of the true foundations of ef-fective project management and also serves as a dependable guide for designing better programs, implementing them more efficiently. and protecting them from theft or misuse 788/367 Pub. Pr., \$29.95 Club Pr., \$20.95

THE GIANT HANDBOOK OF COM-PUTER PROJECTS By the Editors of 73 Magazine. 504 pp., 217 Illus. This book shows you how to build computer equipment from scratch - either as a hobby in itself or as part of another interest such as amateur radio or The book starts with the fundamental and then covers such projects as com puter games, a bionic clock, a computer controlled thermometer, and much more.

582012-9 Pub Pr., \$15.95 Club Pr., \$13.50

PRINTED CIRCUITS HANDBOOK. Edited by C. F. Coombs, Jr. 2nd Ed., 634 pp., 595 illus. Covering the subject of printed circuits from the design's idea to final acceptance, this enormously well-received work includes double-sided plated boards through printed boards and also the major variations such as multilayer and flexible circuits. 126/089 Pub. Pr., \$38.50 Club Pr., \$28.95

PRINCIPLES OF INTERACTIVE COM-PUTER GRAPHICS. By William M. Newman and Robert Sproull. 2nd Ed., 544 pp., illus. Now in a revised, updated Second Edition, this is a volume that has long been THE. standard source of information for designers! Pub. Pr., \$28.95 Club Pr., \$22.50

COMPILER DESIGN AND CONSTRUC-**TION.** By Arthur B. Pyster. 357 pp.. with sample programs, charts. diagrams, and a comprehensive index. A practical introduction to compiler writing that also shows you how to transform your design into a working product. The book uses PASCAL as the source language—and the IBM 360/370 Assembly Language as the target language — to demonstrate how to build a clearly organized, error-free com-

582026-9 Pub. Pr., \$24.50 Club Pr., \$19.95

## and GET ONE FREE (values up to \$60.00) **COMPUTER PROFESSIONALS' BOOK CLUB**

**ELECTRONICS DICTIONARY.** Edited by John Markus. 4th Ed., 768 pp., 1,173 illus. The indispensable standard authority on the meaning of 17,090 terms that make up the language of today's electronics is now available in a revised, updated edition. A model of clarity, conciseness, and authority, it is the best place to look for speedy retrieval of the information you need

404/313 Pub. Pr., \$29.95 Club Pr., \$22.50

MICROPROCESSOR

APPLICATIONS MANUAL. By Motorola Semiconductor Products, Inc. 720 pp., illus., 8½ x 11 format. With nuts-and-bolts practicality, this manual by the Motorola people (who should know) gives you detailed applications information on microprocessors and assumes no prior knowledge on your part about MPUs. Club Pr., \$29.50 Pub Pr., \$42,50 435/278

MICROCOMPUTER INTERFACING By Bruce Artwick, 352pp., 117 illus In this up-to-date, complete design guide you II find the de-tailed descriptions and explanations necessary to enable you to seect, build, and interface microcomputer systems to virtually all applications Advanced interface devices and methods are thoroughly examined and illustrated, with emphasis on design procedures, optimization, performance, and reliability 789/436 Pub. Pr., \$24.95 Club Pr., \$18,95

THE PASCAL HANDBOOK. By Jacques Tiberghien. 471 pp., illus. This powerful tool clarifies and reconciles the major Pascal diaorganized alphabetically from ABS to WRITELN, and through symbols from ' to (\*\*)
...helps you get all there is from Pascal!!

Pub. Pr., \$35.00 Club Pr., \$27.50

PRINCIPLES OF FIRMWARE EN-GINEERING IN MICROPROGRAM CONTROL. By Michael Andrews. 347 pp., 202 illus, and tables. Organizing the many design considerations from both the hardware and software viewpoints, this book provides valuable tools for developing a cigital system through algorithmic state machine techniques in ROM-centered structures.

582200-8 Pub. Pr., \$21.95 Club Pr., \$17.95

**ELECTRONIC GAMES, Design, Pro** gramming and Troubleshooting. By W. H. Buchsbaum and R. Mauro, 335 pp., 338 illus. Information you need to design, program, and troubleshoot electronic games is right here in this widely popular hands-on guide 087/210 Pub. Pr., \$26.95 Club Pr., \$20. Club Pr., \$20,95

COMPUTER SYSTEMS ARCHITEC-TURE. By Jean-Loup Baer. 626 pages. 263 charts, diagrams & tables. A book that takes software and hardware out of their respective pigeonholes ... and describes their interaction with the thoroughness of an encyclopedia! You'll find this is a thorough and valuable integration of data processing's "two worlds" and their fascinating relationship.

582208-3 Pub. Pr., \$24.50 Club Pr., \$18.95

DATA STRUCTURES USING PASCAL. By Aaron M. Tenenbaum and Moshe J. Augenstein 544 pp., illus. With its emphasis on structured design and programming techniques, this definitive work takes you on a trailblazing journey through Pascal. Separate chapters are devoted to the stack, recursion, queues and lists. Pascal list processing, trees, graphs and their applications. Pub. Pr., \$23.95 Club Pr., \$18.50

ENCYCLOPEDIA MPUTER HANDROOM

COMPUTER DICTIONARY AND HAND. BOOK. By Charles and Robert Sippl 624 pp. illus This handy reference/guide defines and explains a wide range of computer procedures, products, problems, and applications Appendixes provide a state-of-the art guide to essential computer concepts.

Club Pr., \$14.95 582079-X Pub. Pr., \$29.95

ENCYCLOPEDIA OF COMPUTER SCI-ENCE. Edited by Anthony Raiston and C. L. Meek. 1,500 pp., 60 illus., 100 charts, 7 x 10 format. This first and only in-depth coverage of the entire field of computer science in a single volume is comprehensive and completely up Pub Pr., \$60.00

Choose any one of these books at the special club discount, and select any other as your gift Free of Charge when you enroll

#### Why YOU should join now!

- BEST AND NEWEST IN YOUR FIELD Books are selected from a wide range of publishers by expert editors and consultants to give you continuing access to the best and latest books in your field.
- BIG SAVINGS Build your library and save money too! Savings ranging up to 30% or more off publishers' list prices - usually 20% to 25%,

BONUS BOOKS-You will immediately begin to participate in our Bonus Book Plan that allows you savings of between 70%-80% off the publishers' prices of many professional and general inter-

■ CONVENIENCE — 12-14 times a year (about once every 3-4 weeks) you receive the Club Bulletin FREE. It fully describes the Main Selection and alternate selections. A dated Reply Card is included. If you want the Main Selection, you simply do nothing -- it will be shipped automatically. If you want an alternate selection - or no book at all - you simply indicate it on the Reply Card and return it by the date specified. You will have at least 10 days to decide. If, because of late delivery of the Bulletin you receive a Main Selection you do not want, you may return it for credit at the Club's expense

As a Club Member you agree only to the purchase of 3 books (including your first selection) during your first year of membership. Membership may be discontinued, by either you or the Club at any time after you have purchased the first selection plus 2 additional books. Orders from outside the U.S. cannot be accepted.

#### Other McGraw-Hill Book Clubs:

Accountants' and Controllers' Book Club \* Architects' Book Club \* Chemical Engineers' Book Club · Civil Engineers' Book Club · Electronics and Control Engineers' Book Club · Mechanical Engineers' Book Club

For more information, write to: McGraw-Hill Book Clubs 1221 Avenue of the Americas, 26th fl., New York, NY 10020

McGraw-Hill Book Clubs
Computer Professionals'
Book Club

P.O. Box 582. Hightstown, New Jersey 08520



Please enroll me as a member and send me the two books indicated, billing me for my first selection only at the discounted member's price, plus local tax, shipping and handling charges. I agree to purchase a minimum of 2 additional books during my first year of membership as outlined under the Club plan described in this ad. A shipping and handling charge is added to all shipments.

3	3	
Write Code No. of the FREE selection here	Write Code No. of First Selection here	
Charge my VISA [7] MASTE	RCARD   Exp Date	
Credit Card #		
Signature		
Name		
Address/Apt #		
City, State, Zip		
Corporate Affiliation		
This order subject to acceptance to change without notice. Offer go from outside the J.S. cannot be	ood only to new members. Orders	

## PURE GENIUS. GIVE YOUR PHONE A BRAIN.



DICTOGRAPH, the producer of communication systems for The White House and Pentagon, introduces The Phone Controller If you value your time and spend more than 5 minutes a day on the phone, prepare yourself for a welcome surprise

Like only a few of the better dialers selling at twice the price, this compact brain stores 30 frequently dialed numbers in its memory for instantaneous dialing at a single touch But that's only the beginning

#### Ends busy number frustration.

Imagine this. If you reach a busy number, simply let The Phone Controller redial the number automatically, once a minute up to 14 times, until your connection is made

The Phone Controller does all the work. You just pick up the receiver when you hear the voice of the person you are calling on the built-in speaker. You can also redial manually, as often as you like, using the speed redial key. There's more

#### Quartz clock, stopwatch timer.

Each number dialed, whether by you or The Phone Controller, appears in a large bright LED display, which otherwise shows the time of day in hours, minutes and seconds. The stopwatch feature times all outgoing calls automatically and can even time a particular part of a call. This is great for keeping track of long-

distance expenses or improving your time management

#### Built-in speaker.

You don't have to pick up the phone to dial Just push the right key and listen for the other person's voice or a busy signal on the speaker—before you even touch the phone receiver The speaker also allows group listening, if desired



Displays numbers dialed on large bright LED display



Places call on hold while the word "HOLD" flashes on the display

2:45 PM

Quartz clock is displayed when your phone is not in use. Automatically times outgoing calls

#### Single or multi-line.

The Phone Controller adds a hold feature and touch dialing to any phone, home or business You get 'advanced features without adding a penny to your monthly phone bill. A three position pulse switch allows connection to any phone system in the world, single or multi-line

The Phone Controller will also access computers and toll services such as Sprint, M.C.I., and others

Automatically re-dials busy numbers until your party is reached.

Stores 30 numbers in memory for one-touch dialing.

Built-in speaker.

Quartz clock times calls.

Push-button tone dialing.

ULTRA-FAST Sprint/MCI -or- emergency dialing

Large digital LED display.

and much more...

Simple installation procedures provide for single line or business multi-line connection

#### A \$119 miracle.

The most remarkable feature of The Phone Controller is it's price—just \$119 Even at twice the price, there's nothing else like it. The Phone Controller is manufactured to the highest standards in the United States by a leader in the communications field—DICTOGRAPH. The system is complete with simple instructions, AC adapter, 90 day warranty and service (if ever needed) is readily available.

#### Now for multi-line use!

For use with multiple-line office phones, add only \$15 for adapter

#### Two week - trial.

Try it out first, at our risk. See for yourself. If you're not positively impressed within two weeks, simply return it for a prompt, courteous refund.

#### ORDER NOW TOLL FREE

Order product #17 VISA / Master Card customers may use 24 hr toll free number Or send \$119 check plus 3.50 shipping (Add \$15 if multi-line adapter ordered.) Wash. residents add 6 4% tax

(800) 227-1617 ext 10 California (800) 772-3545

#### THE PROGRESSIVE EDGE TOMORROW'S PRODUCTS... TODAY.

4218 Genesee Street S.W. Seattle WA 98116

CIRCLE NO. 47 ON FREE INFORMATION CARD

## Popular Electronics Tests



## Panasonic Model CT-3031 13" Color TV Receiver

THE model CT-3031 from Panasonic is a 13" color receiver that features a brand new 90° cathode ray tube and an independent picture/sound tuner that can be removed from the cabinet and used as a remote control. The set has quartz-synthesized and phase-locked-loop tuning. A ColorPilot double-pole switch automatically controls tint, color, brightness, and contrast; it is also tunable when engaged. Dimensions are 14"H × 20"W × 15½"D; weight is about 30 lb. Suggested retail price is \$500.

The 90° cathode ray tube has been developed by Matsushita to overcome resolution limitations in the main lens of its regular 29-mm in-line color tubesboth in center and edge performance. Accordingly, the new overlapping field lens (OLF) gun partially merges its aperture lenses without widening normal three-beam separation (Fig. 1), offering a larger effective lens diameter. with a nearly circular cross-section. Magnification and spherical aberration are comparable to those of a standard 7.6-mm circular lens, but the OLF has an effective enlargement of 1.7 times greater. A new triode prefocus lens has also been added, improving resolution by about 20%. The spot size, too, is 20%

larger than that produced by a standard high bipotential (Hi Bi) shadow-mask lens system.

ColorPilot. "ColorPilot" is actually a static dc switch, connected to inputs of video chroma processor 1C601 (Fig. 2). In the ON position, ColorPilot switch S601 parallels brightness control R313 with fixed resistor R311, splitting current and increasing bias on internal IC brightness, but lowering I-detector bias by grounding one end of R641. At the same time, ground is removed from the junction of R607 and D301, releasing R607 as a shunt across R605, back-biasing D301. This raises the R307 Panabrite potential along with that of the R604 color control, and produces a general increase in luma/chroma intensity. Dc tint, however, is unaffected. Balloons A27 and A29 through A32 below are simply non-terminated chassis "looker" points, probably used in manufacturing checkout.

Integrated circuit 1C601 is a highly complex array of large-scale integrated transistors, resistors, and diodes that does virtually all the luma/chroma amplifying, controlling, and color detection with the help of one Q302 common-emitter inverter and a Q303 low-imped-

ance current amplifier. Video buffer Q301 is the chroma/luminance driver for the entire chip and supplies not only color and brightness information, but also composite sync to the sync separator in 1C401 (not shown)—which includes both the vertical and horizontal signal oscillators.

The ac-coupled and inverted output of Q302 passes across the usual multimicrosecond delay line to an emitter peaking circuit, and then to the contrast control. The ensuing contrast block is then acted upon by sync and black-level pedestal clamping, with aid from gate pulse shaping, to ensure a stable sync/ signal level during overall reception. These same gating pulses at a 15,734-Hz rate offer timing for the color-killer detector and usually open the automatic phase detector (apc) for burst, as well as governing conduction time of the voltage-controlled oscillator (vco). There is however, a reference generator, controlled by the vco for the two I and O chroma detectors, which make use of the 3.579545-MHz color sync, or 'burst'.

Chroma also reaches the color control via the burst gate and second bandpass amplifier and, in turn, is de-controlled by both Panabrite and color potentiometers, as well as by the color killer, which

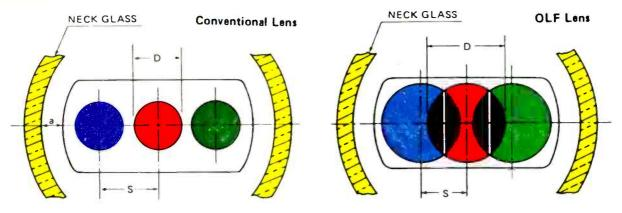


Fig. 1. In the overlapping field lens gun, the aperture lenses are partially merged without widening the normal three-beam separation. This gives a larger effective lens diameter and nearly circular cross-section.

shuts down extraneous signals when there is no incoming burst. During normal transmissions, color output from the color control advances through an RC network above 1C601 to the R-Y and B-Y demodulators.

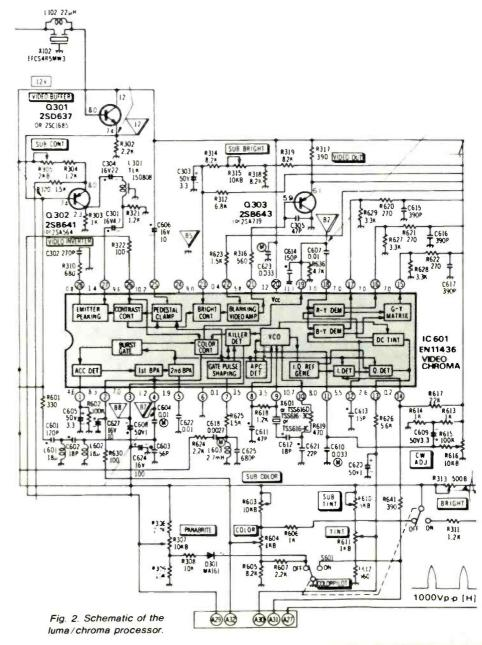
The variable resistors (Sub. Bright, Sub. Color, Sub. Tint) above and below 1C601 are simply current-limiting rheostats from dc supplies, and are used to limit potentials of the customer controls bearing those names.

Tuners. Here we have another pleasant surprise. There are r-f amplifiers, oscillators, and mixers in both of the 82channel u/v tuners, along with separate age controls for each tuner. A 14-pin integrated circuit (designated "PLL" for phase-locked loop) has inputs from each tuner and a common output into the S-board tuner-controller of the main circuit board. At this point, signals are received for volume up/down, channel scan, and power on/off. Bandswitching and tuner-switching turn-on voltages are generated here, in addition to a separate isolated and fused power supply, an active low-pass filter, an optical isolating coupler for a dc amplifier, an IC comparator, and a microprocessor.

The microprocessor, of course, receives and issues commands for the channel, audio, and on/off functions. The comparator compares tuner inputs with frequency-synthesized and crystal-controlled voltages from the microprocessor and issues an aft voltage to the tuners whenever they drift above or below the broadcast video carrier. A red LED indicates channel numbers.

Also crystal-controlled, the front-panel transmitter has an 18-pin integrated circuit that responds to an infrared signal via dual diodes. The channel and audio selections are then superimposed as digital commands on the infrared carrier for virtually noise-immune transmissions to the receiver.

(continued on page 34)





Compact enough to fit under an airplane seat, the Heathkit IO-3220 represents outstanding value in its class. Weighing only 16 pounds, the IO-3220 is designed for field service troubleshooters who need a light, portable battery-operated scope for use where AC power is not available.

Dual-trace versatility: The IO-3220 allows you to compare two different signals simultaneously – to make input/output comparisons, check phase relationships and accomplish other complex measurements. Algebraic functions add versatility.

Special invert display function: Enables you to compare two waveforms that are nearly 180 degrees out of phase – by inverting one of the waveforms.

#### FREE CATALOG

Complete details on Heathkit oscilloscopes – and nearly 400 other electronic kits for your home, work or pleasure – are in the new Heathkit catalog. Send the coupon at right for yours today, or pick one up at any of the 65 convenient Heathkit Electronic Centers\*\* located throughout the U.S. and Canada.

If coupon is missing, write Heath Co., Dept. 010-866, Benton Harbor, MI 49022. In Canada write Heath Co., 1480 Dundas St. E., Mississauga, Ont. L4X 2R7.



#### Heathkit

"Mail Order, F.O.B. Benton Harbor, MI. Also available assembled, mail order priced at \$995.00, F.O.B. Prices: specifications and product availability subject to change without notice." See the white pages of your telephone book for the Heathkit Electronic Center nearest you. Heathkit Electronic Centers in the U.S. are operated by Veritechnology Electronics Corporation, wholly-owned subsidiary of Zenith Radio Corporation. GX-387

CIRCLE NO. 28 ON FREE INFORMATION CARD

X-Y inputs for Lissajous measurements: Feed two separate input signals to the IO-322C.

Wide DC-20 MHz bar dwidth: The IO-3220 can measure a very wide range of input signals.

Outstanding sensitivity: Vertical signals as low as 2 millivolts can be accurately measured by the very sensitive IO-3220. Accuracy is as

high as 3 percent (from 20-30 deg. C), on both vertical and horizontal measurements.

Save more than 30% when you build it yourself: The IO-3220 Portable 20 MHz Oscilloscope Kit is value-priced at just \$689.95.\*

Easy to build: Thorough Heathkit assembly manuals take you step-by-step, from unpacking to final plug-in. Anyone can do it. And experienced service techs are just a phone call away, to help you during building or servicing.

MAIL TO	: Heath	Company.	Dept. 010-	866
Renton	Harbor	MI 49022		

City\_

YES, Please send me your free Heathkit Catalog. I'm not currently receiving your catalog.

Name\_\_\_\_

Address \_\_\_\_\_

GX-387 Zip\_\_\_\_\_

State\_


#### (Continued from page 32)

Comments. This 11-IC. 31-transistor. 13" set is, by far, the best Panasonic has produced since its very expensive 19" modular receiver of some years ago. Although its luminance bandpass is but 3 MHz (comparable to all other 13inchers), and audio is somewhat restricted, the overall results are surprisingly good. With its new picture tube and well-designed electronics, this set will hold its own easily.


You'll like the dual-speed up/down remote control, the 75-ohm vhf input. -7-dBmV tuner sensitivity, the 98-to-100% high- and low-voltage regulation. the excellent 43-dB video signal-to-noise ratio, the 91.5% dc restoration, and the 99.8% solid convergence. With adequate surface-wave filter input, we could not record any interference on the usual 2. 4, or 5 vhf channels; and agc swing between saturation and cutoff measured a very respectable 64 dB.

We recorded a 9,000 K CRT temperature, but this may be due to a hand adjustment at the factory. A typical production-line reading would probably be nearer 8,000° K, similar to a comparable Zenith receiver. We also were unable to turn the raster completely off with front-panel contrast brightness controls, possibly again due to the hurry-up setting of the limiting controls.


-Stan Prentiss CIRCLE NO. 103 ON FREE INFORMATION CARD



The chassis of the Model CT-3031 holds eleven ICs and 31 transistors.



Swept chroma patterns at detector and CRT with vector.



Multiburst at video detector and red cathode of CRT.

#### **PANASONIC MODEL CT-3031** 13" COLOR TV RECEIVER LABORATORY DATA

#### **Parameter**

Tuner/receiver sensitivity (before snow):

Voltage regulation w/signal input (line varied from 105 to 130 V):

Luminance bandpass at video detector:

Luminance bandpass at CRT: S/N at CRT: Convergence: Horizontal overscan:

Audio response (-3 dB at speaker

input):

Pincushion/barreling/flagwaving: Agc swing from saturation to cutoff: **CRT** color temperature

Dc restoration: CB interference (Chs. 2,4,5 at 60 ft): Power requirements (signal applied):

#### Measurement

vhf (Ch. 3): -7 dBmV uhf (Ch. 20): -3 dBmV

Low voltage: 12-V supply-100%

130-V supply-98.5%

High voltage: 24-kV supply-97.8%

3 MHz 43 dB

99 8% 20%


4 MHz

80 Hz to 4 kHz


None 64 dB 9000°K 91.5% None

78 W (avg.)

Note: Instruments used in these measurements are: Tektronix 7L 12 and 7L 5 spectrum analyzers: Telequipment D66 and D67A oscilloscopes; Sadelco FS-3D VU f/s meter; Winegard DX-300 amplifier; Data Precision 245, 258, 1750 multimeters; B & K-Precision 1260 and 3020 NTSC & sweep/function generators; Sencore VA48 (modified), CG169 video & color bar generators and PR57 variable power supply; Tektronix C-5C, Minolta XD-11 cameras; and Gossen Luna-Pro light meter.



The 20-kHz swept audio shows dropping off at 8 kHz (2 kHz/div.)



Signal/noise at CRT measures a solid 43 dB.

## Popular Electronics Tests



## Xerox 820 Desktop Computer

## Workstation system operates in an Ethernet environment

A LTHOUGH many view the Xerox 820 as just another personal computer, it is touted by its manufacturer as a low-cost, desktop workstation for use in an Ethernet-type environment. Moreover, the 820 is designed as an adjunct to the company's Star information system and, as such, it lacks some of the frills associated with more expensive personal computers.

Specifically, the 820 offers users an upgraded electronic typewriter that trades paper for a 12" black-and-white CRT display and employs disk storage. What the 820 doesn't offer are such things as game control ports, color, and sound generation. Instead, Xerox has opted to provide what it considers three key élements in system design:

• Ease of use. The system is fully menu-driven so the untrained operator can adapt to it more readily.

• Industry compatibility. It uses a Z-80, 2.5-MHz microprocessor, and Digital Research's CP/M operating system.

• The inclusion of multiple communi-

cation features: RS-232 and parallel port interconnects.

The basic system comes packaged with a stand-alone CRT that supports a 24-line by 80-character display (1,920 characters), a detached 96-character ASCII keyboard with function keys, and a 10-key numeric keypad. It also has dual 5.25", single-density disk drives with a total capacity of 90K bytes (approximately 40 pages of typed material per drive), 64K RAM memory and 4K of system ROM, and a demonstration diskette designed to assist familiarization with the system. The price for this basic system is \$2,995. Adding the Model 630, 40-cps, daisy-wheel Diablo printer brings the price up to \$5,895 minus software. Optional 8", single-side, single-density dual drives can store 250K characters (approximately 130 pages of typed material per drive).

To add the software, an extra \$200 is needed for CP/M, and \$500 for the WordStar word-processing package. Other software packages, such as Sorcim's SuperCalc and a Xerox 871 inter-

active communications emulator for 3270-mode access, will be available later with prices ranging from about \$195 to \$300.


Although Xerox plans to have MBASIC, CBASIC-2, COBOL-80, MSORT, and possibly dBase II available soon, they weren't ready at the time of this review.

Inside the System. We were unable to fully test the 820 under various heat and electrical conditions, but we did take a look inside the main housing. This is the case that encloses the CRT screen, a single-board computer, and interfaces. The CRT is manufactured by Clinton, which is the major CRT supplier for terminal manufacturers. It's a 10-MHz type, so sufficient bandwidth is provided for a crisp 1,920-character display.

It is interesting that Xerox employed standard off-the-shelf drivers with a fly-back transformer for the CRT. No attempt was made to minimize the display board, thus cooling requirements are not strict.

(Continued on page 40)

# Learning electronics is no picnic.



At any level it takes work and a few sacrifices. But with CIE, it's worth it.

Whoever said, "The best things in life are free," was writing a song, not living a life. Life is not just a bowl of cherries. and we all know it.

You fight for what you get. You get what you fight for. If you want a thorough, practical, working knowledge of electronics, come to CIE.

You can learn electronics at home by spending just 12 hard-working hours a week, two hours a day. Or, would you rather go bowling? Your success is up to you.

At CIE, you earn your diploma. It is not handed to you simply for putting in hours. But the hours you do put in will be on your schedule, not ours. You don't have to go to a classroom. The classroom comes to you.

#### Why electronics training?

Today the world depends on technology. And the "brain" of technology is electronics. Every year. companies the world over are finding new ways to apply the wonders of electronics to control and program manufacturing, processing...even to create new leisure-time products and services. And the more electronics applications there are, the greater the need will be for trained technicians to keep sophisticated equipment finely tuned and operating efficiently. That means career opportunities in the eighties and beyond.

#### Which CIE training fits you?

Beginner? Intermediate? Advanced? CIE home study courses are designed for ambitious people at all entry levels. People who may have:

- 1. No previous electronics knowledge, but do have an interest in it:
- 2. Some basic knowledge or experience in electronics:
- 3. In-depth working experience or prior training in electronics.

You can start where you fit and fit where you start, then go on from there to your Diploma, FCC License and career.

#### Many people can be taught electronics.

There is no mystery to learning electronics. At CIE you simply start with what you know and build on it to develop the knowledge and techniques that make you a specialist. Thousands of CIE graduates have learned to master the simple principles of electronics and operate or maintain even the most sophisticated electronics equipment.

#### CIE specializes exclusively in electronics.

Why CIE? CIE is the largest independent home study school that specializes exclusively in electronics. Nothing else. CIE has the electronics course that's right for you.

Learning electronics is a lot more than memorizing a laundry list of

facts about circuits and transistors. Electronics is interesting! It is based on recent developments in the industry. It's built on ideas. So, look for a program that starts with ideas and builds on them. Look to CIE.

#### Programmed learning.

That's exactly what happens with CIE's Auto-Programmed® Lessons. Each lesson uses famous "programmed learning" methods to teach you important principles. You explore them, master them completely, before you start to apply them. You thoroughly understand each step before you go on to the next. You learn at your own pace.

And, beyond theory, some courses come fully equipped with electronics gear (the things you see in technical magazines) to actually let you perform hundreds of checking, testing, and analyzing projects.

#### Experienced specialists work closely with you.

Even though you study at home, you are not alone! Each time you return a completed lesson, you can be sure it will be reviewed, graded and returned with appropriate instructional help. When you need additional individual help, you get it fast and in writing from the faculty technical specialist best qualified to

answer your question in terms you can understand.

#### CIE prepares you for your FCC License.

For some jobs in electronics, you must have a Federal Communications Commission (FCC) License. For others, some employers tend to consider your license a mark in your favor. Either way, your license is government-certified proof of your knowledge and skills. It sets you apart from the crowd.

More than half of CIE's courses prepare you to pass the governmentadministered exam. In continuing surveys, nearly 4 out of 5 graduates who take the exam get their licenses! You can be among the winners.


#### Associate Degree

Now, CIE offers an Associate in Applied Science Degree in Electronics Engineering Technology. In fact, all or most of every CIE Career Course is directly creditable towards the Associate Degree.

#### Today is the day. Send now.

Fill in and return the postage-free card attached. If some other ambitious person has removed it, cut out and mail the coupon. You'll get a FREE school catalog plus complete information on independent home study. For your convenience, we'll try to have a CIE representative contact you to answer any questions you may

Mail the card or the coupon or write CIE (mentioning name and date of this magazine) at: 1776 East 17th



Pattern shown on oscilloscope screen is simulated.

PE-56

### Cleveland Institute of Electronics, Inc. 1776 East 17th Street, Cleveland, Ohio 44114

YESI want to learn from the specialists in electronics—CIE. Send me my	FREE
IE school catalogincluding details about the Associate Degree programplus	s my
REE package of home study information.	

	including details about the Associate Degree pome study information.	programplus my
Print Name		
Address		Apt
City		
State	2	Zip
Age	Phone (area code)	
Check box for G.L.	Bill bulletin on Educational Benefits:  Vetera	n Active Duty

MAIL TODAY!

39

(Continued from page 35)

The power supply, located at the rear of the enclosure, is vertically mounted and surrounded by a cardboard shield. Although we couldn't be certain, it appeared to be a switching supply, rather than of linear design. This would improve overall heat characteristics of the system.

The main circuit board for the computer is mounted along the bottom and supports the CPU, memory, and interface electronics. Surprisingly, no shielding was evident for any of the active elements, and it appeared that the memory chips are directly below the deflection

yoke of the CRT.

Located on the back panel are four DB-25-type connectors for the disk drives, the keyboard, the printer, and one marked "communication." These are RS-232 connectors and follow the standard layout. The keyboard and printer connections are 8-bit parallel. Interconnects are handled using RG-8U cable with full shielding and AMP connectors with screw lockdowns. In addition to the connectors, there is a system RESET switch.

The display/processor tips the scale at 30 lb and measures 13"x14"x15". The keyboard assembly weighs 10 lb and measures 4"x10"x20". Add 10 lb more for the 5.25" disk assembly and 48 lb more if you choose the 8" system.

Interestingly, although the 820 is designed to work with both 5.25" and 8" drives attached, on the system tested, only one or the other could be used, as no daisy-chaining of the drives was permissible.

**Evaluation.** The system we reviewed consisted of the display processor, keyboard, dual 5.25" drives, and Model 630 printer.

When power was turned on, we were greeted with a message asking us to enter an A for boot, or T for typewriter. Tapping the T turns the 820 into a very expensive typewriter, with everything entered via the keyboard output to the printer (if attached). If the A is entered without having put in a diskette, the system generates an error message and stops. To continue requires system RESET or POWER OFF/ON.

For our evaluation, we used CP/M and the word-processing package, a special optimized version of MicroPro's WordStar. On booting, we were taken directly into the first menu screen of about 12 lines that guide us through the various attributes of the word-process-

ing system.

When we booted the system and were put into the word processor, we noticed that the display features white characters on a black background with no highlighting. All the menus in Word-Star were displayed with number selections, with no highlighting distinguishing the various attributes. We found this disconcerting since we feel highlighting is a prime feature for user-oriented systems, and is so used in other WordStar applications.

Another difficulty we encountered was that the Xerox version of WordStar is designed differently in that the menus and methods of choosing a feature are redefined from conventional WordStar. This can be a problem if you are familiar with WordStar since it means virtually relearning the commands. However, due to the depth of the menus and the amount of explanation (which, incidentally, is greatly amplified compared to conventional WordStar), with the use of the HELP key, relearning takes only a few minutes.

To test how well everything functioned in terms of speed, we entered a document consisting of four pages of text on a 50-column line (about 3,000 characters). We found that the arrowed keys used for moving the cursor did not function within the word processor. However, as usual, control keys are used to move around the document. The majority of the keys responded slowly, making it possible to type ahead of the system. Typing at 60 wpm, we found that characters were being dropped.

Saving and restoring the document to and from disk took almost a full minute. This time isn't unusual considering that 5.25" disks are fairly slow in transfer. To find out how quickly the system responded, we entered the SPOOL mode to print the document and do further editing at the same time. Typically, the disk system will SPOOL out the document to the printer until interrupted by disk access requirements or by the processor when performing movement of text in memory. Usually no interrupt takes place until end-of-line is reached and a carriage return or line feed is inserted, with little or no degradation on the output or screen input.

We ended up slowing down our typing since the system appeared not to be able to keep up, dropping characters. This signaled to us that the keyboard buffer was apparently too small, thus allowing overflow and causing an interrupt in

timing problem.

What we did like about the system was the use of menus throughout. Since no cooling fans are used, the system is quiet and we found that it ran fairly cool

without extra ventilation.

We believe that the system we reviewed was not really representative of the product. This is primarily because the display/processor appeared to be a kludge to provide store owners with something to demonstrate. There were no indications that the system met FCC, RFI, or EMI requirements, and based on the internal layout, we're reasonably sure it wouldn't pass because no shielding was in evidence.

Furthermore, the keyboard was sloppy, with the keys slow in responding. We felt that, possibly, the debounce technique used took too much time, thus producing the lateness on entered characters. The latter can cause the operator to get ahead of the computer.

What we would have liked to see Xerox do is integrate the slimline floppies in the display cabinet, produce a slimline keyboard much like the IBM Personal Computer, and provide full-screen attributes of varying display intensities. In addition, we object to the necessity of buying the operating system separately. We felt that this should be an integral part of the system, and included in the basic price.

Documentation. The documentation that is currently available consists of an operator's manual for CP/M and instructions on how to connect everything. We thought we would see some great insight here, but Xerox is simply providing a reprint of Digital Research's CP/M manuals. We liked the section on the printer and disk drives, though, and felt that they showed what is probably coming.

In addition to the system manual, there is a user's manual for the word processor. This is a small, illustrated book that takes you through all the features of the word processor. The manual is well-written. Due to poor reproduction, key formats for showing you what to do are almost unreadable, but all the material is there.

Reportedly, manuals for BASIC, CO-BOL, SuperCalc, and other software products are in the making, and should reflect more attention to detail.

Conclusion. The Xerox 820 is a machine geared to the office environment and, therefore, should not be equated with systems designed for graphics or software development. Although the machine, as reviewed, doesn't rate highly with us—unless it is for use in an Ethernet or communications environment with access to a host computer—we expect the next generation to offer more features and to take care of the various problems we encountered.

According to sources close to Xerox, you can probably expect enhancements such as the 8086 16-bit microprocessor, a 5.25" Winchester, and a raft of application software products in the near future. In addition, you will probably see the 8087 math processor and the 80130 communication processor incor-

porated by midyear.

As you read this, the 820 is being delivered with the Z-80, MBASIC, Sorcim's SuperCalc, and other systems software. Currently, many of the Computerland stores are gearing up to offer a host of CP/M-compatible software on the machine, and most-important—full services. The latter is a big plus in the machine's favor.

So we by no means put the 820 down for the count, but expect that it will not be a major entity in the desktop world until the new enhancements are implemented.—Carl Warren

Acknowledgements. Special thanks to Ray Watt and Joe Resca of the Lawndale, CA Computerland, who made time and space available for this test.

CIRCLE NO. 102 ON FREE INFORMATION CARD

# COMPUTER

By Carl Warren

#### **Exciting Episode Travels Well**

SHOULD you be looking for a small computing system that fits on your desktop or can be packed up on a moment's notice, you might well consider the Episode from Epic Computer Corp. (9181 Cheseapeake Dr., San Diego, CA 92123. Tel 714-569-0440).

This exciting little machine uses a single-board Z-80A 4-MHz microprocessor with 64K bytes of RAM to create a standalone single-user workstation with built-in floppies, communication ports, and diagnostic (ROM-based) software. All you add is your favorite terminal

The compact unit takes up approximately the same desk space as a legalsized tablet, weighs 15 lb and has a foldup carrying handle. In addition, the Episode will work with literally any CRT and printer by virtue of a fully configured version of Digital Research's CP/ M operating system.

The Episode is made easy to use by the manufacturer's unique software system called Supervyz. This software package allows the user to command the computer via a series of menus, thus precluding any knowledge of CP/M.

The console I/O is handled via an RS-232C port capable of 9600 baud (available on request). In addition, an auxiliary serial port can be configured so the Episode serves either as a computer or

an intelligent terminal.

An integrated real-time clock provides the date and time and it is supported by battery backup. Further enhancing the system is a 16-bit interruptable timer, 8-position configuration sense switch, console discretionary reset, type-ahead feature (supported by interrupt-driven console input), low-voltage switching power supply, and a card cage for system expansion.

In addition, the Episode has a monitor program in ROM. When the system is first turned on, the monitor copies itself into programmable memory, initializes the I/O, signs on, performs a memory test, and then boots from the disk

drive

The monitor offers bootstrap functions to load the operating system, and the ability to display memory between two given addresses in hexadecimal with the ASCII equivalent to the right of each line. You can also go to a specific address and execute a program, query an input or output port, set the console output to a serial port, read a hex file, display, alter, or test memory.

The system's eight sense switches are used for sensing parity on the modem! printer port, the CP/M list-device assignment, and setting the density of the

integrated floppy-disk drives.

The Episode comes with case, dual floppy drives, single-board computer, 2K ROM memory (expandable to 8K), 64K RAM memory, Supervyz, CP/M, dual programmable serial ports, and parallel printer port. It is priced at (\$3445 with 1.5M bytes of disk storage, \$2995 for 800K-byte disk drives, and \$2550 for 400K-byte drives. Future options include an integrated modem, 5.25-in. Winchester disk, and multiple serial 1/ O. All options are slated for availability later this quarter. As of this writing, no pricing has been announced.

As indicated, Epic also supplies the Supervyz software package that makes Digital Research's CP/M and MP/M user friendly. The package accomplishes this with a series of menus that act as a preprocessor to CP/M or MP/M commands by employing the functions found in the O/S but handling them as command lines transparent to the user.

Users are greeted with a series of selfprompting, easily understood menus designed to interface directly to the installed applications. In addition, the powerful control system allows the user commands intrinsic to the O/S by specifying them as menu items.

For turnkey systems, Supervyz can come up when the system is first turned on, thus eliminating the necessity of the user's needing to know the proper boot procedures.

Besides supporting applications, Supervyz provides a time-of-day facility that interacts to the system's real-time clock. This utility is available by a simple menu entry. A computer-aided instruction technique, using tiny PILOT leads the user through the various formats required to establish a menu and all the desired help messages.

Because Supervyz uses a command line function for setting up commands to the O/S, multiple commands can be imbedded in one menu call. This feature makes it possible to perform batch-type tasks with a single entry.

Moreover, the package permits interfacing to a variety of terminals and printers and can be used to put the system in a typewriter mode. Since the Console Command Processor of CP/M or MP/M has been modified, all disks are logged in on entering the Supervyz



### computers\_

# **TDK SUPER AVILYN** NOW MAKES **OPEN REEL** GO TWICE AS FAR.



No doubt you've heard of Super Avilyn before. It's the remarkable formulation that goes into TDK's outstanding SA and SA-X audio cassettes and Super Avilyn videocassettes. Now TDK's advanced Super Avilyn technology has been applied to open reel.

It's called Super Avilyn EE (Extra Efficiency) open reel. SA was specially developed for use with the new open reel decks with the Extra Efficiency EQ/bias setting. On these decks, this brand new formulation actually lets you record and play back at half the normal speed. And keep all the full, brilliant sound the finest open reel delivers. Which means that you get twice as much music from a single reel of tape as you could before.

This is due to the Super Avilyn high density formulation. It offers higher MOL and lower bias noise: virtually double the coercivity of standard ferric

TDK, the company that's redefined the standards of recording tape, now brings you twice as much as you expected. You'd expect nothing less from TDK.

program. This feature avoids irritating BDOS errors. Furthermore, once booted, there is no need to have a disk resident in the system, since Supervyz makes itself memory resident with full CP/M functionality.

The basic package delivered on an 8in. IBM-compatible single-density diskette includes Supervys the interactive manager, Super CCP and extended console command processor, Menus Def and interactive menu builder, Help and interactive program tutor, and Install S,

a configuration program.

Supervyz requires a Z-80- or 8080compatible microprocessor, at least 40K bytes of RAM, CP/M 2.x or MP/M 1.1 or 2.0 operating systems, and at least 20K bytes of available disk space. There is no limit on the number of menus that can be nested, each menu can contain up to 10 functions with a description length of 32 characters and a command line length up to 64 characters with 4 parameter requests. Pricing is \$99 for diskette and user manual.

Looking for a New Terminal? Then you'll want to contact Emulog/Phaser (48881 Kato Rd., Freemont, CA 94538. Tel. 415-490-1290) about the Alpha Star. This operator-oriented terminal includes sculptured matte finish key caps, palm comfort areas on the detached keyboard, green-phosphor tilting screen with a diffusing nonreflective bezel, and contrast and brightness controls on the front panel.

The 18-1b unit displays upper- and lower-case characters with true descenders in an 80-character by 24-line format. Cursor controls permit insert and deletion of lines or characters. In addition, the terminal employs ANSI defined control and escape sequences for reduced intensity, reverse video, and foreground/background generation for

specialized data entry.

The terminal's logic board is located behind the main CRT housing for ease of access and to isolate it from high voltage. The logic board includes a programmable printer port, and an RS-

232C or current-loop port.

The thin, detachable, Selectric-style keyboard sports a numeric keypad and three programmable function keys. Interfacing and display characteristics of the Alpha Star are easily changed via EPROM—either user created or customized by the manufacturer. This chameleon-like characteristic of the terminal makes it possible to emulate a number of others. Pricing for the terminal is \$465.

For those interested in Lear Siegler products, there is the Model ADM 21 video-display terminal. This new terminal uses Z-80 microprocessor power to provide plenty of intelligence for applications that need a low-cost smart terminal for time sharing or data-entry chores. The microprocessor control furnishes a full editing capability, including screen-oriented features such as clear screen, erase line (or page), and character insert/delete. Furthermore, you can highlight data fields and text with reduced intensity, reverse video, blink, blank, and underline

In addition, the terminal features a nonglare 12-in. CRT that displays 7 by 9 dot-matrix characters with lower-case descenders in 24 lines. The characters occupy a 9 by 11 dot character cell. Thus when you underline a character, the underline appears in the ninth line and doesn't interfere with descenders or reverse video on the next line.

The terminal accepts data and text via an 87-key board with auto-repeat. For special functions, you can use the numeric keypad, cursor-control, edit and function-mode keys along with line/page send keys. A self-test mode is included for quick diagnostics.

A combined I/O port handles both communications and a printer as two separate RS-232 ports. Communications over the port can take place at 10 distinct baud rates from 75 to 19.2K baud.

Available options include a 32-character answerback capability, current-loop communications, line graphics, and international character sets. Price: \$695. (Lear Siegler Inc., Data Products Div., 714 N. Brookhurst St., Anaheim, CA 92803. Tel. 714-774-1010. Or your local computer store.)

Those who tinker with micro systems have probably run into situations where supposedly compatible RS-232 serial devices do not work correctly with a specific system. The difficulty is usually some incompatibility with the I/O lines.

Well, Mountain Computer Inc., (300 El Pueblo, Scotts Valley, CA 95066. Tel. 408-438-6650) has solved this problem with its RS-232C DB25 Pin Reconfiguration Adapter.

This classy little unit allows almost any serial I/O device to mate with a computer by re-routing the RS-232 signals, thus eliminating the task of fabricating special cables.

The PRA consists of a circuit board with slide matrix switches and a male DB25 connector on one end and a female connector on the other. In most applications, this configuration will match available cables. To achieve the proper interface, merely slide the switches to the proper position.

Although the \$59.95 price tag may seem steep, the PRA is as important as your test-bench VOM.

Apple Temperature. To adapt your Apple for temperature data acquisition, Strawberry Tree Computers has introduced its Dual Thermometer system.

The Dual Thermometer interface for the Apple II microcomputer system is a combination of an interface card, two 10-foot cables with temperature probes, and sophisticated software to handle your temperature/data requirements. The temperature acquisition system can store temperature data and time on a disk at intervals you specify for later recall, or it can print the data immediately. In addition, an alarm can be set to intervals from once every 10 minutes to once a year.

The accompanying software permits tailoring the Apple display to your specific needs. Such information as time, temperature, maximum and minimum temperatures, and alarm information for the two probes can be displayed.

Moreover, the software will support up to seven Dual Thermometer cards with a total of 14 probes (two per interface), with the screen displaying data for each probe. The data can be displayed in Fahrenheit, Celcius, or Kelvin, along with a 12- or 24-hour clock.

The Dual Thermometer card plugs into any Apple II peripheral slot with 48K RAM, Applesoft BASIC, and at least one disk drive. The program is written in Applesoft BASIC for specialized applications.

Although the Dual Thermometer can be used for home temperature control applications, it offers accuracy, repeatability, range, and response time that make it ideal for industrial applications.

In addition, the Dual Thermometer's probe cables can be extended up to 500 feet using AWG #18 cable without sacrificing accuracy or response time.

Dual Thermometer is available for \$260 including interface card, two 10-foot cables with probes, and disk software. (Strawberry Tree Computers, 949 Cascade Dr., Sunnyvale, CA 94087. Tel. 408-736-3083.)

FOR ONLY \$129.95 Learn Computing From The Ground Up

Build a Computer kit that grows with you, and can expand to 64k RAM, Microsoft BASIC, Text Editor/Assembler, Word Processor, Floppy Disks and more.

#### EXPLORER/85

Here's the low cost very to learn the fundamentals of computing, the all-important beace you'll seed more and young the all-important beace you'll seed more and young et the advanced design Explorer's. motherboard with all the features you need to learn here to write and use programs And it can grow into a seater that is a match for any personal computer on the narket Look at these features 6085 Central Process ing Unit the microprocessor heart of the Explorer'85 (four the millions who will buy and use the 6005 C6056 his year alone?) Four 8-https://doi.org/10.1009/10.

plus \$3 Ph I = □ Level A kill (Hex Keypad/Display Version) \$128.85

Description 20 Per 1

LEVEL B — This "building block converts the mother-board into a two slot \$100 bus (industry grandard) computer Now you can plug in any of the hundreds of \$100 cards available

Level B kit \$49.95 plus \$2 Pel \*

\$100 bus connectors (two required) \$488 each

postpaid
LEVEL C — Add still more computing power than 'building block' mounts directly on the motherboard and expands the \$100 bus to an alots
Level C kit \$30 85 plus \$2 Pai'

S 100 bus connectors (five required) \$4.85 each prostered

"[AWS' Level D lat (CHECK ONE) | 4k on-board 549 95 plus \$2 Pai\* | 76k \$100 "[AWS \$140.80 plus \$2 Pai\* | 44k \$100 "[AWS \$150.00 plus \$2 Pai\* | 44k \$100 "[AWS \$150.00 plus \$2 Pai\* | 64k \$100 "[AWS \$248.80 plus \$2 Pai\* | 64k \$100 "[AWS \$250.80 plus \$2 Pai\* | 64k \$100 plus

JANYS assets plus 22 Pair and a Stu JANYS assets plus 22 Pair and a Stu JANYS assets plus 22 Pair and a student an

TEXT EDITOR ASSEMBLER — The editor/assembler as aoftware tool a program designed to simplify the task of writing programs. As your programs become longer and more complex the assembler can save you many hours of programming time. This software includes an editor program that enters the programs you write makes changes and saves the programs on cassetter. The assem bler performs the clerical task of translating symbolic code into the computer-readable object code. The editor/assembler program is available either in -assette or a ROM version.

1. Editor/Assembler (Cassette version requires Level B" and 8k (min 1 of RAM — we suggest 16t. [ANS — see above) . 588.88 bjus 32 Pai."

1. Editor/Assembler (ROM version supplied on an 5100 card requires Level B and 4k RAM (min ) — we suggest either Level D or 16k [ANS ). 588.89 bjus 32 Pai."

2. \*\*FLOPPY\_DISK — A remarkable building block.\*\* TEXT EDITOR ASSEMBLER - The editor/assembler

either Level D or 16k | JAWS | 989 89 Jus \$2 P8\bar{1}^\*

8" FLOPPY DISK — A remarkable building block. Add our 8" floppy disk when you need faster operation more convenient program storage perhaps a business application, and access to the Interally thousands of programs and program languages available today. You simply Jug them into your Exploger/85 disk system — it accepts all IBM-formatted CP/M-Strugrams

8 "Floppy Disk Drive \$400 89 Jus \$12 Pa1"

Disk Drive Cabinet & Power Supply \$98. 55 plus \$3 Pa1"

\$3 Pal \*

Drive Cables (set up for two drives) \$25 00 plus \$1 50 Pal \*

C P/M 2.2 Disk Operating System, includes Text Editor/Assembler dynamic debugger and other features that give your Explorer/8s access to thousands of existing CP/M-based programs \$150.00 postpaid

LP/M-based programs \$150.00 postpaid

NEED A POWER SUPPLY? Consider our AP-1. It can
supply all the power you need for a fully expanded Eaploser/85 (note disk drives have their own power supply).

Plus Ine AP-1 fits neatly into the attractive Explorer steel
cabinet (see below)

AP-1 Power Supply kit (8V & 5 amps) in deluxe steel
cabinet
\$39.86 plus \$2 Pa1.

NEED A TERMINALY UM-

NEED A TERMINAL? We offer you choices the least ex-pensive one is our Hex keypad/Display hit that dis-plays the information on a calculator type screen. The other choice is our ASCII Keyboard/Computer Terminal hit that ran be used with either



a CRT monitor or a TV set (if you have an RF modulator) ☐ Hex Keypad/Display kit 989 95 plus \$2 P&1 \*

□ ASCII Keyboard/Computer Terminal kit featuring a full 128 character set uál case full cursor control 75 nhm video output convertible to baudot output selectable baud rate RS 233-C or 20 ma I/O 32 or 66 character by 16 line for mats \$140.95 plus \$3.781.\*



#### **ORDER A SPECIAL-PRICE EXPLORER/85 PAK — THERE'S** ONE FOR EVERY NEED.

E Begisser Pak (Save \$28 00) — You get Level A (Terminal Version) with Monitor Source Listing (\$25 value) AP 1.5-amp power supply, Intel 8085 Users Manual (Reg. \$199 65) SPECIAL \$1808.85 plus 54 Pal.\*

C Experissenser Pak (Save \$53.40) — You get Level A (Hr× Keypad/Display Version) with Hex Keypad/Display Version) with Hex Keypad/Display Version with Hex Keypad/Display Nersion (Reg. \$279 65) SPECIAL \$218.80 plus 56 Pal.\*

□ Special Microsoft BASSC Pak (Save \$103 00) — You get Levels A (Terminal Version) B. D (48 RAM) € 84 Microsoft in ROM (Intel 8085 User Manual Level A Monitor Source Letting, and AP1.5-amp power supply

tor Source Listing, and AP-1 5-amp power supply (Reg. \$439.70) SPECIAL \$329.95 plus \$7.P&l.\*

☐ Add 8 Rom-Version Text Editor/Assembler (Requires levels 8 and D or \$100 Memory) \$99.95 plus \$2 P&I\*

Starter 8" Disk System - Includes Level A. 8 floppy disk controller, one CDC 8" disk-drive two-drive cable two 

© Complete 64% System Wired a Tested plus \$26 Pal \*

Dispersal\* Complete Business Software Pak (Save \$4.50) — Includes CP/M 2.2 Microsoft BASIC General Ledger Accounts Receivable Accounts Payable Payroll Package (Reg \$1325) SPECIAL 8000 05 postpaid

\*PFI stands for -postage F-insurance - For Canadian orders double this amount

TO ORDER

## Call Toll Free: 800-243-7428

To Order From Connecticut, or For Technical Assistance, Call (203) 354-9375

CP/M is a reg. trademark of Digital Research

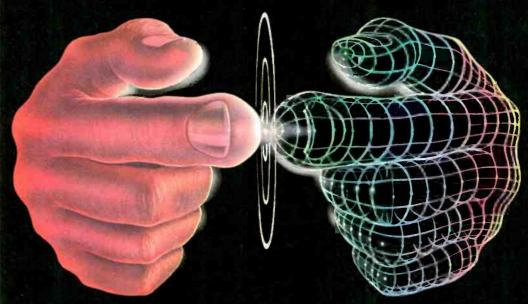
(Clip and mail entire ad)

SEND ME THE ITEMS CHECKED ABOVE Total Enclosed (Conn. Residents add sales (ax.) \$\_ Paid by

☐ Personal Check ☐ Cashier's Check/Money Order

□ VISA □ MASTER CARD (Bank No =

NETRONICS Research & Development Ltd. 333 Litchfield Road, New Milford, CT 06776



# Productivity at your fingertips.

The NEC PC-8000 Series is the best-selling micro-computer system in Japan, a country where productivity is something of a national pastime.

Now American ingenuity has provided it—and you—with an especially powerful version of Microsoft® BASIC, CP/M®, with its legendary treasure-house of languages and software, as well as a rapidly expanding family of our own application software packages, available right now.

These include general accounting, accounts receivable, inventory control, data base management, word processing, with dozens more on the way.

Hardware features 24K of ROM, 32K of lowoverhead RAM, a Z80A equivalent chip, high resolution graphics in 8 colors, a 248 symbol character set including complete ASCII upper and lower case, graphics symbols, design elements, mixed text and graphics on the same screen, an 80-column character display, a set of userdefináble keys, full 82-key keyboard with numeric pad, and a Centronics®

compatible parallel interface, which is also perfectly compatible with the NEC PC-8023 high density dot matrix printer.

People are calling it the "end of the compromise" in microcomputers.

To see if you agree, check it out in person at an NEC America dealer.



NEC Home Electronics USA Personal Computer Division

1401 Estes Avenue Elk Grove Village IL 60007 (312)228-5900

\*Formerly NEC America

# NEW TELEPHONE DEVICES TAKE PAIN OUT OF DIALING

Options include memory bank, automatic redial, melody on hold, security dialing, amplified sound, and call time display

#### BY WALTER SALM

NCE upon a time there was just one way to dial a phone—the tiresome rotary-dial twirling that made each outgoing call a chore—especially when you did a lot of calling or were trying to get a number that was often busy. With the advent of 10-digit direct distance dialing (now 11 digits in most parts of the country), the chore became even more burdensome.


Ma Bell came to the rescue a number of years ago with an automatic dialing phone that accepted a plastic punched card that did the chore for you. It was no faster, but it at least gave your fingers a rest. Naturally, this equipment called for an extra monthly rental charge, and you had to keep track of a stack of plas-

tic cards with a lot of holes neatly punched in them.

Then along came Touch-Tone<sup>®</sup> and much of the benefit of those punched cards evaporated. However, whether you dialed a number or used pushbuttons, the need for an automatic dialer was there. This was especially true for users of the computer networks and computer-activated private toll numbers, since they require a minimum of 23 digits. The chances of a mistake on the last 2 or 3 digits are tremendous.

Privately owned dialers first emerged about a dozen years ago, but people

weren't ready for them. They were expensive and difficult to program. Touch-Tone was really just as fast. Like many of today's dialers, these first of the new breed provided outpulse dialing—the electronic equivalent of a rotary dial. Manufacturers point out that this is necessary in many of today's dialers and pushbutton phones, presumably so that the instrument can be used on any telephone system anywhere. But that oh-so-slow 10 pulses per second can be a real



time-wasting annoyance, especially if the called line is busy.

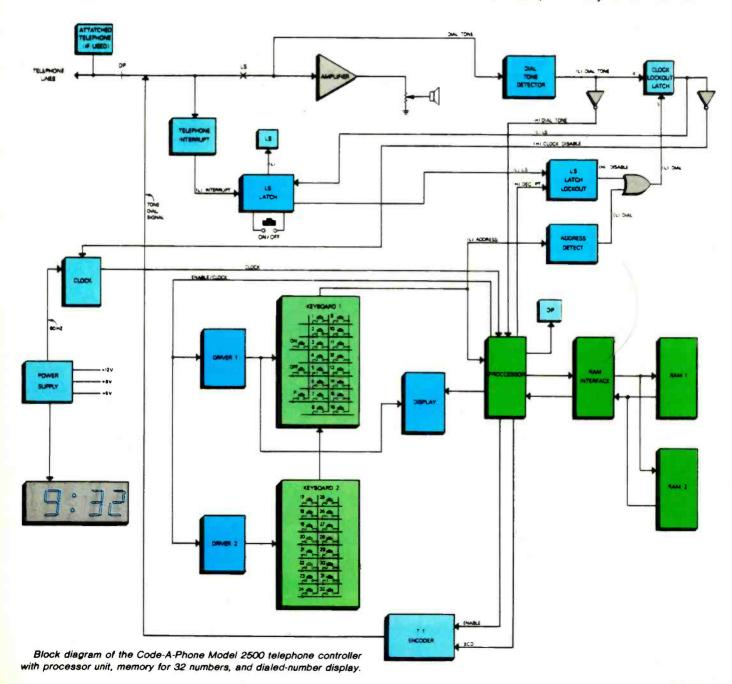
But having Touch-Tone doesn't just improve operating speed and convenience; it's essential if you're going to use such private toll telephone services as MCI, SPRINT, ITT City-Call and Western Union. These systems universally use computers to process the calls, and the computers will only respond to tone-type signaling. Many customers of such systems carry a pocket-size digital beeper to hold over the telephone mouthpiece when they're traveling. It's a nuisance, but necessary. However, it shouldn't have to be so from your home or office.

High-Speed Technology. Today's automatic dialers are mind-blowing for their speed, accuracy and other features. They're so far removed from the dialers of a decade ago that they truly represent a totally new generation of communications equipment in concept and design. With most, a touch of a single button will access the dial tone, pause, dial the phone number quickly and accurately, and let you hear all this and the ringing tone on a built-in speaker, a must for "on-hook" dialing. You don't have to take the phone off the hook until your party actually answers.

Automatic redial is another must. While this feature is built into most of

today's electronic phones, having it on the dialer means that any phone connected to the instrument has automatic redial. It's maddening to try to break through a persistent busy signal. Automatic redial makes it a lot easier, and most of today's dialers have this feature. In addition, many of them let you program an automatic redial sequence. Consequently, the instrument will keep trying that busy phone at 40-to-60-second intervals without any further attention from the user.

Compatible Dialing. If a dialer is "compatible" with both tone and rotary dial lines, it usually means that the





# **Automatic Dialers**

Manufacturer	Model	Suggested Retail	Phone Incl.	Memory Loc.	Digits	Output	Program Pauses	Digital Clock	Call Timer	On-Hook Dialing	Backup Batt.	MCI-SPRINT Compatible	Special Features
Buscom	Soft-Touch 20	\$119.95	No	20	8	Tone	Yes	No	No	No	Yes	Yes	Screws on phon mouthpiece, hold control
	40	\$139.95	No	40	8	Tone	Yes	No	No	No	Yes	Yes	33
	80	\$159.95	No	80	8	Tone	Yes	No	No	No	Yes	Yes	PF
	Porta-Touch 20	\$129.95	No	20	8	Tone	Yes	No	No	No	Yes	Yes	Pocket size, acoustically couples to any phone
	80	\$169.95	No	80	8	Tone	Yes	No	No	No	Yes	Yes	* }
Cal-Tel	M43	\$319.95	No	40	17	Pulse/ Tone	Yes	Yes	Yes	Yes	Yes	Yes	(D) (P)
	M63	\$369.95	No	60	17	Pulse/ Tone	Yes	Yes	Yes	Yes	Yes	Yes	(D) (P)
	M20	\$119.95	No	20	12	Pulse	No	No	No	No	No	No	
	M40	\$169.95	No	40	12	Pulse	No	No	No	No	No	No	
	<b>M6</b> 0	\$199.95	No	60	12	Pulse	No	No	No	No	No	No	
Cobra	AD 322	\$59.95	No	32	16	Pulse	Yes	No	No	Yes	Yes	No	
	MT-240	\$79.95	Yes	24	8	Pulse	Yes	No	No	No	Yes	No	
Code-A- Phone	960	\$99. <b>9</b> 5	Yes	24	15	Pulse	Yes	No	No	No	Yes	No	
	940	\$199.95	Yes	16	15	Pulse	Yes	No	No	Yes	Yes	No	
	Deluxe 2000 / 2500	\$279.95	No	32	15	Pulse/ Tone	Yes	Yes	No	Yes	Yes	Yes	
Dictograph	Phone Con- troller PC-30	\$119.95	No	30	16	Pulse/ Tone	Yes	Yes	Yes	Yes	Yes	Yes	Electronic lock, hold control
GTE	Access I	\$129,95	Yes	9	20	Tone	No	No	No	No	No	Yes	
ITT	PC 1005	\$300.00	Yes	24	21	Pulse	No	Yes	Yes	No	Yes	No	Calculator, Alarm
Otron	Computer Dialet CD-8050	\$199.95	No	20	16	Pulse	No	Yes	Yes	Yes	Yes	No	Calculator
	Free Dialer FD-621	\$119.95	No	32	14	Pulse/ Tone	Yes	No	No	Yes	Yes	Yes	
	Memo Dialer MD-200	\$79.95	No	<b>2</b> 0	14	Tone	Yes	No	No 8	No	Yes	Yes	
	DP-7903 ·	\$199.95	No	20	16	Pulse	No	Yes	Yes	Yes	Yes	No	Two-way speakerphone

# At A Glance

Manufacturer	Model	Suggested Retail	Phone Incl.	Memory Loc.	Digits	Output	Program Pauses	Digital Clock	Call Timer	On-Hook Dialing	Backup Batt.	MICI-SPRINT Compatible	Special Features
Panasonic	1225	\$139.95	No	32	16	Pulse/ Tone (B)	Yes	No	No	Yes	Yes	Yes	Can be bridged for 30 digits
	1235	\$159.95	No	60	16	Pulse/ Tone (B)	Yes	No	No	Yes	Yes	Yes	11
Quasar	Future-Fone	\$139.95	Yes	6	14	Pulse	Yes	No	No	Yes	∀es	No	Speakerphone (two-way)
Radio Shack	Duotone-10	\$99.95	Yes	16	15	Pulse	Yes	No	No	No	Yes	No	
	Duofone-16	\$129.95	Yes	16	15	Pulse	Yes	No	No	Yes	Yes	No	Two-way speakerphone
	Duofone-132	\$99.95	No	32	15	Pulse	Yes	Yes	Yes	Yes	Yes	No	
	Duofone-100	\$49.95	No	16	15	Pulse	Yes	No	No	Yes	Yes	No	
Teleconcepts	Gabbiton	\$89.95	Yes	10	16	Pulse	Yes	No	No	<sup>®</sup> No	No	No	
	Memory Dialer II	\$249.95	Yes	64	16	Pulse/ Tone	Yes	Yes	Yes	Yes	No (2) ot needed)	Yes	Two-way speaker- phone, business phone adapter converts to 5-line unit
Universal	Intelli-Phone Tel-1000	\$199.95	Yes	12	7 to 11 (109 digits total)	Pulse	No	Yes	Yes	Yes	Yes	No	Alarm clock, hold control
	Gemini Tel-1011	\$194.95	Yes	12	α	Pulse	No	Yes	Yes	Yes	Yes	No	Hold Control
U.S. Tron	DJ-11H	\$89.95	Yes	11	16	Pulse*	No	No	No	No	Ŋo	Yes*	Mute, hold control, melody on hold +\$10.00
	DJ-22H	\$99.95	Yes	22	16	shi de	No	No a	Non	<b>ENo</b>	No		•• 10.2
Webcor	ZIP 757	\$150.00	Yes	16	16	Pulse- Tone	Yes	No	No	Yes	No	Yes	Hold control
Zoom	Demon Dialer 93	\$150	No	93 or 73	7 10	Pulse	Yes	No	No	Yes	Yes	No	Detects dial tones ** (A)
	93T. 6 1.8	\$180	No	93 or 73	7 10	Tone	Yes	No	No	Yes	Yes	Yes	til barry
	176	\$200	No -	176	10	Pulse	Yes	No	No	₹Yes	es	No	
	176T	\$230	No	176	10	Tone	Yes	No	No	Yes	Yes	Yes	

Notes: "Tone and MCI-SPRINT compatibility optional. This option eliminates last-number-redial feature.
"Stores code names or numbers 2 to 4 characters or digits to call up stored phone numbers.

(A) One unit works all extension phones on circuit; also works with all lines on multiline key phones with appropriate adapter

(B) Pulse/tone can be programmed to start pulse dialing (such as access number to MCI computer), then switch to tone dialing

(D) Detects busy signal and redials number automatically.

(P) Programmable chained memory locations for automatically redialing MCI and SPRINT systems

instrument provides outpulse only—slower than true tone dialing and totally useless with MCI, SPRINT, et al. Some of today's dialers offer a choice of either pulse or tone output models; some are available in tone-only models; and a few provide switch-selectable pulse or tone output. Some even offer switchable 10-or 20-pulse output for conventional or fast-pulse dialing. True tone output is still not commonplace among automatic dialers and almost always costs more.

On-hook dialing is a great convenience. Most dialers offer this by providing a built-in speaker so you can hear the dial tone, dialing and ringing signals. When the called party answers, you can then pick up your telephone handset. Dialers that are built into one-piece telephones obviously can't offer on-hook dialing; you have to take the handset off the wall or desk to activate it and to reach the touch buttons.

With the exception of the "Demon Dialer" and a couple of other instruments-which sense the presence of a dial tone-most dialers listed in the accompanying table have a built-in pause when the sequence starts. This pause allows time for the telephone circuit to connect with the central office and provide the dial tone. This is rarely a problem, except in those isolated cases where the telephone circuits are overloaded and there's an appreciable wait for the dial tone. In such cases, the dialer, not "knowing" that there's a dialtone delay, will jump the gun and dial into a dead line. If there's an emergency, such as a flood, massive power outage, or other reason for the telephone company circuits to become overloaded, it might be a good idea to disconnect the dialer from your phone, in spite of the fact that manufacturers tout the instruments as being "perfect" for such emergencies. Perfect, they're not.

The most compact and unusual of the current crop is the "Soft-Touch" series from Buscom. This product was first born as a tone encoder for rotary-dial phones so they could be used with MCI, SPRINT, and others. This accessory screws onto the phone's handset, replacing the mouthpiece and microphone cartridges with a tiny 12-button pushbutton pad and microphone with sound slots between the buttons.

In its automatic dial version, the same type of minuscule design is used to offer up to an incredible 80 stored phone numbers, all with tone output and running on the telephone company's line power. A second product line from Buscom is a pocket-size portable dialer that travels with you. It acoustically couples to any phone transmitter. This device is the ultimate in portable convenience.

Possibly the most ambitious of the

current crop is the Demon Dialer mentioned previously, which is a black box made by Zoom Electronics. It's not inexpensive, though, retailing for about \$230 for the top-of-the-line unit. Unlike other dialers, once this unit is installed on a phone, it also operates with any extension phone on the line. All control functions and programming are done from the phone's rotary dial or tone dial pad. The dialer is one of few instrument readily available that senses the presence of a dial tone, both the telephone company's tone and the computer dial tone from a private toll network. It doesn't start dialing until it gets this goahead tone, which makes it a lot smarter than some people.

An obvious advantage with some models is the fact that the dialer is actually a complete telephone. This eliminates extra desk clutter, which is often a major objection to dialers. On the minus side, this approach limits the style of telephone you can own, which may shoot down the whole project if your wife or secretary have to use the system.

But using such a combination instrument automatically produces cost savings in telephone rentals and/or the purchase price of a telephone. In addition, installation and operation are often much simpler with a "smart" phone than with an add-on dialer. Unfortunately, most of those offered in combination packages have pulse output, making them useless for private toll network dialing, while many of them have severely limited storage capacity. A few models do have tone output.

What is Needed? The ideal dialer should have some specific features to make it really useful. The most important is tone output for private network dialing and computer access. If this is switch-selectable, so much the better. Thus the dialer can pulse-access a toll network computer and then switch to tone for the rest of the operation.

Large memory capacity is also important. You may not think you need 25 or 30 memory locations until you actually start to program in those frequently called numbers.

Individual memory slot size is important, too. Any toll call today takes at least 11 digits in most parts of the United States. With a private network, the number of digits to be dialed reaches 24 or 25. Even with chained memory slots (autodial the access number, then when the computer answers, autodial the authorization code, area code and phone number), large-capacity memory slots are needed. Chaining three slots to get enough digits uses up a whole lot of memory, but it's often necessary, and

it's certainly worth it. Most dialers permit you to chain numbers for longer digit strings, and their manufacturers promote this as a very important "extra" feature.

The ideal dialer should have an LED display to check phone number accuracy, both when programming and dialing. Once the display is there, adding a quartz clock chip is reasonably easy for the manufacturer, and this clock can also be used to time phone calls. Therefore, most dialers that have an LED digital display also feature a clock and stopwatch.

All memory chips are volatile, so some kind of battery backup is important to preserve those encoded phone numbers should the power go off. Some dialers will not only retain the memory with the battery, but provide operation during power failures. Such a unit is Dictograph's "Phone Controller," which continues to dial from memory with its little 9-volt transistor-radio battery. But the unit is rated for 12 volts dc, and the result is that during power outages the LED display won't light, and that little battery gets used up after just two hours. Of course, most power failures don't last that long anyway. Power-failure memory protection is important to check on all automatic dialers, for obvious reasons.

Installing the Dialor. Installation is a breeze on modular phones, and while it can be somewhat hairy on nonmodular types, it's not really difficult. Generally, most dialers require that you interrupt the telephone circuit in some way. With the modular instruments, this is easy: just unplug the modular cord that connects the phone to the wall and run it from the wall jack to the dialer (the jack will say "line" or something like that). A modular cable supplied with the dialer goes from the other jack that says "phone" to the telephone itself. There's also usually an ac line cord or a power pack converter to be plugged into the nearest ac outlet. Some dialers, including certain "smart" phones, operate on telephone company line power. Some of these provide no backup memory battery on the theory that the company's power to the phone system will never be interrupted.

Installing a dialer in a multi-line office telephone system can be a little more difficult. The dialer can be connected to only one line at a time. There are adapters available that do the job very nicely, but be careful. While many of the adapters have instructions that state they can be used with phoneanswering machines and dialers, they won't work with dialers that require line interruption. Such adapters will operate



# BUILD A LOW-COST

# STEREO COMPONENT SWITCHBOX

BY BILL ARRINGTON AND LARRY SANDERS

Avoid the headaches of constant rewiring when you want to change component arrangement

If YOU'RE an audio enthusiast, you probably delight in adding external equipment to your component system. However, you'll want to avoid the trauma of rewiring the system each time a new configuration is needed. A low-cost solution to this problem, the "Stereo Switchbox" is presented here.

This device provides a simple way to deal with the interconnection problem that arises when your system contains a number of "extras" such as a second tape deck and one or more signal processors (equalizer, noise-reduction unit, dynamic-range enhancer, tick-and-pop reducer, etc.).

The switchbox allows complete flexibility for connecting the output of any device to the input of one or more other devices. For example, if you have two tape decks, there is often a need to copy from tape 1 to tape 2, or from tape 2 to 1. Or perhaps, you would like to record from disc or tuner to tape 1 or tape 2, or both. Now, add a signal processor to the system and you may spend more time behind your

stereo with the cables than enjoying the music.

The switchbox is a set of switches arranged in a matrix pattern. Once it is connected to your system you can easily rearrange the inputs and outputs of external equipment with a flip of a few switches. In short, the switchbox provides you with complete versatility as well as simple operation.

Circuit Operation. To see what a switch matrix can do for you, let's look at what it is and how it works. Figure 1 is the schematic diagram of a matrix switcher with X inputs and Y outputs. Notice that each input and output is actually a stereo left and right pair and each of the input pairs can be connected to any output pair by flipping a double-pole, singlethrow (dpst) switch. For simplicity, the switch matrix can be represented symbolically as a rectangular pattern of signal paths with dots indicating the locations where switches have been closed to make a connection.


In Fig. 2, such a representation is

used to show a phono preamp feeding a signal processor by the connection, labeled A, at input 5 and output 4. We will abbreviate this as 5.4. Then, the processed signal feeds both tape recorders through the connections at B(4,1) and C(4,2). For equalized playback, tape 2 feeds the equalizer with the connection at D(2,3) and the output of the equalizer drives the power amplifier via the connection at E(3,5). If we wish to hear the output of tape 1, simply switch off the connection at D(2,3) and complete the connection at F(1,3). Simultaneously, the tuner can be serving another room through connection G(6,6). Thus, once your system is connected to the switchbox there is no need to move the cables again. A few flips of the appropriate switches are all that is required to reconnect the system to any desired configuration.

The Design. In choosing a specific design for your switchbox there are some details to be decided. For example, how many inputs and outputs are needed? The larger the matrix, the greater the cost for switches and connectors. Since the cost of switches is proportional to the product of the number of rows and columns, it makes sense to choose a reasonable size. Except for ambitiously large systems, six rows and six columns are usually sufficient.

A standard 6×6 matrix requires 36 switches. Since good switches are expensive, the switches are the most costly item of the project. However, it wouldn't pay to use less than high-quality switches (an intermittent contact would be intolerable). It is recommended that the switches have silver- or gold-plated contacts that engage with a wiping action.

To save money on switches, don't



# INSTANT PC BOARDS


# EZ CIRCUIT™ Pressure-Sensitive

by **Bishop Graphics**, Inc.

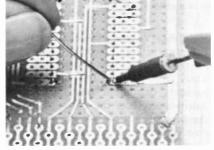
# **COPPER DESIGN PRODUCTS!**


NO Artwork! NO Photography! NO Screening! NO Etching!

And It's As Easy As 1...2...3...



APPLY COPPER MTG. CONFIGURATIONS





IT'S READY TO USE!


Now, thanks to this revolutionary new E-Z CIRCUIT concept, you can build professional quality printed circuit boards right in your own home or shop

- ... without messy chemicals
- ... without artwork
- ... without photography
- ... without screening or etching

Read What RADIO-ELECTRONICS Hobby Editor, "Doc" Savage Says About the E-Z CIRCUIT System!

"Those patterns are not for making artwork — they are copper. When you have pressed them down on a board, you are ready to mount the circuit components, solder them in place and turn on the power! That is what I call instant PC boards."

"Having used this E-Z CIRCUIT system, I can report that it is quick, easy and reliable. It is the best way I have found to make one or two-of-a-kind PC boards."









The Secret? E-Z CIRCUIT's **Unique Pressure-Sensitive COPPER** Tapes & Patterns!

Each E-Z CIRCUIT copper mounting configuration is made of super-thin, epoxy glass with a special two-phase, adhesive on one side, and a one-ounce copper pattern laminated on the other. When applied to your PC board, these copper patterns work like the circuitry on a conventional etched printed circuit board. You solder the components directly to them.

#### Make A Mistake? With E-Z CIRCUIT. You Won't Waste A Board!

Thanks to E-Z CIRCUIT's special, twophase adhesive, you have — within the first few minutes — the opportunity to reposition the copper patterns and tapes to make corrections, modifications and improvements without harming the appearance and performance of your board.



Use Them For Repairing And Modifying Existing Circuitry, Too!

Besides creating an actual, professional functioning circuit board, you can use E-Z CIRCUIT Pressure-Sensitive Copper PC design products to repair or modify existing

CIRCLE NO. 10 ON FREE INFORMATION CARD

Unique E-Z CIRCUIT Technical Manual . . . A "Gold Mine" of Usable, "How To" Information!

We even show you how easy it is. The new E-Z CIRCUIT PC Copper Products Tech-nical Manual & Catalog EZ-3001 leads you through every step with fully illustrated instructions written in clear, simple language to make it easy for you to produce a professional quality. PC board. It's packed with invaluable technical "How To" information that tells you: EZ CIRCUIT

- · How to build a PC board
- · How to repair damaged circuitry
- · How to solder professionally

Send For Your FREE Copy Today To:

by (B) Bishop Graphics, Inc.

P.O. Box 5007PE, Westlake Village, CA 91359

Please send me a free copy of E-Z CIRCUIT PC Copper Products Technical Manual & Catalog EZ-3001

Name			
Street			
City	State		_
(DEALER INQUI	RIES WELCOM	E)	

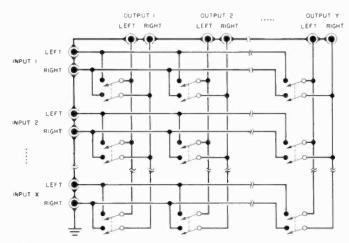


Fig. 1. Schematic diagram of a matrix switcher with X inputs and Y outputs.

Each input and each output is a stereo pair.

sacrifice quality, rather look for a way to use fewer switches. First, consider that the total flexibility of a full matrix is not really needed or even useful. With a matrix that is fully populated with switches, a single output can be connected to more than one input; and, conversely, multiple outputs can be connected to a single input. However, summing multiple outputs to a single input is a job for a mixing console, not a switchbox. If a mixer is what you want, then an active circuit with controls to set the relative level of the various channels would be more appropriate. Since a switchbox is required and not a studio mixing console, a satisfactory design need not allow for channels to be mixed. This relaxation of requirements allows the use of half as many switches because, as shown in Fig. 3, a double-pole, triple-throw (dp3t) switch can serve two input stereo pairs. The up position connects one input pair, the down position connects the other pair and the center position is used as an off position in case neither input is wanted. This in no way reduces the usefulness of the switchbox, and it saves half the cost of switches and the time to mount them on the printed circuit board. (A  $6 \times 6$  matrix needs only 18 dp3t switches.)

Construction. The printed circuit board layout is simple if a double-sided board is used. Certainly double-sided boards are more expensive, but the sheer number of jumpers that

would be required for a single-sided design makes the choice very easy: use double-sided boards and save the hassle of loading 36 jumpers. Full-size foil patterns are shown in Figures 4 and 5.

If you make your own pc board, it is absolutely essential that it have plated-through holes to provide connections from the top to the bottom of the board. This is necessary because there is no room to get a soldering iron to the pads under the switches. To assemble the parts on the board, simply insert the switches from the component side of the board as shown in the top side loading diagram of Fig. 6. With all of the handles in the center position, turn the loaded pc board over onto a flat surface (a piece of cardboard may be handy here to avoid losing the switches). Before soldering, be absolutely sure the switches are on the proper side of the board.

Solder two diagonal corner pins on each switch first. Check to make sure that each switch is properly seated against the board. Otherwise, the pc board will not fit properly behind the front panel assembly. If any of the switches are improperly seated, reheat the two soldered legs while pushing the switch firmly into place. When you are sure that all the switches are properly installed, solder the rest of the pins.

The phono connectors are inserted into the board from the bottom at the locations shown in Fig. 7, and soldered on the top side. The board

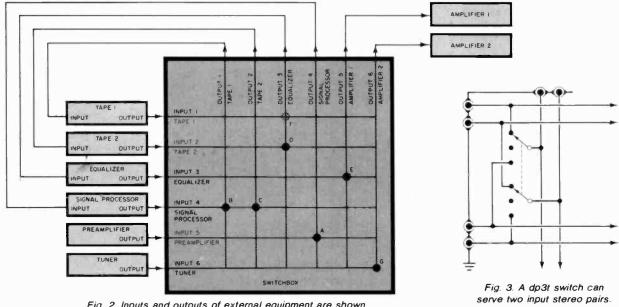
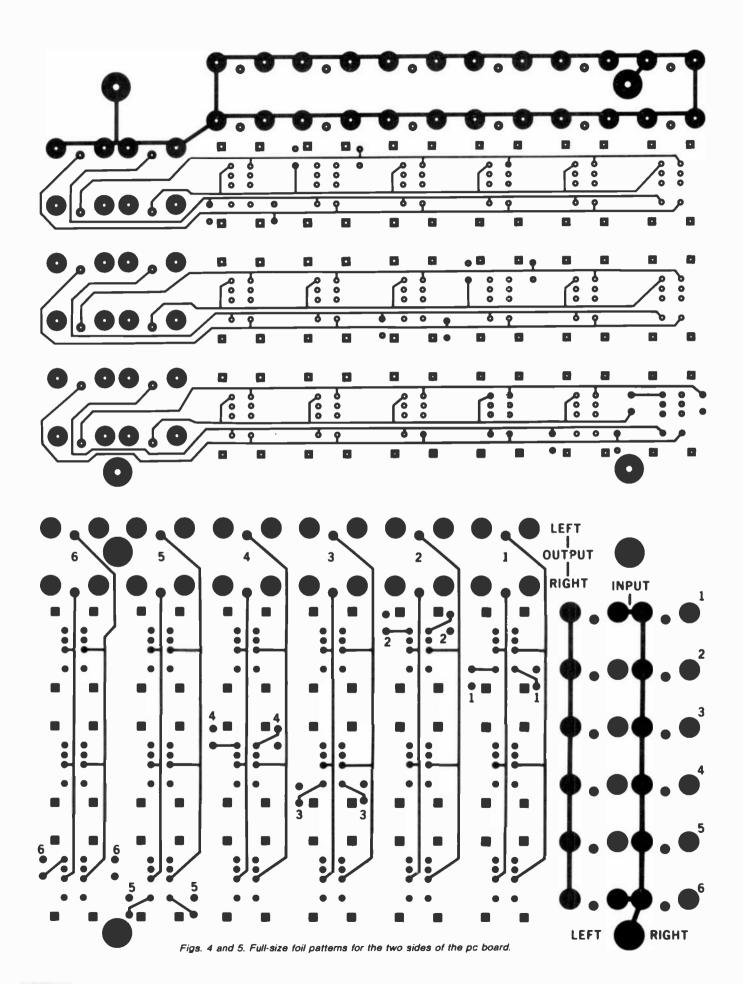


Fig. 2. Inputs and outputs of external equipment are shown with a simplified representation of the matrix.



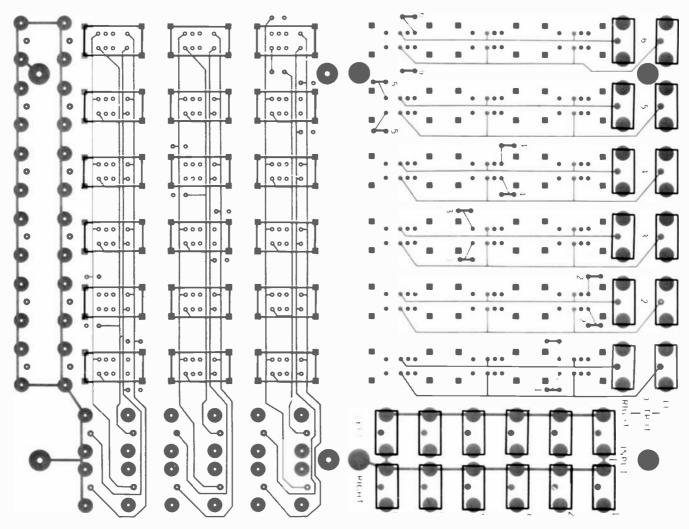


Fig. 6 Top side loading diagram shows switches inserted from the component side of the pc board.

Fig. 7. Phono connectors are inserted into the board from the bottom at the locations shown above.

attaches to the front panel with four \( \frac{1}{8}\)-inch standoffs that are pressed into the sheet-metal front panel. The circuit board is attached to the standoffs with \( \frac{1}{4}\)-inch, \( 6-32 \) screws. The front panel and switchboard assembly are now attached to the wooden end panels with three \( \frac{1}{4}\)-inch, \( 6-32 \) screws on each side, with the screw heads resting in countersunk recesses.

At this point the box is complete. Notice, however, that not all the holes in the pc board are filled. These holes are for some optional jumpers. But first let's try it out and get back to the jumpers in a moment.

Use. As a suggestion to get started, hook up your system as shown in Fig. 8. It is recommended that you either label each channel on the front panel or use a card patterned after Fig. 8 to remind you which components are connected to each switchbox channel. This is so you can keep track of which components are being hooked to-

gether. If you don't have all the equipment shown, don't worry, just adapt the general plan to what you have. Notice that in Fig. 8, the tape loop output from the receiver is connected to row 1 of the switchbox (labeled input 1 on the front panel and on the pc board). The tape loop input of the receiver is connected to vertical column 1, labeled output 1. In a similar manner the equalizer output is hooked to input 2, and the equalizer input is hooked to output 2.

There is a difference in how we wish to treat these two devices. It will do no harm to connect the receiver's tape loop input and output together (this is what happens inside the receiver when the tape monitor switch is disengaged). But it makes little sense to hook the output of the equalizer to its own input; in fact to do so will probably start a fierce speaker-blowing oscillation as the audio signals run around in circles through the equalizer. It is also not a recommended prac-

tice to connect the tape deck output to its input. If it is a two-head deck, or a three-head deck with the monitor switch in the source position, the results are much the same as with the equalizer. If the monitor switch is in the tape position, an echo is the result. The echo will grow or decay depending on how the gains are set. Therefore, with a receiver it is acceptable to connect between the tape monitor output and input. Also, in situations like that shown in Fig. 2 where a tuner and power amplifier use the corresponding input and output, it is necessary to be able to make this connection. But for most components, a connection to itself may be hazardous to the health of your amplifier, speakers and ears.

This brings us to Rule Number 1: Do not connect an output to the input of the same device without at the very least stopping to think about what you are doing. To avoid the need to stop and think each time a switch is

thrown, connections on the diagonal of the matrix, points (1,1), (2,2), etc., are omitted from the pc board. If both the input and the output of a device are always assigned to the same input and output number on the switchbox, for example the tape machines in Fig. 8, then rule 1 may be safely ignored. For occasions when a connection is needed, holes are provided on the pc board so that adding a pair of jumpers will enable diagonal connections. If you want to protect against forgetfulness or a child playing with all the pretty switches, leave the jumpers out. For those places where you need to connect a row to the corresponding column, add the two jumpers for the row and column you intend to use. The jumper locations are numbered on the pc board and shown in Fig. 7.

Another word of caution is appropriate here. Rule Number 2: Do not engage two switches in the same column at the same time. Even with jumpers installed only in the right places (or not at all), it is possible to have a feedback problem. In Fig. 8, a switching arrangement is shown where two devices try to feed the same input at A (2,3) and B (4,3), while tape 2 feeds another input at C (4,2). This enables a feedback path to occur even though there are no diagonal connections. The result is the same as if a phantom connection existed at D (2,2). To avoid this, remember to turn any switch in a column off before another switch in the same column is engaged.

Now that your switchbox is properly installed in your system, complete system flexibility is available at your fingertips. If you need to reconfigure your system, just flip the appropriate switches and your system is reconfigured. For example, if your system is normally set up with the equalizer before the power amplifier for speaker

#### KIT AVAILABILITY

The following are available from Sound Technics, 2115 Derby Hill Dr., Loveland, CO 80537: Complete kit of parts Including 18 dp3t switches (UID part #MG-023-12-6-P-2W), 24 pcmount RCA phono jacks, pc board, epoxy-finished front panel, unfinished walnut end panels, feet, and screws, for \$95.00. Also available separately is a pc board for \$24.50 (not separately available after 9/30/82); six-foot stereo-connector cables with dualphono connectors on each end at \$2.50 each or six for \$13.00. Add \$3.00 for shipping and handling. Colorado residents, add 3% sales tax.

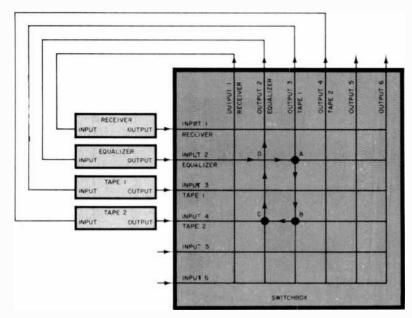




Fig. 8. Typical system hookup of four components. However, the switching arrangement would create undesirable feedback.



and/or room equalization, it is now easy to place it into any other signal path in the system. This is extremely useful when a tape needs equalization. Or what about the tapes that were made before you bought your new signal processor? Just switch it into the tape playback path. If you want to monitor another component while recording a tape or record, just follow the example of Fig. 2. And if you are one that sets up your own bias and equalization on your tape deck, simply find an unused input and inject the signal through your switchbox. These are just a few of the 279,935 useful combinations available (there are 387,420,489 possible combinations but most are not useful because they include feeding two sources into one input). The flexibility of a switchbox in your system is only limited by your own imagination. Now that you have quit fiddling around behind your system, you can start enjoying the music.



# Seven Million Test Passes Later...

#### Wabash Diskettes Are Still Running Strong!

It takes a lot to be a winner in the computer industry these days. When it comes to magnetic media it takes a successful magnetic coating formulation and expert manufacturing skills. It takes steady performance in critical applications, and endurance over the long run.

Wabash MAXI-MYTE™ 8" diskettes and MINI-MYTE™ 51%" diskettes are a quality buy no matter what your criteria. In standards testing performed by 25 prestigious drive manufacturers (including the world's largest) Wabash diskettes emerged a sure winner...with the papers to prove it.

The fact is, Wabash quality is unsurpassed in the industry, with a five year usage warranty that will keep your customers satisfied for years to come.

So the next time you're faced with a purchasing decision, don't take chances. Any way you look at it, Wabash diskettes are your best bet for the long run.



Wabash Tape Corporation 2700 Des Plaines Avenue, Des Plaines, IL 60018 800-323-9868 Illinois Call: 312-298-8585

# ONE-CHIP R-F MODULATOR FOR CRISP COLOR SIGNALS

Low-cost, easy-to-build circuit enables games and computers to produce excellent color on TV receivers

BY MARTY BERGAN AND BEN SCOTT

CONVERTING a baseband video signal from a computer, video game, VCR, CCTV camera, etc., into an r-f signal suitable for use by a conventional TV receiver is the job of an r-f modulator. These usually consist of a low-band (channel 2 through 6) oscillator driving a modulator and antenna matching network for connection to the TV receiver antenna input connector.

Unfortunately, most r-f modulators do not have the bandwidth to transmit a clean, crisp image to the color-TV receiver which is already somewhat limited in bandwidth. The result is usually just a passable color display.

The recently introduced MC1374 TV Modulator Circuit, shown in block diagram form in Fig. 1, has a performance that exceeds the accuracy of most TV receiver systems. Nonlinearity is less than 2%, differential phase distortion is under 2 degrees, and differential gain distortion is less


than 7%. (A schematic of the circuit is shown in Fig. 2.) Driven from a 75-ohm source, there is no rolloff at 30 MHz. Unlike most r-f modulators, the MC1374 has separate inputs for video and audio, thus greatly reducing the possibility of crosstalk and unwanted mixing products.

Video Section. The AM video system is a basic multiplier combined with a balanced oscillator capable of operation to over 100 MHz. Since the signal inputs are not internally debiased, the user can bias the device for the required video de level and polarity. This, plus the separation of the inputs, keeps the video and intercarrier sound sources from interfering with each other. Chip temperature and voltage stability are excellent with respect to output frequency, thus no supply regulation is required.

The r-f output is directly proportional to the voltage difference be-

tween pins 1 and 11. Consequently, short leads are required to these pins. A long lead might introduce carrier shift, a result of output r-f being picked up on the lead. If the video source impedance is low, pin 11 can be shunted to ground via a low-value (47 pF) capacitor to reduce the possibility of oscillator feedback. Reasonable layout care will yield carrier rejection ratios of 36 to 40 dB below sync tip level carrier.

Resistor Rg, connected between pins 12 and 13, is for gain adjustment, and is selected so that only about half the dynamic range will be used at sync tip level to avoid modulator saturation. For example, the FM oscilla-



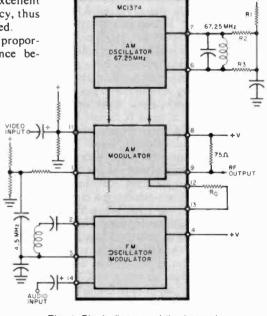
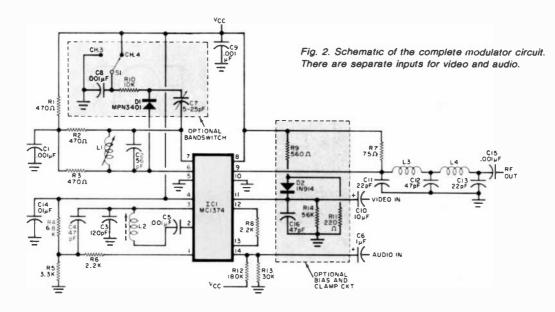


Fig. 1. Block diagram of the internal arrangement of the MC1374 Modulator IC.



#### **PARTS LIST**

C1,C5,C8,C9,C15-0.001-µF, 50-V disc ceramic capacitor

C2-56-pF, 5% silver mica capacitor C3-120-pF, 5% silver mica capacitor D4.C12,C16-47-pF, 10% disc ceramic

C6-1-µF, 15-V electrolytic

C7-5-25-pF ceramic trimmer capacitor

C10-10-µF, 15-V electrolytic

C11,C13-22-pF, 10% disc ceramic capacitor

C14-0.01-µF, 50-V, disc ceramic capaci-

tor D1-MPN3401 (Motorola)

D2-1N914

IC1-MC1374 (Motorola)

L1-Inductor (4 turns #22 enamelled copper, 1/4" diam., close wound, air core)

L2-Inductor (45 turns #36 enamelled copper, 3/16" diam. ferrite core, close wound, with C5 on form)

L3,L4-0.22-µH rfc (Airco 4411-2M or sim-

The following are 1/4-W, 5% fixed resistors:

R1,R2,R3-470 Ω

R4--6.8 kΩ

R5-3.3 kΩ

R6.R8-2.2 kΩ

R7-75  $\Omega$ 

R9-560  $\Omega$ 

R10-10 kΩ

R11-220 Ω

R12-180 kΩ

R13-30 kΩ

R14-56 k0

S1-Spdt switch

Misc. - 14-pin socket, mounting hardware, suitable enclosure, 12-volt power supply.

Note-The following are available from Circuit Specialists, 730 S. Perry Lane, Tempe, AZ 85281 (Tel: 602-966-0764): printed-circuit board at \$4.95; IC MC1374 at \$3.50; diode MPN3401 at \$0.70.

tor/modulator (on the same chip), can deliver about 500 mV peak-topeak of 4.5-MHz signal to the AM video modulator. In accordance with broadcast practices of picture-tosound ratios, this implies a peak video of about 1 volt maximum. At low signal levels, noise becomes another limitation. In keeping with standard practices, the minimum peak (sync tip) video should be at least 0.25 volt to assure that background noise is over 60 dB below standard white level.

There is a definite "window" within which the video signal and the pin 11 voltage must be contained. Resistors R1, R2, and R3 are selected to bias pins 6 and 7 at about 1 volt below V<sub>cc</sub> to permit the oscillator to swing without clipping, and to provide a circuit Q of about 20. The voltage on pins 1 and 11 must always be at least 1.5 volts below the bias on pins 6 and 7.

Conservatively, input pins 1 and 11 should never go below 2.25 V above ground; but, in fact, no distortions are evident down to 1.6 V on either input.

Operation in this region is necessary when using a 5-V power supply, but should be avoided when a higher supply voltage is available.

A biasing divider to pin 1 and another to pin 11 can be chosen to establish nominal conditions for a static picture, so that a test pattern signal can be ac coupled to the input. The relative polarity and exact difference between these dc levels is critical to the establishment of standard levels. A positive-going (sync) video signal requires a dc bias on pin 11 that is approximately the average value of the video with respect to pin 1 bias. A negative-going video signal requires that pin 11 be biased below pin 1 by the same amount. If V<sub>cc</sub> changes, divided voltages will change proportionately, as will the difference between them. This is unacceptable because it changes modulation depth. Similar difficulties occur if the video input signal changes in average value, as for a full white or full black scene.

In many cases, the video source itself is dc referenced, and can be made to provide both pin 1 and pin 11 reference levels. If not, the two divider voltages must be regulated, and the signal sync tip clamped to the pin 11 bias by diode D2. The divider impedance should be kept low to minimize the time constant of clamping corrections as video content changes.

The output frequency can be selected from channel 3 or 4 by a dc control circuit. Selection is accomplished by changing the C of the tank circuit with a switching diode, D1. When the diode is forward biased, it effectively parallels C7 with C2 thereby lowering the frequency of the oscillator (Ch. 3 selected). When D1 is reverse biased, its impedance is very high, eliminating C7 from functioning in the circuit and raising the frequency (Ch. 4 selected). To align this circuit, first select Ch. 4 (C7 switched out) and tune L1 to 67.25 MHz (Ch. 4). Then switch to Ch. 3 and adjust C7 to obtain 61.25 MHz (Ch. 3).

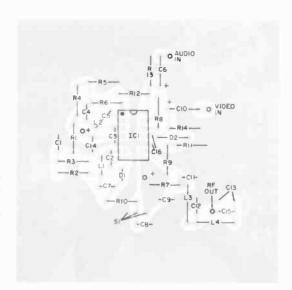



Fig. 3. Exact-size guide for a printed-circuit board is shown below. The component layout diagram is at right. Use any regulated 12-volt power supply.



FM Sound Section. The FM system was designed specifically for the TV intercarrier function at 4.5 MHz, and will operate from 1.4 to 14 MHz. Performance of this system compares favorably to many laboratory generators and exceeds the distortion performance of varactor modulators by several times. For example, at 4.5 MHz, a deviation of  $\pm$  25 kHz can be achieved with 0.6% distortion.

The oscillator center frequency is approximately the resonance of inductor L2 and the effective capacitance C3 from pin 3 to ground. Include approximately 6 pF (internal) when

making frequency calculations. For overall oscillator stability, it is best to keep  $X_L$  in the range of 300 to 1,000 ohms.

One added convenience in the FM section is the separate "oscillator B+" (pin 4), which permits disabling the sound system during alignment of the AM section. Usually this pin is hard-wired to the  $V_{cc}$  source without decoupling.

Standard practice is to provide preemphasis of higher audio frequencies at the transmitter and a matching deemphasis in the TV receiver audio amplifier. This is to counteract the fact that less energy is usually present in the higher audio frequencies, and also fewer modulation sidebands are within the deviation window. Both factors degrade signal-to-noise ratio. Pre-emphasis of 75  $\mu$ s is standard. For cases where preemphasis is not provided, a suitable network can be made from a parallel-connected  $0.0012-\mu$ F capacitor and 56,000-ohm resistor between  $C\delta$  and pin 14

Modulators of this type, when operated at vhf, introduce substantial second harmonics in the r-f output. At 67 MHz, the second harmonic is only 6 to 8 dB below the maximum fundamental. This poses no real impairment of performance as it would be ignored by the TV receiver's selectivity, but it would not meet FCC requirements. To compensate, a simple double-pi filter is used at the chip output.

The schematic of Fig. 2 includes a simple and almost lossless second-harmonic r-f filter formed by L3, L4 and their associated capacitors. Gain resistor R8 was selected for an intended video input of approximately 1 volt peak at the sync tip, and biasing is arranged for negative-going sync. This produces a signal at the output filter of about 12 mV rms, about 12 dB greater than FCC rules permit. Therefore it must be padded down for commercial applications.

The intercarrier sound signal is coupled to the AM modulator by C4. The input impedance at pin 1 is very high so the intercarrier level is determined by the source impedance at pin 3 (about 2000 ohms). This drives into the bias circuit impedance of R4 and R5 (about 2200 ohms) through C4. This provides an intercarrier level of nearly 500 mV peak-to-peak, correct for the 1-volt peak video level selected. The audio input for a full  $\pm 25$ kHz FM is about 0.2 volt peak-topeak. If the preemphasis circuit previously discussed is used, the audio input will have to be increased approximately 10 times.

Construction. The modulator can be assembled on a pc board such as that shown in Fig. 3. If you elect to create your own layout, keep all leads as short as possible. The completed board can be mounted in any selected enclosure.

The circuit can be powered from any regulated 12-volt source having good filtering and bypassing. With a typical 12-volt regulated source, measured r-f carrier deviation was less than 10 kHz between 0° and 50°C for any video input level.

# LBia

# SEND TODAY!

# COMPLETE ELECTRONIC WORKSHOP CATALOG



64 PAGES OF ELECTRONIC BARGAINS!

FREE 1982 SUPPLY CATALOG



# DECIMAL MULTPLICATION FOR THE **ZX-80**

A program to expand the range of your microcomputer

BY LOYD REDMAN

ALTHOUGH the Sinclair ZX-80 performs only integer arithmetic, it can be made (via software) to perform decimal multiplication. Pages 35 and 36 of the ZX-80 operating manual show a program that multiplies two integers and displays the

two integers, then determines the location of the decimal point in the product (no more than four decimal places).

Lines 10 to 120 enter and display the multiplier and multiplicand (without decimal points) and the number of

```
PRINT "ENTER NUMBER OF DECIMAL PLACES IN PRODUCT"
10
20
     INPUT D
     PRINT "D="; D
30
40
     PRINT " "
    PRINT "ENTER M"
50
60
    INPUT M
     PRINT "M="; M
20
     PRINT " "
80
    PRINT "ENTER N"
90
100
    INPUT N
    PRINT "N="; N
110
120 PRINT " "
130 IF D=1 THEN LET B=10
140
    IF D=2 THEN LET B=100
150
    IF D=3 THEN LET B=1000
160 IF D=4 THEN LET B=10000
    LET P=M*N
170
     LET Q-P/B
180
    LET R-P-Q*B
190
200 IF D=2 AND R<10 THEN GO TO 400
210 IF D=2 AND R>9 THEN GO TO 300
    IF D=3 AND R<10 THEN GO TO 500
220
230
    IF D=3 AND R<100 AND R>9 THEN GO TO 400
240 IF D=3 AND R>99 THEN GO TO 300
    IF D=4 AND R<10 THEN GO TO 600
250
    IF D=4 AND R<100 AND R>9 THEN GO TO 500
260
    IF D=4 AND R<1000 AND R>99 THEN GO TO 400
270
280 IF D=4 AND R>999 THEN GO TO 300
     PRINT M; "X"; N; "("; D; "DECIMAL PLACES)="; Q; "."; R
300
310
     STYOP
    PRINT M: "X";N: "(";D; "DECIMAL PLACES)=";Q; ".Ø";R
400
410
     STOP
     PRINT M; "X"; N; "(";D; "DECIMAL FLACES)=";Q; ".ØØ"; R
500
510
    PRINT M: "X":N: "(":D: "DECIMAL FLACES)=";Q: ".ØØØ";R
```

product. All you need to add to this program are instructions telling the computer where to place the decimal point in the product. Make sure neither the multiplier nor the multiplicand contains more than five digits. Remember, the ZX-80 will not perform a multiplication if the product is larger than 32,767 due to internal arithmetic limitations.

The program shown here multiplies

decimal places in the product. Lines 130 to 190 find the value of the integer (whole-number) portion of the product. Lines 200 to 280 instruct the ZX-80 to examine the portion of the product to the right of the decimal point to determine the proper format for displaying the complete answer. The routines at lines 300, 400, 500, and 600 show the format used when printing the product.

# BUILD THE TIME-ON RECORDER

Tells you at a glance how long an appliance or TV receiver has been operating

BY DANIEL M. FLYNN

stantly rising, you might want to check how many hours an appl ance or the TV set has been on during the day. An ideal way to do this is with the Time-On Recorder described in this article. Unlike many mechanical timers, which you have to stop and start yourself, this recorder is triggered on and off by the appliance itself.


The recorder is a relatively simple device to build. It has a single clock chip which performs all timing functions. This chip, an MM2309, has a 24-hour LED display format. The chip times only when ar appliance p ugged into the recorder is turned on. A circuit in the recorder senses that the appliance is on and 'enables' the cock chip. The recorder displays a continuously changing time until the appliance is shut off. At this point, the rock thip is disabled but it holds the time count. The displayed time re-

mains unchanged until the appliance is turned on again, at which point the clock continues timing. This is how the recorder displays the cumu ative "time on" of the appliance for the entire day.

Circuit Operation. To use the Time-On Recorder, an appliance must be plugged into socket Sol of the recorder and the recorder plugged into an ac outlet. When the appliance is in use, its current flows through fuse F! and the triac (Fig. 1). Fise FI protects the triac and also disconnects the circuit from the line in the event the primary of T2 becomes shorted. The triac is held on constantly by resistor RI as long as current is flowing through the device. The crop across the triac is approximately 2 volts, which remains relatively constant despite changing current. Most of this voltage is across R2, but a portion excites the 8-orm winding of T1.

The 100C-phm, center-tapped secondary of TI produces an 2c voltage that is rectified by DI and D2, filtered by C. and applied through current limiter R3 to the base of Q5 an npn transistor. Fase F2 protects TI in the event the triac should open while a load current is flowing. If this happened, the entire current would be forced to flow through TI causing a great deal of damage.

When there is no lead, Q6 receives no base current and is off. Under this condition, pin 19 of the clock chip is brought up nearly equal to V<sub>SS</sub> through resistors R4 and R5. Pin 19 of the clock chip is the 50/60-Hz rput. See Fig. 2 for the pin-out configuration of the clock chip.) When it is held at V<sub>SS</sub> the clock's time will not change. If a load is present and drawing current, transistor Q6 receives a base current which forces it on. With Q6 on, pin 19 of the clock chip is grounced. This condition allows the



# **Watt Wizard**



Saves Energy!
Saves Money!
Saves Machines!

Only\$3099

NASA Patent No 4.052.642

# Watt Wizard Saves Energy! How?

Your AC induction motors run at a nearly constant speed, using the same current for light or heavy loads. Watt Wizard Power-Factor Controller is a remarkable device that saves energy by sensing the motor's power factor and reduces the supply voltage for light-load conditions. The current drawn is then more in phase with the supply voltage...the current and voltage are reduced. LESS ENERGY is consumed by the motor saving the user energy cost!

# The Power-Factor Controller Was Developed and Tested by NASA.

The amazing energy-saving device was developed at NASA by Frank Nola as part of a program to reduce power consumption in spacecraft motors. NASA tested the Power-Factor Controller on 40 types of motors with POWER-SAVINGS, incredibly verified at UP to 60%! The motors tested were both single-phase and three-phase induction motors-THE MOST COM-MONLY USED MOTORS IN MAJOR HOME APPLIANCES AND INDUSTRY the motors you use in YOUR HOME .. YOUR BUSINESS! The Power-Factor Controller is, in essence, a POWER-SAVER!

NASA licensed Cynex, a well-known producer of electrical and electronic products, and a prime contractor for the U.S. Army, to manufacture their astounding Power-Saver. Cynex named their product...WATT WIZARD.

# Watt Wizard Saves Money! (Your Money.)

No one knows better than you—the cost of electric power keeps rising... and rising! The Watt Wizard, by saving up to 60% of the power needed to run motor-operated appliances, saves up

to 60% of the costs of running them. too. Look at your recent electric bills. Typically, you are paying monthly about \$20.74 to operate a 16.5 cu. ft. frostfree freezer, \$29.00 to run a 23 cu. ft. frost-free refrigerator and about \$60.00 to run an air conditioner for the summer. Now count all the motor-operated appliances in your home or business Think of reducing the costs of running them by 20%-40%-60%! Think of your SAVINGS! Then you will know WHY you need a Watt Wizard for any of them...ALL OF THEM! (Just by looking at the Watt Wizard's exclusive LED readout you will KNOW AT ANY GIVEN MOMENT HOW MUCH POWER -HOW MUCH MONEY-you are actually saving!

#### It's So Easy to Use.

Just choose the right model Watt Wizard and you're ready to save money EVERYDAY. For less than 1 H.P. motors (the motors used in most freezers. refrigerators, fans, swimming pool pumps, vacuum cleaners, sewing machines, etc.) Cynex offers the 110V AC model. Watt Wizard, when plugged into a wall outlet, is ready to start saving you energy and money. Washers and dryers require the Cynex wire-in Watt Wizard, which you might need an electrician to install. Both come with a "power-on" light and are solid-state.

#### **Watt Wizard Saves Machines!**

Because the Watt Wizard senses the power-factor of your motor and applies only the exact voltage required to run it at a constant quieter speed, your MOTOR RUNS COOLER AND MORE EFFICIENTLY...AND HAS AN ENHANCED LIFE EXPECTANCY! Too. Watt Wizard replaces the need for conventional electro-mechanical motor starters and virtually eliminates the burn-out of starter parts...Watt Wizard is solid-state, fail-safe and has an antistall circuit which makes it virtually impossible for a motor to burn out.

CIRCLE NO. 15 ON FREE INFORMATION CARD

# Independent Studies Prove Power Savings of Up To 60% Of Watt Wizard's Efficiency.

Independent studies by a reputable testing laboratory prove that in commercial and industrial applications Watt Wizard results in power savings of up to 60% while an average of 37,000 hours of mean-operating time elapsed before a failure occurred to any of Watt Wizard's major components!

MORE! WATT WIZARD IS FUSED— Won't burn out. Comes with "poweror" light.

> You NEED to save energy. You NEED to save money. You NEED to save machines. YOU NEED WATT WIZARD!

ORDER IT TODAY! Only \$39.99 plus \$2.50 for postage and handling.



The Watt Sensor...
plugs you into
electric costs...
plugs you into
savings! \$2095

Limited Supply

Watt Sensor: A simple-to-use accurate device that takes you out of the dark about electric bills by plugging you into the cost per hour of operating your 110V pluggable appliances. Unless you know the cost of running your refrigerator, hair blower, toaster, etc – you need Watt Sensor! Just insert the Watt Sensor into the nearest 110V outlet closest to the appliance you want to check, plug appliance into Watt Sensor and LEARN IN CENTS PER HOUR HOW MUCH THAT APPLIANCE IS COSTING YOU TO RUN.

With electricity, ignorance is not bliss It's CASH LEARN HOW TO SAVE! With Watt Sensor GET IT TODAY!

Qualifies for 15% IRS Tax Credit

#### **30-DAY MONEY-BACK GUARANTEE**

Try the Watt Wizard for up to 30 days. If not completely satisfied, return it (insured) for a full refund.

The sooner you send for the Watt Wizard, the more you can save on your electric bills. To order, send your check or money order to the address below. Or charge it to your Visa or Mastercard credit card. If using your

If using your charge card, you can also order via our toll-free phone number: 800-453-4000.

**To order call today!** 800-453-4000

N J residents, add 5% sales tax

# M.E.C. Corp.

Box 953, Elizabeth, N.J. 07207

#### time-on recorder

clocking pulses produced from the 60-Hz line to pass through diode D3. These pulses cause the clock's time to advance. As soon as the load is turned off, Q6 turns off, and the clock stops timing.

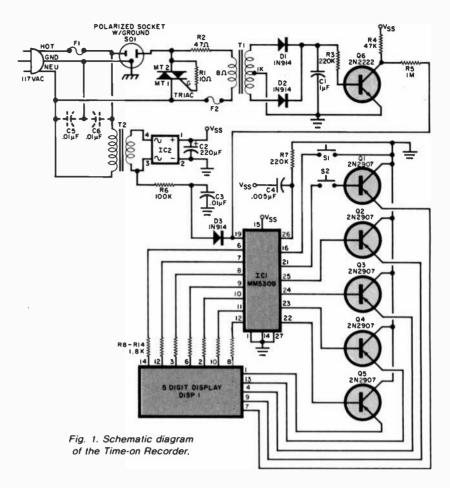
The clock chip, an MM5309, has multiplexed, 7-segment outputs which are used to directly drive a five-digit numeric, monolithic display. The digit-enable outputs of the clock chip are used to drive pnp transistors Q1 through Q5. These transistors in turn drive the individual digits. Tens of hours and minutes and units of hours, minutes, and seconds are displayed. Units of seconds are displayed so the user can verify, at a glance, if the circuit is timing. Components R7 and C4, connected to pin 26 of the clock chip, provide an RC network for the internal multiplex oscillator. Together, R7 and C4 determine the rate at which the display is multiplexed.

The dc supply voltage is provided by IC2, a full-wave bridge rectifier, and capacitor C2. The latter not only filters the voltage from IC2 but, more importantly, it raises the average dc voltage from 11 volts to 17 volts, which is a functional voltage level for the MM5309. The MM5309 does not require a voltage regulator.

Switch S1 is connected to pin 16 of the clock chip and is used to reset the clock to all zeros. Normally pin 16 is tied high internally allowing the clock to time. Depressing S1 shorts pin 16 to ground performing the reset function. Switch S2 is optional and can be replaced with a jumper wire if the builder prefers to see units of seconds displayed all the time. (I found displaying units of seconds confusing without also displaying tens of seconds when trying to interpret the display.) Switch S2 is depressed by the user to see if the clock is timing and then released.

Pin 14 of the MM5309 is tied low so the timer will time correctly with a 60-Hz clock signal on pin 19. Pin 27, the 4/6 digit select, is tied low to enable the units and tens of seconds outputs (pins 21 and 20) along with the minutes and hour outputs. Lastly, pin 13, the 12/24 hour select, is left disconnected (the pin is pulled high internally) so the timer will time to 24 hours before recycling.

Construction. Building of the timeon recorder is not complicated. A printed-circuit board such as the one shown in Fig. 3 greatly simplifies wiring. However, the circuit is simple enough that it can be hard-wired on perfboard if desired. The mounting of all components except F1, R1, SO1, the triac, and the switches on the board helps reduce the amount of offboard wiring. Figure 4 shows component placement for the pc board. Take care in inserting ICs in case the leads must be bent to match holes.



#### **PARTS LIST**

C1-1-µF, nonpolarized electrolytic

C2-220-µF, 35-V electrolytic C3-0.01-µF, 50-V, ceramic-disc capaci-

tor

C4-0.005-µF, 50-V, ceramic-disc capacitor

C5, C6-0.01-µF, 400-V, ceramic-disc capacitor

D1,D2,D3-1N914 signal diode

DISP1-5-digit, 7-segment, common-cathode display (H-P 5082-7415 or equiva-

F1-61/4-A, 3AG, slow-blow fuse

F2-1/4-A, 3AG, fast-acting fuse

IC1-MM5309 PMOS clock chip (see

IC2-Full-wave bridge rectifier (Radio Shack 276-1161 or equiv.)

Q1 through Q5-2N2907 pnp transistor Q6-2N2222 npn transistor

R1-10-Ω, 1/2-W, 10% tolerance carboncomposition resistor

R2-47-Ω, 1/2-W, 10% tolerance carboncomposition resistor

The line cord coming into the unit should be three-conductor and of 16or 18-gauge wire. The line cord should be properly relieved for strain at the point of entry to the cabinet. Care must be taken when connecting the internal 115-V wiring. On a polarized, grounded, electrical socket, one side of the outlet is smaller than the The following resistors are 1/4-W, 5% tolerance carbon-composition resistors:

R3, R7-220 kΩ

R4-47 kΩ R5-1 M $\Omega$ 

R6-100 k $\Omega$ 

R8 through R14-1.8 k $\Omega$ 

S01-Polarized ac socket with ground S1, S2-Normally open, momentary-contact, pushbutton switch

T1-Miniature audio-output transformer (Radio Shack 273-1380 or equiv.)

T2-12.6-V, 300-mA transformer


Triac-400-V, 6-A (Radio Shack 276-1000 or equivalent)

Misc. - Suitable enclosure, circuit board, standoffs, line cord, strain relief, IC sockets (one 28-pin, one right-angle 14-pin), panel-mounted fuse holder, pc-mounted fuse holder, mounting hardware, terminal strip, solder, etc.

Note-The MM5309 clock chip is available from Jameco Electronics, 1355 Shoreway Rd., Belmont, CA 94002.

other. This side is the "hot" side. The larger of the two blade holes is the neutral. The hot side of the line should be brought in and taken to the end tab of the panel-mounted fuse holder of F1. The side tab of the fuse holder is connected to the gold-colored terminal screw of SOI, the ac socket. The silver-colored terminal is connected to

#### Pin Connections MM5309



#### Five-digit numeric display

Pin	Function
1	Cathode 1
2	Anode E
3	Anode C
4	Cathode 3
5	Anode DP
6	Anode D
7	Cathode 5
8	Anode G
9	Cathode 4
10	Anode F
11	N/C
12	Anode B
13	Cathode 2
14	Anode A

Fig. 2. Pin connections of the two integrated circults.

the triac's MT2 terminal. Then, as shown in the schematic, the triac's MT1 terminal is connected to the neutral. The ground wire of the line should be electrically fastened to the metal chassis enclosure (if one is used) and to the grounding screw of SO1. All of the wiring just mentioned should be 16- or 18-gauge stranded wire. (Solid wire of this gauge is difficult to work with in the chassis box.) Other ac wiring is not as critical sizewise (24 gauge will work fine), but care should be taken to follow the schematic closely.

The time-on recorder pictured in Fig. 5 was assembled in a 3½ x 9 x 6", 20-gauge, aluminum cabinet such as Radio Shack's part number 270-261. Whichever cabinet is chosen, it should




Fig. 3. Exact-size foil pattern for a printed-circuit board for the project.

be of easily machinable material since square holes are required for the outlet and the display. If the display is mounted on the board, it should be located at a side and mounted with a 14-pin right angle socket. This way the board can be mounted flat and positioned on standoffs so the display appears in the cabinet front.

The triac must be heat sinked. The metal chassis itself functions well as a heat sink if the triac is mounted with a nylon bolt on a mylar spacer. The triac can be connected to a terminal strip for all the connections to it. Also recommended is that the clock chip be mounted in a socket, with the chip placed in the socket only after all wiring is complete.

Using the Time-On Recorder. To use the recorder, plug it in and reset the clock so the display shows all zeros. Then plug an appliance into the recorder's socket. Turn the appliance

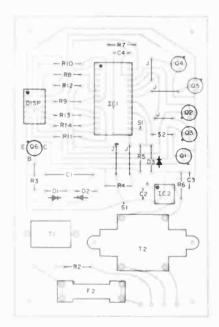


Fig. 4. Component layout for the board shown in Fig. 3.

# SIMPLE SIMON ELECTRONIC KITS, Inc.

### 7 + 11 SWD PARTS KITS

#### MITSUMI VARACTOR

UHF TUNER

\$34.95

Freq. Range UHF470 - 889MHz Antenna Input 75 ohms Channels 14-83 Output Channel 3



KIT NO	PART	DISCRIPTION	PRICE
1		Varactor UHF Tuner, Model UES-A56F	\$34.95
2		Printed Circuit Board, Pre-Orilled	18.95
		P.C.B. Potentiometers, 1-20K, 1-1K, and	
	-	5-10K ohms, 7-pieces	5.95
4	FR35-SW	Resistor Kit, 1/4 Watt, 5% Carbon Film, 32-pieces.	4.95
5	PT1-SW	Power Transformer, PRI-117VAC, SEC-24VAC,	
		250ma	6.95
6	PP2-SW	Panel Mount Potentiometers and Knobs, 1-1KBT	
		and 1-5KAT w/Switch	5.95
7	SS14~SW	IC's 7-pcs, Oiodes 4-pcs, Regulators 2-pcs	20.00
		Heat Sink 1-piece	29.95
8	CE9-SW	Electrolytic Capacitor Kit, 9-pieces	5.95
	CC33-SW		7.95
10	CT-SW	Varible Ceramic Trimmer Capacitor Kit,	
		5-65pfd, 6-pieces	5.95
11	L4-SW	Coil Kit. 18mhs 2-pieces, .22 µhs 1-piece (prewor	und
		inductors) and 1 T37-12 Ferrite Torroid	5.00
	100 011	Core with 3 ft of #26 wire	5.00
12	ICS-SW	I.C Sockets, Tin inlay, 8-pin 5-pieces	1.95
	CD CVA	and 14-pin 2-pieces Speaker 4x6" Oval and Prepunched	1.33
13	SR-SW	Wood Enclosure	14 95
1.4	MISC-SW		. 4.50
14	MIDE-2M	Nuis, & Bolts), Hookup Wire, Ant. Terms, DPDT	
		Ant Switch Fuse, Fuseholder, etc.	9 95
W	en Orderin	g All Items, (1 thru 14), Total Price	139.95

#### UHF ANTENNAS and ACCESSORIES



# ZYZZX VHF-UHF WIDEBAND ANTENNA AMPLIFIER

MODEL ALL-1 50 MHz — 900 MHz



A Revolutionary New One Stage HYBRID IC Broadband Amplifier

This unit is not available anywhere else in the world. One unit serves many purposes and is available in Kit or Assembled form. Ideal for outdoor or indoor use. Input-output impedance is 75 ohms. Amplifier includes separate co-ax feed power supply. Easily assembled in 25 minutes. No coils, capacitos etc. to tune or adjust.

ALL-1 Complete Kit plus Power Supply ... \$24.95
ALL-1 Assembled / Tested plus Power Supply \$34.95

# INTRODUCING OUR NEW 14 ELEMENT — 14.5 dB GAIN YAGI ANTENNA





RG-59/U	75 ohm Low Loss Coax Cable	\$ .12 p/ft
F-59	Cnaxial Connectors, ea	.39
MT-1	Special UHF 75-300 ohm Matching Transformer, ea.	1.45
ALL-1	HYBRID IC Widehard VHF - UHF -FM Antenna Amplifier Kit	24.95
ALL-1	HYBRID IC Wideband VHF-UHF-FM Am Amp Assemble	d 34.95

Mail Order Only - Send Check or Money Order To

#### SIMPLE SIMON ELECTRONIC KITS

Calif. Orders. 3871 S. Valley View, Suite 12, Las Vegas, Nevada 89103

Tel: (702) 322-5273
All Other Orders:

11850 S. Hawthorne Blvd., Hawthorne, Calif. 90250
Tel: (213) 675-3347

Inimum Order \$19.95 Add 10% Shipping and Handling For Orders over \$40.00, Add 5% Catalog \$1.00. — VISA and Mastercard Acceptable —

#### time-on recorder




Photo of the internal arrangement of the author's prototype.

on and verify that the recorder starts timing. To find the cumulative timeon for a period longer than a day, note the recorder's display daily and then reset the recorder. At the end of the time period, add the results for each day. (The maximum display is 24 hours before the clock resets itself to zero.)

Please note that the recorder's maximum load is 720 watts (i.e., a load requiring no more than 6 amperes).

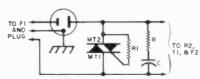


Fig. 5. An RC shunt on the triac improves operation with inductive loads.

Some loads, such as a dehumidifier may be rated at 5 A but when first turned on will draw in excess of 6 A. This will cause fuse F1 to blow. In this case, the time-on recorder cannot be used. Also, if the ac line has noise spikes on it (from appliances such as a dehumidifier) the recorder may be accidentally reset and lose its count. To remedy this add capacitors C5 and C6 as shown in the schematic. These components may also be needed if the load is a fan. These capacitors short

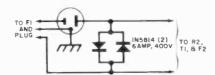


Fig. 6. Two diodes can be used to replace the triac if desired.

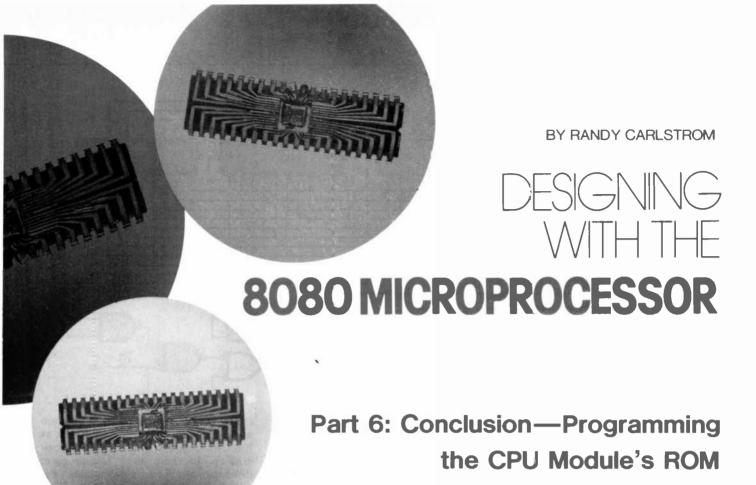
the noise spikes on the ac line to ground. Note also that there is a minimum load requirement to start the recorder timing. A load as small as 10 watts will activate the recorder, while a load of 7½ watts will not.

Although the recorder can be used to tell you how much television the family is watching or the like, it can also tell you how much the television is costing you to use. To find the cost, take the total time in hours, multiply it by the power rating of the load in kilowatts and then multiply by the cost of a kilowatt-hour in your area.

Going Further. The circuit shown in Fig. 1 uses a triac to produce the signal that enables the clock chip. The triac was selected because of its easy availability. It does, however, restrict the types of loads that can be timed. That is, the triac will prevent large inductive loads such as fans and other motors from starting.

If you want to avoid this, the circuit can be changed. Shunting the triac with a series RC circuit as in Fig. 5 would eliminate the problem mentioned with inductive loads. This solution, however, requires two additional components and creates the problem of finding the values of the two components. Therefore, the circuit shown in Fig. 6 is preferable. If the diodes are available, use the circuit to replace the part of the original circuit which uses the triac. No other change in the circuit is necessary.

If one of the diodes in Fig. 6 fails, fuse F2 will blow to protect T1. In this case, the bad diode and F2 will have to be replaced before the circuit will operate. This type of circuit failure should be kept in mind if F2 blows but there are no wiring errors present.



HAVING designed and built the interface for receiving Morse code, into the CPU, it is now necessary to program the CPU program memory.

There are several types of read-only memory (ROM), each of which has its unique way of being programmed. One type is the mask programmable ROM in which the desired binary state of each memory cell (bit) is programmed by selectively including or excluding a small conducting jumper in the cell during manufacture. This type of ROM programming is permanent and the bit pattern cannot be altered once programmed. A change of even one bit requires that a new custom mask be made, which is a relatively expensive process (about \$1,000). This type of ROM is generally used only in high-volume production applications where the desired bit pattern has already been proven and the probability of pattern changes or updates is very unlikely.

A second type of ROM is the Programmable Read-Only Memory (PROM). This device is similar to the mask programmable ROM, but has the advantage of being field programmable—that is, the customer can program it himself. This is done by selectively "blowing" fusible links (made of polycrystalline silicon or nichrome) in

each memory cell with a relatively highcurrent pulse to obtain the desired bit pattern. Needless to say, the PROM must be discarded and a new one programmed if any bit changes are to be made which would otherwise require the repair of a blown fuse link. The PROM shares the same disadvantage of the mask programmable ROM—it is not reprogrammable.

The last type of ROM we will examine is the Erasable and Programmable Read-Only Memory (EPROM). As its name suggests, the EPROM can be programmed by the user. However, rather than "blowing" fusible links as in the PROM, a small electric charge is selectively deposited in each memory cell. The EPROM has the property that when its chip surface it exposed to ultraviolet light, any charges deposited in the memory cells are removed, which completely "erases" the memory. This unique property of the EPROM gives it the added feature of being reprogrammable. The EPROM chip is covered by a transparent quartz lid (rather than the conventional opaque metal or plastic cover) which allows it to be exposed to ultraviolet light. The erasing process (exposure to UV light) normally takes from 20 to 30 minutes, and will set all of the EPROM's memory cells to a logic 1.

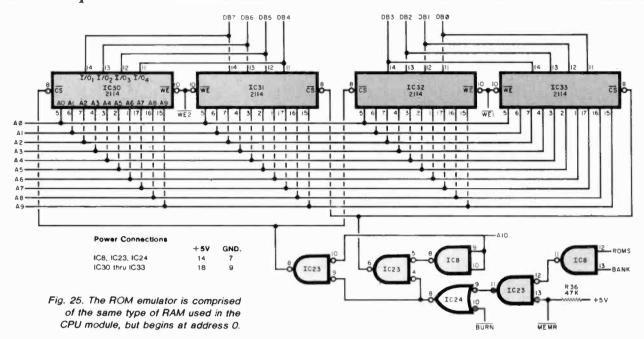
Programming a cell to a logic 0 is done electrically by depositing a small electric charge in that cell. However, the only way a programmed cell can be changed from the 0 state to the 1 state is by erasing the *entire* device.

The EPROM is generally used in prototype systems, where bit pattern changes are likely to be made. Because of the distinct advantages the EPROM offers, it is this type which is used for the CPU module's program memory.

Program Development Board Design. In a 2K EPROM, there are over 16,000 memory bits to be programmed (depending on the length of the user's program), and there are strict timing requirements that must be adhered to when programming. To solve these problems the Program Development Board (PDB) was designed. Its objectives are:

(1) To provide a "program-development memory area" where 8080 programs can be conveniently stored and edited. This memory area should exist in the same address space as the CPU's EPROM, and the CPU must be able to execute any program stored in this area. In this way a new program can be loaded, tested, and debugged before it is copied ("burned") into an EPROM.

FEBRUARY 1982 6

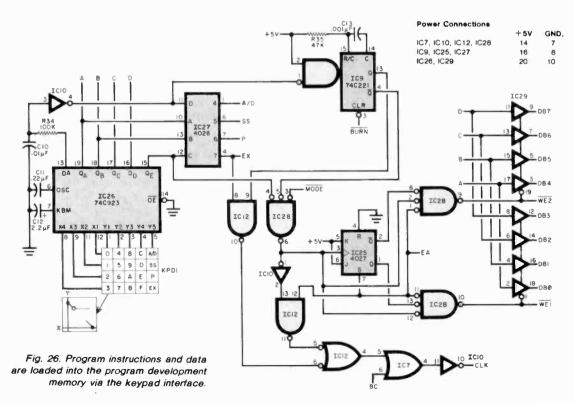


- (2) To monitor the status of the Address, Data, and Control busses at all times.
- (3) To single-step the CPU one instruction at a time, thereby enabling the programmer to observe the results of each program instruction as it is executed. This provides an instructional tool as well as an aid in debugging new programs.
- (4) To single-step and monitor the execution of a program already contained in the CPU's EPROM.
  - (5) To provide a fast and efficient

means of burning a newly developed program into an EPROM.

To satisfy design objective 1, a 2K-byte ROM emulator and a 20-key key-pad were incorporated into the PDB design. The ROM emulator (Fig. 25) is comprised of the same type of RAM used in the CPU module, but begins at memory address 0. Although the CPU cannot write data into this memory area, it can read program instructions and data previously stored there. This provides built-in protection to prevent a bad program from completely wiping itself

out. It is only possible to begin program execution at memory location 0, just as the CPU module does when first powered-up. In these ways, the program development memory simulates the CPU's EPROM from which the CPU normally obtains its instructions, even if a programmed EPROM is installed in the CPU module. This ensures that programs which run successfully in this memory area will also run properly when they are transferred to the CPU's EPROM. Program instructions and data are loaded into the program devel-



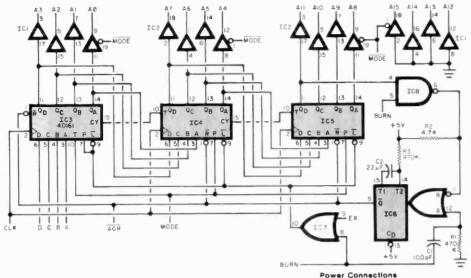


Fig. 27. The contents of any memory location in the program development or scratchpad memory can be examined using the address generator.

| +5V GND | IC1, IC2 | 20 | 10 | IC3, IC4, IC5, IC6 | 16 | 8 | IC7, IC8 | 14 | 7

#### PARTS LIST

C1—100-pF disc ceramic capacitor C2,C9,C11—0.22-µF disc ceramic capacitor

C3,C8,C10—0.01-µF disc ceramic capacitor

C4-0.47-µF Mylar capacitor

C5,C13—0.001-µF disc ceramic capacitor

C6-47-pF disc ceramic capacitor

C7-0.33-µF, 50-V capacitor

C12-2.2-µF, 10-V tantalum capacitor DIS1 through DIS6-Common-cathode, 7-

DIS1 through DIS6—Common-cathode, 7segment LED display (H.P. 5082-7740, T.I. TIL313, or equivalent)

LED1 through LED7—Red light-emitting diode

IC1,IC2,IC29—MM74C244 octal noninverting tri-state buffer

IC3,IC4,IC5—CD40161BC or MM74C161 binary counter

IC6—CD4528BC dual monostable multivi-

brator IC7—CD4071BC quad 2-input OR gate

IC8—74LS00 quad 2-input NAND gate IC9—MM74C221 dual monostable multivi-

IC10—CD40106BC or MM74C14 hex Schmitt trigger inverter

IC11—CD4013BC dual D flip-flop

IC12—CD4011BC quad 2-input NAND

IC13—CD4081BC quad 2-input AND gate IC14—LM340LA-12 positive 12-volt regulator

IC15,IC16,IC17,IC18,IC19,IC20—
MC14495 BCD-to-seven-segment decoder/driver

IC21-74LS74A dual D flip-flop

IC22-7417 or 7407 hex buffer with opencollecter outputs

IC23-74LS32 quad 2-input OR gate

IC24—74LS08 quad 2-input NOR gate IC25—CD4027BC dual J-K flip-flop

IC26-MM74C923 20-key encoder

IC27—CD4028BC BCD-to-decimal decod-

IC28—CD4075BC triple 3-input OR gate IC30 through IC33—2114L 1024x4 RAM

J1,J2,J3—16-pin DIP plug P1,P2,P3—16-pin DIP plug

Q1,Q2,Q7—2N3904 or equivalent transis-

Q3—2N2907, PN2907, or equivalent transistor

Q4,Q5,Q6—2N2222, PN2222, or equiva-

The following, unless otherwise specified, are ¼-watt, 10% fixed carbon-composition resistors:

R1,R3,R29—47δ kΩ

R2,R8,R28,R33-4.7 kΩ

 $R4-330 k\Omega$ 

R5—50-k $\Omega$  pc-mount potentiometer

R6-82 kΩ

R7,R34-100 kΩ

R9-10 kΩ

R10,R13,R20,R27,R31,R32,R35,R36-

47 kΩ

R11—22  $k\Omega$ 

R12—1 kΩ R14—1.2 kΩ

R15-560 Ω

R16-1-kΩ pc-mount potentiometer

R17,R18,R19,R21 through R26—330  $\Omega$ 

S1 through S4-DIP switch

Misc.—0.01-μF or 0.1-μF dlsc ceramic bypass capacitors distributed near ICs; 4x5 X-Y matrix keypad or 20 spst NO momentary-contact pushbutton switches; IC sockets; perf or printed-circuit board; wire or solder, etc. opment memory via the keypad (Fig. 26). It is also possible to examine the contents of any memory location in the program development or scratchpad memory via the keypad (Fig. 27).

A four-digit hexadecimal display monitoring the CPU's Address Bus, a two-digit hexadecimal display monitoring the Data Bus, and four LED's monitoring four of the five Control Bus lines satisfy design objective 2 (Fig. 28).

Through the use of a special key of the keypad it is possible to single-step the CPU in one of two selectable modes (Fig. 29). The first of these modes causes the CPU to execute one instruction with each depression of this key. The second mode causes one 8080 machine cycle to be executed with each depression of the key. The states of the CPU busses are always displayed in these modes to aid in monitoring an executing program's progress.

To satisfy design objective 4, the PDB allows the programmer to select the "memory bank" the CPU will use to obtain its program instructions from; the program development memory or an installed CPU EPROM. The CPU scratchpad RAM area beginning at memory location 800<sub>16</sub> is always accessible to a running program, regardless of the memory bank selected.

When the programmer is satisfied with the operation of his new program, the depression of a single key of the keypad will burn the entire contents of the program development memory into an erased EPROM installed in the CPU module in less than two minutes (Fig. 30). After a successful burn, the programmer can separate the CPU module and interface(s) from the PDB (Fig. 31) and connect the CPU module directly to the interface(s). The programming of the CPU module in this particular application is now complete, and so are the design objectives of the PDB.

Functions. There are two primary modes of operation of the PDB—edit and execute. The edit mode allows program instructions and data to be loaded, examined, and altered in the program development memory. The PDB enters the execute mode whenever the CPU is single-stepped or run. Here are the PDB functions:

o through F (numeric): Used to enter hexadecimal memory addresses and load program instructions and data into the program development memory area. The destinations of the numbers entered with these keys are governed by the A/D key.

A/D (Enter Address/Load Data): Places the PDB in the edit mode and also determines where subsequent nu-

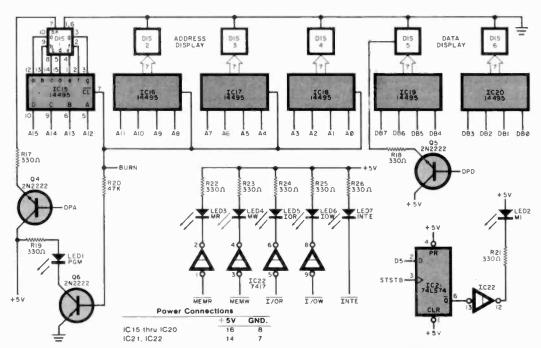


Fig. 28. The display logic drives a four-digit address display, two-digit data display, and four of the five LEDs on the control lines.

meric entries will be sent. Each key depression alternately lights a decimal point in the display corresponding to the destination of subsequent numeric entries (address or data). Actuating this key while a program is running will momentarily reset the CPU, restarting the running program.

ss (Single-Step): Places the PDB in the execute mode and allows the CPU to execute one instruction or one machine cycle (as selected by the instruction cycle switch) each time the key is actuated. A program can be restarted in the single-step mode at memory location 0 by depressing the A/D key followed by the ss key.

P (Program): Depressing this key will burn the contents of the program development memory into an erased EPROM installed in the CPU module. The keypad is disabled until the burn cycle has ended.

EX (Examine): Operates only when the PDB is in the edit mode. It allows the contents of the next sequential memory location (as displayed on the Address display) to be viewed on the Data display.

BANK: Determines which memory bank the CPU will use to obtain its instructions and data when single-stepped or run. Closing the switch will select the EPROM installed in the CPU module; otherwise the PDB's program development memory is selected.

INSTRUCTION CYCLE: Operates in conjunction with the SS key. Closing the switch causes the SS key to operate in the instruction-cycle mode; otherwise it operates in the machine-cycle mode.

SLOW: Also operates in conjunction with the SS key. Closing this switch

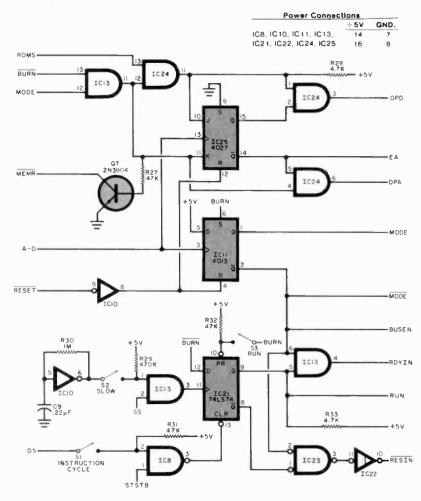


Fig. 29. The CPU can be single-stepped in one of the two selectable modes.

Interested in computers or robotics? Looking for info on hardware, software, theory, and applications?




The Computer Book Club offers you an incredible range of computer books and a huge variety of tapes and disks ... ALL at low, low member prices!

# Select 6 fact-filled books for only \$2 95 (total value up to \$108.70)



List \$16.95



### 7 very good reasons to try The Computer Book Club Blue Ridge Summit, PA 17214

- Reduced Member Prices. Save up to 75% on books sure to increase your know-how
- · Satisfaction Guaranteed. All books returnable within 10 days without obligation
- Club News Bulletins. All about current selections—mains. alternates, extras-plus bonus offers. Comes 10 times a year with dozens of up-to-the-minute titles you can pick from
- · "Automatic Order". Do nothing, and the Main selection will be shipped automatically! But , if you want an Alternate-or no books at all-we'll follow the instructions you give on the replay form provided with every News Bulletin
- Continuing Benefits. Get a Dividend Certificate with every book purchased after fulfilling membership obligation, and qualify for discounts on many other volumes
- Extra Bonuses. Take advantage of added-value promotions, plus special discounts of software, games, and more
- Exceptional Quality. All books are first-rate publisher's editions, filled with up-to-the-minute info



Name

State

#### THE COMPUTER BOOK CLUB Blue Ridge Summit, PA 17214

Please accept my membership in the Computer Book Club and send the 6 volumes circled below. I understand the cost of the books selected is \$2.95 (plus shipping/handling). If not satisfied, I may return the books within ten days without obligation and have my membership cancelled. I agree to purchase 4 or more books at reduced Club prices during the next 12 months, and may resign any time thereafter.

1000	1045	1053	1055	1062	1085	1111
1160	1187	1191	1195	1199	1200	1205
1228	1241	1251	1271	1275	1276	1295
1299	1305	1330	1332	1333	1345	1369
					Phone	

Address	
City	
City	

Zip (Valid for new members only, Foreign and Canada add 20%, Orders outside U.S. Canada must be prepaid with international money orders in U.S. dollars.

------------

allows execution of instruction or machine cycles at a rate of approximately two cycles per second for the duration of the ss key's depression.

RUN: Places the PDB in the execute mode and allows the CPU to exit the Wait state, so that the program contained in the selected memory bank is executed at full speed (approximately 500,000 machine cycles per second). All keypad functions except A/D are disabled.

ADDRESS DISPLAY: A dual-function display of either the contents of the CPU Address Bus (execute mode) or the address of the addressed location of the program development and scratchpad memory areas (edit mode).

DATA DISPLAY: A dual-function display of either the contents of the CPU Data Bus (execute mode) or that of the addressed location of the program development and scratchpad memory areas (edit mode).

MI: Indicates the CPU is in machinecycle one of an instruction cycle.

PGM: Indicates the PDB is in the process of burning an EPROM.

INTE: Indicates the CPU signal INTE is active.

The following LED's display the status of the control bus signals:

MR: Indicates the CPU signal MEMR is active.

MW: Indicates the CPU signal MEMW is active.

IOR: Indicates the CPU signal I/OR is

iow: Indicates the CPU signal  $\overline{1/0}$  w is active.

Power Supplies and Adjustments.

The PDB can be powered from the CPU module's supplies (J2), but an unregulated +30-volt supply is also required for programming an EPROM. The latter supply must be between +28 and +40 volts for the on-board 25-volt regulator to operate properly. Three (preferrably four) fresh 9-volt transistor radio batteries connected in series will give satisfactory operation if you don't want to build a separate ac-powered supply.

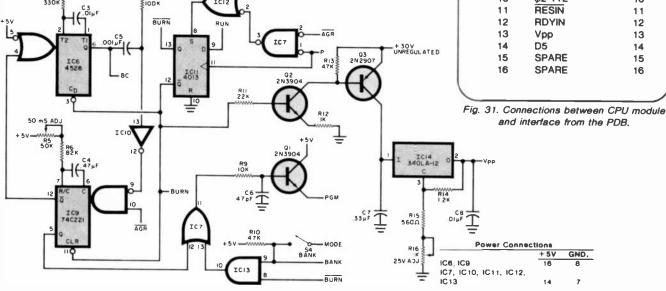
Two adjustments must be made on the PDB to ensure proper programming of EPROMs. First remove any EPROM that may be installed in the CPU module and attach the CPU module to the PDB. Apply power to the CPU module and depress the Program key on the PDB. (The unregulated 30-volt supply must be connected to the PDB for this adjustment.) Adjust R16 on the PDB for +25 volts at pin 13 of J3 ( $V_{pp}$ ). (This voltage must lie in the range of +24 to +26 volts or damage to the EPROM could result.)

The second adjustment can be performed with the 30-volt supply disconnected. Depress the Program key while monitoring pin 11 of J2 (PGM) with an oscilloscope. A low-frequency rectangular waveform should appear. Adjust R5 so that the positive portions of this waveform are 50 ms  $\pm 5$  ms in duration. These are the programming pulses to the EPROM which, in conjunction with the 25-volt programming supply, burns each memory location of the EPROM. There are 2048 program pulses during a complete burn cycle (corresponding to

From CPU		To
Module		Interface
Pin. No.	Function	Pin No.
J1		P1
1	A8	1
2	A9	2
3	A10	3
4	A11	4
5	A12	5
6	A13	6
7	A14	7
8	A15	8
9	A7	9
10	A6	10
11	A5	11
12	A4	12
13	A3	13
14	A2	14
15	A1	15
18	AO	16
J2		P2
1	DBO	1
2	DB1	2
3	DB2	3
4	DB3	4
5	DB4	5
6	DB5	8
7	DB6	7
8	DB7	8
9	1/0 R	9
10	1/0 W	10
11	PGM	11
12	GND	12
13	GND	13
14	+ 12	14
15	+5	15
16	+5	16
J3	. •	P3
1	INT	1
2	ROMS	2
3	INTE	3
4	STSTB	4
5	RESET	5
6	BUSEN	6
7	MEMR	7
8	MEMW	8
9	INTA	9
10	φ2 TTL	10
11	RESIN	11
12	RDYIN	12
13	Vpp	13
14	D5	14
15	SPARE	15
16	SPARE	16

From CDII

and interface from the PDB.



R8 4.7 K

Fig. 30. Schematic of the EPROM programmer.

New LM-4.
The 40-Channel Logic Monitor you hold in your hand.

Now, there's a unique new way to speed and simplify your work with complex digital circuits. By simultaneously monitoring up to 40 points in a logic system with a compact, easy-to-use instrument that's faster than a scope and safer than a voltmeter. It's our new multi-family LM-4. At our factory introductory price of \$199.00, one of the best buys in logic today!

Simply slip its 40-pin IC test clip over your CMOS or TTL ROM, RAM, microprocessor or MSI/LSI chip and instantly see the logic state of each pin on a big, easy-to-read liquid

crystal display.

But that's only the beginning. You can wire the LM-4 into a computer bus; fit it with two 16pin test clips or sockets for comparing known good and questionable ICs; use it as a clip-on display for micros, minis and other computers during design, setup, testing, troubleshooting ... there's no limit to the ways LM-4 can save you time and money!

Measuring just 5.9 × 3.2 × 1.2," the pocketsized LM-4 comes with a 24" 40-conductor ribbon cable terminated in a 40-pin IC test clip, plus instructions/applications manual and high-impact carrying case. (An optional Universal Cable Kit is also available for special

interfacing requirements, priced at \$75.00!)

So whatever the job—in design, production or service—simplify your testing with the power of 40-channel monitoring: Order your LM-4 today.



Call toll-free 1-800-243-6077 8:30 AM-5 PM EST, Mon-Fri

# GLOBAL SPECIALTIES CORPORATION

70 Fulton Terr., New Haven, CT 06509 (203) 624-3103, TWX 710-465-1227 OTHER OFFICES: San Francisco (415) 648-0611, TWX 910-372-7992. Europe: Phone Saffron-Walden 0799-21682, TLX 817477, Canada: Len Finkler Ltd., Downsview, Ontario.

IU.S. Resale only; price, specifications subject to change without notice © Copyright 1981 Global Specialties Corporation.



### 8080 microprocessor.

the 2048 memory locations of the EPROM). The adjustment of R5 can be made with an EPROM installed if the unregulated 30-volt supply is left disconnected. The EPROM will not be programmed without this supply. (If an oscilloscope is not available, R5 may be adjusted by setting it to the point such that the time interval between the initial actuation of the Program key and the PGM LED extinguishes is 108 seconds).

Using the PDB. Operation of the PDB is fairly simple once its functions are understood. As an illustration of its use we will load and run the program shown in Table II of last month's installment of this series. This program tests the Morse interface.

Before the program is loaded, the CPU module and Morse interface should be connected to the PDB (P1, P2, P3 of the CPU module connect to J1, J2, J3 of the PDB; P1, P2, P3 of the PDB connect to J1, J2, J3 of the interface). Set the PDB Run, Instruction Cycle, and Bank switches to off and apply power to the CPU module. The RUN LED of the CPU module should be off, indicating that the CPU is in a Wait state. The PDB should display address 0000 and the contents of this location, which is indeterminant now. The MI and MR LEDs should be lit, indicating that the CPU is in an "instruction fetch" cycle.

To begin loading the program at the first memory address, depress the A/D key twice (the decimal point in the Data display should then light), which places the PDB in the Load Data mode. Subsequent numeric entries will now be deposited in the addressed memory location as an instruction (or data) and displayed in the Data display. Load the first part of the program by entering each instruction machine code with the numeric keys of the keypad. After each byte is deposited in its memory location, depress the Examine key to increment the address to the next sequential memory location (i.e., 3-1-EX, F-F-EX, and so on). After the byte at memory location 0008 has been loaded, it will be necessary to alter the normal sequential loading sequence by entering the subroutine's starting address (A/D, 0-1-0-0) and then continue by loading the subroutine instructions (A/D, 3-E-EX, 4-1-EX, and so on). After the subroutine's RET instruction has been loaded, the program will be ready to be executed.

Begin single-stepping the program by pressing the SS key. The first time this key is depressed the CPU will be reset and the PDB will go into the Execute mode (neither decimal point lit). Fur-

TABLE III

				TABLE	III
TES	TING THE	MORSE	INTERFA	CE AND	MACHINE CYCLE ILLUSTRATIONS
SS Key	Depression	Address	Data		Activity or Action
N	umber	Display	Display	(LEDs ON)	
	1	0000	31	M1,MR	The first instruction's op code (31) is being fetched (read) from memory. This is the first machine cycle of the instruction.
	2	0001	FF	MR	The first instruction's first operand is being read from memory.
	3	0002	ОВ	MR	The second operand of the first instruction is being read
	4	0003	CD	Ml,MR	The three bytes of the first in- struction were "put together" in- side the CPU and executed. The first machine cycle of the Call instruction is entered (fetches the op code).
	5	0004	00	*GR	First operand is read from memory
	6	0005	01	MR	Second operand is read from memory
	7	OBFE	00	жw	The CPU is writing the high-order byte of the PC (OO) into memory location SP-1 (OBFE)
	8	OBFD	06	₩₩	The CPU is writing the low-order byte of the PC (06) in memory location SP-2 (OBFD). The stack now holds the return address.
	9	0100	3E	M1,MR	The second-half of the previous instruction was executed (jump to memory address 0100). The CPU is now in machine cycle one of the first instruction of the subroutine.
	10	0101	41	MR	The MVI A, 41H instruction's operand is read from memory.
	11	0102	F6	M1,MR	The previous instruction was executed; fetching op code of ORI 80H instruction of subroutine.
	12	0103	80	MR	Read operand from memory.
	13	0104	D3	M1,HR	ORI 80H instruction was executed (accumulator contains Cl <sub>16</sub> ), enter machine cycle one of output instruction is entered.
	14	0105	FC	MR	Read operand (port address) from memory
	15	FCFC	cı	I OW	The CPU is writing the contents of the accumulator to port FC (Morse interface) A dc voltmeter would read approximately 4 volts at pin 4 of IC3 of the interface at this time, which latches the contents of the Data Bus in IC1 (Fig. 21). The letter "A" should appear at the output device if connected
	16	0106	DB	MI,MR	Fetch op code of Input instruction
	17	0107	FC	MR	Read port address from memory
	18	FCFC	FF/FE	TOR	The CPU is reading port FC A dc voltmeter would read near 0 volt at pin 10 of ICJ of the interface, which enables the tri-state buffers (IC4) Adjust RI of the interface, observing the LSB of the Data Bus It should follow the detector, LEDI.
	19	0108	С9	M3 ,MR	The CPU stored the data placed on the Data Bus from the input interface in the accumulator The last instruction of the subroutine is now being fetched
	20	OBFD	06	MR	The CPU is reading the data stored at the memory location specified by the SP (OBFD). This byte will soon be moved into the low-order byte of the PC
	21	OBFE	00	ЧR	The CPU is reading the data stored at memory location SP+1. This byte will go into the high-order byte of the PC. The CPU now holds the return address.
	22	0006	c3	H1,HR	The second-half of the previous instruction was executed (jump to memory address 0006) The CPU is fetching the Jump instruction's op code.
	23	0007	03	MR	Read low-order bits of Jump address
	24	0008	00	MR	Read hi-order bits of Jump eddress
	25	0003	Cn	MI, MR	And we're back to start again'

ther actuations of the SS key will allow the CPU to execute one machine cycle each time the key is depressed. (Machine cycles are small units of processing activity which comprise each instruction cycle. Every instruction cycle consists of one to five machine cycles, depending on the type of instruction involved. A machine cycle is required each time an instruction requires the CPU to access memory or an I/O port). Table III follows the program's execution one machine cycle at a time using the PDB displays to monitor the CPU's activities (refer to the program listing and the individual instruction descriptions as necessary). Remember that the Address and Data displays are monitoring the CPU's Address and Data busses, respectively.

After single-stepping through the program once, examine memory locations OBFD and OBFE, noting their contents. This is where the CALL instruction stored its return address. One may load different codes at memory location 0101 to view the different characters that can be displayed on the Morse interface display (Fig. 24). Note also how the PDB single-step mode can be used to trouble-shoot an interface.

To burn this program into an EPROM for permanent storage, an erased EPROM must be installed at *IC5* in the CPU module and the unregulated 30-volt supply connected to the PDB. Pressing the Program key will then completely program the EPROM in a little less than two minutes.

After programming an EPROM it is wise to verify its contents by selecting it for a "test run" by the CPU (Bank and Run switches closed). The content of the program development memory is left intact after a burn cycle, making it possible to repeat the burn if necessary. If an EPROM won't verify properly after it is programmed (the program contained in it will not run properly), it is possible that it was not fully erased to start with. Re-erase and try again, or try another EPROM.

Once it has been determined that an EPROM contains valid information, a small piece of electrical tape or other opaque material should be placed over its transparent window to keep out ambient light. Sunlight and some types of artificial light can cause the EPROM's data to slowly decay and eventually become erased.

This series of articles has laid a foundation for one to design an interface and write his own machine-language programs for the popular 8080 family of microprocessors. What is built on this foundation is solely up to one's imagination and ingenuity.

With Crown MULTI-MODE You're ready for real.

"MULTI-MODE™" describes an improved Crown output circuit that is audibly superior. It instantaneously changes its mode of operation as the signal level changes, for totally clear, undistorted sound.

The MULTI-MODE circuit makes at-home listening more real. From Bach to Bee Gees, you'll hear more of the music with MULTI-MODE.

At low signal levels, the MULTI-MODE circuit operates in a Class A mode, free from switching or notch distortion. As signal current increases, the circuit smoothly configures itself as an A + B amp, again with clear, clean output. At high signal levels, MULTI-MODE operates in an AB + B mode, pro-

viding all of the undistorted power needed.

Three new Crown POWERLINE amps bring you the sonic accuracy of MULTI-MODE and other circuit improvements. New ideas in front-panel displays and rear-panel convenience will enhance your enjoyment.

MULTI-MODE theory and operation, and the POWERLINE amps are described in the Crown Information Package. It also contains data on all Crown products for the home, a factory "tour," reprints of reviews, technical discussions of audio problems, prices and dealer lists. Send us the coupon and \$5 for your complete copy. Get ready for real.



The Crown Information Package is also available free from your dealer. If you need a list of Crown dealers, use the Reader Service Card number.

or call 219 294-5571

CROWN INTERNATIONAL, Dept. MM 1718 W. Mishawaka Road, Elkhart, Indiana 46517 Here's my \$5 (outside U.S. and Canada, \$8). Send my Crown Information Package, with money-back guarantee.

Name		
Address		
City	State	_Zıp
Dhono /		

## **EQUIPMENT AND TRAINING** NO OTHER SCHOOL CAN MATCH.

### NTS HOME TRAINING INVITES YOU TO EXPLORE MICROCOMPUTERS, DIGITAL SYSTEMS AND MORE, WITH STATE-OF-THE-ART EQUIPMENT YOU ASSEMBLE AND KEEP.

Without question, microcomputers are the state of the art in electronics. And NTS is the only home study school that enables you to train for this booming field by working with your own production-model microcomputer.

We'll explain the principles of troubleshooting and testing your microcomputer and, best of all, we'll show you how to

Send for the full color catalog in the electronics area of your choice - discover all the advantages of home study with NTS!

NTS also offers courses in Auto Mechanics. Air Conditioning and Home Appliances. Check card for more information.

program it to do what you want. You'll use a digital multimeter, a digital logic probe and other sophisticated testing gear to learn how to localize problems and solve them.

We believe that training on productionmodel equipment, rather than home-made learning devices, makes home study more exciting and relevant. That's why you'll find such gear in most of NTS's electronics programs.
For instance, to learn Color TV Servicing

you'll build and keep the 25-inch (diagonal) NTS/HEATH digital color TV.

In Communications Electronics you'll be able to assemble and keep your own NTS/HEATH 2-meter FM transceiver, plus test equipment.

But no matter which program you choose, NTS's Project Method of instruction helps you quickly to acquire practical know-how.

78



### **Popular Electronics Tests**

### Two Albia Instrument Modules

USING the ubiquitous digital multimeter as the central section of a test instrument system is a fine way to reduce costs. One need only add the proper external circuits to get a brand new measurement facility, reading off the numbers on your existing DMM.

The same holds true for an oscilloscope. Here are two add-on modules that can be used in just that way with your DMM. From Albia Electronics, the Low-Ohm Meter and Scope Multiplexer will truly expand the utility of your existing instruments at low cost.

THE Albia DM-10 Low-Ohm Meter, is designed to work with a conventional 3½-digit voltmeter to make resistance measurements between 10 milliohms and 20 ohms in three ranges. Accuracy is ±3% of the reading, ±1 digit, plus the voltmeter error. The battery powered unit is 6½"W x 2"H x 3¾"D and it weighs one pound. Suggested retail price is \$63.

**General Description.** The ZERO CAL and three-position RANGE controls, along with the PUSH TO MEASURE push-

button, and the DVM and RX binding posts are mounted on the top cover. Before operation, a 9-volt battery must be installed.

The RANGE switch selects from 0.2-, 2.0- or 20-ohm ranges while the ZERO CAL allows zeroing the DMM readout either at the RX binding posts, or at the end of the cables used to make the measurement. A pair of binding post test clips are provided for measuring physical resistors.

Comments. At first it would appear

that a requirement to measure very low resistances would be a rarity. Actually, it is a long-standing requirement, but we never did anything about it since our resistance-measuring instruments never really gave us a good indication at these very low values. Now, with the DM-10 we can check the slender foil patterns on a pc board (or interconnecting wiring) to make sure that they really are almost zero resistance instead of an appreciable part of an ohm, which could cause circuit interaction. It also allows us to check the relatively low resistance of vehicle and boat grounding systems to nake sure that they are within their precribed limits. On the bench, we can now make sure that the low-resistance winding of a coil, transformer, or relay is not a short circuit, as a standard meter will indicate, but does have some resistance. Since we do have a decent DMM, it is the 0.2- and 2-ohm ranges of the DM-10 that get the most use.

True, we do not use the DM-10 very often, but when we do, it has been a life-saver in removing low-resistance doubt.

THE second Albia module, DM-12 8-Channel Scope Multiplexer was designed to enable a digital-circuit designer or troubleshooter to use a conventional single-trace scope to observe the timing between eight time-related digital signals as an aid to troubleshooting. The instrument can also be used by an instructor to display the operation of a digital circuit. The device is 334"D x 2"H x 634"W and it weighs one pound. Suggested retail price is \$63.



DM-10 Low-Ohm Meter



DM-12 8-Channel Scope Multiplexer

General Description. All controls, selector switches, power, and input/output connections are made via the top cover. Power is applied from a wall-mounted dc source, cable-connected to the POWER INPUT jack. Dc-coupled signal connections to the eight external circuits are made via color-coded 24-inch long lengths of insulated lead, terminated with insulated alligator clips. A separate signal ground lead is also provided. Connection to the scope is made via a BNC connector labeled OUTPUT.

The PULSE AMPLITUDE control determines the height of the signal being displayed, while the CHANNEL SPACING control, as its name implies, sets the spacing between the selected number of traces. The INPUT SELECT switch enables the user to select all eight traces for display, or just the upper or lower four. In the event that the signal being displayed is harmonically related to the internal chopping rate, thus producing a blurred display, a SAMPLE RATE switch has been included to change the sample (chop) rate to clear the observed display.

The input threshold for all channels is TTL with 2.4 volts a logic 1, 0.7 volt a logic 0, and with 5.5 volts the maximum signal input. Input circuit loading is one low-power Schottky TTL load, minimum pulse width is 150-ns, and the maximum input frequency is 3 MHz.

Comments. We connected the DM-12 to one channel of our dual-trace scope, and several of the eight input connectors to a digital circuit we had operating on the bench. When the DM-12 is powered up, and the INPUT SELECT switch is set to the 1-8 position, all eight traces are displayed, including the signals being monitored. The scope was externally synchonized from the slowest digital waveform under observation. The scope vertical input and the DM-12 CHANNEL SPACING were adjusted for a full-screen display. The PULSE AMPLITUDE control was adjusted to set the displayed digital signals to the desired height.

Using the DM-12, it is easy to observe the timing of up to eight digital signals; and, if desired, the INPUT SELECT switch can be operated to examine either the top or bottom four sets of waveforms. We found that clean trace activity occurred at a signal amplitude of about 1.5 volts. Overloading, which causes all the traces to blur, occurred at about 4 volts input. There was a faint "ghosting" visible when the signal amplitude reached about 1.75 volts, but this was not bad enough to disturb the observation. The DM-12 cannot be used for analog signal observation, as any signal reaching threshold is automatically squared off. There was some vertical nonlinearity in the channel spacing as its control was varied, but this occurred only at the extremes of this control.

If you do any digital troubleshooting, there is no question that the DM-12 is superior to a simple LED-type logic probe. The mere presence of a signal at a given point does not necessarily mean that a circuit will function properly. It is the *combination* of the signal and its timing with respect to other signals in the circuit that makes the circuit operate properly. It is in this coverage that the DM-12 is superior to a logic probe.

After using the DM-12 for a while, we made some slight mechanical changes to assist in its use. We removed the relatively cumbersome insulated alligator clips from the signal input leads, and replaced them with plastic-covered mini-clip connectors. This made attachment to IC leads, and other tight points on a crowded pc board much easier. We then used IC clamp-on connectors to ease lead connections to an IC. Other than this modification, the tester is exactly as it came from the factory.

If you are doing any practical digital work, take a look at the DM-12. You'll discover how easy it is to check out a digital circuit when you can watch the complete operation at one time.

—Les Solomon
CIRCLE NO. 104 ON FREE INFORMATION CARD

# **Sectionics**

Memory									
4116-250nS	8/14.95								
4116-200nS	8/17 95								
4164-200nS 17 95 ea	8/128.00								
2114L	. 8/17 95								
6116 2K x 8 CMOS RAM 200nS	13.95								
2708 EPROM	. 349								
2716 EPROM	5 4 9								
2732 EPROM	12 99								
2764 EPROM	34 95								
Z6132 4K x 8 Quasi-Static RAM	24 95								

### Microprocessor & Interface

1771	24 50	6845	1849	DAC-0800	3 99
1 791	34 95	6850	4 4 9	INS8250	14 90
21L02	1 49	8085A	8 95	MM58167	8 75
2112	2 39	8212	2 75	TMS9900	29 95
2516	5 49	8214	3 9 5	TR16028	2 49
2532	12 99	8216	2 75	SC-01	55 00
2651	12 95	8224	3 2 9	Z80A-CPU	7 95
4044L-2	2 49	8226	2 79	Z80ACTC	7 4 9
6502	8 99	8228	4 4 9	Z80ADart	19 95
6800	6 99	8251	6 95	Z80APIO	7 49
6802	11 95	8255	6 4 9	Z80ASIO	17 95
6809	19 95	AY5-1013A	4 95	Z8603	74 95
6821	4 95	AY5-2376	14 95	Z8671	29 95

### 1 Amp TO-220 Voltage Regulators

PART #	1-24	25-99	100-499
7805 (LM340T-5)	.85	75	65
7812 (LM340T-12)	.85	.75	.65
7815 (LM340T-15)	.85	75	.65
7818 (LM340T-18)	.85	.75	65

### **Linear Integrated Circuits**

LIIIC	μ		IIIcegrai	cu	Circui	LO	
8038	3	95	LM393	97	MC3302		90
LF351		75	LM733	99	MC1458		59
LF353	1	29	LM741-8	35	MC1514	1	39
LF357	1	39	LM741-14	35	NE555		45
LM301		45	LM747	77	NE556		98
LM307		49	LM748	49	NE565	1	25
LM311		95	LM1310	2 4 9	NE5534	2	35
LM318	1	75	LM1458	69	NE5538	2	25
LM324		90	LM1800	2 4 9	SSM2010	7	50
LM339		79	LM1818	3 49	SSM2020	7	50
LM358		90	LM1889	2 99	SSM2030	7	50
LM377	2	49	LM2900	69	SSM2040	7	50
LM380N-14	1	25	LM3900	89	SSM2044	5	75
LM381	1	89	LM3905	1 49	SSM2055	6	50
LM383	3	29	LM3914	3 79	XR2206	5	19
LM384	1	95	LM3915	3 79	XR4136		99
LM386		99	LM3916	3 79	XR4741	1	95
LM387	1	49	LM4500	3 2 9	XR558	1	99

### 5% Carbon Film Resistors

We stock all 5% standard values between 1 Ohm and 1 Meg Ohm

1/4 Watt	
Package of 5	.20
Package of 100 (one value)	1.65
Package of 1000 (one value)	12 00
1/2 Watt	
Package of 5	.25
Package of 100 (one value)	1 75

Sampler box consisting of 5 each of all 145 standard 5% values between 1 Ohm and 1 Meg Ohm.

Package of 1000 (one value) . . . . . . 15.00

101	eg oi										
1/4	Watt	Sampler	Box								22.00
1/2	Watt	Sampler	Вох								27.00

Minimum Order \$10.00
Shipping
10-24.99 ...... 3.00 Above 50.00 ... FREE
25-49.99 ..... 1.50 C.O.D. .... Add 1.65

### WESTLAND ELECTRONICS

37387 Ford Rd. • Westland, Mi 48185 Order Line – 1-800-521-0664 In Michigan – 313-728-0650

### COMPUTER SOURCES


By Leslie Solomon Senior Technical Editor languages can be used. The operating system, called Snap, is derived from Forth. The internal memory can be expanded externally using bus-connecting modules with up to six 8K RAM modules attached at the same time. Special circuitry keeps the RAM up, even when the system is turned off, and the CPU is shut down when not actually being used. Power is from an internal set of NiCad cells. The 2K version (RL-H1000) is \$500, the 4K (RL-H1400) is \$600, with the AC Adapter/Charger (RD-9498) at \$58.

Among the peripherals are a thermal printer at 15 characters per line, an RS-232 I/O port that allows communication with other devices (RL-P3001 at \$254), an acoustic modem (RL-P4001 at \$285), a video/r-f adapter that connects to a baseband video monitor or a TV receiver antenna and allows display of 16 lines of 32 characters, or up to 48 by 64 picture element graphics in 8 colors and black (RL-P2001 at \$349), and an I/O Adapter for multiperipherals (RL-P6001 at \$158). A 4K RAM (RL-P9001) is \$221, with an 8K RAM

### Hardware

Hand-Held Computer. The Panasonic Hand-Held Computer (HHC), measuring 85/16" by 13/16" by 33/4" with a 159 by 8-dot, 26-character line LCD display looks like an advanced calculator—but it isn't. Instead, the HHC contains a 6502 CPU, up to 4K of internal RAM, and a 48K operating system in ROM. It is equipped with a 65-key board with a 2-key rollover and redefinition of all keys, an internal real-time clock accurate to 1/256 second, and a 44-pin bus connector for external peripherals. A warning beeper signals loose connections.

With the appropriate ROM modules plugged in, BASIC or other high-level



The Panasonic Hand-Held Computer is 8516 inches wide.

### DON'T BLAME YOUR TAPE RECORDER FOR WHAT'S PROBABLY YOUR MICROPHONE'S FAULT.

Is your tape recorder delivering something less than scintillating sound?

The simple truth is that all you may need to make it better is a better microphone.

Like the new Sony "Stereo Mic" or "The Mic." Both are good, all-purpose microphones that will fill the needs—and ears—of novice recording enthusiasts.

Both come with Sony Unimatch™ plugs that allow them to be used with any kind of recorder, stereo or amplifier.

And the stereo microphone is actually two mics in one, which allows you to record in full-fidelity stereo from a single point.

Admittedly, selling microphones may not

be good for our tape recorder sales.

But it should do wonders for your recordings.

### SONY.

Professional Audio
© 1981 Sony Corp. of America,
W. 57th St., New York, NY 10019, Sony is a registered trademark of the Sony Corp.



block (RL-P9002) at \$330. An attache case and various cables are available.

Initially, 8K Microsoft BASIC, 16K Level II BASIC, and the Snap operating system are provided in plug-in ROM. However, a number of application programs are available including a word processor. When the upcoming disk system is plugged in, an internal (to the



disk) Z-80 CPU allows the system to work with CP/M, thus opening the door to a wide range of software.

The 14-ounce HHC can be disconnected from the system at any time and used as a stand-alone portable computer. When the complete system is packaged within its attache case, it will be known as The Link. The system is of the "mix and match" variety, with any arrangement of peripherals attached.

TRS-80/16 Telephones. The Communications Multiplexer allows a TRS-80 Model II to respond to 16 telephone lines at once. This enables use as a host computer in private Videotex information retrieval networks, allowing communications with a number of Videotextype text terminals simultaneously for easy access to virtually any data base. The 8-line version is \$6000, and the 16line version is \$8000. Address: Radio Shack Special Marketing, 1600 One Tandy Center, Ft. Worth, TX 76102.

Apple Lower Case. The Lower Case Generator produces the full 96 ASCII characters with true descenders. Installation requires no soldering. Apples prior to revision 7 use the Form 1, while revision 7 and newer use Form 2. \$49.95. Address: Great Lakes Digital Resources, Box 32133, Detroit, MI 48232 (Tel: 313-538-7963).

Talking Board. The Electric Mouth, designed for the Apple II, TRS-80 Level II, S100 bus, and ELF II uses the National Semiconductor Digitalker chip containing 143 commonly used words/ phrases/phonemes/numbers that can be mixed-and-matched to produce a considerable vocal library. Each board is expandable as more speech chips are made available. Programming is in machine language or BASIC and is extremely simple. S100/ELF II is \$99.95;

## Now with added words! \*



for \$100. Elf II. Apple TRS-80, Level III

From **\$99** 

Now — teach your computer to talk. increasing interaction between you and your machine.

That sight the ELECTRIC MOLTH actually lets your computer talk Installed and on-line in just minutes it's ready fir spoken-language use in office; business industrial and commercial applications and in games special projects of the state of the ELECTRIC MOLTH's exceptions. Let all these features.

Supplied with 141 letters/words/phonemes/numbers capable of producing hundreds of words and phrases.

Expandable on board up to thousands of words and phrases with additional speech ROMs (see new speech ROM deep ribed before).

Four models that plug directly into Stoo. Apple Elf II and TRS-80 Level II committees.

- computers

  Got ELECTRIC, MOLTEL to talk with either Basic or machine language (version Education Conference), and complete instructions with examples included).

  Uses National Serma andictor's Digitalism.

  Imitudes on board audio amplifier and speaker, with provisions for external.
- speakers
  Installs in just minutes

Principle of Operation. The ELECTRIC MOTTH stores the digital equivalents of words in ROMs. When words phrases and phonemes are desired they simply are salled for by your program and then synthesized into speech. The ELECTRIC MOTTH system requires none of your valuable memory space except for a few addresses if used in memory mapped mode. In most cases output pures (user selectable are used.)

	SPOI	KEN MATERIA	AL INCL	UDED (	(Vox I)			
one	righteen	af	dollar	inches	number	55	c	ŧ
two	กเกศะยก	cancel	down	15	of	second	d	u
three	twenty	CMRP	rqual	Į1	ott	get	e	v
four	thurty	cent	error	lulo	un	space	f	14
five	forty	4#Ohertz tone	feet	left	out	speed	g	14
81%	fifty	88hertz lone	flow	less	over	star	ĥ	¥
seven	sixty.	20ms silence	fuel	lesser	parenthesis	start	1	z
eight	seventy.	40ms silence	gallon	limit	percent	slop	}	
nine	eighty	60ms silence	go.	low	please	than	k	
len	ninety	140ms silence	gram	lower	plus	the	l	
eleven	hundred	3,20ms silence	great	mark	point	time	m	
twelve	thousand	UPTILI	greater	meter	pound	10)	n	
thirteen	million	check	have	mile	pular-	up	()	
fourteen	ZPTU	ശന്നഭ	high	क्यापी।	rate	volt	P	
liñeen	again	cuntrol	higher	minus	I'e	weight	q	
sixteen	ampere	danger	hour	minule		8	r	
seventeen	and	degree	ın	TRAT	right	Ь	8	

1001	TIONAL VOC	ABULARY	NOW AVAI	LABLE (VO	X 11)
abort add adjust alarm alert all ask assistance attention blue brake button	complete continue copy curred crease de deposit dial dour east ed emergency	fifth fire flow flow fourth forward from gas get gong green hale	Ight load lock longer more more next no normal north not notice	put quarter range reached receive record reverse red repair repeat replace room	station switch switch switem .emperature test th thank third this turn under use
buy call called caution celsius centigrade change circuit cigar close	enter entry er eth exacuate exit fail failure fahrenhe t	heat hello help hurts hold hot in incorrect introder	open operator or pass per power press pressure process	safe second secure select send service side slow slower	waiting warning was water west wind window yellow yes
cold	faster	km les el	pull	smoke south	zone

\*Registered Trademarks

State

Continental II.S.A. Credit Card Buyers Outside Connecticut

### TO ORDER Call Toll Free: 800-243-7428

To Order From Connecticut, or For Technical Assistance, call (203) 354-9375

### NETRONICS R&D LTD. 333 Litchfield Road, New Milford, CT 06776

Dept PE

riedse send the items checked below:	
☐ S100 "Electric Mouth" kit w/Vox I	. \$ 99.95
Elf II "Electric Mouth" kit w/Vox I  Apple "Electric Mouth" kit w/Vox I  TRS-80 Level I! "Electric Mouth" kit w/Vox I	. \$ 99,95
🔲 Apple "Electric Mouth" kit w/Vox I	. \$119.95
TRS-80 Level I!"Electric Mouth" kit w /Vox I	. \$119.95
□ VOX II (Second Word Set)	. \$ 39,95
Add \$20 00 for wired tested units instead of lois. VOX II postage &	insurance

\$1.00 all oth	rs \$110 postage	cand insurance Conn. res. add sales (as-
Total End	losed \$	
☐ Person	al Check	☐ Cashler's Check Money Order
□ Visa	☐ Maste	er Charge (Bank No)
Acct. No.		Exp. Date

8	Signature	
	Print	
:	Name	
i,	Address	
	City	

Zip\_\_\_\_\_

You'll learn all about computers: how to build, program, service, even play TV games-without knowing the first thing about it!



### The New ELF II "Beginners" Package

Your own expandable micro-computer kit, 5 diagnostic analyzers plus circuit, programming, diagnostic manuals, even games you can play on TV. All only \$139.95.

Even if you don't know bits from bytes, now it's easy and inexpensive to build your own micro-computer, learn how it works, program it, service it even play games with it on your TV! It's here in the New F4.F. It. Beginners' Package, only from Netronics. Only \$139.95. Here's the package. It, your own micro-computer, the famous FLF II (featuring the RCA 1802 CMOS microprocessor) in kit form with step-by step instructions on how to build it. Diagnostic Analyses including 2, your own Logic Probe. 3, Pulse Catcher, 4, 8 bit Test Registor 5, Logic Analyzer, 6, Gate Arrays, 7, Non-Technical Manuals on how to use analyzers, how to get into the guts of the computer, what makes it tick, how to service it 8. Sample Programs that teach you machine language programming plus how to correct or debug any programming mistakes 9, TV games you can play. If your TV set has no video input, an optional converter (RF Modulator), is available. Then, once you've got this Beginners' Package under your belt, keep on expanding your E.F. II with additions like the Typewriter Key Board, added RAM. Full Basic Interpreter, Electric Mouth Falking Board, Color Music, A D D A Boards for Robot Controls and much, much more. We'll take you by the hand with the New FLF II. Beginners' Package. Only \$139.95

with the New F.L. I.I. Beginners. Package. Only \$139.5 Mail or phone in your order today and begin. Spelifications 11.1.11. Beginners. Package. Decomputer features an RCA CMOS 10028 bits improprieses or addressable to 63k, bytes with DMA interrupt IRRegisters. Alt 1.256 byte RAM expandable to 63k, bytes with DMA interrupt IRRegisters. Alt 1.256 byte RAM expandable to 63k, bytes with DMA interrupt in power regulation? Supports on the expansion BLS. Issuconnections stable envisablock for firming purposes and a double size of patent from part Bound plus RCA. IIBO 1 soler for to display any segment of remains in as subcommitters of The screen following whithe logic and support concentry is not end to feature the RCA. IIBO 2 scapabilities. The diagnostic analyzers and in understanding and trouble who sting your ELF.III as well as other computer and min reprise every enducts. computer and microprix essor products

Continental U.S.A. Credit Card Buyers Outside Connecticut CALL TOLL FREE 800-243-7428 To Order From Connecticut or For Technical Assistance, I te.,

Call (203) 354-9375

į	<b>NETRONICS</b>	R&D	) LTI	), Dept	PE-2
ŀ	333 Litchfield Road,	New M	lilford,	CT 06	776
i	Please send the items co	hecked b	elow:		

ELF II "Beginners" Kit	139.95
RF Modulator	8.95

Plus \$3.00 for postage, handling and insurance (\$6.00 Canada)

Connectic	at Resident	s add sales tax
Total Er	closed \$	
☐ Persona	al Check	☐ Cashier's Check Money Order
□ Visa	☐ Maste	r Charge (Rank No)
Acet, No.		
Signature		Exp. Date
Deins		, , , , , , , , , , , , , , , , , , , ,

Name Address City

Zip \_



TI-5135 Print/Disp TI-5120 Printer

TI-5130 Print/Disp

Touch & Tell

Invest Anal

Ti-5142 Print/Disp . Speak & Spell, Read Speak & Math

### **Texas Instruments**

Full Spectrum of Libraries Pakettes. Computer Peripherals and Software, including the NEW TI LOGO.

TI-5010 Hand/Pint .... 49,95



49.95	the state of the s	
.79.95 .59,95 .79.95	TI-40	
99.95 59.95	Ti 55 II	.44.9
.59.95 .49.95	TI-57	. 89.9
.44.95 .48.95 .54.95	TI-59 PC-100C 99/4A Computer	169.95

### Your PACKARD Headquarters

THE HP-85!



### COMPLETE ENHANCEMENTS, PERIPHERALS AND ACCESSORIES

HP-67/97 HP-33C HP-34C HP-38C	79.95 114.95 114.95	HP-12C NEW Bus HP-41 41CV HP-85 Computer HP-125 NEW	CALL
HP-11C NEW Sci	CALL	Computer	CALL

EPSC	ON MX-80	
CH SE	HESS CHALLENGER 7NSORY CHESS	89,95 129,95
SHAR	5813 SCI PROGRAMMABLE 1182A PRINT/DISPLAY TALKING CLOCK EL-6200 DIG EXEC SEC	74.95
ATARI"	TOUCH THE FUTURE ATARI 400 (16K) ATARI 800 (32K)	

OIZA	VL TONE Musical/Calc CA-90 Cal/Game Watch	. 69.95
MIL	CA-90 Cal/Game Watch	. 59.95
	th Tested Alarm Chrono	
CP-10 Poc	ket Printer	. 69.95
FX-3600P F	Prog Sci	39.95
EX-7100 Sc	31	49 95

Also SHARP, CANON, TOSHIBA, MATTEL. PEARLCORDER, PULSE, TACH, GTE, CODE-A-PHONE, RECORD A CALL, ITT, OLYMPIA, BSR, SEIKO, PHONE CONTROLLER, MURAPHONE, AND MANY OTHERS, ALL AT GREAT PRICES!

### (714) 549-7373 INFORMATION LINE

(800) 432-7066 TOLL FREE (Within CA) (800) 854-0523 TOLL FREE (Outside CA)

WE WILL MEET OR BEAT ANY COMPETITOR'S ADVERTISED PRICE ON MOST ITEMS IF HE HAS THE MOSE. ON HAND.
VISA, MASTERCARD, MONEY ORDER, PERS CK. 114 WRING DAYS TO CLR I. COD ACCEPTED, MIN S4 95 SHIPPING U.S. A
AIR ON REOST, CAL RES ADD 6% SALESTX, ALL MOSE SUBJ. TO AVAIL, PRICES SUBJ. TO CHARGE.
POPEL-F32



NEWPORT

(714) 549-7373

WRITE OR CALL FOR FREE CATALOG



PASADENA MID-WILSHIRE (213) 795-3007 (213) 385-7777

TARZANA LAWNDALE (213) 705-7507 (213) 370-5795

WEST LOS ANGELES BREA (213) 82 00423 (714) 990-6600

### PROFESSIONAL DISCOUNTS

CIRCLE NO. 14 ON FREE INFORMATION CARD

# NEW 23K PERSONAL COMPUTER \$239

### **SPECIAL FACTORY SALE PRICE!!**

You get this NEW APF IM-1 full size, extra featured computer: Includes a powerful 6800 motorola microprocessor, 14 thou—sand bytes ROM with a simplified LEVEL II BASIC built in, 9 thousand bytes user RAM, Color, Sound, Full 53 professional keyboard, two 10 key numeric pads, two controllers, high speed built in cassette that operates at 1200 baud, loads and reads 4 times faster than other computers, has built in speaker with volume control, microphone jack, and 3 digit counter, high resolution graphics 256 x 192 (LIKE APPLE). Text display is 16 lines, 32 characters. It has 8 colors. Will accept TAPE-DISK OR PLUG IN CARTRIDGES. Includes owners manual and BASIC language book. 90 days parts and labor warranty, UL listed, FCC approved. All this in a beautiful black and white CONSOLE CASE. Weighs 20 pounds, list price \$599.95.

**15 DAY FREE TRIAL.** Return within 15 days complete and undamaged for refund of purchase price.

DON'T MISS THIS FANTASTIC SALE!! Phone 312-382-5244 to order and get delivery in 7 days, or send a certified check, money order or personal check to: Protecto Enterprises, Box 550, Barrington, Ill. 60010. WE HONOR VISA AND MASTER CHARGE, ship C.O.D. Add \$15.00 for shipping, handling and insurance. Illinois residents ad 6% tax.

Apple/TRS-80 is \$119.95; VOX II (second word set) is \$39.95. Address: Netronics R&D Ltd., 333 Litchfield Rd., New Milford, CT 06776 (Tel: 800-243-7428. Connecticut number is 203-354-9375).

**SS-50 Disks.** The MFD disk system for the AIM-65, KIM, and SYM computers are available in 40- and 80-track versions in both conventional and flippy versions, and 1-,2-, and 3-drive units. It includes a disk controller card, DOS, cable, and manual. Two controllers are available, one for the AIM-65 and one for System 50. The firm also makes an adapter (M-65-50) to interface these computers to the Percom System-50 (SS-50) motherboard. Address: Percom Data Co., 211 N. Kirby, Garland, TX 75042 (Tel: 214-272-3421).

### Software

Text Formatter. WORD-C1 is a text processing program that accepts lines of text interspersed with lines of format control information and formats the text into a document. It also merges a text file with elements of a data file or mailing list, allows the date to be automatically inserted, has user-specified constants such as name and address, will send control characters to the printer, is compatible with text files prepared by the CP/M ED, and the system configuration can be set by on-line commands. \$85. Requires CP/M 2.2, and 60K RAM. Address: Micro Architect Inc., 96 Dothan St., Arlington, MA 02174.

Xerox 820 Software. An extensive selection of software for this machine is now available. Of special interest are Microspell, a spelling corrector; Postmaster, a flexible mail management and form letter program; Plink II, a linkage editor; and languages such as CBASIC, C Compiler, and advanced data management systems. Address: Lifeboat Associates, 1651 3rd Ave., New York, NY 10028 (Tel: 212-860-0300).

computes solutions to ac and dc circuits with resistors, capacitors, inductors, current sources, voltage sources, and controlled sources. The ac program has step function and oscilloscope-like graphics. For TRS-80 Model I, 16K Level. \$17.94. Address. Computer Heroes, 1961 Dunn Rd., East Liverpool, OH 43920 (Tel: 216-385-4570).

cP/M Utility. The DMM-1 Utility software diskette features the XDIR that displays directory file names in alphabetic order and shows file size. A disk usage summary is provided. It also reports the number of available file

names and space. The EXTRACT program lists a portion of a file with two label names, STRIP will remove the hex code from a PRN file and turn it into an ASM file, SORT will create a symbol table from an assembly done with ASM so that it can be listed with SID. CON-VERT changes all uncommented lowercase characters to upper case, while STATUS provides information on the current operating system such as memory available, TPA size, top of memory address, I/O assignments, etc. Single density 51/4" or 8" diskettes. \$35 plus \$1.50 shipping/handling. Address: Elliam Associates, 24000 Bessemer St., Woodland Hills, CA 93167 (Tel: 213-348-4278).

H8 BASEX. The BASEX compiler for the Heath H-8 system runs 10 times faster than similar BASIC programs and overhead is only 2K bytes for the execution routines. It includes a custom console driver, and commands to save and load on tape. The cassette is 1200 baud. Manual and cassette is \$33. Manual alone is \$8. It is also available for the TRS-80 Level II, Sorcerer, SOL, Poly 88, and Meca Alpha systems. It also comes on 5" North Star and 8" singledensity CP/M. Address: Interactive Microware Inc., Box 771, State College, PA 16801 (Tel: 814-238-8294).

6800/6809 Utilities. Super Sleuth operates with 6800/6809 systems and disassembles programs in a form suitable for changes and reassembly. Object and source code are provided. \$149 for 5" and \$150 for 8" diskette. Debug-68 and Debug-69 provide software emulation for the 6800 or 6809. A wide range of options are available to permit fast debugging of any assembly language program. In object code only. \$149 for 5", \$150 for 8". Address: Smoke Signal broadcasting, 31336 Via Colinas, Westlake Village, CA 91362 (Tel: 213-889-9340).

Model III SuperScript. This software enables the TRS-80 Model III to use SuperScript which features Directory and Kill files without losing text; pause while printing and insert text from the keyboard; serial drivers using the ETX/ ACK protocol for 1200 baud communications; drivers for the NEC5510, NEC5530, Daisy Wheel II, Lineprinter IV (Centronics 737), Epson MX80, and Diablo printers; custom serial/parallel drivers; and depending on the printer, superscript, subscript, underline, boldface, select 19/12 pitch, and slash zeroes. You can also enter a number of special characters (brackets, braces, carets, etc.). Works with TRS-80 Model I or III, 32K, one or more disk drives, lowercase modification, and Model I Scripsit. \$50 plus \$2 postage and handling. Address: Acorn Software Products, Inc., 634 North Carolina Ave., S.E., Washington, DC 20003 (Tel: 202-544-4259).

### ■ Audio Modules

### **Power Amplifiers**



### MOSFET

- Built-in heatsinks
- Encapsulated circuitry \* No external parts required

\* Five-year warranty

60, 120 and 240 watt amplifiers utilizing the latest technological advance in audio . . . the MOSFET. They provide faster slew rate and complete absence of crossover distortion. They are immune to thermal runaway, increasing long term reliability and eliminating the need for complicated protection circuitry

the need for complicated profession credity
Frequency response — 15 Hz — 100 KHz (-3 db). THD
(Typical at 1 KHz) — 0.005%. IM (60 Hz and 7 KHz
sinewave, 4:1 ratio) — .006%. S/N Ratio (DIN standard)
— 100 db Slew rate — 20 V/uS, Rise time — 3 uS. Input sensitivity/impedance - 500 MV/100k ohm. Output impedance — 4 ohms to infinity. Damping factor — 400. MOS120 60 watt MOSFET Amplifier (8 ohms) \$ 79.95 MOS200 120 watt MOSFET Amplifier (8 ohms) \$129.95 MOS400 240 watt MOSFET Amplifier (4 ohm), \$199,50

### Bipolar MODULES

\* Built-in heatsinks

Five-vear

### PERFORMANCE SPECIFICATIONS:

Frequency response — 15 Hz — 50 KHz (-3 db). THD (Typical at 1 KHz) — 0.1%. IM Distortion — 0.006% S/N ration - 100 db. Slew rate - 15V/uS. Rise time - 5 uS. Input sensitivity/Impedance: 500 Mv/100 Kohms. Dampng factor — 400. Power rated into 8 ohms (except HY400 rated into 4 ohms).

HY30 (15 watts RMS)	95
HY 60 30 watts RMS)	95
HY120 (60 watts RMS) 59.1	95
HY200 (120 watts)	95
HY400 (240 watts RMS)	95
FP480 "Bridges" 2 HY400s for 480 watts RMS 20.	00
NEW HEAVY DUTY SERIES. WITH PERMANENT SHOP	
CIRCUIT PROTECTION. Similar in size, features and po	
formance to bipolar modules	

HD120 (60 watts RMS) 89.95 HD200 (120 watts RMS) HD400 (240 watts RMS)

Rack-Mount Cabinet \$59.95



Attractive, rugged, professional 19' rack-mount cabinet for easy assembly of your ILP amplifier system.

Amplifier modules (2 of) mount on pre-cut back panel.

Power supply unit mounts inside chassis. Complete assembly and wiring is a breeze, taking about one hour! Specify which amplifier you will be using: HY120, HY200, HY400, MOS120, MOS200 or MOS400

### **Power Supply Units**

Circuit boards with all components plus TOROIDAL transformers (except PSU30 and 36). Toroidals are half the size and weight of conventional transformers; and are quieter and more efficient.

PSU50 (±25V) for 1 or 2 HY50	.95
PSU60 (± 35V) for 1 HY120	.00
PSU70 (±35V) for 1 or 2 HY120	.00
PSU75 (± 45V) for 1 or 2 MOS120	.00
PSU90 (±45V) for 1 HY200	
PSU95 (±45V) for 1 MOS200	
PSU180 ( ± 45V) for 1 HY400 or 2 HY200 89	
PSU185: ±55V) for 1 or 2 MOS200 95	
PSU36 (±20V) for 1 or 2 HY30	.60
PSU30 (±15V) for combinations of HY6/HY66 series	
a maximum of 100 mA or one HV67 22	.95

Electronics 901 Fuhrmann Blvd., Buffalo, NY, 14203 CALL (716) 849-0735 to order. Have your VISA or MasterCard ready. For information call (416) 787-1448 or circle reader number. Dealer/OEM enquiries (416) 787-1488. In Canada: Gladstone Electronics. Toronto.



### preamps and mixers

for every audio application!

These modules are complete in cases and include latest design clip-on edge connectors. Save you time and money and give excellent performance. All modules fully compatible with each other and with ILP power amplifiers and power supplies. Typical performance of all types include frequency response 15 Hz · 50 KHz, distortion typically less than 0.005% (at 1 KHz), and signal/noise ratio better than 80 db. Modules HY6 to HY13 measure 1<sup>34</sup> x <sup>34</sup> x 1<sup>36</sup> . HY66 to HY77 measure 3<sup>16</sup> x <sup>36</sup> x 1<sup>36</sup> . Complete connection data provided. All modules operate from ± 15V to ± 30V maximum, HY67 can only be used with PSU30 power supply unit. For easy mounting we recommend B6 mounting board (for modules HY6 - HY13) @ \$3.75; and B66 (for HY66 · HY77) @ \$4.75. These modules are so reliable they carry a 5-year replacement warranty!

HY6 Mono PreAmp. Mic/Mag. cartridge/
Tuner/Tape/Aux + Volume/Bass/Treble.
10 mA
HY7 Mono Mixer. To mix eight signals into one.
10 mA
HY8 Stereo Mixer. Two channels, each mixing five
signals into one. 10 mA \$24.95
HY9 Stereo Preamp. Two channels mag. car-
tridge/Mic + Volume. 10 mA \$26.95
HY11 Mono Mixer. To mix five signals into one +
Bass/Treble controls, 10 mA \$28.95
HY12 Mono Preamp. To mix two signals into one +
Bass/Midrange/Treble, 10 mA \$26.95
HY13 Mono VU Meter. Programmable gain. LED
overload driver (meter not included), 10 mA \$23.95
HY66 Stereo Preamp, Mic/Mag. cartridge/
Tape/Tuner/Aux + Volume/Bass/Treble/Balance.
20 mA \$48.95
HY67 Stereo Headphone Amplifler. Will drive head-
phones in the range of 4 ohm - 2K ohm, 80 mA \$49.95
HY68 Stereo Mixer. Two channels, each mixing 10
signals into one, 20 mA
HY69 Mono Preamp. Two input channels of mag
cartridge/Mic + Mixing/Volume/Treble/Bass.
20 mA
HY71 Dual Stereo Preamp. Four channels of mag.
cartridge/Mic. + Volume. 20 mA \$42.95
HY73 Guitar Preamp. Two Guitar (Bass/Lead) and
Mic +separate Volume/Bass/Treble+Mix.\$48.95
HY74 Stereo Mixer. Two channels, each mixing five
signals into one + Treble/Bass. 20 mA \$45.95
HY75 Stereo Preamp. Two channels, each mixing
two signals into one + Bass/Mid/Treble \$45.95
HY77 Stereo VU Meter Driver. Programmable
gain/LED overload driver, 20 mA \$36.95

**AUTOSOUND** Power Amp Module \$29.95



The kind of reliability and performance you have been waiting for in a 12V automotive power amplifier! Use as power booster or drive direct from tape-deck/preamp out. Like all ILP modules, the C15 power booster is encapsulated with integral heatsink, and guaranteed for 5 years. Features include: automatic switch on; selectable input level facility (700 mV or 3V rms); screwterminal connections; two hole mount; compact size (4 x 2 x 2") Output power continuous (typical) 15 watts rms into 4 ohms, freq response 15 Hz to 30 KHz ( - 3db), THD 0.1% at 10 watts. Use two for stereo applications.

GI	adsi	TON	E Elec	tron	ics	
901	Fuhrmann	Blvd.,	Buffalo,	New	York,	14203.

Name			
Address			
City		ate	Zip
Charge to (	) Visa	(	) Mastercard
Card #			
Enclosed (	) check	(	) money order for \$
Please send			

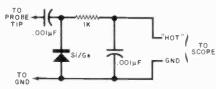


By Leslie Solomon Senior Technical Editor

### **Scope Demodulator**

Q. My oscilloscope will not respond at the frequency of my transmitter. Can you show me a simple probe that will allow me to see the modulation of the rig? I want to see when I start clipping, or if I am not modulating high enough. -Charles Pen, Mendicino, CA

A. Although commercial demodulator probes are inexpensive, this circuit will work, when closely coupled to the r-f

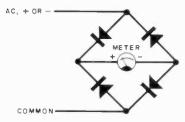


output of the transmitter. Do not make a direct connection to the transmitter antenna, but use the probe tip as a short antenna.

#### **Universal DC Meter**

Q. I have an old, but good, analog multimeter that I use for servicing appliances. Sometimes I measure ac and sometimes dc, but when measuring dc, I usually have to exchange the leads to avoid meter needle damage. I understand that I can use a bridge to enable the analog meter to measure ac and either polarity dc without changing the leads. Can you show me the circuit?—Alf Meek, Toledo, OH

A. The circuit you requested is shown below. It will enable your analog meter to measure ac and dc of either polarity as you desire, without moving the leads.



Keep in mind that the silicon diodes used in the bridge have a small voltage drop, so do not make exacting measurements unless you also introduce the missing voltage.

Have a problem or question in circuitry, components, parts availability, etc? Send it to the Hobby Scene Editor, POPULAR ELECTRONICS, One Park Ave., New York, N.Y. 10016. Though all letters can't be answered individually, those with wide interest will be published.

to come unuser. The superior of the superior o

-LASERS -PARTICLE BEAM WEAPON LHP-2 BEGINNER VISIBLE RED NON-HAZARDOUS OPTICAL
DEVICE Adjustable puise
LHP-2 PLANS \$7.00 LHP-2K KIT \$39.50 LHP-2 PLANS \$7.00 LHP-2K KIT \$39.5 LP-3/LRG-3 LASER PISTOL AND RIFLE COMBINATION — 7-24 wat of infrared energy LP-3/LRG-3 PLANS FLANS \$10.00 LGU-1 VISIBLE RED LASER GUN for holography, special effects, cloud writing, etc LGU-1

LGUT PLANS

C1-1 BURNING/CUTTING CO2 LASER — 10-40 watts continuous.

LC-1 BURNING/CUTTING CO2 LASER — 10-40 watts continuous.

LC-1 PLANS

RUB-1 WELDING/DRILLING RUBYIYAG LASER, intense red

PLANS

S15.00

MPS-1 HIGH POWERED PORTABLE ENERGY SOURCE FOR

MPS-1 PLANS

S8.00 MPS-1 KIT

SEQUENTY/PERSONAL PROTECTION

INF-1 /INF/NITY TRANSMITTER — Uses releptone lines for selective home or diffice listening while away on business or vacation.

INF-1 /INF/NITY TRANSMITTER — Uses releptone lines for selective home or diffice listening while away on business or vacation.

INF-1 /INF/NITY TRANSMITTER — Uses releptone lines for selective home or diffice listening while away on business or vacation.

S15.00

| State | Stat

Send for free calalog descriptions of above items, kirs and parts, plus hundreds more. We accept, Master Charge and VISA or when ordering send check or money order to:

SCIENTIFIC SYSTEMS DEPT. 01. BOX 716. AMHERST N.H. 03031

CIRCLE NO. 42 ON FREE INFORMATION CARD



MONEY • TIME • FREIGHT

QUALITY STEREO EQUIPMENT AT LOWEST PRICES.

YOUR REQUEST FOR QUOTA-TION RETURNED SAME DAY FACTORY SEALED CARTONS-

CUARANTEED AND INSURED

SAVE ON NAME BRANDS LIKE

JVC PIONEER KENWOOD TEAC SANSUI MARANTZ **TECHNICS** SONY

AND MORE THAN 50 OTHERS BUY THE MODERN WAY BY MAIL-FROM



BANK CARDS ACCEPTED 12 East Delaware Chicago, Illinois 60611 312-664-0020 800-621-8042

WE STOCK BAW, COLOR TV'S, VHS AND BETA VIDEO RECORDERS AND HOME MOVIES FROM ALL MAJOR HOLLYWOOD STUDIOS. SEND FOR FREE CATALOGI.

PEMEMBER, JAR'S POLICY IS TO MEET OR BEAT ANY PRICE

VIDEO

CHE WAS A INCLUDE
BUYER DO NOT SEND CASH PROCHE
BANK BEFORE PROCESSING SUPPING
ORDER WITH A 13,95 NINIMUM CHARGE
LES TAX ALL MERCHANDISE IS BRAND
SED.

AUDIO MINIMUM ORDER 12 TAPES

# PLUG IN to the savings!

SPECIAL SPEAKER ISSUE

Get Stereo Review and Popular Electronics at whopping discounts!

Stereo Review is the musiclover's best friend. Equipment evaluations help you select the best audio gear for your needs. Reviews of important recordings in every category of music help you select the best to build your library at the least cost. Columns by experts help you understand the music industry, the ins and outs of tapes and equip-


Order one or both magazines. Just complete and return the postagepaid order card today!

ment and the technical side of

audio.

With this special introductory offer, you can save up to 40% off the full one-year subscription price of **Popular Electronics**...and a big 50% off on a year of **Stereo Review!** 

Popular Electronics is the magazine for the serious electronics buff. Its scientific tests by Hirsch-Houck Laboratories help you select audio equipment. Articles help you with electronics experimenting, DX listening, video and personal computing. And the do-it-yourself electronics projects plans are the best anywhere! It's no wonder Popular Electronics is the world's largest selling electronics magazine!







ATARI® 400. \$.3	359
Atari 830 Acoustic Modern	\$159
Atgri 825 80 Col. Impt. Ptr.	\$569
Atari 16K Ram Mem, Mod	\$79
	\$69
Atari 810 Disk Drive	\$439
	Atari 825 80 Col. Impt. Ptr. Atari 16K Ram Mem. Mod. Atari 410 Prog. Recorder

M PACH	
HP-85	
\$2189	
NEW ON PRICE	

New HP-125 CP/M' based. \$2,589

HP-83 \$1600

### HP-85 Accessories

in our interesting
51/4 Dual Master Disk Drive List S25(1)\$2025
51/4 Single Master Disk Drive List \$150.0\$1275
HP-85 Application pacs standard List 595 \$85
Serial (RS232C) Interface Mod. List \$395 \$355
GP10 Interface Module List \$495 \$389



more memory built in. List \$325

\$249

**HP-41C** List \$250 \$189

HP-41CV Printer st \$385 HP-41CV Quad Mem. . . \$289.00 .\$83.95 HP-41CV CardReader \$167.95 HP-12C HP-11C \$127.00 \$115.00 \$117.95



(800) 448-5259

In N.Y. call: (315) 475-6800 Prices do not include shipping by UPS.

All prices and offers subject to change without notice

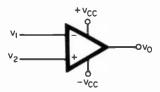
CIRCLE NO. 39 ON FREE INFORMATION CARD

# FUNDAMENTAL

By Walter Buchsbaum

### Operational Amplifier Fundamentals

THE op amp is basically a high-gain amplifier with negative feedback. Reduced gain, increased bandwidth, improved stability and a variety of different amplifier functions are made possible by proper choice of the feedback ele-



$$V_0 = G_1V_1 + G_2V_2$$
  
Ideal:  $G_1 = -G_2$ 

Fig. 1. These are the standard basic connections for an op amp.

ment. Figure 1 shows the basic op amp connections and the gain (G1,G2) relationship of input and output voltages.

### Op Amp Parameters.

Open-Loop Gain. Usually stated at dc or as graph of gain versus frequency.

Input Impedance. Accurately stated as parallel RC network, it is often stated as resistance only.

Input Offset Voltage. The ratio of output error and theoretical gain at a fixed feedback resistance. Can often be reduced to zero by adjustment of a trimming potentiometer.

Common-Mode Rejection (CMRR). Measures op amp's rejection of signals common to both inputs. The

ratio is expressed as  $V_c/V_o$ . (Fig. 2.)

Bias Current. The current from an infinite source impedance that will drive the output to zero.

Difference Current. The difference in bias current between the op amp's two input terminals.

Full Power Response. Sine-wave output at maximum frequency, unity gain and specified distortion into the rated output load.

Settling Time. Period from step voltage input until output reaches specified error range of its final value.

Slew Rate. The maximum rate of change of the output voltage in response to a step input, usually given as volts per microsecond.

Basic Op Amp Circuits. Five of the most elementary applications of op amps are shown in Fig. 3.

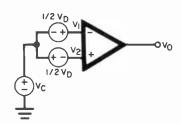
Inverting Op Amp. Provides an output directly related to the ratio of the input and feedback resistor. Output is inverse

Noninverting Op Amp. Polarity of input and output are the same, but amplitude is not a simple resistance ratio.

Voltage Follower. Basically used for impedance transformation, with unity

Summing Op Amp. Utilizes the highimpedance input to connect several signals together with very low current.

Integrator. Uses frequency dependent feedback elements. Although a single



Nonideal:  $G_1 \neq -G_2$ Therefore  $V_D = V_1 - V_2 = Difference V$  $V_C = {}^{1/2}(V_1 + V_2) = Common-Mode V$  $G_D = Gain when <math>V_C = 0$  $G_{C} = Gain when V_{D} = 0$  $V_o = G_D V_D + G_C V_C$ 

Fig. 2. Illustrated here are the basic op amp input parameters.

capacitor is shown, more complex RC networks can be used to provide specific characteristics. By cascading such op amps it is possible to implement various functions, including inductance effects and active filters.

Practical Op Amp Applications. The inverting op amp of Fig. 3A is used when we want a stable amplifier with fixed gain, such as that used to indicate remote temperature from a kiln described in the November 1981 issue of POPULAR ELECTRONICS.

A good example of the utilization of the voltage follower of Fig. 3C was illus-



WK-7	COMPLETE IC INSERTER/EXTRACTOR KIT

### INDIVIDUAL COMPONENTS

MOS-1416	14-16 PIN MOS CMOS SAFE INSERTER
MOS-2428	24-28 PIN MOS CMOS SAFE INSERTER
MOS-40	36-40 PIN MOS CMOS SAFE INSERTER
EX-1	14-16 PIN EXTRACTOR TOOL
EX-2	24-40 PIN CMOS SAFE EXTRACTOR TOOL

CALL YOUR LOCAL OK DISTRIBUTOR FOR FURTHER INFORMATION




HEATHKIT CATALOG

Discover the newest in electronics for your home and business...

Computer hardware and software
 Self-study educational courses
 Precision test instruments
 Computerized weather instruments
 Complete Solar Hot Water Systems
 Automotive and

home energy savers • Color TVs and video accessories • Fine stereo high-fidelity components • Amateur radio gear

...all in easy-to-build, money-saving kits.



### Send for the all-new, free Heathkit Catalog today!

104 pages describe over 400 exciting kits for your electronics hobby.

If coupon is missing, write Heath Company, Department 010-862. Benton Harbor, MI 49022

Please send my free Heathk I am not currently receiving of Mail to: Heath Co., Dept. 01 Benton Harbor, MI	one. 0-862
Name	
Address	
City	State
CL-754	Zip

### fundamental facts

trated in the same issue on page 48, where a simple RC network at the input to the op amp resulted in a first-order active filter, used for bass boosting.

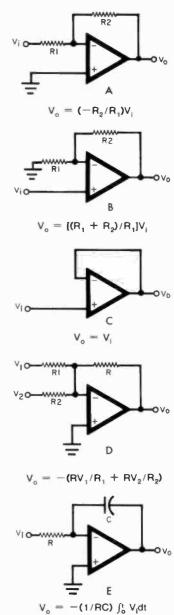


Fig. 3. Op amp applications:
(A) Inverting; (B) Noninverting;
(C) Voltage tollower;
(D) Summing; (E) Integrator.

The voltage summing circuit of Fig. 3D can be used in audio mixing applications, as described in the December 1981 issue in "Experimenter's Corner." Here the two potentiometers of a joystick are the two series input resistors to the inverting op amp, mixing two audio signals.

Op amp integrator circuits are used in all types of analog-to-digital converters where they generate the ramp which converts voltage into an analogous time period.

# Now, make your phone do more, faster, for less!

Bell invented the telephone. Now Dictograph controls it.

The new PCM-30

Dictograph—the Canadian communication specialists since 1902 who invented the intercom, the hearing aid and the smoke detector now presents the Phone Controller, the ultimate low price telephone control system that saves you work, time and money.

Here's how to teach your old phone new tricks.

Multi-function timing system. When was the last time you made a five minute phone call that took half an hour? Now, The Phone Controller puts you in control. The built-in digital clock also times your calls to help you keep them short.

Reach a busy signal?
Meant to call back and forgot? The Phone
Controller does it for you, redialing every 60 seconds until your call is answered.

Memory Dialing. At the touch of a single but on, reach up to any one of 30 frequently called people. Dials fast in Touch Toile® or rotary dial pulse. Local or long distance. Emergency Numbers. Friends, Suppliers, Numbers where your babysitter or your children may reach you when you are out. Coilverts any rotary dial phone to fouch without phone company charges.

Hold Button. Places callers or, hold, even on ordinary house phones. More secure than the old "hand-over-the-mouthpiece" method.

Monitor Speaker. To dial, there's no need to lift the receiver until you hear your call answered. No answer? The Phone Controller disengages the line automatically. Even lets others in the room listen in, when required.

Electronic Flocom Lock.
Steps unauthorized users. Keeps private numbers private.



A Whole Lot
More! Back Space
Erase corrects errors

with jutine halling • Palise Certifi • Disk Ibp or Wall Mounted • Simple Indexing System • Easy to Program Juning similar English language logic • Instant Call Cancelling • Compliter Access — in to leading to be memory location— into particle with Private Long Durance • Compatible with Private Long Durance Services, Back-up battery maintains functions during power outages • Touch Sensitive Dral Pad • Ulliand CSA Approved • FCC and Bell Approve i • Quick service of it's ever needed, And more.

**Easy Installation.** For single the phones, just plug into modular jack. For Multi-line phones,

(1) n. tall it yourself with Universal 100 Ach: ten (a. \$39.95 or (2) have Bell install.

When ordering, specify if for single or multi-line installation.



Low. Low

All this and more for only \$119.95. Buy 1 with a friend and get 2 for \$199.95 (prices slightly higher in Canada). This is a special offer for this issue only. Complete 90 day Parts and Labour Warranty direct from Dictograph. You're buying direct from the manufacturer and we back you all the way.

Woney Back
Guarantee. We're so
sure you'll be delighted
we offer you the use of The
Phone Controller for 15 days. If
you're not completely satisfied
with its time and money saving
features simply return it, within
15 days, in its original carton and
in new condition for an immediate
refund, including shipping both ways.
You have everything to gain! Over
60,000 already in use around the world.

### Limited Offer - order direct from the manufacturer

In USA call toll free: 1-800-828-1801
In Canada call toll free: 1-800-268-9055

Charate Country ITSA, MAJTERCARD on AMERICAN EXPRESS account. Mail one of the characteristic currence at the characteristic proceeding the one of the characteristic procedure.

NY. & Ontario residents

add sales tax.

□ Sight he

□ Milhing.



### DICTOGRAPH USA

USA mail order address: 4401 Walden Ave., Lancaster, H.Y. 14086 Canada mail order address: 55 Estate Dr., Scarborough, Ontario M1H2N2

### SOLID-STATE DEVELOPMENTS

By Forrest M. Mims

### The New Power FETs

TUST as CMOS integrated circuit technology is making major inroads into traditional TTL territory, a new generation of superior field-effect transistors (FETs) is beginning to replace conventional bipolar (pnp and npn) transistors in many applications. It's important to understand the operation of these new power FETs because they are turning up in many new power supplies and switching circuits. A FET may even solve some of your own circuit design problems.

The new power FETs are collectively known as VMOS devices, a name whose origin is somewhat confusing and requires an explanation. MOS, of course, means metal-oxide-semiconductor (or silicon) and refers to the mechanical structure of a FET having an insulated

gate.

Thanks to the silicon dioxide film between the gate electrode and the device's silicon channel, MOS field-effect transistors or MOSFETs have a much higher input impedance than junction FETs and bipolar transistors. The vulnerability of the gate's thin insulating film to damage from static electricity is the chief drawback to MOS-

FET technology.

The V in VMOS originally referred to vertical-groove MOS technology, an integrated circuit structure pioneered several years ago by American Microsystems, Inc. In this process V-shaped grooves reduce the size of transistors and permit higher component packing densities than the conventional flat, two-dimensional approach. The V-grooves are etched into the silicon, and aluminum gate electrodes are deposited on their walls. A VMOS transistor therefore requires less chip area than a conventional MOS transistor having the same gate area.

Though the VMOS process was originally intended to provide integrated memory chips with high component densities, it was soon learned that the tech-

SILICON DIOXIDE INSULATION
SOURCE

GATE

DRAIN

N+

CURRENT
FLOW

SILICON

P

Fig. 1. Geometry of a conventional MOSFET.

nology is well suited for power applications. This is because the VMOS geometry gives faster switching speeds and much lower channel resistance than conventional MOSFETs.

These advantages are related to the stacked arrangement of the source, gate and drain and not the presence of the V-groove. In conventional MOSFETs, the current flow is lateral (across the silicon) while in VMOS structures, the flow is vertical (through the silicon). The vertical configuration provides a much shorter current path, hence switching speed is much faster. The vertical arrangement also simplifies heat sinking since the bottom of the chip doubles as the device's drain.

The advantages provided by the verti-

cal geometry of the VMOS structure soon led to the development of vertical-structure MOS transistors without a V-groove. These transistors were also dubbed VMOS devices, hence the confusion over the name VMOS.

Now that the namenclature is behind

Now that the nomenclature is behind us, let's compare the various MOS and VMOS structures more closely. Then we'll look at a few VMOS circuits.

Comparing VMOS Structures. Figure 1 shows the construction of a standard MOSFET transistor. Note how the source-to-drain current flows laterally through the transistor. The length of the channel region between the source and drain is responsible for the relatively high on resistance of this structure. The fact that all the contact electrodes are on one side of the chip imposes design constraints and restricts maximum power capability due to the difficulty of extracting heat generated in the chip.

Figure 2 shows the construction of a basic VMOS transistor. As in a standard MOS transistor, current flows through the p-type channel region when a voltage is placed on the insulated gate electrode. The silicon dioxide layer between the metal gate electrode and the p-type region acts as the insulator.

The V-groove can introduce both mechanical and electrical stresses which

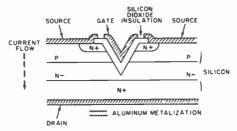


Fig. 2. Geometry of the VMOSFET.

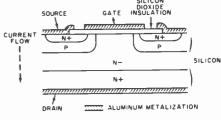


Fig. 3. Geometry of the DMOSFET.

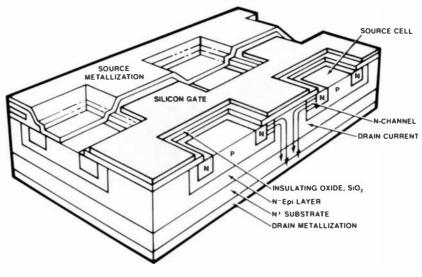


Fig. 4. A detailed pictorial view of Motorola's TMOSFET transistor cell structure.

limit the power handling capability of VMOS transistors. An alternative is to eliminate the V-groove as we observed earlier and utilize the structure shown in Fig. 3. The latter is sometimes called DMOS after double-diffused MOS. In both DMOS and VMOS, the current flows vertically through the transistor from source to drain.

To achieve high power capability, many VMOS or DMOS cell patterns are formed on a single chip. International Rectifier has introduced a series of DMOS transistors having hexagonal cells which it calls the HEXFET. Motorola DMOS transistors have square cells and are called TMOS devices. Siemens also makes a series of square-celled DMOS transistors which it has designated SIPMOS. Many other variations of the VMOS/DMOS structure have been introduced by other companies, but all rely upon vertical current conduction through the transistor.

Figure 4 is a pictorial view of Motorola's TMOS power MOSFET. Note the arrows denoting the direction of current flow which give rise to the TMOS label. The four cells shown in the figure are replicated many times across the surface of the chip to provide hundreds of parallel DMOS cells. The actual cell count may exceed 100,000 per square inch!

Figure 5 is a microphotograph of the surface of a TMOS transistor chip revealing a pattern of hundreds of individual DMOS cells. The large size of the chip explains its high power capability. The square regions on either side of the chip are the gate and source contacts. The chip's substrate is the drain. The chip is shown on a header in Fig. 6.

Advantages and Disadvantages of VMOS/DMOS. It is important to understand the relative advantages and disadvantages of the new generation of vertical-current MOS transistors. Here are some of the advantages:

1. Their high input impedance and




Fig. 6. The TMOS chip atop the metal header. (Motorola)


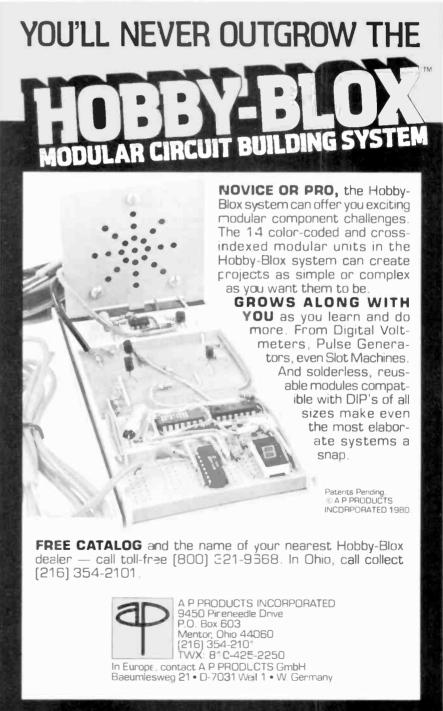


Fig. 5. A photomicrograph of Motorola's TMOS transistor chip.





You know the problem. Station fading...picket fencing...generally poor and frustrating FM car radio reception in the country and suburbs. We've ended all that with our great little space-age Stereo Expander devices. Hooked up between the radio and the broadcast antenna, they create a tremendous boost in sensitivity—over 15 dB—bringing in far-away FM stations sharp and clear. Simple, effective. Model ASC-100 hides completely out of sight; Model ASC-100DX mounts neatly anywhere underdash, has an off switch when the boost isn't needed.

### the antenna specialists co.

a member of The Allen Group Inc.




1, 43° E. Bid Avenue Cleveland OH 4410t International Div. 2,000 Shames Dr. Westbury L.I. New York 11590 Clinida, A.C. Samponds & Son. Ltd.

CIRCLE NO. 5 ON FREE INFORMATION CARD

# STEREO CATALOG and FM DIRECTORY

Get all the newest and latest information on the new McIntosh catalog. In addition you will receive an FM station directory that covers all of North America.











1	McIntosh Laboratory, Inc.	PE	ı
Ī	East Side Station P.O. Box 96 Binghamton, N.Y. 13904		I
ì	Binghamton, N.T. 13304		i
			Ţ
	NAME		
	ADDRESS		1
ĺ	CITYSTATEZIP		i
			U

If you are in a hurry for your catalog please send the coupon to McIntosh. For non rush service send the Reader Service Card to the magazine.

### solid-state developments.

low voltage drive requirements make VMOS/DMOS transistors easy to drive and interface.

- 2. The "on" resistance can be as little as a few tenths of an ohm.
- 3. Nanosecond switching speeds are possible.
- 4. Since drain current decreases as chip temperature rises, they are more thermally stable than bipolar transistors.
- 5. They can be connected in parallel without special design procedures or constraints.
- 6. Up to hundreds of volts and tens of amperes may be safely switched.
- 7. They may be operated as both switches and linear amplifiers.

VMOS/DMOS transistors have two principal drawbacks:

- 1. They require special handling due to their susceptibility to electrostatic discharge.
- 2. They require more processing steps than other power transistors and, therefore, are more expensive.

some Simple Circuits. Figure 7 shows an ultra-simple lamp dimmer designed around a Siliconix VN67 VMOS transistor. R2 controls the voltage on the gate of the VN67. This permits the VMOS FET to be operated over a range of full off to full on, thus providing a linear light dimmer controlled by a single potentiometer. For best results, V<sub>DD</sub> should be from 6 to 12 volts.

The circuit in Fig. 7 works well, but is inefficient because the VMOS transistor

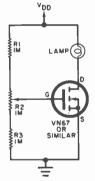


Fig. 7. A simple, straightforward linear lamp dimmer circuit.

dissipates considerable power even when the lamp is dimmed. An alternative approach is to drive the lamp with variable width pulses from a simple CMOS 7555 oscillator as in Fig. 8.

In operation, the 7555 switches the VN67 full on and full off. When the switching rate exceeds several tens of hertz, the lamp appears to be on continuously to the human eye. By varying the pulse rate, and thus the width, the lamp may be dimmed or brightened.

The circuit can be controlled by adjusting RI or CI or both RI and CI. Note how the VN67 is connected directly to the 7555 output pin with no coupling capacitor or pullup resistor. This illustrates the simplicity of driving a VMOS transistor.

Figure 9 shows an ultra-simple lamp

flasher designed around a VN67 and a two-gate CMOS oscillator. The enable input to the oscillator permits the flash-

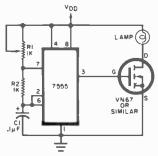


Fig. 8. Schematic of a VMOS light dimmer circuit.

er to be started or stopped by a logic signal or a mechanical switch.

The pulse rate is controlled by RI and CI. For a very slow on-off cycle, increase CI to 10 or more microfarads.  $V_{DD}$  should be from 6 to 12 volts. As in the previous circuit, this application also demonstrates the ease of interfacing a VMOS transistor to a CMOS gate.

Other Applications for VMOS. The three circuits presented here are merely representative of what can be done with VMOS transistors. Many other applications are possible, and I plan to present additional ones in a future "Experimenter's Corner." If you wish to experiment on your own, most VMOS manufacturers publish application notes that will help get you started. A good book on

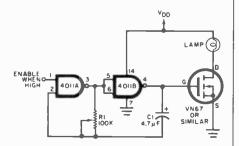


Fig. 9. Pulse-modulated light flasher circuit.

the subject has been written by Robert Stone and Howard Berlin. It's called Design of VMOS Circuits with Experiments (Howard W. Sams, Inc., 1980).

Several of the major VMOS/DMOS power transistor makers are mentioned in this column. Obtaining actual transistors, however, may pose somewhat of a problem unless you can find an electronics distributor willing to order them for you.

I have obtained VN67's and VN10's, two Siliconix VMOS power transistors, from Radio Shack. It seems that sales of these devices are relatively low, apparently due to a lack of published circuits suitable for experimenters. This situation should eventually change as more circuit designers and hobbyists discover the impressive advantages of VMOS/DMOS power FETs.



If you're one of the millions who have bought a Shure V15 Type III, M97 Series, M95 Series, or M75 Series phono cartridge, we have a way of making it perform better than it ever has before. It's the Shure Hyperelliptical (HE) upgrade stylus (needle) series. We've taken all the high trackability/low distortion benefits of the HE stylus tip (first introduced on the famous V15 Type IV), and put them into styli that will match perfectly with your cartridge, for an audible improvement in your system's sound at an absolutely minimal cost to you!

Upgrading your phono cartridge with an HE replacement stylus will give a large return on a very small investment. You already own a phono cartridge with proven performance; now you can get even better performance from that same cartridge. Ask your dealer for the Shure HE replacement stylus that's right for you, and take advantage of the ROI factor.



Shure Brothers Inc., 222 Hartrey Ave., Evanstor, IL 60204 In Canada: A. C. Simmonds & Sons Limited Manufacturer of high fidelity components, microphones, speakers, sound systems and related circuitry.

### EXPERIMENTER'S CORNER

By Forrest M. Mims

### A Pulse-Frequency Modulated Infrared Communicator

If you've ever built and operated an amplitude-modulated lightwave communicator, you were probably impressed with both the simplicity and high-quality sound transmission of the system. Several such projects have appeared in POPULAR ELECTRONICS since 1970.

This magazine's first voice-modulated laser communicator was described by C. Harry Knowles in a May 1970 cover story. Harry's breakthrough project used a low-power helium-neon laser he offered for a bargain price of only \$50.50 postpaid! Harry's company, Metrologic Instruments, Inc. (143 Harding Ave., Bellmawr, NJ 08031) has since

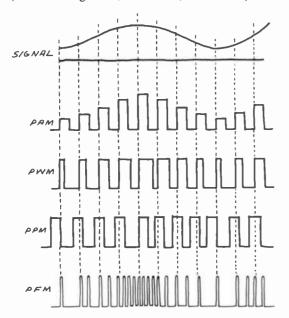


Fig. 1. Waveforms of pulse-modulation techniques.

become a leading manufacturer of HeNe lasers and related products.

The first infrared LED communicator described in POPULAR ELECTRONICS also made the cover. The system was called the Opticom, and it was designed primarily by H. Edward Roberts and described by Ed and me in the November 1970 issue. Incidentally, a kit version of the Opticom was one of the first products offered by MITS, Inc., the company that introduced the ALTAIR 8800 microcomputer (and the S-100 bus) in 1975.

This column has described many amplitude-modulated LED communicators over the years. See, for example, the April, May and June 1980 installments. Also see the May 1980 "Project of the Month." (Try your library if you don't happen to have these back issues.)

Amplitude modulation is ideal for ultra-simple lightwave links through either fibers or free space. In free-space systems, however, amplitude modulation is susceptible to noise from both artificial and natural light sources. Furthermore, the transmission range controls the volume of the receiver's audio output unless some form of automatic gain control is provided. Finally, the average power consumption of an amplitude-modulated system is high since the LED or injection laser source is continuously biased.

All these objections can be overcome by selecting one of the various forms of pulse or digital modulation. Though pulse modulation requires more complex transmitter and receiver circuitry than amplitude modulation, its advantages are significant. They include a very high degree of noise immunity, low average power and duty cycle of the optical source and simplified multiplexing.

**Pulse Modulation Methods.** There are several major pulse-modulation methods suitable for lightwave communications (Fig. 1). Here is a brief description of each method:

Pulse-Amplitude Modulation (PAM). In this modulation scheme the amplitude of the pulses is directly proportional to the amplitude of the modulating signal. PAM is closely related to amplitude modulation in that PAM can be achieved by simply sampling, at a uniform interval, brief segments of an analog signal. An obvious application of PAM is in the transmission of two or more signals over a single light-wave channel.

Pulse-Width Modulation (PWM). This is also known as pulse-duration modulation (PDM). The duration of individual pulses within a pulse train is made proportional to the amplitude of the modulating signal.

Pulse-Position Modulation (PPM). Here the amplitude of the input signal controls the relative position of individual pulses in a pulse stream. Unlike PAM and PWM, all the pulses in PPM have precisely the same amplitude and duration. This means the PPM receiver can be optimized for the processing of identically shaped pulses. This gives a higher degree of noise immunity than that provided by PWM and

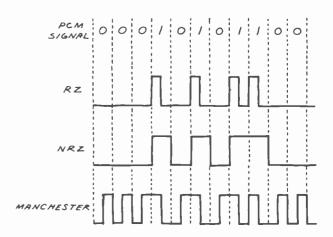


Fig. 2. Three pulse-code modulation formats.

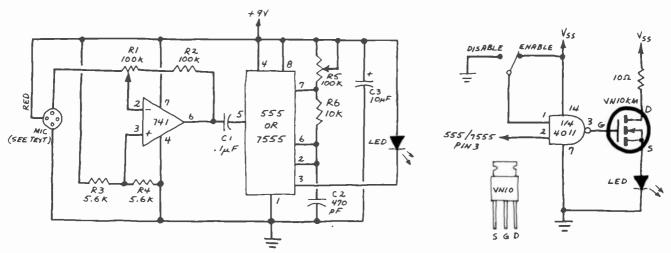


Fig. 3. Schematic of voice-modulated PFM infrared transmitter.

Fig. 4. Led power booster for PFM infrared transmitter.

especially PAM. Another advantage is that high peak power optical sources such as injection lasers can be used to full advantage.

The detection of PPM pulses by a receiver may require synchronization with the transmitter. This implies the necessity to transmit a clock signal along with the data or on a separate channel.

Pulse-Frequency Modulation (PFM). This modulation method resembles that used in FM radio in that the transmitter emits a steady train of pulses called the carrier. Information is superimposed on the carrier by altering the frequency of the pulses.

Detection of PFM is straightforward since, unlike PPM, no clock signal from the transmitter is required. Since the pulses have uniform duration and intensity, PFM offers many of the same advanatages of PPM. PFM is particularly well suited to audio bandwidth light-wave links.

Later in this column we'll assemble and evaluate a PFM LED communicator. First, however, I want to explain briefly the most important form of pulse communications.

**Digital Pulse-Code Modulation (PCM).** All the pulse modulation methods described thus far require that such critical pulse parameters as amplitude, duration or position be altered in response to an analog signal. PCM is a true digital modulation method which involves the transformation of an analog signal into its binary equivalent.

Voice, for example, is sampled at a sufficiently fast rate, and the amplitude at each sample point is converted into a binary word by an analog-to-digital converter. The binary

word is then transmitted in serial form a bit at a time.

In PPM, PFM, and PCM, the shape of each pulse is identical. PCM, however, offers two significant advantages over PPM and PFM. First, the pulses remain fixed in time, and a pulse is either absent or present. This greatly enhances the noise immunity of the signal. Second, the predictable spacing between pulses greatly simplifies time division multiplexing. The major disadvantages of PCM are system complexity and bandwidth limitations.

Several pulse formats are used to implement PCM, the most important being return-to-zero (RZ) and non-return-to-zero (NRZ). A binary signal is either high (1) or low (0). A pulse, therefore, represents binary 1 while the absence of a pulse denotes binary 0.

Figure 2 shows three pulse formats. In the RZ mode, all bits return to zero before the next bit is transmitted. In the NRZ mode, a 1 remains high and a 0 remains low for the duration of the bit transmission interval. This means two consecutive 1 bits merge into a pulse having twice the duration of an individual bit position.

The RZ format is more efficient than the NRZ format since only half the time is required to transmit a single bit position. Both the NRZ and RZ modes require synchronized clocking at both the transmitter and receiver.

The Manchester format is a modification of the RZ format in which half of every bit position is denoted by a pulse. If the bit position contains a 0, the first half of the pulse is low and the second half is high. If it contains a 1, the first half is high and the second half is low.

Manchester coding eliminates the need for a separate clock

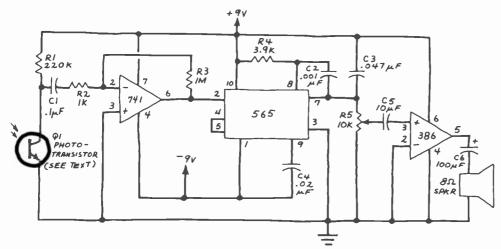


Fig. 5. Schematic of the receiver for the PFM infrared communication system.

### Micromint will put both a computer development system and an OEM dedicated controller in the palm of your hand for only \$195

**Z8 MICROCOMPUTER** 

- · On board tiny BASIC interpreter
- · Parallel and serial I/O ports.
- 6 interrupts.
- **RS-232 CONNECTOR**
- · Just attach a CRT terminal and immediately write control programs in BASIC.
- 4K BYTES OF RAM
- Z6132 4K X 8 low power quasi-static RAM. EPROM pin compatible.
- SWITCH SELECTABLE BAUD RATES
- 110-9600 BPS
- **FULLY EXPANDABLE**
- Data and address buses available for 124K memory and I/O expansion.
- 2 onboard parallel ports.
- 7.3728MHZ crystal for fast control operations. JUMPER SELECTABLE MEMORY OPTIONS
- 4K RAM, 2716 or 2732 EPROM operation. LOW POWER
- Consumes only 1½ WATTS at +5, +12 and -12V

Optional power supply (+5, + 12 and -12V) \$35.

**OLYMPIC** 

Please include \$4 for shipping and handling. Z8 is a trademark of Zilog Inc

Call Toll Free: 1-800-645-3479 (In N.Y. State Call: 1-516-374-6793) For Information Call: 1-516-374-6793

MICROMINT INC 917 Midway Woodmere, N.Y. 11598



216 S. Oxford Ave. Los Angeles, CA 90004 (213) 739-1130 PHONE ORDERS: TOLL FREE out of Cal 800-421-8045 in Calif. 800-252-2153



As featured in

Ciarcia's Circuit Cellar.

July and August 1981.

Byle Magazine,



#### HEWLETT apple computer PACKARD APPLE COMPUTERS - II & III Retail Your Cost 3250.00 2595.00 18K-32K-48K-84K-128K

HP-83 Microcomputer 16K Exp. mem. module Graphics plotter 7225 Personality mod. for 7225 26318 Impact printer, hvy duty Dpt. 020 for 26318 8 disk drives to choose from	2250.00 295.00 2450.00 750.00 3950.00 150.00	1795.00 259.95 2089.95 679.95 3295.00 129.95	Orive with controller DOS 3.3 and others 80 column cards. VisiCalc and more and more We have the best prices on Apple computers in America - "CALL US!"  SEIKO (USA) WATCHES-(Limited Current models & MORE! Offer!)
82902S 9895A B" dual drive Graphics tablet 9111A	1300.00 6850.00 2050.00	1149.95 5595.00 1699.95	These models guaranteed by Seiko anywhere Wour within USA Retail Cost
MP-41CV 2.2K bytes of memory HP-41C Calculator Card reader for 41CV/41C Printer for 41CV/41C Optical wand for 41CV/41C	325.00 250.00 215.00 385.00 125.00	259 95 188,95 168,95 284,95 97,95	FJ113 Divers weatch, 300 ft; S/S 195,00 79.95 YH006 Ladies quertz LCO, gldtne 295,00 79.95 YH002 Ladies quertz LCO, gldtne 250,00 74.95 YH016 Ladies quertz LCO, gldtne 225,00 69.95 YH003 Ladies quertz LCO, sivrtne 215,00 69.95 And many more-compare our prices with the
Quad Ram = 4 mem, mods, Memory mod, for 41C HP-97 Programble printer	95.00 750.00	84.95 26.95 579.95	CGSIO Rearrast Seiko dealer. We will beat Your MATCHES any price Cost

ı	memory mog. rgt -10	20,50		
	HP-97 Progrmble printer	750.00 579.95	COSIO WATCHES	We will beat Your
	HP-67 Progrmble calculator	375.00 297.95	CA 90 Calc/stopwch w/alarm & mo	rel on Casio 44 95
	HP-34 C Programble scientific	150.00 117.95	CA 901 Calc/stopwch w/alarm.all me	rtal watches! 59.95
۱	HP-38C Progrmble business R/E	150.00 119.95	W 100 Divers stopwich 300 ft wir ra	
	HP-32E Advenced scientific	55.00 48.95	W 150C Divers stopwich 300 ft wir fe	s S/S case 48.95
	HP-37E Business management	75.00 58.95	W 150 Divers stopwich 300 ft wtr re	s all meta 53.95
ł	Texas Instrum	ents-	MATTEL INTELLIVISION	Retail \$325 00
	TI-99/4 A Home Computer-	Retail Your Cost	Most enimated TV game	Y/C:\$239.95

TI-99/4 A Home Computer-NEW KEYBOARDI Retail Your Cost \$950.00 \$ 359.95

We carry a large inventory of software, & accessories MANY NEW ITEMS FROM SONY—
AT DISCOUNTED PRICESI
PAPER TIGER EPSON DIABLO SANYO
CORVUS OHIO SCIENTIFIC & etc., etc., etc. TI-59 Progrmble calculator 295.00 TI-58C Progrmble calculator 130.00 PC 100C Printer/plotter for 59/58 225.00 149.95

NEW! Calculator Watch w/Alarm TI 810-11 Meny features & 1 yr guarantee from TI Ti 584-11 Alarm Chron, Dual Time Zone 29.95 AMDEK(Leedex) Quality Monitors 12" B/W, 12 MHz 179.00 139.95 12" Green, 12 MHz 199.00 174.95 12" Green, 18 MHz 249.00 199.95 13" Color, NTSC comp. 449.00 339.95 19.95 ATARI Computer Retail Your Co. 400 SPECIAL PRICE! 16K 595.00 339.95 Color I input, audio amp & speaker II 13" Color, ABG input,

Color II

PECIAL PRICE! 15K
No lenguage inc., opt'l basic,
1080.00 759.95 atari' **VIDEO** TAPES

TV GAME m 3 tapes/Mixed O.K. SONY L500, 2 hr \$11.89 L750, 3 hr 14.69 Retail \$225.00 Your Cost: \$137.95 RCA VK250, 6 hr 13.95

hi res graphics, speaker All goods subject to availability, this ad supercedes all previous ads, we are not responsible for typographica errors, we will meet or best any advertised price if ou competition has the good on hand. All inhums they & handling \$4,95. All orders subject to verification and acceptance.

#### CIRCLE NO. 44 ON FREE INFORMATION CARD

### experimenter's corner.

channel. Like the NRZ format, however, it requires twice the time space of the RZ format.

In a typical, practical PCM system, one second of voice requires 8000 samples of eight bits each for a total of 64,000 bits/second. Two voices require twice this figure or 128,000 bits/second. The two signals can be multiplexed onto the same channel by placing the individual bits in each voice signal in unique time slots within discrete pulse windows of the

**PCM** greatly simplifies multiplexing. One established channel frequency, for example, is 44.736 megabits/second (the T3 rate). This permits the transmission of 672 voices over a single channel. The actual information content is 64,000 X 672 or 43.0008 Mbits/sec. The remaining bits provide demultiplexing information for the receiver.

A Pulse-Modulated Communicator. Now that we've reviewed the different pulse-modulation methods, let's assemble a working system. Since pulse-frequency modulation is particularly easy to implement with low-cost components, we'll build a PFM infrared transmitter and receiver.

Figure 3 is the circuit for a straightforward PFM transmitter designed around the popular 555 timer IC. The 7555 CMOS version of the 555 can also be used. In my experience the 7555 gives better performance.

In operation, the 555 oscillates at a center frequency determined by the time constant of R5 and C2. Typically the center frequency is 40 kHz. Low-level audio signals appearing at the microphone are amplified by the 741 and passed into the modulation input of the 555 where they alter the chip's oscillation frequency. The pulse-frequency modulated signal appears at pin 3 where it is used to drive an infrared LED.

For best results, use an electret microphone (Radio Shack 270-092 or similar). A crystal microphone may also be used.



Better quality op amps can be used in place of the 741 to give a lower transmitted noise level. The LED can be any GaAs, GaAs:Si or AlGaAs infrared emitter. For high power operation, select one of the new super LEDs made from AlGaAs such as Xciton's XC880 series or General Electric's F5D1/ F5E1 series. See "Solid State Developments" of February and June 1981 for more information about these high-power emitters. So far, few component dealers stock the new highpower emitters. Radio Shack, however, sells the XC-880-A (catalog number 276-143). This diode emits 1 milliwatt at 20 mA forward bias. The XC-880-D emits a whopping 5 mW at that same current level.

The peak pulse current supplied to the LED by the 555 is about 50 to 60 mA. The pulse width is about 5 microseconds. The circuit in Fig. 4 employs a VFET transistor to raise the pulse current to about 450 mA. Even higher current levels can

be obtained by increasing the voltage at V

Figure 5 is a PFM receiver using a 565 PLL tuned via R4 and C4 to the approximate center frequency of the transmitter. Incoming optical signals are detected by the phototransistor (QI). The resulting photocurrent is converted to a voltage by load resistor R1 and coupled via C1 into the 741 op amp. The signal is then amplified 1000 times (R3/R2) and passed into one of the phase comparator inputs of the PLL.

The phase comparator generates an error voltage proportional to the difference between the PLL's on chip vco center frequency and the instantaneous transmitter frequency. The error voltage is fed back to the vco in a feedback loop which causes the voo to track the transmitter frequency. The error voltage represents the demodulated analog of the transmitter signal, so it is tapped via pin 7 for power amplification by the 386. Potentiometer R5 controls the gain of the system by varying the amount of signal which reaches the 386.

Several modifications can be made to the basic receiver circuit. To reduce the effect of sunlight upon the detector, Q1 can be replaced by a silicon photodiode. The diode should be

connected in the reverse direction.

The gain of the 741 preamplifier can be altered by changing the ratio of R3/R2. The center frequency of the PLL's vco can be changed via R4 and C4. For best results, R4 should be at or near 4 k $\Omega$ , although Signetics observes R4 can range up to about 20 k $\Omega$ .

Testing the Communicator. Before applying power to the transmitter and receiver, carefully inspect both circuits for possible wiring errors or omissions. To avoid severe interference when using a phototransistor in the receiver, place an opaque hollow tube over Q1 to keep artificial light from striking Q1's active region. A photodiode may not require this kind

of protection.

For initial tests, disconnect the transmitter's microphone and connect the audio output of a transistor radio to the circuit via a 1-microfarad capacitor. The negative lead of the capacitor should be connected to R1 of the transmitter. The radio output should be connected to the positive lead of the capacitor and the transmitter's ground connection. For best results use a radio with an earphone jack and make your connections with the help of clip leads soldered to an appropriate

plug.

Turn the radio on at low volume and select a station that gives clear reception. Then apply power to both the transmitter and receiver while pointing the transmitter's LED at the receiver's detector. At this point you should hear noise, oscillation or, ideally, the sound of the radio from the receiver's speaker. In any event, carefully adjust the setting of R5 in the transmitter in an effort to match the center frequency of the vco in the receiver's PLL, in this case about 40 kHz.

While adjusting R5 of the transmitter you will probably hear loud noises and whistles interspersed with very clear sounds of the radio. Select the best-quality transmission point with R5 of the transmitter and then adjust the gain of the receiver (R5 in Fig. 5) for comfortable listening. You can then experiment with the setting of the transmitter's RI to find the optimum gain of the transmitter's preamplifier.

### ANNOUNCING TWO NEW TERMINALS

Smart • Fast • Graphics • Matching Modem and \$295 Printer

Netronics announces a state of the art breakthrough in terminals, now at prices you can afford, you can go on line with data bank and computer phone-line services. It's all yours 'electronic newspapers' educational services, Dow-Jones stock reports, games recipes, personal computing with any level language program exchanges, electronic bulletin boards and more every day!"!



Netronics offers two new terminals both feature a full 56 key/128 character typewriter style keyboard, baud rates to 19 2 kilohaud, a rugged steel cabinet and power supply. The simplest one, FASTERM-64, is a 16 line by 64 or 32 character per line unit, with a serial printer port for making hard copy of all incoming data, and optional provisions for block and special character graphics. The smart version, SMARTERM-80 features either 24 line by 80 characters per line or 16 by 40 characters per line in offers on-screen editing with page-at-atime printing, 12,000 pixel graphics, line graphics absolute cursor addressing, underlining, reverse video, one-half intensity and much more simply plug them into your computer or our phone modem and be on-line instantly. Use your TV set IRF modulator required) or our delux green-phosphor monitor pictured above. For hard copy just add our matched printer.

Price breakthrough!" Own the FASTERM-64, a complete terminal kit, ready to plug in for 1919.95 or order the SMARTERM 60 kit for just \$299.95 (both available wired and tested ) Be on-line with the million-dollar computers and data services today we even supply the necessary subscription forms

More good news. All the components in our terminals are available separately (see coupon), so you buy only what you need!!!

COUPON, so you buy only what you need\*\*\*

FASTERM-84 DISPLAY FORMAT: 64 or 32 characters/line by 16 lines 96 displayable ASCII characters (upper & lower case) 8 baud rates 150, 300 600, 120, 2400 4800, 9600 19, 200 (switch sel) LINE OUTPUT RS232/C or 20 ma current loop VIDEO OUTPUT 1V PP/EIA RS-170) CURSOR MODES home & clear screen erase to end of line, erase cursor line, cursor up & down, auto carriage return/line leed at end of line & auto scribing, exercised by the control of th

SUPPLY
TELEPHONE MODEM 103 O/A FULL DUPLEX FCC APPROVED DATA RATE 300 baud
INTERFACE RS232/C and TTY CONTROLS talkidata switch into need to connect and
disconnect phone) originate/answer switch on rear panel NO POWER SUPPLY RE
QUIRED

OSCONNECT PRODUCT OF THE PRODUCT OF PRINTING



Continental U.S.A. Credit Card Buyers Outside Connecticut

### CALL TOLL FREE 800-243-7428

To Order From Connecticut Or For Tech. Assist. Call (203) 354-9375

### NETRONICS R&D LTD. Dept.

333 Litchfield Road, New Milford, CT 06776

Signature

City \_

Print Name\_ Address \_

Please send the items checked below:
□ COMPLETE FASTERM-64 TERMINAL (Includes FASTVID-64 video board ASCII-3 keyboard, steel cabinet and power supply). kit \$199.95 plus \$3 P&I graphics option: add \$19.95 to each of above
COMPLETE SMARTERM-80 TERMINAL (includes SMARTVID-80 video board, ASCII-3 keyboard, steel cabinet and power supply) kit \$299.95 plus \$3 P&I wired and tested \$369.95 plus \$3 P&I
☐ FASTVID-64 VIDEO BOARD (requires + 5 & -12V DC) kit \$99.95 plus \$3 P&I graphics option add \$19.95 wired & tested \$129.95 plus \$3 P&I graphics option add \$19.95
U SMARTVID-80 VIDEO BOARD (requires +5 & +1-12V DC) kit \$199.95 plus \$3 P&I wired & tested \$249.95 plus \$3 P&I \$199.95 plus \$3 P&I \$199.95 plus \$3 P&I \$1995 plus \$3 P&I.
[_ ASCII-3 KEYBOARD (requires +5 & 12VDC) kit \$69.95 plus \$3 P&I wired and tested \$89.95 plus \$3 P&I
<ul> <li>□ POWER SUPPLY (powers ASCII-3 keyboard &amp; video boards) kit only</li> <li>\$19.95 plus \$2 P&amp;I</li> <li>□ ZENITH VIDEO MONITOR (high resolution green phosphor) wired &amp;</li> </ul>
tested \$149.95 plus \$6 P&I  TELEPHONE MODEM MODEL 103 O/A . wired & tested \$189.95 plus \$3 P&I
☐ DOT MATRIX PRINTER Comet I wired & tested \$299.95 plus \$10 P&I ☐ RF MODULATOR MOD RF-1 kit only \$8.95 plus \$1 P&I ☐ 3FT-25 LEAD MODEM/TERMINAL OR PRINTER/TERMINAL CONNECTOR
CABLE \$14.95 ea plus \$2 P&I
For Canadian orders, double the postage. Conn. res. add sales tax.
Total Enclosed \$
<ul> <li>□ Personal Check</li> <li>□ Cashier's Check/Money Order</li> <li>□ VISA</li> <li>□ MasterCard (Bank No.</li> </ul>
Acct. No. Exp. Date

State \_

# LISTENING

By Glenn Hauser

### More American Shortwave Stations on the Air Soon

PRIVATE interest in shortwave broadcasting, long dormant in the United States, is growing. WRNO, New Orleans, could be on the air by the time you read this, although it has been plagued with a series of construction delays (see January PE for schedule). Both WRNO, and WYFR (Family Radio) with its "Northern Mexico" and "Canadian" services are using wideangle log-periodic antennas that efficiently cover vast areas of the U.S. where domestic shortwave broadcasting is (technically) not allowed.

Meanwhile, another private commercial shortwave station is under construction in Miami, FL. Radio Miami, whose call may become WRMF, wants to reach affluent Latin Americans who are likely to go shopping in Florida, although its parent station, WOBA, is heavily Cuban-oriented. Radio Miami may be on the air by year end, with 50 kilowatts on 31 and 49 meters.

Florida is also the likely site for the U.S. government's Radio Marti, designed to be a "Radio Free Europe" for Cuba-more credible than the Cuban exiles' clandestine stations, and more involved with Cuban issues than the Voice of America. It would probably operate daytime only from the Florida keys, using the low end of the mediumwave band (650 kHz) and would produce a high-power groundwave. However, 1040 is also being considered.

However, Cubans of all political persuasions find it offensive for the U.S. government to name this station after Cuba's 19th-century independence hero, whom they venerate. The Cuban government objects vehemently, too, and it could escalate the radio war by putting on a superpower 500-kilowatt station and several other high-power transmitters which would disrupt U.S. domestic broadcasting.

A massive tower for the 500-kW station has already been constructed in a Havana suburb, probably for 550 kHz. Other projected high-power transmitting frequencies are 900 kHz for the Radio Progreso domestic net, and 1010 kHz, for a second Moscow relay. Technical and operational standards are so low in Cuba that there's plenty of trouble now, even without deliberate disruption. One evening, for instance, the Radio Moscow relay (9600 kHz) was apparently mistuned and it twice landed smack on top of WWV (10,000 kHz).

Jamming of the Radio Marti signal can also be expected, since the Castro government already jams two other less offensive U.S. stations (WQBA, 1140 kHz, and VOA, 1180 kHz). The U.S. government has threatened to jam the Radio Moscow relay on 600 kHz in retaliation. (Traditionally the U.S. has left jamming to the "bad guys." Besides, domestic U.S. stations on 600 kHz would hardly welcome the interference from jamming).

The original target date for Radio Martí was January 1, 1982, but the project has run into opposition in Congress. Even the U.S. diplomatic staff in Havana has come out against it. Florida





broadcasters have offered to help offset some of the \$10 million needed to start the station from scratch. Meanwhile, Radio Havana Cuba has announced the subject of its annual essay contest for 1982: "Historically, what have relations been like between the U.S. and Latin America?" The deadline is April 30,

1982. Write RHC at Box 7026, Havana, for particulars.

The most active clandestine Cuban has been La Voz de Cuba Independiente y Democrática (La Voz del Cid for short—a play on words), with a Monday-Saturday broadcast schedule via its own secret transmitter. Programs typi-

cally last more than half an hour starting at 9 p.m. local (0200 GMT winter), on 7355 kHz (on 7350 kHz sometimes). This same group produces a different program at 0100 GMT via the commercial Dominican Republic station Radio Clarin on 11,700 kHz.

The Voice of America, known mainly





# Here's why we're Number

When it comes to logic probes, more people buy Global Specialties. Because no one can match us for value. Our four logically-priced probes-including our remarkable new 150 MHz ECL—deliver more speed. accuracy, flexibility and reliability than others costing considerably more! So why compromisé? Discover for yourself why we're the number-one logical choice!

Standard LP-1, \$50.00°, with memory -captures pulses to 50 nsec, 10 MHz, guaranteed. Economy LP-2, \$32 00°, to 50 nsec. 1.5 MHz.

High-speed LP-3, \$77.00°, with memory, guaranteed to 10 nsec (6 nsec, typical), 50 MHz! New ECL LP-4, \$150 00°, the new industry standard—with memory. guaranteed to 4 nsec (2 nsec, typical),

70 Fulton Terr New Haven CT 06509 (203) 624 3103 TWX 710 465 1227 OTHER OFFICES San Franc sco (415) 648 0611 TWX 910 372 7992 Europe Phone Saffron Watden 0799 21682 TLX 817477 Canada Len Friklet Lid Downsvew Ontar o

Call toll-free for details 1-800-243-6077

During business hours Suggested U.S. resale. Prices specifications subject to change without notice © Copyright 1981. Global Specialties Corporation.

### dx listening\_

as a shortwave station, is moving more and more into mediumwave to increase its audience among listeners to standard AM radio. In September 1981, a relay station went into operation in Botswana on 621 kHz, along with two Caribbeanarea relays on 1180 kHz and 1580 kHz. A third medium-wave outlet in the Jamaica or the Cayman Islands is being planned. (Political stability makes the latter site more probable.)

If you can't hear the 1580 kHz Antigua relay, you may be able to hear its 'local" program at 0000-0030 GMT as fed from Washington on 17,860 kHz, and (in single sideband) on 15,652 kHz. During the period in question, programming is not parallel with transmissions on the VOA's other English-language

frequencies.

USICA, the VOA's parent agency, is slated to revert to its former name, USIA. It is hoped this will lessen its confusion abroad with the CIA. While USI-CA is taking a 12% budget cut (like most government agencies), next to nothing will come out of the VOA budget. In fact, the VOA will be hiring about 100 employees (mostly technical).

Another bit of U.S. territory, Saipan, is about to become a shortwave broadcasting center, with two new stations authorized by the Federal Communications Commission. The missionary Far East Broadcasting Co., already operating from the Philippines and several East Asian countries, is expanding to Saipan. And an organization called MARCOM is building a commercial shortwave station for broadcasts to Japan. Here, shortwave listening is a relatively widespread activity.

Some Little-Known Stations. Not all U.S. shortwave broadcasting is highpower and designed for a wide audience. For example, a little-known band straddling 26 MHz is allocated for two-way communications by broadcast stations with mobile units or remote transmitter sites and for the remote pickup of broadcast programs. While most stations now use vhf, uhf, microwave, or phone lines for such purposes, we were pleased to

hear one remote pickup active on a Saturday morning between 1430 and 1700 GMT, from Gus's Daughters' Grocery Store in Presque Isle, Maine, using narrowband FM on 26,240 kHz. It took a special occasion to inspire this transmission—the opening of a new building on the store's 50th anniversary. Besides the very limited groundwave at 26 MHz, this "local" signal had a potential audience of at least half the world (beyond the skip zone)!

Computer Tests. On September 10, 1981, Radio Netherlands undertook a novel experiment—broadcasting a basic computer program for range and bearing calculation, in three different formats, to find out whether listeners with home computers would be able to record and run the program successfully. Of the 235 listeners responding, 98 reported success (42%). Of the successes, 61 were with the TRS-80, 36 for the Pet, and only one for the Apple II. It was necessary to use patch cords rather than mike-to-speaker recording, wide bandwidths (over 5 kHz) were required, and treble boosting helped. Ten percent turned failure into success by re-recording their tapes at higher levels.

A second experiment, scheduled for Thursday, January 28, 1982, is a sunrise-sunset program suitable for the Sinclair ZX-81, TRS-80 Model I Level 2, Pet, and perhaps the Atari. Here are the times and frequencies: 2050 GMT on 21,685, 17,695, 17,605, 15,220, and 9,715 kHz. Also on Friday the 29th (but still Thursday in North America) at 0250 GMT on 9,590 and 6,165 kHz; and at 0550 GMT on 9,715 and 6,165 kHz. Address reports on your results to Media Network, Radio Netherlands, Box 222, 1200-JG Hilversum, Holland.

That station is also encouraging listeners to call in short comments or questions to an answering machine. The phone number is announced frequently, especially on the Tuesday "Shortwave Feedback" program where some of the taped calls are put on the air.

Belgium could easily broadcast to England right across the channel on



### CALCULATOR SAVINGS HEWLETT PACKARD

HP-11C Slim Scientific \$107.95
HP-12C Slim Financial 117.95
HP-32E Scientific 42.95
HP-33E Scientific 68.95
HP-34C Adv. Program 114.95
HP-37E Financial 58.95
HP-31C Alpha Program 167.95
HP-41C V[Full Memory) 237.95
Card Reader/41 128.95
Optical Wand/41 28.95
Optical Wand/41 28.95
Optical Wand/41 76.95
HP-97 Desk Program 579.95
HP-97 Desk Computer 1695.00
HP-83 Desk Computer 1695.00
HP-83 Desk Computer 249.95
82901M Dual Disk Drive 1999.00

82905A Dot Matrix Printer HP-125 CP/M Computer



CP/M Computer ... 2985.00

Call for prices on new HP-41 peripherals.

#### **TEXAS INSTRUMENTS**

TI-35 \$19.95	TI-59 \$179.95	TI-99/4A Console \$379.95
TI-55-II 42.95		Speak & Spell 59.95
TI-58C 89.95	LCD Prog 59.95	Business Analyst II 39.95
Call for	Low Prices on all TI-9:	9/4A Accessories

Sharp	PC-1211 Handheld Computer 1424 Steps \$149.95 CE-121 Cassette interface 39.95 CE-122 Printer/cassette Interface 109.95
Casio	FX-602P Slim programmable, 512 steps 99.95 FX-702P Handheld computer, 1680 steps 159.96 FX-2 Cassette interface for 602/702 44.96 FP-10 Printer for 602/702 79.96 VL-1 Musical, 100 note memory 54.95 MT-40 Compact musical keyboard 124.95 MT-40 Compact musical keyboard 159.96 WT-40 Compact musical keyboard 159.96 CA-90 Calculator alarm chrono, 225 feet 34.95 CA-90 Calculator alarm chrono watch 33.95
Pearlcorder	S202 Microcassette tape recorder         79,95           S802 Two-speed, two-hour recorder         99,95           S801 Olympus smallest, two-hour         139,95           X-01 New electronic recorder         199,95
Dilvetti	Praxis 35 Electronic portable typewriter 579.95

For faster delivery use cashier's check or money order. Add shipping: "In of your order (\$3.75 minmum)" East of Missp Riv and 55 50 Art and 55

tam's

Information line (213) 633-3262 CA. AK. HI

Tam's Dept. PE-2
14932 Garfield Ave.
Paramount, CA 90723
(213) 633-3262

CIRCLE NO. 54 ON FREE INFORMATION CARD



### Digital Multimeter

The Drake DM2350 Digital Multimeter is a convenient, small handheld llquld crystal display meter Ideal for the serviceman or hobbylst. This 3½ digit meter is auto-ranging, auto-zeroing, has polarity indication, and an over-range warning signal. Battery life is greater than 300 hours with a low battery indicator. A continuity test sounds a signal when circuit resistance is less than 20 ohms. Dc accuracy is a basic 0.8%.

Batterles, probes, 20 amp current shunt, spare tuse and soft carrying case all included at \$95.95

Add \$2.50 shipping and handling per order Send check with order and provide street address for UPS shipment. Ohlo residents add Sales Tax. Charge card buyers may call toll free:

1-800-543-5613



In Ohio, or for information call: 1-513-866-2421

### R. L. DRAKE COMPANY

540 Richard Street, Miamisburg, Ohio 45342

INSTITUTIONAL AND DEALER INQUIRIES INVITED.

### dx listening

mediumwave, but until now its English programming has only been on shortwave. A mediumwave frequency was to be added January 1, entailing a retiming of the 1705-1750 GMT program (nominally for Africa but also heard in Europe and North America) to 2000-2045 and 2200-2245 GMT. During the winter, the shortwave version of these broadcasts may come in better in North America than the North American service at 0030-0115 GMT. However, the departure of David Monson has made these broadcasts less entertaining.

Soviet stations have been going out of their way to teach us their languages. The Radio Moscow World Service has a "Russian by Radio" course Fridays at 1232 and 2132 GMT, and Saturdays 0432 and 0932 GMT. If you've already mastered Russian, try the Voice of Yerevan for an "Armenian by Radio" course that started in October. Listen GMT Fridays (Thursday nights here) after 0330 GMT on 17,870, 15,240 and 15,100 kHz.

While clandestine monitoring among the most exciting aspects of DX listening, you often must understand languages such as Arabic and Spanish. However, two unusual programs in English have been heard recently. The Voice of Namibia, from SWAPO via Angola, is on 9,535 kHz at 1600-1630 GMT (Sundays), reports Ron Howard in California. Such long-path reception (probably erratic) is best along the west coast. Syria is one of few countries now silent on shortwave. But there is a program opposing the Syrian government (from transmitters in Iraq), the Voice of the Arab Syria, that puts a brief English segment at the end of its Arabic broadcasts. Listen for this around 1950 GMT on 21,585 kHz. It is easily audible, especially in eastern North America

Although its English department has been short-staffed, Ecuador's HCJB has been trying to broaden the appeal of its programming. DX Party Line, now less evangelical, has been reduced to two programs a week, Saturdays and Mondays at 2130 GMT. It is repeated the following GMT days at 0230 and 0630 GMT. "Música del Ecuador," reviewed favorably in this column last year before being dropped from the schedule, returned to the air in October 1981 at 0035 GMT on the North American service Saturday nights (GMT Sundays) on 17,880, 15,155, and 9,745 kHz. The magazine show, "Passport," has been revamped to include more features about Ecuador, including "the smells of Quito." Weeknight hours (0100-0200 GMT) include the following segments: "Ecuador Yesterday and Today" (daily), "Embassy Roundup" (Monday), "Profiles of South Americans" (Tuesday), "National Geographic News" (Wednesday), "Visiting Ecuador" Ecuador" (Thursday), and "Latin American Press Review" (Friday)

Another good English broadcast from Latin America comes from Brazil's Radio Nacional. Reception is usually ex-



CIRCLE NO. 21 ON FREE INFORMATION CARD



er Kit, \$24.9	5 plus \$3	postage
cal Zapper, enclosed.	\$39.95	plus \$3
state _	zip	
	cal Zapper, enclosed.	cal Zapper, \$39.95 enclosed.

CIRCLE NO. 45 ON FREE INFORMATION CARD



These filters protect any sensitive electronic equipment from power line transient damage and radio frequency interference. Both models offer common mode and differential mode surge suppression for power line "spikes". Rf interference is suppressed using both inductive and capacitive components Ideal for computers, test equipment or TV.

LF2 a duplex outlet, 120 V, 8 amps max ... \$39.95 LF6 three separately filtered duplex outlets. 120 V total fused capacity 15 amps. power switch and indicator lamp \$59.95 Add \$2.50 shipping and handling per order.

Send check with order and provide street address for UPS shipment. Ohio residents add Sales Tax Charge card buyers may call toll free:

1-800-543-5613



In Ohio, or for information call: 1-513-866-2421

### R. L. DRAKE COMPANY

540 Richard Street, Miamisburg, Ohio 45342

INSTITUTIONAL AND DEALER INQUIRIES INVITED. CIRCLE NO. 60 ON FREE INFORMATION CARD

### **NEW INDOOR ACTIVE** ANTENNA

Covers 300 KHz - 30 MHz. For SWL, BCL, VLF DXers.

Rivals long wires

shippingl

**n**95 (+ \$4.00



sits on your desk ready to listen to the world. Rivals, can often exceed, reception of outside long wire. Unique Tuned Active Antenna minimizes intermod, provides RF selectivity, reduces noise outside tuned band. Also use as preselector for external antenna. Covers 300 KHz to 30 MHz in five bands. Adjustable telescoping antenna. Controls: Tune, Band Selector. Gain, On-Off/Bypass, LED. FET, bipolar circuitry.

Phono jack for external ant. 6x2x6 inches. 9-12 VDC or 9 V battery for portable use. 110 VAC with optional AC adapter, \$7.95. Order from MFJ and try it. If not delighted.

return within 30 days for refund (less shipping). One year unconditional quarantee.

Order yours today. Call toll free 800-647-1800. Charge VISA, MC. Or mail check, money order.

CALL TOLL FREE ... 800-647-1800 Enterprises, Inc. BOX 494, MISS. STATE, MS 39762

CIRCLE NO. 36 ON FREE INFORMATION CARD

dx listening \_\_\_\_

cellent at 0200-0300 GMT on 17,830 and 15,290 kHz. There's a good mix of Brazilian music and brief talk features. On Sundays the talks are on a single subject, alternating with music. The Sunday schedule for January is "History of Brazilian Soccer" (10th), "Classics of Brazilian Music" (17th), "Medicinal Herbs in Brazil" (24th), "Brazilian Folk Music" (31st).

The easily heard Voice of Nicaragua (5.950 kHz, evenings) was expecting to begin an English broadcast last March, but has not followed through. However, Radio Zinica, a tiny station at Bluefields on the Caribbean coast, where English is the primary local language, does have an English hour, "Revolution Now," at 0100 GMT. Unfortunately, it was discovered by DX listeners just a few days before the broadcasting strike in Canada was settled last September. Now the BBC relay on 6,120 kHz has resumed, effectively blocking Radio Zinica.

English-Language Listings. the following changes and additions should be made to the listings that appeared in the June issue. To make the corrections as concise as possible, only the GMT, station name, and frequency correction are given.

1000-1100 R. Korea 9570 only 1130-1230 R. Thailand 9650 not 9655 1200-1235 R. Ulan Bator 12070, 6383, not 1220-1250

1235-1245 V. of Greece 21460, not 21455 1330-1430 R. Korea 9720 ex-1230-1330 1400-1430 BRT, Belgium 21525, 21810 (Mon.-

Fri.) ex-1335-1405 1400-1435 R. Ulan Bator 12070, 7235 1445-1520 R. Ulan Bator 12070

1535-1545 V. of Greece 21460, not 21455 1600-1615 R. Pakistan 15565

1800-0200 AFRTS not 17765

1830-1837 UN Radio 15120 (Fri.) not 15410 1845-1930 BRT, Belgium 17595 (Sun.) ex-1705-1750

1900-1930 UN Radio 15120 (Fri.) not 15410 1900-1930 R. Afghanistan 9665 (via USSR)

2010-2140 R. Havana Cuba 11950 2015-1115 R. New Zealand 15485, not 11960 2200-2245 BRT, Belglum 15285, 6080 (not Sun.)

2200-2230 R. Argentina add 9690 2200-0200 AFTRS 25615

0100-0130 R. Argentina add 9690 0100-0200 R. Australia 21650, not 21740 and 17795

0130-0140 V. of Greece 7295, ex-9655 0130-0200 Radio Budapest 6000, ex.-6025 0200-0230

0300-0330 0400-0415/30

0200-0300 R. Korea 15575, 11810 0230-0300 R. Sweden add 17840 USB

0300-0330 R. Portugal 6155 or 6005 0330-0400 UAE Radlo, Dubai 11755

0340-0350 V. of Greece 7295, ex-9650 0400-0500 FEBA, Seychelles 11810, 15200

0400-0700 TWR, Bonaire 9755, ex-9700 0645-0730 R. Berlin International 11890, 6080

0645-0700 UN Radio 9450 (Sat.) not 15125 0707-0715


0737-0745

0800-0815

Put Professional Knowledge and a

### COLLEGE DEGREE

in your Electronics Career through



No commuting to class. Study at your own pace, while continuing your present job. Learn from easy-to-understand lessons, with help from your home-study instructors whenever you need it.

In the Grantham electronics program, you first earn your A.S.E.T. degree, and then your B.S.E.T. These degrees are accredited by the Accrediting Commission of the National Home Study Council.

Our free bulletin gives full details of the home-study program, the degrees awarded, and the requirements for each degree. Write for Bulletin ET-82

Grantham College of Engineering 2500 So. LaCienega Blvd. Los Angeles, California 90034



MicroComputers, VTR, Hi-Fi, Lasers, Spectrometers are often damaged or disrupted due to Power Pollution.

High Tech components may interact!

Our patented ISOLATORS eliminate equipment interaction, curb damaging Power Line Splkes, Tame Lightning bursts & clean up interference.

Isolated 3-prong sockets; integral Spike/ Lightning Suppressor. 125 V, 15 A, 1875 W Total, 1 KW per socket.

ISO-1 ISOLATOR. 3 Isolated Sockets; Quality Spike Suppression; Basic 

ISO-3 SUPER-ISOLATOR. 3 DUAL Isolated Sockets; Suppressor; Commercial Protection . . . . . \$104.95

ISO-17MAGNUM ISOLATOR. 4 QUAD Isolated Skts; Suppressor; Laboratory Grade Protection .... \$181.95 Master-Charge, Visa, American Express

**TOLL FREE ORDER DESK 1-800-225-4876** (except AK, HI, MA, PR & Canada) SATISFACTION GUARANTEED!

Electronic Specialists, Inc. 171 South Main Street. Natick. MA 01760 Technical & Non-800: 1-617-655-1532

CIRCLE NO. 18 ON FREE INFORMATION CARD

### PROJECT OF THE MONTH

By Forrest M. Mims

### Bomb-Burst Synthesizer

ERE's a circuit that realistically synthesizes the whistle and explosion of an aerial bomb or shell. This attention-getting sound sequence is generated by an SN76488, the Texas Instruments complex sound generator chip. This chip is used in some video arcade games to synthesize the sounds of race cars, gun shots and explosions.

The circuit diagram for the bombburst synthesizer is shown below. The circuit is adapted from one suggested in a Texas Instruments application note. Closing and then opening S1 starts the sound sequence. Initially a tone having a frequency of a few kilohertz is produced. The frequency of the tone decreases over a span of several seconds. The tone is then replaced by the sudden and very realistic sound of an explosion.

The sound patterns produced by the SN76488 are governed by the RC (resistor-capacitor) time constants of the onchip voltage controlled oscillator (vco), super low-frequency oscillator (slf), noise-generator filter and monostable multivibrator (one-shot). The detailed operation of these and the various other circuits contained in the SN76488 is beyond the scope of this column. (Consult the Texas Instruments' data sheet for more information.) However, we can examine how the various RC components control the operation of the circuit.

As shown in the schematic, vco RC components R3 and C3 control the overall frequency range of the pre-burst tone. Reducing the time constant by reducing either or both R3 or C3 produces a high-pitched whistle.

The duration of the tone is determined by the RC time constant of the on-chip one-shot. Increasing the value of either or both R5 or C5 stretches the duration of the pre-burst tone (or whistle), thus simulating a high-altitude bomb drop.

The sound of the explosion is governed

by the noise generator's output filter, RI and CI. Reducing RI, for example, to less than 100 kilohms suppresses the low-frequency component of the noise and gives a sound which resembles a stretched gun shot. Increasing RI to a megohm or more produces a deep, rumbling explosion.

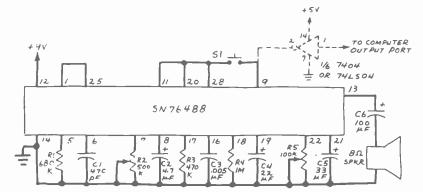
Duration of the explosion is controlled by the RC time constant of an on-chip decay circuit. Reducing R2 or C2 gives a very brief explosion which closely simulates a gun shot if the low-frequency component of the output from the noise generator is suppressed by reducing R1.

For best results, R2 and R5 should be trimmer resistors or potentiometers. For even more flexibility, R1 and R3 can also be pots.

An interesting variation of the toneexplosion sound sequence can be obtained by reducing R4. When, for example, R4 is 2.2 kilohms, the gradually falling pitch of the whistle will be replaced by three up-down cycles of a siren followed by the explosion sound.

Other variations are also possible. Disconnect pins 1 and 25 and the explosion sound will be eliminated. Disconnect pin 11 to produce a continuous, nondecaying explosion after a silent delay period. Disconnect pin 20 to produce a gun shot or explosion after a silent delay. The length of the delay is controlled by R2 and C2. Substitute pin 27 for pin 28 to give a descending whistle followed by a continuous explosion.

I've had so much fun with a breadboard version of this circuit that I'm going to assemble a permanent version in a small plastic enclosure. A pushbutton will permit manual activation of the sound sequence. A 7404 (or 74LS04) hex inverter connected to pin 9 will permit the sequence to be actuated by the output port on a computer. A gadget like this will make a great gift for a youngster.  $\Diamond$ 







## DIGI-KEY 800-346-5144

### There's no place like Radio Shack's Parts Place®

### No waiting! Huge selection! Top quality and value!

### A SPDT DIP relay

### B Mercury switch

Subminiature size, rated 100 milliamps at 24 VDC. Great for anti-tamper alarms and position sensing. 275-025 ... 89¢

### Lighted switch

### D DPDT knife switch

For model railroads, reversing polarity, antenna switching, and many other low-voltage uses. 275-1537 . . . . . . . 99¢

### E Six mini red lamps

Cute incandescents for model railroads, dlals, winken-blinken boxes and more. 60 milliamps at 6 volts. 5" leads.

272-1144 .... Pkg. of 6/99¢

### F "Helping Hands"

This sturdy, fully adjustable holder frees your hands for easier building and repair. Cast iron base, nickel-plated clamps. 64-2093 . 7.95

### © 25-range VOM

Ready-to-use Micronta® multitester features a mirrored scale and 20,000 ohms per volt DC sensitivity. Measures 0 to 1200 volts DC in seven ranges, 0 to 1200 volts AC in five ranges. DC current, 0 to 250 mllliamps in four ranges. Resistance in four ranges. Decibels, -20 to +63 in five ranges. 5½ x 3½ x½." Requires "AA" battery, 22-202 . . . . . 27,95

### H IF amplifier

MC1350. Operates from DC to beyond 60 MHz. 8-pin DIP with specs. 276-1758 ..... 2.19

### Video detector

MC1330. Excellent linearity. Used in many late-model TV receivers. Separate video and AFT outputs. 8-pin with specs. 276-1757 . . . . . 2.49

### K FM detector

MC1358/CA3065. IF amp, FM detector, audio driver in a 14-pin. 276-1759 . . . . . 1.79

### Ohm's law guide

Pocket slide rule solves Ohm's law and parallel resistance problems—a real timesaver for your workbench! 271-1211 49¢

N Sale! Q **NEW!** R F S derstanding immunication stems J 273-1386 L W

### M Three mini motors

Ideal for solar displays, models and more. 11/2 to 6 VDC. 273-208 .... Pkg. of 3/1.49

### N Test clips

Spring action—a "must" for testing on crowded boards. 3½" long. One red, one black. 270-352 . . . . Pkg. of 2/1.69

### O IF filter

SFE10.7MA5-A. Full-spec, 3-lead ceramic device for 10.7 MHz FM IFs.

272-1301 . . . Pkg. of 2/1.99

### P Schottky IC sale! All are first-quality devices, in-

clude pin-out and specs.

Type	Cat. No.	Reg.	SALE
74LS00	276-1900	.79	59
44LS02	276-1902	.79	59
74LS04	276-1904	.79	59
74LS08	276-1908	.79	.59
74LS32	276-1915		.69
74LS74	276-1919	.79	59
74LS75	276-1920	. <b>99</b>	79
74LS90	276-1923	1.09	89
74LS123 74LS138	276-1926 276-1939	1.49	1.19
74LS161	276-1931	1.39	1 09
74LS164	276-1932	1.39	1 09
74LS175	276-1934	1.19	99
74LS193	276-1936	1.49	1 19
74LS240	276-1940	1.99	1 49
74LS244	276-1941	1.99	1 49
74LS245	276-1942	2.99	1 99
74LS367	276-1835	1.29	.99
74LS373	276-1943	2.39	1 59
74LS374	276-1944	2.39	1 59

### Q Logic probe

Indicates high, low or pulsed logic states with easy-to-read LEDs. Overload and reverse polarity protected. 22-301 19.95

### R Portable mini vise

Handy for soldering, glueing, drilling. Instant vacuum mount on any smooth non-porous surface. 64-2094 . . . . . . 2.99

### S Tech books

Understanding Satellite Communications Systems. 256 pages. 62-2018 2.95 Understanding Optronics. 62-1384 2.95 Understanding Computer Science. 62-1383 2.95

### **Transformer**

Primary: 120 VAC. Secondary: 24 VAC at 300 milliamps. Top quality. 273-1386 . . . . . 3.49

### Binding posts

Pushbutton release and secure contact. One red, one black.

### 274-660 ..... Pkg. of 2/1.39 V PC transfers

Simply rub strips, circles, pads on your board and etch! 276-1577 ..... Set of 4/2.49

### **W** Project cabinet

Distinctive 2-tone styling with easy-to-work end panels.  $2^{1/4} \times 5 \times 5^{1/4}$ ." 270-218 . . 7.95

### Radio Shaek

NEW!

A DIVISION OF TANDY CORPORATION • OVER 8200 LOCATIONS IN 73 COUNTRIES

### 16K Memory

ALL MERCHANDISE 100% GUARANTEED!

8/15.95

CALL US FOR VOLUME QUOTES

	E	PROMS	Each	8 pcs
1702	256 x 8	(1ns)	4.95	4.50
2708	1024 x 8	(450ns)	2.99	2.75
2758	1024 x 8	(5V) (450ns)	9.95	8.95
TMS2516	2048 x 8	(5V) (450ns)	6.95	5.95
2716	2048 x 8	(5V) (450ns)	5.50	4.95
2716-1	2048 x 8	(5V) (350ns)	9.00	8,50
TMS2716	2048 x 8	(450ns)	9.95	8.95
TMS2532	4096 x 8	(5V) (450ns)	12.95	11.95
2732	4096 x 8	(5V) (450ns) (200	ns)	CALL
2764	8192 x 8	(5V) (450ns)		CALL
	DYN	AMIC RAMS		100 pcs

	DYNA	MIC RAMS		100 pcs
4027	4096 x 1	(250ns)	2.50	2.00
4116-120	16,384 x 1	(120ns)	8/29.95	CALL
4116-150	16,384 x 1	(150ns)	8/18.95	1.95
4116-200	16,384 x 1	(200ns)	8/15.95	1.80
4116-300	16,384 x 1	(300ns)	8/14.95	1.75
4164	64,536 x 1	(200ns)		CALL
	STATI	C RAMS		100 pcs

2101	256 x 4	(450ns)	1.95	1.85
2102-1	1024 x 1	(450ns)	.89	.85
21L02-4	1024 x 1	(LP) (450ns)	1.29	1.15
21L02-2	1024 x 1	(LP) (250ns)	1.69	1.55
2111	256 x 4	(450ns)	2.99	2.49
2112	256 x 4	(450ns)	2.99	2.79
2114	1024 x 4	(450ns)	8/16.95	1.95
2114L-2	1024 x 4	(LP) (200ns)	8/19.95	2.35
2114L-3	1024 x 4	(LP) (300ns)	8/18.95	2.25
2114L-4	1024 x 4	(LP) (450ns)	8/17.95	2.10
2147	4096 x 1	(55ns)	9.95	CALL
TMS4044-4	4096 x 1	(450ns)	3.49	3.25
TMS4044-3	4096 x 1	(300ns)	3.99	3.75
TMS40L44-2	4096 x 1	(LP) (200ns)	4.49	4.25
TMM2016	2048 x 8	(200ns) (	150ns)	CALL
HM6116	2048 x 8	(200ns) (	150ns) (120ns)	CALL

LP = LOW POWER

1.15

65

70

.85

40

.40

45

50

,45

95

.85

.99 .75

1.20

2 49

1.35

2.35

95

75

90

95

95

74LS166

74LS168

74LS169

74LS170

74LS173

74LS174

74LS175

74LS181

741 5 190

74LS191

741 5192

74LS193

74LS194

74LS195

741.5196

74LS197

74LS221 74LS240

741 5241

74LS242

74LS243

74LS244

74LS245 74LS247

74LS248

74LS249

74LS251

74LS253

741 S257

74LS258

741 5259

74LS260

741 5266

74LS273

741 5275

74LS279

74LS280

74LS283

741 5290

1.75

1.75

2.15

1.00

1.00

1.00

85

99

1.85

1.85

1.90

1.25

1.30

85

.85

55

1.65

3.35

1 98

1.00

1 25

.55

2.85

.99

76

.85

95

74LS00 SERIES

.25

.25

.25

.35

35

45

.35

25

35

35

.35

35

55

55

35

75

75

25

.35

1.25

.40

.45

40

74LS85

74LS86

741.590

741 592

74LS95

741 5107

74LS109

741 5112

74LS113

74LS114

74LS122

74LS123

74LS124

741 \$125

74LS126

741 5132

74LS136

74LS137

74LS138

741 S 139

74LS145

741 5147

74LS148

74LS151

74LS153

74LS154

74LS155

741 5156

74LS157

741 \$158

74LS160

74LS161

74LS163

74LS164

741 5165

74LS00

74LS01 74LS02

74LS03

74LS04

74LS05

74LS08

74LS10

74LS11

74LS13

74LS15

74LS21

74LS22

741.526

74LS27

741 528

74LS32

741 537

741.540

74LS47

74LS49

74LS51

74LS54

74LS55

74LS63

74LS73

74LS74

741 576

74LS78

741 \$83

### **CRYSTALS**

0111017	
32.768 KHZ	3.95
1.0 MHZ	4.95
1.8432	4.95
2.0	3.95
2.097152	3.95
2.4576	3.95
3.2768	3.95
3.579545	3.95
4.0	3.95
5.0	3.95
5.0688	3.95
5.185	3.95
5.7143	3.95
6.5536	3.95
8.0	3.95
10.0	3.95
14.31818	3.95
18.0	3.95
18.432	3.95
20.0	3.95
22.1184	3.95
32.0	3 95

### MISC.

AY5-2376	12.50
11C90	13.95
XR2206	4.95
3242	7,95
3480	9.00
MC4024	3.95
MC4044	4.50
7103	9.50
7106	9.95
7107	12.95
76477	3.95
8038	3.95
95H90	7.99
9602	1.50

### DISC CON-**TROLLERS**

1.85 1.05 1.20 1.75

1.55 1.35 1.95 .95 .95

.70 .99

1.7**5** 1.45

1.18

1.35

1.90

1.90 1.90

1.65

2.95

1.95

1.89

2.20

9.65

3.20

2.30

2.40

2.40

2.40

2.40

1.69

69

1.69

1.69

.37

74LS295

74LS324

741 5353

74LS363

74LS364

74LS365

741 5366

74LS367

741 5368

74LS373

741 5374

74LS377

74LS378

74LS379

74LS385

74LS386

74LS390

74LS393

74LS395 74LS399

74LS424

74LS447

741.5490

74LS668

741 5669

74LS670

741 5674

74LS682

741 5683

74LS684

741 5685

74LS688

74LS689

81LS95

81LS96

81LS97

81LS98

24.95
36.95
44.95
54.95

### **UARTS**

3.95

AY3-1014

AY5-1013

TR1602

IM6402

DS8836

INTERF	ACE
8T26	1.69
8T28	2.49
8T95	.99
8T96	.99
8T97	.99
8T98	.99
DM8131	2.95

### CLOCK CIRCUITS

CINCO	113
MM5369	3.95
MM5375	3.95
MSM5832	7.45
7207	7.50
7208	15.95

### **CONVERTERS**

MC1408 L8	4.95
DAC-0800	4.95
ADC-0804	4.95

### February Specials

Z-80A-CPU	6.00
Z-80A-PIO	6.00
8214	2.95
8216	1.50
6800	4.95
6810	3.95

TMS 40L44-20 4096 x 1 low power 200ns RAMS

By Texas Instruments - not equivalent part number made by another manufacturer as sold by others:

> 4.49 each 125.00/32 pcs. Specials and Feb. 28, 1982 Please state "February Specials

> > when ordering

800-538-5000

**CALL JDR BEFORE YOU BUY!** WE WILL BEAT ANY COMPETITORS' PRICES

6502	
6502	6.95
6502-A	12.95
6504	6.95
6505	8.95
6507	9.95
6520	4.35
6522	9.95
6532	14.95
6551	11.85

#### 780

Z80-CPU	8.95
Z80A-CPU	6.00
Z80-P10	6.50
Z80A-P10	6.00
Z80-CPU Z80A-CPU Z80-P10 Z80A-P10 Z80-CTC	5.95
Z80A-CTC Z80-DART	8.65
Z80-DART	15.25
Z80A-DART	18.75
Z80-DMA	17.50
Z80A-DMA	27.50
Z80-S10/0	23.95
Z80A-S10/0	28.95
Z80-S10/1	23.95
Z80A-S10/1	28.95
Z80-S10/2	23.95
Z80A-S10/2	28,95
Z80-S10/09	17.95
Z80A-S10/9	22.95
Z80B-CPU	18.95
Z80B-CTC	17.95
Z80B-CTC Z80B-P10	17.95
Z8671	39.95
Z6132	34.95

#### **CMOS**

			• • • • • • • • • • • • • • • • • • • •				
74C00	.35	74C374	2.75	4019	.45	4098	2.49
74C02	.35	74C901	.80	4020	.95	4099	1.95
74C04	.35	74C902	.85	4021	.95	14409	12.95
74C08	.35	74C903	.85	4022	1.15	14410	12.95
74C10	.35	74C905	10.95	4023	.35	14411	11.95
74C14	1.50	74C906	.95	4024	.75	14412	12.95
74C20	.35	74C907	1.00	4025	.35	14419	4.95
74C30	.35	74C908	2.00	4026	1.65	4502	.95
74C32	.50	74C909	2.75	4027	.65	4503	.65
74C42	1.75	74C910	9.95	4028	.80	4508	1.95
74C48	2.10	74C911	10.00	4029	.95	4510	.95
74C73	.65	74C912	10.00	4030	.45	4511	.95
74C74	.85	74C914	1.95	4034	2.95	4512	.95
74C76	.80	74C915	2.00	4035	.85	4514	1.25
74 <b>C</b> 83	1.95	74C918	2.75	4040	.95	4515	2.25
74C85	1.95	74C920	17,95	4041	1.25	4516	1.55
74C86	.95	74C921	15.95	4042	.75	4518	1.25
74C89	4.50	74C922	5.95	4043	.85	4519	1.25
74C90	1.75	74C923	5,95	4044	.85	4520	1.25
74C93	1.75	74C925	6.75	4046	.95	4522	1.25
74C95	1.75	74C926	7.95	4047	.95	4526	1.25
74C107	1.00	74C927	7.95	4049	.55	4527	1.95
74C150	5.75	74C928	7.95	4050	.55	4528	1.25
74C151	2.25	74C929	19.95	4051	.95	4531	.95
74C154	3.25	74C930	19.95	4053	.95	4532	1.95
74C157	1.75	4000	.35	4060	1.45	4538	1.95
74C160	2.00	4001	.35	4066	.75	4539	1.95
74C161	2.00	4002	.25	4068	.40	4543	2.70
74C162	2.00	4006	.95	4069	.35	4555	.95
76C163	2.00	4007	.29	4070	.35	4556	.95
74C164	2.00	4008	.95	4071	.30	4581	1.95
74C165	2.00	4009	.45	4072	.30	4582	1.95
74C173	2.00	4010	.45	4073	.30	4584	.95
74C174	2.25	4011	.35	4075	.30	4585	.95
74C175	2.25	4012	.25	4076	.95	4702	12.95
74C192	2.25	4013	.45	4078	.30	4724	1.50
74C193	2.25	4014	.95	4081	.30	80 <b>C</b> 07	.95
74C195	2.25	4015	.95	4082	.30	80C95	.85
74C200	5.75	4016	.45	4085	.95	80C96	.95
74C221	2.25	4017	1.15	4086	.95	80C97	.95
74C373	2.75	4018	.95	4093	.95	80C98	1.20

HOURS: Mon. - Fri., 9 to 5; Sat., 11 to 3



JDR MICRODEVICES, INC. 1224 So. Bascom Ave. San Jose, CA 95128 800-538-5000 • 800-662-6279 (CA) (408) 995-5430 • Telex 171-110

**VISIT OUR RETAIL STORE!** 

TERMS: For shipping include \$2.00 for UPS ground, \$3.00 for UPS Blue Label air. \$10.00 minimum order. Bay Area residents add 6½% sales tax. California residents add 6% sales tax. We reserve the right to limit quantities and substitute manufacturer. Prices subject to change without stitute manufacturer. Prices subject to change without notice. Send SASE for complete list.

### 2716 EPROMS 450NS (5V)

ALL MERCHANDISE 100% GUARANTEED!

### 8/4.95 ea.

CALL US FOR VOLUME QUOTES

800			
800 8035 8080A 8085 8085A-2 8086 8155 8155 8185-2	16.95 19.95 3.95 12.95 16.95 99.95 39.95 11.95 29.95 39.95 39.95	THE PERSON OF TH	820 821 821 822 823 823 823 823 823 823 824
3748 3755	29.95 44.95		825 825
TIW!			825 825

68	00
6800	5.70
6802	10.95
6808	9.95
6809	24.95
6809E	29.95
6810	4.60
6820	4.95
6821	4.95
6828	9.95
6834	16.95
6840	14.95
6843	42.95
6844	44.95
6845	16.95
6847	15.95
6850	4.75
6852	5.75
6860	10.95
6862	11.95
6875	6.95
6880	2.95
68B00	10.95
68B21	12.95
68 <b>B</b> 50	12.95

10/1.00 6/1.00 6/1.00 .79 .99

### 8200

45.00 05 12 14 16 24 26 28 37 38 39 43 1.85 3.85 1.80 2.50 1.80 4.90 19.95 4.85 4.45 50 51 14.95 4.75 53 53-5 9.25 9.85 8255 8255-5 4.75 5.25 8.75 6.90 8257 8259 8272 39.95 29.95 8275

9.50

6.65

6.65

5.70

6.65

6.50

25.00

49 95

8279

8283

8284

8286

8287

8288

8279-5 8282

### **CIRCUITS**

MC1330 MC1350 1.29 MC1358 1 79 LM380 1.29 LM386 LM565 .99 LM741 29 LM1310 2.90 LM1800 2.99 LM1889 1.49



### **EPROM ERASERS**

PE-14	78.50
PE-14T (with timer)	108.50
PE-24T (with timer)	154.50
ALL ARE HIGH QUALITY LINITS	<b>ENCLOSED IN</b>

A BLACK ANODIZED ALUMINUM ENCLOSURE.

OUR AD MAY BE IMITATED BUT O OUR SERVICE CAN NEVER BE DUPLICATED.

#### LINEAR **VOLTAGE REG's** LM301V 89

LM308V

LM309K LM311

LM317T LM317K

LM318

LM324 LM337K

LM377

LM380 LM386V

LM555V

LM556

LM565 LM566V

LM567V LM723

LM733

LM741V LM747

LM748V LM1310

MC1330V MC1350V

MC1358 LM1414

LM1458V LM1488

LM 1800

LM1889

LM3900

LM3914

LM3915

LM3916 75451V 75452V

75453V

M3909V

LM323K

98

64

3.95

4 95

3.95

2.29

1.29

39

69

1.49

1.29

98

.29

2.90

1.29

1.59

.99

2.99

2.49

.59

98

3.95

3.95 3.95

.39

99

7808T	.99	7912T	.89
7812T	.79	7915T	1.19
7815T	.99	7924T	1.19
7824T	.99		
7805K	1.39	7905K	1.49
7812K	1.39	7912K	1.49
7815K	1.39	79LO5	.79
78LO5	.69	79L12	.79
78L12	.69	79L15	.79
78L15	.69		
		LM317K	3.95
LM309K	1.49	LM323K	4.95
LM317T	1.95	LM337K	3.95
7 70 2	20 K -	TO 2   - T	0.02

7905T

### 74SOO SERIES

14500 SERIES						
.44	74574	.69	745163	3.75	74\$257	1.39
.48	74\$85		745168	4.65	74S258	1.49
.48	74586	1.44	74S169	5.44	74S260	1.83
.79	745112	1.59	745174	1.09	745274	19.95
.79	74S113	1.98	74\$175	1.09	74S275	19.95
.48	74S114	1.50	745181	4.47	74S280	2.90
.98	74S124	2.77	74\$182	2.95	74S287	4.75
.69	74S132	1.24	74\$188	3.95		4.45
.88	745133	.98	74S189	14.95		6.98
.70	745134	.69				6.95
.68	74S135	1.48				3.45
	<b>74S</b> 138	1.08				3.45
	745139	1.25				7.95
	745140	1.45				5.75
	74S151					2.98
	74\$153					9.95
	74S157					16.85
						17.85
						15.60
1.25	745162	3.70	745253	7.45		7.80
					7435/1	1.00
	.48 .48 .79 .79 .48 .98 .69 .88 .70	.44 74S74 .48 74S85 .48 74S86 .79 74S113 .48 74S114 .98 74S12 .88 74S132 .88 74S133 .70 74S134 .68 74S135 .98 74S138 .48 74S139 .98 74S140 .187 74S151 .168 74S153 .44 74S157 .78 74S158 .79 74S158	.44 74\$74 .69 .48 74\$85 2.39 .48 74\$86 1.44 .79 74\$112 1.59 .79 74\$113 1.98 .48 74\$14 1.50 .98 74\$134 1.50 .98 74\$133 .98 .70 74\$135 1.24 .88 74\$135 1.48 .98 74\$136 1.08 .98 74\$136 1.08 .98 74\$137 1.25 .98 74\$140 1.45 1.87 74\$151 1.19 .187 74\$151 1.19 .188 74\$157 1.19 .78 74\$158 1.45 .79 74\$161 2.85	.44 74\$74 .69 74\$163 .48 74\$85 2.39 74\$168 .48 74\$86 1.44 74\$169 .79 74\$112 1.59 74\$174 .79 74\$113 1.98 74\$175 .48 74\$114 1.50 74\$181 .98 74\$12 2.77 74\$182 .69 74\$132 1.24 74\$188 .88 74\$133 .98 74\$189 .70 74\$134 .69 74\$194 .68 74\$135 1.48 74\$195 .98 74\$136 1.08 74\$194 .87 74\$13 1.25 74\$197 .98 74\$140 1.45 74\$201 .87 74\$151 1.19 74\$240 .44 74\$157 1.19 74\$241 .78 74\$158 1.45 74\$241 .78 74\$158 1.45 74\$241 .78 74\$158 1.45 74\$241	.44 74874 .69 748163 3.75 .48 74885 2.39 748168 4.65 .48 74886 1.44 748169 5.44 .79 748112 1.59 748174 1.09 .48 748113 1.98 748175 1.09 .48 748114 1.50 748181 4.47 .98 748124 2.77 748182 2.95 .69 748132 1.24 748188 3.95 .88 748133 98 748189 14.95 .70 748134 69 748194 2.95 .68 748135 1.48 748195 1.89 .98 748136 1.25 748197 4.25 .98 748140 1.45 748201 14.95 .187 748151 1.19 748224 3.95 .187 748151 1.19 748241 3.75 .78 748158 1.45 748241 3.75 .78 748158 1.45 748241 3.75 .78 748158 1.45 748241 3.75 .78 748158 1.45 748241 3.75 .78 748158 1.45 748241 3.75 .78 748158 1.45 748241 3.75 .78 748158 1.45 748241 1.90	.44 74874 .69 748163 3.75 748257 .48 74885 2.39 748168 4.65 748258 .48 74886 1.44 748169 5.44 748260 .79 748112 1.59 748174 1.09 748274 .79 748113 1.98 748175 1.09 748275 .48 748114 1.50 748181 4.47 748287 .89 748124 2.77 748182 2.95 748287 .69 748132 1.24 748188 3.95 748287 .88 748133 98 748189 14.95 748288 .88 748133 98 748189 14.95 748289 .68 748135 1.48 748195 1.89 748301 .68 748136 1.87 748196 4.90 748373 .98 748140 1.45 748201 14.95 748381 .87 748151 1.9 748225 8.95 748412 1.68 748153 1.9 748241 3.75 748471 .44 748157 1.9 748241 3.75 748374 .44 748157 1.9 748241 3.75 748374 .48 748158 1.48 748241 3.75 748374 .49 748158 1.49 748241 3.75 748374 .40 748158 1.48 748241 3.75 748374 .41 748157 1.9 748241 3.75 748374 .42 748158 1.45 748241 3.98 748474 .43 748158 1.45 748241 1.90 748482

#### \$69.00 APPLE FAN

- EXTRA PLUG-IN CARDS CAN CAUSE YOUR APPLE TO OVERHEAT
- ULTRA-QUIET APPLE FAN DRAWS COOL AIR THROUGH YOUR COMPUTER
- ELIMINATES DOWN TIME
- SAVES REPAIR CHARGES
- INCREASES RELIABILITY
- CLIPS ON NO HOLES OR **SCREWS**
- COLOR MATCHES APPLE
- LONG LIFE LOW NOISE MOTOR



APPLE IS A TRADEMARK OF APPLE COMPUTER INC

### **TRANSISTORS**

PN2222	10/1.00	100/ 8.99
2N2222	.25	50/10.99
2N2907	.25	50/10.99
2N3055	.79	10/ 6.99
2N3904	10/1.00	100/ 8.99
2N3906	10/1.00	100/ 8.99
1N4148 (11	N914)	10/ 1.00
1N4004	•	25/ 1.00

### IC SOCKETS

1.99

100

	,	100
8 pin ST	.13	.11
14 pin ST	.15	.12
16 pin ST	.17	.13
14 pin ST 16 pin ST 18 pin ST	.20	.18
20 pin ST	.29	.27
22 pln ST	.30	.27
24 pin ST	.30	.27
28 pin ST	.40	.32
40 pin ST	.49	
ST = SOI	DERTA	IL
8 pin WW 14 pin WW	.59	.49
14 pln WW	.69	.52
16 pin WW	.69	.58
18 pin WW		
20 pin WW	1.09	.98
22 pin WW		
24 pln WW		
28 pin WW		
40 pin WW		
WW = W	INCAAN	4 -

### CONNECTORS

RS232 MALE	3.25
RS232 FEMALE	3.75
RS232 HOOD	1.25
S-100 ST	3.95
S-100 WW	4.95
	4.95

### **DIP SWITCHES**

4 POSITION	.85
5 POSITION	.90
6 POSITION	.90
7 POSITION	.95
8 POSITION	.95

### 7400 SERIES

7400	.19	7451	.23	74136	.50	74186	18.50
7401	.19	7453	.23	74141	.65	74190	1.15
7402	.19	7454	.23	74142	2.95	74191	1.15
7403	.19	7460	.23	74143	2.95	74192	.79
7404	.19	7470	.35	74144	2.95	74193	.79
7405	.22	7472	.29	74145	.60	74194	.85
7406	.22	7473	.34	74147	1.75	74195	.85
7407	.22	7474	.35	74148	1.20	74196	.79
7408	.24	7475	.49	74150	1.35	74197	.75
7409	.19	7476	.35	74151	.65	74198	1.35
7410	.19	7480	.59	74152	.65	74199	1.35
7411	.25	7481	1.10	74153	.55	74221	1.35
7412	.30	7482	.95	74154	1.40	74246	1.35
7413	.35	7483	.50	74155	.75	74247	1.25
7414	.55	7485	.65	74156	.65	74248	1.85
7416	.25	7486	.35	74157	.55	74249	1.95
7417	.25	7489	4.95	74159	1.65	74251	.75
7420	.19	7490	.35	74160	.85	74259	2.25
7421	.35	7491	.40	74161	.70	74265	1.35
7422	.29	7492	.50	74162	.85	74273	1.95
7423	.29	7493	.49	74163	.85	74276	1.25
₹425	.29	7494	.65	74164	.85	74279	.75
₹426	.29	7495	.55	74165	.85	74283	2.00
*427	.29	7496	.70	74166	1.00	74284	3.75
*428	.45	7497	2.75	74167	2.95	74285	3.75
<b>*43</b> 0	.19	74100	1.00	74170	1.65	74290	.95
*432	.29	74107	.30	74172	5.95	74293	.75
7433	.45	74109	.45	74173	.75	74298	.85
₹437	.29	7411C	.45	74174	.89	74351	2.25
*438	.29	74111	.55	74175	.89	74365	.65
7440	.19	74116	1.55	74176	.89	74366	.65
7442	.49	7412C	1.20	74177	.75	74367	.65
7443	.65	74121	.29	74178	1.15	74368	.65
7444	.69	74122	.45	74179	1.75	74376	2.20
7445	.69	74123	.55	74180	.75	74390	1.75
7446	.59	74125	.45	74181	2.25	74393	1.35
7447	.69	74126	.45	74182	.75	74425	3.15
7448	.69	74128	.55	74184	2.00	74426	.85
7450	.19	74132	.45	74185	2.00	74490	2.55

HOURS: Mon. - Fri., 9 to 5; Sat. 11 to 3



**IDR MICRODEVICES, INC.** 1224 S. Bascom Ave. San Jose, CA 95128 800-538-5000 • 800-662-6279 (CA) (408) 995-5430 • Telex 171-110

**VISIT OUR RETAIL STORE!** 

TERMS: For shipping include \$2.00 for UPS Ground, \$3.00 for UPS Blue Label Air. \$10.00 minimum order. Bay Area residents add 6½% sales tax. California residents add 6% sales tax. We reserve the right to limit quantities and substitute manufacturer. Prices subject to change without notice. Send SASE for complete list.



INSTRUMENT CLOCK
APPLICATIONS:
• In-dash autoclocks
• After-market auto/
RV clocks
• Aircraft-marine clks
• 12VDC oper. Instru• Portable/battery
powered instruments

Powered Instrumnts
Features: Bright 0.3" green display. Internal crystal time-base. 10.5 sec. /day accur. Auto display brightness control logic. Display color filterable to blue, blue-green, green & yellow. Complete—just add switches and lens.

MA 1003 Module (3.05"Lx1,75"Hx.98"D) , \$16.95

#### CLOCK MODULES

MA1023 .7" Red Digital LED Clock Module	8.95
MA1026 .7" Dig. LED Alarm Clock/Thermometer	18.95
MA5036 .3" Red Digital LED Clock/Timer	6.95
MA1002 .5" Red Digital LED Clock & Xformer	9,95
MA1010 .8" Red Digital LED Clock	7.95
MA1032 CBA .5" Digital LCD Clock	17,95
MA1043 ,7" Green Digital LED Clock	8.95
TRANSFORMERS	

102-P20 Xformer for MA1023, 1043 & 5036 Modules 3.49
102-P22 Xformer for MA1026 Clock Modules 3.49
102-P24 Xformer for MA1010 Clock Modules 3.49

#### Sun Power Your Electronics! SOLAR CELL PANEL KIT



- Fastures:

  Output: 10VDC, to 100mA in Series
  5VDC, to 200mA in Parallel Panel may be easily connected for Series or Parallel out
- Series or Parallel out

  Over 11 square inches of active cell
  surface

  Voltage lins tep @ 0.5V increments

  Provision for charging batteries

  Overall penel size:

  4%"L x 4%" H x ½"D

JE305 Solar Cell Panel XII contains 20 each solar cells, On the board are power line tags which glow the user to select voltages voltage at a time) from USYDC to 10 VDC. The applications of each clamb for third respanded by coupling additional panels in series more voltage or in parallel for more current. The premium grader cells provide the current necessary for the operation of most remainder voltage or in parallel start powered cassette tage players unlimited appertmental solar projects.

.....\$39.95

### **EPROM Erasing Lamp**



Special conductive foam liner eliminates stati Bullit-in safety lock to prevent UV exposure. Compact — only 7-5/8" x 2-7/8" x 2" Complete with holding tray for 4 chips. UVS-11EL Replacement Bulb

UVS-11E ..... \$79.95

### **JOYSTICKS**



5K Linear Taper Pots JS-100K JVC-40

### **ALLIGATOR CLIP TEST LEADS**



ds, color coded. Insulated alligator clip on each end. 15 h black, red. blue, white and vellow.

#ALCP (10 per pack) ...... \$2.95/pkg.

### JE215 Adjustable Dual Power Supply

General Description: The JE215 is a Dual Power Supply with Independent adjustable positive and negative output voltages. A separate adjustment for each of the supplies provides the user unlimited applications for IC current voltage requirements. The supply can also be used as a general all-purpose variable power supply.

a general all-purpose variable power FEATURES:
Adjustable regulated power supplies, pob. and neg 1.2VDC to 15VDC
Power Output leach supply).
Standard Standa

JE215 Adj. Dual Power Supply Kit (as shown) . . \$24.95 (Picture not shown but similar in construction to above)
JE 200 Reg. Power Supply Kit (5VDC, 1 amp) . . 514.95
JE 205 Adapter Brd. (to JE 200) 15.29 8 ±12V . \$12.95
JE 210 Var. Pwr. Sply. Kit, 5-15VDC, to 1.5amp . \$19.95

### National Semiconductor Clock Modules MICROPROCESSOR COMPONENTS

ı	8080	A/8080A SUPPORT DEVICES		DATA A	ACQUISITION (CONTINUED) -	_
į	INS8080A-	CPU	4.95	ADC0009CCN	8-Bit A/D Converter (8-Ch, Multi.)	5
ı	DP8712	B Bit Input/Output	1.25	ADGBIJCEN	8-Bit A/D Converter (I6-Ch, Wulti,)	10
ı	DPI214	Priority Interrupt Control	5.95	DACIONALCH	10-Bit D/A Conv. Micro. Comp. (0.05%)	111
ı	DP8216	BI-Directional Bus Driver	3.49	DACI004LCN	10-Bil D/A Conv. Micro. Comp. (0.20%)	
Į	DPI2M	Clock Generator/Driver	1.95	DACI020LCN	IO-Bit D/A Converter 10.05% Lin.1	
ľ	DP82%	Bus Dilver	3.49	DACIOZZLEN	10-Bit D/A Converter (0.20% Lin.)	5
ı	DP8728	System Controller/Bus Driver	6.95	DACI222LCN	12-Bit D/A Convertee (0.20% Lin.)	9
i	DP8238	System Controller	5.95	CD4051N	B-Chennel Multiple rer	i
ı	INS8243	I/O Expander for 48 Series	9.95	A V 5-10[3	MK BAUD VART	- 6
ı	17458250	Asynchronous Comm. Element	16:95		BAM'S	_
ı	DP8251	Prog. Comm. I/O (USART)	6.95	1101	256=1 Static	- 1
ı	OP8253	Prog. Intervel Timer	8.95	1101	1024x Dynamic	
ı	DP8755	Prog. Peripherel I/O [PPI]	5,95	2101 (8101)	256 x 4 Static	
ı	DP9257	Pros. OMA Control	9.95	2102	1004 #1 Static	- 1
ı	DP8759	Prog. Interrupt Control	9.95	21 1.02	1024 # 1 51 #1 fc	1
1	DP8275	Prog. CRT Controller	29.95	2311 (6111)	256 = 4 Static	2
ı	(DPII219	Prog. Keyboard/Display Infarface	9,95	2112	756=4 Static MDS	- 1
ı	DP8301	System Timing Element	6.95	2814	1024 #4 Static 450ns	-
į	DP8304	8-Bit Bi-Orrectional Receiver	3.95	21141.	1024 x 4 Static 450ns Low Power	
Ì	OP8307	8-Bit Bi-Directional Receiver	3.95	2114-2	1024 x 4 Static 200ms	1
ı	DP8308	8-Bit Bi-Directional Receiver	3.95	211412	1094x4 Static 200ns Low Power	- 2
i	DP\$310	Octal Latched Peripheral Driver	5.25	745200	256×1 Static	6
į	DPIJI1	Octal Latched Peripheral Driver	5.25	4116N-4 (UPD416)	16K Dynamic 250ns (MNS290N-4)	2
ı				4164N-3	64K Dynamic 200ns	19
ı		0/6800 SUPPORT DEVICES —		MM2147J	40%+1 Fast 79ns	7
ı	MC6800	MPU	7,95	5101	256 x 4 Static	7
ı	MC6802CP	MPU with Clock and RAM	14.95	MMM5261	1024x1 Dynamic Fully Decoded	
3	MC6810API	128×8 Static RAM	4,95	MM5262	2K x J Dynamic	
ı	MC6821	Peripharel Inter, Adapt (MC6820)	1,49	N/ N/5280/2107	4096x1 Dynamic	- 4
1	MC6828	Priority Interrupt Controller	17.95		16K Dynamic (50ns (UPD4)6C-3)	3
ı	MC6830L8	1024×6-Bit RDM [MC44A30-6]	14.95	MNI52981-3A	BK Dyn. 200ns (lower is of MM5290.)	1
ı	M C6850	Asynchronous Comm. Adapter	6.95	HM6116-8	16K (2K+8) Static 200ns	14
١	MC6652	Synchronous Serial Data Adapter	6.95	82525	64 Bit RAM (16+40C)	1
ı	MC 6860	0-600pps Digital MODEM	10.95	UPD414/MK4027	ex Dynamic IS-pin	4
ı	MC6862	2400bps Modulator	12.96	TMS4044-45NL	4K Static	9
	1/1C6880 A	Quad 3-State Bus, Trans. (MCITX)	2.25	Thesanes		

TVI	ICHONHOCE220K CHINS		_
Z10 (780C)	CPU (MK380N) (2MHz)	11.95	
Z80A (780-1)	CPU [MK360N-4] [4MH2]	13:95	
CDP1807	CPU	19:95	
2650	MPU	15:95	1
DM2901ADC	CPU-4-Bit Stics (Com. Temp. Grade)	19195	
MC 56502	MPU w/Clock (65K Bytes Memory)	11.95	
NS8035N4	MPU(-Bit ((MHz)	7.95	ı.
NS8039N-4	CPU-Sql. Chip 8-Bit [128 bytes RAM]	9.95	ŀ
INS8040N-4	CPU (256 Bytes RAM)	24.95	ŀ
INS8070N	CPU-M Bytes RAM	24.95	١.
IN 58073N	CPU w/Basic Micro Interpreter	29.95	и
PROBS	CPU	9.95	П
TM59900/L	MPU-16 Bit	39.95	
	- SHIFT REGISTERS -	_	-
MIMS00H	Qual 25-Bit Oynamic	-50	
MNISOJH	Dual 50-Bit Dynamic	50	ŀ

MNISQJHI	Dual 50-Bit Dynamic	
N11/1506HI	Dual 100-Bit Static	. 5
MW503H MW506H MW510H	Dual 64-Bit Accumulator	.5
MW1402N	256-Bit Dynamic	2.9
MINITAGEN MINITAGEN MINITAGEN MINITAGEN MINITAGEN 2504 V (1404 M)	1024-Bit Dynamic/Accumulator	1.9
NIMISQLEH	500/512-Bit Oynamic	1.9
NUNEQUEN	Octal 80-Bit	9.9
MN5035N	Octal 80-Bit	9.9
2504 V (1404 A)	1024-Bit Dynamic	1.8
2518N	Hex 32-Bit Stalic	3.9
2522 V	Dual 132-Bit Static	2.5
2524 V	SI2-BII Dynamic	. 9
2525 V 2527 V 2529 V	1024 Bit Dynamic	2.1
2527 V	Dual 256-Bit Static	2.1
2520V	Dual 250-Bit Static	4.0
2529 V	Dual 20 Bit Static	4.0
2529 V 2532 N 3343 P.G	Quad 80-Bill Static	2.5
3M1PG	FIFO (Dual 80)	6.5

П		(c. aa. aa)	
ı		DATA ACQUISITION	
ı	AFIOD-ICN	Universal Active Filter 2.5%	
1	AF121-1CJ	Touch Tone Low Band Filter	
Ш	AF122-1CJ	Touch Tone High Band Fitter	
J	LM308CH	Super Gain Op Amp	
ı	LM3312	Constant Current Source	
ı	LM335Z	Temperature Transducer	
ı	LF356N	JEET Input Op Amp	
ı	LF398N	Sample & Hold Ampittiers	
ı	LN398H	Temp. Comp. Prec. Ref. (Sppm/C5)	
ı	ADC0004LCN	B-Bit A/D Convertor (1 LSB)	
ı	DAC0806LCN	8-Bit D/A Converter (0.78% Lin.)	

PROMS/EPROMS NMOS READ ONLY MEMORIES M C M66720 M C M66740 M C M66750 MICROPROCESSOR MANUALS SPECIAL FLINCTION D\$0025CN D\$0026CN IN\$177IN-IN\$2651N MM58167N MM5814N COP402N Floopy Disc Controlled Color Communication Color Microprocessor Rail Time Clock Microprocessor Compatible Clock Microprocessor Compatible Clock Microprocessor Compatible Clock Microprocessor Compatible Clock Microprocessor with 64-Dipt RAM and Direct LED Drive Microprocessor With Color With 84-Dipt RAM Direct With 84-Dipt RAM TELEPHONE/KEYBOARD CHIPS

EECO Rocker DIP Switch — "Mini-Dip\*w" 2400 Series
THE MOST UNIQUE DIP SWITCH AVAILABLE!

		cleanin	g/wiping action with i	e ipaid contact	Folal s	mal and bottom	seal	
PDS.	Configuration	Socket	Price	Part No.	Pos.	Configuration	Socket	Price
2	12	8 pin	.79 - 10/ 6.95	2400-6	6	123456	14 pin	1.09 - 10/ 9
3	123	8 pim	.89 - 10/ 7.95	2400-7	7	1234567	14 pm	1.19 - 10/10
4	1234	8 pin	.99 - 10/ 8,95	2400-8	8	12345578	15 pm	1.29 - 10/11
4	ABCD	8 pin	.99 - 10/ 8.95	2400-9	9	123456789	18 pin	1.39 - 10/12
6	C54321	14 pin	1.09 - 10/ 9.95	2400-10	10	0123456789	20 pin	1.49 - 10/13

### JE608 PROGRAMMER

GENERAL APPLICATIONS:

To program EPROMS 2704 and 2708.

To program EPROMS 2704 and 2708.

To program EPROMS 2704 and 2708.

To read the contents of a pre-programmed EPROM To compare PEROMS to reconstruction of the content of the reconstruction of the reconstructi

Order of a support if case with light ten purpose. On Weight 5 to 0. Weight 5 to

\$399.95 JE608A Assembled and Tested .....

JE608-16K ADAPTER BOARD

GENERAL DESCRIPTION:
The JE608-16K Adapter Boards show to JE608 Programmer to be modified for the additional programming of the 2716 and 2775 process to the process of the programming of the 2716 and as for selecting the proper power and tening pusses to be applied to the EPROM. Programming and amusting the 2716 LISK EPROM is done scorestely to each hard 10248 of the EPROM Boards of the seating field RAM capacity in the JE608 Programmer.

New Holdwill of the EPHUM because of the assumpt as the August of the Au

S10.00 Min. Order — U.S. Funds Dnly Calif. Residents Add 6% Sales Tax Postage—Add 5% plus \$1.50 Insurance

Spec Sheets - 25¢ Send 88¢ Postage for your FREE 1982 JAMECO CATALDG





PHONE ORDERS (415) 592-8097

\$599.95

MAIL ORDER ELECTRONICS - WORLDWIDE 1355 SHOREWAY ROAD, BELMONT, CA 94002 PRICES SUBJECT TO CHANGE

### BOOKS National Semiconductor Interall – Intel National CMOS Data Book 1860 capast 344, CD4000, and A/D Converters National Interact Data Book 1860 capast 344, CD4000, and A/D Converters National Interact Data Book 1970 agest DP D, S58000, DS3800, DS75000, etc. National Linear Data Book 1971 begoes Interact Data Book 1972 begoes 240, LC, LM, Same 1974 begoes 240, LS, LM, S, and DM8000 Sames 1874 begoes 240, LS, LM, S, and DM8000 Sames 1874 begoes 240, LS, LM, S, and DM8000 Sames 1975 begoes 250, LS, LM, S, and DM8000 Sames 1975 begoes 250, LS, LM, S, and DM8000 Sames 1975 begoes 250, LS, LM, S, and DM8000 Sames 1975 begoes 250, LM, S, LM, S, and DM8000 Sames 1975 begoes 250, LM, S, LM, S, and DM8000 Sames 1975 begoes 250, LM, S, LM, S, and DM8000 Sames 1975 begoes 250, LM, S, 16 95 30002 15 95 30001 18.95 .16.95 17.50

### **AC and DC Wall Transformers**



With Universal Plug and 9V Battery Snap

9V Battery Snap tive voltages: 6,9,12VDC, ty selection (+ i-), six-foot om adapter to plugs — six-tine from adapter to battery

U		snap. t20V/60Hz, 300m	
Part No.	Input	Output	Price
AC 250	117V/60Hz	12VAC 250mA	\$3.95
AC 500	117V/60Hz	12VAC 500mA	\$4.95
AC1000	117V/60Hz	12VAC 1 amp	\$5.95
AC1700	117V/60Hz	9VAC 1.7 amp	\$3.95
DC6912	120V/60Hz	6.9.12VDC 300mA	\$9.95
DV9200	117V/60Hz	9VDC 200mA	\$3.25
DC900	120V/60Hz	9VDC 500mA	\$3.95

### CONNECTORS



UG1094/U	BNC Bulkhead Recp \$1.29
UG260/U	BNC Plug
PL259	UHF Plug \$1.60
PL258	UHF Adapter
SD239	UHF Panel Recp S1.29
UG 175/U	UHF Adapter S .49
UG89/U	BNC Jack
UG88/U	BNC Plug \$1.79
22/44SE	P.C. Edge (22/44 Pin) \$2.95
OB51226	Cover for DB25P/S \$1.75
D20418-2	Screw Lock Hdwr. (2) DB25S/P 2/S.99
OB25S	D-Subminiature Socket \$3.50
DB25P	O-Subminiature Plug \$2.95

### TRS-80 **16K Conversion Kit**

Expand your 4K TRS-80 System to 16K

Kit comes complete with:

# 8 ea. MM5290 (UPD416/4116) 16K Dyn. Rams (\*NS)
# Documentation for Conversion
TRS-16K2 \*150NS \$29.95 TRS-16K3 \*200NS TRS-16K4 \*250NS \$24,95

### JE610 ASCII **Encoded Keyboard Kit**



The JE610 ASCII Keyboard Kit can be interfaced into most any computer system. The kit comes complete with an industrial grade keyboard switch assembly (62-keys), ICs, sockets, connector, electronic components and a double-sided printed wiring board. The keyboard assembly requires +50 W 150mA and -12V Ø 10 mA for operation. Features 60 keys generate the 126 characters, upper and lower case ASCII set. Fully 126 characters, upper and lower case ASCII set. Fully 126 characters, upper and lower case ASCII set. Fully 126 characters upper part of the properties of the pr

DTE-AK [case only - 34"Hx11"Wx84"D)\$ 49.95

NEWI JE212 - Negative 12VDC Adapter Board Kit for JE610 ASCII KEYBOARD KIT Provides -12V DC from incoming 5V DC . . . \$9.9


### **JE600** Hexadecimal Encoder Kit

FULL 8-BIT LATCHED OUTPUT 19-KEY KEYBOARD



The JE600 Encoder Keyboard Kit provides two separate hexadecimal digits produced from sequential key entries to allow direct programming for 8-bit microprocessor or 8-bit memory circuits. Three additional keys are provided for user operations with one having a bistable output swellable. The outputs are latched and monitored with 9 LED readouts. Also included is a key entry strobe. Features: Eufl 8-bit latched output for microprocessor use. Three user-define keys with one being bistable operation. Debounce circuit provided for all 19 keys. 9 LED readouts to verify entries. Easy interfacing with standard 16-pin IC connector. Only "5VDC required for operation. Size: 3%" ht x 8%" W x 8%" D 1600/DTE-HK (After assembled LE600/DTE-HK (After assembled LE600/DTE-HK) (After assembled LE600/DTE-HK) (After assembled LE600/DTE-HK)

JE600 Kit PC Board & Computs. (no case) . \$59.95 K19 19-Key Keyboard (Keyboard only) . . . \$14.95 DTE-HK (case only -31/2"Hx81/4"Wx81/4"D) \$44.95



# FRAIK

If you need information on outdated or rare equipment—a schematic parts list etc —another reader might be able to assist. Simply send a postcard to Opera-TION ASSIST POPULAR ELECTRONICS 1 Para Ave New York NY 10016 For those who can help readers please re spond directly to them. They il appreciate it. iOnly those items regarding equipment not available from normal sources are published i

RCA model MI12188 audio power amplifier. Need schematic and operation service manual, S.A. Kizis, Dowling College, Oakdale, NY 11769.

Roberts Model 440 recorder/amplifier, Need Part No. 40-43 (solenoid is a 170 ohm coil). J.G. Morgan, 1001 Woodglen Dr. Roseville, CA 95678.

Precision Apparatus Co., Inc., Model ES-550B oscilloscope. Need operation and service manuals. Bitl Jones, 47 Mack St., Plains, PA 18705.

NRt Model 212 VOM. Need operation manual and schematic. Mike Adams, Route 4, Box 764, Panama City, FL 32405.

Sears Silvertone 12 tube radio. Need any information available, (1930 model). Howard Hartzell, R.D. 2, Box 489, Mifflinburg. PA 17844.

Triplett Model 3441 oscilloscope. Need owners manual. Mark Dudtey, 25 Forest St., South Burlington, VT 05401.

Flectro-Voice Model EUR-2A stereo receiver. Need schematic. Terry Sickafuse, 750 Charlotte Dr., Hermitage, PA

Honeywelt Model 3500 digital voltmeter. Need operation and service manuals. John Pankow, Box 86, Chiefland, FL 32626

Philico Model PMS2048LVC-3205 shift register. Need specifications. Dennis P. Dierks, 1614- 68th Ave, N.E., Minneapolis, MN 55432.

Bigeton Model BR-260, Serial #49120 cassette recorder Need drive belt or source, Don F. Lehman, 378 Fairway Dr. Columbus, OH 43214

National Cash Register Baudot Printer Model T6-MM-73-S01-N6, keyboard # K6-M6-64-S01-N4, Need schematic, W. Rivers, 604 W. 147th St., New York, NY 10031.

Hewlett Packard Model 400D VTVM, Need Instruction book and schematic, J. P. Andrasko, 54-31 65th Pl., Maspeth, NY 11378

Paco Model SA-40 amplifier. Need operating manual, schematic and service manual, G. Balok, 72000 Lassler, Romeo, MI 48065

Htckock Model 6005 tube tester. Need schematic and roll charts. Larry Shannon, 5615 Truscott Terrace, Lakeview, NY 14085.

RCA Model 280 console radio. Need owners manual, parts list, diagram, and service information. Herry T. Hubbart, W9ABF, Illinois Verterans Home, Cottage 90, Section 109-4, Quincy, IL 62301.

Precision Apparatus Model 860 multi-range volt-ohm-ampmeter. Need schematic or construction book. Altan Madsen, 4608 38th Ave NE, Salem, OR 97305.

Knight Model R-100A receiver. Need assembly and operation manuals. G. Ziolkowski, 700 E. Oakwood Rd., Oak Creek, WI 53154

RCA Model 153 test oscillator. Need schematic and service manual. Dick Berzsenyi, 5240 Kenicott, Brighton, MI 48116.

Knight Model KN2500 CB radio. Need schematic and manu-Randy Stanley, 226 Rockwell Rd., Wilmington, NC 28405

Latayette Model 550 power amplifier. Need power transformer. Chris Lynt, 1316 Janney's Lane, Alexandria, VA 22302

Roberts Model No. 450A, Serial No. 8387-0559 tape deck. Need schematic. Tony Morales, 1761 Virgo St., Venus Gardens, Rio Piedras, PR 00926.

Omnitec Model 701 acoustic modem, Need schematic, operating manual or any Information available. Ron Hackett, 104 Fruita St., Port Jefferson, NY 11777.

HallIcrafters Model S-38 receiver. Need schematic, alignment information and manual. Audiovox MCB-1000 and Sonic Model 23 CB's, Need schematics, Thomas Sessa, 44 Ridge Rd., Yonkers, NY 10705.

Record-A-Catt Model 80A telephone answering machine. Need schematic, Joseph Seidman, 8239 Brattle Rd., Pikesville MD 21208.

FXR Model SG-215, serial #2A signal generator. Need service manual, T.S. Sebo, #100-804 18 Ave., South-West, Catgary, Alberta, Can. T2T068.

Tennelec Model MS-2 scanner. Need schematic and service manual, R. Latini, Box 6109, Hamden, CT 06517

Halticrafters Model SX25 receiver. Need voltage and resistance tables. RCA Radiola 60 radio. Need power transformer or power supply chassis. John MacJannett, 15910 Colfax St., Lowell, IN 46356.

RCA Model K-105 radio. Needs schematic diagram. M.J. Atexander, 164 Division St., Kingston, PA 18704.

Knight Model T-60 transmitter. Need schematic and operating manual, Fred Beighley, 2102 Old Oak Dr., Valparaiso, IN 48383

Akal Model X355 tape recorder. Need schematic and service information. Leigh Kingsnorth, 10548 Oakhurst Rd., Largo, FL 33540.

### FULL LINE ALL PARTS & COMPUTER PRODUCTS

P.O. Box 4430C Santa Clara, CA 95054 Will calls: 2322 Walsh Ave.

(408) 988-1640 Same day shipment. First line parts only. Factory tested. Guaranteed money back. Quality IC's and other components at factory prices.

INTEGRATED CIRCUITS

### Phone orders only (800) 538-8196

74LS00 TTL 74LS00N 74LS02N 74LS04N	25 25 25	MOS MEMORY RAM 2101-1 1 95 2102-7 85	PROM 1702± 4 50 2532 19 75 2708 3 95 2716T1 8 50	MICROPROCESSOR   IC SOCKETS   6502   6 95   Solder Tin Low P   6504   6 95   PIN 1UP PIN   6522   9 95   8 13   22   65330   9 50   14   14   24	TUP 30	DISPLAY LEOS MAN72 74
74LS05N 74LS08N 74LS10N 74LS13N 74LS20N 74LS20N 74LS22N 74LS28N 74LS30N 74LS33N 74LS38N	25 35 25 25 25 25 25 25 35 55 35	2102AL-3 1 45 2102AK-21 1 65 2104A-4 4 95 2107B-4 3 75 2111-1 2 99 2112-2 2 99 2114 2 24 2114L 300ns 4 25 2114L 300ns 2 37 416 200ns 2 95 8 4116 200ns 1 95	2716 5 Vort 5 95 8/2716 5 Vort 46 95 2732 16 5 Vort 46 95 2758 7 49 87414 39 95 8748 55 00 87554 19 95 NB2S23 2 95 NB2S123 3 95	\$600 6 95 16 16 28 8602 11 95 18 03 96 8602 11 95 18 02 36 8602 11 95 18 02 36 8602 11 95 18 06 18 00	40 58 49	D_TAT 750
74LS74N 74LS75N 74LS95N 74LS95N 74LS95N 74LS107N 74LS112N 74LS113N 74LS132N	45 50 65 85 40 45 45 75	MM5262 40 MM5280 3 00 MM5320 9 95 MM5330 9 40 PD4110-3 4 00 PD4110-4 5 00 PD111 8 95 42004 11 50 82525 2 90	N825126 5 75 N825129 4 75 N825131 4 95 N825136 8 75 N825137 8 75 DM6577 2 90 B223 3 50	8224 2 50 1 MHz 8228 4 95 2 MMZ 8251 5 50 4 MMz 8253 8 95 5 MMz 8255 5 25 10 MMz 8257 9 00 18 MMz 8259 9 95 20 MMz 8259 9 50 20 MMz 8269 19 95 20 MMz	4 50 4 50 4 25 4 25 4 25 3 90 3 90 3 90	### ### ### ### ### ### ### ### ### ##
7-LS136N 74LS151N 74LS155N 74LS155N 74LS162N 74LS163N 74LS174N 7-LS190N 7-LS190N 7-LS190N	75 79 75 95 95 95 100 119	91L024 1 50 MM57100 2 50 GIAV38500-1 9 95 9368 3 50 410D 10 00 416 16 00 UART FIFO N/5 1013 5 50		1802E pds 17 95 32766 Hz 1861E 9 95 01 4832 MHz 3 5795 MHz 3 5795 MHz 10 per type 02 2 097157 MHz 25 per type 02 2 32765 MHz 2 100 per type 02 3 2765 MHz 100 per type 02 3 2765 MHz 100 per type 02 5 32765 MHz 100 per type 02 5 32765 MHz 3 500 per type 02 5 785 MHz 3 500 per type 02 5 785 MHz 7 743 MHz 7 744 MHz 100 per type 02 5 785 MHz 100 per type 02 5	4 00 4 50 1 20 1 95 4 50 4 50 4 50 4 50 4 50	KEYBOARDS 56 key ASCII keyboard kit 574 95 Fully assembled 84 50 Enclosure Plastic 19 95 Metal Enclosure 59 95
	e lir	Av5-10-4 2 50 S and 7400 nes in stock. talog.		5 per type 6 75 5 3710 M/2 19 warr 5% per type 05 14 31818 M/2 18 432 M/2 22 1184 M/2 B-4116 RAM 200ns 8/\$1	4 50 4 75 4 50 4 50	Test to speech synthesized with unlish- ited vocabulars, built in test to speech

Modem Kit \$60.00

State of the art, orig., answer. No tuning necessary. 103 compatible 300 baud. Inexpensive acoustic coupler plans included. Bd. Only \$17.00. Article in June Radio Electronics.

Z80 Microcomputer
16 bit I/O, 2 MHz clock, 2K RAM, ROM Bread-board space. Excellent for control, Bare Board
\$28.50. Full Kit \$99.00. Monitor \$20.00. Power
Supply Kit \$35.00. Tiny Basic \$30.00

Video Modulator Kit Convert TV set Into a high quality monitor w/o

affecting usage. Comp. kit w/full instruc. Multi-volt Computer Power Supply 8v 5 amp. ±18v .5 amp, 5v 1.5 amp, -5v .5 amp, 12v .5 amp, -12v option. ±5v, ±12v are regulated. Basic Kit \$35.95. Kit with chassis

and all hardware \$51,95. Add \$4.00 shipping. 60 Hz Crystal Time Base Kit \$4.40

### RCA Cosmac 1802 Super Elf Computer Kit \$106.95

The Quest Super Elf is the right choice for the person who has a need to learn more about computers, from an understanding of the hardware and how it goes together to beginning programming with machine language on up through basic.

#### Tremendous Value

The Super Elf is a tremendous value as it combines video, digital displays, LED displays, and music, all on a single board for \$106.95. Its unique ability for single step debugging, display of state and mode of the computer and display of addressing as an inexpensive option gives it an "easy to use" capability not available anywhere at the price

### Inexpensive Expansion

The Super Elf expansion capability is virtually unlimited and you can do it inexpensively one step at a time. Expansion includes cassette interface, additional memory, color video, Basic, ASCII keyboard, printer, floppy, S-100 bus, RS232

#### Strong Software Support

The Super Elf comes complete with power supply and detailed 127 page Instruction manual which includes over 40 pages of

Rockwell AIM 65 Computer

6502 based single board with full ASCII keyboard and 20 column thermal printer. 20 char. alphanu-menc display ROM monitor., fully expandable. \$419.00. 4K version \$449.00. 4K Assembler \$35.00, 8K Basic Interpreter \$89.00.



software, including a series of lessons to help get you started and a music program and graphics target game. Many schools and universities are using the Super Elf as a course of study. OEM's use it for training and R&D. A monthly newsletter, Questdata is devoted exclusively to software for the Super Elf and there are many software books available at low cost. You can do a tremendous amount with the software available and there is more coming every day. Of course, you can do your own programming which is fun and very rewarding.

### Free 14 Page Brochure

Send or call for a free brochure on all details and pricing of the Super Elf and its expansion. We will get it right out to you!

Elf II Adapter Kit \$24.95

#### PROM Eraser

assembled. 25 PROM capacity \$37.50 (with timer \$69.50), 6 PROM capacity OSHA/ UL version \$78.50 (with timer \$108.50).

TERMS: \$5.00 min. order U.S. Funds. Calif. residents add 6% tax. \$10.00 min. VISA and MasterCard accepted. \$1.00 insurance optional. Shipping: Add 5%; orders under \$25.00-

FREE: Send for your copy of our NEW 1982 QUEST CATALOG. Include 88¢ stamp.

### **Computer Mart**

RATE: Ads are 2" by 3". 1 insertion: \$550.00. 6 insertions: \$525.00 ea. 12 insertions, \$500.00 ea. Closing date: 1st of the 2nd mo\_preceding cover date. Send order and remittance to Computer Mart. POPULAR ELECTRONICS. 1 Park Ave., N.Y., N.Y., 10016, Direct inquiries to (212) 725-3485.



for ATARI . APPLE . PET TRS-80 • HEWLETT PACKARD and others

for brochure write or call

### COMPUTER CENTER

DigiByte Systems Corp.

New York, N.Y.

31 East 31st Street (between (between (American Brands Bidg., Madison & Park Ave.) (between 46th & 47th St.) New York, N.Y.

In N.Y. Call (212) 889-8130 Outside N.Y. Call Toll Free (800) 221-3144

CIRCLE NO 125 ON FREE INFORMATION CARD

### Save On Hewlett-Packard & TRS-80™ Computers



For the best deals on Hewlett Packard HP-85, HP-125 and Radio Shack® TRS-80 Computers, CALL OR WRITE US:

### Pan American **Electronics**

Dept. 64 • 1117 Conway • Misslon, TX 78572 Telex Number 767339 Toll Free Order Number 800/531-7466 Texas & Principal Number 512/581-2766 TM - Trademark of Tandy Corporation

CIRCLE NO. 128 ON FREE INFORMATION CARD

### Boutique Software<sup>™</sup>

CPM-Northstar-TRS80-Apple Business-Utilities-Games The Obscure-The Unusual and Rare


Get our NEW catalog and receive a FREE sample copy of the next Software Review. Send name and address — please indicate computer you own or plan to buy. Enclose 50¢ for shipping/handling. Send to:



704 Solano Ave., Albany, CA 94706 (415) 527-8717

CIRCLE NO 131 ON FREE INFORMATION CARE

### You can pay more — But you can't get more!



Model III 16K \$839

Model III 48K 2 disc & RS232C \$2100



Color Computer 4K

\$310

w/16K Ext Basic \$459

BUY DIRECT. These are just a few of our great offers which include Printers, Modems, Computers, Peripherals, DIsc Drives, Software and call TOLL FREE 1-800-343-8124

We have the lowest possible fully warranteed prices and a full complement free catalog

computer Write for your plus

245A Great Road of Radio Shack Software. Littleton MA 01460 617 - 486 - 3193

CIRCLE NO. 126 ON FREE INFORMATION CAP

### **MICROSETTE CASSETTES**

Length	Qty 10	Qty 50
C-10	\$ 7.50	\$32.50
C-20	9.00	39.00
C-60	13.50	57.00
C-90	17.50	77.50

5-screw shell, boxes, labels, product warranty. UPS shipping included. Please no P.O. box. CA Customers add taxes

MICROSETTE CO. 475 Ellis St., Mt. View, CA 94043 (415) 968-1604

CIRCLE NO 129 ON FREE INFORMATION CARD



**TRS-80** DISCOUNT DIRECT PRICES

Do It Yourself And Save Money WRITE FOR FREE CATALOG

### 1-800-841-0860 TOLL FREE

YOUR TRS-80

COMPUTER HEADQUARTERS

MICRO MANAGEMENT SYSTEMS INC.

DEPT. NO.12

Downtown Plaza Shapping Center 115C Second Ave. S.W. • Cairo. Georgia 31728 912 377 7120 Ga. Phone No

CIRCLE NO. 132 ON FREE INFORMATION CARD

### DISCOUNT PRICES HOLIDAY SUPER SALE APPLE II PLUS 48K \$1,099.00



capple computer

### FREDERICK COMPUTER **PRODUCTS**

5726 Industry Lane, Frederick, Maryland 21701 CALL (301) 694-8884

CIRCLE NO. 127 ON FREE INFORMATION CARD



PREE PREMIUM! 1982 subscribers will 1982 subscribers will receive the special MATH1 package of PC programs. You qualify to receive this valuable free gift if you check either box 2 or 3 below! Don't delay! Get started learning how to enjoy your pocket computer to-

MC/VISA Phone Subscriptions 12031 888-1946

- 1981 Charter Subscriber (Issues 1 10) S20.00 for U.S. delivery TU.S. \$24,00 to Canada U.S. \$30.00 elsewhere. 1981/82 Charter Subscriber (Issues 1
- U.S. IU.S. 548 00 to Canada U.S. \$60.00 eisewhere.) 1982 Regular Subscriber (Issues 11 - 20), \$30,00 in U.S.
- U.S 536 00 to Canada, U.S \$45.00 elsewhere.) Sample issue S3 00 in U S IU S S4 00 elsewhere I

Orders must be accompanied by payment in full. We do not issue invoices for the POCKET COMPUTER NEWSLETTER.

Name	
Aggr	
City	State Zip
NC VISA #	E » piřeš
Signature	

CIRCLE NO. 130 ON FREE INFORMATION CARD



SPEND YOUR TAX OOLLARS WITH US. WE SPE-CIALIZE IN QUALITY APPLE SOFTWARE FOR THE:

- Student & Teacher

- School Administrator | 1 For novice programmers
  - try our teaching programs

We also accept checks. Visa and Mastercard. Call TOLL FREE for Cor [800] 854-0561 In CA [800] 432-7257 Ext.802

For further information call 17141 365-6668



CIRCLE NO. 133 ON FREE INFORMATION CARE







Electronics Classified

CLASSIFIED RATES: Per Word, 15 Word Minimum. COMMERCIAL: \$3.50. EXPAND-AD\*: \$5.25 DISPLAY: 1" x 2¹ 4", \$425.00. 2" x 2¹/4", \$850.00. 3 x 2¹ 4", \$1.275.00. GENERAL INFORMATION: Frequency rates and prepayment discounts available. Payment must accompany order except credit card — Am. Ex., Diners, MC, VISA (include exp. date) — or accredited ad agency insertions. Copy subject to publisher's approval; must be typewritten or printed. First word set in caps. Advertisers using P.O. Boxes MUST supply permanent address and telephone number. Orders not acknowledged. They will appear in next available issue after receipt. Closing date: 1st of the 2nd month preceding cover date (e.g., Mar. issue closes Jan. 1). Send order & remittance to: Classified Advertising. Popular Electronics Magazine, 1 Park Avenue, New York, NY 10016. Direct inquiries to Rose Lynch. (212) 725-7686

### **FOR SALE**

FREE DISCOUNT ELECTRONICS CATALOG Over 41 2 million satisfied customers. Low, low prices on I.C. s. LED readouts, computer peripherals, audio components, solar products and much, much more. Poly Paks, Box 942 PEC, Lynnfield, Mass. 01940

GOVERNMENT and industrial surplus receivers, transmitters, snooperscopes, electronic parts, Picture Catalog 25 cents. Meshna, Nahant, Mass 01908

ELECTRONIC PARTS, semiconductors, kits. FREE FLYER Large catalog \$1 00 deposit BIGELOW ELECTRONICS, Blufton, Ohio 45817

RADIO T V. Tubes — 49 cents each Send for free catalog. Cornell. 4213 University, San Diego, Calif 92105

SAVE UP TO 50% on name brand test equipment. Free catalog and price list. Salen Electronics, Box 82, Skokie, IL 60077.

TELETYPE EQUIPMENT Copy Military, Press. Weather, Amateur, Commercial Transmissions, Catalog \$1,00 WEATHER-MAP RECORDERS: Copy Satellite Photographs, National-Local Weather Maps, Learn How! \$1,00 Atlantic Sales, 3730 Nautilus Ave., Brooklyn, NY 11224 Phone; (212) 372-0349

BUILD AND SAVE. TV EARTH STATION DETECTIVE ELECTRONICS. Video Recorders. Color Cameras. advanced Telephone Projects BROADCAST Electronics 50 page color catalog of unusual electronic projects AIR MAILED \$3.00; with 3 hour audio cassette dramatization of our catalog \$5.00 Don Britton Enterprises. PO Drawer G. Walkiki, Hawaii 96815.

POLICE FIRE SCANNERS, crystals, antennas, CBs, Radar Detectors, HPR, Box 19224, Denver, CO 80219

PRINTED CIRCUIT supplies, chemicals, tools, artwork, plating solutions. Major credit cards. Catalog \$2.00, refundable CIRCOLEX, Box 198, Marcy, NY 13403,

RECONDITIONED TEST EQUIPMENT \$1.00 for catalog WALTER'S TEST EQUIPMENT, 2697 Nickel, San Pablo, CA 94806, (415) 758-1050

NEW ELECTRONIC PARTS Continuously stocked. Stamp brings catalog Daytapro Electronics, 3029 N. Wilshire Ln., Arlington Hts., IL 60004

SPEAKERS SAVE 50% Build your own speaker system Write. McGee Radio Electronics, 1901 McGee Street, Kansas City, Missouri 64108

ELECTRONIC CATALOG. Over 4.500 items. Parts. & components. Everything needed by the hobbyist or technician. \$2.00 postage & handling (United States Only), refundable with first \$15.00 order. T. & M. Electronics. 472 East Main. St.. Patchogue. NY 11772. (516) 289-2520.

PRINTED CIRCUIT BOARDS, your artwork. Quick delivery. Reasonable. Atlas Circuits, Box 892, Lincolnton, NC 28092 (704) 735-3943.



CHEMICALS. Apparatus Project Books, Wide Selection Catalog send \$1.00 to Pioneer Corp. 14a Hughey Street. Nashua, NH 03060.

TEST EQUIPMENT, new and used Catalog \$1.00 PTI, Box 8756, White Bear Lake, MN 55110

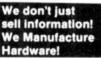
POLICE SCANNERS WHOLESALE PRICES VISA MC Phone orders accepted (415) 573-1624 Free catalog Scanners Unlimited, 1199A Laurel Street, San Carlos, CA 94070

RF POWER TRANSISTOR - TUBE CATALOG FREE MRF453 MRF455A SK1451 - \$14.00, MRF454 SRF2072 MRF2769 — \$17 00, MRF245 MRF247 - \$27.00, 2N4048 - \$6 20, Exclusive Repair Center for PALOMAR PRIDE, etc. Westcom, 1320 Grand, San Marcos, CA 92069 (714) 744-0728



### Sick of Network TV?

Our receiver lets you get over 75 channels of television directly from earthorbiting cable TV satellites! HBO. Showtime, super stations, sports and movies worldwide.





From offshore oil rigs, data links to hotels and backyard installations, we wrote the book Constantly updated, our 94 Page

technical information book and catalog gives you all the facts. Inexpensive dishes, feeds, telemetry software, kits and more Recommended reading by NASA, The Office of Consumer Affairs and quality companies like Rockwell/Collins Send \$7.95 today!

24-hrs. C.O.D. Holline (305) 339-7600

° SPACECOAST

O. Box 442-A, Altamonte Spgs. FL 32701

ROBOT KITS, PARTS, MATERIALS BOOKS, Send \$3 for subscription to catalog and newsletter ROBOT MART, 19 West 34th St., New York, NY 10001

SATELLITE TELEVISION . HOWARD COLEMAN boards to build your own receiver For more information write . ROBERT COLEMAN. Rt 3 Box 58-APE. Travelers Rest. S C. 29690

GATED PULSE SUPRESSED KIT: \$39.00. SINEWAVE SU-PRESSED KIT. \$37.00. Both include parts, manual and etched board. Manual only \$4.60. MICROWAVE TV DOWN-CONVERTER KIT: \$69.00 Catalog \$2 00. J&W ELECTRON-ICS. Box 6, Cumberland, RI 02864.

MICROWAVE DOWNCONVERTERS BUILT — IN preamphighest gain Downconverter board, plans - \$15.00 Power Supply Board, Plans - \$5.00 Antenna Cookbook - \$5.00 All three for \$20.00 MICRO ENGINEERING, P.O. Box 17231, Minneapolis, MN 55417.





SATELLITE TELEVISION INFORMATION — Build or buy your own Earth Station, US, \$4.00 Satellite Television, RD 3, Oxford, NY 13830

FREE CATALOG 99 cent kits. Parts. Bargains Galore<sup>1</sup> ALL-KIT, 434 West 4th St., West Islip. New York 11795.

FREE KIT CATALOG contains test equipment Phone 415-447-3433. DAGE SCIENTIFIC INSTRUMENTS. Box 1054P. Livermore, CA 94550.

### UNSCRAMBLE

SCANNER ACCESSORIES FREE LITERATURE 501-623-6027 DNE, INC., RT. 7, BX 610 HOT SPRINGS, ARK. 71901

### POLICE CODE

PRINTED CIRCUIT BOARDS etched from any artwork in this issue, single or double sided. Send \$14.98 each with your order to: Merrimac Eng., 10 South Island Ave.. Batavia, IL 60510.

PICTURE TUBE REBUILDING equipment new and used. ATOLL TELEVISION, 6425 Irving Park, Chicago, Illinois 60634.

AMATEUR MICROWAVE T.V. ANTENNAS Receive uninterrupted moves, fully guaranteed Also in kil form. For information and plans send \$8.00 to: MDS Specialist, P.O. Box 67. Southaven, MS 38671

LOOKING FOR THE BEST BUYS in transistors. IC s, diodes. Call 800-458-6053, in PA (814) 837-6820, MC VISA honored. Saving, service, quality, as only B&D can do B & D Enterprises. P O. Box 305, Kane. PA 16735

SATELLITE T.V. Books, parts, low noise microwave transistors. Specs and catalog \$2.00. Elite Electronics, RR1 St. George, Ontario, Canada N0E1N0.

SOUND SYNTHESIZER KITS — Surl \$19 95, Wind \$19.95, Wind Chimes \$24.95, Musical Accessories, many more Catalog free, PAIA Electronics, Box J14359, Oklahoma City, OK 73114

RESISTORS, 14W, 12W5° oC F, 3cea., 1° o Metal films, NO MINIMUMS, Cabinet assortments Quantity Discounts, Details from JR INDUSTRIES, 5834-E, Swancreek, Toledo, OH 43614

Amateur Superior Microwave Products MICROWAVE TV Inc 2300 MHZ Downconverter Kit SMP \$35.00 PO Box 1241 Vienna VA 22180 1-800-368-3028 Orders 1 703 255 2918 VISA MC Inquiries and Virginia Call



ELECTRONIC

No moving parts magnets gases or exotic fuels BUILD FLYING
MODELS Plans schematics diagrams performance charts & more in
PRIMER VOL. 105 pgs 8 x 10 mimeo \$20 ppd GUARANTEED\* VISA
MC add \$5 FOREIGN ADD \$10 SAUCER TECHNOLOGY, Box
132-M, Eureka Springs. Ark. 72632

AMPLIFY WEAK FM car reception with the BOOSTER

Plans, \$2 00, 10700 Galahad, Little Rock, Arkansas 72209 SATELLITE RECEIVERS, SAT-TEC R2BR \$795.00, Also Avantek 120° LNA's \$650 00, Call Dick Suba, (315) 357-

SCANNER ACCESSORIES, both kits and factory assembled. Free catalog. Capri Electronics, Route 1P. Canon, GA 30520.

COMPACT LSI MICROWAVE TV Downconverter fully assembled and tested, no parts change for zone modification, US \$180 00 Airpost with 200P manual, Money order to: Reliant Engineering Company, P.O. Box 33610. Sheungwan, Hong Kong

HENLEY S 20th CENTURY BOOK of 10,000 Recipes. Formulas & Process for almost everything used in the home, farm, workshop or industry. Satisfactory Guaranteed Send \$15 00 to Nile Corp 14a Hughey St., Nashua, NH 03060

NON-COMMERCIAL Television Projects: UHF Sinewave Systems: 2300 MHZ Microwave Downconverter. Best systems available: no internal connections to TV! Plans \$10.00 each: both \$15.00. PARTS, KITS AVAI\_ABLE; MC/VISA accepted on parts purchases. Send SASE for parts pricing and more information on these and other unique plans. COLLINS ELECTRONICS, Box 6424. San Bernadino, CA 92412.

INTERCOM—Your pushbutton telephones can double as an intercom for under \$20.00 in parts! Plans and instructions \$5.00 dB Enterprises, Box 453, Westwood, NJ 07675

SHORTWAVE LISTENERS! Free catalog. High quality SWL equipment! Radio West, 2015 S. Escondido Blvd, Escondido. CA 92025 (714) 741-2891. The Only all SWL store in the Known World

PCB 15c sq-in FREE DRILLING. SATISFACTION GUARAN-TEED. Internationa Enterprise, 6452 Hazel Circle. Simi Valley. CA 93063

BOOTLEGGERS BIBLE FOR CB MODIFICATIONS, \$12 95 CB Radio Repair Manual, \$8.95, Lenear Plan Book, \$11 95 Also Kits, complete units, and more. Catalog \$1 00 at. A P Systems, POB 263PE, Newport, RI 02840.

HOW TO PROGRAM YOUR PET, VIC or OSI C1P C4P, Easy Fun, Guaranteed, FREE details, Write, TIS, Dept PE1, Box 921, Los Alamos, NM 87544.

**Enjoy Satellite TV Now** 



Better than Cable TV—Over 200 TV and radio services. Why waste money? Learn the whole story and build a video system the family can enjoy No commercials. FREE movies. sports and Vegas shows—worldwide. crystal clear reception connects to any TV set. Big (8 × 11 in ) book loaded with details, photos, kits—TELLS EVERYTHING! Satisfaction Guaranteed. Send \$8.95 TODAY! Add \$2.00 for 1st class (air mail) or call our 24 hour C 0 D rush order line (305) 862-5068.

P.O. Box 219-K, Maitland, Florida 32751

PROTOTYPE/INSTRUMENT PC BOARDS. 7.8"x4.5" glasepoxyFR4 snglsided. Four interleaved power supply busses. Onboard voltage regulation area. Configured for 13 sngldual Opamps. comparators. 10 16pinDIPs, etc. 1-5 \$17.75, 6-10 \$15.50. 10-inf. \$13.25. CHROMATICS CORPORATION. P.O. Box 3009. Cambridge. MA 01239. (617)876-3113.

VARIETY ELECTRONIC SURPLUS parts and pieces Monthly picture flyer. Send \$2.00 for 6 issues. Star-Tronics. P.O. Box 683. McMinnville, OR 97128.



MICROWAVE TV ANTENNA \$169 95
18' Dish Type Antenna Probe Mounted Down Converter, 6 Month Warranty MICROWAVE TV MANUAL \$16 25
Plans and Concepts SUBSCRIPTION TV MANUAL \$14 95
Theory, Schematics, Etc
KITS AVAILABLE INFORMATION PACKAGE \$2 00
Send Check or MO Add 5% Shipping CA
Residents Add Tax
Residents Add Tax

ABEX P O Box 26601-PE San Francisco CA 94126

MICROWAVE 2Ghz BEST IN THE WEST! Downconverter kits \$39 00 Complete with antenna and control box \$99.00. Factory assembled - 90 day warranty. \$159.00. GALAXY ELECTRONICS, 6007N 61st Ave., Glendale, AZ 85301.

AIW YOUR SATELLITE TELEVISION ANTENNA ACCU-RATELY using azimuth and elevation data computed for your location ANYWHERE WORLDWIDE. Chart shows which of 44 satellites are within your reception area. You will also receive our 7 page booklet showing future launches, frequencies, formats, antenna feedline data, list of satellite TV suppliers, \$10.00 COMPUSAT 643 South Route 83. Elmhurst, IL 60126

DON'T BE A PATCH CORD SNATCHER, BE PREPARED' Ten top quality shielded 36 stereo patch cords with phono plugs for \$19.95 plus \$2.00 shipping. J&J ELECTRONICS. Box 504, Winchester, MA 01890.

SATELLITE TV ANTENNA - We make the best 10 foot fiberglass dish in the Midwest<sup>III</sup> Receive 75 TV channels direct from the satellite. We have openings for dealers. For complete spec s and satellite TV information send \$2.25 for postage & handling to SPACE ANTENNAS, 127 W, 10th, KCMO, 61105.

BLUEBOX generator. Not advised to obtain free phone service, for testing troubleshooting and amateur applications, plans \$6.00. REDBOX generator. Not advised to obtain free phone service for testing and trouble-shooting, plans \$6.00. LINEAR AVIP simply constructed mostly from T.V. and radio parts, plans \$5.00. Send check or money order to J&R Electionics. P.D. Box 323, Wonder Lake, IL 60097.

### The First Low Distortion Car Speakers.

Good news travels fast and sounds great when it's from Speakerlab—now with new speaker systems handmade for your car and featuring polypropylene woofers, custom crossovers, and more. If

you have quality car audio electronics DON'T WASTE MONEY on poor speakers. Write for our FREE Speaker Catalog.

car audio T

speakerlab

Dept. CPE21, 735 N. Northlake Way Seattle, Washington 98103



PRINTED CIRCUIT BOARDS manufacture and design. Also provide special services | e | prototypes | photo of artwork, photo-coated cooper | Fast turnaround, exceptional quality Call or write today Digitronics, Box 2494, Toledo, Ohio 43606, (419) 473-0985

BEARCAT 100 \$292 95, 350 \$409.95, Regency D810 \$309 95, Radar detectors, Guilderland Communications, 7570 Glencrest Ave., Liverpool.,NY 13088.

RETICON CAMERA, LC600C256-2 with 12.5 mm C mount lense & hood. Has 256 byte. CCD and will take external clocking and synchronization Call or write: Bill Mahl, Regal Rugs. Inc., North Vernon, Indiana 47265. (812) 346-3601

60HZ CONVERTER MODULE to IC-I-.I-HZ \$15.00. Logic probe that is compatible with TTL-HTL-CMOS, with voltages of 4.5v-15v \$15.00. Voltage Divider Module single ended power supply into a Bipolar supply 5v to 15V, 500 MA \$12.00. ORE, P.O. Box 8411, Portland, ME 04104

REVERBERATION FOR ORGANS AND KEYBOARDS-SIMply connected to any electronic organ, even those with multiple output channels. Room size and reverberation time adjustable. Nothing comparable in this price range is offered on the market. Send for free brochure. DEVTRONIX ORGANS INC., Dept. 20, 6101 Warehouse Way, Sacramento, CA 95826



### Cable T.V. Equipment

- In Slock Complete Satellite Systems
- Micro-Wave T V System
   Precision Parabolic Antenna
- Advanced Down Converte
- Low-Loss Coaxial Cables
   Complete Ready To Install

Call Toll-Free 1 - 800 - 626-5533 SOUND & VIDEO RESEARCH

P O Box 1946 Louisville, KY 40219

RF MODULATORS for SATELLITE TELEVISION, MI-CROCOMPUTERS CCTV. Also monitors, cameras, kits. FREE CATALOG. Phone (402) 987-3771. Dealers Welcomed, ATV RESEARCH, 13-P Broadway, Dakota City, NE 68731.

TV SATELLITES - Send \$4.00 for catalog to: T.J. SATEL-LITES, 350 San Miguel Ct. #1, Milpitas, CA 95035.

#### COMPUTER EQUIPMENT

SURPLUS COMPUTER PERIPHERALS: "Selectric" I O typewriter bargains. World's largest selection. Send 25c for bargain-packed flyer. CFR, Box 144, Newton, NH 03858.

SAVE 90% Build Your own Minicomputer. Free Details. Digatek, 2723 West Butler Dr., Suite 20C, Phoenix, AZ 85021

USED COMPUTER TERMINALS. Printers, Modom, Surplus Electronic parts. Catalog \$1.00. RONDURE COMPANY, THE COMPUTER ROOM, 2522 Butler St., Dallas, TX 75235. (214) 630-4621.

COMMODORE COMPUTERS. Disk drives, printers. Call for low prices on latest models, 802-658-6908

Z-80A 4MHz MICROPROCESSORS. \$6.85. 2716 EPROM. \$6.99. Other hardware, software bargains. Brochure. COM-PUTER HEROES. 1961 Dunn Road, E. Liverpool, OH 43920.

HP-41C CV SOFTWARE. Application programs for electronics, engineering, business. FREE CATALOG. Software Specialties, Inc., Box 329, Springboro, OH 45066

PERSONAL COMPUTER ABC'S. Simplified, must have reference manual for beginners, \$2.00, FENCO-PE2, Box 309. Bellevue, WA 98009

### **AMATEUR RADIO**

RADIO AMATEUR CALLBOOKS: 1982 Directories of Radio Amateurs around the world. U.S. Callbook \$22.00: Foreign Callbook \$21.00, shipping included. See your dealer or write for FREE catalog. Radio Amateur Callbook, Dept. PE, 925 Sherwood Dr., Lake Bluff, IL 60044.

CALL US FIRST. For low Ham prices. All major brands. Call TOLL FREE 6-10PM. Mon Wed Fri - 1-800-231-3057. Madison Electronics. 1508 McKinney, Houston, TX 77010. (713) 658-0268 Daytime

### C.B. EQUIPMENT

GET MORE CB CHANNELS AND RANGE! Frequency Expanders, boosters, speech processors, how-to-books, plans, modifications. Catalog \$2. CB CITY, Box 31500PE, Phoenix, AZ 85046

BOOTLEGGERS BIBLE FOR CB MODIFICATIONS. \$12.95 CB Radio Repair Manual, \$8.95. Lenear Plan Book, \$11.95 Also Kits, complete units and more. Catalog \$1.00 at: A.P. Systems, POB 263PE, Newport, RI 02840.

#### **CABLE TV**



#### **PLANS AND KITS**

PRINTED CIRCUIT Boards from sketch or artwork Kit projects. Free details. DANOCINTHS Inc., Dept. PE, Box 261, Westland, MI 48185.

LASERS HANDBOOK with burning, cutting, Ruby Reds, CO's complete plans, books, and parts. Send \$4.00 to: Famco, Dept. PE. Box 1902. Rochester, NH 03867

GIANT SCREEN TV projection system converts any television into 7-foot picture. Lens & instructions \$14.95. (Dealers welcome). Bell Video, 4616 Belair Rd., Baltimore, MD 21206.

PROFESSIONAL GIANT SCREEN PROJECTION TV. Don't be fooled by cheap imitations...Build the best!. . FREE information! . . . POLI-VISION, ple Construction<sup>1</sup> 168E Dunmore St., Throop, PA. 18512.

FM STEREO TRANSMITTER KIT. Range up to 1/3 mile. broadcast quality, 30 db separation, 300 mv audio input sensi tivity. Tunes 88-108 Mhz, highly stable, 50 ohm out. Requires -15V. Complete kit 89.95. Commercial quality AM TRANS-MITTERS also available. Free info. STELLATRON, 4942 Whitsett-205, N. Hollywood, CA 91607, 213 506-0415

PROFESSIONAL LIMITER-COMPRESSOR-EXPANDER KITS. Pro specs and features, balanced input, adjustable threshold, slope (1:1 to 100:1), attack and release. Models from \$79 and up. Rack mounting available. Free Info. STEL-LATRON, 4942, Whitsett-205, N. Hollywood, CA 91607.

MICROWAVE TELEVISION "DOWNCONVERTERS" \$50.00. High quality, easily assembled. Catalogue: \$2.00 (refundable). NDS, Box 12652-E. Dallas, TX 75225.

MICROPROCESSOR Trainer, Learn by constructing and programming a microcomputer for under \$70.00. Instructions plans \$6.00. MicroDevelopment Corporation, Box 419, Edwardsburg, MI 49112

KERLIAN PHOTOGRAPHY as a hobby. Complete plans for Do-it-yourself machine. Includes easy instructions and ways to improve quality of prints. \$5.00. C.E.I.C. Electronics, P.O. Box 805, Missouri City, Texas 77459.



### 

**ORGAN & PIANO KITS** WORLD FAMOUS instruments

you build yourself. Save up to 2/31 Modular concept - add new features as desired. No obsolescence, Free literature - Specify Piano or Organ WERSI electronics, Inc., Dept. M19 Box 5318, Lancaster, PA 17601

PROFESSIONAL MUSIC SYNTHESIZER PLANS. This manual contains complete plans and schematics for 5 professional music synthesizers - Polyphonic, Monophonic, Duophonic 12 and 4 voice, and bass synthesizer. Send \$15.98 to SYN-TEX, 702 117th Place S.W., Everett, WA 98204.

PHONE-CASSETTE INTERFACE. Records whenever phone is offhook. Send \$1.00 for plans to: Funtronics, P.O. Box 84, Seattle, WA 98125

5 WATT WIRELESS MICROPHONE. Transmits greater distances with reliability. Plan set \$8.00. Gregg Richardson, P.O. Box 1251, Kuilua, Hawaii 96734.

WOOD STOVE ALERT: Audio visual warning of low wood conditions or dangerous flue temperature. Plans \$9.50. Kit \$49.50. Electric Energy, P.O. Box 658, Medford, OR 97501-0044.

30 TUNE MELODY MICROPROCESSOR \$6.95EA, Two for \$6.50 EA, 6 for 6.00EA. Add \$1.50 shipping. Specs only 50c. SRJ International Corp., Dept P, 1936 Hillman Ave., Belmont, CA 94002

ROBOTS, eproms, PC boards, games, tools, more, Catalog \$2, Cosmic Enterprises, Box 9045, Stockton, CA 95208-1045.

ELECTRONICS COURSES, \$35.50 EACH. Write for free Brochure. Electronics Home Study, Box 1974B, Fargo, North Dakota 58107.

CUSTOM TV SCHEDULES FOR HBO & Showtime Send for FREE sample, P.O. Box 947, Gresham, OR 97030.

PROJECTION TV . . . Convert your TV to project 7 Foot pic-Results equal to \$2.500 projector . . . Total cost less than \$20.00. PLANS & LENS \$15.00. Illustrated information FREE. Macrocomcff, Washington Crossing, Pennsylvania 18977. Creditcard orders 24 hours. 215-736-3979.

### **ALARMS**

BURGLAR, FIRE, CAR! Finest equipment! Save! Free Catalog. AAS, 186A Oxmoor Road, B ham, AL 35209.

UNIQUE AUTO ALARM. Simple Kit disables Ignition, has Keyswitch OR Keyless Operation, Entrance Reminder, Three Types of Reset, uses Horn or Siren, VERY EFFECTIVE! Pians, Parts, Circuit Board \$29.00. Plans \$4.00. ALARMS P.O. Box 43, West Bridgewater, MA 02379.

### Burglar · Fire Protection



Protect Your Life, Home, Business, Auto, etc. Our catalog shows how. Install your own olarm systems and devices and save \$555. We offer FREE write-in engineering service.

FREE CATALOG LOWEST Prices on Reliable, High. 6
Alarm Systems and Devices

### Burdex Security Co. Box 82802-PE Lincoln, Ne. 6850

SAVE HUNDREDS! New wireless security system for home Install in minutes. Free catalog. Davis, Box 3363, Simi, CA 93063

INFRARED outdoor security system. Build it inexpensively yourself. Information 10c SASE. Plans \$5.00, HR Engineering, Box 272, Dayton, Ohio 45409.

#### HIGH FIDELITY

TOP QUALITY SPEAKERS AND KITS. Send \$2.00. Speaker Warehouse, 809 North Route 441, Hollywood, FL 33021.

DIAMOND NEEDLES and STEREO CARTRIDGES at DIS-COUNT PRICES for SHURE, PICKERING, STANTON, EM-PIRE, GRADO, AUDIO TECHNICA, ORTOFON, ACUTEX and ADC. Send for free catalog. LYLE CARTRIDGES. Dept. S., Box 69, Brooklyn, NY 11218. For fast COD service Toll Free 800-221-0906. 9AM - 8PM except Seunday.

NEW BOOK, Get the Most Out Of Your Stereo. Send \$3.00. Tim Brockopp, Route 6, Box 284, Alexandria, Minnesota

#### WANTED

GOLD, Silver, Platinum, Mercury, Tantalum wanted. Highest prices paid by refinery. Ores assayed. Free circular. Mercury Terminal, Norwood, MA 02062.

#### TUBES

RADIO & T.V. Tubes -- 49 cents each. Send for free Catalog. Cornell, 4213 University, San Diego, Calif. 92105.

TUBES: "Oldies", Latest. Supplies, components, schematics. Catalog Free (stamp appreciated). Steinmetz. 7519-PE Maplewood, Hammond, Ind. 46324.

TUBES-RECEIVING, Industrial and Semiconductors Factory Boxed. Free price sheet including TV, Radio and audio parts list. Transleteronic, Inc., 1365-39th St., Brooklyn, New York 11218. Telephone: (212) 633-2800. Toll free: 800-221-5802.

HUGE INVENTORY! Thousands of types. Wholesale prices. FREE CATALOG! ETCO Electronics, DEPT. 290, Plattsburgh, NY 12901.

### **GOVERNMENT SURPLUS**

GOVERNMENT SURPLUS! Millions of items (including . low as 1c on dollar! Most complete Directory available, \$2.00. DISPOSAL, Box 19107-HB, Washington, DC

JEEPS, CARS FROM \$35.00 - 700,000 ITEMS! - Government Surplus - MOST COMPREHENSIVE DIRECTORY AVAILBLE tells how, where to buy - your area - \$3 - MONEY BACK GUARANTEE - "SURPLUS INFORMATION SER-VICES," Box 3070GE38, Santa Barbara, California 93105.

GOVERNMENT SURPLUS. ELECTRONICS! JEEPS \$17.00! Buy Direct from Government, Your Area. 900,000 Items! Largest OFFICIAL Directory. Including Government Oil Lottery Report. \$2.00 (Guaranteed). Government Reprints, Department A18, 4620 Wisconsin Northwest, Washington, DC 20016

### **PERSONALS**

MAKE FRIENDS WORLDWIDE through international correspondence, illustrated brochure free. Hermes-Verlag, Box 110660 Z, D-1000 Berlin 11, W. Germany.

CORRESPONDENCE FOR FRIENDSHIP IN PHILIPPINES. MALAYSIA. Free information. AACC-(PE), Box 1542, Canoga Park, Calif. 91304

PENFRIENDS - ENGLAND - USA, through correspondence. Send age, interests. Free reply. Harmony, Box 89PE. Brooklyn, New York, 11235.

CORRESPONDENCE for friendship! Mexico, Philippines, Europe, USA. Free information, International, Box 1716-EL Chula Vista, CA 92012.

CORRESPONDENCE FOR FRIENDSHIP with sincere, intelligent singles in Philippines. Free information, Filam, Box A3713-PE, Chicago, Illinois 60690.

### INSTRUCTION

LEARN WHILE ASLEEP! HYPNOTIZE! Astonishing details. strange catalog free! Autosuggestion, Box 24-ZD, Olympia. Washington 98507.

UNIVERSITY DEGREES BY MAIL! Bachelors, Masters, Ph.D.'s. Free revealing details. Counseling, Box 317-PE02, Tustin, California 92680.

LEARN FLECTRONIC ORGAN SERVICING at home. Completely revised course covers latest models including digital, LSI's, synthesizers, etc. NILES BRYANT SCHOOL, PO Box 20153, Sacramento, CA 95820.

### an FCC LICENS **Electronic Technician**

Earn up to \$800 a Week & More!

No costly school — The Original FCC Tests.
Answers exam manual that prepares you at
home for FCC General Redoirelephone License,
Newly revised multiple-choice exams cover all
serses tested on the actual FCC Gord exam!
No previous experience required, \$12,95 postpoid, Moneybeck Guarantee.

Dept. P P.O. Box 26348, San Francisco, CA 94126

MEDICAL ELECTRONICS TECHNOLOGY, home study. Troubleshoot medical instruments, WTI, P.O. Box 124, Pinedale, CA 93650.

COLLEGE DEGREES BY SPECIAL EVALUATION of EXIST-ING Credentials & Job Experience. Fast, Inexpensive, (614) 863-1791. Guidance, Box 13151-A2, Columbus, Ohio 43213.

LEARN BASIC ELECTRONICS easy to understand booklet. Packed with illustrations. Ideal for beginner and hobbiest. \$5.00. How To Company, P.O. Box 2592, Newport Beach, California 92663-1592. 7 day money back guarantee.

### COLLEGE DEGREE

in ELECTRONICS by Home Study
Fully Accredited by Accrediting Cominission of NHSC Grantham's home-study program leads first to the A.S.E.T. and then to the B.S.E.T. degree. Get complete details. Write for Bulletin 82-A.

Grantham College of Engineering 2500 La Cienega Bl, Los Angeles, CA 90034

#### FOR INVENTORS

PATENT AND DEVELOP your invention. Registered Patent Agent and Licensed Professional Engineer, Send for FREE PATENT INFORMATION every inventor should have. Richard L. Miller, P.E., 3612-E Woolworth Building, New York, NY 10007, (212) 267-5252.

### INVENTIONS WANTED

FREE CONSULTATION

NO IDEA TOO SMALL

Disclosure registration. Potential cash or royallies from manufacturers seeking new ideas. For free information on how to register your ideas. Call or write

### AMERICAN INVENTORS CORP.

59 Interstate Dr Dept PE West Springfield, MA 01089 (413) 737-5376 A Fee Based Service Company

### **BUSINESS OPPORTUNITIES**

FREE CATALOGS. Repair air conditioning, refrigeration. Tools, supplies, full instructions. Doolin, 2016 Canton, Dallas, Texas 75201

MECHANICALLY INCLINED individuals desiring ownership of Small Electronics Manufacturing Business — without investment. Write: BUSINESSES, 92-K2 Brighton 11th, Brookfvn. New York 11235.

ERASE DEBTS with little-known law-create wealth!! Details FREE - Blueprints, No. EE2, LaGrangeville, NY 12540.

FREE BOOK "2042 Unique Proven Enterprises." Fabulous 'unknowns," second inflation income. Haylings-M. Carlsbad, CA 92008

MAILORDER OPPORTUNITY! Start profitable home business without experience or capital. Write for free book, case histories, plus complete details. No obligation. Mail Order Associates, Dept 666, Montvale, NJ 07645

WANT YOUR OWN RADIO STATION? Investment/experience unnecessary. Free information. "Broadcasting", Box 130-A2, Paradise, CA 95969.

T.V. MEN - HI-PROFITS - ONE MAN FACTORY. Rebuild CRTs for \$3.00. Purchase Patented equipment. Original manufacturers. New/used. Free training. C.R.T., 4071 Elston, Chicago 60618. (312) 583-6565.

BORROW \$30,000 without interest! All eligible. Repay anytime. Free details. Infohouse, Box 1004-PE2, New York, NY

LCD watch US \$2.50 Penwatch US \$3.60 for catalogue US \$1.00. Reliant (Engineering) Company, Box 33610. Sheungwan Post Office, Hong Kong.

START YOUR OWN BUSINESS. Send \$1.50 for info. To: Timm Enterprizes, P.O. Box 2813, Idaho Falfs, Idaho 83401.

BORROW BY MAIL! \$500.00 - \$50,000.00. No collateral, bad credit no problem! !! Write: Gelco Financial Services, Box 34293-CD, Indpls., N 46234.

BORROW \$25,000 "OVERNIGHT." Any purpose. Keep indefinitely! Free Report! Success Research, Box 29070-GB, Indianapolis, IN 46229.

BUMPER STICKER PRINTING DEVICE. Cheap. Simple. Portable. Free details: Bumper. POB 22791(PE . Tampa, FL 33622.

MAKE YOUR FORTUNE IN COMPUTERS. Free report tells how, SeaBird Press, Box 461R, Lexington, MA 02173.

PROJECTION TV... Make \$200.00 + per evening assembling Projectors... Easy... Results equal to \$2,500 projectors... Your total cost less than \$15.00 — PLANS. LENS & Dealers Information \$14.00 ... Illustrated information FREE ... Macrocomcffx. Washington Crossing, Pennsylvania 18977. Creditcard orders 24 hours 215-736-2880.

#### EMPLOYMENT OPPORTUNITIES

JOBS OVERSEAS - Big money fast, \$20,000 to \$50,000 plus per year. Call 716-842-6200, ext. 1740.

NATIONWIDE EMPLOYER LISTINGS! FREE DETAILS. AVI, Box 264P2, Buffalo, NY 14215.

#### **POSITION OPEN**

TECHNICAL SPECIALIST - The Department of Mineral Sciences at The American Museum of Natural History is seeking a Technical Specialist to operate, maintain, repair, upgrade and provide instruction for an automated 9-channel ARL-SEMQ microprobe. Additional duties will include support for x-ray diffraction equipment, other departmental equipment. sample preparation facilities, and an inter-departmental Scanning Electron Microscope. Supervisory responsibilities as well as other related duties may be assigned. QUALIFICATIONS: A Baccalaureate degree is required. Candidates should also have a working knowledge of electronics, high-vacuum technology and of minicomputer programming. Training and or experience in materials analysis and geology is desirable. The starting salary will be competitive and dependent upon qualifications. Benefits will include 4-weeks annual vacation, sick leave, and company-paid major medical and dental coverages. Candidates are invited to submit a resume, a statement of salary requirements, and the names of persons familiar with your work to: Dr. Martin Prinz, Chairman, Department of Mineral Sciences, THE AMERICAN MUSEUM OF NATURAL HISTORY, Central Park West at 79th Street, New York, New York 10024, THESE MATERIALS SHOULD BE SUBMITTED BY MARCH 15, 1982. An Equal Opportunity (M F H) Affirmative Action Employer.

#### **REAL ESTATE**

BIG NEW . . . FREE SPRING CATALOG¹ Top real estate values coast to coast! Please specify types, property and loca-tion desired. UNITED FARM AGENCY, 612-EP West 47th, Kansas City, MO 34112.

#### RUBBER STAMPS

RUBBER STAMPS, BUSINESS CARDS. Many new products. Catalog. Jackson's, E-100, Brownsville Rd., Mt. Vernon,

#### MUSICAL INSTRUMENT

MUSICAL INSTRUMENTS' HOT LINE! Incredible prices: Amps, PA gear. All instruments. Huge selection. Sam Ash, established 1924, 800-645-3518, NYS; (212) 347-7757.

### MOTION PICTURE/VIDEO

VIDEOTAPES - 6MM 16MM MOVIES. TWO 72 page catalogs \$1.00. Both \$1.50. Reelimages, Box 137-PE, Monroe. Connecticut 06468

### **MISCELLANEOUS**

MPG INCREASED! Bypass Pollution Devices easily. RE-VERSIBLY!! Free details - Posco GEE2, LaGrangeville, NY

SPACE SHUTTLE COLUMBIA! First flight captured in six (8½x11) breathtaking color photographs. Limited Edition. Hurry! \$5.00, Lance Graham, 1010 S. Magnolia #10, Fullerton, CA 92633.

STAND OUT FROM THE CROWD! Now your Expand-Ad® can be more outstanding on a BENDAY screened background like this! Call (212) 725-3927 for more information.

### **Popular Electronics**

### ADVERTISERS INDEX


RS	no.	ADVERTISER PAGE no.
2		Albia Electronics
ı		All Electronics Corp. 41
5		Antenna Specialists 90
3		AP Products
7 59		Apple Computer Cover 2, 1 Atari
3		Audio-Technica 103
10		Belsaw
34		BSR (USA) Ltd
		Classified Advertising 118-121
12		Castle Marketing
		Cleveland Institute of
		Electronics, Inc
1		Communications Electronics
14		Computique
13 15		Crown international
		Oyliox
16		Digi-Key Corp
17		Discwasher Cover 4
18		Electronic Specialists 108
19		Epson
20		Etronix
		Firestik 107
21		Firestik
29		Gladstone
24,	25	Gladstone
		Granting in Consign of Engineering 1.
	27,	Heath Co 12, 13, 33, 92
28 23		Hewlett-Packard Cover 3
30		Illinois Audio
32		Jameco Electronics
33		JDR Microdevices
J-		JS & A National Sales
36		MFJ Enterprises
38		McIntosh Laboratory, Inc 96
40		Micro Mint
		National Education Corp 109
		National Education Corp 109 Natl.' Technical Schools 78-81
50		NEC America 44
		Natl. Technical Schools       78-81         NEC America       44         Netronics, R & D Ltd.       43, 85, 101         NRI Schools       8-11
		MAI SCHOOLS
43		OK Machine
44		Olympic Sales
		Omega Sales Corp
45		PAIA
		Percom 103
39 46		Personal Computer Systems 90 Poly Paks
47		Progressive Edge (The) 30
48		Protecto Enterprises 86
49		Quest Electronics
45		Quest Electronics
		Radio Shack
60	61	R.L. Drake 107, 108
40		Calantific Customs
42 51		Scientific Systems
٠.		Simple Simon Kits 68
52		Sinclair Research
52		Sony
53		Tab Books
54		Tams
55		Tektronics
56		Video Magician 104
57		Wabash Tape
62		Westland Electronics 83
58		Wisconsin Discount Stereo 102

### ELECTRONICS WORLD®

Personal Electronics News

TRY-OUT CAR AUDIO allows equipment to be checked in your vehicle before you make a purchase. A portable car stereo idea from Bose, with fast and easy setup, gives you a chance to hear its 1401 Direct/Reflecting Car Stereo System in your own car before actually plunking down the money to have one permanently installed. Lightweight and self-contained, the system includes four wired and removable speakers, a booster/equalizer, and the Bose CRC tuner/cassette player. For a test listen, you place two speakers on the car's rear shelf and two near the front doors. Volume, low-frequency and spatial adjustments can be made when the car is stationary and when it is on the road.

VCR COPYRIGHT RULING from a 3-judge panel that stated it's illegal to record copyrighted material from TV broadcasts is being challenged by Sony Corp. Sony, filing for a rehearing, urged that a full 24-member panel of the Ninth Circuit Court of Appeals consider the issue. Interestingly, the chairman of Walt Disney Productions, a plaintiff, indicated he would support legislation making it legal to use a VCR to record copyrighted material in the home.



HANDS-ON MATHEMATICS for kids and other smart people is offered in an exhibit at the Boston Museum of Science. Called "Mathematica: A World of Numbers... and Beyond," it features an array of interactive devices, demonstrations, and models that involve the visitor in basic mathematical and scientific theories and principles to help him understand them. Integral calculus, for example, is illustrated by lowering wire frames into a soap solution. The soap film stretches across the frame to form the connecting surface with the least area. The principle of the Moebius Band is demonstrated by a 15-ft high model with a three-dimensional red arrow that travels continuously over its surface. The exhibit is sponsored by IBM.

RCA SHIPS TWO-MILLIONTH CED DISC, thereby providing a basis for a production goal of 10-million discs for 1982. Also planned for 82 is a new stereo model to be introduced to retailers in May. The current monophonic model, the SFT100, will be updated and released at about the same time. To date, RCA has produced 174 video disc titles under its own and MGM/CBS labels.

QUBE INTERACTIVE TELEVISION has been expanded to allow subscribers at home to retrieve a variety of consumer information directly from data banks, including that provided by national news organizations such as The New York Times and Washington Post. The new service, which is a joint project of Warner Amex, Atari, and CompuServe, was demonstrated live in Columbus, OH. An Atari 800 personal computer was used to access information from CompuServe data banks, which then appeared on a television screen. This included: news, weather, sports, food recipes and shopping tips, financial information, computer games, etc.

LOW-POWER TV STATIONS must comply with "sure and substantive interference standards and protections" according to the National Association of Broadcasters (NAB). The FCC, to which the NAB has made its appeal, would be responsible for ensuring that the transmission of full-service TV beyond the Grade B contour continues to be protected against low-power TV interference. NAB is therefore in favor of mileage separation requirement for transmitters; and against the use of additional receiving antenna directivity as an allocations tool.

SATELLITE SPACING may be reduced to 2° if the FCC has its way. The proposal would have the effect of doubling the present number of 4/6-GHz slots in geosynchronous orbit by eliminating the present requirement that there be 4° of longitude between each satellite. The loss of signal integrity and operational flexibility would be offset by recent improvements in antenna performance, according to the FCC. The step is necessary because of the sharp increase in geosynchronous satellite traffic expected during this decade: the FCC has already approved the construction of 25 new satellites and the launching of 20 others.

### FRIENDLINESS.

Informative HP manuals, helpful error messages, and automatic syntax checking make BASIC language programming easy.

### **FULL-SCREEN EDITING.**

Edit the easy way – without retyping entire statements. Insert, change, or delete characters at the touch of a key.

### INTEGRATED

GRAPHICS.

Analyze a better way – with graphics. Document your results with hard-copy plots.

### EXPANDABILITY.

Just plug in the HP interface bus (HP-IB) and add up to 14 peripherals without disassembly.

### 12-DIGIT ACCURACY.

(Not just 9!) Thanks to BCD math capability.

### HP SOFTWARE.

Powerful, time-saving solutions to your everyday problems.

### PORTABILITY.

Keyboard, CRT, printer and storage – all in a 20-lb. package. So you'll have computing power wherever you need it...office, lab, field, or home.

# Hewlett-Packard put it all together.

NEWLETT PACKAGE OF

### The HP-85 personal computing system.

Leave it to Hewlett-Packard to put a lot of power in a little package. Plus flexibility, portability, and all the other features you'd expect to find in a personal, professional, integrated computing system.

Turn it on and the HP-85 is ready to go. You're off and running using HP software or creating your own programming solutions. There's no bootstrapping. And since the operating system and powerful BASIC language exist in ROM, they use almost none of the available RAM.

If you've been looking for a friendly, integrated

computer with power and dependability, look at the HP-85.

We put it all together for you!

For further information, phone toll-free, 800-547-3400, Dept. 254F. except Alaska/Hawaii. In Oregon, call 758-1010. Or, write Hewlett-Packard, Corvallis, OR 97330, Dept. 254F.

When performance must be measured by results.



## **Static Free Stereo Sounds**



Discwasher Zerostat Anti-Static Instrument

In truth, your stereo is only as good as your music source. Snaps, crackles, pops and hisses caused by static on records can reduce even the best stereo to sounding like an 1877 gramophone. However, by using Discwasher® V.R.P. Valuable Record Protectors, the Discwasher® Zerostat® Anti-Static Instrument, and the Discwasher® D'Stat® II Turntable Mat, you can effectively minimize or eliminate static problems, leaving your records static free for clean stereo sounds.

Discwasher® V.R.P. Waluable Record Protectors are super smooth, scratch free inner sleeves that effectively reduce the formation of static charges when records are removed and replaced.

The Discwasher® Zerostat® Anti-Static Instrument neutralizes static by showering records with positive and negative charges with the simple squeeze and release of a trigger.

The Discwasher® D'Stat® II Turntable Mat not only reduces static charges during actual record playback but it also reduces sonic and mechanical feedback between the record and the turntable platter.

Valuable Record Protectors





Discwasher D'Stat II Turntable Mat

PRODUCTS TO CARE FOR YOUR MUSIC

1407 North Providence Road, Columbia, MO 65201 USA A DIVISION OF JENSEN an ESMARK Company

CIRCLE NO. 17 ON FREE INFORMATION CARD