Blueprint Section Every Month



January 1927 Full Data on World's Record Super 8

(Keeping Pace With Science
(Everyday Mechanics

259



Who Was Right?



Two said they were wrong—thousands use them with a degree of satisfaction not obtained with any other kind of audio amplifying device.

That is the story of S-M 220 audio transformers. Five months ago when 220's were about to be offered to the public, samples were sent to all important laboratories and magazine editors. Enthusiastically favorable comment came from all but two. Two editors condemned them because they were not "perfect" insofar as the construction and design of transformers alone is considered. But there lay the very cornerstone upon which the S-M 220's and 221's were developed—they were not intended to be "perfect" alone. The dominant thought at the outset was not to build a "perfect" transformer but rather one whose characteristics, together with all the other elements that had to be considered, would render perfect tones. Existing speakers had to be considered, the short comings of broadcasting had to be compensated for and consequently the 220 is not a "perfect" transformer when used alone, but a unit which when used with ordinary loud speakers for every day broadcast reception, produces, for the whole, almost perfect reproduction.

Who was right?

Now after five months, thousands of transformers have been sold. Each was bought with an unheard of guarantee—that it would give better reproduction than any other type of equipment. And only two have been returned for refund! Are we to believe the two who said the transformers have to be "perfect" or the unqualified endorsement of all but two of the thousands of users?

Two against thousands—who was right?

You, too, can buy S-M 220 audio and 221 output transformers with the same "better than anything else you've ever heard" guarantee. The price is but \$6.00 each.

Do you know the secret of quality reproduction?

Have you your copy of "The Secret of Quality"? It tells you simply how to get the most out of your audio amplifier—how to get real quality. It explains just why a "perfect" amplifier is of no value—why "imperfect" speakers, transmitting stations, and compensating audio transformers, spell perfection for you. It's free! Ask your dealer for a copy.

Prices 10% higher west of the Rockies.

SILVER-MARSHALL, Inc.

850 West Jackson Blvd.

Chicago, U.S.A.



Interchangeable Inductances, made in many types and ranges, \$2.50 each. Uniformly inter-changeable coil socket, \$1.00.




316-A and 316-B var able condensers, .00035 capacity, \$4.50 each.



210 long wave trans-formers and 211 filter, \$6.00 each.



340 Compensating condenser, \$1.50.



ALMOST ROMANCE!

Now Owns a Radio Store

"The Radio business is rushing just now. Building many Super Heterodynes, also doing installation and repairing. course I owe all my success in the Radio profession." Ommodt, Bowman, N. Dak.



Controls First Car by Radio

"I operate the portable broadcast-In operate the portable proadcast-ing station in rear car, driving front car by Radio control. Will operate this car from New York to 'Frisco—13 months trip. Then we take the car around the world—a three years' tour. I owe it all to



You Can DoW These Men Did

I Will Train You at Home to Filla Big Pay Radio Job



six days, as a Radio Expert? Hundreds of N. R. I. trained men are doing it—why can't you? I'll train you just as I trained them—just as I trained the men whose letters you see on this page. I'll teach you quickly at home in your spare time to be a Radio Expert, and draw down big money for the easiest and most fascinating work in the world.

\$50 to \$250 a Week as a RADIO EXPERT

> It's the trained man, the Radio Expert, who gets the big jobs of this professionpaying \$75, \$100, \$200 a week and up. Free book paying \$75, \$100, \$200 a week and up. Free book gives all the facts. Every day N.R.I. trained men are taking good places in the Radio field—men like you—men like those whose stories I show you here. You can prepare just as they did by new practical methods, learn right at home in your spare time. Lack of experience no drawback—common schooling all you need. Our tested clear methods make it easy for you. We guarantee to train you successfully. Big Free Book contains all the proof.

Clip Coupon Now for FREE BOOK

Most amazing book on Radio ever written—full of facts and pictures—tells all about the great Radio field, how we prepare you and help you start. You can do what others have done—GET THIS BOOK. Send coupon today—no obligation.

J. E. Smith, Pres.
NATIONAL RADIO
INSTITUTE
Dept. A-91
Washington, D. C.

Read the true stories printed in this border-of men who got out of the rut



Chief Engineer Station WEMC

"Please communicate with my two junior operators here who work to increase their knowl-edge of Radio, Being a grad-uate of your course I know they could do nothing bettee for themselves than study it it is the way to success this profession." John E. tzer, Chief Engineer, Sta-n WEMC, Berrien Springe,



noto shows Graduate E. Spadoni in his own adio store at Chicago. Ill. "Your course gets the credit," says Spadoni



These

Instruments

All instruments

All instruments
shown here and others
sent to all my students free of
extra cost under short time
special offer. Clip coupon now
—find out all about this big unequalled offer while you still have
time to take advantage of it. This
training is intensely practical—these
instruments help you do the practical
work.

My Radio Training is

the "Famous Course That Pays for Itself"

Make more money quick when

you take up this practical course.

Given FREE of

Extra Cost

\$70 in one Day for T. M. Wilcox

"I am in business for my-self and recently made \$70 in one day. I was an electrician of rich experielectrician of rich experience and was occupying a splendid position as telephone superintendent when I enrolled with your course believing it would open up greater opportunities—have not been disappointed. Estimate that Radio will be worth tens of thousands of dollars to me in the next few years." T. M. Wilcox, Belle Island, Newfoundland.

Con

I show you how to increase your earnings almost from the start of your cours e through practical pointers I give you.

Howard B. Luce of Friedens, Pa., made \$320 in 7 Weeks during his spare time.

D. H. Suitt of Newport, Ark., writes
"While taking the course I earned in
spare time work approximately \$000."
Earl Wright of Omaha reports making
\$400 m a short time while taking his course
—working at Radio in his spare time only I
Sylvester Senso, 207 Elm St., Kaukana, Wis
made \$500. These records not unusual—the
men are a few of hundreds.

And when you graduate, my high

men are a few of hundreds.

And when you graduate, my big Free
Employment Department helps you get the job.
You get just the same preparation and assistance
toward success we gave C. C. Gielow, Chief Operator
of the Great Lakes Radio Telegraph Co., E. W. Novy,
Chief Operator of Station WRNY, Erle Chambers,
Radio Engineer for Stewart-Warner, J. E. Fetzer,
Chief Engineer of Station WEMC. The National Radio
Institute, established 1914, today offers you the same
opportunity these men had under a bond that guarantees
you full satisfaction or money refunded. It's your big
chance to get into the great Radio field—mail coupon TODAY for my big Free Book and proof!

RICH REWARDS in RADIO

J. E. Smith, President NATIONAL RADIO INSTITUTE Dept.A-91, Washington, D. C.

Dear Mr. Smith: Without obligating me in anyway, send me your free book "Rich Rewards in Radio" and all information about your practical, home-study Radio course.

Name......Age.....

Street Address.....

Kimball With WMAQ Chleago

"Accepted a position with the Chicago Daily News Station WM-AQ. My Income practically doubled, thanks to your fine course. I handle all consultation also do operating." Keith Kimball, Station Keith Kimball, Station WMAQ, Chicago, Ill.



Originators of Radio Home Study Training

Promoted to Blg Job "Just been made Sales Manager of this Radio firm-received a very good increase in pay. Up to present have been getting salary which in 3 months en-0 abled me to purchase a new car... R. Jones Bay City Mich.

Please Mention Radio Age When Writing to Advertisers.

RADIOAGE

The Magazine of the Hour Established March, 1922

Volume 6

January, 1927

Number 1

CONTENTS

FOR JANUARY ISSUE

Cover Design by Gordon K. Martin
Editorials
R. F. Amplification for the Crystal Set
Experimenter Has Choice of Four Receivers 8
Further Notes on the Henry-Lyford
What's Wrong With Broadcasting?11 By Robert J. Casey
Try-out Hour for Radio Performers
When Radio Turns Navigator14
Washington Monument Does Radio Shimmy15 By S. R. Winters
Full Data on Worlds Record Super 818
Building the Samson Dual TC Receiver
Clough Super Result of Much Research (Blueprints) By F. A. Hill
Pickups and Hookups by Our Readers33
Keeping Pace With Science35
Everyday Mechanics37
Correct List of Broadcast Stations54-56-58-60-62
Classified Advertisements 63

Radio Age is published monthly by RADIO AGE, Inc. Member: Audit Bureau of Circulations.

Publication Office, Mount Morris, Ill.
404 North Wesley Ave.,
Address all communications to RADIO AGE, Inc.
Executive, Editorial and Advertising Offices
500 N. Dearborn Street, Chicago, Ill.

FREDERICK A. SMITH, Editor F. A. HILL, Associate Editor M. B. SMITH, Busines's Manager

Advertising Manager HARRY A. ACKERBURG 500 N. Dearborn St.. Chicago. Ill.

Eastern Representative
HEVEY & DURKEE, 15 West 44th St., New York, N. Y.

Pacific Coast Representative
CONGER & MOODY, Sharon Bldg., San Francisco, Calif.
CONGER & MOODY, Higgins Bldg., Los Angeles, Calif.

Final Advertising forms close on the 20th of the 2nd month preceding date of issue

Vol. 6, No. 1, Issued monthly. Subscription price \$2.50 a year. January, 1927. Entered as second-class matter at post office at Mount Morris, Illinois, under the Act of March 3, 1879.

Copyright, 1927, by RADIO AGE, Inc.

Chats With the Editor

CANNING the pages of this issue our readers will find a wealth of construction material—from the simplest to the most complex receiver. One feature this month deserves special mention. On page 18 we are printing full constructional data on the superheterodyne originally described in the November issue. Flooded with requests from all parts of the country, and from abroad, it became almost imperative that further data be given to at least attempt to stem the tide of correspondence which this set evoked. So we trust we have done our duty well and that all our correspondents will find an answer to their every question.

Next month, due to the craving of the average home constructor for a beautiful thirty-six inch cone speaker, we are going to publish complete details that will enable any reader to make such a cone and get real enjoyment from the task, which, by the way, is not so difficult as it might seem.

Fans who have followed the description of the Henry-Lyford receiver will find another article by Mr. Lyford in this issue which will increase their stock of knowledge on that subject.

For the beginner in our next issue we will have a new article from the pen of Armstrong Perry showing a few of the possibilities of regeneration, while the seasoned builder will find described a well-known receiver with power amplifier installed in the same cabinet.

Be sure to read Robert J. Casey's humorous story of the vicissitudes of broadcasting—it will be found on page 11 of this number.

Frederick Smith

Editor of RADIO AGE.



Practical tests have shown this to be the most economical of "B" Batteries

IN DAILY use in the home, Eveready Layerbilt "B" Battery No. 486 has fulfilled the promises made for it in laboratory tests. More than a year's study of the performance of this battery in the hands of the public has shown that it is the most satisfactory and most economical "B" battery ever developed. All loudspeaker sets require Heavy-Duty batteries-and the Layerbilt has proved itself absolutely the best of them all.

If you are now using the smaller, Light-Duty batteries, the Eveready Layerbilts will give you twice the service though they do not cost anything like twice as much. If you are already using Heavy-Duties, the Layerbilt, the longest lasting Heavy-Duty ever built, will run your set at least 25% longer, and again you will save money. Unless Eveready Layerbilts now are

connected to your set, you spend more on "B" batteries than you should, and you can have no idea how good a "B" battery can be. The Layerbilt holds a surprise in store for you.

Eveready Layerbilt's unequaled service is due to its unique construction. All other dry cell "B" batteries are made of cylindrical cells, with many soldered connections, and a great deal of space is wasted between the cells. The Layerbilt is built up of layers of flat current-producing elements, that make connection with each other automatically, and that fill all available space inside the battery case. It is every inch a battery. In it you get more active materials than in any other battery and the Layerbilt construction makes those materials much more efficient current producers.

Those are the convincing reasons why

the Eveready Layerbilt has proved itself the longest lasting, most economical and reliable "B" battery ever built.

Just remember this about "B" batteries - Heavy-Duty batteries are more economical than the smaller Light-Duty batteries on all loud-speaker sets, and the patented exclusive Eveready Layerbilt No. 486 is the most economical of all.

Manufactured and guaranteed by NATIONAL CARBON CO., Inc. San Francisco New York Canadian National Carbon Co., Limited Toronto, Ontario

Tuesday night is Eveready Hour Night—9 P. M., Eastern Standard Time, through the following stations:

The Standard Time, weak-New York Wight Providence weel-Boston was-Worcester wei-Philadelphia WGR-Buffalo WCAE-Pittsburgh WSAI-Cincinnati

with the following sta with—Cleveland wwij-Detroit won-Chicago woc-Davenport wcco { Minneapolis \$5. Paul \$5. Louis wrc-Washington

RADIOEDITORIALS

MPORTANT work is being done for radio broadcasting by the National Radio Co-ordinating Committee, which has been formed to push the passage of legislation that will regulate the number of stations, their wave lengths and their power. The committee realizes that it is going to be difficult to obtain definite action from the next congress but they are prepared to do their best to convince our national legislators that delay in passing a radio bill is sure to work hardship on a great industry and inflict an increasing annoyance upon twentyfive millions or more of broadcast listeners.

It is obvious to everybody that if the present unregulated rush for wave lengths continues the broadcast listener is going to suffer. The man who has invested considerable sums in receiving equipment will be discouraged by continued failure to tune in his favorite stations without interference from wave-jumpers. His attitude will be communicated to the man who is considering the question of buying a receiver. The facts are so plain they seem almost too obvious to be mentioned.

The owners of WGN recently obtained an injunction against WGES on the contention that in moving its wave length up to 316 it was trespassing upon the wave band used by WGN, whose wave length is 303. WGN alleged that in operating a station and causing upwards of 500,000 persons to take such interest in advance programs of the station that they would buy The Chicago Tribune to obtain the program information the station had established a property right to the air, or a band of the air. This contention was upheld by the court. The Tribune also was upheld in its argument that priority in operating on a wave-length further established the property right. Various stations have given warning that they will protect their wave length by injunction proceedings but WGN is the first to bring the matter to a definite issue. There will be a trial of the WGN-WGES controversy to determine whether the injunction will be permanent. There will be appeals and further litigation and none can say what may be the outcome.

It is clearly set out in the court's decision in the WGN-WGES suit that the court regards the regulation of wave lengths as one properly within the province and duties of congress. It is intimated that any decisions in present controversies will be supplanted and should be supplanted by federal legislation.

That is why every man interested in the progress of radio as a social factor should exert his influence toward prompt action by congress. In any case it should be remembered that it is not the interest of the broadcast station owner which is paramount in any settlement of the question of rights on the air. The prime object should be to care for the millions of radio listeners who are gettings news, entertainment and instruction from

the broadcast stations. If anybody doubts the immense interest of the public in radio broadcasting let them eliminate broadcasting for a week and then take note of the country-wide how! that would certainly be the first reaction. Radio demands a federal law which is applicable to radio as it functions today. All other means of regulation and control must necessarily break down.

UEEN MARIE of Roumania afforded Americans an interesting example of the rather autocratic attitude of royalty toward the common herd. And Americans supplied the Queen, with a demonstration of how the home folks in a free country regard even the appearance of slight on the part of distinguished visitors. The Queen was to have spoken from a New York station at a definitely scheduled time and announcements from the station had led hundreds of thousands of listeners to tune in for the Queen's talk. It appears that the Queen arrived at the studio in advance of the time she was scheduled to speak. She wanted to go on at once, explaining that she was in haste to keep another engagement, etc. The studio directors on their side explained that vast numbers of radio listeners expected to hear her at a given moment and that if the time were advanced most of them would be disappointed. The Queen and her entourage declined to wait and departed from the studio. The royal party must have received considerable proof of the general annoyance caused by this failure to carry out the announced program for the Queen's apologies and explanations were profuse on the following morning. The Queen found out two things about America. The people take their radio seriously and they are not Roumanian in their popular interpretation of the rules that govern the relations between royalty and home folks. The Queen was an indefatigable broadcast talker for the remainder of her tour.

THIS magazine enters its sixth year with the present issue. We take this opportunity of wishing a happy and prosperous 1927 for all those who have been our loyal friends since we established the magazine, back in the pioneering days of broadcasting, and to those new friends who are constantly appearing in our list of regular readers. We start the new year with two new departments which we believe will interest those who are radio experimenters as well as many who are not. Everyday mechanics and current developments of science are subjects of sufficient fascination to appeal to all classes of readers. To the readers of Radio Age, who, we assume, are inclined to be technically-minded, we believe the pages on mechanics and popularized science will be particularly welcome.

RADIO AGE for January, 1927



M. B. Smith
Business Manager

A Monthly Publication Devoted to Practical Radio Frederick A. Smith

Radio Frequency Amplification for the Crystal Detector Set

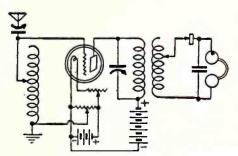
By ARMSTRONG PERRY

NYONE who took up ra-<mark>dio in the natural way</mark> has a crystal detector set somewhere in the attic. Anyone with a family, or, even with neighbors, sees times when he would be glad to have a little set all to himself and clamp on a pair of phones to keep out extraneous noises while listening to broadcasts that do not enterest the entourage. The weak point of the crystal detector is its limited receiving range. That can be extended, inexpensively, by using a one-tube radio frequency amplifier. Very likely it will make the little receiver reach out five hundred miles, which is about twenty times the usual range of the simple crystal detector hookup and far enough to pull in an earful any time.

Go on—you can too make it yourself, if you know a screw driver from a pair of pliers. The circuit that includes the detector and phones can be left as it is. If it is a single circuit outfit, the antenna leads directly to the cat whisker that tickles the crystal. The crystal is connected to one tip of the phone cord and the other tip connects with the ground, via a wire or two and a binding post. One end of the inductance coil is hooked to the antenna and the other

end to the ground. The tuning condenser usually is shunted around this coil, but may be in series at one end or the other. The coil may or may not be tapped. There may be a fixed condenser shunting the phones, to intensify the signals.

The two-circuit hook-up has two coils instead of one. One is connected to the antenna and ground just as the single coil in



One stage of radio frequency amplification coupled to a crystal detector through a variocoupler

the single-circuit outfit is. The other is close to this and the two form a coupler. The coil hooked to the antenna is the primary, because it is the first to receive the energy from the ether. The other coil is the secondary because it is the second to receive the energy. Just as in school, the incoming visitors go through the primary grade first and the secondary next.

The secondary circuit looks,

when diagrammed, like the single circuit with the antenand ground connections omitted. It includes the tuning condenser, the crystal detector and the phones. There may be a condenser in the primary circuit also. It may be in series between the antenna and the primary coil or between the coil and the ground connection, or attached to both ends of the coil in a shunt connection. The single circuit loses less energy and therefore may give louder signals, but selectivity is increased by two circuits connected through a coupler. A weak signal with less intereference may be better than a stronger one with more interference.

It is well to diagram the crystal detector outfit so that all details can be seen at a glance. Trying to carry too much information in the head is hard on the brains. Then the radio frequency amplifier should be diagrammed. The diagram may save the price of a tube, if you use it to check up your work just before you start to connect the filament with the wrong end of the "B" battery.

There are various ways of designing a radio frequency amplifier. None of them is too complicated even for a beginner. Following some other fellow's

design takes half the fun out of will discover that some wise guy imitated your design years ago.

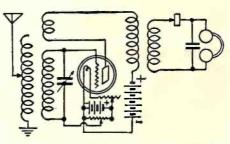
The radio frequency amplifier belongs between the detector and the antenna. Start at the antenna and work toward the detector. tenna and design it to fit his set. If he does not forget the tin roofs, metal framed buildings, trees and other nearby objects that may absorb energy and cause capacity effects, he may Roughly, the fundamental to spend any large sum for addwavelength of the aerial is about three times its length. It is quite safe, for ordinary purposes, to run a wire from the garage to the house and trust the variable inductances and condensers to tune to the stations you want to hear.

Variable Condenser

YOU may place a variable condenser in series between the antenna and the inductance coil that comes next. It will help with the tuning. The inductance coil may be tapped or not. Some prefer a flexible unit, adaptable to wide bands of wavelengths, and others believe in covering a narrow band more efficiently and getting rid of effects caused by dead ends. A 50-turn honeycomb coil, or some other type of coil containing about the same value of inductance, and a .00025 or .0005 condenser work well together for broadcasting wavelengths. Either the coil or the condenser, or both should be variable.

The antenna, or the series condenser, if there is one in the antenna circuit, connects with the grid of the amplifier tube. If the rotor of the condenser, its movable part, is toward the ground, connect the grid to the stator. Changing the connecwith the ground and grid, may make a difference. ways and compare results on the same signal.

The filament circuit for the the job. Be original, and you tube is the same as in most tube circuits. The directions that come with the tube may state that the positive terminal of the "A" battery should be connected with the rheostat that regulates the current. If the con-eliminating the connection benections are not specified, try tween the tongue and the end of An expert will, both ways. Any type of ampli- the coil and connecting the of course, figure out the in- fier tube may be used except the tongue with the grid. The ends ductance and capacity of his an- new kind designed for the last of the coil are connected to the stage of audio frequency ampli-filament or "A" battery termification only. The correct volt- nals. ages, as stated in the directions, and plate. The manufacturers know more about these things secure better results than the than the local standing commitcommon variety of radio bug. tee. As few constructors care



One stage of radio frequency amplification, including regeneration, transformercoupled to a crystal detector. Either a variocoupler or a radio-frequency amplifying transformer may be used in coupling the plate circuit of the tube to the crystal detector citcuit

ing an amplifier to a crystal set, dry-cell tubes are likely to be chosen.

A potentiometer is a useful device in radio frequency amplification. It is known also as a stabilizer, for it helps to prevent the tube from oscillating. It resembles a rheostat in having a coil of resistance wire as its principal element, but instead of being connected in series it is shunted across the terminals of the "A" battery. There is a variable contact in the middle of the coil as well as the terminal contacts at the two ends. From this middle contact a wire leads to the grid, sometimes by way of the inductance coil. The result is that the grid is made positive and tions, so that the stator connects the grid circuit absorbs an appreciable amount of power. The Try both effect is similar to that of a "C" battery used to place a biasing potential on the grid.

It may be difficult to find a potentiometer, unless you shop by mail. I asked three local radio dealers in my town for once and every one of them asked me what that thing was. A wire rheostat can be used by

The plate of the tube is conshould be applied to filament nected to the primary coil of the coupler. If a single-circuit crystal set is used, the plate is connected, through a condenser, to the end of the single coil to which the detector is attached. The condenser prevents the "B" battery current from entering the detector, where it might fuse the cat whisker to the crystal. The positive terminal of the "B" battery is connected with the other end of the coil and the negative terminal is connected with the "A" battery. Either minus-to-plus or minusto-minus connections may be tried. So long as the positive terminal of the "B" battery is kept away from the filament connections there is no danger of burning out the tube. A resistance is connected in series between the plate and the "B" battery.

The output resistance of a tube often is specified by the manufacturer and 11,000 to 15,000 ohms may be required for efficient operation. If a suitable resistance element is not at hand, an old-time amateur device may be tried. Draw a line on paper with a lead pencil or India ink. Place the paper on a little base of dry wood or bakelite where it will form a connection between two screws or binding posts that touch the ends of the line. Test the resistance and change it by erasing the line, or part of it, and making a new line that is thinner or fatter. A short, fat line probably will come nearer providing the proper resistance than a long, thin one.

Where coupled circuits are used, the variable tuning con-

denser may be shunted either around the primary or the secondary coil. Try it in both positions.

Transformer Coupling

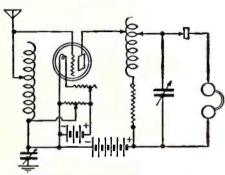
ONNECTING the amplifier with the two-circuit crystal detector set, as described above, gives what is known as transformer coupling. The tuning coils can be placed in the antenna circuit and a radio frequency amplifying transformer used for coupling the amplifier to the detector circuit. It will give increased amplification. Connecting the amplifier with a singlecircuit crystal set, as stated, gives resistance coupling. Each type of coupling has advantages and disadvantages.

Government experts have stated that resistance-coupled amplifiers seldom give full amplification below 1,000 meters. On the other hand, they save some troubles due to distortion. They require more "B" battery power than transformercoupled amplifiers, so they are less desirable for use in portable sets.

One weakness of the radiofrequency transformer is that usually it covers a narrow band The United of wavelengths. States Bureau of Standards built several hundred of them. studied them exhaustively and produced a type that gave good amplification over a comparatively wide range. One of the men who worked on the problem resigned from the Bureau and manufactured transformers of this type, but the fact that he made them in plug-in form, so that one could be removed and another substituted easily, indicates that even the best do not give equal amplification over the entire broadcastin range of wavelengths.

Some have found it difficult to understand how a radio frequency amplifier amplifies weak signals more in proportion than strong signals, while an audio frequency amplifier amplifies strong signals more than weak ones. The secret lies in the fact that the radio frequen-

cy amplifier amplifies the voltage applied to the detector and is not concerned with increasing the power output, while the audio frequency amplifier must amplify the power available to actuate the diaphragm of the phones or the loud speaker. Vibrating a diaphragm or cone and propagating sound waves



One stage of radio frequency amplification resistance-coupled to single-circuit crystal detector set

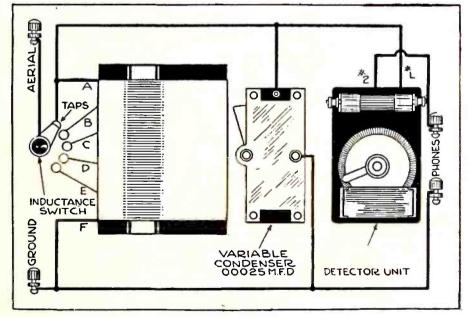
that must run through thousands of cubic feet of air and make themselves heard many ears requires much more energy than it does to increase the grid potential of a tube. The small amount of energy used to produce the changes of grid voltage, or the voltage applied to the crystal detector, is used up in the tube and its circuits, while the energy in the

plate circuit of the tube comes entirely from the "B" battery.

Grid Influences Plate

TARIATIONS in the grid voltage which, in the case of the single radio frequency amplifying tube, are caused by the very small amounts of power gathered from the radio waves, influence the plate current much more than changes in the plate voltage itself. With the plate voltage at 40, for example, an increase of grid voltage from .04 to 1. increases the plate current from 430 to 530 microamperes, or 167 microamps for each volt. Increasing the plate voltage of one volt increases the plate current only 21.6 microamps. The increase of grid voltage is eight times more effective, therefore, than a corresponding change of plate voltage.

This explains why the radio frequency amplifier can be used effectively with a crystal detector receiver, and give it twenty times as great a range, while the best an audio frequency transformer could do would be to increase the volume on such stations as probably could be heard, at least faintly, with the crystal detector without amplification.



In order to show the entreme simplicity of the crystal set, we are reprinting the diagram above which shows the coil, condenser and detector unit. Taps are shown on the coil, although they are not absolutely necessary—a honeycomb coil of 50 turns, or 50 turns of bell wire on a 3 inch form, will suffice. Full details of this simple crystal receiver appeared in the August issue of Radio Age (1926) page 17



Front panel view of the Microflex, showing the switch located at center of panel

Experimenter Has Choice of Four Receivers in One

NOVEL combination of a cuit tuner on the market. tuned RF receiver, with a two stages of audio, which can also be made into a straight regenerative and two of audio, RF, formers),—for distant work, detector and one audio, and re- and that is what most of the fans


While for local work the set regenerative detector and works best with just one stage generative and one audio, is are interested in, the two stages

method of hooking up the set to give four receiver combinations.

For the change-over switch either a Yaxley, Carter, or Federal four pole, double throw panel switch may be used. The first two named are made in the single hole mounting type, while the Federal requires a cut-out of the panel for inser-

Remler condensers are used for the tuning which obviate any possibility of body capacity due to the insulated stator and rotor. Because of the precise control of coupling afforded by the use of Micro-couplers, the over all efficiency of this receiver is greatly increased.

The receiver covers the conventional broadcast band from 200 to 550 meters, and should be able to provide any degree of selectivity desired by the builder.

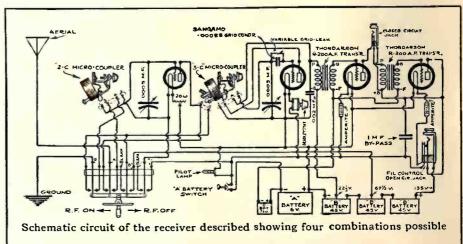


Rear panel view shows the two Micro-couplers, sockets, and all other parts used in

found in the Microflex which has should be used. The schematic coupler made by the Simplex Radio Devices Inc., of Newark, N. J.

Thus the experimenter is enabled to have four sets in one, the change-over being accomplished by a four pole double throw switch located in the center of the panel. This by its action makes the set either a straight regenerative, or a RF and regenerative combined. One of the coils is mounted on a micrometer action which permits minute inductive relationship changes, something heretofore lacking in the ordinary three cir-

been built around the Micro-circuit on this page shows the



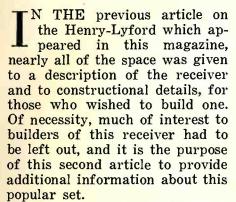
Further Notes

on the

Henry-Lyford

 $B_{\mathcal{Y}}$

ELMORE B. LYFORD



It is necessary to use UX201A type tubes throughout in the Henry-Lyford with the exception of the second audio stage—the last tube. In this position a UX112 type power tube is necessary. With this arrangement of tubes, 135 volts of "B" battery will be required. The first two 45 volt blocks should be of the heavy duty type, for they supply current to all five tubes of the receiver. The third 45 volt battery may be one of the regular type, for it supplies current to the last tube only, and the drain on it is very light.

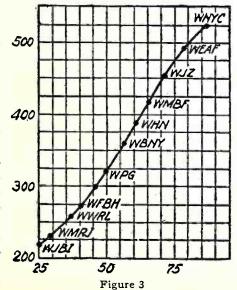
All of the "C" battery voltages, as was stated in the previous article, may be secured from one Burgess No. 5540 battery, which is a 7½ volt battery with a tap at every 1½ volt.

Of course, any good "B" eliminator may be used instead of batteries, if desired. Because of the use of sufficient by-pass condensers, the receiver is particularly adaptable to "B" eliminators, and any good one will give very satisfactory results.

A power tube of the UX171



type, may be used in the second audio stage without necessitating any changes in the wiring of the receiver. The only changes that are necessary to use this type of tube are those of the battery supplies. The "B" max. lead in the battery cable runs to B plus 180 volts instead of to B plus 135 volts, and the C minus max. lead runs to C minus 45 volts instead of to C minus $7\frac{1}{2}$ volts.



Isolate DC Component

VITH any type of power tube which requires a plate supply of more than 135 volts in this second audio stage, precautions should be taken to safeguard the loud speaker windings from too heavy a current through them. Under these conditions, the direct current supply to the plate of this last tube should not be allowed to pass directly through the speaker windings. One way to accomplish this is to use an output transformer between the plate circuit of the tube and the speaker, as shown in Fig. 1. Another equally good method is to use a choke coil and condenser combination, as pictured in Fig. 2. Here the choke coil should have an inductance of about 50 henries, and the condenser should be 2 or 4 mfd. filter type. One terminal of the loud speaker is connected to the blocking condenser, and the other side may be connected to either B minus or B plus, preferably B minus.

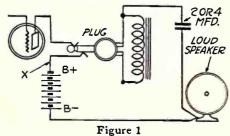
The use of a milliammeter in the plate supply lead of the last tube is a practical and convenient

way of checking up on the opera- different antennas to be used transmission channels are evenly tion of this tube, and of deter- with equally good results. It will spaced, making for easy tuning. mining when it is over-loaded. be found that there is one posi- The tuning curve illustrated A 0-25 DC milliammeter inserted tion of this coil which is best for was made for the broadcast type at X in Fig. 1 or Fig. 2, should general use, depending on the lo- coils, but curves made for the show a steady reading when the cation and the antenna, and after other two sets of plug-in coils for receiver is in operation. If there this coil is once set, it need not this receiver, for the lower waveis any fluctuation of this milliam- again be changed. meter needle, the tube is being overloaded. and the should be reduced. loaded audio tube is a prolific and one may easily be made. A operation of the receiver is the source of distortion, if nothing else.

say something about loud speak- wave-length. To make one, first ers. An audio amplifier capable log the settings of as many staof reproducing such a wide range tions on different wavelengths as of frequencies as does the one in possible. the Henry-Lyford, deserves noth- then be plotted on a piece of ing less than the best of loud squared paper, such as may be speakers. In no other way can the rich low tones of the receiver be appreciated. Some sort of a cone type loud speaker should be used and the Western Electric is recommended for best results. though there are others which are nearly as good. At any rate, an effort should be made to use the best one that is available.

Questions have been asked about the use of a loop antenna with this receiver. The answer is that this set was not designed for and is not suited to use with a loop. It will work on a short indoor antenna, however, with exceptionally good results. Almost any sort of an antenna which will work with any receiver will work with this one, as long as it is not too large. One of about 75 or 100 feet over-all lengthincluding the leadin—is just about the right, wherever possible.

The use of the rotary coil on the antenna coupling transformer, was explained in the previous article. It allows greatly



In the sketch above is shown the way to connect your loud speaker so as to isolate the DC component. The choke may be an old audio transformer secondary while the condenser is a 2 or 4 mfd condenser

volume very useful, to have on hand a 37 to 125 meters and from 75 to An over- tuning chart of your receiver, 225 meters, respectively, and the typical tuning curve is shown in same when using these coils as Fig. 3. This, as may be seen, is when using the broadcast type. Right here is a good place to a curve of dial settings against These settings should

> Shown originally in the blueprint section of the November Radio Age the Henry-Lyford circuit has been quite well received by our readers, both the fan and the experimenter type.

> The use of a deliberately unbalanced circuit and a stage of untuned frequency amplification, makes this receiver very interesting to those who are constantly on the alert for something new or novel in radio. Using a stage of untuned radio permits having three stages of radio (two tuned) with only two dials and without necessity for using a tandem condenser.

> Quality is one of the main features of the audio end of this set, two of the larger transformers being used. Results on a cone type speaker are certainly worth while.

> > -Editor.

procured at any stationary store. After a sufficient number of points have been plotted, and position. In locating a sta-sults are obtained. tion whose wavelength is known but which has not been logged, a reference to this curve will tell you, within a degree, where they should come in on the dials.

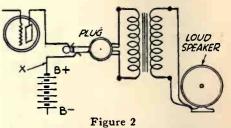
The curve of Fig. 3 shows very plainly the advantages of combination type condensers for tuning, such as are used in this receiver. "crowding" of stations on either end of the dial, but all of the

lengths, will look the same. The It is convenient, and often range of these other coils is from

> TF you are building the Henry-Lyford particularly because of its exceptional distance-getting ability, the use of vernier dials on the tuning condensers is strongly recommended. When the fullest gain of the r. f. amplifier is used, the antenna dial particularly tunes very sharply, and it will be found difficult to tune the receiver properly with ordinary dials. For stations within the radius of 200 miles, tuning is easy, but for any distance work the vernier dials will be very helpful.

> The panel size of the receiver is 7x24", and the depth is 9", so that the completed receiver fits readily into any standard cabinet, many styles of which are available. The panel layout of the receiver is simple and dignified, and graces any cabinet.

One final word, about the results which you may expect to ob-The first hour's use of this receiver may be a little disappointing, as far as results on DX are concerned, but as soon as the proper use of the balanca ing condenser is learned, slight smooth curve is drawn through disappointment will turn to adthem. The tuning curve for any miration. Radio receivers, like Henry-Lyford, thus drawn, will automobiles, are individual, and correspond very closely to the each one requires a little familiarone shown, both in appearance ity with it before the ultimate re-



There is no undue The loud speaker in this sketch is shown connected through an output transformer, several makes of which may be found on the market today

What's Wrong With Broadcasting?


By ROBERT J. CASEY

THEN Thomas Edison sounded off some weeks ago on the subject of Radio and its manifold deficiencies, he stirred up more typographical conversation than could be found in the national output of alphabet soup.

"Radio," said Mr. Edison—interrupt me if I quote him incorrectly—"Radio has ceased to be a novelty and is now an affliction. It is consecrated to the dissemination of blah and symptoms of adenoids. I would much rather listen to a phonograph."

Mr. Edison must have known what he was getting into when he made this pronouncement. At any rate he got into it. Every official of every set factory in the country ignoring the publicity it might entail, took his stenographer in hand to answer Mr. Edison. Every soprano who ever got tuned out of a receiving set observed loudly but with becoming modesty that the sage of East Orange knew nothing at all about music. Every broadcaster in the country quit reading applause telegrams long enough to put Mr. Edison in his place and the great American indignation boiled and seethed for days and nights on end.

Of course Mr. Edison was wrong. It is true that the phonograph at its worst moments never brought one the current There never was a record built that would deliver at one winding the first sixty-five ballots of a democratic convention or the play-by-play account of a world's series baseball game. On the other hand the most skillful engineers in the phonograph business have failed utterly to reproduce in wax the overtones of a simple but lovely heterodyne whistle. Some of the sounds of radio are the peculiar property of radio and will remain an object of continuing wonder until the ears of the coming generation grow calloused and unappreciative.



If Mr. Edison were to ask what has been the agency most responsible for the rise of radio to its present high state of efficiency, any city dweller could tell him off-hand. The credit is due entirely to the broadcasters.

In England, where government control has put a curb bit on small town tenors, egg-beater salesmen, harmonica players, and surplus announcers, the benighted populace is still listening to stations a thousand miles away through aboriginal receivers such as the one-couplertwo-variometer thing America discarded years ago. The ignorant broadcast listener thinks that a circuit is selective if it will separate stations a couple of hundred meters apart. And he has never given any thought or time to the solution




of the so-called "interference problem." The fact that he is totally unacquainted with interference is, of course, a minor point. The poor blighter probably never will know how badly off he is and that is most distressing.

In America, the land of the free hot air, development has been much more encouraging. Government invasion of public rights to the ether has been definitely stopped and at last we are beginning to get enough broadcasting stations to make things interesting. There is at least one station on every possible wave-length and generally two or three. What need to comment on the result?

If Joe Bozo, leading cold-in-the-head of the Hokeholm church choir, desires to make himself better known, he no longer has to journey to Europe for years of vocal culture or camp on the front steps of the impresarios of the Metropolitan opera company. Not Joe! He gets himself a brace of fiftywatt bottles and starts a broadcasting station. The station may not be large—but then there is always a chance that some gent with insomnia in New Zealand may hear him some night when conditions are favorable-and posibly thereafter commit suicide. The talent may not be so good, but on the other hand this deficiency is always compensated for by the modulation which isn't very good either. cracks his merry quips into his microphone every night and so gets a lot of publicity within a radius of twenty-five miles at an expense far less than that which would have been entailed had he decided to reach the populace of the same territory by postal card.

HOKEHOLM gets to know Joe very well—so well indeed that when he is mysteriously murdered, which ought



to be any day now, he will be given a fifty word obituary on page 18 of the local Bugle. De Forest, Armstrong, Hertz, Faraday—all of them might find the culmination of their life work in Joe's nightly broadcast. Unfortunately some of them are dead and those who are alive will have to make some new and important discoveries during the coming year if Joe's radius of interference is to be extended another twelve miles.

If Theodore Goolash, the prominent real-estate broker, desires to peddle his lots in his most recently subdivided swamp his first thought is to create good will toward Theodore Goolash and all his works. Formerly such a campaign entailed much thought and quite an outlay of words in the public prints.

Now, thanks to the radio, his problem is simple. He finds a hotel that has not been finished more than twenty-four hours, he fights off the mob of wouldbe announcers who are jamming the lobby, and he arranges with the proprietor to put a couple of lightning rods on the roof. Then he looks through the book until he finds the wavelength of the neighborhood's most popular station and he refurbishes it with a new set of call letters. In a week or two he is proclaiming his message to the palpitant millions,

His task is even simpler than it used to be. In other days when the government was assuming a paternalistic and un-American attitude on the subject of air-rights the newcomer

to the broadcasting station would be asigned a wave length and frequently it was a very inferior wavelength. Nowadays he has his choice of wavelengths and the trick of picking the frequency of a popular station immediately solves his problem of building up good will.

THEN he begins to broadcast on such a wavelength he is sure that most of the town will be tuned in and waiting for him. Thousands of listeners who had hoped to hear some advertised program will be tickled stiff to learn that they can listen instead of Mr. Goolash and snappy lines about homes in the suburbs. A lot of the listeners will take steps to move into the suburbs at once—the farther the better and everybody will write letters to Mr. Goolashletters that he can use as leads for such of his salesmen who survive when his office is bombed.

There was a time when one ukulele did not constitute an orchestra. But that was before five or six hundred one ukulele broadcasters felt themselves called upon to meet the popular demand for more radio stations.

With conditions as they are any fifty of the one-ukulele stations may be tuned in at one setting of the dial. Inasmuch as all of them will be emitting "Don't Steal My Daddy's Medal" or some song ending in "Yoo-hoo, Dear, Just Yoo-hoo," the result will be an ensemble beyond the wildest dreams of Philip Sousa.

Announcers, too, have been given their chance. Where in less enlightened times the town ass had to content himself with being just a town ass, he now finds himself in great demand. "This is station BLAH, Happy Willy Whoosis announcing. We have just received a telegram Mr. Patrick Knockenfrom schlocker of 4567 McApplesauce Boulevard asking 'Who was that lady I seen you with last night?' Hah! Hah! Mr. Knockenschlocker, that wasn't no lady, that was my wife."

Or "This is station GLUE, The Old Soak announcing. We are broadcasting a play by play account of the football game between * * Ding Ding! did you hear the fire engine going by just now. Hokus McPherson has just come into the stand. Hello Hokus. Did you bring anything with you? I'll turn the microphone and maybe you can hear the telegraph instruments. There are eleven men on the team representing-Fergus Fitzraspberry just interupted to ask if I ever tried to get a drink in Ishpeming. No Fergus, I never tried to get a drink in Ishpeming because I ain't never been to Ishpeming. . ."

BUT WHY go on with it? There is no particular object in writing about matters that are known intimately to every radio set owner in the country. There are now forty-six stations in Chicago alone, and since the air has been made permanently safe for adenoids it seems quite possible that every

(Please turn to page 39)

Try-out Hour for Radio Performers

By

GWEN WAGNER

T WAS an off hour in one of Chicago's largest radio stations. In the reception room sat a varied collection of human beings, ranging in age anywhere from 10 years up to 55. All wore expressions of rapt expectancy and all clutched satchels of some description or another.

In the studio beyond, a soprano was singing. Passionately and determinedly, but not too well she was caroling, "In the merry, merry muh-UNTH of May!"

Just then the studio director, whom I happened to know, appeared. I went up to him.

"Pardon me," I inquired, indicating the varied collection of human beings and also the soprano voice out in the offing, "but just what is going on around here?"

"Oh," replied the director with a harassed look, "this is try-out hour. They all want to get on the air you know."

I didn't, but no matter. found out.

According to this particular director, half the people in the world want to go on the stage and the other half want to sing for radio.

"It doesn't make any difference how young or how old they are," he observed, "they're all determined to get on the air. Just let someone make some remark about what a grand voice they've got and they're off."

"Do you give them all a chance?" I queried.

"Oh, certainly!" retorted the director. "Occasionally we run across a find. For example, a bell boy from one of the hotels came up here one afternoon and wanted to sing for us. We tried him out and found he had a very good voice, exceptionally good for broadcasting. Now we use him regularly."



The young lady in front of the microphone is being tried out at WHT. Gwen Wagner tells about it in this article. Al Carney at the piano and Pat Barnes near the organ

Finds Are Scarce

OWEVER, according to variout directors whom I later interviewed, "finds" are as scarce as hair ribbons on flappers. In fact, in one studio I was told that out of all the hordes that apply there, less than five per cent exhibit talent that would lend itself to broadcasting. Even this five per cent usually have to be coached in studio technique before they can be used.

These applicants have various reasons for wanting to get on the air. The main reason, according to practically every director I asked, is that they want their friends to hear them. Two others are: publicity and the desire to

make money.

One man, however, had rather an unique reason. He came bolting into the studio and wanted to be put on the air instantly. He could sing, he said and that very well indeed. The director courteously suggested a tryout.

"Tryout?" repeated the gentle-

man "Tryout?"

"Yes," replied the director. "To see whether your voice is suitable for broadcasting you know."

The gentleman cast his eyes toward heaven. Between clenched teeth he muttered something in a foreign tongue. Then he brought his eyes down and his voice upin English.

"But I don't want a tryout! I don't need a tryout! I am an operatic tenor. I can sing! But!" and here he appeared about to brandish something, probably the inevitable music satchel with which all applicants seem to be equipped. "They won't hear me! Can you believe that? won't hear me! Just now I have come from a manager of an opera company. I have been to him many times. He says he will not hear me sing. He will not listen to me! But," and here the radio aspirant lowered his voice to a husky, confidential tone, "I want to sing on the radio and then he will have to listen to me! Understand? He will HAVE to listen to me!"

It might be said in passing, however, that the "manager" didn't.

Arrives now the little boy whose mother knows that if there

(Continued on page 50)

When Radio Turns Navigator


Radio Direction Finder Guides and Locates Vessels

-last bearings taken three days ago-we're

Thus reads the terse but dramatic message from a ship in distress. Out in the blackness of the night, pitching and tossing on waves stirred to a frenzy by the wintry gale, are fellow mariners and passengers, far off the traveled ocean lanes and all but lost save for the slender thread of radio communication.

"Keep sending us test signals," flashes back our operator. "Will locate by direction finder." And so the latest wonder of marine radio and the newest aid to modern navigation is brought into play.

Soon our operator is at the radio direction finder in the pilot house. A moment later he is wearing the headphones and



View of radio compass loop mounted on upper deck of vessel. Rotation of the loop is controlled from inside the cabin beneath.

NABLE to give position manipulating the receiver dials. He begins turning the handwheel, which serves to swing the small loop frame on the deck above into the very teeth of the angry gale. The operator listens intently, the captain and others silently stand nearby; the swings of the hand-wheel become shorter and shorter. Here it is—the line of signals—the direction of their passage through space from the radiating point! But on which side of our shipin what sense? Now the operator throws a switch, swings the hand-wheel again. The swings become shorter until they virtually stop. The operator now bends down as he peers through a magnifying glass, squinting an eye so as to line up the parallax lines which will give an accurate reading from the compass card below. Then he gives the reading to the pilot of the ship. A few moments later the course is changed, and the ship throbs to the command of full speed ahead in the face of a heavy

One hour, two hours, three hours—and our ship comes within searchlight range of the vessel in distress. A rescue is out of the question in such a rough sea, but we stand by, ready to act if absolutely necessary. The direction finder has completed well the task which radio began.


UST as the dog turns his ears in determining the direction of sounds, so does the radio direction finder turn its loop to get a bearing on a given transmitter. This ingenious radio device operates on the principle that a given signal of maximum intensity will be received with a loop so placed that its plane is pointing at the radio station which is transmitting. If, on the other hand, the plane of the loop lies at right angles to the

direction of the radio transmitter, no energy is picked up and nothing can be heard in the earphones. The position at which the signal drops out, or so-called minimum, is well defined and is employed in reading the direction of the transmitting station from the compass card that forms part of the apparatus.

The standard marine direction finder, as now installed on many ships, is entirely self-contained and occupies less than two square feet of floor space, in the pilot house or chart room. On the deck, above the pilot house or chart room, is the sturdy tripod frame supporting the loop which is encased in bakelite tubing with aluminum alloy fittings. The protective tubing of the loop measures 41/2 inches in diameter, while the loop measures 30 inches on a side. A 2 to 1 reduction gear, operating by the vertical handwheel, serves to swing the loop in all directions, even in high gales, without backlash or interference or muscular exertion.

An eight-tube super-hetero-

(Continued on page 41)



Rotation control of the radio compass loop and the receiver used for picking up directional signals.

Washington Monument Does a Radio Shimmy

Radiates at Third Harmonic of NAA Transmitter

By S. R. WINTERS

REES, of the millions of radio fans using a coil or loop of wire for radio reception, the directional properties of this pick-up systhe above-named objects, when interposed between the transmitting station and your radio receiving set, may cause the wave to deviate from its true course.

Such distortion, other than invalidating the use of a loop antenna in determining the direction of a particular transmitting station, does not operate to the detriment of broadcast listeners. However, when coils of wire are employed as radio direction-finders, the distorting effect of surrounding objects must be systematically avoided or the causes of such wave deviations taken cognizance of and in direction-finding included calculations. Instances of proof may be cited: The United States Navy, before establishing radiocompass stations, investigates any objects that might cause radio waves to swerve from their path of rectitude; similarly, the Navy must ascertain the distorting effect of metal in a hangar for a huge dirigible, like the Los Angeles, on which a radio compass is used.


The Radio Laboratory of the Bureau of Standards is called upon to make all kinds of tests to determine the twist-

bridges, enbank- caused by objects interposed in ments, streams of water, their path. The Lighthouse trolley lines, valleys, large Service, with its radio beacons screens, water towers, and other and their far-reaching implicasurrounding objects are likely tion of service, may request of to exercise a distorting influ- the Bureau of Standards assisence on radio waves. In effect, tance in determining suspected this means that if you are one deviation of waves which would invalidate the effectiveness of direction-finders in taking bearings from radio beacons. Again, the United States Coast Guard, tem are effaced. Any one of in its recent adaptation of radio direction-finders in trailing rum smugglers, may need to know if the shore line of a river or a concrete bridge is undermining the directional characteristics of these direction finders.

Study Distortion In Juences

THESE suggested services, to-gether with the ever-increasing applications of the radio direction-finder, as well as the loop antenna with our radio receiving sets, place added emphasis upon results of original investigations conducted by the Radio Laboratory of the Bureau of Standards entitled "A Study the interesting results. Francis W. Dunmore and Morris S. the Federal government, exploring into the secrets of trees, bridges, banks of rivers, valleys, and trolley lines.

Even the Washington monu-



Washington Monument whose fundamental is set into oscillation when NAA

feet, did not escape the searching eye (magnified by a telescope) of these government scientists. And, stranger than fiction was the revelation coaxed of the Surroundings Upon the from this enduring shaft of Indications of a Radio Direc- marble. It not only has a nation Finder." And, while these tural wave length—about 625 comprehensive investigations in meters—but when NAA, the the field were made some time naval station at Arlington, is ago, this writer is fortunate broadcasting on 2,500 meters, enough to be able to present the Washington monument is, exclusive information, photo- in effect, a secondary radio graphs, and charts disclosing transmitting station. For, we have the words of Francis W. Dunmore, eminent radio engi-Strock negotiated this study for neer and physicist of the Bureau of Standards, as authority for this conclusion. He says: "In this connection it is interesting to note that when the Arlington station was transmitting ment, towering in silent majesty on 2,500 meters, the signals ing influence of radio waves as to a height of more than 500 could be heard on about 800

Observations of direction at this time all showed that the monument was the source, thus indicating it was set in oscillation at the third harmonic of the Arlington wave and was thus radiating into the surrounding region."

This disclosure would seem to imply that the memory of George Washington may, in the future, be held accountable for some of the ills which beset radio reception. Broadcast listeners who complain to Secretary of Commerce Herbert Hoover about radiating regenerative sets, interference from the Annapolis arc station and code from the Arlington naval station, may protest against a radiating Washington monument! Those that would be mirch the name of the Father of Our Country by referring to his beer recipe and his fondness for the feminine gender may contend that radio interference from the Washington monument is a haunting memory or proof of the adage that "the evil that men do lives after them!" Jesting aside, the scientific investigation into the influence of this shaft in distorting radio waves produced interesting and valuable information.

Natural Wavelength

TESTS in proximity to the L Washington monument indicated that the greatest distortion of the wave front was at 625 meters, which observation led to the conclusion that this is the natural wave length of the marble shaft. Signals were sent from a specially installed transmitting station, located at the Soldiers' Home, on a series of wave lengths, ranging from 400 to 1,000 meters. The directionfinder was stationed, successively, at each of six positions at increasing distances from the monument. Observations were made of the horizontal angle through which the directionfinder must be turned in order to obtain a minimum signal. Some of the observations were productive of peculiar twists of the radio waves; this phenomenon leading the investigators to

conclude that these strange distortions were traceable to an underground cable line extending in a southeasterly direction.

With a portable directionfinding outfit, the representatives of the Bureau of Standards invaded a valley, through which coursed a brook, 25 feet wide. Alfred Tennyson, in writing his poem, "The Brook," was not equipped with such modern instruments, and neither were these fact-searching scientists provided with a poetic license. They are content in informing a radio-interested world that a small body of water causes little distortion to radio waves. The direction-finder was carried from point to point along this leisurely-moving brook, and only in one instance did the invisible wave swerve to any appreciable degree. At this particular point a tree, only six feet away, was held responsible for the radio wave wandering from its path of rectitude.

The tentative conclusion that trees cause deviation of wave fronts prompted the Bureau of Standards to focus its direction finder around a tree in an open field. While the transmitting set, located a number of miles away, at the Soldiers' Home, 400 and 1,400 meters, respectively, there was a negligible amount of distortion, either directly in front or behind the tree. However, when the coil antenna and receiving set were placed to the right or left of the tree the intercepted radio wave deviated as much as five degrees. The tree involved in this test was only 40 feet high: which factor prompts the Government investigators to assume that greater distortion would be caused by proportionately larger trees. Radio experimenters might pursue this line of investigation with interesting results.

If broadcast listeners reside in the vicinity of a water tower, this form of structure may prove to be the source of radiation of radio waves-a sort of secondary broadcasting station, if you please! Distortion tests were conducted in proximity to

a 150-foot water tower and an electric-power line nearby. The waves swerved considerably but, we are told, that "Observations on the longer wavelength -1,400 meters-indicated that a large part of the distortion may be due to the power wires near which the observations were taken. On the shorter waves the distortion is in such a direction that radiation from the tower is indicated, though the observations on 625 meters make it uncertain whether this is the entire cause!"

Banks and shore lines of rivers may be disconcerting to the otherwise unimpeded progress of all-embracing radio waves. Thus, if you are camping and fishing this coming Summer, with a radio receiving set and loop as a pick-up system, the waves from your favorite broadcasting station may be slightly distorted and your coil antenna, in effect, may lose some of its otherwise sharp directional properties. However, tests behind a 20-foot bank afforded proof of relatively little deviation of radio waves. Furthermore, we are informed that a wave speeding over one-half mile of fresh water, approaching the shore line at an angle of was sending on wave lengths of 500 degrees, is not distorted appreciably.

> A concrete bridge, if it contains iron reinforcements, is apt to bend radio waves considerably—that is, cause a relatively wide deviation. The Radio Laboratory of the Bureau of Standards placed its portable radio direction—finding equipment on a 150-foot reinforced concrete bridge. Curves plotted as a result of this test showed large angles of distortion, which are attributed to the iron reinforcements of the bridge. In another test, in a small valley—a cut of 500 feet long and 50 feet deep-which was spanned by a small frame bridge, the direction-finder failed to disclose any appreciable distorting affect of the speeding invisible waves. A telephone line crossed this valley, parallel to the bridge.

Distortion measurements were

length of this experimental result that a slight distortion of the wave front was recorded. Experiments with the coil aerial, an integral unit of a radio direction-finder, directly under a 100-foot 3-wire antenna, 75 feet overhead, failed to produce any distortion, when the antenna was tuned or un-This antenna was stretched at an angle of 15 degrees with the line to the transmitting station. However, when the direction-finder was placed near the lead-in wire the incoming radio wave evidenced a marked deviation. "Very little, if any distortion existed with the antenna untuned," observed Francis W. Dunmore of the "This Bureau of Standards. shows," he emphasizes, "The importance of keeping the direction-finder at a considerable distance (100 feet or more) from any such tuned circuit."

Explore Three Channels

THIS comprehensive investigation into the reaction of radio waves when they collide with objects in their mad race through the ether involved the design of special equipment for this purpose. For instance, the direction-finder consisted of a coil of wire wound on a frame four feet square. This design made provision for the use of three wave lengths-400, 625 and 1,400 meters. The frame of this aerial was mounted with its plane vertical on a tripod three feet from the ground. The frame was rotated on a vertical axis by the observer, who was located eight feet away and he manipulated two heavy pieces of cord which were attached to the frame. The detector circuit and batteries were placed on a stool three feet high.


The scale on the directionfinder read from zero to 180 degrees, and it could be clamped at any position on the tripod.

made near a 100-foot wire, A pointer on the coil frame supported five feet above the turned with the latter and ground, at an angle 45 degrees served as an index by which to with the line to the transmit- read the position of the directing station. This elevated an- tion-finder. Visual observations tenna was tuned to the wave were made in determining the direction of the transmitting broadcasting station, with the station, a telescope being mounted upon the coil frame for that purpose. The position of the telescope on the frame was determined by observation made in a large open field, where it was presumed that no distortion existed. The directionfinder was turned to such a position that the signals were in-The telescope was audible. then put in place on the shelf in the middle of the frame so that the image of the transmitting station could be seen on the cross hairs. The telescope was then secured firmly in position.

The radio receiving set or detector circuit for the reception consisted of one vacuum tube, of the non-oscillating type. A small air-core transformer was employed, the particular advantage of which was the reduction of the change in direction with reversal of coil leads to about two degrees. The observer, engaged in making distortion observations, would listen to the radio signals received by this detector circuit, turning the frame of the coil antenna until a minimum signal is heard. The scale reading on the direction-finder is then recorded. The leads to the detector circuit are reversed by means of a switch, and the observation repeated. The mean or average of these two readings is the basis for plotting the charts showing the distorting effect of radio waves when striking different objects.

The transmitting station, established especially for these tests, was located on the grounds of the Soldiers' Home, three and one-half miles from the Bureau of Standards. The transmitting antenna was supported between an elevated water tank and the tower of a building. The commanding location of the Soldiers' Home, situated on one of the highest points of the District of Columbia, was a natural advantage favoring these observations. The magnetic compass was discarded as a means of determining the direction of the transmitting station when taking bearings because of its possible effect upon the deviation of the indications on the scale of the direction-finder. The telescope afforded visual means of sighting directly on the transmitting station, located as it was on a commanding hill. Con-

(Please turn to page 40)



Transmitter used in the tests to determine field distortion

Full Data on Building World's Record Super 8

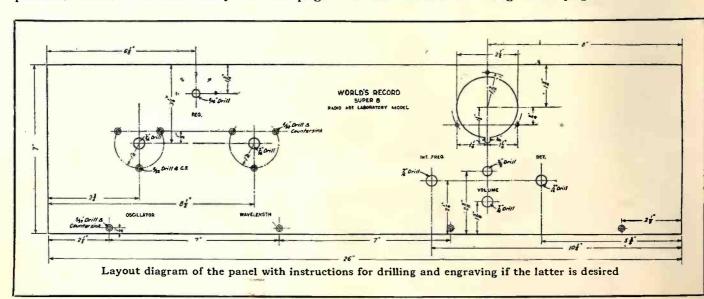
NPRECEDENTED interest in the type of superheterodyne described on pages 38, 39 and 40 of the November issue of this magazine, coupled with insistent demands from our readers for further and complete building data on the laboratory model which we constructed, prompts the staff to present in the following article all the details of this excellent receiver so that even the novice may duplicate the set.

In the November issue the schematic was shown for the more advanced fans. Pictures were also published. However, in this presentation practically all of the details are shown in pictorial form with the excep-

Encased in its cabinet with loop and load speaker the Radio Age laboratory model of the World's Record Super 8 presents an unusually attractive appearance

of this page. In this manner we ning these pages.

tion of the photograph of the hope that all our readers who completed receiver equipped have bombarded us with queswith loop and loud speaker, tions on this receiver will find which is shown at the heading their hopes realized when scan-



Detail of Coupler

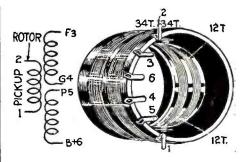
A GREAT many of the requests received in this office were for the details of the coupling unit on which in this issue, on page 19, are given the number of turns for the plate, grid and pickup windings. The wire used is No. 26, DCC, and the stator form is 3 inches in diameter, with the rotor being 2½ inches in diameter. The connections are shown in detail at the left of the coupler sketch, while the proper method of wiring them in is shown in the pictorial representation on page 21.

For the more advanced experimenters we are again showing the schematic circuit of the receiver, with slight changes made in it since its first appearance in November. One departure from the original one is the insertion of a C battery in series with the center tap of the loop which will have a tendency to further sharpen up that circuit. This is only suggested for those living under the shadow of a broadcasting station in some of the metropolitan areas.

Tendency of the intermediates to oscillate is suppressed by means of the C battery tap going to the filament terminal of all of the RF transformers, and the first audio. Grid bias is given the last audio where a UX112 is used, this bias being the full voltage of the C battery, 7½ volts.

Two ten ohm rheostats are

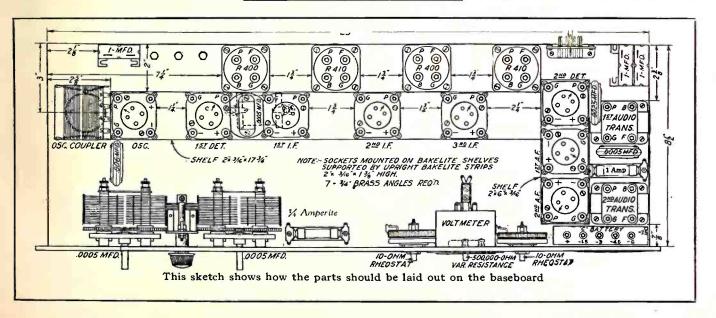
EVERY NIGHT LOG				
Kc	Stn.	Loop	Osc.	
1010	KPRC	61	60	
1000	WPG	62	62	
990	WGN	64	63	
980	KOIL	65	64	
970	KDKA	66	65	
960	KSBA	67	66	
950	WGES	69	68	
940	WSMB	70	69	
930	KOA	71	70	
920	KWKH	73	72	
910	WJAZ	74	73	
900	WBZ	75	74	
890	WJAX	77	75	
880	KFAB	78	76	
870	WCBD	79	79	
860	WEEL	81	80	
850	WWJ	83	81	
	KRLV	85	84	
840 830	WPAP	86	85	
		88	87	
820	WDAF	90	88	
810	WEBH		90	
800	KTHS	92	91	
790	WGY	93	93	
780	CKY	94 95	93	
770	WTAM			
760	WOAI	98	96	
750	WHT	100	98	
740	KMMJ	103	101	
730	None hear		104	
720	wcco	106	104	
710	WLW	109	107	
700	WSB	111	109	
690	None hear			
680	wos	113	112	
670	WQJ	117	115	
660	WJZ	120	118	
650	KMA	121	120	
640	KFI	124	123	
630	WBAP	126	124	
620	WOC	131	129	
610	WCFL	136	134	
600	KFRU	139	137	
590	WIP	141	140	
580	WCX	143	141	
570	WHO	151	149	
560	KYW	158	156	
550	KSD	163	160	



Detail of the oscillator coupler No. 26 DCC wire is used in all windings. The turns are shown in sketch

provided, one for the filament control of three of the intermediate stages while the second one is used for the filament control of the first and second detectors. The tubes to be used are noted in the pictorial representation and this scheme should be followed for best results.

While the midget condenser used for balancing the loop is placed on the panel where it may be easily reached, in actual practice it has been found possible to place it back of the panel and once adjusted for a certain tube in the first detector stage, it can be left alone. Perhaps the average set builder will like it on the panel so it is shown in that position. means of it the loop may be made either sharp or broad. Switching around the two outside loop terminals may make a difference on the tuning of this midget condenser, and it is rec-



ommended that connections be switched until best results are secured. It is also advisable to try more than one position of the rotor coil inside the coupling unit. With the rotor at right angles to the grid and plate windings on this unit there will be least transfer of energy from the oscillator to the grid of the first detector. In this case there is no tendency of the first tube to block under strong signals. However if the inductive relationship of the pickup rotor and the stator coils is such that maximum energy is picked up from the oscillator there is a possibility of overloading the first detector grid and introducing considerable distortion. Tune in a signal of medium strength and then adjust the pickup coil for best results. Also switch the outside terminals of the loop and see if different results are obtained.

IN OPERATION we found the simplest method of tuning was to set the oscillator condenser, at the right, to a given point and swing the loop condenser, left, back and forth until a gentle hissing sound is heard. This shows that the loop circuit is then resonant at the frequency for which the oscillator is set. A variation of the rheostat controlling the filaments of three of the intermediate stages will result in changing the volume of the signal.

If properly built this receiver

LIST OF PARTS

- 8 Benjamin UX cushion sockets 2 Selectone 410 RF transform-
- 2 Selectone 400 RF transformers
- 1 Thor RF coupling unit
- 2 Remler .0005 mfd variable condensers
- 2 Yaxley 10 ohm rheostats
- 1 Jewell dual range voltmeter 0-7 12-0-150
- Carter 500,000 ohm tance, variable
- .000046 mfd Hammarlund midget condenser
- Sangamo .006 mfd condenser
- Sangamo .0005 mfd condensers
- Samson 125 mh rf choke 3 Sangamo 1 mfd bypass con-
- Yaxley base mounting plug
- 2 Thordarson audio transformers 2-1; 3-1
- Yaxley filament control jack
- Radiall 1/4 Amperite
- Radiall 4-A Amperite
- 2 National vernier dials
- X-L Pushposts
- Quali-tone loop
- Quali-tone drum speaker
- Burgess 7 1/2 volt C battery
- Frost phone plug
- Formica 7x26x3-16 panel
- Abox filter
- Majestic "Super" B eliminator
- 1 Rectigon 5 amp. charger

ability to pick up long distance signals. The audio quality is good with the type of audio transformers shown, although those who are finicky on the subject of quality may find it more to their liking to make use of the larger transformers made by the same manufacturer, such as the R200.

For those who like to be rewill surprise its owner with its lieved of any trouble in the op-

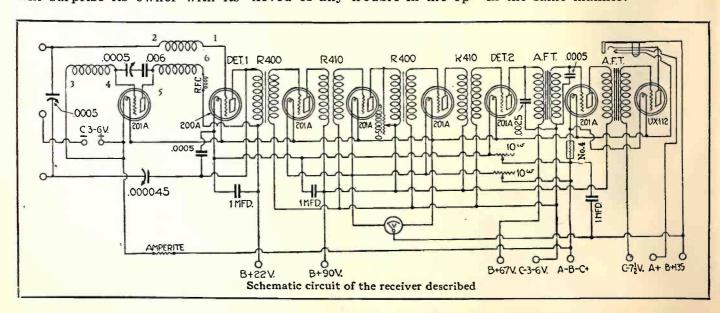
eration of a set, we used this receiver with an Abox filter for the filament supply and a Majestic B eliminator for the plate potential. Thus all we had to do was to turn on a snap switch and the filament and plate power was on. What could be simpler?

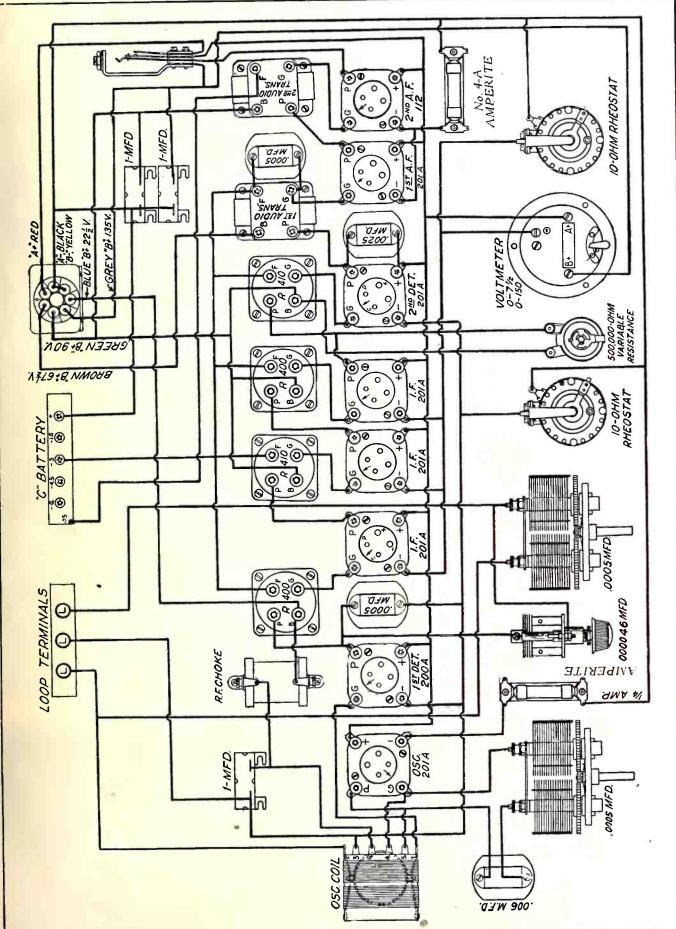
Power for the Abox filter is supplied by a five ampere charger, bulb type. This insures sufficient filament voltage to run the Super 8 even if a UX 210 is used in the last stage. Even on extreme distance when the set is working to its utmost there is no hum of an electrical nature, such as modulation. All bulb chargers have a slight mechanical hum, but this does not affect reception.

A few final words. Be sure to solder all connections well. Go over the set twice to make sure that all connections are in accord with the pictorial layout on page 21. When satisfied that all is well, hook up the set to the A and B source and prepare to entertain yourself to your heart's content.

To make the loop and oscillator settings track as nearly as possible, the Quali-tone loop was used since it seems best designed for this particular set.

Set builders may expect a slight deviation from the published loggings, due to a difference in tubes, loop and the amount of C battery applied to the center tap. However the log shown will serve as a guide for the experimenter who should be able to log his own set in the same manner.





Pictorial representation of the World's Record Super 8 from which the novice may wire the set. The schematic is shown elsewhere in this article for the more advanced fans

Dual Impedance Receiver Has Excellent Tone Quality

RF and Regeneration
Make Ideal DX Set

JONAL quality has always been an aim of the experimenter. In the receiver shown on these pages this objective has been gained by a combination of one stage of audio amplification followed by two stages of impedance coupling. For the distance enthusiast the set has been arranged for one stage of neutralized RF amplification and a regenerative detector. This combination has been tested thoroughly in the laboratory of this magazine and has performed very satisfactorily in all respects, including that of selectivity. This being under the control of the operator, any degree of selectivity may be secured merely by altering the inductive relationship of the RF primary rotor.

As will be noted from the schematic on page 23 the dual impedances (Samson) are a compromise between transformer and impedance coupling. These give good quality reproduction and are mounted and connected in the same manner as ordinary audio transformers, the condensers being already placed inside of the cases.

In the photograph on page 22, in this article.

the condenser on the left is for wavelength tuning, the upper knob on the RF coupler in the center of the panel is for the regenerative rotor, while the lower rotor is for the RF plate rotor which permits either fine or broad tuning. The right hand condenser governs the secondary wavelength. The antenna winding on the coupler at the left is fixed. This coupler is arranged horizontally whereas the double rotor coupler is arranged vertically, this eliminating any possibility of inter-action between inductances.

For neutralization of the first RF tube and to prevent this tube from slipping into oscillation and radiating in the antenna circuit, (even though feebly) the 85 mh choke spanned by a .0001 mfd. fixed condenser is placed in series with the grid return of the first tube and goes to the negative of the first tube. The neutralizing condenser is placed between the plate of the first tube and the grid end of the 85 mh choke. The connection is shown clearly in the schematic circuit printed in this article.

In the regenerative circuit another 85 mh choke is placed in series with the regenerative rotor between the rotor and the primary of the 2 to 1 audio transformer. It prevents RF energy from going through the primary of the audio transformer and being passed on to the next tube, resulting in distortion. This choke is spanned by a .001 mfd condenser which serves to bypass the RF energy to the filament positive terminal which is common with the ground.


Aside from the features mentioned above the set is a standard, good, radio frequency amplifier with regenerative detector, one straight audio and two impedance stages. The cost of the parts is not excessive and their assembly is simplicity itself.

Pictorial Layout

THOSE who are not accustomed to wiring a receiver from the schematic circuit should consult the pictorial representation of this receiver as shown on page 24. The parts may first be laid out upon the baseboard and the panel as shown in the drawings and the photographs. Then the filament wiring of all the sockets, together with the Am-



Front panel view of the receiver described in this article



Rear view of the completed receiver showing all parts in place and wired

perites, should be placed in before the other wiring is done.

In mounting the double rotor coupler attention should be paid to the fact that upper control is the regenerative one. This winding is larger, in turns, than the primary of the RF circuit, and the coupler should be mounted with the regenerative rotor at the top of the panel and the RF primary at the bottom. All connections of the two couplers are brought out to soldering lugs which makes assembly quite easy. A strip for the binding posts at the rear of the baseboard may be made from a piece of bakelite 7 inches long and about an inch wide. Another smaller

LIST OF PARTS

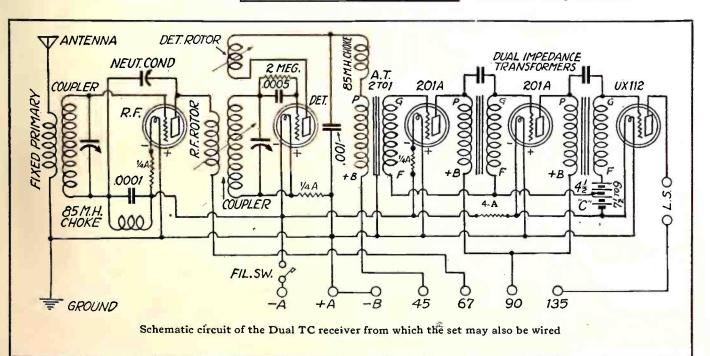
- Samson antenna coupler Samson double rotor coupler
- Samson .0005 mfd. variable condensers
- Samson 2-1 audio transformer
- Samson dual impedances Samson 85 mh chokes
- Samson neutralizing condenser
- Samson vernier dials
- 5 Eby UX cushion sockets
- 10 Eby engraved binding posts
- Radiall 14 Amperites
- Radiall 4-A Amperite Sangamo .001 mfd. condenser
- Sangamo .0001 mfd. condenser
- Sangamo .0005 mfd. condenser
- Durham 2 megohm grid leak Carter "Imp" battery switc
- battery switch Centralab 0-500,000 ohm vari-
- able resistor
- 1 7x26x3-16 panel 1 8½x25x½ baseboard

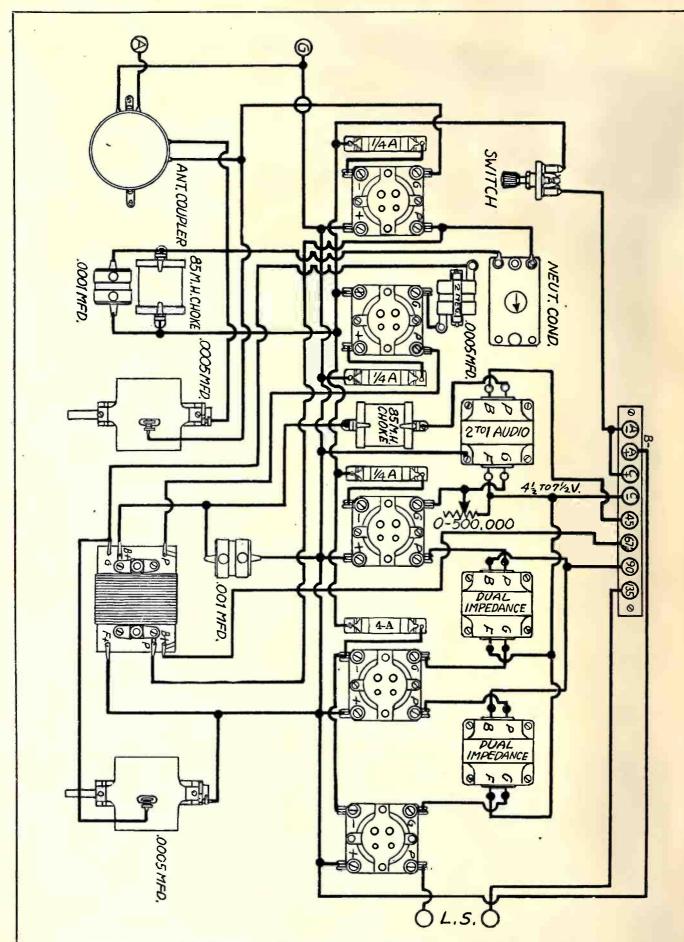
strip 2 inches by 1 inch can support the two binding posts for the loud speaker, while another strip of the same size can be used for holding the two binding posts for the antenna and ground.

As shown in the photograph the grid condenser may be mounted directly upon the grid terminal of the socket. This will The 0-500,000 conserve space. ohm variable resistance which is used as a volume control is mounted on the panel at the extreme right, and is connected in the circuit across the grid and bias connections of the first audio transformer. It is not shown in the schematic drawing, but is in the pictorial. Another means of cutting the volume of the receiver lies in the manipulation of the RF plate rotor so that its winding is at right angles to that of the secondary. Which of the two is preferable remains for the individual set user to determine.

Neutralization of the first tube is not difficult, the knob permitting any value of capacity within the range of the neutralizer to be used.

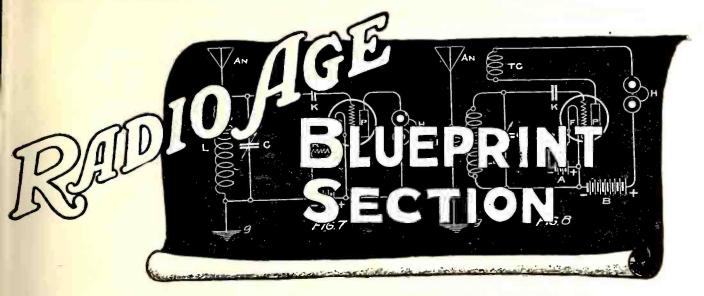
This receiver has been used with A and B batteries and with A and B elimination, performing satisfactorily in either case. For congested areas like Chicago and other metropolitan centers, it should appeal to fans who have had difficulty in tuning out interfering stations.





Pictorial representation of the Samson Dual TC Receiver which may also be used as a wiring diagram by those who are not accustomed to schematic sketches

25



Clough 7 Tube Super Result of Much Research

Several Novel Features Make it Highly Desirable

> By F. A. HILL (Associate Editor)

ONSIDERABLE research work has been done in the past few years on the superheterodyne, principally by independent engineers who have seen in this type of receiver the culmination of all ideas concerning distant reception, freedom from interference and, lately, excellent audio quality in the loud speaker.

With this in mind we take pleasure in announcing a recent design by Kendall Clough, of the Research Laboratories of Chicago, of a seven tube superheterodyne in an exceedingly compact form which has given, under RADIO AGE laboratory tests, perhaps the highest account of itself of any of the types of similar receivers of the same number of tubes. In addition the quality of the audio end of the receiver is excellent, and surpasses anything we have yet tested.

These remarks may seem rather radical for a magazine of conservative tendency, but the facts speak for themselves. We are always on the lookout for the same space current with the

something better than the ordinary for our readers and in this case we believe we have found

Inspection of the schematic circuit of this set will not disclose any trick stunts. Instead the reader will observe that it is the conventional superheterodyne with a shielded first detector, a shielded oscillator, and antenna coupling instead of a loop. These features (the first two), make for decreased local pickup of stray energy, while the latter permits the use of the receiver in a congested locality where a loop's directional propensities would be set at naught due to the construction of the building in which the receiver was located. It also permits using a very small energy collector, an antenna of from 4 to 25 feet in length.

However the feature to which most importance should be attached is the method of feeding the oscillator a positive grid bias to a point where the plate circuit of the oscillator will take


tube oscillating as it does with the tube not oscillating. this point is reached (as will be explained further in this article) the even harmonics of the oscillator will have been eliminated, leaving only the odd ones which will be greatly robbed of their energy.

Peaking the Filters

NOTHER point to be consid-A ered in this particular superheterodyne is the fact that a great deal of work was expended on the intermediate stages by Mr. Clough who had felt there was much to be desired in peaking long wave filter circuits and who set about designing a new method of doing this work. Beside the accuracy of peaking in the intermediate stages, the question of field intensity of the transformers themselves was fully investigated with a view to finding the effects of coupling between the intermediate transformers; the presence of shielding; the effect of non-uniform tube capacities and a host of other problems with which the

RADIO AGE INC.

COPYRIGHT 1927



このアンドア RADIO AGE SI

COPYRIGHT 1927

RADIO AGE INC.

average experimenter is not pre-

pared to cope. As a result of months of work this especial design has been found to be an ideal one both for the experimenter and the listener. By means of the oscillator biasing system there are only two points on the oscillator dial where a station appears, this being a normal function of this kind of receiver. In some localities this feature is highly necessary to permit reception of a distant station either on the higher or the lower beat of the oscillator. In some cases where interference is encountered in the upper beat, the lower one will bring the desired station through without a trace of interference. With the even harmonics eliminated much of the short results. Then carefully begin fishing for the distant stations. Do not make too great capacity changes in the oscillator circuit when hunting DX for on many occasions you will entirely pass over the desired long distance The midget capacity signal. shown as RF gain will help in making the set sensitive to signals. If the potentiometer (volume control), on the panel is thrown all the way over to the negative it will throw the intermediate stages into oscillation. This control should be operated at a point just below that where the intermediates go into oscillation.

Elsewhere in these columns there will be found a log of the performance of this receiver on nights other than Monday—this particular night being "silent" in Chicago and not a good evening to test a receiver against

the local barrage.

In a forthcoming issue of Radio Age we hope to have more data of an operative nature on this receiver. Those of our readers who build this set will confer a favor on us by reporting their results for the benefit of other experimenters.

In the audio end the plate circuit of the second detector is supplied with a 276 rf choke which serves to keep out any rf from the audio primary. This

LIST OF PARTS

- 2 S-M type 11-A plug in coils 2 S-M type 515 coil sockets
- 1 S-M type 275 rf choke
- S-M type 276 rf choke
- 2 S-M type 316 variable condensdensers
- 2 S-M type 801 vernier dials 1 S-M type 340 midget condens-
- 7 S-M type 511 tube sockets
- 2 S-M type 210 long wave transformers
- 1 S-M type 211 air core transformer
- 2 S-M type 220 audio transformers
- 1 S-M type 221 output transformer
- 2 S-M type 631 stage shields
- 1 Yaxley closed circuit phone
- Yaxley plug and cable
- 1 Yaxley 3 ohm filament rheostat
- 2 Yaxley 200 ohm potentiomet-
- 2 Yaxley Imp jacks for speaker 5 Polymet 1 mfd bypass condensers
- 1 Dubilier .002 mfd condenser
- 1 Dubilier .0005 mfd condenser
- 1 Durham 2 megohm leak and mounting
- Bakelite panel 7 by 21 by 3-16 1 Bakelite sub panel 10 by 21 by
- 3-16 2 Benjamin brackets
- Eby binding posts
- 1 Yaxley fllament switch

negative filament, with a .002 mfd condenser. The grid return on the first audio is to negative filament, whereas the grid return of the second audio is to the 6-7½ volt tap on the C battery. The output transformer is shown, 221, this serving to completely isolate the dc component from the loud speaker.

Use Good Tubes

AVING gone over the component parts of this super, which is clearly shown in the schematic, we will go into its operation. First of all, regardless of the expense entailed, get six standard Radiotron or Cunningham 201-A tubes, and one UX112. Since the intermediate stages and the filter are designed to work with tubes having minimum tube capacity, it is imperative that 201-A tubes of the type mentioned be used. We the set and nearly lost all of our religion wondering what was wrong. If you are going to the trouble of making up a good job like the Clough super by all means use the best tubes it is possible to secure.

Take a fresh 7½ volt C battery and insert at the terminals shown Osc+C and Osc-C. This is a separate C battery from the one used for biasing the audio and the second detector. On account of the positive bias applied to the oscillator this battery will not last as long as the other since it draws about one milliampere. After connecting in the oscillator C battery (having put in all tubes, hooked up the antenna and ground and plugged in the loud speaker) take a voltmeter or milliammeter (any low reading one will suffice since it is also a milliammeter) and plug it into the jack marked "meter." Then take a short length of wire with a clip at each end, and short out terminals 3 and 4 of the oscillator coil. While doing this watch the meter. If the reading of the meter goes down as you short terminals 3 and 4 change the potentiometer knob on the subpanel to add more C bias. If the reading on shorting terminals 3 and 4 goes up, then less C bias should be supplied. The simplest way to do is to attach one clip on terminal 4 of the oscillator and then with other end tap on terminal 3. Alter the potentiometer value as you tap until you reach a point where the meter needle remains steady regardless of whether the terminals are shorted or not. In this condition the oscillator takes just as much space current when the grid circuit is shorted and the tube stops oscillating, as it does when the tube is fully oscillating. Here the even harmonics will have been eliminated and the odd ones greatly reduced in strength. If the 7½ volt C battery is not sufficient, hook another one in series with the first one.

Get Proper Voltages.

NOTHER word might not be A amiss. The voltages shown coil is spanned, from plate to had a couple of trick tubes in in the diagram, namely, 45, 90 using a B eliminator, test your voltages to see the proper values are secured. In using dry batteries be sure to use the heavy duty type, since the receiver when using a power tube, takes from 30 to 50 milliamperes. In actual operation and with everything going full blast our test set ran 35 milliamperes.

Inside of the 111-A coils there will be found small rotors. These rotors govern the pickup from the antenna, and the pickup from the oscillator. It would be a good idea for the set builder to experiment with different inductive relationships of these rotors. The rotor in the antenna coupler should be varied until a good signal strength is secured with a given length of antenna, while the oscillator rotor may also be varied until the best results are secured.

Tune in a local station first and get the set adjusted for best wave transmission which might ordinarily be heard on the super, is likewise done away with. In the audio end with the falling characteristic of these transformers many of the shrill whistles heard on another set are cut off to a point where they are not noticeable. In the lower register we found tones from the well

and 135, should be assured. If known "oompah" of the Sousaphone, the throbbing cello and a number of the pedal notes of an organ that we did not believe were in existence before. One of our radio wags suggested the audio transformers used in this receiver should be sold to a great many of the broadcasting stations for line transformers.

In another portion of this story we will give the results of our tests. At present we will confine ourselves to a description of the circuit, section by section.

The Description

FIGURE 1 of the blueprints shows the front view of the panel, which is 7 by 21. On it are located the jack for the meter, volume control, selector one, RF gain control, selector two, filament control, and the filament switch. The drawing gives the detailed dimensions.

In the second blueprint, Figure 2, are shown, reading from left to right, the three intermediate stages, the shielded first detector, the shielded oscillator, and the two stages of audio with output transformer. The stage shields are available so that any one can duplicate this feature of the design.


Figure 3 shows the under side of the subpanel on which a majority of the connections are ground potential, thus limiting

made, most of these connections being run together across the bottom of the subpanel.

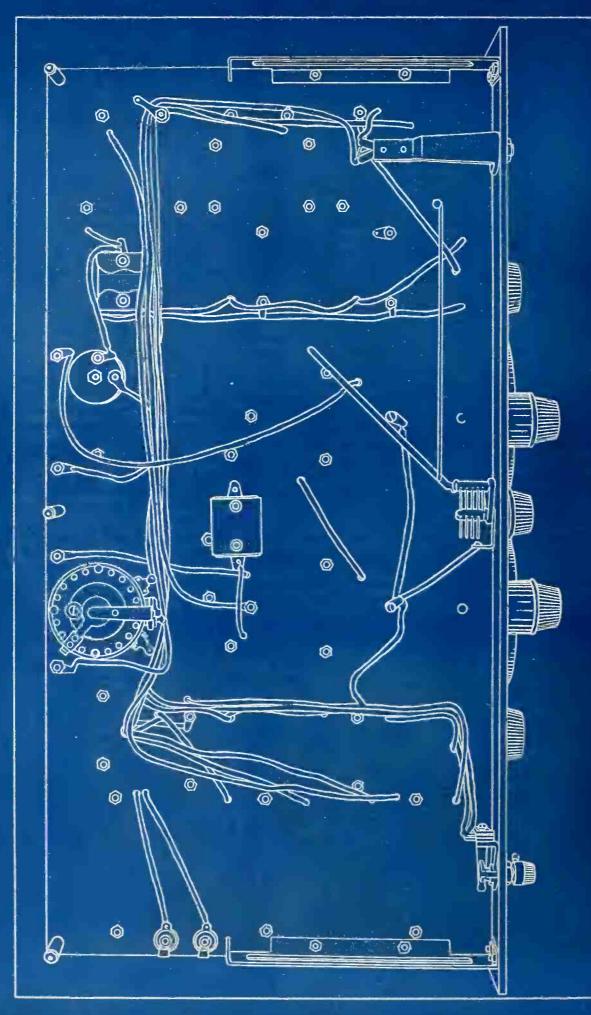
Schematically the Clough superheterodyne is shown in Figure 4, which is the diagram from which the set should be studied and wired. All markings are shown on the diagram so that even a novice should not hesitate to make up a set.

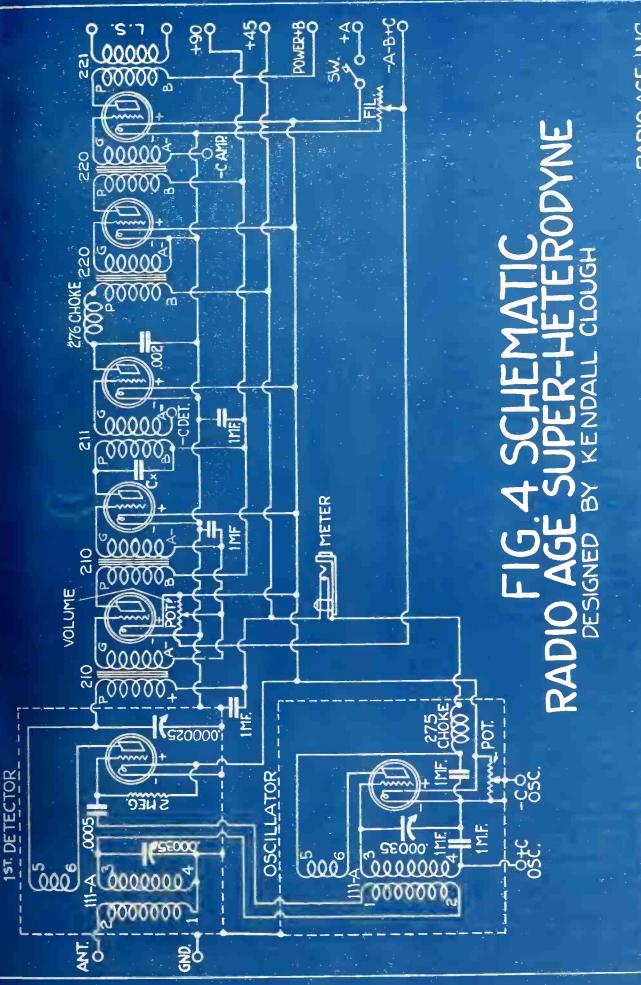
Referring to the schematic circuit, we will dissect it for our readers. The first detector circuit is located inside the stage It comprises the coil shield. socket, 515, the plug-in coil, 111-A, the tube socket 511, the variable condenser 316, the grid condenser and grid leak. Ground is common with the stage shield, the negative filament terminal 4 of the coil, the rotor of the variable condenser, the rotor of the midget condenser (.000025 mfd) and one side of the bypass capacity which is across the 45 volt lead.

The oscillator circuit is likewise shielded with a stage shield, which is common with the negative connection of the potentiometer, the negative of the filament. A strap is shown below the ground connection which serves to join the two stage shields and place them at



Photograph of the completed Clough superheterodyne with the stage shields removed from the first detector and oscillator





COPYRIGHT 1927

RADIO AGE INC.

considerably the local pickup of the circuits. A one mfd bypass is shown between terminal 5 and the negative filament, the 275 choke being in series with the plate section of the coil, the meter jack and the 45 volt line.

The intermediate, or long wave section, of the circuit is self explanatory. Two long wave, iron core transformers are used, the first one using 45 volt plate potential, and the second one 90 volt potential. A potentiometer is placed across the positive socket terminal and the negative of the filament battery, its center arm going to the two grid returns of the iron core transformers. The air core filter coil, 211, has 90 volts applied to the plate, while the grid return goes to the 11/2 or 3 volt negative terminal of a C battery. The capacity Cx placed across the primary of the air core transformer, peaks this transformer at the desired frequency—in this case 55 kilocycles. The condenser is supplied with the transformer.

BSERVING the log shown as a result of tests on the Clough super, readers will note a slight deviation from a uniform curve for both the oscillator and antenna settings. These, we believe, are due to the changes we made during the logging, of the antenna and oscillator rotor inside of the plug-in coils. Where greatest interference from local splash was encountered, it was necessary to alter the inductive relationship of the antenna rotor to bring back sharpness. In such a case a slight irregularity shows up in the plotting of the condenser settings. The same holds true for alteration of the oscillator pickup rotor, and a difference in the positive bias applied to the oscillator will likewise bring a slightly different oscillator condenser setting. It is suggested before a permanent log is made of the receiver, all possible combinations of rotor settings be tried, especially in the vicinity of stations like WQJ against WJZ. If the rotor adjustments are made on the WQJ-WJZ band (separated by 10 kilocycles), and the degree of selectivity fixed, this

degree will remain true for the balance of the broadcast channels. It is not advisable to be constantly changing the antenna settings since it would entail considerable bother in making up a standard set of logging figures.

Particular attention should be paid to the filament setting of the tubes. With a voltmeter, adjust the filament circuit until the reading is exactly 5 volts. From this point all other adjustments may be made. However if the filament voltage is constantly shifted there will be a slight deviation in the oscillator readings.

LOG OF CLOUGH SUPER

KC	Stn	Ant	Osc
1010	KPRC	34	38
1000	WPG	35	39
990	WGN	36	40
980	KOIL	37	41
970	KDKA	38	42
960	KSBA	39	43
950	WGES	40	44
940	WSMB	42	46
930	KOA	43	47
920	KWKH	44	48
910	WJAZ	45	49
900	KTNT	46	50
890	WJAX	47	51
880	KFAB	48	52
870	WCBD	49	53
860	WEEI	50	54
850	WJAD	52	55
840	KRLV	53	56
830	WPAP	54	58
820	WHB	55	59
810	WEBH	56	60
800	KTHS	57	61
790	WGY	58	63
780	CNRM	59	64
770	WTAM	60	65
760	WOAI	61	66
750	WHT	62	67
740	KMMJ	63	69
730	WCRW	64	70
720	WCCO	65	72
710	WLW	66	73
700	WSB	67	75
690	KFKB	69	77
680	wos	70	79
670	WQJ	72	82
660	WJZ	74	83
650	WCAE	75	86
640	KFI	77	87
630	WBAP	79	90
620	woc	81	93
610	WCFL	83	96
600	WMC	85	98
590	KFQB	88	75*
580	WCX	90	77*
570	WOAW	92	79*
560	KYW	96	82*
550	KSD	100	85*

*Lower beat used instead of upper.



upremact

Like the Leviathan, Durham Metallized Resistor is the supreme achievement in its own field. Noiseless in operation, unaffected by atmospheric changes, and permanent in resistance value.

10 meg. to 500 ohms, from 50 cts. to \$1.00



NATIONAL RESISTANCE CO.
Dept. C, Perry Bldg. Ph ladelphia, Pa



WORLD BATTERY COMPANY Chicago, III.

1219 S. Wabash Avn.

Famous

MARWOOL

Now

Sold on

Dept. 136

Complete Accessories

30 Days Free Trial

MARWOOD RADIO CORPORATION 1747-A44 Morse Avenue, Chicago, III.





THE material appearing under the title "Pickups and Hookups by Our Readers" in RADIO AGE, is contributed by our readers. It is a department wherein our readers exchange views on various circuits and the construction and operation thereof. Many times our readers disagree on technical points, and it should be understood that RADIO AGE is not responsible for the views presented herein by contributors, but publishes the letters and drawings merely as a means of permitting the fans to know what the other fellow is doing and thinking.

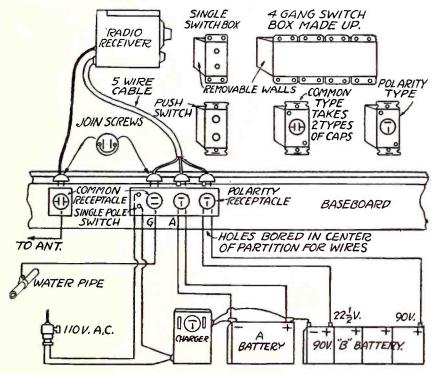
WHEN Miss Elizabeth Zandonini of Washington, D. C., received a radiogram from a friend in Italy recently she was somewhat surprised to note that the message had been filed in Italy only an hour before she had received it in this country. checkup on the routing showed that an Italian amateur had sent it on short waves direct to an American amateur in Philadelphia, who in turn passed it on immediately to an amateur in Washington, the latter completing the fast delivery by telephoning to Miss Zandonini's residence.

JAMES W. WIGGINTON, watchmaker and jeweler at Larkspur, Calif., has a homespun single tube regenerative set with which he prowls the ether lanes in search of DX. Mr. Wigginton is located at the brow of Mt. Tamalpais, 8 miles northwest of San Francisco. In our dreamy moments we pine for such a location for our pet set.

FOR those fans who want the best, in their radio installation, there is nothing better than a row of plugging in places in the baseboard, where connections to everything can be conveniently made and just as easily disconnected. The sketch shows how this can be accomplished in a simple way.

At the left is the antenna receptacle, which is only an ordinary electric light receptacle. In connecting this one, only one of the contact screws are used, and in the cap both of the screws are jumped with a piece of wire as shown, so it will make proper connection, whichever way it is inserted. The group of four fit-

Permanent Attachment Place For Radio



tings consists of a push button switch to start and stop the charger when desired, and the others represent three more receptacles, the first is the same type as the antenna uses, and the other two are "polarity" type, which mean that they can only be inserted one way, which insures the right battery polarity. This whole assembly gives connection antenna, ground, charger switch, "A" battery, "B" battery 22v. and 90v., all brought up through the cellar directly underneath, a location being selected where the partition can be easily entered by boring holes up from the cellar to admit the wires.

The usual switch box is used, cut in flush with the baseboard, to encase the receptacles and the switch. For the group of four,

the boxes are joined together into one, by removing the side walls as required and the screws provided, will clamp them all together. The single brass finishing plate is easy to purchase anywhere, but the four "gang," may have to be made for you, out of a piece of \(\frac{1}{8} \)" brass.

operation, the charger switch is left "off." When it is desired to charge the battery, you simply push the switch "on," making sure all the rheostats on the set are off to avoid possible injury to the tubes, leaving it charging until it is desired to operate the set again, if neces-This being all located in sary. the baseboard, it makes tramping to the cellar unnecessary, and all unsightly batteries out of sight.

-H. P. STROUD.

NE of our readers, whom we take to be a telegraph operator (from his signature), tells this department of his scheme for using a telephone as an aerial. J. N. Bacon, at Oshkosh, Wis., writes as follows:-

"I am located on a corner with street cars on west and south sides of me, power line carrying 8 wires (power to car barns) 60 feet west of and parallel to my antenna, high power line carrying 66,000 volts 300 feet east of and parallel to my antenna and all approximately at same height. Reception spoiled by incessant crackling and when street cars are passing reception is entirely drowned out.

"It was inconvenient change the antenna to right angle to these power lines, and the results would have been doubtful even then, so I tried the stunt of using the telephone as a "pick up" with the result of an apparent increase of signal intensity, reducing the crackling to almost abs lute quiet, and unless I am looking for the street cars, would not know they were passing, except when forcing the tubes, then I get a slight crackling, but when the R. F. and detector tubes are being worked on the correct amount of filament battery, no noise is no-Am using a Browning-Drake hook-up, and while I have only had both coasts, the Gulf and Canadian station, as well as anything intermediate so far, with this new 'pick up,' I am in hopes that I may possibly get a little farther later on.

"While the wife was not looking, I 'acquired' an aluminum pie pan from the kitchen cupboard and attached a wire to it for a lead-in to the antenna post on the set, cutting off the outside antenna entirely. I then placed the pan on the one desk and placed the phone upon the pan.

"Do not attach the wire to the phone, nor allow it to come in contact with the metal part of the phone or the trouble shocter will be trying to locate trouble on your lines.

"If it broadens your tuning, as it did mine, cut a .0005 fixed condenser in series in the leadin. This will bring it back to very sharp tuning again.

"If you think this would help out some one who might be similarly situated, pass it along. There is no interference from the phone, whether it is working or not, neither does the ringing of the phone interfere, only a slight 'click' of the make or break, as the receiver is lifted off or replaced on the hook."

QUILDING his own sets from Building in this magazine, Z. T. Wheeler, 112 Russell St., Nashville, Tenn., writes to enroll in the DT fraternity. Mr. Wheeler seems to have a penchant for three tube sets and says he has made up nearly every possible combination of three tubers, getting good results from all of them.

Trees as Sources of Radio Inductive Interference

By JAMES MONTAGNES

the bugbear of radio fans. Electrical appliances and electric lines are the cause of this, and it takes radio inspectors and supervisors much time to hunt the trouble in order that the broadcast listener may be rid of this pest.

The little town of Orillia in Ontario at the head of Lake Simcoe, recently sent in a complaint to the Toronto radio inspector that terrific radio interference was making radio reception almost impossible. The radio interference car was quickly prepared and Inspector S. J. Ellis with his assistant left for Orillia, about eighty miles north of Toronto.

On coming within view of the town, Mr. Ellis was greatly impressed with the vast number of trees in and about the community. fact Mr. Ellis fervently believes that there isn't another town with such a distinguishing entry. The trees proved to be more than that.

Usually inspection for this sort of interference is done on foot; where a long road has to be investigated the car is used. A receiver, loop aerial and phones are carried by the hunter, the receiver being slung over the shoulder by means of a strap and the loop carried in the hand. Then as a noise is heard in the phones it is tuned in and hunted till it is loudest. This vicinity is then thoroughly searched and the source of the trouble quickly found in this manner.

Following this system Mr. Ellis began hunting for inductive interference on reaching Orillia. He did not have far to go. Coming under some of the trees a faint sizzling was heard in the earphones. With-

IN some sections of the country out the aid of radio this was also radio inductive interference is to be heard, although very faintly. On investigating it was discovered that in a number of places throughout the town high voltage lines carrying 2,200 volts for the electrical consumption of Orillia were touching the trees in various places. As soon as the wires were separated from these branches the trouble ceased. As a result wherever this phenomena was found branches were sawn off. Typical examples of these charred limbs are shown in the accompanying photograph. Today Orillia is still a town of trees but radio reception is excellent.




Section of tree trunk, indentation showing where wood was burned away by high power line grounding to tree

Keeping Pace With Science

European Scientists Study Ghostly Temperature Drop

SCIENTIFIC circles in Europe are experiencing a distinct revival of interest in the supposed phenomena produced by mediums and in other so-called psychic manifestations. scientific men have been disinclined to investigate these phenomena seriously on the ground that many mediums are known to be frauds and that fraud is probable in the whole realm of the psychic. Outstanding exceptions to this view have been Sir Oliver Lodge, in England, and Dr. Charles Richet, in Paris. These pioneers are now beginning to have imitators among other scientific men. Few of these scientists share the spiritualistic beliefs. They prefer the idea that if any of the phenomena are real these are to be explained by new forces of nature which we do not yet understand. The most important single experiment yet reported in the field of actual scientific investigations of mediumistic phenomena appears to be one in which the temperature of the seance room dropped suddenly while a seance was in progress.

This Ship Swallows the Whale




Wide World Photo

The whale may have swallowed Jonah, but in 1926 here is what swallows the whale. In the strange blunt prow of this modern whaling vessel, is a waterproof door which is opened when a whale is caught, and in goes the whale, where the try-work scannery and full equipment for using every bit of the big sea beast is located. The ship shown here is the C. A. Larsen, one of the biggest whalers afloat

Be sure to order your February copy of Radio Age now

Mother of Airplanes at Sea




Wide World Phot

The airplane carrier "Langley" off San Diego during recent maneuvers of the Pacific fleet. The ship, under the command of Captain John Reeves and in charge of the aircraft squadrons, has been in operation since 1924 and naval aviators have landed their planes 2500 times without a single major accident. One thousand seven hundred of these landings have taken place since last November and all have been made at sea while the Langley was engaged in tactical maneuvers with the fleet or in training of the pilots. The arresting gear on board the Langley, which permits the plane to come to a full stop within the length of the deck, is one of the few jealously guarded secrets of the American Navy

Keeping Pace with Science


Eyes and Ears of the U.S. Coast Artillery



Wide World Photo

In the foreground is shown the huge new two-billion candle power Sperry searchlight, capable of casting a ray of light 40 miles, exhibited for the first time at the 1926 Electrical and Industrial Exposition at Grand Central Palace. In the background of the picture may be seen the listening machine used by the Army to detect the approach of enemy airplanes

First Plane Catapulted From Turret of U.S. Battleship By Powder Explosion



Cosmic Rays Have Been Traced to Milky Way

WO discoveries have been announced concerning the remarkable cosmic rays which continually bombard the earth from outer space. One announcement comes from the American physicist, Dr. R. A. from outer space. Millikan, who detected these rays last year by sinking his apparatus deep in the water of a snow-fed lake high up on the California mountains. Dr. Millikan has now repeated these tests in the water of another mountain lake on top of the Andes Mountains in South America. The results are the same. The reality of the cosmic rays can no longer be doubted. The other announcement comes from Dr. Werner Kolhoerster, of Berlin, a German scientist who has been studying these rays for several years. Assisted by Dr. Gubert von Salis, he tested the intensity of cosmic rays on the top of one of the mountains in Switzerland. This intensity was found to vary from hour to hour, depending upon what part of the sky was overhead. More of the rays appear to come from the Milky Way than from other parts of the sky, with two other apparent sources perceptible; one in the neighborhood of the great Andromeda nebula and the other in the constellation Hercules. What produces these cosmic rays is unknown. scientists think that it is some transformation of the atoms of matter. The rays resemble Xrays but are much more penetrating. If they can be identified as coming from some particular class of celestial objects that may yield a clue to their origin and thence to how they can be produced and studied here on earth.

Help us make Radio Age bigger and better become a subscriber.

Everyday Mechanics

Experiment Confirms the **Electric Nature of Matter**

REATING electric currents by shaking the electrons inside a bar of copper, as peas might be shaken inside a baby's rattle, is the striking scientific experiment recently accomplished by Dr. Richard C. Tolman and L. M. Mott-Smith at the California Institute of Technology, at Pasadena. new experiment concludes and strengthens a series of similar tests begun by Dr. Tolman nearly ten years ago. Its result confirms the modern idea that both electricity and matter are fundamentally the same. The electrons with which Dr. Tolman's experiment dealt are the tiny electric particles which operate the vacuum tubes of a radio set and which constitute electric sparks and electric currents. These same electrons are believed to form parts of the atoms of matter. A bar of metal contains millions of them. Ordinarily these electrons are tightly held inside the metal, escaping only under the action of intense heat or of electric forces. Nine years ago Dr. Tolman was able, however, to shake a few of them out of a moving copper rod by stopping it quickly, in the same way in which one shakes pills out of a bottle to which they adhere. Now he has used the different method of making his cylinder of metallic copper twist back and forth on a spring. This sets the electrons inside the metal to swinging.

Germ Personalities

THAT even the tiniest germs possess personalities and individualities is the conclusion reached by a German biologist, Dr. F. M. Lehmann, from longcontinued studies of a variety of microscopic, one-celled animal called the Paramecium. Creatures of this kind are plentiful all over the world and may usually be seen under the microscope in a drop of water from individual creatures of this spe- stances.


Skill With Knife Wins Scholarship



Wide World Photo

Alfred Bird, 16 years old, of Somerville, Mass., makes models of famous old ships with his trusty jack-knife as his only tool. Professors at the Mass. Institute of Technology thought so much of his work that he has been offered a scholarship in Marine Engineering. He is shown here holding a model of the famous "Flying Cloud" which he built from an accurate blueprint of the original ship

May Fly Like Angels




The least angelic of men will soon be flying about with a set of substantial mechanical wings, according to M. Anton Lutsch, Austrian engineer, who has invented an apparatus to be worn by an individual with an extremely light motor furnishing the motive power for a set of wings. The first model, shown here, weighs only eighty pounds, and has already risen several yards above the ground and for quite a distance in any given direction. The model has been bought with all rights by a Swiss consortium and transported to Switzerland where further improvements and experiments will be made. Photos show a front and rear view of the unique apparatus worn on a man's back

any stagnant ditch or pond. Dr. Lehmann has studied the effects most as markedly among themof such things as temperature, selves as human individuals food, fresh water and so on on would do under parallel circum-

cies. He finds them to differ al-


Smoke-Eating Apparatus



Wide World Photo

C. W. Ringer, chief engineer of the Minneapolis Fire Department, demonstrating his new apparatus for sucking out of burning buildings clouds of suffocating smoke which impede the efforts of firemen.

Coach Using Electric Drive



Recently Chicagoans witnessed demonstrations of the Versare coach which utilizes electricity for its motive power, the current being furnished by a generator driven by a gasoline motor. The coach is equipped with a 125 hp., six cylinder engine recently developed by the Versare and Waukesha companies. The engine is connected to a 40 kw Westinghouse generator by means of a disc type coupling. Two Westinghouse 28 hp., motors take current from the generator for driving. Braking is accomplished by air brake, electric resistance braking and the conventional hand brake. Speed determined by the electric controller, there being no gear shifts. A number of these coaches are now in operation, one similar to the coach shown above being used by the Alton Transportation Co.

General Electric Has 15 Transmitter Licenses

PIFTEEN radio licenses have been issued to the General Electric Company by the Department of Commerce, to assist engineers of that company in their comprehensive inquiry into the mysteries of radio transmission.

To the average listener fifteen radio licenses sound like a lot of interference and there might be some atmospheric difficulties in

the vicinity of Schenectady if all the transmitters represented by the fifteen licenses were on the air at the same time with voice and code. This is not the case however, as rarely more than six transmitters are working at once and these are so widely spaced that there is no chance of one transmitter encroaching on the air lane of another. Furthermore all of the Schenectady transmitters, no matter in what

stage of development they may be, are controlled by crystal quartz which holds them on the desired frequency.

The licenses issued to the General Electric Company and the wavelengths for which they are issued are: 2XAW, 3 to 20 meters; 2XO, 2XAF and 2XAD, 10 to 50 meters; 2XH, 2XK and 2XAC, 50 to 150 meters; 2XAK and 2XAZ, 100 to 200 meters; 2XAG (50)kilowatts), meters; 2XAH, 1000 to 4000 meters; 2XI, general experimental license; 2XAM, meters. The fifteenth license is for broadcasting purposes and is for WGY, licensed for 379.5

Station 2XAF is now being used on 32.79 meters and it was this transmitter which carried the signals of WGY across the Atlantic and the Pacific, early this spring.

2XAD is now being used for transmission on 20 and 26 meters. and 2XK, heard previously on 109,100 and 65 meters is now operated periodically on 140 meters. 2XAH, at one time operated on 1560 meters, later on 1480, is now transmitting signals on 1400 meters for rebroadcasting by WCAD of St. Lawrence University, at Canton, N. Y. 2XAM and 2XAE are used by the General Engineering laboratory of the General Electric Company for communication between the main laboratory and the standardizing laboratory in the town of Glenville, about eleven miles away.



104 Fifth Ave. Suite 2011 New York City Exclusive Selling Agents for G. R. Penn Mfg. Co., New York

Power Under Water



Wide World Photo

San Francisco is the richer for 15,000 horse power of electricity being generated in the mountains of California, brought down and under San Francisco Bay by cable. The length of cable laid across the bay was 8½ miles, valued at \$225,000 and represented the culmination of 8 months of toil. The cable measured 41/2 inches in diameter. Contained within its outside insulation of wrapped wire there were three insulated groups of heavy copper wire to carry the 11,000 volts needed to meet the demands in San Francisco. The coils of cables were 41,000 foot lengths and were spliced together. The cable barge is shown dropping the last coil of cable into the Bay.


What's Wrong With Broadcasting

(Continued from page 12)

ery city which supports more than a thousand inhabitants will have that many before the snow flies.

When programs and licenses were considered a part of the equipment of a broadcasting station many a voice was stilled despite the knowledge of its owner that millions of people wanted to hear it. Now neither programs nor licenses are required and most of the birds who used to build receivers are now building transmitters. seems quite likely that within the next two or three months nobody—that includes Mr. Edison -will be left to listen to the broadcasting stations. And what

All in all Mr. Edison's preference for the phonograph seems to prove just one thing: He may be afflicted with insomnia but his ears are all right.



SEND FOR THIS RADIO FOLDER

Contains seven hookups for B-Eliminators published in a prominent radio magazine.



Well-known B-Eliminator Manufacturers who use Bradleyohms

Acme, All-American, American Bosch, Brown & Green, DeWitt-LaFrance, Farrand, Forest Unitron, Grigsby-Grunow-Hinds (Majestic), Kellogg, Philadelphia Storage Battery (Philco), Precision, Radio Receptor, R. A. Rothermel, London; Spartana, Valley, Willard, Wilson.

When You Build a B-Eliminator

Use Bradleyohm-E for the Variable Resistors and Bradleyunit-A for the Fixed Resistors



Bradleyohm-E

For B-eliminator service requiring wide voltage control, Bradleyohm-E is essential. It is an oversize Bradleyohm with sufficient capacity to handle all normal B-eliminator requirements. Be sure to ask for Bradleyohm-E in the checkered carton. Your dealer can get them for you.



Bradleyunit-A

This solid, molded, fixed resistor has no slass or hermetic sealing in its construction. It is a solid unit with silver-plated end caps and is not affected by temperature, moisture and age. By all means, use Bradleyunit-A when you need a fixed resistor.



ALWAYS insist that Bradleyohm-E and Bradleyunit-A are included with your B-Eliminator kit, if you want to be assured of perfect voltage control. The leading manufacturers of B-Eliminators have long since adopted these Allen-Bradley variable and fixed resistors as standard equipment for their B-Eliminators. In fact, Bradleyohm-E is used almost as universally as the Raytheon tube, itself.

You cannot afford to risk the use of inferior substitutes for the scientifically treated discs used in Bradleyohm-E. This remarkable variable resistor handles the strenuous requirements of B-Eliminator service without the slightest strain. Ask your dealer for Allen-Bradley Perfect Radio Devices, today.

MAIL THE HANDY COUPON

Allen-Bradley Company 289 Greenfield Avenue Milwaukee, Wisconsin

Please send me, FREE, your radio folder with seven B-Eliminator hook-ups.

Name.....



Can't tune'em out?

TRY a Micadon 601 in series with the antenna of your set, if you find it hard to "tune out" nearby stations.

The Micadon will have the same effect as "loose coupling," and the selectivity of your set will be greatly improved. Capacities from .0001 to .0005 mfd. may be used-you will find a full explanation in our 32 page booklet, "Seventeen Ways to Improve Your Set.'

Micadons, because of the patented principles of low-loss insulation and protection against variation in capacity which they embody, are a vital element in the improved reception of thousands of radio sets. The tone, the efficiency, and the satisfactory operation of your set depend on the quality of the fixed condensers used.

If you want to be sure that your set will do all it was meant to do, be sure that the fixed condensers bear the name of Dubilier.

> Send 10c in stamps or coin for your copy of "Seventeen Ways to Improve Your Set."



4377 Bronx Blvd., New York, N. Y.

Washington Monument Does a Radio Shimmy

(Continued from page 17) tinuous waves were transmitted, these being chopped by a commutator connected in the filament center tap.

"As a result of these observations," summarizes Mr. Dunmore of the Radio Laboratory of the Bureau of Standards, "it appears that there is induction or radiation from most metallic objects so that a radio directionfinder placed in the immediate vicinity gives an erroneous indication of the direction of the transmitting station. The magnitude of this distortion depends greatly upon the wave length.

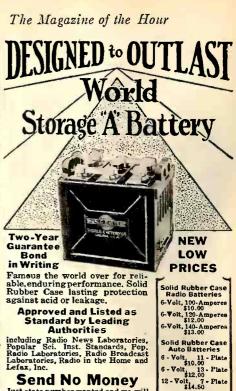
"For this reason, it is always advisable to detune or open circuit any antennae which are in the immediate neighborhood of a direction-finding station. also seems doubtful whether burying wires near the receiving station is sufficient to avoid all distortion.

"In general, the distortion decreases to a negligible amount at a distance away from the disturbing object about equal to its largest dimension.

White Paint Cooler

THE Bureau of Standards, Department of Commerce, was recently requested to devise a method for preventing the excessive heating of gas balloons in sunlight, it has been announced. Previously, it was pointed out, the Bureau had conducted tests showing that radiators in homes radiated more heat when painted with certain kinds of paint and, conversely, tents painted with different kinds of paint would bar heat from the interior.

The information gained from these early tests, stated the Bureau, was an aid in solving the problem of devising a method for preventing the super-heating of gas balloons. The outer surface of the top and sides of the balloon, should be painted white.



Send No Money

Just state number wanted and we will ship same day order is received, by express C.O.D. Pay expressman after examining batteries. 6% discount for cash with order. Remember, you save 50% on World Batteries—so send your order today.

WORLD BATTERY COMPANY Dept. 36 1219 S. Wabash Ave., Chicago, Ill.

Jerry Sullivan, Dir and Announcer "Chl-CAW-go"



Tube life and efficiency, tone clarity and accurate tuning-all depend on filament control.

filament control, regulates the tube current that governs these vital points. Eliminates hand-rheostats, simplifies set-wiring.

Accepted as standard equipment by every leading engineer, AMPERITE is specified in all the feature circuits in this issue—World's Record Super 8 and Samson Dual TC receiver.

Write for FREE COPY of "The Radiall Book" to Dept. R. A.-1.

Radiall Company 50 FRANKLIN ST., NEW YORK

The "SELF-ADJUSTING" Rheostat



When Radio Turns Navigator (Continued from page 14)


dyne receiver is employed in connection with the radio direction finder, neatly installed in the metal cabinet which forms the base of the equipment. The tuning controls, exposed to view by a drop cover, consist of two station selectors, a volume control, a filament control, and a switch for obtaining "Line" and "Sense" readings. The batteries are also in the base of the equipment, and are connected with a trickle charger.

SO IMPORTANT is the direction finder in navigation that radio beacons, like lighthouses and lightships, have come into existence along our coasts as infallible guides to coastwise and transoceanic and lake navigat-These radio beacons, opors. erated by the U.S. Lighthouse Service, now extend up and down the Atlantic and Pacific coasts, along the Gulf of Mexico, and on the Great Lakes, as well as in Alaska and Hawaii.

Operated on regular schedule, the radio beacons are also pressed into service when conditions warrant weather steady operation. They are likewise started on request. Operating on 1.000 meters wavelength assigned for such radio transmission by international regulation, the ICW or interrupted-continuous-wave mitters employed send out signals that vary in note and in character, so that each beacon may be readily identified. Heretofore, all radio beacons have been operated at the same time, causing considerable and troublesome interference cause of the unified wavelength. This interference has been eliminated, however.

"Invariably, navigators are enthusiastis in their praise of the direction finder, which, in many cases, has taken precedence over the time-honored sextant in determining a ship's position, even when ideal weather prevailed," according to T. M. Stevens of the Radio Corporation of America. foggy and cloudy weather, of course, the radio direction finder serves to solve what has hitherto been a serious predicament. Where sounding are impractical along steep coasts, because of great depths a short distance off shore, navigators have used the radio direction finder and their known speed in guiding their ships along. Delays on account of fog can now be practically eliminated.





FULL VOLTAGE

Under Any Load with

"B" BATTERY ELIMINATOR

Smooth constant plate current with ample reserve powers for set of any number of tubes. Operates from house lighting system, using Raytheon tube. First cost the only expense.

Write for full description

American Electric

COMPANY STATE AND 64TH STREETS CHICAGO, U. S. A.

Makers of Burns Loud Speakers

WGN

SANGAM

Mica Condensers

Prevent

Shifting of Frequency Bands



DECAUSE the Sangamo con-B denser is solidly molded in bakelite, mechanical movement of dialectric or plates is impossible. This is one important factor in the permanent accuracy of the Sangamo.

No one has greater need for condenser accuracy than a great broadcasting station like WGN. Read Mr. Leverett's comment:

"Last June I used Sangamo Mica Condensers in a multiple band pass filter. This has been in use for some time, and has given the best of results, showing no shifting of the frequency band. This permanency I believe is due entirely to the consistency of these condensers, there being no apparent change in capacity nor leakage across them. I cheerfully recommend them wherever a constant capacity is required.

(Signed) Geo. H. Leverett, Asst. Engineer. Station WGN Chicago

Sangamo Condenser Blocks



American-made condensers, wound under uniform tension to eliminate air or ozone bubbles that cause breakdowns.

Handy sizes:
12mfd. tapped 8, 2, 2 mfd.
14 mfd. tapped 8, 2, 2, 1, 1 mfd.
14 mfd. tapped 4 (high voltage).
4, 2, 1, 1, 1, mfd.
Also separate condensers; special capacity blocks to order.

Sangamo Electric Company

6332-1 I Springfield, Illinois

RADIO DIVISION, 50 Church Street, New York

SALES OFFICES-PRINCIPAL CITIES

Use These Coils and Improve Any Radio Receiver

erd coil SUPER-SENSITIVE INDUCTANCE UNITS



TUNED RADIO FREQUENCY KIT

\$12.00

The Aero Coil Tuned Radio Frequency Kit illustrated above will positively improve the performance of any receiver. Patented Aero Coil construction eliminates receiver. Patented Aero Coil construction eliminates radio frequency losses and brings tremendous improvement in volume, tone and selectivity. Kit consists of three matched units. The antenna coupler has variable primary. Uses .00035 condenser. 8 page color circuit, layout and instruction sheet for building the supersensitive 5 tube Aero-Dyne receiver packed FREE with each kit. Extra copies, 75c each. Instructions include insert showing how to wireup for a power tube if desired.



LOW WAVE TUNER KIT

\$12.50

Completely interchangeable. Adapted by experts and amateurs. Range 15 to 130 meters. Includes three coils and base mounting, covering U. S. bands, 20, 40 and 80 meters. You can increase the range of this short wave tuner by securing coils No. 4 and 5. Combined range of 15 to 550 meters. Both interchangeable coils fit same base supplied with short wave kit and use the same condensers. Coil No. 4 price \$4.00; Coil No. 5, price \$4.00.

Get these coils from your nearest dealer. If he should be out of stock, order direct from the factory

Aero Products, Inc. Dept. 106, 1772 Wilson Avenue Chicago, Ill.



Charges any type of storage A or B battery, using a few cents worth of ordinary bouse current, either alternating or direct. Cannot injure battery, Complete directions enclosed. Anyone can operate when you can get this splendid GUARANTEED R. B. Cbarger by mailing us two dollars (bills, money order, theek or stamps) plus ten cents in stamps or coin to pay mailing costs. Cbarger will be ent postbaid. If you are not satisfied, return within fire days and we will refund your money. Order at once—TODAY.

R. B. SPECIALTY CO.

Dept. F-2 308 East Third St., Cincinnati, O.

308 East Third St., Cincinnati, O.

IESEL electric fire boats are fire fighters of the fu-

Steam Fire Boat Is Passing Out

ture," said Daniel H. Cox, one of America's foremost authorities on fire boats, at the 15th Annual Convention of the American Association of Port Authorities, recently in session at Norfolk, Va.

"With nearly every community motorizing their fire equipment for the reason that the old horsedrawn apparatus stood idle 90 per cent of its time and the horses stood in their stalls eating their heads off, it is for the same reason that cities owning waterfront property to protect are replacing the out-of-date steam fire boat with the modern and efficient Diesel electric fire fighter.

"It might interest you to know," continued Mr. Cox, "that the Port Houston, the first electric fire boat built, which was built for the Harris County Houston Ship Channel Navigation District Commission with the electrical equipment furnished and installed by the Westinghouse Electric in responding to its first fire, which was at a coal dock, a distance of approximately two miles from its station, within twelve minutes from the time the alarm was turned in, the vessel was in position alongside the wharf with its full force of water playing on the fire.

"Some of the outstanding features in favor of the Diesel electric over the steam fire boat are that despite the slightly increased capital investment, the operating cost is greatly reduced," said Mr. Cox. "For instance there is no boiler-room force on the Diesel electric tug, therefore the expense for crew is greatly reduced.

FREE **MPLIFICATION**

The four types thoroughly explained in a fully illustrated booklet 9" x 12". This booklet will be sent to you absolutely FREE if you will send me six cents in stamps to cover cost of handling and posters. ling and postage.

W. McMANN

GOLD WAVE AERIAL

GUARANTEE . Guaranteed to

Give you stations not previously received. Bring in greater distance.

Improve tone and selectivity.
or Your Money Back

We make these claims without reservation. This we make these claims without reservation. Inia famous Gold Wave Aerial has been put to thousands of tests. Recommended by all radio engineers. Broadcasting stations use it for better results. Can't corrode. Gives remarkable results when used on any make Radio set. 7 strands — gold plated — Aerial 100 feet long. Installed like any other aerial.

10 DAYS, TRIAL — SEND NO MONEY

Get One at Your Dealer's or Mail Coupon LUXEM & DAVIS MFG. COMPANY Dept. 000, 6229 Broadway, Chicago Dealers and Agents Write for Propositions

Luxem & Davis Mfg. Co. 6229 Proadway, Dept. A Chicago, Ili.

Please send me a GOLD WAVE AERIAL as described above. I will pay postman \$3.00 plus a few cents postage If I am not satisfied after trial, I will return the aeria within ten days and you guarantee to refund my money.

WORLD'S FINEST LOUD SPEAKER.
-- GENUINE -"ENSCO" 3" CONE KIT Control 10

10 and the state of the state o

PERFECT

NO THE SOLUTION OF THE DISTORTION LOUD-SPEAKER PROBLEM The Choice of Goding Engineers

MARE YOUR OWN THREE FOOT CONE SPEAKER IN LESS THAN AN HOUR. Complete parts furnished in kit form. We guarantee this speaker the equal of any manufactured cone speaker at any price.
With this THREE FOOT CONE SPEAKER you hear all the tones. It brings out the true depth and beauty of orchestral and instrumental muste. Can be operated softly for living Room Music or Full rolume for dancing, and without trace of distortion.

rolume for dancing, and waterout traction. Kit includes famous "ENSCO" cone unit, the only direct-drive, distortionless unit for large cones; Alhambra Fenotex for big cone, with brass apex, two Sepla Prints showing cabinet or simple stand construction. All necessary instructions. Buy this wonderful speaker under our absolute guarantee, Your monoy back if you are not convinced that it is the finest reproducing medium obtainable at any price. It works on any set, with ordinary Tubes or with Power Output.

Send No Money!

Write your name plainly as indicated below, then mail and complete kit will be forwarded to you. Just pay postman \$10.00 upon delivery.

ENGINEERS' SERVICE CO. 25 Church St. (Desk A), New York City



Dealers, Agents, Set Builders—get our big 1927 Catalog—225 nationally advertised lines, Lowest prices in Americal Largest, most complete stock. Radio's latest develop-ments, It's FREE—send for your copy now. AMERICAN AUTO & RADIO MFG. CO., Inc. 1471 McGee Street, Kanasa City, Mo.

64 Church St., Dept. R. A., New York City

WORLDS RADIO'S GREATEST RECEIVER



6,000 to 8,000 Miles Consistent Reception on a Loop!

SELECTIVITY

The following is a report of tests made by Radio Age Magazine with a Worlds Record Super in Chicago.

"The Worlds Record Super is extremely selective. . . . KDKA comes through clean and sharp without any interference from WGN below or WGES above that channel. Three stations between WJAZ and WGES (WSMB-KOA-WSAI)come in without the slightest difficulty of an overhang from either WGES below them or WJAZ above them. The same applies to KTNT being received without interference from WIAZ

A little higher on the band WDAF at Kansas City is brought In without a trace of WEBH, and above the latter station, KTHS may be held during their entire program without a break-over from Edgewater. WGY, WTAM, WOAI, who lie between WEBH and WHT may be separated easily.

Against WQJ-WMAQ the Radio Corporation WJZ comes through with excellent Volume and no hangover from the adjoining local station. KFNF, KFI, WRC, WBAP all come in nicely between WQJ below and WCFL above. WHO is copied solid for over an hour without any disturbance from KYW."

TONE

The Worlds Record Super possesses a tone quality of surprising naturalness at all volumes. It is a veritable revelation in realistic reproduction that amazes engineers and amateurs alike.

DISTANCE

No other receiver has approached the marvelous DX Records that the Worlds Record Super has established, and it is safe to say none will for years to come.

VERIFIED WORLDS RECORDS

The authenticity of the startling achievements of the Worlds Record Super (as listed below) is based upon hundreds of verifications by leading Broadcasting Stations and Publications from coast to coast.

On March 17th established new World's Records for LOOP AERIAL RECEPTION—8,375 miles with Loud Speaker Volume.

On the night of March 29th, established new World's Record with the reception of SIX FOREIGN STATIONS 6,000 or more miles distant.

Established new World's Record for GREATEST NUMBER OF BROADCASTING STATIONS heard that are located 6,000 or more miles away.

Established new World's Record for MOST CON-SISTENT RECEPTION, night after night, of Stations 6,000 miles or more distant—117 programs from 19 different Foreign Stations, heard between December 27th and April 10th.



WORLDS RECO

RADIO'S

Parts Used and Recommended by Radio Age Magazine for its Worlds Record Super 8

RENJAMIN

Spring Suspended Shock-Absorbing



are featured in the Radio Age Worlds Record Super 8. They were chosen because they stop tube noises. Greatest aid to smooth flawless operation. Also included in other leading circuits.

Cle-Ra-Tone Socket 75c Each

At your Dealer's or remit with his name to us and we will see that you are supplied.

Benjamin Electric Manufacturing Co.

120-128 S. SANGAMON ST. CHICAGO

247 W. 17th St. New York:


448 Bryant St. San Francisco:

THOR COUPLER



This coupler has a balanced winding given an even output from 200 to 500 meters. List Price \$3.50

THOR MANUFACTURING CO. 35 S. Dearborn St.



Cable Connector Plug

The Plug Proper—Phosphor bronze double contact springs, mounted in Bakelite. Cannot work loose. Short-ing impossible. Plug cannot be in-

ing impossible. Plug cannot be inserted incorrectly.

The Cable—Extra quality, seven strand (RMA standard colors) cable furnished. Six extra markers packed with each plug. Wire ends tinned. Cable length 5 feet.

The Yaxley Cable Connector Plug is entirely different and distinctive. The polished Bakelite base and nickel plated parts give it a tich appearance.

plated parts give it a rich appearance. Electrically and mechanically the plug is correct. Easily installed, the Yaxley Cable Connector Plug makes the hooking up of batteries safe and simple.
No. 660 Cable Connector Plug-

Complete as described.....\$3.50



Yaxley Air-Cooled Rheostat

The large number of turns of special nonrusting resistance wire gives this rheostat a vernier adjustment without vernier attachment, feeding current slowly and evenly. Smooth as silk in operation. The resistance unit is suspended in air to permitradiation. No steel is used in the construction of this rheostat. Mounts in single 7-16" panel hole. Furnished complete with Bakelite Knob. Black Knob standard. Mahogany 5c extra. Rheostat complete with Knob, No. 110K—10 Ohms......\$1.35

THORDARSON R-200 AMPLIFYING TRANSFORMER



The choice of the Thordarson R-200 amplifying transformer for the Radio Age Worlds Record Super 8 is significant. Among amplifying transformers the R-200 is supreme in musical performance, and is now standard equipment on such quality receivers as Zenith, Howard, and Kennedy. Ideally adapted for use with cone type speakers.

Price Each_____\$8.00



R. 400

SELECTONE United Transformer—R400—has specially designed closed iroo core, which limits interstage couplings and in impregnated to a vacuum so that all characteristics of coil remain constant. The coil design gives on extremely high amplification. Can be used to any circuit requiring a loos wave transformer.

PRICE 56 10

PRICE \$6.00

R-410
SELECTONE Tuced Stage Transformer—R410—is oir core. Each transformer is matched to within one ture before sealing in case. The matching of these filters is so perfect that where extreme selectivity is desired, two can be used and are guaranteed to match perfectly.

PRICE \$6.00

Scott Transformer Co. 7620 Eastlake Terrace

6,000 to 8,000 Miles Consistent Reception on a Loop!




SUPER EIGHT

GREATEST RECEIVER



Parts Used and Recommended by Radio Age Magazine for its Worlds Record Super 8





Hammarlund, Jr.

(Midget)

A high ratio, shielded midget condenser with all the distinctive earmarks of Hammarlund design and workmanship. Many uses are shown in circulars packed with each condenser. Made in four sizes: 16, 32, 50 and 75 mmfd. Price, \$1.80 to \$2.00.

Among the other new kits of this Season for which Hammarlund Precision Products are specified are: Cockaday's "LC-27"; Lacault's "LR4"; St. James Super; the new Harkness; "Henry-Lyford"; Morrison's "Varion"; Victoreen Superheterodyne; Loftin & White; Pacent "Ultimax"; Browning-Drake; Popular Science Monthy "Powerful"; Hammarlund-Roberts "Hi-Q."

Hammarlund Mfg. Co. 424-438 West 33rd St., New York City REMLER



Variable Condenser

Twin Rotor Construction. 360 degree rotation of dial gives extremely fine adjustment. Both sections of condenser insulated from shaft—therefore no body capacity whatever.

630	.00035	SLW	with dial.	\$5.00
631	.0005	SLW	with dial	\$5.00
			less dial	4.50
639	.0005	SLW	less dial	4.50
648	.00035	SLF	less dial	4.50
649	.0005	SLF	less dial	4.50
659	.0001	SLF	less dial	4.50



Insures Perfect Automatic Tube-Control Because AMPERITE—

- I—Eliminates Hand Rheostats, thereby simplifying control.
- 2—Permits use of the latest types of tubes or any combination of tubes.
- 3—Simplifies and reduces set-wiring thereby making for greater compactness and avoids losses.
- 4—No moving parts, hence no grinding noises; clear and full tones.
- 5—Prolongs tube-life by keeping filaments at a constant temperature.
- 6—No filament meters needed.
- 7—Brings the most out of each individual tube automatically —no guessing.
- 8—Makes every set-owner a master operator, no knobs to turn.

LIST PRICE \$1.10

Manufactured by

RADIALL COMPANY

50-52 Franklin Street New York

ANYONE can build an exact duplicate of the Radio Age
Worlds Record Super Easily and Successfully

With the parts here listed, anyone can build an exact duplicate of this remarkable Worlds Record Super with a screw driver, pliers and soldering iron. Building instructions make it almost impossible to err in construction and if followed carefully, assure the builder of a receiver that will duplicate the tremendous performance of the original model. Build the Worlds Record Receiver and you will have at small cost the finest Radio Set obtainable today.

SEE

List of Parts and Diagrams in the Construction article in this issue

6,000 to 8,000 Miles Consistent Reception on a Loop!



6,000 to 8,000 Miles Consistent Reception on a Loop!

Accessories Recommended by Radio Age For Its Worlds Record Super 8



THE LOOP WITH
THE WORLDS RECORDS



The Quali-Tone Loop was used exclusively on the Worlds Record Super and was in great part responsible for the marvelous records that remarkable receiver established. Note adjustment feature that keeps wires taut always. Get the QUALI-TONE for better reception.

See and hear Quali-Tone's new Drum Type Speaker—


The Troubadour, \$30

SEND for literature describing Quali-Tone's complete line, which includes the Junior Spcaker—\$7.50, Quali-Tone No. 2 Speaker—\$10. Quali-Tone No. 3—\$15. Quali-Tone No. 4—\$25 and Quali-Tone Radio Units at \$6 and \$7.50.

Duro Metal Products Co.

2653 North Kildare Avenue

Chicago



MAJESTIC "B" Current Supply

Delivers pure direct current from your light socket

Majestic Super-B

Recommended for the Worlds Record Super 8

Capacity one to twelve tubes, including the use of power tubes.

45 mills at 150 volts

West of Rocky Mis., \$37.50

(As illustrated)

No Hum—Superior to Any Source of Power

The voltage can always be accurately adjusted to meet the varying conditions of every city and on any set. Economical—costs a fraction of a cent per hour. No acid or liquids; Uses Raytheon Tube; No filament to burn out.

See your dealer today.

Grigsby-Grunow-Hinds Co.

4584 Armitage Avenue

Chicago, Ill.



THE ABOX FILTER

Real "A" elimination at last. Filters current direct from charger to radio set. It is the first device of its kind ever offered to the public

Price \$19.50

East of the Rockies

The Abox Filter contains no batteries. It is a filter circuit consisting of a choke coil and two of the new Andrews electrolytic condensers which operate on a new principle and permit enormous capacity with small space, cost and weight.

The Abox Filter handles as much as five amperes and renders the current absolutely smooth and suitable for proper operation of the tubes. It is always ready for immediate use, even after long idleness. It cannot run down or wear out.

The Abox Company

215 N. Michigan Ave.

Chicago

Read-

Construction article in this issue for complete data on The Radio Age Worlds Record Super 8—Radio's Greatest Receiver. For full verification of Worlds Records write: Mr. E. H. Scott, 7620 Eastlake Terrace, Chicago.



VERYBODY, including experienced radie engineers said — it cannot be done.
But we did it—produced a high grade,
long distance single dial control radio to operate a loud speaker to retail for \$25.00—and
yet allow liberal discount to agents.

This marvelous instrument is the result of five years hard work by an organization of trained radio engineers. It is no experiment—thousands are in use—the results speak for themselves.

There Will Be a Radio In Every Home

Thousands have been waiting for just such a radio—a real long distance, powerful instrument but—at a price they can afford.

It is here, and live wide awake salesmen will

It is here, and live wide awake salesmen win recognize their opportunity immediately—they won't lose a single minute writing for full information.

Just as there are 100 Fords to one high priced car, just so will there be 100 Vikings to every \$75.00 and \$100.00 radio—think what this means to men who get in on the ground floor right now.

A \$25 Radio Which Will Equal a \$75 Radio

Put a Model 599 Viking which retails for \$25.00 alongside any radio retaining for \$75.00 and even more. Compare them for ease of tuning—only one dial to tune on the Viking—distance received, volume and tone. The results will make any man say, "Til save that \$50.00."

Radio is today the higgest and quickest selling line—thousands are being sold—salesmen have made unheard of profits. But here is a far greater, a far more interesting radio proposition than anyone ever dreamed of.

You Should Make \$100.00 a Week Easily

You can't help it—many will make more. Some will control a county—others will control many counties. We have the livliest radio selling plan of today—instruments of all prices—a radio price to fit every pockethook.

Any man who will follow our teaching cannot help but add hig money to his present income and start to do it immediately. If you want more money here is your chance hut you'll have to act quick—others will jump at this chance.

Sell Radio in Your Spare Time—Evenings

You don't even have to give up your present position. The only time radio can he sold is in the evening—by demonstration. So here is a chance to add to your present income. During the past five years we have trained 4364 men in this very profitable business.

You'll be the first one with a real low priced long distance radio—your price will startle everybody—the results will be even far more startling. Once you demonstrate you're sure of a sale. No one can think of investing \$75.00 to \$100.00 in a radio when this instrument will get the same results and your retail price is only \$25.00. Just think of the advantage you have. Sell a radio for only \$25.00, and yet make a handsome commission.

A Regular Radio at a Price Unheard Of

Uses five No. 199 tubes, operates on three ordinary dry cc. S. Only one dial to tune—a feature generally only found in the highest priced instruments. Any child can tune the Model 599 VIKING—simply tune the dial. Cabinet is extremely attractive, 12 inches long, 8 inches high and 6 inches deep. The wood is covered with Keratol, embossed in a very attractive design. On the front are two very odd gold colored, colonial designs inserted in two panels. The hase and ends are finished in a rough gold and hlack colored finish which together with the rich seal hrown Keratol of the halance makes a cahinet that would be an ornament in any home. an ornament in any home.

The tuning is arranged so that it is accomplished by the use of one special low loss condenser and a basket weave coil. Sockets, rheostat, potentiometer and hase board are all of hakelite. Three transformers give an ahundance of volume for loud speaker. Parts will equal the average \$75.00 or \$100.00 racio instrument—only enormous production could possibly bring about this low price.

Territory is Going Fast— **Better Write Today**

Use Someone is going to get the big profit on the sales of these instruments in your community Coupon —is that someone going to be you? Write today for our 100 page book which fully describes not only this H. B. Fischer, 120 W. Austin Ave., B Chicago, Illinois. wonderful instru-I am interested in selling your 5 tube set in this ter-ritory. Please send me your 100 page radio book, FREE. ment hut also a full line of radio at all prices. It's FREE for the ask-Name..... ing.

Address

SEND FOR 100 PAGE FREE BOOK

City..... State....





YOUR "A" BATTERY TROUBLES ENDED

Requires No Attention

This remarkable device keeps quietly working for you all the time that your set is not in operation. It is controlled by the switch of your set which disconnects the charger automatically when you are using your radio. And, when you turn off your set it immediately resumes charging the "A" battery again.

Foolproof and Dependable

Whether it is a radio dance that you are giving or an excited assemblage listening to the results of a World's Championship sporting event you never need have fear of the broadcasting fading away through rundown "A" batteries; a condition which has happened so many times in the past to practically all owners of radio sets.

Our new 48 page book illustrating all Freshman Products is now ready. Write for it—Free

CHAS. FRESHMAN CO., INC.

Freshman Bldg., New York

Hypodermic to Trail Cell's Life Secrets

TEW facts about the chemical conditions inside the tiny living cells which compose the bodies of men and of all other animals were disclosed by Dr. Robert Chambers, of Cornell University Medical College, in a recent address to the New York Academy of Medicine.

Although many of these living cells are so tiny that they cannot be seen at all except by the help of a good microscope, Dr. Chambers has been able to inject much tinier drops of chemicals into them without killing them, much as a physician injects drugs into his human patients by means of the hypodermic needle. Inside each living cell is a central portion which scientists call the nucleus. This is supposed to be the seat of the most active phenomena of life. By injecting colored chemicals into this inmost seat of the life forces, Dr. Chambers has been able to see changes in the color of the injected material. These changes prove that the tiny living granules in the nucleus are different from the surrounding portion of the cell, being much less acid.

Yale GROUND HOG

Marvelous newly-Invented ground gives incredibly improved reception. Doubles power end distance users say. Reducos leakage. Stops Jangling even in midsummer. Results never before equalited. Satisfaction guaranteed or money back at once. Proven absolutely essential to clear, powerful distance reception. Draws and holds moisture indefinitely. Highly sensitive to radio energy. SEND NO MONEY—To introduce, we offer to those who act at once, regular \$5.00 size for only \$2.00. Send name today and pay \$2.00 plus 17c postage on delivery. Or send only \$2.00 with order and save postage. FREE—Full description of Ground Hog and details of amazing low priced battery offer on request—write today

Yale Specialty Supply Co. 137 W. 5th St., Kan. City.



Matchless in Performance
DE LUXE Double
CONE SPEAKERS

Two free edge, full floating disphragms. Beautiful design; finish; mahogany wood stand.

18" De Luxe....\$25.00 12" De Luxe Jr...\$16.50 Slandard....\$13.75 Special....\$ 9.50

Dealers Inquries Invited

EMPIRE All types including new Detector;
TRONS High MU and Power Amplifier.
"Outsell Because They Excell"

Empire Elec. Products Co. 132-134 Greene St.



They Want YOU to Know

Burhank, Caiff, ore than pleased with minator, I am setting Eastern etations ahout 16 locals using inator,

Jean Barnard.

St. Petershurg, Fla.

'our Eliminator all last
ind it was as good, if
ir than several I tred
higher price I am
n sattafed.

Ben M. Pyatt.

New Orleans, La.
Peliminator which I from you some three ouths ago has given lefaction and I am ed with its perform-

Wheeling, W. Va, Eliminator purchased time ago is giving re-ple results, William A. Raper, Jr.

Des Moines, la.
Your Eliminator is fine.
Rev. F. A. Case.
Louisville, Ky.
Your Eliminator is all you
laim it t. he. Am very much
ioased with it.
Alonzo G. Smith.

Oll City, La. liminator haa given me vice for over a year. George May.

Frank Kolar.

Mattapan, Mass. used your Eliminator onths and am satisfied nevery way, It has in-the yolume of my 5-

Second Successful Year

but proved by 40,000 users to be also the most convenient, unfailing and satisfactory "B" Eliminator

New High Voltage Model

for extremely large sets, or sets using power tubes, now perfected. Delivers up to 180 volts. One control adjusts voltages on all taps.

Equal to any "B" Eliminator regardless of price—not only in operation, but in workmanship, quality, durability and appearance

Money Back Guarantee

Stop paying out money for costly, unreliable battery service and repairs. Permanent excellence can be built into economical "B" service. 40,000 users of the good Ferbend "B" Eliminator agree. That is why during the slack summer season we worked at full capacity to meet orders. That is why hundreds of unsolicited testimonials prove beyond the shadow of a doubt its splendid, enduring performance.

Ask Your Dealer-or Send Direct

Shipment made direct on receipt of price, or C. O. D. if preferred. Use for 10 days to convince yourself—if unsatisfactory write us within that time and purchase price will be refunded. Use Coupon NOW.

Makers of the original and genuine

FERBEND ELECTRIC COMPANY 431 W. Superior St., Chicago, Ill.

FERBEND ELECTRIC CO.

Approved and passed by the rigid Laboratory Tests of the two foremost Radio Laboratories in America —Radio News and Popular Radio

431 W. Superior St., Chicago, Ill. ☐ Send \$12.50 model. ☐ Send \$17.50 model. · Send at once, Payment enclosed. □ Send C. O. D. ☐ Send literature. Name Address City..... State

Please Mention Radio Age When Writing to Advertisers.

"—by far the best B-T receiver yet developed." says a technical leader.



B-T POWER -

Those who know the B-T record for leadership realize that "best B-T receiver" means best of all.

A multitude of set builders have learned to depend on parts and circuits. Those who were fortunate enough to learn of B-T superiority in the early days, have had the best in radio year by year.

So it means something when Gerald M. Best, technical editor and superheterodyne authority says:

Bremer-Tully. "The new Power-Six is by far the best Bremer-Tully receiver yet developed.

Its remarkable selectivity and simplicity of operation leads me to believe it will be one of the seasons most pop-

ular circuits. It is one of the easiest circuits to wire of any I have seen.

Its engineering principle is sound.

Congratulations to Bremer-Tully on this new develop-ment."

A 13-year old fan builds one. He says: (Nov. 4, 1926) "I am only thirteen years old but thought the Counterphase Six the simplest set I had ever built. I have never heard a radio so selective combined with such amazing tone quality and volume.
In three weeks I have had seventy-four stations Winnipey, Canada, to Miami, Florida; Los Angeles, Calif., and Springfield, Mass." R. L.

Essential parts available in kit form, price.....\$41.50 Send for 10th Edition "Better Tuning" for full information on the Power-Six, all parts, factory built "Eight" and "Six," B-Power unit, etc. Price 10c.



Manufacturing Co. 520 S. Canal St. Chicago, Ill.

Try Out Hour for Radio Performers

(Continued from page 13) ever was a gift to radio, her offspring is it.

"I want you to try Johnnie's voice on the air," she wheedles. "He has such a lovely voice. All the neighbors say they never heard anything like it. He's not the least bit afraid either. Shake hands with the gentleman, Johnnie! Yes, indeed, I was just saying to my husband last night, 'I MUST take Johnnie up and let him sing for XZY. They have SUCH a good station.' I wouldn't take Johnnie any place else."

The long-suffering director or whoever happens to be trying out the talent, agrees to listen to Johnnie's phenomenal voice. Usually the poor little soul has adenoids or enlarged tonsils or an advanced case of toothlessness and could never be used under any circumstances, even on a children's program. As gently as possible mamma is told that Johnnie's voice is not suitable for broadcasting.

Mamma Gets Peeved

WHAT! Not suitable for broadcasting!" Mainma usually retorts in righteous indig-"Why I heard a little nation. boy sing from your station last week and his voice didn't begin to compare with Johnnie's! It didn't compare! Of course if you WON'T use him here, I'll be OBLIGED to take him to some other station."

And she sails out of the studio while the director is left to curse Mr. Volstead and all his cohorts.

I might as well insert, right here, the method used by most directors for disposing of the applicant and still keep him in a good humor. The old inevitable standby is: "Give me your name but a few of them want to do and address and we'll call you when we need you."

This does not mean that when a director tells an applicant that, the applicant is hopelessly lost. In some cases, applicants are called but they are rare, oh very rare!

big studio, who tries out talent hands, cymbals between his knees, and who, when she began, used to sleigh bells around his ankles and

tell the truth. She is a German girl of very frail and saintly appearance and it was her beautiful, innate sincerity that caused her to tell the applicant, simply but accurately, just what was what.

After the tryout was over and the applicant would prove unworthy, this little German girl, who speaks with an engaging accent, would say sorrowfully (and incidentally she is always sorry when someone's hopes are dashed), "It is too bad but you are not good. I am so sorry. You go home and practice for a good long time. Then when you think you are good enough, you come back and we will see what we can do."

Scheme Worked For While

THIS formula worked beauti-I fully for several weeks while directors and studio attaches stood aghast at hearing the truth told in such a sincere, straightforward manner. But one day this little German girl's honest sincerity was betrayed. She told the plain and rather painful truth to a young man who had reached the no-hat, wide pants stage. He listened to her to the end and then smiled pityingly.

"Of course," he remarked, sweeping her small person with his eyes, "you haven't the slightest idea of what you are talking about."

And walked out of the studio.

Since that, the little German girl uses the age-old formula of Give-me-your-name-and-addressand-we-will-call-you. I think it's rather too bad.

I believe I must have, by this time, given the impression that all of the people who apply for tryouts want to sing. That isn't true. Most of them want to sing other things. There are pianists and violinists and other musicians who make application and, in rare instances, prove good enough to use. One studio reports on an applicant who came to the station equipped with everything but the kitchen stove. He had a French I know one girl, pianist in a harp in his mouth, a violin in his

such a varied collection of other gimcracks and do-dads that the astounded studio director just naturally couldn't keep track of 'em. I believe the gentleman "one-man called himself a band."

In weeding out radio talent, I am told there is one system that is absolutely sure-fire and one in which the applicant does not have to make a display of his talents. That system is this: When they say they don't know whether they're good or not, they usually But! When they admit they're good, it's a safe bet they're terrible.

Said I to a radio director after he had told me all he could about tryouts, "What would your advice be to anyone who wanted to get on the air?"

His answer was this: "Listen to the different radio stations to find out their standards. Visit the studio and learn, by observation, how singers or musicians broadcast. Take your talents to the station whose standard you think you suit. Then, for heaven's sake, be willing to take advice from those in the studio."


American Electric Now Combined with Monarch

THE radio trade will be inter-Lested in the recent incorporation of the American Electric Company of Chicago who for some time have been engaged extensively in the manufacture of Burns radio apparatus.

The extensive manufacturing facilities and engineering experiences of this company have now been combined with the like resources of the Monarch Telephone & Manufacturing Company, also of Chicago.

organization will The known as the "American Electric Company, Inc.," and will continue at their plant at 64th and State Streets, Chicago. An extensive manufacturing and advertising program has been planned.

With the added resources and increased engineering and sales force they will be in a position to give their trade whatever is required in service and the best possible in equipment.



At Last! Even Amplification On All Wave Lengths!

Get this Book

Simplest and most com-plete instruc-tion book ever printed. Shows you Shows you how to build this wonderful set and save at least \$50.00.

25C

R ADIO engineers agree that finest reception is secured when signals come in just below the point of oscillation. In most sets this maximum efficiency can be secured on a few stations—usually from 300 to 400 meters. But with the New Hi-Q Receiver maximum amplification is secured not merely on a small section of the dial but OVER THE ENTIRE WAVE BAND! (Note chart above.)

· WAVELENGTH ·

This new feature plus complete shielding, a marvelous circuit and finest parts makes the new Hi-Q the outstanding home-built 5tube volume receiver of the year. Selectivity equal to expensive "Supers." equals most 8-tubers. And clear and undistorted tone -always!

Automatic Variable Coupling

Same Control operates tuning condenser and primary coil at same time and gives maximum and equal amplification over entire tuning

Your dealer has the Hi-Q Foundation Unit and approved parts. \$63.50 without cabinet.


lammarlund

★ High ratio of reactance to resistance. High Ratio—Great Selectivity—Loud Signals. HAMMARLUND-ROBERTS Inc., 1182-D Broadway, New York


Fresh Florida Oranges

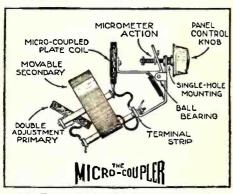
Fresh Sweet Florida Oranges \$3 per box of three hundred large size. Sound fruit and satisfaction guaranteed or money back. We pay express charges. A box of these makes an appreciated Christmas gift. Remit with order.

ACME FARMS Florida Gainesville,



Subscribe to Radio Age--\$2.50 a Year





RANDOLPH RADIO CORP.
180 N. Union Ave., Dept. 217 Chicago, III.

LIVE DISTRIBUTORS WANTED





City..... State.....

The Only Ball-Bearing Tuner With Precision Control

Gives Wonderful Results, Selectivity, Volume, Dx.

THE MOST EFFICIENT METHOD
of Coil Coupling Ever Devised. Positively
Controls Oscillation, Eliminates Squeals
Write for Full Description

SIMPLEX RADIO DEVICE, Inc.
231 Mulberry St.
Newark, N. J.

CARTER PARTS

are specified in the important circuits of the year including

Worlds Record Super 8
Hammarlund-Roberts
Improved Browning Drake
L C—27 (Popular Radio)
and the others

Any dealer can supply
In Canada—Carter Radio Co., Limited, Toronto


Carter Radio Co.

Scientist Proposes Big Rockets to Attract Lightning

N interesting modification of A Benjamin Franklin's celebrated experiment of drawing down lightning on a kite string has been proposed by Dr. C. V. Boys, famous English physicist now living in well-earned retirement after a lifetime of distinguised service as a teacher. Dr. Boys proposes that rockets be sent up into a thunder cloud to see whether a flash of lightning will then follow the track of the rocket, either downward to the earth or upward from the earth to the cloud. Experts on lightning are disagreed about what starts the flashes and about what determines the path of a flash. The track of a rocket contains, Dr. Boys points out, a multitude of electrified atoms, discharged as the explosive burns and drives the rocket upward. Knowledge of whether or not lightning would instantly follow the electrified channel thus created through the air might tell us much, Dr. Boys believes, about the nature of lightning. To touch off such a rocket-borne invitation to a lightning flash might not be, Dr. Boys admits, the safest occupation in the world. He suggests a long string attached to the fuse of the rocket and pulled by a person lying flat on the ground at some distance from the point where the lightning would be likely to strike.







Without change of wiring simply replace audio transformers in your radio set with Samson Dual Impedances (Donle System) to get: Very good tone quality and unequaled volume.

Weak signals are not over amplified; there is no blurring or distortion on loud signals. Price \$5.00 each

Our Book—"Audio Amplification"—the design manual of many radio engineers—has much original information of greatest practical Price 25 cents

SAMSON ELECTRIC COMPANY

Manufacturers Since 1882

Sales Offices in all large cities

MAIN OFFICE, Canton, Mass.

FACTORIES at Canton and Watertown, Mass.

Theories of How Prehistoric Man Discovered Fire

ONFLICTING theories of how prehistoric men first learned about fire are affected by an investigation made for a quite different purpose by the United States Forest Service and just reported in the Monthly Weather Review by H. T. Gisborne. Some students of prehistoric man assume that the first knowledge of fire came from volcanoes; others ascribe it to forest fires started by The volcano advolightning. cates have urged that lightningignited forest fires are too few to have served as such a general cause.

Mr. Gisborne and his assistants are charged with the duty of watching for forest fires in a portion of the northern Rocky Mountains. So far from being a rare occurrence, they find thatduring 1924 lightning started forest. Actual records of light- ly familiar with such fires, and 51 per cent of the forest fires ning fires confirm, therefore, thus in position to observe the and in 1925, 81 per cent. Lightning constitutes, therefore, the have maintained that primitive the accidental cooking of anigreatest single danger to the man must have been continual- mals in the burning forest.

Write For Booklet—It Tells How To

Build a Better Set Than You Can Buy

Most Practical and Successful Circuit Yet Devised—It's New Yet Not Revolutionary
Proven By Test—The Outstanding 1927 Success

HENRY-LYFORD RECEIVER

Has been endorsed and approved by Radio News, Radio, Popular Radio, Citizens Call Book, Radio Review, Radio Mechanics, New York Sun, Boston Post, Christian Science Monitor and this magazine, read about it in the January issue of the Radio Age.

IT'S A PLUG-IN COIL RECEIVER WITH A DELIBERATELY UNBALANCED CIRCUIT

DELIBERATELY UNBALANCED CIRCUIT
HENRY-LYFORD receiver has been tested and compared in many
laboratories with practically every quality set now on the market with
this result—were a manufacturer to build this outstanding circuit of
the year it would easily come within the \$300 class.
This NEW circuit with interchangeable coils has a wide wave length
range of from 37 to 550 meters permitting you to tune in where the
ordinary receiver NEVER GETS. Build it and you will have a better
set than you can buy.

It's As Near Perfect As They Come and EASY TO BUILD If your dealer cannot supply you, order direct

UNIVERSITY RADIO CORP.
50 Park Place, N. Y. C. Please send me booklet describing in detail full particulars of the Henry-Lyford.

Street.....

the contention of those who habits of fire and to learn, by

All parts fully guaranteed and neatly packed including blue prints.

Complete Parts

Aplug-in Coil

Unbalanced

Receiver

Circuit

With A Deliberately

Please Mention Radio Age When Writing to Advertisers.

City and State...

Correct List of Broadcast Stations

	TT	G B B(.)	******		
	Westinghouse Electric & Mfg.		KFSD	Airfan Radio CorpSan Diego, Calif. 246	
KDLR	Radio Electric Co		KFSG	Echo Park Evan. AssnLos Angeles, Calif. 275	
KDYL	Intermountain Bdestg Corp		KFUL	Thomas Groggan & BrosGalveston, Texas 258	
KFAB	Nebraska Buick Auto Co		KFUM	W. D. Corley	
KFAD	Electrical Equipment Co	Phoenix, Ariz. 273	KFUO	Concordia Seminary	
KFAF	A. E. Fowler	San Jose, Calif. 217	KFUP	Fitzsimmons General HospitalDenver, Colo. 234	
KFAU	Independent School Dist		KFUR	Peery Bldg. Co., IncOgden, Utah 224	
KFBB	F. A. Buttrey & Co		KFUS	Louis L. ShermanOakland, Calif. 256	
KFBC	W. Z. Azbill	San Diego, Cal. 380	KFUT	University of Utah Salt Lake City, Utah 263	
KFBK	Kimball-Upson Co	Sacramento, Calif. 535	KFUU	H. C. Colburn & E. L. Mathewson, Oakland, Calif. 220	
KFBL	Leese Bros.		KFVD	Chas. & W. J. McWhinnieVenice, Calif. 205	
KFBS	School District No. One		KFVE	Benson Broadcasting CorpSt. Louis, Mo. 240	
KFBU	St. Matthews Cathedral		KFVG	First M. E. ChurchIndependence, Kans. 236	
KFCB	Nielson Radio Supply Co		KFVI	Headquarters Troop, 56th CavalryHouston, Texas 240	
KFDD	St. Michael Cathedral.		KFVN	Carl E. Bagley Fairmont, Minn. 227	
KFDM	Magnolia Petroleum Co		KFVR	Moonlight Ranch Denver, Colo. 244	
KFDX	First Baptist Church	Shreveport La 226	KFVS	Cape Girardeau Battery Sta., Cape Girardeau, Mo. 224	
KFDY	South Dakota State College	Brookings S D 200	KFVY	Radio Supply Co	
KFDZ	Harry O. Iverson	Minnoapolis Minn 221			
	Main & Front	Dayland One 252	KFWB	Warner Bros. Pictures. Hollywood, Calif. 252	
KFEC	Meier & Frank		KFWC	L. E. Wall. San Bernardino, Calif. 291	
KFEL	Eugene P. O'Fallon, Inc		KFWF	St. Louis Truth Center	
KFEQ	Scroggin & Co			F. Wellington Morse, Jr. Eureka, Calif. 254	
KFEY	Bunker Hill & Sullivan		KFWI	Radio Entertainments, IncSan Francisco, Calif. 250	
KFFP	First Baptist Church	Moberly, Mo. 242		Oakland Educational SocietyOakland, Calif. 326	
KFGO	Crary Hardware Co		KFWO	Lawrence Mott	
KFH	Hotel Lassen.		KFWU		
KFHA	Western State College of Colo.		KFWV	KFWV Studios Portland, Ore. 213	
KFHL	Penn College	Oskaloosa, Iowa 240	KFXB	Bertram C. HellerBig Bear Lake, Calif. 203	
KFI	E. C. Anthony, Inc	Los Angeles, Calif. 467	KFXD	Service Radio CoLogan, Utah 205	
KFIF	Benson Polytechnic Institute	Portland, Ore. 248	KFXF	Pike's Peak Broadcasting CoDenver, Colo. 430	
KFIO	North Central High School	Spokane, Wash. 272	KFXH	Bledsoe Radio Company El Paso, Texas 242	
KFIQ	First Methodist Church	Yakima, Wash. 256	KFXJ	R. G. Howell near Edgewater, Colo. 216	,
KFIU	Alaska Electric Light & Power	CoJuneau, Alaska 226	KFXR	Classen Film Finishing CoOklahoma City, Okla. 214	;
KFIZ	Commonwealth Reporter		KFXY	Harry M. Costigan Flagstaff, Ariz. 205	
KFJB	Marshall Electric Co		KFYF	Carl's Radio DenOxnard, Calif 214	
KFJF	National Radio Mfg. Co		KFYJ	Houston Chronicle Pub. Co. (Portable) Houston, Tex. 238	
KFJI	E. E. Marsh		KFYO	Buchanan-Vaughan CoTexarkana, Tex. 210	
KFJM	University of North Dakota		KFYR	Hoskins-Meyer, Inc	
KFJR	Ashley C. Dixon & Son		KGAR	Tucson Citizen	
KFJY	Tunwall Radio Co		KGBS	A. C. Dailey	
KFJZ	W. E. Branch	Et Worth Tev 254	KGBU	Alaska Radio Co	,
KFKA	Colo. State Teachers College		KGBW		
KFKB	J. R. Brinkley		KGBX	Foster Hall Tire Co	
KFKU	The University of Kansas		KGBY		
KFKX	Westinghouse Elec. & Mfg. Co.	Hastings Nah 288	KGBZ	Federal Livestock Remedy Co	
KFKZ	Chamber of Commerce			C. W. Greenley	
KFLR			KGCA	Wallace Radio InstituteOklahoma, Okla. 331	
	University of New Mexico				
KFLU	San Benito Radio Club			Moore Motor Co	
KFLV	Swedish Evangelist Church			Wayne Hospital Wayne, Nebr. 434	
KFLX	George Roy Clough	Galveston, I exas 240	KGCI	S. M. Rhodes	
KFMR	Morningside College		KGCL	Louis Wasmer. Seattle, Washington 230	
KFMX		Northneid, Minn. 33/		Robert B. Bridge	
KFNF	Henry Field Seed Co	Shenandoah, Ia. 401	KGCN		
KFOA	Rhodes Department Store	Dealie, Wash. 454	KGCR	Cutler's Broadcasting ServiceBrookings, S. D. 252	
KFOB	KFOB, Inc.	Burlingame, Calit. 225	KGCX		
KFON	Nichols & Warriner, Inc.	Long Beach, Calit. 233	KGDA	Home Auto Co	
KFOO	Latter Day Saints' Union		KGDE	Jaren Drug Co	
KFOR	Tire & Electric Co		KGDI	Northwest Radio Service CoSeattle, Wash. 416	
KFOT	College Hill Radio Club		KGDJ	R. Rathert	
KFOX	Tech. High School		KGDM		
KFOY	Beacon Radio Service		KGO	General Electric Co	
KFPL	C. C. Baxter		KGRS	Gish Radio Service	
KFPM	The New Furniture Co		KGTT	Glad Tidings Tabernacle, Inc. San Francisco, Cal. 207	
KFPR	Los Angeles County Forestry	DeptLos Angeles, Cal. 231	KGU	Marion A. Mulrony	
KFPW	St. Johns M. E. Church		KGW	Oregonian Publishing CoPortland, Ore. 492	
KFPY	Symons Investment Co		KGY	St. Martins CollegeLacey, Wash. 278	
KFQA	The Principia	St. Louis, Mo. 261	KHJ	Times-Mirror CoLos Angeles, Calif. 405	
KFQB	Lone Star Bdcast Co	Fort Worth, Texas 508	KHQ	Louis WasmerSpokane, Wash. 395	,
KFQD	Anchorage Radio Club	Anchorage, Alaska 300	KICK	Atlantic Automobile Co	,
KFQP	G. S. Carson, Jr.		KJBS	J. Brunton & Sons CoSan Francisco, Calif. 234	t
KFQU	W. E. Riker		KJR	Northwest Radio Service CoSeattle, Wash. 384	
KFQW	C. F. Knierim		KLDS	Reorganized Church of Jesus Christ, Independence, Mo. 441	
KFQZ	Taft Products Co		KLS	Warner Brothers Oakland, Calif. 250	
KFRB	Hall Bros		KLX	Tribune Publishing CoOakland, Calif. 508	
KFRC	Don Lee, Inc		KLZ	Reynolds Radio CoDenver, Colo. 265	
KFRU	Stephens College		KMA	May Seed & Nursery Shenandoah, Iowa 461	
KFRW	Western Broadcasting Co	Olympia, Wash, 219	KMJ	Fresno BeeFresno, Calif. 234	
	8 111111	V ,			

New Comet Will Not Hit Our Earth

THREE comets are now visiting the neighborhood of the Two are old friends, earth. having been with us before on their periodic returns to the central part of the solar system. The third is apparently new, no comet of similar orbit having been detected before and none having been expected exactly in the position of this one. It was discovered on Nov. 6 by Professor Comas Sola of the Astronomical Observatory of Barcelona, Spain, which discovery has since been verified by a score or more of observatories both in Europe and America. According to preliminary computations of the comet's orbit made by the Copenhagen Observatory, it will be with us for several months, reaching its nearest point to the sun on May 14, 1927. As yet the comet is very faint, being visible only in large telescopes. Comets are believed to be clouds of solid particles with some gas surrounding them. There is no probability the new comet will come especially close to the earth, but even if it hit us it probably would do no harm. Our air would protect us from the flying particles of the comet, causing them to burn up just as do the meteors or "shooting stars," thousands of which hit the earth's atmosphere each day.



12 Cell-24 Volt

Proved value. Thousands of nears find reception almost magical. Clear, true power—instantly and unendingly. Wise economy. Sturdy construction—Soit Rubber Case protection. Recharged for almost noticutions including Pop. Radio standard by an endeath of the standard by Radio News Lab., Lefax, to and other Radio authorities. What more need be said? Extra Offer: 4 Batteries in series (96 volts) \$10.60.

Send No Money Just taste number wanted and we will ship (C.O.D. Psy expressman after aximing batteries. 5% discount for cash with order. Remember-you cave 50%, on World Batteries.

WORLD BATTERY COMPANY

Makers of the Famous World Radio "A" Storage Battery Prices: 6-volt, 100 Amp, \$10.00; 120 Amp, \$12.00; 140 Amp, \$15.00.
All equipped with Solid Rubber Case.
Set your radio dials at 283, 3 meters for the World Storage Battery Carestian WSBC. Variety-New Traient-Always Interesting of Largy Station WSBC. Variety-New Traient-Always Interesting of Jensy Sullivan-Director and Announcer — "Chi-CAW-go".




Pattern No. 57—

Pattern No. 57 double scale portable voltmeter for testing radio batteries and circuits can be used on either three or four volt sets.

> Measures A, B and C battery voltages.

Checks filament potential. Tests circuits, condensers, transformers, etc.

Can be used for all around test purposes.



Pattern No. 57 Voltmeter for testing Radio batteries

It is supplied with three 18 inch leads with sharp pointed prods. Movement parts are all silvered and it is equipped with a zero adjuster, which is standard with all Jewell instruments.

The instrument can be furnished in several scale ranges of which the special radio combination, (0-7.5-150-volts) is the most popular.

Write for our Radio Instrument Catalog No. 15-C

Jewell Electrical Instrument Co.

We Carry a Complete Line of Parts for the Following Circuits:

CLOUGH SUPER

St. James Qualitone Short Wave Browning-Drake Hammarlund Roberts HI-Q

Madison Moore Samson T. C. Victoreen Radio Age Super 9 World's Record Super 8 Aero-Dyne

In writing us SPECIFY just what hook-up you are especially interested in and we will promptly place our prices before you.

WHOLESALE

EWARK ELECTRIC CO.

Nothing but Radio" 226 WEST MADISON STREET TELEPHONE **MAIN 4627**

CHICAGO

ILLINOIS

	M. M. Johnson Co		Raddison Radio Corp
KMO	Love Electric Co	WAPI	Alabama Polytechnic Institute
KMOX	Voice of St. Louis, Mo. 280		American Radio & Research Medford, Mass. 261
KMTR	Echophone Mfg. Co Los Angeles, Calif. 372	WARS	Amateur Radio Specialty Co
	C. B. Juneau Santa Monica, Calif. 238	WASH	Baxter Laundry Co
KNX	Los Angeles Express	WATT	Edison Elec. Illum. (Portable) Boston, Mass. 244
KOA	General Electric CoDenver, Colo. 322	WBAA	Purdue University
KOAC	Oregon Agriculture College Corvallis, Oreg. 280	WBAC	James Milliken University Decatur, Ill. 270
KOB	N. Mex. College of AgricState College, M. Nex. 349	1	Pennsylvania State Police
KOCH	Omaha Central High SchoolOmaha, Neb. 258	WBAL	Consolidated Gas & Power CoBaltimore, Md. 246
KOCW		WBAP	Carter Publication, IncFt. Worth, Tex. 476
KOIL	Mona Motor Oil Co	WBAW	Braid Elec. Co. & Waldrum Drug Co. Nashville, Tenn. 236
KOIN	KOIN, IncPortland, Ore. 319	WBAX	John H. Stenger, JrWilkes-Barre, Pa. 256
KOMO	Birt F. Fisher Seattle, Wash. 306	WBBC	P. J. Testan Brooklyn, N. Y. 250
KOWW	Frank A. Moore Walla Walla, Wash. 285	WBBL	Grace Covenant Presbyterian Church Richmond, Va. 229
KPJM	Wilburn Radio Service	WBBM	Atlass Investment Chicago, Ill. 226
KPO	Hale Bros., Inc	WBBP	Petoskey High SchoolPetoskey, Mich. 238
KPPC	Pasadena Presbyterian ChurchPasadena, Calif. 229	WBBR	People's Pulpit Assoc
KPRC	Houston Printing CoHouston, Texas 297	WBBW	Ruffner Junior High SchoolNorfolk, Va. 222
KPSN	Star-NewsPasadena, Calif. 316	WBBY	
KOW	First Baptist ChurchSan Jose, Calif. 333	WBBZ	C. L. Carrell (Portable), Chicago, Ill. 216
KQV	Doubleday-Hill Electric CoPittsburgh, Pa. 275		Foster & MacDonnell Chicago, Ill. 266
KRAC	Caddo Radio Club	WBES	Bliss Electrical SchoolTakoma Park, Md. 222
KRE	Berkeley Daily GazetteBerkeley, Calif. 256		Arthur Faske Brooklyn, New York 291
KRLD	Dallas Radio Laboratories Dallas, Tex. 357	WRMS	G. J. Schowerer North Bergen, N. J. 224
KRSC	Radio Sales Corp		Baruschrome Corp
KSAC	Kansas State Agricultural College. Manhattan, Kans. 341	WBOO	
KSD	Pulitage Publishing Co. St. Louis Mo. 545		Birmingham Broadcasting Co. Birmingham, Ala. 248
KSEI	Pulitzer Publishing Co	WBRE	
KSL	Broadcasting Association. Pocatello, Idaho 261	WBRL	Baltimore Radio Exchange Wilkes-Barre, Pa. 231
KSMR	Radio Service Corp		Booth Radio Laboratories. Tilton, N. H. 365
	Danta Maria Valley Kalifoad. Santa Maria, Calif. 265	WBRS	Universal Radio Mfg. Co
KSO	Berry Seed Co	WBT	Charlotte Chamber of Commerce Charlotte, N. C. 275
KSOO	Sioux Falls Bdcst. Ass'n. Sioux Falls, S. D. 360	WBZ	Westinghouse Elect. & Mfg. CoSpringfield, Mass. 333
KTAB	Associated BroadcastersOakland, Calif. 303	WBZA	Westinghouse Elect. & Mfg. CoBoston, Mass. 333
KTBI	Bible InstituteLos Angeles, Calif. 294	WCAC	Connecticut Agricultural College Mansfield, Conn. 275
KTBR	M. E. Brown Portland, Ore. 263	WCAD	St. Lawrence University Canton, N. Y. 263
KTHS	New Arlington HotelHot Springs, Ark. 375	WCAE	Kaufman & Baer Co
KTNT	N. Baker	WCAJ	Nebraska Wesleyan University L., Nebr. 254
KTUE	Uhalt Electric Houston, Texas 263	WCAL	St. Olaf CollegeNorthfield, Minn. 337
KTW	First Presbyterian ChurchSeattle, Wash. 454		City of Camden, N. J 337
KUOA	University of Arkansas Fayetteville, Ark. 300	WCAO	Monumental Radio IncBaltimore, Md. 275
	University of Montana Missoula, Mont. 244	WCAR	
KUSD	University of South DakotaVermillion, S. D. 278	WCAT	School of Mines Rapid City, S. Dak. 240
KUT	University of TexasAustin, Texas 231	WCAU	
KVI	Puget Sound Broadcasting CoTacoma, Wash. 242		University of VermontBurlington, Vt. 250
KVOO	Southwestern Sales CorpBristow, Okla. 375	WCAZ	Carthage CollegeCarthage, Ill. 246
	H. F. Parr. Cedar Rapids, Iowa 296	WCBA	Charles W. Heimbach
KWG	Portable Wireless Telegraph CoStockton, Calif. 248	WCBD	Wilbur Glenn Voliva Zion, Ill. 345
KWKC	Wilson Duncan StudiosKansas City, Mo. 236	WCBE	Uhalt Radio Co
	W. G. PattersonKennonwood, La. 312	WCBH	University of Mississippi Oxford, Miss. 242
KWSC	State College of WashingtonPullman, Wash. 349	WCBM	Hotel Chateau Baltimore, Md. 229
KWTC	J. W. HancockSanta Ana, Calif. 261	WCBR	C. H. MessterProvidence, R. I. 234
KWUC	Western Union CollegeLe Mars, Iowa 252	WCBS	H. L. Dewing, PortableBoston, Mass. 242
KWWG	City of BrownsvilleBrownsville, Texas 278	WCCO	Washburn-Crosby Co
	Brott Laboratories Seattle, Wash. 240	WCFL	Chicago Fed. of Labor
KYW	Westinghouse Electric & Mfg. CoChicago, Ill. 535	WCFT	Knights of Pythias HomeTullahoma, Tenn. 252
KZM	Preston D. AllenOakland, Claif. 240	WCGU	C. G. Under Lakewood, N. J. 351
WAAD	Ohio Mechanical Institute	WCLO	C. E. Whitmore
WAAF	Chicago Daily Drovers Journal	WCLS	WCLS IncJoliet, Ill. 214
WAAM	Isaiah R. NelsonNewark, N. J. 263	WCMA	Culver Military AcademyCulver, Ind 258
WAAT	F. V. BremerJersey City, N. J. 235		City of Pensacola, Fla. 222
	Omaha Grain ExchangeOmaha, Nebr. 384		Clinton R. White Chicago, Ill. 416
WABB	Harrisburg Radio Co	WCSH	Henry R. Rines Portland, Maine 500
WABC	Asheville Battery Co	WCSO	Wittenberg CollegeSpringfield, Ohio 248
WABI	1st Universalist Church Bangor, Me. 240		Chester W. Keen
WABO	Hickson Elec. Co., Inc	WCWS	Chas. W. Selene (Portable)Bridgeport, Conn. 232
WABO	Haverford College Radio Club	WCX	Detroit Free PressPontiac, Mich. 517
WABR	Scott High School Toledo, Ohio 263	WDAD	Dad's Auto Accessories, Inc. Nashville, Tenn. 226
	College of Wooster	WDAE	Tampa Daily Times
	Henry B. JoyMt. Clemens, Mich. 246	WDAF	Kansas City Star Kansas City, Mo. 366
	John Magaldi, Jr		J. Laurence Martin
WABZ	Colis Place Baptist Church		Trinity Methodist Church. El Paso, Texas 268
	Allen T. SimmonsAkron, Ohio 258		Radio Equipment Corp
	Albert P. Parfet Port Huron, Mich. 275	WDBE	Gilham Electric Co., Inc
	R. L. Miller Royal Oak, Mich. 275	WDBJ	Richardson Wayland Elec. CorpRoanoke, Va. 229
	Willow Garage, Inc		M. F. Broz. Cleveland, Ohio 227
	A. H. Grebe	WDBO	Rollins College
WAIT	A. H. Waite & CoTaunton, Mass. 229	WDBZ	Kingston Radio Club
WAIU	American Insurance Union	WDEL	Wilmington Elec. Specialty CoWilmington, Del. 266


Winsdor Wall or Table Type Cone Speaker Amazes Radio World



The latest model Windsor Cone Loudspeaker has astonished the world of radio. In convenience, quality of reception, and extremely low price, it far surpasses anything yet offered. The cone is 22 inches in diameter and is mounted on a sounding board which, in turn, is supported by an easel back. It can be hung up on the wall, as in the picture above, or stood upon any flat surface as shown in the picture below. It contains the famous Windsor loudspeaker unit noted for the extreme clarity and fidelity of reproduction.



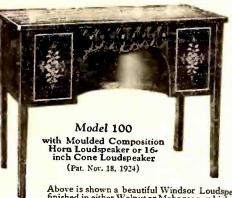
Model 302 (Shown below)
With Moulded Composition Horn Loudspeaker and 18-inch Cone Loudspeaker.



is combined both the Windsor Moulded Composition Horn Loudspeaker and the 18-in. Windsor Cone Loudspeaker. The top is 30 in. x 17 in. and stands 29 in. high. Plenty of battery and equipment space is provided by large shelf in rear. Price, finished in Mahogany or Walnut (West of Rockies, \$55)



This is the Fastest Selling Line of Loudspeakers and Loudspeaker Consoles in the Radio World Today



The quality of radio reception made possible by Windsor Cone and Horn Loudspeakers and Loudspeaker Consoles so far surpasses anything heard heretofore that it amazes and delights every radio enthusiast. The Windsor Line is so complete that everyone can find in it a loudspeaker, loudspeaker table, or loudspeaker console exactly to fit their particular needs.

Above is shown a beautiful Windsor Loudspeaker Console, finished in either Walnut or Mahogany, which provides ample space on top for any radio set. The battery shelf beneath will accommodate all necessary equipment. Equipped with either Moulded Composition Horn or 16-inch Cone Loudspeaker. Size: 38 in. x 18 in., and 29 in. high. Price (West of Rockies, \$42.50)

To the right is shown the newest Windsor Loudspeaker Console. It is equipped with a 22-inch Cone Loudspeaker and cabinet suitable for 7-inch radio panels up to 26 inches in length. Battery shelf provides ample space for all equipment. Beautifully finished in either Walnut or Mahogany. Price (without receiving set) . . \$4400 (West of Rockies, \$52.00)

Note to Dealers: Write or wire today for details of the highly profitable Windsor line.

Electrical Department

(Pat. Applied For) Model 1000 with 22-inch Cone Loudspeaker


WINDSOR FURNITURE COMPANY

1416 Carroll Avenue •

CHICAGO, ILLINOIS

Los Angeles Branch—917 Maple Avenue

	Dr. George W. Young		C. L. Carrell (Portable) Chicago, Ill. 216
WDOD	Chattanooga Radio Co., IncChattanooga, Tenn. 256	WHBN	
WDRC	Doolittle Radio Corp. New Haven, Conn. 268	WHBP	Johnstown Automobile CoJohnstown, Pa. 256
WDWF	Dutee Wilcox Flint, Inc	WHBQ	
WDWM	Radio Industries Broadcast Co Newark, N. J. 280	WHBU	Riviera Theatre & Bing's ClothingAnderson, Ind. 219
	DXL Radio CorpDetroit, Mich. 297	WHBW	D. R. Kienzle
WDZ	J. L. Bush Tuscola, Ill. 278		St. Norbert's College
WEAF	National Broadcasting CoNew York, N. Y. 491	WHDI	W. H. Dunwoody InstituteMinneapolis, Minn. 278
WEAI	Cornell UniversityIthaca, N. Y. 254	WHEC	Hickson Electric Co., IncRochester, N. Y. 258
WEAM	Bor. of N. PlainfieldNorth Plainfield, N. J. 261	WHFC	Hotel Flanders
WEAN	The Shepard Co	WHK	The Radio Air Service Corp
WEAO	Ohio State UniversityColumbus, Ohio 294	WHN	George Schubel
WEAR	Willard Storage Battery CoCleveland, Ohio 389	WHO	Banker's Life Co Des Moines, Ia. 526
WEAU	Davidson Bros. Co	WHOG	
WEBC	Walter Cecil Bridges Superior, Wis. 242	WHT	Radiophone Broadcasting CorpDeerfield, Ill. 238
WEBH	Edgewater Beach Hotel	WIAD	Howard R. Miller Philadelphia, Pa. 250
WEBJ	Third Avenue Railway CoNew York, N. Y. 273	WIAS	Home Electric CoBurlington, Iowa 254
WEBL	R. C. A. Show (Portable)New York, N. Y. 226	WIBA	Capital Times-Strand Theatre Madison, Wis. 236
WEBO	Tate Radio Corp	WIBG	St. Paul's Protestant E. Church Elkins Park, Pa. 222
WEBR	H. H. Howell Buffalo, N. Y. 244	WIBH	Elite-Radio Stores
WEBW		WIBI	Frederick B. Zittell, Jr. Flushing, L. I., N. Y. 219
	Beloit College Beloit, Wis. 268	WIBJ	
WEBZ	Savannah Radio CorpSavannah, Ga. 263		C. L. Carrell (Portable) Chicago, Ill. 216
WEDC	E. Denemark Station Chicago, Ill. 250	WIBM	Billy Maine (Portable) Chicago, Ill. 216
WEEI	The Edison Elec. Illuminating CoBoston, Mass. 349	WIBO	Nelson Brothers
WEHS	Oliver G. Fordham. Evanston, Ill. 203	WIBR	Thurman A. Owings
	Emanuel Missionary CollegeBerrien Springs, Mich. 316	WIBS	T. F. Hunter
WENR	All-American Radio Corp. Chicago, Ill. 266	WIBU	The Electric Farm
WEPS	R. G. MathesonGloucester, Mass. 295	WIBW	Dr. L. L. Dill Logansport, Ind. 220
WEW	St. Louis University	WIBX	WIBX, IncUtica, N. Y. 234
WFAA	Dallas News & Dallas Journal	WIBZ	A. D. Trum Montgomery, Ala. 231
WFAM	Times Publishing CoSt. Cloud, Minn. 273	WICC	Bridgeport Bdcst. Stations Bridgeport, Conn. 285
WFAV	University of NebraskaLincoln, Neb. 270	WIL	Benson Radio Co
WFBC	First Baptist Church Knoxville, Tenn. 255	WIOD	Earl G. Fisher Co
WFBE	Garfield Place Hotel Co	WIP	Gimbel Bros. Philadelphia, Pa. 508
WFBG	The Wm. F. Gable Co	WJAD	Jackson's Radio Eng. LaboratoriesWcao, Texas. 353
WFBJ	St. John's University	WJAF	J. S. Fenberg Ferndsle, Mich. 407
WFBL	The Onondaga Co	WJAG	Norfolk Daily News Norfolk, Neb. 270
WFBM	Merchants Heat & Light Co	WJAK	Kokomo Tribune
WFBR	Fifth Infantry National GuardBaltimore, Md. 254	WJAM	
WFBZ	Knox College	WJAR	The Outlet Co. Providence, R. I. 306
WFCI	Frank Crook, Inc	WJAS	Pittsburgh Radio Supply House Pittsburgh, Pa. 275
		WJAX	
WFDF	F. D. Fallain Flint, Mich. 234	WJAZ	City of Jacksonville Jacksonville, Fla. 337
WFI WFKB	Strawbridge and Clothier		American Bdcast Corp
	Vesta Battery Corp	WJBA	D. H. Lentz, Jr. Joliet, Ill. 207
WFRL	Flatbush Radio Labs. Brooklyn, N. Y. 330	WJBB	Financial Journal St. Petersburg, Fla. 254
WGAL	Lancaster Elec. Supply & Const. CoLancaster, Pa. 248	WJBC	Hummer Furniture Co
	H. H. Carman Freeport, N. Y. 244	WJBI	Robert S. Johnson
WGBG	First Baptist Church	WJBK	E. F. Goodwin Ypsilanti, Mich. 233
WGBF	Fink Furniture Co. Evansville, Ind. 236	WJBL	Win. Gushard Dry Goods Co
	Scranton Broadcasters, Inc	WJBO	Valdemar Jensen
	G. S. Ives Marshfield, Wis. 229	WJBR	Omro Drug Stores Omro, Wis. 227
WGBS	Gimbel Brothers	WJBT	John S. Boyd. Chicago, Ill. 468
WGBU	Florida Cities Finance CoFulford By-The-Sea, Fla. 278	WJBU	Bucknell UniversityLewisburg, Pa. 211
WGBX	University of MaineOrono, Me. 234	WJBV	Union Course LaboratoriesWoodhaven, N. Y. 288
WGCP	May Radio Broadcast CorpNewark, N. J. 252	WJBW	C. Carlson, JrNew Orleans, La. 270
WGES	Oak Leaves Broadcasting Corp. Chicago, Ill. 316	WJBY	Electric Construction Co
WGHB	Fort Harrison Hotel	WJBZ	Roland G. Palmer
WGHP	G. H. Phelps	WJJD	Supreme Lodge, L. O. of MooseMooseheart, Ill. 370
WGM	Verne and Elton Spencer	WJR	Jewett Radio & Phonograph CoPontiac, Mich. 517
WGMU	A. H. Grebe & Co. (Portable) New York 236	WJUG	U. B. Ross
WGN	The Tribune Chicago, Ill. 303	WJY	Radio Corp. of AmericaNew York, N. Y. 405
WGR	Federal T. and T. CoBuffalo, N. Y. 319	WJZ	Radio Corp. of America Bound Brook, N. J. 454
WGST	Georgia School of TechnologyAtlanta, Ga. 270	WKAF	
WGWB	Radiocast Corporation Milwaukee, Wis. 384	WKAQ	m 4 0 4 m 44
WGY	General Elec. Co		Michigan State College East Lansing, Mich. 286
WHA	University of Wisconsin Madison, Wis. 535	WKAV	Laconia Radio Club Laconia, N. H. 422
WHAD	Marquette University Milwaukee, Wis. 275		Arrow Battery Co
	Eastman School of Music		
		WKBB	
	W. H. Taylor Finance Corp	WKBC	
	F. D. Cooks Sons. Atlantic City, N. J. 275	WKBE	
WHAS	Courier-Journal & Louisville Times. Louisville, Ky. 400	WKBF	
WHAZ	Rensselaer Polytechnic InstituteTroy, N. Y. 379		C. L. Carrell (Portable)
WHB	Sweeney School Co		Callaway Music CoLaCrosse, Wis. 250
WHBA	C. C. Shaffer Oil City, Pa. 250	WKBI	
WHBC	Rev. E. P. Graham. Canton, Ohio 254	WKBJ	
WHBD	Chamber of CommerceBellefontaine, Ohio 222	WKBL	Monrona Radio Mfg. CoMonroe, Mich. 252
WHBF	Beardsley Specialty CompanyRock Island, Ill. 222		I J. W. Jones
WHBG	- 4 - 44		Camith Corporation
	C. L. Carrell (Portable)	WKBP	
,,,,,,,,,,,,,,,,,,,,,,,,,,,,,,,,,,,,,,,	Chicago, Ill. 210	WEDI	Diquirer and revolution Dattie Cleek, Willia 203



Purebred Poultry FOR SALE

PUREBRED Barron strain White Leg-PUREBRED Barron strain White Leghorn pullets ready to lay, \$1.25 each. Owens strain Rhode Island Reds pullets ready to lay, \$1.40 each. Thompsons strain Barred Rock pullets ready to lay \$1.40 each. Brown Leghorn pullets of the everlay strain ready to lay, \$1.35 each. Sheppard strain Ancona pullets ready to lay, \$1.35 each. Young cock birds ready for service any breed listed above \$2 each. Baby chicks, one day old of any breed listed above \$11 hundred. All purebred stock.

We pay postage charges on all baby chicks, and express charges on pullets in los of one dozen or more. Lots of less than one dozen pullets, customer pays express. Orders booked now for baby chicks for shipment any date in Winter, Spring or Summer.

Must be paid for in full before shipment.

FULGHUM HATCHERY

Freeburg

Illinois



Atmosphere of Mars Believed Dust-Filled

RECENT studies of the planet Mars have led to no recent pronouncements of importance. Several observers report further changes in the appearance of dark or bright areas on the planet's surface but such changes have been observed often before and yield no new There has been information. published in Germany, however, a new paper discussing photographs made of Mars two years ago. Dr. B. G. Fessenkoff, the Russian scientist who made this study, believes the Martian atmosphere to be extremely dusty, probably as much so as the air of a terrestrial desert during a sand storm. This is the most probable explanation, he believes, of the different appearance of the planet as photographed by red light and by violet light. Continual dust storms on Mars probably would not interfere with the existence of life there, although it would make things rather uncomfortable for creatures organized as we are; which the Martians, if they exist at all, probably are The two planets reached their closest approach for many years on October 27 and are now slowly drawing apart.




Jinks: "Come on in and hour dio. They're broadcasting a church radio.

Binks (of Scotch descent) they taken up the collection yet?"


MALE HELP
Firemen, Brakemen, Baggagemen, (white or colored), sleeping car, train porters (colored), \$150-\$250 monthly. Experience unnecessary. 278 Railway Bureau. East St. Louis, III.

RADIO'S LEADING **PUBLICATIONS**



The CITIZEN'S RADIO CALL BOOK is Radio's Greatest Publication. Circulation 300,000. Contains all the latest information of construction so simply told anyone can build superheterodynes as easily as laboratory men. Large rotogravure section contains beautiful photos of leading station announcers and entertainers. Also contains the most complete list of the World's broadcasting stations—every one—their transmitting schedules, wave lengths. casting stations—every one—their transmitting schedules, wave lengths, slogan and plenty of space under each to log that station for future reference. Really Radio's Greatest Publication. You'll be delighted.

Price only 50 cents postpaid.



The CITIZEN'S RADIO AMATEUR CALL BOOK is an international list of call letters, names and addresses of the World's amateur transmitters—ARRL official traffic relay stations list. Compiled from official sources and the most authentic list obtainable anywhere. Remember, the whole World—U. S., Canada, England, Australia, France, Germany, etc. The whole international list. Also commercial ship and land stations. Price only 75 cents postpaid. If you are unable to obtain either of the above mentioned publications from your news dealer or radio store, they will be sent postpaid upon receipt of the amount in U. S. stamps, coin, check or P. O. money order.

Citizens Radio Call Book 608 S. Dearborn St.
Illinois

Chicago

WKBQ	Starlight Amusement ParkNew York, N. Y. 285	WODA	O'Dea Temple of MusicPaterson, N. J. 391
	C. J. HeiserAuburn, N. Y. 225	WOI	Iowa State College
	P. M. Nelson	WOK	Neutrowound Radio Mfg. Co
WKBT	First Baptist ChurchNew Orleans, La. 252	WOKO	Harold E. Smith Peekskill, N. Y. 232
WKBV	Knox Battery and Electric CoBrookville, Ind. 236	WOMT	Mikado Theater
WKRW	Churchill Evang. Ass'n	WOO	John WanamakerPhiladelphia, Pa. 508
		WOOD	Grand Rapids Radio Co
	Fernwood Wuick (portable) Danville, Pa. 220	WOOD	Unity School
	K. L. Ashbacker Ludington, Mich. 256	1	Unity School Kansas City, Mo. 278
	Edward A. Dato	WOR	L. Bamberger and CoNewark, N. J. 405
WKJC	Kirk Johnson & CoLancaster, Pa. 258	WORD	People's Pulpit Assn
	Kodel Radio CorpCincinnati, Ohio 422	wos	State Market BureauJefferson City, Mo. 441
WKY	Hull and RichardsOklahoma City, Okla. 275	wowo	Main Auto Supply CoFort Wayne, Ind. 227
WLAC	Life & Casualty Ins. Co	WPAK	N. D. Ag. College
WLAL	First Christian ChurchTulsa, Okla. 250	WPAP	(See WQAO)
WLAP	Wm. V. Jordan Louisville, Ky. 275	WPCC	North Shore Cong. Church
WLB	University of Minnesota	WPCH	Concourse Radio Corp
WLBC	D. A. Burton	WPDQ	H. L. Turner Buffalo, N. Y. 205
WLBE	J. H. Fruitman Brooklyn, N. Y. 231	WPG	The Municipality of Atlantic City. Atlantic City, N. J. 300
WLBF	E. L. Dillard	WPRC	Wilson Printing & Radio Co
WLBL	Wisconsin Dept. of MarketsStevens Point, Wis. 278	WPSC	Pennsylvania State College
WLIB	Liberty Weekly, Inc		Hornes A Pools Ir
WLIT	Lit Bros. Philadelphia, Pa. 394	WOAE	Horace A. Beale, Jr
WLS	Sears Roebuck & Co	1 2	Floritrical Faviament Co. Microi Ele 295
WLSL	Lincoln Studios		Electrical Equipment Co. Miami, Fla. 285
	Lincoln StudiosCranston, R. 1. 441		Scranton Times Scranton, Pa. 250
WLTS	Lane Technical High School Chicago, Ill. 258		Calvary Baptist Church Cliffside, N. J. 361
WLW	Crosley Radio Corp	WQJ	Calument Rainbo Broadcasting CoChicago, Ill. 447
	Paulist Fathers	WRAF	The Radio Club (Inc.) LaPorte, Ind. 224
	C. B. Meredith Casenovia, N. Y. 275	WRAH	S. N. Read Providence, R. I. 235
	Round Hills Radio CorpDartmouth, Mass. 441		Economy Light Col. Escanaba, Mich. 256
WMAK	Norton LaboratoriesLockport, N. Y. 266		Lombard College
	M. A. LeeseWashington, D. C. 294		Antioch College Yellow Springs, Ohio 263
	Haskett Radio Station Columbus, Ohio 278		Avenue Radio & Electric Shop
WMAQ	Chicago Daily News	WRAX	Beracah Church, IncPhiladelphia, Pa. 268
WMAY	Kingshighway Presbyterian ChurchSt. Louis, Mo. 248	WRBC	Immanuel Lutheran ChurchValparaiso, Ind. 278
WMAZ	Mercer University Macon, Ga. 261	WRC	Radio Corp. of America
WMBB	American Bond & Mortgage Co	WRCO	Wayne Radio Co
WMBC	Michigan Broadcasting Co., Inc Detroit, Mich. 256	WREC	Wooten's Radio Shop
WMBF	Fleetwood Hotel Corp	WREO	Reo Motor Car CoLansing, Mich. 285
WMBI	Moody Bible Institute	WRES	H. L. Sawyer
WMC	Commercial Pub. Co	WRHF	
WMCA	Greely Sq. Hotel Co	WRHM	Rosedale Hospital, IncMinneapolis, Minn. 252
WMRJ	Peter J. Prinz. Jamaica, N. Y. 227	WRK	Doron Bros. Hamilton, Ohio 270
WMSG	Madison Sq. Gard. Bdcast. Corp. New York, N. Y. 302	WRM	University of Illinois
WNAB	Shepard Stores	WRMU	A. H. Grebe & Co., IncMotor Yacht "MU-1" 236
WNAC	Shepard Stores Boston, Mass. 430	WRNY	
WNAD	University of Oklahoma Norman, Okla. 254	WRR	City of Dallas, Tex. 246
	Omaha Central High School	WRST	Radiotel Mfg. Co., Inc. Bay Shore, N. Y. 216
WNAT	Lenning Brothers CoPhiladelphia, Pa. 250	WRVA	Larus & Brother Co., Inc. Richmond, Va. 256
WNAX	Dakota Radio Apparatus Co	WSAI	United States Playing Card Co,Cincinnati, Ohio 326
WNBH	New Bedford HotelNew Bedford, Mass. 248	WSAJ	Grove City College
WNJ	Herman Lubinsky Newark, N. J. 350	WSAN	Allentown Call Publishing Co. IncAllentown, Pa. 229
	Peoples Tel. & Tel. Co	WSAR	Daughy & Welch Electrical Co. Fall River, Mass. 254
WNRC	W. B. Nelson	WSAV	Clifford W. Vick Houston, Tex. 248
WNYC	Dept. of Plants & StructuresNew York, N. Y. 526		Zenith Radio Corp. (Portable)
WOAI	Southern Equipment Co	WSAX	
WOAN		WSAZ	Chase Electric Shop
	J. D. VaughnLawrenceburg, Tenn. 283	WSB	Atlanta Journal Atlanta, Ga. 428
WOAV	Woodman of the World Omaha, Nebr. 526	WSBC	World Battery Co
WODD	Franklyn J. Wolff	WSBF	Stix Baer & Fuller
WOCB	Longacre Eng. & Const. Co	WSBT	South Bend Tribune
	Orlando Broadcasting Co	WSDA	Seventh Day Adventist ChurchNew York, N. Y. 263
WOCI	Palmer School of ChiropracticDavenport, Iowa 484	WSKC	World's Star Knitting Co
WOCL	A. D. NewtonJamestown, N. Y. 275	WSM	Nashville Life & Accident Ins. CoNashville, Tenn. 283

RADIO We want to hear from hard-hitting radio dealers operating live-wire stores who want to make the best jobber connection in America.

DEALERS

Our eight big warehouses furnish you with the finest products in radio. And we ship fast.

WANTED

Write today on your letterhead for big catalog of nationally advertised lines. Ask for L 1009

WAKEM & McLAUGHLIN, Inc. 225 E. ILLINOIS STREET, CHICAGO, ILL.

FIVE TUBE RADIO \$2500

AGENTS WANTED BIG COMMISSION

Demonstrating agent wanted; every county. Exclusive to right man. Sell what public wants—five tube, long distance, loud speaker radio with single dial control. Price within reach of all, \$25,00 retail; liberal discount to agents. Sell in spare time—evenings. Noselling or radio experience necessary. Territory going fast. 100 page Radio Book FREE. Write today—don't delay. C. S. FISCHER, 122 W. Austin Ave., Chicago

RADIO-RADIO-RADIO

The latest and best is here, no alibis, no excuses, actual results only. New features afford advantages that are not to be had in any of the other types of cabinets. The latest 6 tube set, gives everything necessary to the fullest enjoyment of all there is in RADIO. Owners are delighted, Agents crowded with orders, Factory working over time, it is a winner.

Write to

New Idea Radio, 1046 N. Western Ave., Chicago, Ill.

Speed of Light Is Now Accurately Determined

T THE meeting of the National Academy of Sciences, at Philadelphia, November 8, Professor Albert A. Michelson, recognized dean of American physicists and professor at the University of Chicago, announced the most accurate figure ever obtained for the speed of light through space or in a vacuum. The figure previously accepted by scientists for this speed was 186,-326 miles per second. As the result of a three-year investigation carried out on top of two mountains in California, Professor Michelson has corrected this figure slightly. The new figure for the speed of light is 186,284 miles per second.

The final measurement of this value was accomplished by means of a rapidly-revolving sixteeneach of its sixteen sides. A ray of light from a powerful arc lamp was focused on this revolving mirror-sided block, so that the succession of light flashes reflected as each mirror passed by was sent out of the laboratory on Mount Wilson and off toward another mountain top twenty-two miles away. On this other mountain top was a stationary mirror which reflected these light flashes back again to their original sources.

While the light was on its journey to the distant mountain-top and return, the revolving set of mirrors at the source moved slightly, due to the rotation of the mirror-sided block. Accordingly the light flash returning from the distant mountain was not received on the same mirrorface from which it departed, but on the next face; this next face having been brought into line by the rotation of the mirror-faced block. The speed of rotation of this block could be altered by means of a throttle controlling the compressed air turbine which drove the block. By adjusting this speed so that the second mirror-face came to occupy for the returning light ray exactly the same position that the preceding mirror-face had occupied when the ray departed, it was possible

for Professor Michelson to calculate the length of time (a little less than one four-thousandths of a second) that the light-flash had been on the way to the distant mountain-top and return. In order to make this calculation, the speed of rotation of the mirrorfaced block was measured accurately. Also, the United States Government engineers carried out a special and extremely accurate survey to determine the exact distance between the laboratory on Mount Wilson and the distant mirror.

TO the layman, and even to L some scientists, it may seem remarkable that so much labor and money should be expended on a single scientific experiment, especially when the only result expected from that experiment was the attaining of a slightly greater precision for a figure alsided block having mirrors on ready known with a considerable accuracy. That the experiment was considered worth doing and important is due to the fact that the speed of light in space is felt by physicists to be the most fundamental of all of the constants of nature. This speed enters importantly into the calculations of the Einstein theory as well as into practically all modern theories of the nature of matter, of energy and of the uniDEPENDABLE RADIO EQUIPMENT

TRANSMITTING **APPARATUS**

A Complete Stock at "CHIRAD"

IN addition to our regular broadcast apparatus we carry a very good stock of transformers, chokes, grid leaks, high test condensers, etc., for transmitting purposes.

New Catalog Now Ready

Dealers and set builders, write for our new catalog and special discounts. Please address us on your business letterhead.

CHICAGO RADIO APPARATUS COMPANY 415 South Dearborn St., Chicago

CHIRAD-RADIO-CHIRAD

THE PERFECT POTENTIOMETER


Uses graphite disc resistors which are noiseless and not affected by atmos-pheric conditions. Metal parts are nickel plated. One hole mounting. Finish and knob match Bradleystat. Made in 200 and 400 ohm 200 an ratings.



Allen-Bradley Co.

Electric Controlling Apparatus 289 Greenfield Avenue Milwaukee, Wis. 289 Greentiela Avenue

_164-PAGE RADIO GUIDE Everything for the Experimenter



Everything for the Experimenter

Something new has happened in the radio world. The revolution that has taken place in radio is a silent one, but nevertheless a decided one. The changes are really radical, even though they have not been heralded from the housetops. Hook-ups that are the last word in long range, selectivity and tone clarity can now be built by anyone, so simple are these newer ideas. One dial control, one condenser, one changeable coil, with from four to six tubes, the most simple hook-ups imaginable, will give you radio reception such as you have only dreamed of but never heretofore realized. All these and more are available to you at tremendous savings in the new Barawik Catalog and Guide. A new amateur section, directed by F. J. Marco, 9ZA, will appeal to all fans.

Send the Coupon for Free Copy Today-Now!

You need this book before you spend another cent on radio. Just mail the coupon and free cony will be sent you. Also please include name of a friend interested in radio to whom we can send

540-544 Monroe Street CHICAGO, U.S.A.

MAIL THIS COUPON NOW---FOR FREE COPY!

YOUR NAME. ADDRESS FRIEND ADDRESS

*Crysta	1 Control								7
KDK.	Pittsburgh, Pa.*			2XAF	Schenect			9143	32.79
2XK		K.C. N	Meters 65.16	KDKA	Pittsburg			K.C. 5100	Meters 58.79
	S	Short Wave	Pho	ne Bro	padcastin	g			
Lyons.	550 Paris (Eiff	el Tower)2	2,650 [Paris		1,780	Paris		458
			Fra	nce					
2BE	Belfast	6BN Bourne	nouth	l	386	2BD	Aberdeen		495
5IT 5WA	Birmingham 479 Cardiff 353				390	5SC	Glasgow		422
2LO	London 365				1600	2ZY 5NO			
				Brita					
2013	Oben Solutionalism and Est								
20K 20L	M. G. VelezHavana 360 Oscar ColladoHavana 257	6JK F. H.	Jones.	T	uinucu 340	8BY	A. Ravelo	Santiago de Ci	uba 250
2BY	F. W. Borton	6VY Jose G	andux	eCie	nfuegos 260	7SR	S. Rionda	Central E	lia 350
PWX	Cuban Telephone CoHavana 400				atanzas 200	6KW	F. H. Jones	Tuinu	ıcu 272
		Repul	blic	of C	uba				
CYB	Mexico City 380					CLE	Mexico City.		350
OY7D	Mexico City	Repub				CZE	Marico City		350
				of Ma	vico				
CHYC	Edmonton Journal			CNRW				Winnipeg, M	
CHXC				CNRV				Vancouver, B.	
CHUC	International Bible Ass'n	Saskatoon, Sask.	329	CNRS				Toronto, O	
CHNC				CNRR			-	Regina, Sa	
CHCS	The Hamilton Spectator			CNRO	Canadian Na	ational R	ailways	Ottawa, O	nt. 435
CHCM	Riley & McCormack (Ltd.)	Calgary <mark>, Alta.</mark>	434	CNRM	Canadian Na	ational R	ailways	Montreal, Q	ue. 411
CHBC	The Calgary Albertan			CNRC				Calgary, Al Edmonton, Al	
CFYC	Westminster Trust CoV			CNRA				Moncton, N.	
CFRC	Queens University	Kingston, Ont.	450	CKY	Manitoba To	el. Systen	L	Winnipeg, Ma	an. 384
CFQC	The Electric Shop (Ltd.)			CKOC				Hamilton, O	
CFKC	Henry Birks & Sons			CKLC				Calgary, Al Toronto, O	
CFCU	The Jack Elliott (Ltd.)	Hamilton, Ont.	341	CKFC	First Congre	gational (Church	.Vancouver, B.	C. 411
CFCT	Victoria City Temple			CKCX				Calgary, Al	
CFCN CFCR	W. W. Grant (Ltd.)			CKCL				Toror Ottawa, O	
CFCK	Radio Supply Co			CKCK				Regina, Sas	
CFCH	Abitibi Power & Paper Co. (Ltd.) Ir	oquois Fa <mark>lls, Ont.</mark>	500	CKCD	Vancouver D	aily Prov	ince	.Vancouver, B.	C. 397
CFCA CFCF	Toronto Star Pub. & Prtg. Co			CKAC				London, Or Montreal, Qu	
CFAC	Calgary Herald			CJCL	A. Couture			Montreal, Q	ue. 279
		Domini	ion	of Ca	nada				
WTAC	Worcester Telegram			WWRL		adio Labs		.Woodside, N.	Y. 258
WTAL	Robt E. Compton	Carthage, Ill.	236	WWL	Loyola Univ	ersity		New Orleans, I	.a. 275
WS YI WTAE				WWAE WWJ				Plainfield, 1 s) Detroit, Mic	
WSWS				WTRC	20th Dist. R	epublican	Club	New York, N.	Y. 240
WSVS	Seneca Vocational School			WTIC	Travelers Ins	surance C	0	Hartford, Con	n. 476
WSSH WSUI		Iowa City, Iowa		WTAX				Streator, lambertville, N.	
WSRC				WTAW				ollege Sta., Tex	
WSOE				WTAR				Norfolk, V	
	I Shattuck Music House			WTAM WTAQ				Cleveland, Ol Eau Claire, W	
	Saenger Amuse. Co. & Maison B. Co.			WTAL				Toledo, Oh	
			7				•		

RADIO AGE SUBSCRIPTION BLANK

Radio Age, Inc. 500 North Dearborn Street, Chicago

\$2.50 A YEAR

Only a Few 1926 Annuals Left Get Yours for a Dollar Bill

CLASSIFIED ADVERTISEMENTS

If you have anything to buy or sell, don't overlook RADIO AGE'S classified advertisements.

The classified advertising rates are but five cents per word for a single insertion. Liberal discounts are allowed on three, six and twelve-time insertions, making rate of 4 1-2, 4 and 3 cents a word per insertion respectively. Unless placed through an accredited advertising agency, cash should accompany all orders. Name and address must be included at foregoing rates. Minimum contract charge \$1.00.

All classified ads for the February issue must be sent in by December 25.

AGENTS WANTED

WANTED, AN ACTIVE MAN TO TAKE ORDERS for Hardy fruit trees, berry bushes, evergreens, flowering shrubs and roses. Liberal commission. Free replacement. Sales Instruction and outfit free. Sherman Nursery Company, attention Mr. Smith, Charles City, Inva.

Gold Wave Aerial. Greatest Side Line out. Guaranteed to bring in more stations—gives pre-ter distance and selectivity. Reduces static to a minimum. Sells oil dealers handling radio. Unlimited field. Big commissions and re-orders. Luxem and Davis Mfg. Co., 6231 Broadway, Dept. 61. Chicago.

MAN in each town to plate auto parts, reflectors, bath fixtures. sliver mirrors, refinish beds, chandellers by new method; \$10 daily; no capital or experience redulred; outfits furnished; write today. Gunmetal Company, Avenue J, Decatur, Illinois.

SEL'S for \$9.75. Prints ad on wrapping paper, envelopes, etc. \$1.00 commission. Send loc for sample work. Automatic Ad-Stamper, Joplin, Mo.

AUTOMOBILE ACCESSORIES

FREE CIRCULAR—INSTANT COLD WEATHER starting for Ford, Chevrolet and Star owners—P. O. Box 1523-E, Denver, Colorado.

BOOKS AND MAGAZINES

What could be better than magazine subscriptions for gifts. Send stamp for our special list of subscription bargains. Midland Products, Dept. R. A., 524 Courtland Ave., Park Ridge, Illinois.

Twentleth Century Book of Receipts, Formulas and processes, an 807 cloth bound book containing 10,000 proven formulas for the manufacturer, workshop, laboratory, office and home. Sent prepaid upon receipt of \$4.00. Send stamp for our 48 pare cataing of 1-fect and best practical, scientific mechanical and Industrial books. Midland Products Co., Dept. RA, 524 Courtland Ave., Park Ridge, III.

BUSINESS OPPORTUNITIES

PECAN-Drange-Fig Groves "On the Gulf". Monthly payments. Guaranteed care. Big, quick returns. Sub-urban Orchards, Dept. R, Biloxi, Mississippi.

LAND FREE If planted to bananas. Bananas bear a full crop the second year. \$5.00 monthly will plant five acres, which should pay \$1,500 profit annually. Reliable Companies will cuttivate and market your bananas for I-3. Bananas ripen every day and you get your check every 90 days. For particulars address National Development Company, Empire Bullding, Block 135, Pittsburgh, Pennsylvania.

CODE

DO YOU WANT TO MEMORIZE THE WIRELESS TELEGRAPH CODE? THE CORYDON SNYDER CODE METHOD IS EASIEST, QUICKEST. PATENTED. Send loc coin for complete method to Corydon Snyder. 1243 Rosemont Avenue, Chicago, Illinois.

COLLECTIONS

Three Collection Letters That Actually Collect: Product, 23 years' experience, \$1.75. Address J. A. Hillsman, Lynchburg, Virginia.

DOGS

BEAUTIFUL REGISTERED BULL PUPS \$15. Bull-dogs, 501 Rockwood, Dallas, Texas.

MISCELLANEOUS

FOR SALE: WATCHMAKER'S LATHE at a bargaln. R. Jaegermann, 5815 Easton Ave., St. Louis, Missouri.

PERSONAL

LONELY HEARTS: Exchange letters; make Interesting new friends in our jolly club. Particulars free. Eva Moore, Box 908, Jacksonville. Florida.

RHEUMATISM, NEURITIS—WHY SUFFER? Guaranteed complete treatment mailed, postpaid \$1.50. Persons Pronounced Incurable should try. This Remedy gets you results or money refunded. Square dealing. Write PROF. GUHA. BDX R-166, HUNTINGTON. IND.

RADIO

Build the Quadraformer Super VI. A real five tube set. Genuine Essential Kit. \$17.50 including instructions. Booklet 25c. Literature on request. R. P. Tomamichel, 2244 Seminary Avenue, Chicago, Illinois.

TRDUBLE-SHOOTING. Do you know the key to the knowledge of any electrical circuit? You can find correct answer in a booklet written by nationally known authorities on Radio and Electricity. Ask your radio dealer for "Practical Guide for Every Radio Builder and Owner" or Send loc to-day to Universal Test Equipment Co., 2939 N. Oakley Ave., Chicago, III. Sold at all news stands in the city of Chicago.

Buyers Service for Readers of Radio Age. I will buy for you standard radio merchandise if you cannot obtain same in your locality. Remit list price of articles wanted, and if same are not obtainable by me I will make refund. R. P. Tomamichel, 2244 Seminary Ave., Chicago, Illinois.

EXPERIMENTERS. Complete Chemical Apparatus and Radio Catalog. 1000 illustrations. Price 25c; refunded on 55.00 order. Laboratory Materials Company, 646 East 71st Street. Chicago.

Guaranteed tubes, 199 and 201A types \$1.00 each. \$7.50 units to make a loud speaker of your Phonograph only \$2.49, \$4.00 list head phones going at \$1.60. This is real value, a standard make 3 tube set with long range and lots of volume for \$8.95. (less accessories), while they last. \$12.00 loud speakers with genuine Bakelite Bell at \$6.95. Write for our prices before you buy your radio parts. Outlet Sales, 112 Calvert Ave., Detroit, Michigan.

Do you want to build a real radio set at low cost? The circuit of the Web Wonder Four Is just out, send stamp for full particulars, Web Radio Co., Box 849, Chicago, III. Dept. B. P.

RADIO TROUBLES OVER. Hoff's trouble finder locates, explains Remedy. 103 radio aliments. Particulars free. Smith, 516 Main, St. John, N. B.

IVORY RADIO PANEL beats them all. Write for FREE Sample. Ivorylite Radio Panel Co., 3222 Ave. F, Fort Worth, Texas.

A new circuit just out, something different. Send 2 cent stamp for information how to build your own set. Web Radio Company, Box 849, Chicago, III.

Want to dispose of my Kennedy Universal Receiver type 110 and two stage Amplifier type 525. Excellent condition guaranteed. No reasonable offer refused. K. F. Oerlein, 2943 Cambridge St., Philadelphia, Pa.

ATTENTION SET BUILDERS. Increase efficiency and selectivity by installing set of binocular type radio frequency coils. Set Builders use extensively. Set of three \$6.45. Money-saving price list mailed upon request. All articles sold on money back guarantee. Midwest Radio Supply, Dept. C., Box 222, Racine, Wisconsin.

Radio Books—Construction of a modern Super Heterodyne Type Receiver including Testing and Doeration \$1.00; Henley's 222 Radio Circuit Designs, 267 pages \$1.00; The ABC of Vacuum Tubes used in Radio Reception 132 pages, 75 cents; Henley's Workable Radio Receivers 196 pages \$1.00; Experimental Wireless Stations

392 pages \$2.00: Wireless Telegraphy and Telephony Simply Explained 154 pages \$1.00. Sent prepaid on receipt of price. Send stamp for our 48 page catalog tatest and best practical, scientific, mechanical and industrial books. Midland Products Co., Dept. RA, 524 Courtland Ave., Park Ridge, Illinois.

SILICON Transformer Steel cut to order .014". 10 lbs. 25 cents, 5 lbs. 30 cents, less than 5 lbs. 35 cents per lb. 4 cubic inches to the lb. .007" for radio frequency transformers, 50c cubic inch, postage extra. At least ½ cash with order—balance C. O. D. Geo. Schulz, Calumet, Michigan.

9g.7% Pure aluminum for Rectifiers, B Eliminators, Trickle chargers and transmitters $\frac{1}{2}$ " round, $\frac{1}{2}$ % $\frac{1}{2}$ % 4 cm. $\frac{1}{2}$ % round ker rectangular 5c Inch, $\frac{1}{2}$ % 1 cm. $\frac{1}{2}$ % 1 cm. $\frac{1}{2}$ % round lead elements $\frac{3}{2}$ % long 15c. 7 for \$1.00 all with brass terminals, prepaid to 5 zone. No order less than \$1.00. Geo. Schulz, Calumet, Michigan.

PURE ALUMINUM and lead rectifier elements, holes drilled, with brass screws and nuts per pair $1-16^{\prime\prime}, 1^{\prime\prime} \times 1^{\prime\prime}$, $1^{\prime\prime} \times 1^{\prime\prime}$, 1

CONDENSERS. 800 VOLT FILTER, .1 mfd 45c, .25 51c, .5 60c, 1. 75c, 2. \$1.20, 3. \$1.80, 4. \$2.40, 1500 VOLT FILTER, .1 51c, .25 60c, 5. 75c, 1. \$1.05. 2. \$1.95, 3. \$2.70, 4. \$3.60. ELIMINATOR BLOCKS, 2. 2. 3. 3. \$2.70, 4. \$3.60. ELIMINATOR BLOCKS, 2. 2. 3. 3. \$4.00 \$1.00

3 element Rectifier jars for B eliminators, B battery chargers and transmitters, I jar takes the place of 2 ordinary jars, $\frac{1}{4}$ "x34" 99.7% pure aluminum. rubber covers binding posts 3" Inside diameter \$1.00 each, 4 for \$3.00, prepaid to 5th zone, $\frac{1}{2}$ cash with order balance C. O. D. Satisfaction or money back, George Schulz, Calumet, Mich.

Tubes all kinds, including latest power tubes at cut prices and special discount, send 2 cent stamp for prices and particulars. Web Radio Company, Box 849, Chicago, III., Dept. TE.

Eliminator parts 50H choke \$2.00, 30H choke \$1.75, 20H choke \$1.00. Write for list of parts including condensers and transformers. Postage prepaid. Radio Parts Sales Company, Box 24, Drange, N. J.

EUROPEAN broadcast on two tubes, Simple and cheap to construct. Blue prints 50c. Triangle Draft-Ing Service, 5124 Sheridan Road, Chicago. Illinois,

Save up to 50% on Nationally Advertised Radio parts. Send for our new price list of Radio Kirs, "B" eliminators, Radio Receivers and Parts. NATIONAL RADIO-PRINT CO., Room 404, 200 Broadway, New York.

Radio Panel Lamp. Rests on top cablnet. Lights dials. Uses battery current. Complete with bulb \$1.25, postpaid. Satisfactory or money back. Robert Stevenson. Lancaster, Ohlo.

SAVE MONEY on radio sets and parts. List free. All merchandise guaranteed. GEMRAD COMPANY, 631 E. Dkmulgee, Muskogee, Okla.

SALESMEN WANTED

Make \$100 WEEKLY In spare time. Sell what the public wants—long distance radio recelving sets. Two sales weekly pays \$100 profit. No big investment, no canvassing. Sharpe of Colorado made \$955 in one month. Representatives wanted at once. This plan is sweeping the country—write today before your county is gone. OZARKA. INC., 431 N. LaSalle Ave., T. Chicago.

WANTED TO BUY

Full value paid for old GOLD jewelry, silver or platinum. Packages returned if our offer not satisfactory. Elaine Specialty Company, 3121 Avenue G, Fort Worth, Texas.

Radio Age Classified Ads Bring Results

An Index to the Best in Radio Hookups!

HOW long have you postponed making that favorite hookup of yours because you couldn't find reliable and clear diagrams? We have laid aside a limited number of back issues of RADIO AGE for your use. Below are listed hookups and diagrams to be found in them. Select the ones you want and enclose 30 cents in stamps for each one desired.

December, 1925

Tuned R. F. and Regeneration.

Radio Age Model Receiver.

Inductive Gang-Control Receiver.

Tuning with Chart Curves. November, 1924

—Blueprints of a Single Tube Loop Set and a
Capacity Feed-back Receiver.

—A 3-Tube Low Loss Regenerator. -Mastering the 3-Circuit Tuner. January, 1926

—Radio Age January Model Set.

—A Four-Tube Toroid Set.

—Power Supply Device—Blue

—Finishing Your Radio Cabinet. January, 1925
—A Six-Tube Super-Het. —An Efficient Portable Set.
—A Tuned Plate Regenerator. -Blueprint Feature. -Making a Station-Finder. February, 1925

—A Three Circuit Regenerator.

—A Real Low Loss Set.

—Blueprints of a 3-tube Reflex. February, 1926 -February Radio Age Mode. Sct. -Flug-in Coil Receiver. -Universal Testboard—Blueprint. -Eliminating Audio Distortion. March, 1925

—A 5-Tube R. F. Receiver.

—How to Wind Low Loss Coils.

—A Short Wave Receiver.

—Blueprints of a Two-Tube Ultra Audion and a March, 1926 -Improving the Browning-Drake. —Rheostatless Tubes in a Set.

—Which Type Intermediate?

—How to Make a Wavemeter—Blueprint. Regenerative Reflex. April, 1925

—A 3-Tube Portable Set.

—"B" Voltage from the A. C. Socket. April, 1926 —Shielding Your Receiver.

—Home Testing Your Tubes.

—Balanced Capacity Receiver. An Amplifier for the 3-Circuit Tuner.

Blueprints of a Five-Tube Radio Frequency -Several Sets on One Antenna. Receiver. May, 1926
—Short Wave Transmitter—Blueprint.
—Simplifying Battery Charging.
—List of European Broadcasters. May, 1925

—A "Quiet" Regenerator.

—How to Make a Tube-Tester.

—A Unique Super-Het and an Improved Rein--Protecting your Inventions. artz.

—A Six-Tube Portable Receiver Illustrated with June, 1926 -Antenna Design Blueprints. Simple Crystal Sct.
Improving the Neutrodyne.
Golden Rule Receiver—Blueprints. June, 1925

—Reducing Static Disturbances.

—A Seven-Tube Super-Heterodyne.

—Browning-Drake Receiver.

—Overcoming Oscillations in the Roberts Re-July, 1926

—Compact Portable Super.
—Short Wave Receiver.
—Shielded Golden Rule Set. ceiver. July, 1925
—Learning Tube Characteristics.
—How Much Coupling?
—Blueprints of Conventional Radio.
—Symbols and Crystal Detector Circuit. August, 1926 ugust, 1926

—Receiver, Transmitter and Wavemeter.

—Beginners 200 mile Crystal Set.

—History of Amateurs.

—Changing to Single Control. August, 1925—50c per copy
—How to Attain Smooth Tuning. September, 1926

—How to Make a Grid Meter Driver
—Short Wave Wavemeter
—Power Amplifier for Quality (Blueprint) —Alternating Current Tubes.

Deciding on a Portable Super.

And a big 60-page blueprint section. October, 1926 September, 1925 -Crystal Control Low Power Transmitter (Blue-Thirty-one ways to prevent self-oscillation. Tuning efficiency with two controls.

Ideal Audio AmplifierCi reuits.

Blueprint section. print) Raytheon Design for A B C Elimination What Type Loud Speaker to Use
Nine Tube Super Brings Back Faith October, 1925

—Auto-Transformer Coupling.

—Some Facts about Quality.

—An Improved Slide-Wire Bridge.

—Blueprints of Circuits Using Single and Dual November, 1926 -Blueprints of the Henry-Lyford.
-World's Record Super With Large Tubes.
-How to Use a Power Tube in Your Set.
-Illuminated Controls on 4 Tube Receiver. Controls. November, 1925

—A Good Audio Oscillator.

—An Efficient Short-Wave Transmitter.

—Blueprints—Adding R. F. Stages. December, 1926

Radio Age, Inc., 500-510 N. Dearborn St., Chicago

Starting Radio with Crystal Set.
Six Tube Shielded Receiver.
Types of Rectifiers Discussed.

Supreme in MUSICAL PERFORMANCE

Tschaikowsky, Bee thoven, Brahms — would you listen with rapture to the rendition of their master pieces by the "hungry six" corner band? You would not!

Then why distort the masterful programs of the better broadcasting stations to the "hungry six" type of reception when Thordarson transformers are available at every dealer's?

Thordarson transformers are found in the majority of quality receivers, where musical performance is the first consideration—A conclusive proof of the musical supremacy of Thordarson amplification.

THORDARSON RADIO TRANSFORMERS



R-200 Amplifying Transformer

The transformer for the musical epicure. Has unusually faithful reproductive powers. Specified on such quality receivers as Zenith, Kennedy and Howard...



Standard Amplifying Transformer

A good reproducing transformer suitable for the requirements of the average ear.

2	to	1	ratio									•	. ;	\$5.00
3	1/2 to	1	ratio										٠.	4.00
6	to	1	ratio						_					4.50



Autoformer All Frequency Impedence Amplifier



R-210 Power Compact

A complete foundation unit for power amplification and B-supply. Contains a power supply transformer and two choices for power amplifier using UX-210 \$2000 power tube.......



R-171 Power Compact



R-197 Power Supply Transformer

A Power Supply Transformer designed for B-supply using the R. C. A. UX-213 type full wave rectifying tube. Will \$700 supply up to 180 volts B.....



R-196 30 Henry Choke

Designed either as a filter or an output choke. Completely shielded. Current carrying capacity 80 MA. Inductance 30 henries. D. C. resistance 280 \$500 ohms....



R-76 Speaker Coupling Transformer



THORDARSON ELECTRIC MANUFACTURING CO.

WORLD'S OLDEST AND LARGEST EXCLUSIVE TRANSFORMER MAKERS

Huron and Kingsbury Streets — Chicago, Ill. USA.

Swifter, finer tuning action~ **Illuminated**





Striking beauty, as well as micrometer accuracy, distinguishes the receiver equipped with MARCO controls.



Responsive— to your lightest touch

RDINARY dials seem clumsier than ever still more inadequate to meet modern conditions after one experience with the new MAR-CO control. Nothing approaches its swift, searching response except the celebrated MAR-CO vernier dial itself, 500,000 of which have replaced old type dials. But the new control develops the "friction-drive" principle to the utmost, banishing any suggestion of "backlash" or play And when you switch on the light, a soft radiance illuminates the moving numerals, adding swifter readability to the scale ... and fascinating beauty to the panel.

MAR CO controls fit all condensers. Scales read o to 100, or 100 to 0, as preferred. The template supplied reduces panel mounting to a simple 10-minutes' diversion, whether you are building a new set, or remodelling an old one. The special Mazda lamp runs on your regular "A" battery or on a separate "C" battery. Send for Booklet. Martin Copeland Company, Providence, R. I.

MAR-CO illuminated Controls, \$3.50 each MAR-CO 4 in. vernier dials

(fit any set) nickel plated, \$2.50 Gold plated, \$2.75

New MAR-CO rheostat dial . . . 750



(

MAR-CO Illuminated Controls