## Manager's Business Report

Radio Business Report, Inc.

#### 15 Years




#### MBR Stats Radio improved its revenues by more than \$1B in 1997 More

more than \$1B in 1997. More good news is forecast for this year.

Page 3

#### News in Review

Under fire: FCC Chair Bill Kennard faces tough opposition from Congress and fellow Commissioners.



Page 6

Bite on this! Fast Food wars mean more dollars for radio.



# in the

#### **Programming & Positioning** All that noise: Exclusive

intervi**e**w with Jacor's Tom Owens.

Page 14



## REMOTE JACKPOT

## with a COMREX HOTLINE

Uses one plain old telephone line – no antennas to set up and no digital lines to install.

Save on staff — even a weekend board-op can use a Hotline. It's that easy!

Sounds amazing, like it was produced in the studio — but don't believe us, try it for yourself! Call for a free demo loaner.





COMREX Corporation, 65 Nonset Path, Acton, MA 01720 USA Toll-free: 800-237-1776 in North America email: info@comrex.com Fax-on-Demand: 508-264-9973

## Just How Sensitive Are Your Media Collections?



Szabo Associates, Inc. 3355 Lenox Road, N.E. 9th Floor Atlanta, Georgia 30326 Phone: 404-266-2464 Fax: 404-266-2165 Today's media are changing so rapidly, collecting media receivables calls for the sure touch of a professional who specializes in the industry.

At Szabo Associates, we've built an unequalled reputation for expertise in media collections. Now, we've reorganized to focus even more closely on each medium. We've created separate divisions devoted to radio, tv, cable, newspapers and magazines, with specialists in out-of-home media and the entertainment industry as well.

No other firm does so much to offer you more individualized service.

For you, this can mean more substantial settlements, without endangering client relationships you want to preserve.

It also means that we can offer a variety of value-added services: the world's most comprehensive database on agencies and advertisers, valuable help in bankruptcy proceedings, proprietary management reports, and much more.

In a world where client relationships can be complex and fragile, it pays to know just how and when to apply pressure. Next time you have a problem with past-due receivables, call the collection service that really understands media. Szabo.



#### ABR Stats

#### 1997 Was Radio's Best Year, 1998 Looms Even Larger

1996 was radio's best year ever-briefly. 1997 was 10% better, and that 10% translates to an improvement of well over \$1 Billion. Add to this the fact that the crystal ball gazers are seeing similar gains for 1998 and one would have to conclude that this is an extremely good time to be in the radio business.

This certainly has been reflected on Wall Street. While the market in general has been booming, radio stocks have been riding the crest of the wave. But not in January. Most radio players leveled out, although there are signs of renewed gains. Newcomer NBG Radio Networks has had a particularly encouraging debut.

Radio station consolidation is starting to move again after a lull of several months. Smaller deals are being announced while details continue to be hammered out on some of last year's blockbusters. Also contributing to the consolidation total are a number of eleventh-hour competing applicant settlements for contested FM construction permits.

New business development is one of the many factors contributing to radio's current winning streak, and is a key to maintaining it. Included in this issue is a laundry list of industries expected to increase their radio use in the year ahead. Make sure you get your share!

- Dave Seyler

National

15%

16%

12%

16%

18%

16%

#### **Radio Revenue Index**

#### Solid December Tops Off Record Revenue Year

Radio pulled in \$13.646 Billion in 1997, eclipsing 1996's record billings by over \$1.2 Billion. The total represented a 10% gain over the previous year. Local revenue rose 9%, topping the \$10 Billion mark for the first time, while national business was up a brisk 15%

Perhaps the best demonstration of radio's strength was the uniformity of the gains. Local revenues for all five reporting regions were within one percentage point of the national average. As for national spot, all regions were within three points of the national average. In short, radio's surge was a coast-tocoast phenomenon. December revenues reflected the year as a whole almost to the dime. An 8% gain in local, added to a 15% gain in national, produced a 10% gain over December 1996

All indications are that 1997's reign as the best radio revenue year ever will be a short one. Most pundits are forecasting a 9% or better increase over 1997 (*RBR* 12/15/97, p. 2-3; 1/12, p. 2).

December 1997 All Markets	Local 8%	National 15%	Jan-Dec 1997 All Markets	Local 9%
East	8%	8%	East	9%
Southeast	14%	12%	Southeast	9%
Midwest	7%	20%	Midwest	9%
Southwest	7%	17%	Southwest	10%
West	5%	20%	West	8%

10%

#### Local & Nat'l Revenue **December 1997 All Markets**

#### **Forward Pacing Report**

#### **1998 Sales Pacing Ahead** of Strong 1997

February spot business was a bit off of last year's pace, but March and April will more than make up for any shortfall, according to the latest RBR/Miller Kaplan forward pacing report. Demand for radio time remains high, and smart media buyers are reserving their spots early.



Jan-Dec 1997 All Markets 10% **Superduopoly Dimensions Industry consolidation** (as of February 16, 1998) Superduopoly: 43.6% Market # of stns percent 1 to 50 705 48.8 51 to 100 499 45.7 101 to 150 297 38.5 151 to 200 335 42.2 201 to 261 37.6 291 **All markets** 2.127 43.6 Total Industry: 67.1% Market # of stns percent

Local & Nat'l Revenue

1 to 50	1,036	71.7
51 to 100	756	69.2
101 to 150	462	59.9
151 to 200	521	65.7
201 to 261	497	64.3
All markets	3,272	67.1

Copyright 1998, Radio Business Report, Inc. Note: The "# of stns" shows the total count for stations in either a superduop or, in the case of total industry consolidation, in an LMA, duop or superduop. The "percent" column shows the extent of consolidation for each market segment.

#### 1998 YTD Stock Performance

After 1997's huge run-up in stock prices, the market took a breather in January-although the bulls appear to have resumed their stampede in February. The radio industry's big gainer for January was 1997's worst performer, tiny Alliance Broadcasting Group. Speculators in this penny stock may be expecting a rebound. Newcomer NBG Radio Networks made a strong debut on Wall Street, seeing its stock price gain 25% in the first couple of weeks after beginning public trading for stock previously sold in a private placement.

Although not a radio station owner, SportsLine USA surged as investors flocked to the fast-growing Internet sports information company and it continued rapid growth. SportsLine USA is partly owned by CBS Corp.

	1/30/98	YTD	Pct.
Company	Close	Gain/Loss	Gain/Loss
Ackerley	16.312	-0.625	-3.69%
Alliance Bcg.	0.437	0.187	74.80%
Am. Radio Sys.	57.437	4.125	7.74%
AMSC	7.625	0.625	8.93%
Belo Corp.	53.875	-2.250	-4.01%
Big City Radio	8.000	-0.125	-1.54%
CBS Corp.	30.000	0.563	1.91%
CD Radio	16.750	-0.187	-1.10%
Ceridian	45.312	-0.501	-1.09%
Chancellor	34.500	-2.813	-7.54%
Childrens Bcg.	3.125	-0.937	-23.07%
Clear Channel	77,187	-2.251	-2.83%
Cox Radio	38.375	-1.875	-4.66%
DG Systems	2.875	0.375	15.00%
Disney	106.875	7.875	7.95%
Emmis Bcg.	47.875	2.250	4.93%
Faircom	0.937	0.094	11.15%
Fisher	121.500	1.500	1.25%
Gaylord	31.187	-0.750	-2.35%
Granite	10.875	1.813	20.01%
Harris Corp.	47.687	1.812	3.95%
Heftel Bcg.	45.937	-0.813	-1.74%
Jacor	50.250	-2.875	-5.41%
Jeff-Pilot	81.312	3.437	4.41%
Jones Intercable	15.812	-1.626	-9.32%
Metro Networks	34,187	1,437	4.39%
NBG Radio Networks	2.500	0.500	25.00%
New York Times	65.125	-1.000	-1.51%
News Comm.	1.562	0.125	8.70%
Otter Tail Power	37.625	-0.250	-0.66%
Pacific R&E	3.250	-0.125	-3.70%
Pulitzer	59.375	-3.438	-5.47%
RealNetworks	15.000	1.125	8.11%
Saga Commun.	20.500	-0.750	-3.53%
SFX Bcg.	86.125	5.875	7.32%
Sinclair	48.000	1.375	2.95%
SportsLine USA	20.875	10.125	94.19%
TM Century	0.562	-0.063	-10.08%
Triathlon	10.125	-0.375	-3.57%
Tribune	60.750	-1.500	-2.41%
Westower	19.250	7.500	63.83%
Westwood One	34.000	-3,125	-8.42%
WinStar Comm.	34.000	7.813	31.33%
winoldi Commi	32.750	1.013	31.33%

**INCREASE** YOUNGER DEMOS NOW!

**SABO** media

Talk Radio Experts 212.808.3005



#### March 1998, Volume 2, Issue 2

VP/Editor-in-Chief	Katy Bachman
Senior Editor	Jack Messmer
Senior Editor	Dave Seyler
Associate Editor	Carl Marcucci
Associate Editor	Frank Saxe
Creative Director	Marti Wager
Executive Director/Production	
VP Administration	Cathy Carnegie
FCC Research Consultant	Mona Wargo
Administrative Assistant	April Olson

Publisher	Jim Carnegie
Associate Publisher	Ken Lee
Account Executive	Maggie Daley
Account Executive	Beth Dell'Isola

#### **Editorial/Advertising Offices**

6208-B Old Franconia Road Alexandria, VA 22310 or PO Box 782 Springfield, VA 22150

Main Phone:	703/719-9500
Editorial/Sales Fax:	703/719-9509
Subscription Phone:	703/719-7721
Subscription Fax:	703/719-7725

#### **Advertising Sales Information**

Ken Lee	Phone:	703/719-9500
	Fax:	703/719-9509
Beth Dell'Isola	Phone:	770/908-8373
	Fax:	770/908-8484
Maggie Daley	Phone:	703/719-9500
	Fax:	703/719-9509

#### **Email Addresses**

Publisher:	JCRBR@aol.com
Editor:	KBachman@aol.com
Editorial:	
Sales	KenLeeRBR@aol.com

#### ©1998 Radio Business Report, Inc.

Manager's Business Report<sup>TM</sup> Radio Business Report<sup>™</sup> Mid-Week News Brief™ The Source Guide™

Material may not be reproduced without permission. **Printed in USA.** Subscription: \$105 per year

#### MBR Stats

			% of Vendo	r/New Busi	ness by Cat	egory)			
Automotive	<b>June</b> 7.57	<b>July</b> 15.36	<b>Aug</b> 19.28	Sept 16.63	<b>Oct</b> 14.83	<b>Nov</b> 11.88	<b>Dec</b> 13.92	<b>1997</b> 12.96	<b>1996</b> 13.07
Food/Grocery	35.75	34.82	32.31	34.60	34.64	30.07	19.32	33.30	26.40
Leisure/Elect.	27.00	16.07	17.68	23.63	26.63	17.02	24.83	21.44	26.82
H&BC	7.31	7.72	12.35	8.93	8.99	13.42	7.81	8.61	9.03
Home Imp.	9.05	8.36	4.90	8.51	4.84	8.06	9.04	7.17	11.86
Office	12.72	14.00	11.77	4.67	5.76	14.17	<b>19.44</b>	12.35	8.56
Clothing		3.67	1.71	3.03	4.31	5.38	5.64	4.26	4.26

Source: Revenue Development Systems; based on revenues from 76 stations in 32 markets

#### **Pharmaceuticals, Food/Grocery, Automotive Lead '97 NTR**

Non-traditional revenue keeps growing for radio stations. Last year, Pharmaceuticals (H&BC), Food/Grocery, and Automotive categories provided the biggest boost.

The most lucrative months for non-traditional revenue were November, which contributed 12% of the year's total revenues, followed by May (11%), July (11%), June (11%) and March (9%).

Growth in 1998 will come from the same categories that stimulated 1997 growth (see list, right). Even the automotive category will present new opportunities. "So many automakers making similar vehicles need promotions and events to differentiate themselves," said Kathryn Maguire, president, RDS.

#### **Format Stats**

		<b>e</b>			
Format Shares Hold Steady,	Rank	Format	Fa96	Fa97	Chng
Classic Rock Leads Gainers		News/Talk	16.8	16.5	-0.3
Fall 1997 numbers are in for format shares, and with few exceptions they are very similar to the results of Fall 1996. The top four formats remain the same, while Urban broke out of a tie with Album Rock to claim the fifth spot outright. The biggest gainer was Classic Rock, picking up one full share point. No format lost more than 0.4 shares, but of these the biggest loser was 70s Oldies, if only because it didn't have the shares to lose in the first place. The loss dropped it all the way below "Other" to 0.2.	2 3 4 5 6 7 8 9 10 11 12 13 14 15	Adult Contemporary Country CHR Urban Album Rock Spanish Oldies Classic Rock Urban AC Modern Rock MOR/Big Band NAC/Smooth Jazz Religious Classical	14.5 10.5 8.6 7.2 7.2 6.2 5.6 3.9 3.7 4.1 3.5 3.1 2.1 2.1	14.4 10.3 8.2 7.7 6.8 6.2 5.9 4.9 4.9 4.2 4.1 3.4 3.0 2.2 1.7	$\begin{array}{c} -0.1 \\ -0.2 \\ -0.4 \\ +0.5 \\ -0.4 \\ +0.3 \\ +1.0 \\ +0.5 \\ -0.1 \\ -0.1 \\ +0.1 \\ -0.4 \end{array}$
Source: Arbitron, P12+ Mon-Sun	16	Other	0.3	0.5	+0.2
6A-Mid, 94 continuously measured markets	17	70s Oldies	0.6	0.2	-0.4

#### **Web Stats**

#### Webcasters by Format

#### (as of February 6, 1998)

576 radio stations (517 commercial) are now put-ting audio on the Internet. 119 radio stations debuted count for over 20% of all commercial webcasting on the web during January. Of these, 30 hailed from Brazil. Of the total 1,102 audio websites now in operation, almost half (535) are of US origin.

Country, with 53 webcasting stations, is the leading format as broken out by BRS Consultants. However, if you add the various permutations of News-Talk-Sports together, they total 111 and ac-

activity. RealAudio remains the streaming platform of choice with over 87% of the business. Secondplace Microsoft NetShow picked up a few new clients but lost share. Streamworks held steady at about 4% of the market, while AudioActive made a bid to become the fourth streaming player, going from one to seven clients.

Pct.

3.6%

2.4%

2.1%

1.7%

1.6%

1.4%

1.4%

0.9%

0.7%

0.5%

0.2%

0.2%

87.1%

8.0% 3.9% 0.6%

0.4%

0.1%

0.1%

0.1%

100.0%

		Webcaster	s by Format	
Format Non-commercial Country Rock News/Talk Religion CHR Sports Alternative Hot AC Talk Classic Rock AC Oldies	<b>Stns</b> 59 53 48 46 42 38 30 27 26 25 25 25 25 24 22	Pct. 10.2% 9.2% 8.3% 8.0% 7.3% 6.6% 5.2% 4.7% 4.5% 4.3% 4.3% 4.3% 4.2% 3.8%	Format Adult Altern. Ethnic Urban Soft AC News Standards New AC-Jazz Classical AC-Spanish Talk-Spanish Talk-Spanish 70's Oldies Easy List.	Stns 21 15 14 12 10 9 8 8 8 5 4 3 1
Audio on the Internet Medium Radio Stations International Networks Internet Only TOTAL	No. 576 403 32 91 1,102	Pct. 52.3% 36.6% 2.9% 8.3% 100.0%	Streaming Players RealAudio Microsoft NetShow StreamWorks AudioActive Radio Destiny Interflix GTS Audio Vosaic	960 88 43 7 4 1 1

TOTAL

#### Source: BRS Radio Consultants



**Hot categories** 

for 1998

Internet-related products

Pharmaceuticals Computers &

Telecommunications

Electronics Energy

Recruitment

## THE BEST DIGITAL STUDIO SYSTEM DESIGNED BY

### We only named it.

You've got your own set of problems. Multiple stations, numerous studios and locations. Change, change, and more change. So wouldn't it be nice if there was a complete digital studio system out there, that would let you configure your radio operation your way? There is. We call it AudioVAULT<sup>®</sup>.

And the reason why AudioVAULT is in use at more stations, in more countries than any other, is simple. It's configured by the people who use it. As a result, AudioVAULT delivers your program content in any format... from satellite to live assist to complete walkaway. And best of all, AudioVAULT does it efficiently, effectively, and reliably. No other digital studio system out there compares. It's the solution to your problems. All of them.

Visit our web site or call us for a free info packet.



Need Solutions? www.bdcast.com or (217) 224-9600

The BE emblem is a registered trademark of Broadcast Electronics, Inc.



Solutions for Tomorrow's Radio

#### News in Review

by Jack Messmer and Frank Saxe

#### Kennard vs. Capitol Hill in Free Air Time Battle

battle over free or reduced-cost airtime for political candidates. The President has formally requested an FCC inquiry, writing dawning of the digital age of broadcasting makes it imperative that we update broadcasters' pub-

President Clinton used his State of must ensure that broadcasters, the Union address to open the given the opportunity to benefit from their use of a valuable public resource, use this public resource to strengthen our democracy."

Support for FCC action on Capito Chair Bill Kennard (D), "The tol Hill is thin. Both Republicans and Democrats are questioning the constitutionality of such an FCC dictate. Leading the charge in falic interest obligations. The FCC vor of free time is Rep. John buster.

Tierney (D-MA) who, in a letter to the President signed by two dozen House members, said, "We are convinced that the FCC has the authority to propose regulations in this area."

"I think that Congress is going to make it very clear to the FCC that they're not going to put up with this," says Jim May, NAB EVP/ Government Relations. He predicts campaign finance reform will die at the hands of a Senate fili-

bankruptcy court. Inphomation,

#### Syndication Not A Trip **Down Easy Street**

With satellite distribution now so cheap, it's easy and relatively inexpensive for just about anyone to jump into radio syndication. Succeeding in this dog-eat-dog busimess, however, is much more difficult

In recent weeks, First Broadcasting shut down "Rock & Roldies," a

It's here

call to order

yours now

was to have been the first of 10 fulltime formats to be syndicated by the Dallas-based company. First Broadcasting isn't shutting down, but it hasn't yet announced what it's going to produce in its 14 brand-spanking new studios.

Also, Inphomation Communications filed for Chapter 11 reor-24-hour Oldies format. The offering ganization in a Baltimore federal

#### Washington Scorecard Radio Praise, by Frank Saxe Rating **Complain to:** Free Political Airtime - President Clinton enlisted the FCC and Chair Bill Kennard to fight President Clinton, his battle for free or reduced-cost airtime for politicians. Despite screams of protest by both Republicans and Democrats on Capitol Hill, the writing is on the wall—broadcasters will end up FCC, your local Congressional paying something for "free" digital spectrum space. Representatives Alcohol Advertising - FCC Chair Bill Kennard is apparently backing away from his call to **Bill Kennard** open a review of liquor advertising, since he didn't see a rash of booze ads during the holidays. He is now backing "voluntary industry restraints. Cross Ownership - Rep. Scott Klug (R-WI) has introduced a bill that would lift a 25-year old Klug, McCain ban on newspaper-broadcast cross-ownership. A companion bill (S641) has been carried over from last session, sponsored by Sen. John McCain (R-AZ) Radio Duopoly Rules - FCC Chair Bill Kennard says he has no plans to reopen radio FCC and Bill duopoly rules, saying they'll only focus on cases where there's no competition-something Kennard DOJ's been doing for more than a year. **DOJ** - We're never sure what DOJ's lawyers are up to. They're reviewing a lot of mergers, but they've yet to sink their teeth too far into radio consolidation. Could the CBS/ARS merger wake DOJ's Joel Klein, Charles Biggio and **Reid Horwitz** this sleeping lion? FCC Budget - The President's FY99 budget includes \$213M for the FCC, up \$26M over FY98. What's worrisome is the \$10M in new FCC fees, and where they'll decide to collect them from. FCC IBOC - Digital Radio Express has joined the ranks of IBOC developers, so now the National NRSC Radio Systems Cmte. will have a second product to assess before recommending an IBOC system to the FCC

which owns late night TV's Psychic Friends Network, reportedly has a dispute with MCI over payments for "900" calls to its psychics. The newly launched Psychic Friends Radio Network, produced and syndicated by NightStar Entertainment, remains on the air. NightStar President Steve Youlios says the TV company's problems don't affect the radio show and that it's continuing to grow and add affiliates.

#### Friction at the FCC?



Commissioner Harold Furchtgott-Roth is sounding off on Chairman Bill Kennard's (D) list of 31 areas he'd like the FCC to look at for ways of streamlining. Furchtgott-Roth thinks the Telcom Act requires them to look at all regulations, not just 31-and a top to bottom review would make it a lot easier to thin the rule book. "We have a disagreement with how to read the statute. I wouldn't call that a rift," says Paul Misener, Furchtgott-Roth's chief of staff. The two offices are meeting to try to work something out internally.

#### Settlements Flood FCC

The greatest build-out of new FM stations since the 1980s is about to hit the radio industry. This time, though, it won't be a flood of new competitors, but in many cases another signal for an inmarket player. Under special provisions from last year's balanced budget bill, Congress (through Feb. 1) allowed settlement payoffs to clear out the FCC's backlog of long-pending competitive applications for new stations. Among the buyouts were Jacor paying \$20.6 million for an FM in Portland, OR and Capstar \$8.5M in Austin, TX.

### The 1998 RBR Source **Guide** Directory

call: 703.719.7721

**Special MBR subscribers price. Save \$40.00** 

Manager's Business Report 

March 1998

#### Feature

### **Burgers**, Fries and Radio



### **Radio Spending**

1997 1996

#### How the Fast Food Chains are Using Radio to Serve Up More Customers

by Frank Saxe

The battle to sell more burgers wages on in America, and radio seems to be among the beneficiaries of the burger war. McDonald's is increasing overall ad spending and doubling local promotional opportunities in 1998, according to Brad Ball, SVP/Marketing. The goal of the "Did somebody say McDonald's?" campaign is to increase revenue growth, which was flat through most of 1997. In January, McDonald's announced it would double local ad spending by evenly splitting its national and local spending 50-50. The hope is to increase sales at its 12,380 US restaurants.

McDonald's arch-rival Burger King is using radio to help launch its multi-million dollar french fry makeover. "We did radio advertising especially for it," says Burger King Director of Advertising Andy Bonaparte-explaining their two-pronged approach to build-up a buzz before the launch, then pitching customers once they were on the market

For their new fries, TV played a leading role, since Bonaparte believes consumers must be able to see a new food product, something radio cannot offer. "I don't think you can launch a product exclusively with radio, you use radio in concert with TV."

While the restaurant chains are battling to quench consumer's appetites, radio stations are fighting over the lucrative fast food accounts. With local budgets amounting to as much as \$300K per chain, it is highly competitive for stations. "It's a lot of money so you will find a lot of stations will do anything for that money," says Cindy Webster, LSM, KMJQ-FM Houston. Webster says stations "give away the kitchen sink" by offering huge \$20K promotions for a small amount of money just to be in on the buy while others come in \$20 below the cost-per-point goal. "Why would anybody do that? It's crazy," says Webster.

Burger King research has found 60% of their business is done at the drive through window, and what other medium has a bigger advantage when a consumer is behind the wheel than radio. "People truly make their fast food decisions eight to ten minutes before they go out and purchase it," says Judy Carlough, EVP/Marketing, Radio Advertising Bureau.

"There is little planning time in the purchase decision, and radio is very immediate in that respect," agrees Lois Englehardt, media director, Brandy Carroll Hellige, a Louisville agency that buys McDonald's local spots in parts of the Midwest. So it is little wonder that fast food is one of radio's largest advertising segments

VoiceTrak research of 132 markets shows shows fast food giant McDonald's leads the category in radio spending by a more than five to one margain over its nearest competitor, Taco Bell.

> **McImage is Everything Radio Serves Burger King TV Tops for Taco Bell**

Radio Doesn't Deliver for Pizza Hut

On page 8:

McDonald's	\$29,848,476	\$30,701,202
Taco Bell	5,713,060	6,028,980
Burger King	5,639,130	6,633,636
Hardee's	4,855,937	5,296,346
Wendy's	4,626,262	3,911,622
Subway	3,901,796	5,039 <mark>,20</mark> 9
Pizza Hut	2,798,008	<b>3,998</b> ,987
Arby's	2,616,076	2,766,210
KFC	<b>2,486,95</b> 9	2,283,194
Domino's Pizza	1,381,608	1,300,183
Fast Food Total	94,775,692	100,460,703

Q1-Q3, 132 markets representing 56% of US HH Source: VoiceTrak

#### **Biting Into Fast Food Budgets**

There is a proliferation of stations, even in small markets, and Lois Englehardt, media director, Brandy Carroll Hellige, says she sometimes has a difficult time finding a station for her McDonald's buys. Her advice is simple, "Make sure we know you exist." She also recommends commissioning research on who your listeners are, particularly if you are trying to sell around the latest book

Which kind of promotions work best? Anything that involves kids, families and the community. There are 160 Ronald McDonald Houses worldwide, and they are very symbolic of the community presence the company wants. "They're squeaky clean, they're family and community oriented, they're always looking for community tie-ins," says Cindy Webster, LSM, KMJQ-FM Houston. Her Urban station did a McDonald's "Stop the Violence" promotion focusing on gangs. Their reward? A \$250K annual buy.

#### The Top Two's Arsenai

	Ad Budget	Annual Sales	Locations	Burgers Sold
McDonald's	\$85M	\$35.0 <b>B</b>	22,000	100.0B
Burger King	\$40M	\$9.8 <b>B</b>	9,400	2.3B

#### **McImage is Everything**

Part of McDonald's new brand positioning from DDB/Needham, Chicago is "leveraging the fact that people of all ages have an immediate, almost childlike reaction to the prospect of coming to McDonald's," says Mary Kay Easchbach, director of US media, McDonald's. "McDonald's is going to quit struggling with the idea of 'are we a restaurant for adults' or 'are we a restaurant for kids', we're just going to be *the* restaurant for the child in all of us. Our marketing strategy is to liberate, nurture and celebrate the child within," says Easchbach. But because McD knows it is the kids who make the choice among fast food restaurants, they spent a lot during childrens TV programming, and have been an early proponent of ABC's Radio Disney.

McDonald's spends about \$85M a year in local radio, twice its nearest competitor. While it is far less than the \$550M the Golden Arches spent in TV last year, "We truly believe in radio at McDonaldland," says Easchbach. Ad buys are made in two ways: national buys, with a budget voted on by owner/operators, and at the local level, where the bulk of dollars goes. While 95% of all radio creative comes from national, 15 seconds of every one minute spot is left open for local agencies to mention a sale price or a promotion. "Radio to us is truly a local medium; we don't do a lot of national advertising at all. There is so much that can be done with local stations—merchandising partnerships, tie-in capabilities and remotes," says Easchbach.

McDonald's annual sales boosting promotion, featuring Monopoly game pieces, will be back for its fourth year beginning March 23. The six week push will include a radio, TV and print ad budget estimated at \$20M. Last year's promotion helped same-store sales grow 8%, the chain's largest monthly increase.

#### **Radio Serves Burger King**

"With McDonald's outspending Burger King by nearly two-to-one, Bonaparte says they are forced to spend their money smarter. "Consistency of message plays a key role when you have a smaller budget than your competitor, so it gives you awareness. We primarily use radio as a local effort to fight the battles in individual markets—It's where the rubber meets the road," says Bonaparte.

Each year, Burger King places over 75 live announce scripts, 35 commercials, plus spots targeted toward African Americans and Hispanics—which have been identified as large consumers of fast food. Bonaparte says they use so many live reads to "be proactive and reactionary to local competitive battles," and unlike TV, radio can efficiently handle frequent copy changes.

" B-K buys different formats and dayparts, depending upon the campaign. It focuses on 18-to-49 year olds, but that varies to reach the targeted audience. Bonaparte says morning drive radio has been especially effective in boosting business. "Breakfast is very habitual, and as such, you can condition consumers of your offer in a very effective way." •

> "Your industry needs to tell agencies it's not cost per points, it's butts in seats" --Pizza Hut's Claude Caylor

#### **MBR Fast Facts**

8% of Americans visit McDonald's every day.

#### "Radio works for us very effectively to compete at the local level"

-Burger King's Andy Bonaparte

"TV prime time is great, but they're probably not coming to McDonald's until breakfast or lunch the next day. So radio becomes critically important to us."

- McDonald's Mary Kay Easchbach

#### **TV Tops for Taco Bell**

While McDonald's and Burger King rely on heavy radio use, Taco Bell views radio as a way to supplement its TV ads. Nearly 123M people see a Taco Bell commercial once a week, about half the US population. "We do pretty strong TV use, but we also supplement that with local radio—that way we can customize it for what is happening in different areas," says Laurie Gannon, Taco Bell's public relations manager. "Radio is a great reach, actually, and we focus on drive time. Nowadays people are so busy and with satellite TV they don't always catch TV commercials."

The formats Taco Bell is most likely to buy are CHR and Rock. "We pretty much focus on core consumers, 18 to 30 year olds, so any of the trendy formats [make sense]," says Gannon.

The Irvine, CA-based company was spun off by PepsiCo in October, along with KFC and Pizza Hut, but that will have no effect on Taco Bell's \$200M annual ad budget. Gannon says that radio/TV spending plan will remain the same for 1998. •

#### Radio Doesn't Deliver for Pizza Hut

While McDonald's, Burger King and other restaurant chains find radio works well for them, Pizza Hut has not had similar success. The nation's largest pizza chain recently cut its \$350M advertising budget by \$100M as competition in the pizza industry began to take its toll. Pizza Hut saw almost 500 stores close in the past two years, and 1996 went into the record books as its worst year ever. Nearly all the money cut came from radio, and Pizza Hut is presently using only TV.

"Everytime we do stuff in radio, it doesn't work as well as we'd like," says Claude Caylor, VP/ Media Services. While Caylor says radio is his favorite medium, it simply fails to fill seats in his restaurants—the whole reason he is advertising.

Part of the chain's \$10M radio expenditures last year included a four week campaign pushing a two-for-one pizza deal, which Caylor says did not work. "We got enough of a traffic bump to know we advertised, but we didn't get enough traffic bump to continue it."

Caylor blames poor radio creative for most of radio's troubles. "I listen to radio and I hear a lot of stuff that forces me to change the channel," says Caylor, adding, "Radio can move a meal sometimes, but not as much as television."

So is radio out of the question completely? Caylor says no. Heavied up with promotions and remotes, Pizza Hut used radio for a promotional launch of its new Edge Pizza last summer. 115 stations were selected to get the whole budget for their market, and each was charged with coming up with ways to draw attention to Pizza Hut's new product by using promotions only—no commercials. Some stations did concerts featuring free pizza, others tied the product into remotes for charitable causes. A million free pizza giveaways later, the chain has seen eight months of record growth, with monthly traffic up 8% to 10%.

Caylor recommends radio stations play up their interaction with listeners, its key customers, which will give advertisers another point of contact—and make radio better at what restaurants like Pizza Hut says is priority one: sales. Says Caylor, "Your industry needs to tell agencies it's not cost per points, it's butts in seats." •

There are 1,024 possible ways for a customer to order Burger King's Whopper their way. Taco Bell is the largest restaurant consumer of whole iceberg lettuce in the world.

## HEAD ON, "THE BEST TRAFFIC SYSTEM IN THE BUSINESS."



Gomputer Concepts' V.T. (Visual Traffic) is the "best traffic system in radio." And for good reason. Its Windows® based visual interface is easy to learn and V.T. offers multi station capabilities from one location. Add to that pre-defined management reports, station split functions for billing, A/R, commissions and more... you'll soon discover why V.T. makes it safe to play in traffic.

It's the most flexible, fully integrated traffic system available today.

**STOP** and take a moment to evaluate your current traffic system. With V.T.'s management oriented approach, you'll keep pace with our rapidly changing industry whether you run one station or several groups of stations.

Windows is a registered trademark of Microsoft.

#### Computer Concepts Corporation

8375 Melrose Drive • Lenexa, KS 66214 • Toll Free 1-800-255-6350 • Phone 913-541-0900 • Fax 913-541-0169 • www.ccc-dcs.com See Us At NAB Booth #RL4413

by Katy Bachman

5.5%

6.5%

13.0%

5.5%

6.5%

5.5%

6.0%

6.0%

6.5%

6.3%

6.3%

6.5%

6.0%

6.5%

5.5%

6.1%

6.1%

6.20%

Bob Coen's 1998

**Media Forecasts** 

**National Advertising** 

Radio (spot & network)

Big 4 TV nets

Syndicated TV

Spot TV

Cable TV

Magazines

**Direct Mail** 

Other

TV

Radio

Other

Newspapers

Yellow Pages

Newspapers

Yellow Pages

Total Local Media

Local Media

**Combined National &** 

Source: McCann-Erickson Insider's Report

Total National Media

**Local Advertising** 

#### **Competing Media**

#### Coen Sees Radio Outpacing Most Other Media in '98

After being surprised by the rapid growth of 1997 advertising spending in general, and in particular by the phenomenal growth of national (network and spot) radio and a few other hot sectors, McCann-Erickson SVP/ Director of Forecasting Bob Coen is predicting another strong year in 1998.

Overall, Coen expects total US ad spending for all media to grow 6.2% next year to \$198B—putting the US ad business on the verge of becoming a \$200B industry.

Coen sees national radio revenues rising 6.5%, tied with national spot TV and trailing only cable TV, which he sees gaining 13%.

S&P Analyst Forecasts 9% Gain in 1998

Even before the 1997 revenue numbers had been tallied, analysts were forecasting another strong year for the radio biz. Particularly bullish is Standard & Poor's broadcast analyst, William Donald, who is predicting a 9% gain in 1998 on top of last year's 10%. "It's on a roll for the foreseeable future," said Donald, who is also projecting an average annual gain of 9% for five years through 2000. TV's forecast isn't as robust as radio's; TV is expected to climb 8.4% in 1998. According to Donald, total broadcast TV will continue to lose market share to cable (estimated to gain 9.2% in 1998), but benefit from a strong economy, a slight shift from promotion spending to brand advertising and the Winter Olympics.

Local radio is projected to grow 6.5%, tied

with local TV as leading all other local media.

though. After seeing his year-ago projections

for nearly every media category come up short,

Coen admits that the strong economy could

fool him again. "We really do have a very good

business and economic climate forecast for

next year," he noted. For one thing, Coen

expects ad spending as a percentage of the US

gross domestic product (GDP) to hit a new

record in 1998, topping the peak of 2.35%

set in 1987.

Don't take those numbers to the bank,

#### **Cable, Radio & TV Ad Expenditures**

(in billions of dollars)

						Average Annual Growth Rate (%)			
	1990	1995	E1996	E1997	E1998	E1999	E2000	1990-1995	1995-2000
Broadcast TV	22.62	27.91	31.27	<b>32</b> .94	35.70	37.85	41.80	4.3	8.4
Cable TV	2.88	5.11	6.44	7.85	9.30	10.80	13.00	12.2	20.5
Radio	8.75	11.47	12.41	3.75	14.99	16.25	17.70	5.6	9.1
Total	34.25	44.49	50.12	54.54	<b>59.9</b> 9	64. <b>9</b> 0	72.50	5.4	10.2

E-Estimated by S&P

Source: Television Bureau of Advertising; Radio Advertising Bureau

#### **Newspapers Rebounding**

Radio isn't the only medium that's posted a good year. Reporting newspaper's first increase in ad share in a decade, Miles Groves, VP/Chief Economist, Newspaper Association of America (NAA), predicted that newspapers will have another strong year in 1998, with double-digit growth forecast for both national (12%) and classified (10.2%) advertising.

Strong classified and national advertising drove newspaper revenues up 8.9% to \$29.3B Q3 YTD, according to the Newspaper Association of America (NAA). Up 7.8% in Q3, retail was up only 4.98% to \$4.6B, classifieds were up 9.53% to \$4.1B and national was up 13.28% to \$1.3B. Groves is expecting newspaper to increase its lead over the nearest competitor, broadcast TV. In 1996, 21.8% of ad dollars went to newspapers, while broadcast TV had a 20.7% share.

With such a strong showing for newspapers, Groves isn't fazed by the radio industry's targeting of newspapers' traditional clients for revenue growth. "I'm not convinced it's going to have the impact we've been reading about," he said. •

#### Network TV to Post Slight Gains

Although network TV revenues are expected to gain only 1-2%, CBS (N:CBS) EVP/Research & Planning, David Poltrack, is predicting a rosy 9% growth. Bob Coen of McCann-Erickson is forecasting a more sober 5.5%.

The CBS analyst is predicting that four of the 9% growth points will come from the Winter Olympics. Coen earlier had discounted the Olympics as virtually a non-event for total TV revenue growth.

#### Outdoor

The outdoor/billboard industry has been bringing in 8% more for the last three years, and the Outdoor Advertising Association of America is expecting that trend to continue in 1998. Preliminary figures for '97 show outdoor billed \$2.2B last year. "We're anticipating our numbers will increase in 1998, unless there's an unforeseen global downturn," says OAAA spokeswoman Kippy Burns. Consolidation, like the Clear Channel merger with Eller Media should also help improve national sales figures, says Burns.

## **MASTER CONTROL** The world's finest on-air system.

"We love it because it does everything!"

444

## Take the RCS challenge!

Ask any software or hardware company how much combined RADIO EXPERIENCE is on their staff. We guarantee nobody comes close to the wide radio backgrounds of RCS people. We've been where you are...station ownership, management, engineering, programming, production, on-air. Experience in ALL facets of radio is curiously absent from other digital computer companies. Plus, RCS uses industry-standard components including Digigram audio cards. Rarely do you make such an important decision...Make this the right one. Get Master Control NT from RCS.

#### Want a free video?

Jot your name and address in this box and fax to 914-723-2258. We'll rush you your video and more info on Master Control NT.

Name:		
Station:		
Address:		0 - 14-14-14-14-14-14-14-14-14-14-14-14-14-1
City:	State	Zip
Tel:	Fax:	



Radio Computing Services, Inc. Two Overhill Road Scarsdale, New York 10583 USA Tel: 914-723-8567, Fax: 914-723-2258 E-mail: info@rcsworks.com www.rcsworks.com






#### Programming & Positioning

### MBR **Exclusive** Interview with Jacor's **Tom Owens** Putting the Noise in Jacor

As radio's new corporate pyramids continue to be built, unique hierarchies are emerging in the design, some now including a group head of programming. Big groups like Jacor Communications are marketing a variety of products or formats and each is assigned a brand manager. Jacor's format or "brand" managers report to Tom Owens, SVP programming

Owens jumped into radio as a DJ at age 13 and was programming for WVAF-FM Charleston, WV by 18. Programming in Cincinnati (for WSAI, FM), Dallas and



Louisville, along with 8+ years operating as a consultant, his career brought him back to Cincinnati in 1984. There he became group PD for WEBN-FM and WQMF-FM Louisville. Then Jacor purchased WEBN in 1986, and the rest is history.

RBR asked Owens what it's like to be one of radio's new managers and how he runs Jacor's programming management structure.

#### by Carl Marcucci

#### Positions such as yours are new to radio. How do you organize the programming management?

There are probably lots of ways to do it that haven't occurred to us yet. To date we have a program management structure that prioritizes both regional synergies as well as the effective exchange of "like-kind" format ideas. VP Regional Programmers Jack Evans and Marc Chase oversee geographicallyaligned clusters of eight to twelve markets with specific format supervisions handled by national format brand managers like Gene Romano overseeing our Rock/Alternative products, BJ Harris out of WFLZ Tampa coordinating our CHR's, or Jaye Albright out of KWNR/KFMS Las Vegas directing Jacor's Country products nationally. Depending on the size of the market or the configuration of stations, we may also have local product managers overseeing either a complete marketplace, or a specific stations group.

#### How do you track programming of Jacor's 188 stations?

Long hours, copious record keeping, frequent flying, cell phones, e-mail, and an over-riding philosophy of overkilling communication as a means of preempting problems. We recognize the pitfalls of additional layers of programming bureaucracy and we try to avoid confusing informational crossfires. The ultimate challenge is to reconcile our need to manage with respect for local autonomies.

#### So far what is the most difficult challenge of your new position?

Aside from memorizing the calls, dial positions, and format adjustments of near-200 stations, there are a couple. First and foremost, securing superior personnel. Our volume forces us to decentralize more decisionmaking which in turn places increased emphasis on recruitment excellence. Second, embracing change. In a time of fundamental changes, the experts are usually in trouble.

The post-telcom collision of regulations and technology dictates that we constantly re-think previous conventions. To superimpose previous thinking on no-longer existent competitive circumstances would be foolish. but human. The bad news is that the jobs all of us used to have no longer exist. The good news is that there are newer, better jobs available, but you better be flexible and focused if you want to acquire them.

#### Of Jacor's current 188 stations, what percentage carry Jacor-syndicated programming? Do you expect the percentage to grow?

Very near 100% clear Jacor syndication in some fashion. Be it long-form syndicated talk product like Rush or Laura, music-driven programming like Blair Gardner or Leeza Gibbons, or shorter-form features, prep services or programming aids like Premiere's music monitoring product Mediabase, or (continued on page 14)

Nationwide Market Specialists! San Francisco (415) 289-3790 Over \$1.0 Billion in Radio, Television Station and Cable Sales! Over \$250 Million in Financing secured! Over \$1.0 Billion in Appraisals! **Station Brokerage** Fair Market Valuations Financing • SBA Loans MEDIA SERVICES GROUP, INC. ACQUISITIONS • VALUATIONS • FINANCING • CONSULTATION

Philadelphia (610) 695-9339 Washington (703) 351-5025 Kansas City (913) 498-0040 Providence (401) 454-3130 Salt Lake City (801) 753-8090 Jacksonville (904) 285-3239 Richmond (804) 282-5561

## We offer the same great products, service and support to customers of all sizes.

Prophet Systems has enjoyed phenomenal growth in recent years. We hear the competition may be hinting that we don't offer the same great service to small and midsize organizations that is enjoyed by our large super groups. It's simply not true. Could it be they are jealous of our great product line, tech support and WAN?

Radio is our life. Your business is important. Give us a call. You won't regret it. Conference of the second secon

Prophet Systems, Inc

Sales: (800) 658-4403 Support: (308) 284-8450 Sales & Support Fax: (308) 284-4181 E-mail: sales@prophetsys.com

#### Programming & Positioning

#### (continued from page 12)

simply in the shape of units that are allocated per-station and sold nationally by Premiere.

#### What research tools do you use for support in planning. Does Critical Mass Media play a role?

CMM plays a major role. The tools are music call-out, weekly audience tracking studies, AMTs, perceptuals, format spectrum evaluations, diary analysis, and certain other proprietary software, such as Variety Control for the music-driven products.

#### How has the purchase of NSN created efficiencies within Jacor?

We presently have NSN terrestrial send/receive capabilities in the majority of our markets and should have the full complement on-line by this writing. This will provide us with a bidirectional communications backbone for the

distribution of back room accounting data, shorter-form programming, text, e-mail, etc. The company-wide satellite link for long form programming distribution is presently in a number of markets and will roll out to completion in the first quarter. In the meantime, we are already distributing shared programming in numerous situations. "The Mix" in Cincinnati is supplying various combinations of music, production, talent, and promotion to "Mix" products in Lima, Cleveland, Lexington, and others. WFLZ's highly successful "MJ and BJ" morning program will be utilized on KSLZ St. Louis and others. Chris Collinsworth's Sportstalk program also airs on WLAP Lexington, we have a weekend network of Home and Garden/Auto show programming throughout Ohio/Kentucky as well as a similar Idaho configuration. WFLA Tampa is used as a base network for AM's in Sarasota and Venice. By the time this goes to



WKBN Youngstown

Above, a partial list of Jacor stations that carry Jacor-owned programming

Networks and Dr. Laura Schlessinger.

print there will be dozens of other illustrations.

#### Jacor owns Premiere, Radioactive (EFM) and now Multiverse. What market factors determine moving Jacor syndicated product from competitors to Jacor O&O's?

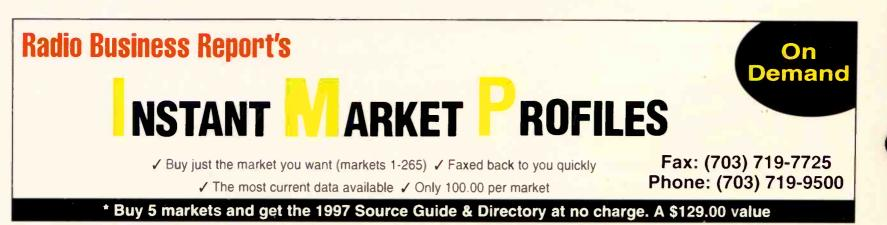
In the scope of things, there has been a minimal reallocation of these intellectual resources. Rush, which appears on well over 600 stations nationally, has been relocated in just six markets total and only one in the top 50. Much the same with Dr. Laura. The majority of our News/Talk products already enjoyed these affiliations. If we expect to continue to be successful in the syndication business we're going to have to remain sensitive to this customer concern, operating Premiere as an independent product syndicator and not purely from the vested interests of individual Jacor radio stations.

#### Do you have any experimental formats on any Jacor O&O's?

I suppose every station whose rating outcome is currently unknown could be defined as experimental. We presently utilize 18 somewhat disparate formats focused on producing profitability. We prefer to go where the competition isn't where possible and this sometimes leads us to an otherwise unserviced format position in a marketplace and this could range from Nostalgia to CHR.

#### Randy Michaels honed his skills in programming. What is it like working for him as Chief Operating Officer?

Rewarding, challenging, inspiring. Randy has extremely powerful leadership qualities including superior intellect, intense passion, loyalty and humor. Equally comfortable discussing the application of liquid yield option notes, or the cancellation of Beavis and Butthead .



WFLA Tampa WSPD Toledo

**KLIX Twin Falls** 

WAMR Venice, FL

WKBN Youngstown

# UTCOMPENT

She took on the day and won the Marconi. Now Dr. Lau a is going to take on the morning and help you enquer the competition. Premiere Radio Networks is proud to present *A Dr. Laura Moment*-a 90 second Monday through Friday feature that includes the stimulating opinions, humor and common sense heard on Dr. Laura's award winning show. And each segment is introduced by Dr. Laura in her own straightforward, compelling style.

A Dr. Laura Moment is a great way to recycle audience from morning drive, to her daily show and back again!

Starting January 1998, A Dr. Laura Moment will be provided on a barter basis to affiliates of the Dr.Laura Schlessinger Show.

Look in the mail for your demo tape of *A Dr. Laura Moment*, or contact your Premiere Radio Networks representative at 312-214-4545.



## It's not only digital. It's PR&E

Now you can get digital technology and PR&E reliability in the same console. Integrity." It's the first digital on-air board that also speaks fluent analog. All 16 inputs can handle analog signals. Ten can also accept digital inputs at any sample rate. So you can deal with the hodgepodge of equipment in real-world studios. A unique architecture also guarantees a level of reliability other digital consoles can't match. So you can rest assured your signal will stay on the air.

And with digital programming, you get seamless show transitions, fewer board-op errors and fewer make goods. For a brochure, call 760-438-3911, visit www.pre.com or e-mail sales@pre.com



The LCD screen and Windous® interface provide access to powerful configuration management and session-based features.



Four special-purpose buses provide automated mix-minus for telephone and remote feeds, each with IFB.



An array of state-of-tbe-ari, floatingpoint digital signal processors perform mixing, routing and other functions.



The 10-character display changes when another audio source is assigned, either manually or at a preassigned time.