
March 30, 1998 Volume 15, Issue 12

Acoustics Architecture Consoles Engineering Ergonomics Integration Furniture Peripherals Patch Bays Supervision Wiring

More than 100 man-years of frontline experience.

That's the kind of systems expertise that PR&E brings to facility consolidation. It's the foresight that comes from 25 years of hindsight. No delays. No overruns. And no fingerpointing.

Contact us at www.pre.com, e-mail sales@pre.com or call us at 760-438-3911.



ADIO NEWS"

Novell approach: Jacor to make stations it's won one with WAN
Kennard backs off campaign finance caper—for now3RBR & Miller Kaplan introduce Total Media Index4NetStar branches into syndie rep business4Hawaii: Locals, pols, bureaucrats conspire to strangle Stangl6Avast, ye lubbers! Pirate radiocasters head for secret Vegas confab6
RBR'S NAB PREVIEW
NAB '98: Booth-by-booth
BROADCAST INVESTMENTS"
Packin' it in at Paxson: Execs get bonus bonanza 11
Media Markets & Money"
Clear Channel finds more loose change on The Street—\$1.1B worth 12 Lowry Mays' communications conglomerate made a number of Wall Street maneuvers to refill its acquisition warchest. When all the dust clears, the take may push north of \$1.25B.
Houston: Heftel finally gets FM that will Span(ish) the market12Susquehanna flows north of Dallas for FM and migratory AM12Cumulus takes its biz to Bismarck and flowers in Florence12Brunswick buy proves Fuller-Jeffrey is a Maine-stay12Radio stocks fare well in Business Week rankings13LA Asian AM skips to Liu13while Oregon 'LOO duo loops to Jacor13Out to launch: Satellite DAB firms firm up plans13Theme song for Radio Disney: "I AM, I said"13

PATRICK COMMUNICATIONS at the NAB CONVENTION LAS VEGAS HILTON SUITE 11-121

Call Today to Discuss Your Brokerage and Financing Needs

R

Larry Patrick President Terry Greenwood Vice President

CIFIC RESEARCH & ENGINEERING

PATRICK COMMUNICATIONS (410) 740-0250, www.patcomm.com

enough said!



The (very independent) Michael Reagan Show

The Dr.Dean Edell Hour

THE **RUSH LIMBAUCH** SHOW



COAST TO COAST AM





For information contact our talk division at (312) 214-4545



Jim Carnegie	Publisher
Katy Bachman VP/Editor-in-Chief Jack Messmer Senior Editor Dave Seyler Senior Editor Carl Marcucci Associate Editor Frank Saxe Associate Editor Mona Wargo FCC Research Consultant	Ken Lee Associate Publisher Cathy Carnegie VP Administration Ronald Greene Executive Director of Production Maggie Daley Account Executive Beth Dell'Isola Account Executive April Olson Admin. Assistant

Jacor: Let the networking begin!

by Katy Bachman

acor (O:JCOR) took a major step toward the consolidated management of its 196 radio stations last week with the announcement that it had signed a master license agreement to use Novell software to manage its financial, marketing, and administrative information, email and Internet access across a wide area network (WAN).

"It's key to the consolidation effort, you've got to save money," said **Steven Gable**, Jacor's director of information technology, who first consulted Jacor before he was hired to put Jacor's network in place. "We're working toward MIS as an important function of radio. This is the first year Jacor budgeted for MIS staffs so engineers aren't torn between two priorities," said Gable.

Jacor's WAN should be completed by the end of the summer, although three beta sites (Denver, Cincinnati, Jacor corporate) are already up and running. Gable says LA is next.

It doesn't take a rocket scientist to know that Jacor's next step later this year is to push audio through its network. That's a much tougher proposition. "The lack of an industry standard for audio servers has slowed deployment of the technology. An Enco system cannot communicate with an RCS system cannot communicate with a Prophet system cannot communicate with a BE system cannot communicate with a Dalet system. You cannot gain any network efficiency by putting different systems on the same server," said **Bill Suffa**, VP, strategic development, Jacor.

Jacor isn't the first to set up a WAN for a radio station group. Shamrock had networked about 24 of its stations and Viacom radio stations were networked, as are all Viacom media properties. But Jacor certainly gets credit for being the biggest radio group to get its nets in a row.

"It's one thing for 20-30 stations, it's another for hundreds. The problems are compounded; it's a huge undertaking," said **Bert Goldman**, VP, Engineering, ABC Radio, who was responsible for the Shamrock network. ABC Radio is half-way through the process of networking the radio side and after that, faces the daunting task of integrating it with the Disney (N:DIS) side.

RBR observation: If you don't know what a WAN is, you soon will. As far as we can tell, there isn't a radio group in this business that isn't looking into an efficient way to share business information and programming across all its properties. That's leading to a new position at radio groups: an MIS director, or, in Jacor's case, a "director of information technology."

No free time fight—for now

by Frank Saxe

FCC Chair Bill Kennard (D) has agreed to slow his proposal to force radio and TV stations to give free air time to candidates. "I do think the FCC would have the jurisdiction to do this on its own, but it is not my intention to act unilaterally," Kennard said during testimony before the House Appropriations subcommittee last week, although he still intends to open a notice of inquiry. "That would get the issues on the table for public debate. We'll consult closely with Congress and get a better sense from them about what to do." Even so, Rep. Harold Rogers (R-KY) pointed out, that debate could be used as evidence if the FCC decides to take the next step.

Kennard's comments came on a day when he drew more fire from Congress. "It ought to be thoroughly debated and go through the normal legislative process," said Rep. **Bob Livingston** (R-LA), chair of the House Appropriations Committee—which oversees the FCC's budget, and would fund the FCC's move to its new office complex.

Kennard also took hits during a Senate Commerce Committee hearing. "My suggestion is you stick to your knitting and try to do the mammoth task that's been given you," said Sen. **Ernest Hollings** (D-SC).

Just how much free time would be sought still remains unclear, but *RBR* has learned that most of the proposals circulating want radio and TV stations to give up one percent of their annual commercial air time.

Meanwhile, FCC Commissioner **Michael Powell** (R) in a speech last week to PBS operators, suggested that allowing commercial broadcasters to buy-off their public interest obligations on public television is an idea "probably worthy of more consideration."

© 1998 Radio Business Report, Inc.

Subscription Cost \$220.00

Publishers of Radio Business Report, Mid-Week News Brief, the Source Guide, Manager's Business Report and the Information Services Group database. Material may not be reproduced without permission.

EDITORIAL/ADVERTISING OFFICES: 6208-B Old Franconia Road, Alexandria, VA 22310 (or) P.O. Box 782, Springfield, VA 22150

Main Phone: 703/719-9500 • Editorial/Sales Fax: 703-719-7910 • Subscription Phone: 703-719-7721 • Subscription Fax: 703-719-7725•

Advertising sales information: Ken Lee 703-719-9500• Fax 703-719-9509

Email the Publisher: JCRBR@aol.com • Email Editor: Kbachman@aol.com • Email Editorial: radiobiz@aol.com • Email Sales: KenLeeRBR@aol.com

Introducing... The RBR/Miller, Kaplan Total Media Index

by Katy Bachman

Detailed local market advertising expenditure information across media has been something of a Holy Grail, until now. Each month, *RBR* will report the *RBR*/Miller, Kaplan Total Media Index. For each major local advertising category, The Total Media Index gives side-by-side advertising expenditures for each of the three major local media—radio, TV, and newspaper—as well as radio's share of total media. (The report does not measure outdoor, magazines, direct mail, or newspaper classifieds.)

This first report for January summarizes media expenditures for the top 25 local ad categories (representing about 90% of all the local ad dollars) from a sample of radio stations in seven markets measured by Competitive Media Reporting (CMR) and Miller, Kaplan's Market X-Ray. The number of markets will increase next month as Miller, Kaplan has a total of 17 markets signed for Market X-Ray.

Radio captures 13.3% of the local ad pie

On the local level, radio does a lot better than the 7% share it gets overall, capturing 13.3% of the local dollars. Still, that's far below newspapers' 47% and TV's 39.5% share.

Against the two biggest local ad categories, Automotive and Restaurants, radio only gets 6.6% and 7.5% of the dollars, respectively. TV's Automotive share is 45.3% and newspapers' 48.1%. In the Restaurant category, TV and newspaper each garner a 46% share.

Radio is doing well among Cellular companies (14%), Financial Services (17.4%), and Grocery Stores (15.5%). In some of the less lucrative categories, radio tends to net one out of every five media dollars.

RBR/Miller Kaplan Total Media Index January 1998 (Expenditures in 000)

Automotive\$41,215\$38,768\$5,639\$85,6226.6%Restaurants15,27215,2732,47733,0227.5Department Stores16,3161,9892,81821,12313,3Foods9,3879,2511,94220,5809.4Communications/Cellular7,8796,7993,91418,59221.1Furniture6,2405,8451,97214,05714.0Financial Services6,2324,9382,35213,52217.4Movies/Theater/Concerts4,5006,4621,38412,34611.2Grocery Stores6,4853,5601,84011,88515.5Appliances & Electronics6,9443,4641,45411,86212.3Hotels/Resorts/Tours8,6191,68681911,1247.4Drug Stores/Products2,1254,4641,1447,73314.7Computers/Office Equipment4,1981,5451,4597,20220.3Other Retail2,8341,9821,9536,76928.9Medical/Dental/Health Insurance2,2292,3181,3125,85922.4Auto Parts/Service1,1163,2031,0845,40320.3Music Stores/CDs/Videos7322,7431,1094,58424.2Transportation2,5631,0187924,37318.1Entertainment-Other/Lottery8321,3831,9044,11946.2Home Improvement <t< th=""><th>Category</th><th>ewspaper</th><th>тv</th><th>Radio</th><th>Total Media</th><th>Radio % of Total</th></t<>	Category	ewspaper	тv	Radio	Total Media	Radio % of Total
Restaurants15,27215,2732,47733,0227.5Department Stores16,3161,9892,81821,12313.3Foods9,3879,2511,94220,5809.4Communications/Cellular7,8796,7993,91418,59221.1Furniture6,2405,8451,97214,05714.0Financial Services6,2324,9382,35213,52217.4Movies/Theater/Concerts4,5006,4621,38412,34611.2Grocery Stores6,4853,5601,84011,88515.5Appliances & Electronics6,9443,4641,45411,86212.3Hotels/Resorts/Tours8,6191,68681911,1247.4Drug Stores/Products2,1254,4641,1447,73314.7Computers/Office Equipment4,1981,5451,4597,20220.3Other Retail2,8341,9821,9536,76928.9Medical/Dental/Health Insurance2,2292,3181,3125,85922.4Auto Parts/Service1,1163,2031,0845,40320.3Music Stores/CDs/Videos7322,7431,1094,58424.2Transportation2,5631,0187924,37318.1Entertainment-Other/Lottery8321,3831,9044,11946.2Home Improvement1,9441,2188243,98620.7	and the second					lensed and a second second
Department Stores16,3161,9892,81821,12313.3Foods9,3879,2511,94220,5809.4Communications/Cellular7,8796,7993,91418,59221.1Furniture6,2405,8451,97214,05714.0Financial Services6,2324,9382,35213,52217.4Movies/Theater/Concerts4,5006,4621,38412,34611.2Grocery Stores6,4853,5601,84011,88515.5Appliances & Electronics6,9443,4641,45411,86212.3Hotels/Resorts/Tours8,6191,68681911,1247.4Drug Stores/Products2,1254,4641,1447,73314.7Computers/Office Equipment4,1981,5451,4597,20220.3Other Retail2,8341,9821,9536,76928.9Medical/Dental/Health Insurance2,2292,3181,3125,85922.4Auto Parts/Service1,1163,2031,0845,40320.3Music Stores/CDs/Videos7322,7431,1094,58424.2Transportation2,5631,0187924,37318.1Entertainment-Other/Lottery8321,3831,9044,11946.2Home Improvement1,9441,2188243,98620.7						
Foods9,3879,2511,94220,5809.4Communications/Cellular7,8796,7993,91418,59221.1Furniture6,2405,8451,97214,05714.0Financial Services6,2324,9382,35213,52217.4Movies/Theater/Concerts4,5006,4621,38412,34611.2Grocery Stores6,4853,5601,84011,88515.5Appliances & Electronics6,9443,4641,45411,86212.3Hotels/Resorts/Tours8,6191,68681911,1247.4Drug Stores/Products2,1254,4641,1447,73314.7Computers/Office Equipment4,1981,5451,4597,20220.3Other Retail2,8341,9821,9536,76928.9Medical/Dental/Health Insurance2,2292,3181,3125,85922.4Auto Parts/Service1,1163,2031,0845,40320.3Music Stores/CDs/Videos7322,7431,1094,58424.2Transportation2,5631,0187924,37318.1Entertainment-Other/Lottery8321,3831,9044,11946.2Home Improvement1,9441,2188243,98620.7						
Communications/Cellular7,8796,7993,91418,59221.1Furniture6,2405,8451,97214,05714.0Financial Services6,2324,9382,35213,52217.4Movies/Theater/Concerts4,5006,4621,38412,34611.2Grocery Stores6,4853,5601,84011,88515.5Appliances & Electronics6,9443,4641,45411,86212.3Hotels/Resorts/Tours8,6191,68681911,1247.4Drug Stores/Products2,1254,4641,1447,73314.7Computers/Office Equipment4,1981,5451,4597,20220.3Other Retail2,8341,9821,9536,76928.9Medical/Dental/Health Insurance2,2292,3181,3125,85922.4Auto Parts/Service1,1163,2031,0845,40320.3Music Stores/CDs/Videos7322,7431,1094,58424.2Transportation2,5631,0187924,37318.1Entertainment-Other/Lottery8321,3831,9044,11946.2Home Improvement1,9441,2188243,98620.7						
Furniture6,2405,8451,97214,05714.0Financial Services6,2324,9382,35213,52217.4Movies/Theater/Concerts4,5006,4621,38412,34611.2Grocery Stores6,4853,5601,84011,88515.5Appliances & Electronics6,9443,4641,45411,86212.3Hotels/Resorts/Tours8,6191,68681911,1247.4Drug Stores/Products2,1254,4641,1447,73314.7Computers/Office Equipment4,1981,5451,4597,20220.3Other Retail2,8341,9821,9536,76928.9Medical/Dental/Health Insurance2,2292,3181,3125,85922.4Auto Parts/Service1,1163,2031,0845,40320.3Music Stores/CDs/Videos7322,7431,1094,58424.2Transportation2,5631,0187924,37318.1Entertainment-Other/Lottery8321,3831,9044,11946.2Home Improvement1,9441,2188243,98620.7		and the second se	and the second			
Financial Services6,2324,9382,35213,52217.4Movies/Theater/Concerts4,5006,4621,38412,34611.2Grocery Stores6,4853,5601,84011,88515.5Appliances & Electronics6,9443,4641,45411,86212.3Hotels/Resorts/Tours8,6191,68681911,1247.4Drug Stores/Products2,1254,4641,1447,73314.7Computers/Office Equipment4,1981,5451,4597,20220.3Other Retail2,8341,9821,9536,76928.9Medical/Dental/Health Insurance2,2292,3181,3125,85922.4Auto Parts/Service1,1163,2031,0845,40320.3Music Stores/CDs/Videos7322,7431,1094,58424.2Transportation2,5631,0187924,37318.1Entertainment-Other/Lottery8321,3831,9044,11946.2Home Improvement1,9441,2188243,98620.7						
Movies/Theater/Concerts4,5006,4621,38412,34611.2Grocery Stores6,4853,5601,84011,88515.5Appliances & Electronics6,9443,4641,45411,86212.3Hotels/Resorts/Tours8,6191,68681911,1247.4Drug Stores/Products2,1254,4641,1447,73314.7Computers/Office Equipment4,1981,5451,4597,20220.3Other Retail2,8341,9821,9536,76928.9Medical/Dental/Health Insurance2,2292,3181,3125,85922.4Auto Parts/Service1,1163,2031,0845,40320.3Music Stores/CDs/Videos7322,7431,1094,58424.2Transportation2,5631,0187924,37318.1Entertainment-Other/Lottery8321,3831,9044,11946.2Home Improvement1,9441,2188243,98620.7						
Grocery Stores6,4853,5601,84011,88515.5Appliances & Electronics6,9443,4641,45411,86212.3Hotels/Resorts/Tours8,6191,68681911,1247.4Drug Stores/Products2,1254,4641,1447,73314.7Computers/Office Equipment4,1981,5451,4597,20220.3Other Retail2,8341,9821,9536,76928.9Medical/Dental/Health Insurance2,2292,3181,3125,85922.4Auto Parts/Service1,1163,2031,0845,40320.3Music Stores/CDs/Videos7322,7431,1094,58424.2Transportation2,5631,0187924,37318.1Entertainment-Other/Lottery8321,3831,9044,11946.2Home Improvement1,9441,2188243,98620.7						
Appliances & Electronics6,9443,4641,45411,86212.3Hotels/Resorts/Tours8,6191,68681911,1247.4Drug Stores/Products2,1254,4641,1447,73314.7Computers/Office Equipment4,1981,5451,4597,20220.3Other Retail2,8341,9821,9536,76928.9Medical/Dental/Health Insurance2,2292,3181,3125,85922.4Auto Parts/Service1,1163,2031,0845,40320.3Music Stores/CDs/Videos7322,7431,1094,58424.2Transportation2,5631,0187924,37318.1Entertainment-Other/Lottery8321,3831,9044,11946.2Home Improvement1,9441,2188243,98620.7						
Hotels/Resorts/Tours8,6191,68681911,1247.4Drug Stores/Products2,1254,4641,1447,73314.7Computers/Office Equipment4,1981,5451,4597,20220.3Other Retail2,8341,9821,9536,76928.9Medical/Dental/Health Insurance2,2292,3181,3125,85922.4Auto Parts/Service1,1163,2031,0845,40320.3Music Stores/CDs/Videos7322,7431,1094,58424.2Transportation2,5631,0187924,37318.1Entertainment-Other/Lottery8321,3831,9044,11946.2Home Improvement1,9441,2188243,98620.7						
Drug Stores/Products2,1254,4641,1447,73314.7Computers/Office Equipment4,1981,5451,4597,20220.3Other Retail2,8341,9821,9536,76928.9Medical/Dental/Health Insurance2,2292,3181,3125,85922.4Auto Parts/Service1,1163,2031,0845,40320.3Music Stores/CDs/Videos7322,7431,1094,58424.2Transportation2,5631,0187924,37318.1Entertainment-Other/Lottery8321,3831,9044,11946.2Home Improvement1,9441,2188243,98620.7						
Computers/Office Equipment4,1981,5451,4597,20220.3Other Retail2,8341,9821,9536,76928.9Medical/Dental/Health Insurance2,2292,3181,3125,85922.4Auto Parts/Service1,1163,2031,0845,40320.3Music Stores/CDs/Videos7322,7431,1094,58424.2Transportation2,5631,0187924,37318.1Entertainment-Other/Lottery8321,3831,9044,11946.2Home Improvement1,9441,2188243,98620.7				1,144		14.7
Other Retail2,8341,9821,9536,76928.9Medical/Dental/Health Insurance2,2292,3181,3125,85922.4Auto Parts/Service1,1163,2031,0845,40320.3Music Stores/CDs/Videos7322,7431,1094,58424.2Transportation2,5631,0187924,37318.1Entertainment-Other/Lottery8321,3831,9044,11946.2Home Improvement1,9441,2188243,98620.7				1,459		20.3
Auto Parts/Service1,1163,2031,0845,40320.3Music Stores/CDs/Videos7322,7431,1094,58424.2Transportation2,5631,0187924,37318.1Entertainment-Other/Lottery8321,3831,9044,11946.2Home Improvement1,9441,2188243,98620.7				1,953	6,769	28.9
Music Stores/CDs/Videos7322,7431,1094,58424.2Transportation2,5631,0187924,37318.1Entertainment-Other/Lottery8321,3831,9044,11946.2Home Improvement1,9441,2188243,98620.7	Medical/Dental/Health Insurance	2,229	2,318	1,312	5,859	22.4
Transportation2,5631,0187924,37318.1Entertainment-Other/Lottery8321,3831,9044,11946.2Home Improvement1,9441,2188243,98620.7	Auto Parts/Service	1,116	3,203	1,084	5,403	20.3
Entertainment-Other/Lottery8321,3831,9044,11946.2Home Improvement1,9441,2188243,98620.7	Music Stores/CDs/Videos	732	2,743	1,109	4,584	24.2
Home Improvement 1,944 1,218 824 3,986 20.7	Transportation	2,563	1,018	792	4,373	18.1
	Entertainment-Other/Lottery	832	1,383	1,904	4,119	46.2
	Home Improvement	1,944	1,218	824	3,986	20.7
Professional Services 445 2,578 939 3,962 23.7	Professional Services	445	2,578	939	3,962	23.7
Beverages 187 1,979 1,207 3,373 35.8	Beverages	187	1,979	1,207	3,373	35.8
Television 1,034 724 1,337 3,095 43.2	Television	1,034	724	1,337	3,095	43.2
Personal Fitness & Weight Centers 320 2,049 410 2,779 14.8	Personal Fitness & Weight Center	s 320	2,049	410	2,779	14.8
Publications 404 924 450 1,778 25.3	Publications	404	924	450	1,778	25.3
TOTAL \$150,052 \$126,163 \$42,535 \$318,750 13.3%	TOTAL	\$150,052	\$126,163	\$42,535	\$318,750	13.3%

* Based on Media Market X-Ray composite data for 7 markets (Dallas, Atlanta, Minneapolis-St. Paul, Pittsburgh, Portland, OR, Providence, Seattle). Newspaper and television data compiled by Competitive Media Reporting and radio data compiled by Miller, Kaplan, Arase & Co., CPA's. For further information contact George Nadel Rivin at (818) 769-2010.

NetStar expands to the rep biz

by Katy Bachman

Newbie syndicator NetStar, which jumped into the syndication biz last summer with "The Susan Powter Show" and "Psychic Friends Radio Network," is now branching into the rep business. Calling it a "cooperative sales agreement," NetStar will rep ProStar Entertainment's weekend show, "The Movie Show On Radio," launching April 4 on 40 stations.

"One thing kind of led to another," said NetStar President **Stephen Youlios** about why NetStar decided to rep niche Talk programming. "We have our sales staff in place and we thought, 'why not take two or three narrow special-interest shows and make money for them as well?" Part of the strategy is for NetStar to go direct to advertisers with sponsorship packages that conceptually tie together the show and the advertiser.

By no means does Youlios intend for the rep biz to be NetStar's primary focus. "Our primary focus is our product, that's what we want to be known for," he said, adding that the company is working on adding two more shows this year.

In the meantime, repping can put money in the bank for NetStar, while it works to build audiences for its Talk programming. "You need a long-term view and you need to be well-financed. If we can bring some more money in the front door, we can weather the storm better," said Youlios.

So far, the syndication road hasn't been a smooth one for NetStar. Powter has 25 affiliates, but since Psychic Friends producer Inphomation Communications filed for bankruptcy protection in February, many, including Youlios, wonder about the future of the radio show, currently at 12 affiliates.

RBR observation: NetStar had to do something to protect its business. According to *RBR* sources, the syndication marketplace is soft—there's so much product that advertisers can be choosy and shows that don't have critical mass will have a tough time getting attention, lifestyle sell or not. NetStar isn't the only company hedging its bets. Reps such as MediaAmerica have jumped into syndication and syndicators such as NetStar have expanded into sales representation.

More Choice

The radio industry is changing, and you've asked AP to change along with you – to offer you more choice.

The Associated Press is introducing new, flexible packaging options for our radio products, to meet your programming needs.

You asked for more content – and we've Got it.

You asked for more pricing options – and we've Got it.

You asked for digital audio software – and we've Got it.

More content. More options. More technology.

For more information call The Associated Press 800-527-7234



Got it.

Content and **Technology**

Hawaiian paradise lost

by Frank Saxe

Tower siting can be a nightmare for any owner, but a Hawaiian broadcaster says he has lost his home and nearly \$1M fighting for nearly two years to get a tower construction permit for two new FM's he was trying to put on the air in Kekaha and Poipu on the island of Kauai. Stangl Broadcasting Inc. owner Casey Stangl claims "Kafkaesque" political influence and bureaucratic foot-dragging forced him to sell the tower CPs to The Tower Company March 17, which erected the 250-foot tower just four days later. Stangl is also trying to sell the broadcast CP's to Visionary Related Entertainment Inc. which already owns six Hawaiian stations.

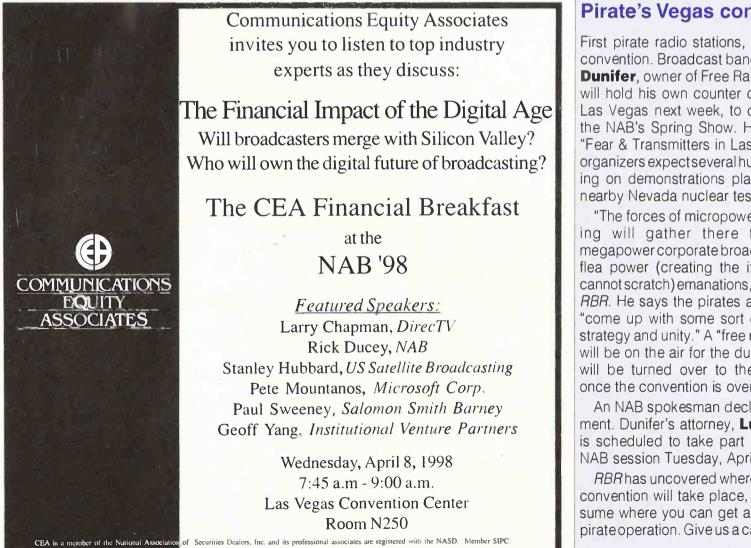
"Someone very powerful in Washington, DC is conducting a very serious witch hunt and is strong-arming the FCC," Stangl wrote the Commission in early March.

"Because of Commission delay in acting, serious cash flow problems compelled SBI to sell its development rights," explains Richard Helmick, Stangl's Washington attorney, in a letter sent to the FCC last week.

Stangl won all the necessary local and state permits, but then ran into opposition. A group known as Save Haupu Ridge lobbied Rep. Patsy Mink (D-HI) arguing the ridge "has cultural and religious significance to the Native Hawaiian people." On March 4, the FCC informed Stangl it would begin looking into that possibility, despite a report from the Office of Hawaiian Affairs 18-months earlier to the contrary.

"No known archaeological remains exist and the tower will not significantly alter the landscape and/or surrounding scenery," wrote Deputy Administrator Martha Ross. Even so, Federal EPA laws forced the FCC to move forward with its own investigation.

Casting additional shadows on the case is the man leading the charge against the tower. Monroe Richman, M.D. is the surrogate father to Zacheriah Branch Harmony, who works for KUAI-AM Eleele, which



Rep. Mink admits she was involved. but denies twisting any arms. "With the FCC we were simply inquiring on the status of the applications. I feel that due process was not given to the community that became very much interested and opposed to the location of the tower," Mink said last week. But in a Jan. 1997 letter sent to former FCC Chair Reed Hundt obtained by RBR, Mink writes "I...urge that you delay any action."

"I don't think we've ever had a case like this one," says Jennifer Dine, an attorney in the FCC's Audio Service Bureau. While she admits the Kauai case has been "a very sensitive issue" she flatly denies there has been any political influence at work. "That's ridiculous," she says, adding Richman was just one of many voices in opposition.

Pirate's Vegas convention

First pirate radio stations, now a pirate convention. Broadcast bandit Stephen Dunifer, owner of Free Radio Berkeley, will hold his own counter convention in Las Vegas next week, to coincide with the NAB's Spring Show. He's calling it "Fear & Transmitters in Las Vegas" and organizers expects everal hundred, drawing on demonstrations planned for the nearby Nevada nuclear test site.

"The forces of micropower broadcasting will gather there to confront megapower corporate broadcasters with flea power (creating the itch the FCC cannot scratch) emanations," Dunifer tells RBR. He says the pirates are hoping to "come up with some sort of a national strategy and unity." A "free radio station" will be on the air for the duration, which will be turned over to the community once the convention is over.

An NAB spokesman declined to comment. Dunifer's attorney, Luke Hiken, is scheduled to take part in an official NAB session Tuesday, April 7.

RBR has uncovered where the counter convention will take place, and we presume where you can get a look at their pirate operation. Give us a call for details.

'98 PREVIEW • NAB '98 PREVIEW • NAB '98 PREVIEW • NAB '98 PREVIEW • NAB '98 PREVIE WNAB '98

by Carl Marcucci

NAB '98; The convergence marketplace

Booth #

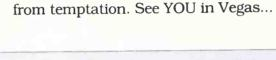
RL4306

Covering everything from speakers to satellites, this year's Spring NAB promises an eye-opening preview of what's new in the world of broadcast engineering, as the industry continues its transition to digital. With more than 100,000 attendees finding their way to 200 radio exhibitors (1,300 total) and more than 60 ses-

Remote equipment

Avocet removes echo with Delay CancellerTM

Solving the problem of delays and echoes with remote ops, Avocet Instruments will introduce The Delay Canceller[™], which, rather than requiring a mix-minus feed back from the station, allows the remote site to simply monitor off-air audio by removing remote talent audio from the air feed. The patent-pending technology can correct for delays up to 800 milliseconds.



gathering dust.

Comrex unveils Vector POTS codec



The only codec delivering 15 kHz twoway audio over POTS lines, the Vector includes a three channel mixer which lessens the amount of equipment needed at remote sites. Vector is also compatible with Comrex's HotLine POTS codec.

sions covering management, sales,

engineering, law, new media and

HDTV, the gambling tables will be

shame of casino credit card cash ad-

vances, RBR's NAB New Product Pre-

view should help chart a course away

In an added effort to save readers the



Digital delivery systems

StarGuide awarded patent, adds new interface module

StarGuide Digital Networks, the engine behind The Musicam Express store-and-forward "hub" technology, was awarded a patent Feb. 9. "It's basically directed at store and forward systems that store and forward audio without using compres-



sion and decompression in the transmission process. By only compressing and decompressing the audio once, it preserves the quality of the original transmission. It's a method patent, so it doesn't matter what kind of system you use in the middle to do it (T1, ISDN, satellite)," said **Bob Ryan**, EVP, StarGuide.

IBOC 'til you drop DRE---Special Technology Exhibits **Booth 37-38**

USADR—Special Technology Exhibits

Booth # 29-32

At NAB '98, you can not only "IBOC" 'til you drop, but have more than a "DAB" to do 'ya. Broadcasters interested in the current state of DAB in America will be able to meet and greet the two IBOC proponents. Both USADR and DRE will be detailing and/or demonstrating their systems all week at the booths listed above.

For those interested in a more detailed overview of the two IBOC systems and worldwide issues affecting DAB in general, Milford "Smitty" Smith, NRSC's DAB subcommittee co-chair and VP engineering, Greater Media, is hosting a conference "Digital Sound Broadcasting: Worldwide Expectations and Progress," Sunday, April 5 from 9:30A to 4P at the LVCC room N-113. Both Derek Kumar, VP engineering, DRE and E. Glynn Walden, director of engineering, CBS Radio will be presenting their latest papers, along with 14 other companies in the DAB field.

StarGuide will introduce its new Ethernet interface module for the StarGuide II Digital Multimedia Receiver. The module will enable delivery of streaming text, audio and video to LANs and PCs. So virtually any type of data received from satellite can be routed to remote sites via internet and ethernet connections, providing broadcasters the ability to route everything from training videos to live programming directly to the PC.

Traffic & billing

CBSI emphasizes power of information



Booth #

RL2120

Custom Business Systems, Inc. (CBSI) will be featuring two new tools for management. For improved reporting capabilities, its "Clickthru Analysis" technique offers multiple levels of detail and breakdowns to be accessed by double clicking on screen information provided by CBSI's existing software packages.

The "Integrated Sales Manager" is CBSI's new suite of contract management, proposal writing and sales forecasting tools, which interfaces into the company's traffic software.

SMARTS unveils the next generation

Updated to run on the Windows 95 operating system, SMARTS incorporates billing and traffic software with simple point and click access for inputting orders across dozens of stations, generating reports and program logs. All information can be printed, written to a disk, sent via LANs or internet to stations from a

Transmitters/ RF equipment

Harris to feature ZD20CD transmitter

centralized point.

Booth # RL6309

Part of Harris' Platinum Z-line of solid state transmitters, the 20 kW ZD20CD includes Harris' DIGIT CD digital FM exciter. Because it consists of two Z-10 10 kW transmitters, redundancy is maximized. Options include 3 dB hybrid or switchless combiner versions. The revolutionary Z Plane combiner offers hot pluggable modules and automatically maximizes RF output power under fault conditions.

Moseley to display MasterController



Providing a graphical interface that controls Moseley's MRC 2 and 1620 Remote Control systems, the MasterController for Windows 95[™] gives broadcasters programmable remote control of transmitter facilities. Included in the software package are logging of alarms and events with customizable displays and reports.

GEI makes upgrades easier



QEI Corporation is featuring new transportable RF systems for addressing upgrades, LMA transmitter sites and emergency backup. Purchase or lease options available with solid-state or single-tube power levels to 10kW. The size of a small U-Haul, these units are completely self-contained, pre-wired and pre-assembled.



B.A.C. is back

Fidelipac will be showing the return of Broadcast Audio Consoles (B.A.C.) to the industry with the new BA1230, a low-priced, 12 fader, 30-input digital console ergonomically designed for better placement of equipment.

Booth #

RL2006

Booth #

RL6309

Harris debuts second generation DRC2000

New features to the DRC2000 include linking between APUs (audio processing units), seamlessly controlling any



routing that's available and doubling the input capability. Harris has also added an additional stereo bus to be used with 16 adjustable reverb presets. Standard features include 7 filters for each parametric EQ band of the 5-band EQ per channel, separate inputs for off-air monitoring, security-protected settings and an ABC select for every fader.

RCS offers new Klotz console RL4101

Radio Computing Systems will be featuring the Klotz DC Lite digital console, a smaller version of the DC model. Features include 8 faders, 24 analog or digital inputs and voice processing

AMS Neve jazzes Libra Live console



Booth

U.K.-based AMS Neve will be showing new hardware/software improvements for the Libra Live digital production console including an enhanced IFB matrix with output on every fader, a new split console mode enabling independent live and preset modes of operation and an improved "on-air' logic which safeguards against any inadvertent move that could take the console off air.

Auditronics features 3001 series



Auditronics' NuStar 3001 series is updated with a new 30 position mainframe, new color, styling and upgraded Vu meters. CEs can configure any combination of analog or digital inputs, and the console is entirely modular to 18 faders/36 inputs. Full 48 kHz sample rate.



Signal processing

Telos/Cutting Edge updates Omnia.fm



Cutting Edge will be showing revised control software for its Omnia.fm DSP processor to include remote control and access, dayparting and security features. Upgrades are simplified by storing processing structures on a removable PC card. All upgrade software will be made free to existing customers.



Numerical Schedule Planner Options Eds View Annual Mark <	Numerical Numerical <t< th=""><th>INESTMENT BOFTWART</th><th>STATION MINNAGEMENT LOUIS COME</th><th>INT SOFTWARE</th><th>OT HARD AND DESIGNATION OF TAXABLE PARTY.</th><th>and places states</th><th>t Window Help</th><th>Rep Firm</th><th>Spots</th></t<>	INESTMENT BOFTWART	STATION MINNAGEMENT LOUIS COME	INT SOFTWARE	OT HARD AND DESIGNATION OF TAXABLE PARTY.	and places states	t Window Help	Rep Firm	Spots
Manif Manif <th< th=""><th>Note Note <th< th=""><th></th><th></th><th>Account Nam</th><th></th><th>Crea</th><th>ite Select</th><th></th><th></th></th<></th></th<>	Note Note <th< th=""><th></th><th></th><th>Account Nam</th><th></th><th>Crea</th><th>ite Select</th><th></th><th></th></th<>			Account Nam		Crea	ite Select		
Options Edit View Help Escape Elp Entref Home France Calls Stream 100 20009 100 20009 Calls 20009 Calls Stream 100 100 20009 100 100 20009 Calls 20009	Options Edit View Help Escape elp Edit Arrow More 519230 Daypart Burgento			Wolf	Contraction of the second	- Warne			207-131-7890
Scape Heip Enter Home Renth Arrowy Lit More Strate Log Hare Log Hare Burgent	Description Description Description Description Description 5192130 Daysent Bug/filddag/His/r/10:00=30:00p Lob Us2 Tob		K95 Graphical Schedule P	lanner		_		_	
Escape eight Arrow More 512 38 Burgenatt Burgethiddag/Hight 20::00-3:00-5 G05 595 x59 G01 270098 Meeting 514 738 Burgenatt Burgethiddag/Hight 20::00-3:00-5 G05 595 x59 G01 270098 Meeting 514 735 Hape LEETS State 100 Hape LEETS State 100 Hape LEETS Total 2807 1002 2907 of 21 514 7455 BURP Hype LEETS State 100 Hape LEETS Total 2807 1002 2907 of 21 514 7455 BURP Hype LEETS State 100 Hape LEETS Hape LEET	Escape elp Enter Home Rght Arrow More Seretale Daypart Buy Arrow Buy		Options Edit View Help					CAL	1 8
S# #2130 Daypart 1002 Dip 60 p 60 p 59 57 p 3 10 1111 a 111111 a 1111 a 1111 a	Strend Barriel Bugettilddagettight:10:00g-3:00g 0.0 60 695.55 5.40 5.41 210.08 Cell Strend Barriel B		Escape Help Enter Hon	ne Raht Arrow	Lft Arrow		More	Nam	Follow to Date Aptim
Organization Organization <th< td=""><td>Proven Daypart Yield Analysis Daypart Yield Analysis Dot Total 2987 Total 2</td><td></td><td></td><td></td><td></td><td>sp</td><td></td><td>the second se</td><td></td></th<>	Proven Daypart Yield Analysis Daypart Yield Analysis Dot Total 2987 Total 2					sp		the second se	
Organization Organization <th< td=""><td>Proven Daypart Yield Analysis Daypart Yield Analysis Dot Total 2987 Total 2</td><td></td><td>Contract Log Hame</td><td>BUMP MOS TUS</td><td>We7 Th8 Fr9</td><td>Sa 10 Su</td><td>A Hau</td><td></td><td></td></th<>	Proven Daypart Yield Analysis Daypart Yield Analysis Dot Total 2987 Total 2		Contract Log Hame	BUMP MOS TUS	We7 Th8 Fr9	Sa 10 Su	A Hau		
Section 1 1	Display Total 2907 Total 2907 <thttp: th="" www<=""> <th< td=""><td></td><td>540439C APPLEBEES</td><td></td><td></td><td></td><td></td><td></td><td></td></th<></thttp:>		540439C APPLEBEES						
Section 1 1	Statistic of bit Trik BOOKSTORE Outs Stroket 1 of 14 1 of 14 1 of 14 1 of 14 1 of 280		Stott 16 STHLETIC SUPPLY	Daypart Yield Analysis	The off sectors			- 1 M M	These of the second
Strikes Def TON BOOKSTORE	Statistics Delition BOOKSTORE BY 12560 Delition Delition Delition BookStore By 12560 Delition BookStore By 12560 Delition				1+	1 - 3	6 80%	• Total	12987 100% 2987 of
Strikes Def TON BOOKSTORE	Statistics Delition BOOKSTORE BY 12560 Delition Delition Delition BookStore By 12560 Delition BookStore By 12560 Delition		540444B B DALTON BOOKSTORE	Draview		S 2 - 1			
Story Part Brick In & ROBE INS Status encoded Instant Constant Constant Constant Status encoded Answer in the constant Integrated Sales Midday Imm Units Amount Yield Avg per Spot Mon-Fri Overright 21 min 25 \$928.00 \$39.43 \$33.12 Mon-Fri Overright 21 min 25 \$928.00 \$39.43 \$33.12 Morning 272 min 303 \$28,659.00 \$106.43 \$94.59 Midday 305 min 321 \$30,658.00 \$101.41 \$99.02 Evering 288 min 322 \$26,099.00 \$41.79 \$177.70 Full Day 1,163 min 1/248 \$112,693.00 \$104.41 \$99.02 Sat Overright 11 min 11 \$462.00 \$42.00 \$42.00 Morning 30 min 36 \$2,823.00 \$84.79 \$77.70 Full Day 1,163 min 1248 \$112,693.00 \$101.41 \$99.021 Sat Overright 11 min 11 \$462.00 \$42.00 \$42.00 Midday </td <td>Stort AR BRSSKIA & RUBBINS Stort AR BLACKLELIS Stort AR Addate to edition Integrated Sales Monitory Management Midday Intuitive Reporting Set Starting Set Arman Start Start Intuitive Reporting Set Start Midday 200 min Set Start Owernight 11 min 11 min 11 Set Start Set Start Overnight 11 min 11 min 11 Set Set Overnight 11 min Set Set Set</td> <td></td> <td>54 1268B B DALTON BOOKSTORE</td> <td>101101</td> <td>TANKS OF THE OWNER</td> <td>-</td> <td></td> <td>ALL COME</td> <td>A Call North A</td>	Stort AR BRSSKIA & RUBBINS Stort AR BLACKLELIS Stort AR Addate to edition Integrated Sales Monitory Management Midday Intuitive Reporting Set Starting Set Arman Start Start Intuitive Reporting Set Start Midday 200 min Set Start Owernight 11 min 11 min 11 Set Start Set Start Overnight 11 min 11 min 11 Set Set Overnight 11 min Set Set Set		54 1268B B DALTON BOOKSTORE	101101	TANKS OF THE OWNER	-		ALL COME	A Call North A
Story Part Brick In & ROBE INS Status encoded Instant Constant Constant Constant Status encoded Answer in the constant Integrated Sales Midday Imm Units Amount Yield Avg per Spot Mon-Fri Overright 21 min 25 \$928.00 \$39.43 \$33.12 Mon-Fri Overright 21 min 25 \$928.00 \$39.43 \$33.12 Morning 272 min 303 \$28,659.00 \$106.43 \$94.59 Midday 305 min 321 \$30,658.00 \$101.41 \$99.02 Evering 288 min 322 \$26,099.00 \$41.79 \$177.70 Full Day 1,163 min 1/248 \$112,693.00 \$104.41 \$99.02 Sat Overright 11 min 11 \$462.00 \$42.00 \$42.00 Morning 30 min 36 \$2,823.00 \$84.79 \$77.70 Full Day 1,163 min 1248 \$112,693.00 \$101.41 \$99.021 Sat Overright 11 min 11 \$462.00 \$42.00 \$42.00 Midday </td <td>Stort AR BRSSKIA & RUBBINS Stort AR BLACKLELIS Stort AR Addate to edition Integrated Sales Monitory Management Midday Intuitive Reporting Set Starting Set Arman Start Start Intuitive Reporting Set Start Midday 200 min Set Start Owernight 11 min 11 min 11 Set Start Set Start Overnight 11 min 11 min 11 Set Set Overnight 11 min Set Set Set</td> <td></td> <td>54 1268D B DALTON BOOKSTORE</td> <td></td> <td></td> <td></td> <td></td> <td>5</td> <td></td>	Stort AR BRSSKIA & RUBBINS Stort AR BLACKLELIS Stort AR Addate to edition Integrated Sales Monitory Management Midday Intuitive Reporting Set Starting Set Arman Start Start Intuitive Reporting Set Start Midday 200 min Set Start Owernight 11 min 11 min 11 Set Start Set Start Overnight 11 min 11 min 11 Set Set Overnight 11 min Set Set Set		54 1268D B DALTON BOOKSTORE					5	
District Display	District Displat Time Units Amounit Yield Avg per Spot Select a Line and date to edirion Orange 222 min 303 \$28,659.00 \$105.43 \$94.59 Integrated Sales Management Morning 272 min 303 \$28,659.00 \$101.41 \$99.70 Fillow Morning 272 min 303 \$26,098.00 \$101.41 \$99.70 Notation 270 min 276 \$27,300.00 \$101.41 \$99.70 Field Day 1,163 min 1,249 \$112,583.00 \$96.78 \$90.21 Separting 288 min 32 \$2,320.00 \$91.43 \$90.21 Set Overright 11 min 11 \$462.00 \$42.00 Worning 30 min 38 \$2,823.00 \$91.43 \$72.88 Midday 200 min 38 \$2,823.00 \$91.43 \$72.88 Midday 270 min 28 \$2,228.00 \$94.00 \$79.03 Ful Day 125 min 194 \$10,321.00 \$92.85 \$77.10 Sun Overright <td></td> <td>540447R BASKIN & ROBBINS</td> <td></td> <td>D</td> <td>aypart 1</td> <td>rield Analysis</td> <td></td> <td></td>		540447R BASKIN & ROBBINS		D	aypart 1	rield Analysis		
Stort 30 Start 10 fail Mon-Fri Overright 21 min 25 \$928.00 \$39.43 \$33.12 Select a Line and date to ediri Model 272 min 303 \$28,659.00 \$105.43 \$94.59 Select a Line and date to ediri Model 272 min 303 \$28,659.00 \$106.43 \$94.59 Integrated Sales Monon 270 min 226 \$27,330.00 \$101.41 \$99.02 Evening 288 min 323 \$22,609.00 \$96.78 \$90.21 Set Overright 11 min 11 \$462.00 \$42.00 Worning 30 min 36 \$2,823.00 \$96.78 \$90.21 Set Overright 11 min 11 \$462.00 \$42.00 Morning 30 min 36 \$2,823.00 \$97.63 Morning 30 min 36 \$2,225.00 \$90.21 Set Intuitive Beporting 27 min 22 \$3,106.00 \$101.80 \$97.03	Store Store <td< td=""><td></td><td>54 12 13H IBHSKIN & RUBBINS</td><td></td><td></td><td></td><td></td><td></td><td></td></td<>		54 12 13H IBHSKIN & RUBBINS						
Select a Line and date to edrive Overright 21 min 303 \$28,659,00 \$105,43 \$94,59 Integrated Sales Maday 305 min 321 \$30,668,00 \$100,455 \$99,02 Integrated Sales Management 288 min 323 \$25,099,00 \$94,79 \$77,70 Full Day 1,163 min 1,246 \$112,683,00 \$96,78 \$90,21 Sat Overnight 11 min 11 \$462,00 \$42,00 \$42,00 Widday 20 min 32 \$3,106,00 \$101,41 \$99,02 \$101,41 \$99,02 Full Day 1,163 min 1,246 \$112,683,00 \$96,78 \$90,21 Sat Overnight 11 min 11 \$462,00 \$42,00 \$42,00 Widday 27 min 28 \$2,226,00 \$84,40 \$97,63 Midday 27 min 27 \$1,916,00 \$70,83 \$70,83 Full Day 125 min 134 \$10,310,00 \$82,86 \$77,10 Sun	Norming 272 min 203 \$28,659,00 \$105,43 \$94,59 Select a Line and date to ediri Midday 305 min 321 \$30,668,00 \$100,55 \$95,54 Integrated Sales Management Midday 306 min 323 \$22,098,00 \$401,41 \$99,02 Full Day 1,163 min 1248 \$112,683,00 \$96,78 \$90,21 Sale Overnight 11 min 11 \$462,00 \$42,00 \$42,00 Nidday 20 min 328 \$2,226,00 \$96,78 \$90,21 Sale Overnight 11 min 11 \$462,00 \$42,00 \$42,00 Widsay 27 min 28 \$2,226,00 \$94,40 \$79,50 Atternoon 31 min 32 \$3,105,00 \$70,83 \$70,83 Midsay 27 min 27 \$1,916,00 \$70,83 \$70,83 Full Day 125 min 194 \$10,331,00 \$92,65 \$77,10		541213C BASKIN & ROBEINS 5404498 BENEFICIAL FINANCE		Time	Units	Amount	Yield	Avg per spot
Select a Line and date to edit Morning 272 min 303 \$28,659,00 \$105.43 \$94.59 Nidday 305 min 321 \$30,658,00 \$100.65 \$95.54 Atternoon 270 min 276 \$27,730,00 \$101.41 \$97.70 Evening 298 min 323 \$26,098,00 \$84.79 \$77.70 Ful Day 1,163 min 1,249 \$112,583,00 \$96.78 \$90.21 Sat Overnight 11 min 11 \$462.00 \$42.00 \$42.00 Hidday 270 min 28 \$28,293.00 \$96.78 \$90.21 Sat Overnight 11 min 11 \$462.00 \$42.00 Hidday 27 min 28 \$2,228.00 \$84.00 \$79.60 Sat Sat 11 min 27 \$1,915.00 \$70.33 \$70.83 Midday 27 min 28 \$2,228.00 \$84.00 \$79.60 Aternoon 31 min 32 \$3,105.00 \$70.83 \$70.83 <td>Select a Line and date to edit Morning 272 min 303 \$28,659,00 \$105,43 \$94,69 Nidday 305 min 321 \$30,668,00 \$100,65 \$995,54 Afternoon 270 min 276 \$27,330,00 \$101,141 \$99,02 Evening 288 min 3223 \$226,098,00 \$94,79 \$77,70 Ful Day 1,163 min 1,228 \$112,583,00 \$96,78 \$90,21 Sat Overnight 11 min 11 \$462,00 \$42,00 \$42,00 Sat Overnight 11 min 30 min 38 \$2,223,00 \$97,43 \$72,68 Midday 27 min 28 \$2,226,00 \$84,00 \$79,50 Sat Overnight 31 min 32 \$3,060 \$101,80 \$97.03 Evening 27 min 28 \$2,226,00 \$84,00 \$79,50 Afternoon 31 min 32 \$10,331,00 \$92,85 \$77.10 Sun Overnight 9 min</td> <td></td> <td>540450A BLACKWELLS RESTAURAN</td> <td></td> <td>21 min</td> <td>25</td> <td>\$828.00</td> <td>\$39.43</td> <td>\$33.12</td>	Select a Line and date to edit Morning 272 min 303 \$28,659,00 \$105,43 \$94,69 Nidday 305 min 321 \$30,668,00 \$100,65 \$995,54 Afternoon 270 min 276 \$27,330,00 \$101,141 \$99,02 Evening 288 min 3223 \$226,098,00 \$94,79 \$77,70 Ful Day 1,163 min 1,228 \$112,583,00 \$96,78 \$90,21 Sat Overnight 11 min 11 \$462,00 \$42,00 \$42,00 Sat Overnight 11 min 30 min 38 \$2,223,00 \$97,43 \$72,68 Midday 27 min 28 \$2,226,00 \$84,00 \$79,50 Sat Overnight 31 min 32 \$3,060 \$101,80 \$97.03 Evening 27 min 28 \$2,226,00 \$84,00 \$79,50 Afternoon 31 min 32 \$10,331,00 \$92,85 \$77.10 Sun Overnight 9 min		540450A BLACKWELLS RESTAURAN		21 min	25	\$828.00	\$39.43	\$33.12
Select s Line and Gale to edit Afternoon 270 min 276 \$27,330.00 \$101.41 \$99.02 Integrated Sales Management 1,163 min 1,249 \$112,683.00 \$96.78 \$90.21 Sate Overnight 11 min 11 \$462.00 \$42.00 \$42.00 Norting 30 min 36 \$2,823.00 \$97.43 \$72.88 Midday 27 min 28 \$101.80 \$97.33 Midday 27 min 28 \$2,823.00 \$94.79 Midday 27 min 28 \$2,823.00 \$97.43 \$72.88 Midday 27 min 28 \$2,825.00 \$94.00 \$79.50 Afternoon 31 min 27 \$1,916.00 \$70.83 \$70.83 Ful Day 125 min 134 \$10,331.00 \$82.85 \$77.10	Select a time and date to edit Afternoon 270 min 276 \$27,330.00 \$101.41 \$99.02 Integrated Sales Management 1,163 min 1248 \$112,583.00 \$96.78 \$90.21 Sat Overnight 11 min 11 \$462.00 \$42.00 \$42.00 Morning 30 min 38 \$2,823.00 \$97.43 \$72.86 Midday 27 min 28 \$2,226.00 \$94.00 \$79.60 Afternoon 31 min 32 \$10,00 \$101.80 \$97.03 Evening 27 min 28 \$2,226.00 \$94.00 \$79.60 Afternoon 31 min 32 \$10,00 \$101.80 \$97.03 Evening 27 min 27 \$13,00 \$101.80 \$97.03 Full Day 125 min 134 \$10,331.00 \$82.85 \$77.10 Sun Overnight 9 min 9 \$378.00 \$42.00 \$42.00				272 min	303	\$28,659.00	\$105.43	\$94.58
Integrated Sales Management Integrated Sales Sat Integrate Sales Sat Integrate Sales Sat Integrates Sat Integrates Sat <thintegrates< td=""><td>Integrated Sales Management Integrated Sales Sal Integrated Sales Sale Integrated Sales Sale Integrated Sales Sale Integrated Sales Sale Integrate Sales Sale Integrate Sales Sale Integrate Sales Sale Integrate Sales Sales Integrate Sales Integrate Sales Seamless Seamless Sales Integrate Sales I</td><td></td><td></td><td>Morning</td><td>412 0000</td><td></td><td></td><td></td><td></td></thintegrates<>	Integrated Sales Management Integrated Sales Sal Integrated Sales Sale Integrated Sales Sale Integrated Sales Sale Integrated Sales Sale Integrate Sales Sale Integrate Sales Sale Integrate Sales Sale Integrate Sales Sales Integrate Sales Integrate Sales Seamless Seamless Sales Integrate Sales I			Morning	412 0000				
Integrated Sales Management Low Min 1/248 \$112,683.00 \$96.78 \$90.21 Sat Overrright 11 min 11 \$462.00 \$42.00 \$42.00 Intuitive Reporting Intuitive Reporting 30 min 36 \$2,225.00 \$84.00 \$79.50 Full Day 27 min 26 \$2,226.00 \$84.00 \$79.50 Midday 27 min 27 \$1,915.00 \$70.83 \$70.83 Full Day 125 min 134 \$10,331.00 \$82.66 \$77.10	Integrated Sales Management Full Day 1,83 min 1,248 \$112,583.00 \$96.78 \$90.21 Sale Overright 11,83 min 1,248 \$112,583.00 \$95.78 \$90.21 Sale Overright 11 min 11 \$462.00 \$42.00 \$42.00 Intuitive Reporting Norning 30 min 36 \$2,823.00 \$97.43 \$72.68 Midday 27 min 28 \$2,226.00 \$84.00 \$79.50 Afternoon 31 mln 32 \$3,106.00 \$101.80 \$97.03 Evening 27 min 134 \$10,331.00 \$82.65 \$77.10 Sun Overright 9 min 9 \$378.00 \$42.00		Select a Line and date to edit		305 min				
Sat Overnight 11 min 11 \$482.00 \$42.00 \$42.00 Morning 30 min 38 \$2,823.00 \$97.43 \$72.86 Morning 30 min 38 \$2,226.00 \$84.00 \$79.50 Midday 27 min 28 \$2,226.00 \$84.00 \$79.63 Sterning 27 min 32 \$1,916.00 \$70.83 \$70.83 Evening 27 min 134 \$10,331.00 \$82.66 \$77.10 Sun Overnight 9 min 9 \$378.00 \$42.00 \$42.00	Integrated Sales Management Sale 11 min 11 \$462.00 \$42.00 \$42.00 Intuitive Reporting Intuitive Reporting 30 min 38 \$2,225.00 \$84.00 \$79.50 Midday 27 min 28 \$2,226.00 \$84.00 \$79.50 Midday 27 min 28 \$2,226.00 \$84.00 \$79.50 Midday 27 min 32 \$3,106.00 \$101.80 \$97.03 Evening 27 min 134 \$10,331.00 \$92.65 \$77.10 Seamless Overright 9 min 9 \$379.00 \$42.00 \$42.00		Select a Line and date to edH	Midday Atternoon	305 min 270 min	276	\$27,330.00	\$101.41	\$99.02
Management Overnight 11 min 11 \$462.00 \$42.00 \$42.00 Intuitive 30 min 36 \$2,8230.0 \$97.43 \$72.86 Miday 27 min 28 \$2,2250.0 \$94.00 \$79.50 Miday 27 min 28 \$2,265.00 \$97.03 \$70.83 Evering 27 min 27 \$1,916.00 \$70.83 \$70.83 Full Day 125 min 134 \$10,331.00 \$82.86 \$77.10	Management Overnight 11 min 11 \$462.00 \$42.00 \$42.00 Intuitive Seamless 30 min 36 \$2,823.00 \$97.43 \$72.86 Morning 30 min 36 \$2,823.00 \$90.43 \$73.60 Mideavon 31 min 32 \$3,105.00 \$101.80 \$97.03 Evering 27 min 27 station \$1,916.00 \$70.83 \$70.83 Full Day 125 min 134 \$10,331.00 \$92.85 \$77.10		Select a Line and date to edh	Midday Afternoon Evening	305 min 270 min 296 min	276 323	\$27,330.00 \$25,098.00	\$101.41 \$84.79	\$99.02 \$77.70
Morning 30 min 36 \$2,823.00 \$97.43 \$72.86 Intuitive Reporting Morning 30 min 36 \$2,225.00 \$94.00 \$79.60 Afternoon 31 min 32 \$3,105.00 \$101.80 \$97.03 Evening 27 min 27 min 27 \$1,916.00 \$70.83 \$70.93 Full Day 125 min 134 \$10,331.00 \$82.66 \$77.10	Morning 30 min 36 \$2,823.00 \$97.43 \$72.86 Intuitive Nidday 27 min 28 \$2,226.00 \$94.00 \$79.50 Afternoon 31 min 32 \$3,106.00 \$101.80 \$97.03 Evening 27 min 27 \$1,916.00 \$70.83 \$70.83 Full Day 125 min 134 \$10,331.00 \$92.65 \$77.10		CALL NO. LANSING MARKING MARKING	Midday Afternoon Evening Full Day	305 min 270 min 296 min	276 323	\$27,330.00 \$25,098.00	\$101.41 \$84.79	\$99.02 \$77.70
Intuitive Reporting Afternoon 31 min 32 \$3,106,00 \$101,80 \$97,03 Seamless Seamless 27 min 27 min 27 \$1,915,00 \$101,80 \$97,03 Sun 125 min 134 \$10,331,00 \$92,85 \$77.10	Intuitive Reporting Atternoon 31 min 32 \$3,105.00 \$101.80 \$97.03 Seam/ess Sun 27 min 27 \$1,915.00 \$10.331.00 \$92.85 \$77.10		Integrated Sales	Midday Afternoon Evening Fuli Day Sat	305 min 270 min 298 min 1,163 min	276 323 1,248	\$27,330.00 \$26,098.00 \$112,583.00	\$101.41 \$84.79 \$96.78	\$99.02 \$77.70 \$90.21
Seamless Sun Overnight 9 min 9 \$378.00 \$42.00	Seamless Sun 9 \$378.00 \$42.00 \$42.00		Integrated Sales	Midday Afternoon Evening Full Day Sat Overnight	305 min 270 min 298 min 1,163 min 11 min	276 323 1,248 11	\$27,330.00 \$25,098.00 \$112,583.00 \$462.00	\$101.41 \$84.79 \$96.78 \$42.00	\$99.02 \$77.70 \$90.21 \$42.00
Reporting Full Day 125 min 134 \$10,331.00 \$82.85 \$77.10 Seamless Overnight 9 min 9 \$378.00 \$42.00 \$42.00	Reporting Full Day 125 min 134 \$10,331.00 \$892.65 \$77.10 Seam/ess Sun Overnight 9 min 9 \$379.00 \$42.00 \$42.00		Integrated Sales Management	Midday Afternoon Evening Full Day Sat Overnight Morning	305 min 270 min 298 min 1,163 min 11 min 30 min	276 323 1,240 11 38	\$27,330.00 \$25,098.00 \$112,583.00 \$462.00 \$2,623.00 \$2,226.00	\$101.41 \$84.79 \$96.78 \$42.00 \$67.43 \$84.00	\$99.02 \$77.70 \$90.21 \$42.00 \$72.86 \$79.50
Sun 9 min 9 \$378.00 \$42.00 \$42.00	Sun Overnight 9 min 9 \$378.00 \$42.00 \$42.00		Integrated Sales Management	Midday Afternoon Evening Full Day Sat Overnight Morning Midday	305 min 270 min 286 min 1,163 min 11 min 30 min 27 min 31 min	276 323 1,240 11 38 28 32	\$27,330.00 \$26,098.00 \$112,583.00 \$462.00 \$2,823.00 \$2,226.00 \$3,105.00	\$101.41 \$84.79 \$96.78 \$42.00 \$87.43 \$84.00 \$101.80	\$99.02 \$77.70 \$90.21 \$42.00 \$72.86 \$79.60 \$97.03
Seam/ess Overnight 9 min 9 \$378.00 \$42.00 \$42.00	Spam/pss Overnight 9 min 9 \$378.00 \$42.00 \$42.00		Integrated Sales Management Intuitive	Midday Afternoon Evening Full Day Sat Overnight Midday Afternoon Evening	305 min 270 min 288 min 1,163 min 30 min 27 min 31 min 27 min	276 323 1,240 11 36 28 32 27	\$27,330.00 \$26,098.00 \$112,683.00 \$412,683.00 \$2,823.00 \$2,823.00 \$2,823.00 \$3,105.00 \$1,815.00	\$101.41 \$94.79 \$96.78 \$42.00 \$97.43 \$84.00 \$101.80 \$70.83	\$99.02 \$77.70 \$90.21 \$42.00 \$72.86 \$79.60 \$97.03 \$70.83
SealIlless Overnight Smith Sealing Sealing Traffic Morning 21 min 21 \$1,843.00 \$89.90 \$87.76	Sealiness Overnight 9 min 9 struct 9 struct 9 struct Internet Traffic Morning 21 min 21 \$1,843.00 \$99.90 \$97.76 Nidagoon 26 min 16 \$1,273.00 \$98.87 \$79.56 Midagoon 26 min 26 min 26 \$1,843.00 \$99.90 \$97.76		Integrated Sales Management Intuitive	Midday Afternoon Evening Full Day Sat Overnight Midday Afternoon Evening	305 min 270 min 288 min 1,163 min 30 min 27 min 31 min 27 min	276 323 1,240 11 36 28 32 27	\$27,330.00 \$26,098.00 \$112,683.00 \$412,683.00 \$2,823.00 \$2,823.00 \$2,823.00 \$3,105.00 \$1,815.00	\$101.41 \$94.79 \$96.78 \$42.00 \$97.43 \$84.00 \$101.80 \$70.83	\$99.02 \$77.70 \$90.21 \$42.00 \$72.86 \$79.60 \$97.03 \$70.83
Traffic	ARCHIEFED Traffic Midago 25 min 16 \$1,273.00 \$94.87 \$79.56		Integrated Sales Management Intuitive Reporting	Midday Afternoon Evening Full Day Sat Overnight Midday Afternoon Evening Full Day Sun	305 min 270 min 286 min 1,163 min 30 min 27 min 31 min 27 min 125 min	276 323 1,248 11 38 28 32 27 134	\$27,330.00 \$26,096.00 \$112,683.00 \$2,623.00 \$2,623.00 \$2,226.00 \$3,105.00 \$1,915.00 \$10,331.00	\$101.41 \$94.79 \$96.78 \$42.00 \$97.43 \$84.00 \$101.80 \$70.83 \$92.85	\$99.02 \$77.70 \$90.21 \$42.00 \$72.86 \$79.60 \$97.03 \$70.83 \$77.10
Midday 15 min 16 \$1,273.00 \$84.87 \$79.56	ACRIFIE 2nd A/P Marcon 26 min 26 \$2,281,00 \$86,96 \$96,96		Integrated Sales Management Intuitive Reporting Seamless	Midday Afternoon Evening Full Day Set Overnight Morning Midday Afternoon Evening Full Day Sun Overnight	305 min 270 min 298 min 1,163 min 30 min 27 min 31 min 27 min 125 min 9 min	276 323 1,248 11 38 28 32 27 134 9	\$27,330.00 \$26,098.00 \$112,683.00 \$2,823.00 \$2,226.00 \$3,105.00 \$1,815.00 \$10,331.00 \$378.00	\$101.41 \$94.79 \$96.78 \$42.00 \$07.43 \$94.00 \$101.80 \$70.93 \$92.85 \$82.85	\$99.02 \$77.70 \$90.21 \$42.00 \$72.86 \$79.50 \$97.03 \$70.83 \$77.10 \$42.00

Nore Power...More Sales.

What you wouldn't give for a powerful radio sales management package. After all, you need to do more than just manage client phone numbers and callbacks. You need hard sales data to help you make hard sales decisions. You need easyto-use analysis tools for rewarding top sellers and spotting those who need a little help. You need sensible handling for oversold schedules.

Is it too much to ask?

Not any more. It's all here in CBSI Station Management Software. These Windows[™]-based packages are scalable for any size of operation, from stand-alone stations to large groups. And CBSI systems include more sales management tools than ever, giving you the power to add revenue and productivity to your station.

For sales reporting, you can't beat CBSI's Clickthru Analysis[™] capabilities. Just click through the multi-layered reports and monitor every aspect of your group or station. Pinpoint trouble spots or star performers with ease.

The Graphical Schedule Planner enables you to make decisions about how to handle bumped spots or oversold situations in advance. And the calendar-style interface puts an end to the reams of printed reports. With CBSI's new Integrated Sales Manager, taking a sales proposal to the contract and traffic stage is paperless, efficient and just a click away, even for reps dialing in from the field. No more repeat data entry or concerns about accuracy.

Contact us today to find out how CBSI's powerful station management tools can build more sales for you.




Dynamic Business Solutions for Broadcasters P.O. Box 67 • Reedsport, Oregon 97467 Phone 541 271-3681 • FAX 541 271-5721 1-800-547-3930 http://www.cbsi.org • info@cbsi.org

See us at NAB Booth RL-2615

Digital on-air/audio storage/automation

IBM and PR&E unveil eWave



IBM and Pacific Research & Engineering will demonstrate the fruits of their new marketing partnership, the eWave system (RBR 3/16, p. 2), offering broadcasters an end-to-end digital management tool that consolidates all programming and business functions into one product.

eWave, with software developed by Houston-based ADC Labs, offers an on-air digital library, music scheduling, traffic, reporting and remote operation—all which is easily scalable and manageable from one source. Both OS/2 and Windows NT operating systems will be available. PR&E is manufacturing some of the hardware for system with its SoundFire (fire-wire based) digital audio engine. Digital content distribution can be communicated to hundreds of stations via IBM's Global Network or the Internet, allowing groups to increase revenue, instantly accessing all avails for custom buys.

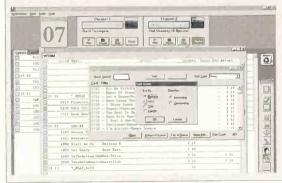
Pacific Research & Engineering will market eWave as a companion to its line of digital broadcast products, studio furniture and turnkey systems integration services.

Computer Concepts presents two upgrades

Booth # RL4413

Computer Concepts Corporation has released its Maestro 2.1 with added features including Voice Tracker™ software, full satellite support and improved recording capabilities. Maestro 2.1 is full 32-bit software, using the Windows NT operating system.

Computer Concepts NewsRoom[™] software has also been expanded to offer a station's news stories (text and



Production



The FireworX processor, debuted by T.C. Electronic, features AES/EBU, SPDIF and ADAT interfaces and is capable of running multiple effects simultaneously. Along with reverb and delay effects, the 38 algorithms include pitch shifting, noise and distortion generators, Vocorder, reverse delays and ring modulator.

Newest Ultra-Harmonizer offers 1000 program presets

T.C. Electronic sets off FireworX



Eventide will debut its DSP4500, which combines all the features and software

of its other three model effects processors-1,000 standard presets in all. The unit includes an 87second internal sampler with pitch shift capabilities and Timesqueeze® time compression / expansion capability without changing pitch.

Eventide will also introduce its newest digital logger, which can record 100s of hours at full broadcast quality or 1,500 hours at "logger" bandwidth.

The Orban Audicy digital audio workstation is de-

signed for both audio and audio-for-video produc-

tion with all editing functions performed in RAM for

quick response. New to the Audicy, network func-

tionality software gives access to file servers, storage

systems and .WAV file downloads from the internet.

Orban Audicy offers network functionality





Orban Audicy

audio) over its Web site. NewsRoomTM facilitates this without the need for an HTML web code or audio conversion.

the global WAN features, store and

forward capabilities, and internet con-

nectivity of its DADpro32 digital au-

dio delivery system, now utilizing the

Windows NT or 98 operating systems.

Used in combination with Enco's

DADSAT management system, groups

can configure any number of facilities

with DAD, and achieve centralized

Bringing digital storage to the cart

machine, Cartworks MHD offers live assist and fully automated operation,

voice track storage, music scheduling

and the ability to import logs from other music scheduling software systems.

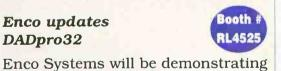
management of all on-air

dbm Systems debuts

related activities.

Cartworks MHD

Enco updates DADpro32



Booth #

RL3727

Equipment/general

BE makes POINT with Audio

Fitting in a single rack, BE's AudioPOINT digital routing switch can handle an entire facilities' analog and digital interconnections. AudioPOINT is also format-independent, allowing any input to route to any output. BE will also make a major product announcement at its press conference 4/6.

Symetrix debuts distribution AMP



Booth

RL1610

Symetrix is featuring its 581E Distribution Amplifier, a four-input, 16 output which yields less than .009% THD+noise. Each one input/four output module operates independently and can be individually trimmed by front panel controls.



10

ROADCAST NVESTMENTS

March 25—RBR Stock Index 1998

Company	Mkt:Symb	3/18 Iol Close	3/25 Close	Net Chg	Pct Chg	3/25 Vol (00)	Company	Mkt:Symbol	3/18 Close	3/25 Close	Net Chg	Pct Chg	3/25 Vol (00)
Ackerley	N:AK	20.437	23.312	2.875	14.07%	175	Heftel Bcg.	O:HBCCA	46.000	46.000	0.000	0.00%	1632
Alliance Bcg.	0:RADO	0.510	0.625	0.115	22.55%	0	Jacor	0:JCOR	60.000	58.375	-1.625	-2.71%	3224
Am. Radio Sys.	N:AFM	58.937	62.750	3.813	6.47%	2225	Jeff-Pilot	N:JP	87.937	89.000	1.063	1.21%	1150
AMSC	0:SKYC	8.125	11.375	3.250	40.00%	1473	Jones Intercable	O:JOINA	17.375	17.625	0.250	1.44%	482
Belo Corp.	N:BLC	54.875	54.125	-0.750	-1.37%	1048	Metro Networks	O:MTNT	37.687	39.000	1.313	3.48%	595
Big City Radio	A:YFM	10.312	11.875	1.563	15.16%	569	NBG Radio Nets	O:NSBD	1.937	2.000	0.063	3.25%	2
CBS Corp.	N:CBS	32.062	33.375	1.313	4.10%	13640	New York Times	N:NYT	65.687	64.687	-1.000	-1.52%	5758
CD Radio	0:CDRD	21.750	22.625	0.875	4.02%	1405	NewsComm.	O:NCOM	1.437	1.500	0.063	4.38%	109
Ceridian	N:CEN	51.062	54.125	3.063	6.00%	2697	Otter Tail Power	0:0TTR	38.000	37.750	-0.250	-0.66%	47
Chancellor	O:AMFM	49.000	46.125	-2.875	-5.87%	19755	Pacific R&E	A:PXE	4.125	4.000	-0.125	-3.03%	40
Childrens Bcg.	O:AAHS	3.437	3.250	-0.187	-5.44%	184	Pulitzer	N:PTZ	79.000	79.625	0.625	0.79%	189
Clear Channel	N:CCU	96.437	99.062	2.625	2.72%	43499	RealNetworks	0:RNWK	18.500	22.687	4.187	22.63%	2659
Cox Radio	N:CXR	44.187	46.000	1.813	4.10%	170	Saga Commun.	A:SGA	19.500	19.625	0.125	0.64%	0
DGSystems	0:DGIT	4.250	3.812	-0.438 -	10.31%	30	SFX Bcg.	0:SFXBA	92.625	95.000	2.375	2.56%	1415
Disney	N:DIS	107.312	106.875	-0.437	-0.41%	12001	Sinclair	0:SBGI	57.750	56.375	-1.375	-2.38%	1072
Emmis Bcg.	O:EMMS	49.875	50.250	0.375	0.75%	496	SportsLine USA	0:SPLN	27.531	29.500	1.969	7.15%	2915
Faircom	0:FXCM	0.875	0.937	0.062	7.09%	1	TM Century	O:TMCI	0.625	0.500	-0.125 -	20.00%	0
Fisher	0:FSCI	63.750	64.250	0.500	0.78%	11	Triathlon	O:TBCOA	10.125	10.625	0.500	4.94%	340
Gaylord	N:GET	36.312	36.000	-0.312	-0.86%	447	Tribune	N:TRB	67.750	67.812	0.062	0.09%	4753
Granite	O:GBTVK	11.375	11.250	-0.125	-1.10%	736	Westower	A:WTW	26.000	22.375		13.94%	226
Harris Corp.	N:HRS	51.625	54.375	2.750	5.33%	2864	Westwood One	O:WONE	30.750	30.937	0.187	0.61%	46
							WinStar Comm.	0:WCII	41.625	43.562	1.937	4.65%	19369

Payday for Paxson execs


Top executives of Paxson Communications (A:PAX) have been rewarded for last year's \$629M sale of Paxson's radio group to Clear Channel (N:CCU) with \$7.24M in bonuses. Pres./COO Jim Bocock got \$1.885M, PAX Net (the company's new TV network) Pres. Dean Goodman got \$1.099M, former radio group/now TV Group Pres. Jay Hoker got \$1.581M and VP/CFO Art Tek got \$800K. The bonuses got a write-up in the Wall Street Journal because Chairman/CEO Bud Paxson served as the sole member of the compensation committee and gave himself a \$1.875M bonus.

RBR observation: The one-man committee may be unusual, but it's also unusual for the CEO of a public company to own as much of its stock as Bud does. He doesn't pay himself as much in salary as comparable CEOs and this is the first time Paxson has paid substantial bonuses.

Since Bud Paxson credited *RBR* with instigating the radio group sale (*New York Times*, 6/24/97), shouldn't we be sharing in that bonus money? You'll find the staff list on page three Bud, along with our mailing address.

Tom Gammon would like to visit with you at the NAB Convention in Las Vegas. Please do us the honor of calling our office to **schedule a time** so that we can **renew acquaintances** or just enjoy talking about some of the **fun times** we have had.

Las Vegas Hilton, Suite 2800







TOP PRICES • QUALITY STATIONS OVER 2.5 BILLION IN RADIO STATIONS SOLD SINCE 1985 1476 Waterfront Road / Suite 100 / Reston, VA. 20194 / (202) 737-9000



Lowry's week: Another trip to Wall Street, another \$1.1B

Clear Channel's (N:CCU) corporate coffers are full again, so **Lowry Mays** can continue shopping for acquisitions to expand his global media empire. Clear Channel sold (3/25) 6M shares of new stock at \$99.125 per share, a total of \$594.75M. Also, a \$500M sale of five-year senior convertible notes was priced with a coupon of 2.625% (that's no typo!) and a conversion price of \$123.90 per share.


Look for the sale to rack up another \$164M once the underwriters pick up the green shoe—another 900,000 shares and \$75M in notes. That would raise the total from the current \$1.1B to \$1.26B.

Once all pending deals close, Clear Channel will own 184 US radio stations, 18 US TV stations, 88,000 US billboards, 90,000 foreign billboards, stakes in radio operations in Australia, New Zealand, The Czech Republic and China, and 29% of Heftel Communications (O:HBCCA). <u>Lead</u> <u>underwriter</u>: BT Alex. Brown

Heftel snares 5th Houston FM for \$54M

Despite already having four FMs in Houston, **Mac Tichenor**'s \$54M buy of KKPN-FM won't take Heftel Broadcasting (O:HBCCA) to the limit, since two of the existing stations are cochannel (104.9 mHz) Class As. KKPN, though, is a full Class C licensed to Houston and located right in the heart of the metro.

"KKPN-FM has a tremendous signal that reaches over 50% more Hispanics than our existing FM stations in Houston," noted CEO Tichenor.



by Jack Messmer

The 102.9 mHz stick, which Heftel will convert to a Spanish format from Modern AC, is being spun off from Capstar's \$2.1B buy of SFX (O:SFXBA) and couldn't be part of the package being sold to Chancellor Media (O:AMFM) for \$637.5M (*RBR* 3/2, p. 12) without violating local ownership limits. <u>Broker</u>: **Paul Leonard**, Star Media Group

Susquehanna adds pair on Dallas' north side

KDSX-AM Denison-Sherman, TX and KXIL-FM Sanger, TX both cover only the very northern portions of the Dallas-Ft. Worth metro, but there's more to this \$6.05M buy. The AM also comes with an expanded-band allocation for 1700 kHz, which would give Susquehanna a third fully-competitive AM signal for far less than the \$14M it paid for KTCK-AM (*RBR* 5/ 13/96, p. 13). <u>Broker</u>: **George Moore**, George Moore & Associates

Cumulus bursts into Bismarck, fills out in Florence

Cumulus Media has filed the second part of its \$49.5M buyout of nearly all of **Jim Ingstad**'s radio group (*RBR* 3/9, p. 12). It'll pay \$7M for KLXX-AM, KKCT-FM, KBYZ-FM & KACL-FM Bismarck, ND. <u>Broker</u>: **Elliot Evers** & **George Otwell**, Media Venture Partners

Also, Cumulus is paying \$3.8M to add Pamplico Broadcasting's WMXT-FM, WBZF-FM & WWFN-FM to its pending buy of WHSC-AM & FM in the Florence, SC market. <u>Broker</u>: **Charles Giddens**, Media Venture Partners

Another Maine pair for Fuller-Jeffrey

Robert "Doc" Fuller and **J.J. Jeffrey** are buying another combo in you guessed it—New England.-Since deregulation, this group that once was scattered throughout New England, California and Iowa has become very focused on two adjacent states—Maine and New Hampshire,

Radio groups excel in BW rankings

Clear Channel Communications (N:CCU) may be a newcomer to the Standard & Poor's 500 stock index, but it's already jumped into the index's top 10%, as judged by *Business Week* magazine (3/30, p. 76-158), which, like S&P, is owned by McGraw-Hill (N:MHP).

Clear Channel was #1 out of all S&P 500 stocks for 1997 sales growth, sixth for threeyear sales growth and fourth for total shareholder return for the past three years, although it missed the top ten list for one-year return. Not surprisingly then, **Lowry Mays**' fast growing radio, TV and outdoor advertising company ranked first among the 14 companies in the Publishing & Broadcasting sector of the S&P 500.

Overall, *BW* ranked Clear Channel 47th among all S&P 500 stocks, an impressive showing for the company's first time in the annual evaluation. Clear Channel's lowest ranking was for total return on equity—a consequence of having billions of dollars in very recently-acquired assets.

Of the other radio station owners, Tribune (N:TRB) was second in the sector (77th overall), New York Times (N:NYT) sixth (147th overall) and CBS Corp. (N:CBS) 12th (381st overall).

Also topping its sector, Leisure Time Industries, was Disney (N:DIS), beating out an assortment of hotel chains, casino companies, fast-food chains and a few other movie and TV producers. Disney was #91 overall.

In other sectors, insurance/broadcasting conglomerate Jefferson-Pilot (N:JP) was 14th for Nonbank Financial and #69 overall, Arbitron parent Ceridian (N:CEN) was 28th in Office Equipment & Computers and #456 overall, and equipment maker Harris (N:HRS) was eighth for Electrical & Electronics and #238 overall.---JM

with a series of interlocking duopolies and superduopolies.

In this latest deal, they're paying \$3M for Meg Associates' WCLZ-AM & FM Brunswick, ME. Although the AAA FM does claim a few points in the Portland Arbitron book, it doesn't city-grade the state's biggest city and has contour overlaps with only three other Fuller-Jeffréy stations. Broker: **Kevin Cox**, Media Services Group

Liu adds another L.A. AM

Continuing to reinvest the spoils from his \$150M swap/sale of WNWK-FM New York (*RBR* 12/8/97, p. 12), **Arthur Liu** is paying \$12M for Pan-Asia Broadcasting's KAZN-AM Pasadena-Los Angeles. The deal will give Liu's Multicultural Radio group its third AM covering downtown L.A. and its fifth signal for the sprawling market.

More Mouskestations?

ABC Radio has stepped up efforts to buy more top 20 market stations for Radio Disney, retaining Media Venture Partners broker **Charles Giddens** to hunt down AMs to buy. ABC had been trying to buy stations on their own, but came up short.

Just how much is ABC's parent, Disney (N:DIS), willing to spend on station acquisitions? We wanted to ask ABC Radio President **Bob Callahan**, but he isn't talking.

RBR observation: We know that ABC had bid for AMs in Dallas (a high priority, since the programming originates from Big D) and Houston, but passed because the potential sellers were demanding big bucks. Radio Disney is still a priority for Callahan, but it's not going to be a "name your price" game.

Jacor has a KLOO

Oregon is the newest regional cluster site for Jacor Communications (O:JCOR). Expanding from Jacor's existing superduopoly in Portland, CEO **Randy Michaels** is paying \$2.5M to head south to Corvallis. The seller of KLOO-AM & FM is **Lee Jamison**'s Oregon Trail Productions. <u>Broker</u>: **Austin Walsh**, Media Services Group

Satellite DAB firms sets launch

American Mobile Radio Corp. (AMRC) signed a contract with Hughes Space and Communications International to construct two high-power satellites for AMRC's direct-to-cars digital radio service. The first launch is expected in two years, about a year behind the other satellite DAB license holder, CD Radio (O:CDRD). AMRC is owned by American Mobile Satellite Corp. (O:SKYC) and Worldspace.

SOLD!

Bloomington Broadcasting Corporation, Timothy R. Ives, Chairman, has reached an agreement to a recapitalization and buy-out by its management team headed by Ken Maness, President & CEO and Richard Johnson, CFO.

George I. Otwell represented Bloomington Broadcasting.

> RANDALL E. JEFFERY RANDALL E. JEFFERY, JR. 407-295-2572

> > ELLIOT B. EVERS 415-391-4877

GEORGE I. OTWELL 513-769-4477

BRIAN E. COBB CHARLES E. GIDDENS 703-827-2727

RADIO and TELEVISION BROKERAGE • APPRAISALS



MEDIA VENTURE PARTNERS

> WASHINGTON, DC ORLANDO • CINCINNATI SAN FRANCISCO Subject to F.C.C. approval



RANSACTION GEST

by Jack Messmer & Dave Seyler

The deals listed below were taken from FCC filings made public during the week from Wednesday, March 18 through Tuesday, March 24. *RBR's* Transaction Digest reports on all deals that involve assignment of a station license (FCC Form 314) and substantial transfers of control of a licensee via a stock sale (FCC Form 315), but not internal corporate restructurings (FCC Form 316). All deals are listed in descending order of sales price.

\$66,812,850—* WJBC-AM, WBNQ-FM & WBNW-FM <u>Bloomington</u> (Bloomington-Leroy IL), **WGOW-AM & FM, WSKZ-FM & WOGT-FM** <u>Chattanooga</u> (Chattanooga-East Ridge-Soddy Daisy TN), **WJCW-AM, WKIN-AM, WQUT-FM & WKOS-FM** Johnson City-Bristol-Kingsport (Johnson City-Kingsport TN), **WBBL-AM, WLAV-FM & WKLQ-FM** Grand Rapids (Grand Rapids-Holland MI) and **WISW-AM, WTCB-FM, WOMG-FM** & application for new FM on 94.3 mHz <u>Columbia</u> (Columbia-Orangeburg-Forest Acres SC), 100% stock sale of Bloomington Broadcasting Corp. from Timothy Ives and 35 others to Bloomington Broadcasting Acquisition Corp. (Kenneth H. Maness, pres.), controlled by Media/Communications III and M/C Investors LLC (David Croll, James Wade, Stephen Gormley, Christopher Gaffney, John Hayes, Richard Churchill Jr.). \$3M escrow, \$57,525,750 for common stock and \$2.06M for preferred stock (less escrow) in cash at closing, \$7.5M debt assumption. Existing duopolies and superduopolies. Broker: Media Venture Partners

\$15,848,000-* KXZZ-AM, KBIU-FM, KYKZ-FM & KKGB-FM Lake Charles (Lake Charles-Sulphur LA), 100% stock sale of Louisiana Media Interests Inc. (John M. Borders, Don L. Turner, Jerry Goos, Kan-D Land Inc.) to Cumulus Holdings Inc. (William Bungeroth, Richard Bonick Jr.), a subsidiary of Cumulus Media LLC (Richard Weening, Lewis Dickey Jr.). \$742.4K letter of credit as escrow, \$14.848M in cash at closing, additional \$1M under non-compete agreement. Superduopoly with KQHN-AM, KAYD-AM & FM, KQXY-FM & KTCX-FM in the adjacent Beaumont-Port Arthur market. Note: No more than four FMs overlap at any point. Broker: Americom

FORCE <u>Communications & Consultants</u>, LLC

Contact us for a confidential discussion on purchasing additional stations or the careful marketing of your existing stations.

Las Vegas Hilton, NAB '98

John L. Pierce 11 Spiral Drive, Ste. 3 Florence, KY 41042 (606) 647-0101 Hal W. Gore 1000 Old Doubloon Dr. Vero Beach, FL 32963 (561) 231-8928 John E. Lauer 4611 Wynmeade Park Marietta, GA 30067 (770) 565-4465

Visit our website for additional information at www.forcecomm.com or email us at ForceComm@aol.com \$14,500,000—* WTLN-FM Orlando (Apopka FL) from Alton Rainbow Corp. (Thomas H. Moffitt) to Cox Radio Inc. (N:CXR, Robert F. Neil, pres.). \$600K escrow, balance in cash at closing. **Superduopoly** with WDBO-AM, WHOO-AM, WCFB-FM, WWKA-FM, WHTQ-FM & WMMO-FM. Notes: Cox is selling WZKD-AM to Moffitt in a related transaction. Cox is seeking a **waiver** of the one-to-a-market rule, since a related company owns WFTV-TV (Ch. 9, ABC). <u>Broker</u>: Media Venture Partners

\$3,300,000—* **WTWR-FM** <u>Toledo OH</u> (Monroe MI) from Lesnick Communications Inc. (Theresa Lesnick as conservator for Katherine Lesnick, Betty Carey) to Cumulus Licensing Corp. (William Bungeroth, Richard Bonick Jr.), a subsidiary of Cumulus Media LLC (Richard Weening, Lewis Dickey Jr.). \$140K escrow, additional \$2.66M in cash at closing, additional \$2.66M in cash at closing, additional \$500K for real estate. **Superduopoly** with WTOD-AM, WKKO-FM, WLQR-FM & WWWM-FM. Note: No contour overlap with WRQN-FM & WXKR-FM, nor with any Cumulus station in the nearby Ann Arbor MI market.

\$2,000,000—* KQIL-AM, KEXO-AM & KKNN-FM Grand Junction (Grand Junction-Delta CO) from Mustang Broadcasting Co. (Paul Fee) to Cumulus Licensing Corp. (William Bungeroth, Richard Bonick Jr.), a subsidiary of Cumulus Media LLC (Richard Weening, Lewis Dickey Jr.). \$100K escrow, balance in cash at closing. **Superduopoly** with KEKB-FM, KBKL-FM & KMXY-FM. <u>Broker</u>: Jody McCoy, McCoy Broadcast Brokerage

\$1,500,000—WBAC-AM & WALV-FM <u>Chattanooga</u> (Cleveland TN) from Thomason Broadcasting Inc. (Clyde W. Thomason) to J.L. Brewer Broadcasting of Cleveland LLC (James L. Brewer Sr., Vicki Brewer, James L. Brewer II). **\$1.5M** cash. Note: No contour overlap with WJTT-FM & WMPZ-FM, which are also in the Chattanooga market. <u>Broker</u>: William Rice

\$750,000—WLTH-AM <u>Chicago</u> (Gary IN) from WLTH Radio Inc. (Pluria W. Marshall Jr.) to Marion Williams. Up to \$250K cash advance to clear station debts, \$100K note, balance in cash at closing. LMA since 8/29/97.

\$640,000—* WUZR-FM <u>Bicknell IN</u> from Media Five Corporation (Keith Doades) to The Original Company Inc. (Mark R. & Susan K. Lange). \$25K escrow, \$475K (less escrow) in cash at closing, \$165K note. **Superduopoly** with WAOV-AM & FM Vincennes IN & WWBL-FM Washington IN. <u>Broker</u>: Roehling Broadcast Services Mitt Younts, George Reed, Bob Maccini, Kevin Cox Greg Merrill, Bill Lytle, Tom McKinley, Austin Walsh, Scott Knoblauch, Stephan Sloan, Michael McKinley and Glenn Way, *all of*

Media Services Group, Inc., are ready to work at NAB!

Stop by Suite #28-110 at the Las Vegas Hilton April 6 & April 7 for a confidential discussion on how we can assist you.

Station Brokerage • Fair Market Valuations • Financing • SBA Loans Due Diligence Review • Strategic Consulting • Litigation Support Market Research • Management Consulting • Business Plan Preparation Loan Portfolio Analysis

More than **\$1.0 Billion** in radio, television stations and cable television systems sold! More than **\$1 Billion** in appraisals and financing!

MEDIA SERVICES GROUP, INC. ACQUISITIONS • VALUATIONS • FINANCING • CONSULTATION San Francisco • Philadelphia • Washington • Kansas City • Providence • Salt Lake City • Jacksonville • Richmond

NORWEST.

Communications Finance

"Station Financing in the Small and Medium Markets" session during the NAB Conference in

Las Vegas on Wednesday, April 8, 1998 Las Vegas Convention Center/Room N238 10:30 am to 11:45 am

Or contact us to arrange a meeting at NAB



Karen A. Dorn Vice President & Manager (612) 667-0259 Karen, A.Dorn@norwest.com



Brent W. Malcom Vice President Business Development (612) 667-4225 Brent.W.Malcom@norwest.com

Member FDIC



To The Nth Degree®

Norwest Communications Finance Sixth & Marquette Minneapolis, MN 55479-0058

© 1998 Norwest Bank Minnesota, N.A.

ADD 53 EXPERIENCED, DEDICATED, WORKAHOLICS TO YOUR PROGRAMMING STAFF AND STILL

HUMBERS.



TOTALRADIOsm

Introducing Total Radio.⁵⁷⁷ Complete, localized music formats, voicetracked by top talent and delivered direct to your hard drive. • And that's just the beginning. Because you also get the expertise of our market-proven consultants and the staff of the most experienced music programming company in radio. • We can even provide a complete programming equipment solution and do it all for either barter or cash. • So whether you need a complete format or a few dayparts, give us a call at 800 426-9082 because hitting your numbers never sounded so good.



800.426.9082

A BE Company. Solutions for tommorrow's radio.

www.bpradio.com