# BUILD A SINEWAVE DESCRAMBLER

FICETTON S1.95 DEC. 86 IN CANADA \$2.50

**ECHNOLOGY - VIDEO - STEREO - COMPUTERS - SERVICE** 

### BUILD THE R-E ROBOT

A personal robot you can customize



### COMPUTERS IN ELECTRONICS

Computers on the Workbench
Computer-aided electronic design

# TOUCH-TONE

oTMF encoding and decoding echnique

# BUILD A CLOSED CAPTION DECODER

Get more from your TV

### TV DESCRAMBLER

low to build a sinewave decoder

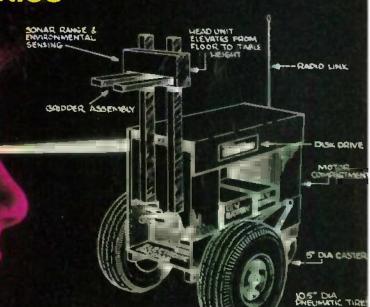
### **OSCILLATORS**

TTL clocks



### **PLUS:**

- ★ Ask R-E
- **★ Video News**
- Satellite TV
- **★ New Products**
- \* Robotics
- \* COMPUTER DIGEST



### New GPS Series: Tek sets the pace with SmartCursors™ and push-button ease.

Work faster, smarter, with two new general purpose scopes from Tektronix. The four-channel, 100 MHz 2246 and 2245 set the new, fast pace for measurements at the bench or in the field. They're easy to use and afford, by design.

On top: the 2246 with exclusive integrated push-button measure-

ments. Measurements are accessed through easy, pop-up menus and implemented at the touch of a button. Measure peak volts, peak-to-peak, ± peak, dc volts and gated volts with new handsoff convenience and on-screen readout of values.

SmartCursors \*\* track voltmeter measurements in the 2246 and visually indicate where ground and trigger levels are located. Or use cursors in the manual mode for immediate, effortless measurement of waveform parameters.

Both scopes build on performance you haven't seen at the bandwidth or prices. Lab grade features include sweep speeds to 2 ns/div. Vertical sensitivity of 2 mV/div at full bandwidth for low-level signal capture. Plus trigger

Features	2246	2245
Bandwidth	100 MHz	100 MHz
No. of Channels	4	4
Scale Factor Readout	Yes	Yes
SmartCursors™	Yes	No
Volts Cursors	Yes	No
Time Cursors	Yes	No
Voltmeter	Yes	No
Vertical Sensitivity	2 mV/div	2 mV/div
Max. Sweep Speed	2 ns/div	2 ns/div
Vert/Hor Accuracy	2%	2%
Trigger Modes	Auto Level, Auto, Norm. TV Field	, TV Line, Single Sweep
Trigger Level Readout	Yes	No
Weight	<b>6.</b> 1 kg	6.1 kg
Warranty	3-year on parts and t	abor including CRT
Price	\$2400	\$1875

sensitivity to 0.25 div at 50 MHz, to 0.5 div at 150 MHz.

Accuracy is excellent: 2% at vertical, 2% at horizontal. And four-channel capability includes two channels optimized for look stonals.

optimized for logic signals.

Best of all, high performance comes with unmatched

responsive controls and simple frontpanel design, in extensive on-screen scale factor readouts, and in simplified trigger operation that includes Teks Auto Level mode for automatic triggering on any signal. Start to finish, the GPS Series saves steps and simplifies tasks.


Get out in front! Call toll-free today to order, to get more details or a videotape demonstration.

1-800-433-2323

In Oregon, call collect 1-627-9000



Featuring four channels, flexible triggering, extensive CRT readouts and push-button ease of use, the new Tek 2246 (left) and 2245 (above) bring high-quality, low-cost analysis to diverse applications in digital design, field service and manufacturing.





# DECEMBER '86



Electronics Publishers since 1908

Vol. 57 No. 12

### SPECIAL SECTION:

- 45 COMPUTERS ON THE WORKBENCH Learn how computers can be used as powerful oscilloscopes, and more. Robert Grossblatt
- 49 COMPUTER-AIDED ELECTRONICS DESIGN Computer-aided design software can end the drudgery of electronic-circuit design. And it's fun to use, too! Robert Grossblatt

### **BUILD THIS**

- 54 R-E ROBOT Introducing the R-E Robot, a powerful servant that you can customize for almost any application. Steven E. Sarns
- 61 CLOSED-CAPTION DECODER Part 2. This month we get to work and build the unit. J. Daniel Gifford
- 73 PC SERVICE Circuit boards for the closed-caption decoder and the sinewave descrambler.

### **TECHNOLOGY**

- 6 VIDEO NEWS Inside the fast-changing video scene. David Lachenbruch
- 79 SATELLITE TV Breaking Videocypher. Bob Cooper, Jr.
- 81 ROBOTICS More on vision systems. Mark J. Robillard

### **CIRCUITS AND COMPONENTS**

- 57 TV DESCRAMBLING Part 6. Build a working sinewave descrambler. **Rudolf Graf and William Sheets**
- 65 DTMF ENCODING AND DECODING New IC's make the power of DTMF signalling available to all. Dale Nassar
- 71 HOW TO DESIGN OSCILLATOR CIRCUITS Part 6. Building clock circuits using TTL IC's. Joseph J. Carr
- **86 DRAWING BOARD** A remote-control system. Robert Grossblatt
- 88 SERVICE CLINIC Signal tracing, Jack Darr
- 89 SERVICE QUESTIONS Solutions to servicing problems.

### RADIO

84 ANTIQUE RADIOS Letters from our readers. Richard D. Fitch

### COMPUTERS

Following page 74

COMPUTER DIGEST V20 vs. 8088, interfacing, and more.

### **EQUIPMENT** REPORTS

- 24 Beckman Circuitmate LP25 **Logic Probe**
- **Beckman Circuitmate PR41 Logic Pulser**

### DEPARTMENTS

- 112 Advertising and Sales Offices
- 112 Advertising Index
  - 20 Ask R-E
- 113 Free Information Card
  - 8 Letters
- 90 Market Center
- **New Products** 
  - What's News

Annual Index January Thru December 1986 Begins on page 75

### SEASON'S GREETINGS

The editors and staff of Radio-Electronics join in Sending holiday greetings and our best wishes for a happy new year

RADIO-ELECTRONICS, (ISSN 0033-7862) November 1986. Published monthly by Gernsback Publications, Inc., 500-8 Bi-County Boulevard. Farmingdale, NY 11735 Second-Class Postage paid all Farmingdale, NY find additional mailing offices. Second-Class mail registration No. 9242 authorized at Toronto, Canada. One-year subscription rate U.S.A. and possessions \$16.97. Canada \$25.97. Subscription orders pepable in U.S.A. bank. Single copies \$1,95. in 1986 by Gernsback. Publications. Inc. All rights reserved. Printed in U.S.A. PostMASTER: Please send address changes to RADIO-ELECTRONICS, Subscription Dept., Box 55115. Boulder, CØ 80321-5115.

A stamped self-address of envelope must accompany all submitted manuscripts and/for anwork or photographs after in our possession or otherwise.

# COVER 1



This month we begin a continuing series detailing a versatile, powerful robot you can design and build yourself. The R-E Robot has several characteristics that set it

apart from commercially available units or kits. For one, it can be customized to meet the demands of almost any user application. Further, it is backed by a powerful onboard computer that makes use of a custom robot control language. That language makes it possible to control the robot using simple commands. To help get the most out of the project, we have set up a special section of our computer bulletin-board (RE-BBS) for the rapid exchange of sources, applications, software, and updates among our readers, the author, and the editors. To learn more, turn to page 54.

# **NEXT MONTH**

### THE JANUARY ISSUE IS ON SALE DECEMBER 2

### **BUILD THE R-E ROBOT**

Part 2. A closer look at the Robotic Personal Computer.

### HOW TO APPLY FOR A PATENT

Learn how to patent your next brainstorm.

### **BUILD A NINE-STATION INTERCOM**

A sophisticated, versatile communications system for the home or office.

### TV SIGNAL SCRAMBLING

Part 7 looks at descramblers for the gated-pulse and outband systems.

### **AUDIO UPDATE**

Larry Klein joins our staff as Audio Editor with the first installment of his new column.

As a service to readers, RADIO-ELECTRONICS publishes available plans or information relating to newsworthy products, techniques and scientific and technological developments. Because of possible variances in the quality and condition of materials and workmanship used by readers, RADIO-ELECTRONICS disclaims any responsibility for the sale and proper functioning of reader-built projects based upon or from plans or information published in this imagazine.

Since some of the equipment and circuitry described in RADIO-ELECTRONICS may relate to or be covered by U.S. Patents, RADIO-ELECTRONICS disclaims any lability for the infringement of such patents by the making, using, or setting of any such equipment or circuitry, and suggests that anyone interested in such projects consult a patent attorney.

### Radio Electronics

Hugo Gernsback (1884-1967) founder M. Harvey Gernsback, editor-in-chief, emeritus

Larry Steckler, EHF, CET, editor-in-chief and publisher

#### **EDITORIAL DEPARTMENT**

Art Kleiman, editorial director Brian C. Fenton, managing editor Carl Laron, WB25LR, associate editor leffrey K. Hollzman, assistant rechnical editor

Robert A. Young, assistant editor fulian S. Martin, editorial associate Byron G. Wels, editorial associate Al. Harvey Gensback,

contributing editor Jack Dam CET, service editor Robert F, Scott,

semiconductor editor

contributing editor

Herb Friedman, communications editor Bob Cooper, Jr. satellite-TV editor Robert Grossblatt, circuits editor David Lathenbruch.

Richard D. Fitch.
Contributing editor
Mark J. Robillard, robotics editor
Teri Scaduto Wilson, editorial assistant

#### PRODUCTION DEPARTMENT

Ruby M. Yee, production director Robert A. W. Lowndes, editorial production Andre Duzant, technical illustrator Karen Tucker, advertising production Geoffrey S. Weil, production traffic

### CIRCULATION DEPARTMENT

Jacqueline P. Cheeseboro, circulation director Wendy Alanko. Circulation analyst

Theresa Lombardo, circulation assistant

Cover photo by Dan Muro

Typography by Males Graphics

Radio-Electronics. Gernsback Publications. Inc., 500-B Bi-County Blvd., Farmingdale, NY 11735. 516-293-3000

Radio-Electronics is indexed in Applied Science & Technology Index and Readers Guide to Periodical Literature.

Microfilm & Microfiche editions are available. Contact Circulation department for details.

Advertising Sales Offices listed on page 112.







RADIO-ELECTRONICS

### NEW! **Lower Price** Scanners

Communications Electronics, the world's largest distributor of radio scanners, introduces new lower prices to celebrate our 15th anniversary.

Regency MX7000-GR

List price \$699.95/CE price \$469.95
10-Band, 20 Channal • Crystalless • AC/DC
Frequency range: 25-550 MHz. continuous coverage and 800 MHz to 1.3 GHz continuous coverage The Regency MX7000 scanner lets you monitor Military, Space Satellites, Government, Railroad. Justice Department, State Department, Fish & Game, Immigration, Marine, Police and Fire Departments, Broadcast Studio Transmitter Links, Aero nautical AM band, Aero Navigation, Paramedics, Amateur Radio, Plus thousands of other radio frequencies most scanners can't pick up. The Regency MX7000 is the perfect scanner to receive the exciting 1.2 GHz amateur radio band.

Regency® Z60-GR
List price \$299.95/CE price \$179.95/SPECIAL 8-Band, 60 Channal ® Norcrystal scanner Bands: 30-50, 88-108, 118-138, 144-174, 440-512 MHz The Regency Z60 covers all the public service bands plus alreraft and FM music for a total of eight bands. The Z60 also features an alarm clock and priority control as well as AC/OC operation. Order today.

Regency® Z45-GR

List price \$259.95/CE price \$159.95/SPECIAL 7-Band, 45 Channal & No-crystal acannar Bands. 30-50, 118-136, 144-174, 440-512 MH2. The Regency Z45 is very similar to the Z60 model listed above however it does not have the commer-cial FM broadcast band. The Z45, now at a special price from Communications Electronics.

Regency® RH250B-GR

List price \$859.00/CE price \$329.95/SPECIAL
10 Channal \$26 Welt Transcalver \$Priority
The Regency RH250B is a ten-channel VHF land
mobile transceiver designed to cover any frequency between 150 to 162 MHz. Since this
radio is \$ynthesized, no expensive crystals are needed to store up to ten frequencies without battery backup. All radios come with CTCSS tone and scanning capabilities. A monitor and night/day switch is also standard. This trans-celver even has a priority function. The RH250 makes an ideal radio for any police or fire department volunteer because of its low cost and high performance. A 60 Watt VHF 150-182 MHz, version called the RH600B is available for \$454.95, A UHF 15 watt version of this radio catled the RU150B is also available and covers 450-482 MHz. but the cost is \$449.95

NEW! Bearcat® 50XL-GR

List price \$199.95/CE price \$114.95/SPECIAL 10-Band, 10 Channel • Handheld ecanner Bands: 29.7-54, 136-174, 406-512 MHz.
The Uniden Bearcat \$0XL is an economical. hand-held scanner with 10 channels covering tenfrequency bands. It features a keyboardlock switch to prevent accidental entry and more. Also order part # BP50 which is a rechargeable battery pack for \$14.95, a plug-in wall charger, part # AD100 for \$14.95, a carrying case part # VC001 for \$14.95 and also order optional digarette lighter cable part # PS001 for \$14.95.



NEW! Scanner Frequency Listings
The new Fox scanner frequency directories will help
you find all the action your scanner can listen to. These new listings include police. fire, ambulances à rescue squads, local government, private police agencies. hospitata, emergency medical channels, news media, lorestry radio service, railroads, weether stations, radio common carriers, AT&T mobile telephone, utility companies, general mobile radio service, marine radio service, taxi cab companies, tow truck companies. trucking companies, business repeaters, business radio (simplex) federal government, funeral directors, vetermanans, buses, aircraft, spece satellites, amateur radio, broadcasters and more. Fox frequency listings racio. prosocasters and more. Fox trequency satings feature call letter cross reference as well as alphabetical listing by licensee name, police codes and signals. All Fox directories are \$14.95 each plus \$3.00 shipping. State of Arlzona-RL019-1; State of Arlzona-RL025-1; Battimore. MD/Washington. DC-RL024-1; Burtisto, NY/Erle. PA-RL009-2; Chicago, IL-RL014-1; Cincinnat/Deyton, OH-RL006-2; Cleveland, OH-RL017-1; Columbra OH-R Deyton, OH-RL008-2; Cleveland, OH-RL017-1; Columbus, OH-RL003-2; Dellas/Ft. Worth, TX-RL013-1; Denver/Colorado Springs, CO-RL027-1; Detroit, Mi/Windsor, ON-RL008-3; Fort Wayne, 1N/Lima, OH-RL001-1; Haweil/Guern-RL015-1; Houston, TX-RL021-1; Indianapolis, IN-RL022-1; Kansas City, MO/KS-RL011-2; Long Island, NY-RL026-1; Los Angeles, CA-RL016-1; Louisville/Lexington, KY-RL027-1; Milwaukee, Wi/Waukegan, IL-RL021-1; Minneapolis/St. Paul, MN-RL010-2; Nevada/E, Central CA-RL026-1; Dislahoma, City/Lavdon, OK-RL005-2; Orlandoy/Davdona Paul, MN-RLU10-2; Nevada/E, Central CA-RL026-1; Oklahoma City/Lawton, OK-RL005-2; Orlando/Daytona Beach, FL-RL012-1; Pittsburgh, PA/Wheeling, WV-RL029-1; Rocheater/Syracuse, NY-RL020-1; San Diego, CA-RL018-1; Tampa/SL Petersburg, FL-RL004-2; Totedo. OH-RL002-3. New editions are being added monthly. For an area not shown above call Foxat 800-543-7892, In Ohio call 800-621-2513.

NEW! Regency® HX1500-GR List price \$369.95/CE price \$239.95 11-Band, 55 Channel ® Handheld/Portable Search ® Lockout ® Priority ® Bank Select Seaton - Lockout - Priority - Bank Seator - Sidalit liquid crystal display - EAROM Mamory Diract Channel Acces Feature - Scandelay Sanda 29-54, 118-736, 144-174, 406-420, 440-512 MHz. The new handheld Regency HX1500 scanner is fully keyboard programmable for the ultimate in sermitify You can seen up to 55 Changels at the crystific You can seen up to 55 Changels at the

versatility. You can scan up to 55 Channels at the same time including the AM aircraft band. The LCD display le even side lit for night use. Includes beit clip, flexible antenna and earphone. Operates on 8 1.2 Volt rechargeable Ni-cad batteries (not included). Be sure to order batteries and battery charger from accessory list in this ad.

Bearcat® 100XL-GR
List price \$349.95/CE price \$203.95/SPECIAL 9-Band, 16 Channel ® Priority ® Scan Defey Search ® Limit ® Hold ® Lockout ® AC/DC Frequency range: 30-50, 118-174, 408-512 MHz.
The world's first no-cryelal handheld scanner now has

Channel display with backlight for low light use and eliferaft band coverage at the same low price. Size is and elfcraft band coverage at the same low price. Size is 1\mathbb{w} x 7\mathbb{w} x 2\mathbb{w}. The Bearcaft 100XL has wide frequency coverage that includes all public service bands (Low. High, UHF and T\* bands). Ine AM aircraft band, the 2-meter and 70 cm. amateur bands, Pize military and federal government frequencies. Wow....what a scanner Included in our low CE propers a sturdy carrying case, earphone. battery Charger/AC adopter, six AA ni-cad batteries and flexible entenns. Order your scanner now.

Bearcat® 210XW-GR

List price \$339.95/CE price \$209.95/SPECIAL 8-Band, 20 Channal • No-crystal scannar Automatic Washer • Saarch/Scan • AC/DC Frequency range: 30-50, 136-174, 406-512 MHZ. The new Bearcat 210XW is an advanced third generation scanner with great performance at a low CE price.

NEW! Bearcat® 145XL-GR

List price \$179,95/CE price \$102,95/SPECIAL 10 Band, 16 chennel • AC/DC • Instent Weether Frequency range: 29-54, 136-174, 420-512 MHz. The Searcal 145XL makes a great first scanner, its low cost and high performance lets you hear all the action with the touch of a key. Order your scanner from CE today.

**TEST ANY SCANNER** 

Test any scanner purchased from Communication Electronics for 31 days before you decide to keep it. If to any reason you life not completely satisfied, return if in original condition with all parts in 31 days, for a prompt refund (less shipping/handling charges and rebate credits).

Regency Regency HX1500 MX7000

**NEW!** Bearcat® 800XLT-GR

List price \$499.95/CE price \$317.95 12-Band, 40 Channel • No-crystal scannal Priority control • Search/Scan • AC/DC Bands: 29-54, 118-174, 406-512, 808-912 MHz. The Uniden 800XLT receives 40 channels in two banks. Scans 16 channels per second. Size 91/4" x 41/4" = 121/4

OTHER RADIOS AND ACCESSORIES Penesonic RF-2800-GR Shortwave receiver... RD95-QR Uniden Remote mount Rader Detector....
RD95-QR Uniden Visor mount Rader Detector.... 3128.95 . 20g 9s RD9-GR Uniden "Pasaport" size Radar Detector... \$199.95 BC-WArGR Bearcat Weather Alert" .... \$40,96 DX1000-GR Bearcal shortwave receiver SALE ... \$349.95 PC22-GR Uniden remote mount CB transceiver ... \$99.95 PC55-QR Uniden mobile mount CB transceiver... R1060-QR Regency 10 channel scanner SALE... \$39.95 892.95 MX3000-GR Regency 30 channel scanner.... \$229,95 \$139.95 8124.95 P1405-GR Regency 5 ampregulated power supply... \$69.95 P1412-GR Regency 12 amp reg. power supply...\$184.95 MA258-GR Drop-in charger for HX1200 & HX1500 ... \$84,95 MA518-GR Walt charger for HX1500 scanner ... 814 95 MA516-GR Carrying case for HX1500 scanne \$14.95 MA257-GR Cigarette lighter cord for HX12/1500. \$19.95 MA917-GR NI-Cad bettery pack for HX1200. 834.95 SMMX7000-GR Svc. mart. for MX70008 MX5000 \$19.95 SMMX3000-GR Service man, for Regency MX3000 B-4-GR 1.2 V AAA Ni-Cad batteries (set of four). \$18.95 \$9.95 B-6-GR 1.2 V AA Ni-Cad batteries (set of eight) ... \$17.95 FB-E-GR Frequency Directory for Eastern U.S.A., \$14,95 FB-W-GR Frequency Directory for Western U.S.A. \$14.93 ASD-GR Air Scan Directory ... \$14.93 SRF-GR Survival Radio Frequency Directory .... TSG-GR\*Top Secret\* Registry of U.S. Govt. Freq. . \$14.95 814.95 TIC-GR Techniques for Intercepting Comm. ..... RRF-GR Railroad frequency directory. 314.95 CIE-GR Covert Intelligenct, Elect Eavesdrooping. \$14.95 ABO-GR Magnet mount mobile scanner entenna... 835 95 839.95 USAK-GR% hole mount VHF/UHF ant. w/17 cable ... \$35.95 USATLM-GRTrunklip mount VHF/UHF entenns... .. \$35.95 Add \$3.00 inhipping for all accessories ordered at the same time. Add \$12.00 shipping per shortwave receiver. Add \$7:00 shipping per scanner and \$3.00 per antenns.


BUY WITH CONFIDENCE
To get the feetest delivery from CE of any scenner, send of phone your order directly to our Scanner Diatribution Center. Michigan residents please add 46 sales fax or supply your tax I.D. number. Written purchase orders are accepted from approved government agencies and most well rated firms at a 10% aurcharge for net 10 billing. All sales are subject to availability, acceptance and verification. All sales on accessories are final. Prices, terms and apecifications are subject to change without notice. All prices are in U.S. dollars. Out change will not notice. All process green in U.S. dollars. Out of stock flems will be placed on backorder automatically unless CE is instructed differently. A \$5.00 additional handling fee will be charged for all orders with a merchandise total under \$50.00, Shipments are F.O.B. Ann Arbor, Michigan, No COP's, Most products that we sell have a manufacturer's warrantly. Free Copies of warranties on these products are available prior to purchase by writing to CE. Non-certified checks require bank clearance. Not responsible for typographical errors.

Mail orders to: Communications Electronics," Box 1045, Ann Arbor, Michigan 48106 U.S.A. Add \$7.00 per scanner for R.P.S./U.P.S. ground shipping and handling in the continental U.S.A. For Canada, Puerto Rico, Hawaii, Alaska, or APO/FPO delivery, shipping charges are three times continental U.S. rates. If you have a Discover, Visa or Master Card, you may call and place a credit card order. Order toll-free in the U.S. Dial 800-USA-SCAN. In Canada, order toll-free by calling 800-221-3475. WUI Telex anytime, dial 671-0155. If you are outside the U.S. or in Michigan dial 313-973-8888. Order today. Scanner Distribution Center" and CE logos are trade-

marks of Communications Electronics Inc. ‡ Bearcar is a registered trademark of Uniden Corporation † Regency is a registered trademark of Regency Electronics Inc. AD e070286-GR

Copyright © 1986 Communications Electronics Inc.

### For credit card orders call 1-800-USA-SCAN



Consumer Products Division P.O. Box 1045 T Ann Arbor, Michigan 48106-1045 U.S.A. Cajj 800-USA-SCAN or outside U.S.A. 313-973-8688

CIRCLE 79 ON FREE INFORMATION CARD

# ADIO-ELECTRONICS

# WHAT'S NEWS

### Closed-circuit "citizens band"

Subscribers to the CompuServe Information Service, based in Columbus, OH, have available a "closed-circuit" form of CB radio called the CB Simulator. Any of the 280,000 CompuServe subscribers can—by typing GO CB—switch to a CB menu that makes it possible to scan a complete listing of all persons speaking on all 36 channels of the band, and to join conversations on any of the bands. Private conversations may be held off-channel, as well.

The connect rate for the CB Simulator is \$6.00 per hour from 6 P.M. to 8 A.M. weekdays, and all day Saturdays, Sundays, and holidays. For weekday service between 8 A.M. and 6 P.M. the rate is \$12.50 per hour.

per nour.

Numerous friendships have been made over the simulator, and at least two weddings have been reported.

### Fast computer chips with "quasicrystals?"

Scientists from three departments of the University of Michigan, supported by a \$1.5-million grant from the National Science Foundation, are working to produce extremely fast computer chips and other advanced microelectronic devices. They are working with a variety of metallic and semiconductor materials, sandwiched to form multilayered chips called superlattices.

In the past, researchers have depended on making semiconductor devices smaller and circuit leads shorter to make faster computers and other electronics devices. Already chips have been made that crowd more than a million electronics devices on a silicon chip less than a centimeter on a side

Having reached the limit in reducing size, scientists are now seeking new ways of speeding up computers and other electronics equipment. Under the new grant, U of M scientists will focus on building and testing the properties of superlattices made of synthetic "quasicrystals," new materials invented at the University. The atoms of faster quasicrystals have a predictable arrangement that falls between the repeating patterns of crystals and the total disarray of glasses.

The research will also examine properties of metallic superlattices, with potential applications in modern superconducting devices. Research will also involve building and testing heterostructures, materials similar to superlattices but with fewer layers, that can be manipulated to produce a variety of electrical and optical

New transparent conductor uses organic materials

effects.

The first transparent polymeric conductor is under development by Honeywell. Made in a thin film, it is versatile enough to defrost a car window or control a building's temperature by reflecting heat and cold. It is made from the polymer polydiodocarbazole (PDICZ) doped with bromine and formed into film from 1 to 30 microns thick.

By varying the thickness of the film and the level of doping, Honeywell has varied the conductivity from insulating levels to conductivity appropriate for such applications as defrosting car windows. Light transmission is from 60 to 90 per cent.

The new film can be made more readily and more easily than earlier inorganic types, and it can be made with greater surface areas and thicknesses. Therefore it is expected to be considerably lower in cost than present types.

New devices authenticate money transfer messages

Researchers at the National Bureau of Standards Institute for Computer Sciences and Technology have completed the first validation of a security device that will be used to authenticate messages used for the electronic transfer of funds.

This validation is part of a program to help protect the billions of dollars in Federal funds that are transferred electronically every year.

NBS developed the test methods to ensure that devices used to transfer funds electronically comply with federal standards for computer data authentication and with the American National Standard for Financial Institution Message Authentication. The validation system can be used to test equipment remotely through an electronic interconnection with NBS.

Further information can be obtained from Miles Smid, Institute for Computer Sciences and Technology, National Bureau of Standards, A216 Technology Bldg., Gaithersburg, MD 20899.

High-efficiency solar panels

Solar panels designed to operate four or five times more efficienty than the best photvoltaic cells currently available, and at only a fraction of the cost, are currently under development by Massachusetts inventor Alvin Marks, and by Westinghouse.

Lepcon, the preliminary design patented by Marks, consists of a glass panel covered by millions of aluminum or copper strips, each less than a micron wide. Energy in the sunlight striking the panel is transferred to the electrons in the metal strips, generating electricity. Lumeloid, also patented by Marks, uses a similar approach, but substitutes film-like sheets of plastic.









### **ELECTRONICS, INC.**

New and Used Electronic Test Equipment
Sales • Service • Rental • Leasing

### Oscilloscopes with Component Tester 2-year warranty



HM 203-6 DC to 20MHz

\$489.00

- Rectangular screen, internal graticule
  8x10cm.
- Oeflection: 5mV/cm to 20V/cm
- Timebase: 0.5i/s/cm to 0.2s/cm X-Magnification x 10
- Component Teater

Test voltage: max. 8.5Vrms (open circuit)
Test current: max. 24mA rms (shorted)



HM 204-2 DC to 20MHz \$629.00

- Component Tester
- Deflection: 5mV/cm to 20V/cm
   Y-Magnification x 5
- Timebese: 0.1 us/cm to 0.5s/cm
   X-Magnification x 10
- · Sweep delay: 100 ns to 0.t s.
- Calibrator: square-weve generator, ≈1 kHz/1 MHz switcheble, risetime<5ns, for probe compensation, output voltages.
   0.2V and 2V ± 1%.



HM 605 DC to 80 MHz

00,9982

- Component Tester
- Deflection: 5mV/cm to 20V/cm
   Y-Magnification x 5
- Y-Output trom Ch.I or Ch.II:
   ≈ 45 mV/cm into 50 Ω.
- Timebase: 50ns/cm to 1 s/cm
   X-Magnification x 10
- . Sweep delay: 100ns to 0.1s.



HM 205

\$799.00

Real-time - See 203-6 Specifications

### Digital Storage

- Operating modes: Refresh and Single with Reset (incl. LED indication for Ready), Hold Ch.I, Hold Ch.II. 1024x8 bit for each chan.
   Sample rate: max. 100kHz. Resolution: vertical 28 pts/cm, horiz.
   100 pts/cm
- · Option: Interface for plotter.
- Component Tester

Digital Storage



HM 208 \$2,380.00 HM 208-1 \$2,860.00

(with IEEE Interface)

Real-time - See 203-6 Specifications

### Operating modes: XY, Roll, Refresh, Single (LED ind.), Hold Ch.ll, Hold Ch.ll, Plot I and Plot II with reed-out check on screen, backing storage, Dot Joining button, 2 x 1024 x 8bit for each ch. Sample rate: max. 20MHz. Resolution; vert. 28 pts/cm, horiz. 200 or 100 pte/cm.

- Plotter output: vertical 0.1V/cm, horizontel 0.1V/cm.
   Output imped.: 100Ω each, Penlift: TTL/CMOS compat.
   Output speed rate: 5-10-20/10-20-40 s/cm.
- Option: Lithium battery for memory backup.



Modular System 8000

### ATTACHES TO ALL HAMEG SCOPES ON THIS PAGEL

HM 8001	2 BAY Mainframe	\$228.00
HM 8002	4 BAY Mainframe	call SOON
HM 8011-2	Digital Multimeter 41/2 digits	298.00
HM 8014	Milli Ohm Meter	298.00
HM 8021-2	Counter, 0.1 Hz-1 GHz	324.00
HM 8027	Distortion Meter	248.00
HM 8030-2	Function Gen. 0.1Hz-1MHz	288.00
HM 8032	Sine Wave Gen. 20Hz-20MHz	288.00
HM 8035	Pulse Generator, 2Hz-20MHz	455.00
HM 8037	Low Dist. Sine Gen. 5Hz-50kHz	248.00
HM 8040	Triple Power Supply	278.00
HM 8045	Oscilloscope Calibrator	378.00

CIRCLE 126 ON FREE INFORMATION CARD
CALL US TOLL FREE

1-800-732-3457 IN CALIFORNIA TOLL FREE 1-800-272-4225 Maxier Charge
 VISA COB
 Money Order

● Check



Prices subject to change without notice.

RAG ELECTRONICS, INC. / 21418 Parthenia Street / Canoga Park, CA 91304 / 1-818-998-6500













# VIDEO NEWS



DAVID LACHENBRUCH, CONTRIBUTING EDITOR

• Picture-in-Picture. Digital circuitry is making possible a number of hot new features in VCR's, the most spectacular of which is Picture-In-Picture, or PIP. That feature heretofore has been found only in a few digital TV sets. Now PIP VCR's are being introduced one after the other—the first three by RCA, Hitachi, and Sears, with others to come later. All three of the first PIP VCR's are made by Hitachi. RCA's is the most sophisticated and contains nine dynamic RAM's with a total storage capacity of more than two megabits.

Using the hand-held remote-control unit, the user can superimpose a emaller picture in any corner of the main picture. The main picture may be the VCR tape playback, and the smaller picture can be from the VCR's TV tuner or from the video input terminal. The two pictures may be exchanged at will, and either one may be frozen, thanks to built-in field storage. The same field storage is used for fact motion without sound bars: there are unique special effects, such as "mosaic" and "posterization." The Hitachi and Sears recorders also have PIP but their special effects are limited. The RCA VCR uses two DRAM's for the PIP field memory, and six to enhance picture stability. The first PIP VCR's will sell for \$500 to \$700, depending on what other features are included.

• Interactive VCR. Worlds of Wonder, Inc., which brought us Teddy Ruxpin, the talking teddy bear, plans to introduce a unique computer attachment that will make any VCR interactive. Three years in development, it differs from programmable videodiscs in that the screen is never blanked during the interactive search. Special tapes for the system have four-way branching and give the effect of 20 tracks of information. There are four audio tracks, up to four branchable video tracks with motion, and up to 20 computer-generated tracks with limited motion. The entire attachment is scheduled to sell for less than \$250 in a year or so, or could be built into a digital TV or VCR for \$50 to \$100. The first program cassettes will be educational, and several producers—the first being Heron

Communications—are preparing programming. In addition, WOW is exploring the use of special cable-TV programming for the interactive machine. That is possible because the system is completely linear. The tape is never required to stop or reverse itself. The system can give quizzes with questions selected at random, keep score, provide music with a still picture, change pictures in response to the viewer's choice, react to user-manipulated arrows or cursors, and so forth.

- The ultimate Beta. The most elaborate, and probably the best, consumer VCR ever introduced is a new Beta model by Sony. The quality results from the fact that Sony didn't worry much about compatibility. It improved on Superbeta by shifting the carrier up to 1.2 MHz in the Beta I speed, as opposed to Superbeta's 800 kHz, thereby providing resolution of better than 300 lines. A switch preserves one-way compatibilityplayback of standard Beta I tapes. The machine has features never seen before on a half-inch machine, such as flying erase heads, a frame counter, a character generator with eight-page memory, and a programmable assemble editing system to put together up to eight segments with accuracy within two frames. It even has an onscreen calendar for programming. Sony sees its principle use in editing onto VHS, Beta or 8mm VCR formats. It lists at \$1,700.
- Zenith adds Bose sound. Who says you need a ten-foot audio system to get good TV sound? Not Zenith or Bose. The two companies have united to produce a series of high-end 27-inch digital color sets with a folded waveguide woofer built into the back and occupying no space beyond the normal outside dimensions of the set. Two twiddlers—combination midband and tweeter speakers—are front-mounted below the TV screen. The sets have three amplifiers—a 25-watter to power the woofer and two 5-watt units for the twiddlers—and they have built-in World System Teletext reception. They'll sell for around \$1,400 for a table model, or \$1,700 for the best console.

# What Pomona knows about banana plugs and adapters would fill a book.



### **LETTERS**

# LETTERS RADIO-ELECTRONICS SOO-B OF-COUNTY BOLLEVARD FARMING DALE, NY 11735

### **OO**OOPSI

A few errors crept into the the article "Build This Satellite-TV Descrambler" in the October 1986 issue of Radio-Electronics. In Fig. 2, the schematic diagram, pin 14 of IC's 2 and 3 should be tied to -5 volts, not +5 volts as shown. Resistor R29 should be tied to +5 volts. Transistor Q7 is misidentified: It should be a 2N3904. Finally, the positions of Q5 and Q6 have been reversed. The unit identified as Q5 should be Q6, a 2N3904 NPN transistor; the transistor identified as Q6 should be Q5, a 2N3906 PNP transistor.

In Fig. 3, the parts-placement diagram, two components are shown in the wrong location. Resistors R8 and R23 are shown vertically aligned; they should be mounted horizontally. Resistor R8 mounts between the top of what is shown as R8 and the top of what is shown as R23; resistor R23 mounts between the bottom of what is shown as R8 and the bottom of what is shown as R8 and the bottom of what is shown as R8.

Finally, a trace is missing from the PC pattern. It runs from the positive end of C5 to the center of jack J2. Replace that trace with a jumper.—Editor.

### RADAR SPEED-GUN CALIBRATOR

In regard to Anthony Stevens' article, "Radar Speed-Gun Calbrator" (Radio-Electronics, August 1986), there seems to be a little information that he left out—and the reader should be aware of it.

On the first page of the article, he mentions that the Doppler shift is about 31 Hz per MPH of target velocity. That is correct, but he fails to point out that that amount of Doppler shift only applies to radar guns operating at the 10.525GHz frequency (X-band). He also does not inform the reader that the Gunn diode and microwave horn



### SUPER VALUES from JOSEPH ELECTRONICS

### Hitachi SCOPES Full 3-year warranty



V1050F 100 MHz QUAD CHANNEL/8-TRACE DELAYED SWEEP SCOPE. The features you want and need \$500uV Sens. \*2% Accuracy \*6" CRT has internal graticule. 20KV acceleration. One-touch sync of TV-V. TV-H. Plus: autofocus: variable hold-off: trace rotation adjust: X-Y operation; 10X magnification. W/probes, dust cover.

Sale Price\$1,198 V650F 60 MHz TRIPLE-TRACE DELAYED SWEEP SCOPE. As obove, except has 10KV acceleration. 1 MV sensitivity, 3% accuracy, triple trace, W/probes.

Reg. \$1,195

Sale Price \$898





MODEL 37-NEW 3½ DIGIT BENCH DMM, 0.1% DC accuracy & Analog/Digital # Autoranging \* Volt, Ohms, Amps. Diade Testing # 30kHZ AC Bandwidth \* Fused 10A Range Storage compartment—2 year warranty.

Reg. \$229 Sale \$198



MODEL 8060A-4½ DIGIT, TRUE RMS DMM

True RMS AC volt and amp measurement • 0.04% basic DC accuracy • Fast audible/ visual continuity tests • Relative reference (offset) . Lowpawer ohms on all resist-ance ranges • Constant-current diode test mode • Resistance measurements to 300 Ma . Frequency and dB measurements

Reg. \$349 Sale \$308

CALL TOLL-FREE 1-800-323-5923 FREE SHIPPING to U.P.S. Shippable Destinations



V422 40 MHz DUAL-CHANNEL SCOPE = Low profile portable • DC offset. 1 MV sensitivity, 3% accuracy, 6" CRT with internal graticule. Alternate magnification for simultaneous display of x1, x10 swept waveforms! Plus vertical mode triggering: auto-tocus: TV sync separation circuit; built-in signal delay; X-Y Mode, Only 12 x 5 x 14½", 14.3 lbs. W/probes.

Sale Price \$678 V222 20 MHz DtIAL-CHANNEL SCOPE. Similar to above, except has 20 MHz bandwidth, W/probes

Reg. \$715

MODEL 8050A-41/2 DIGIT,

0.03% basic DC accuracy

True rms AC voltage and current measurement, AC

to 50 KHz. . Conductance

function checks high resistance to 100,000 Ma • high

Dower or low-power ohms

■ Five voltage ranges, 200 rnV to 1000V ■ Extensive

and dB measurement

overload Protection • Diode

Reg. \$389 Sale \$338

BENCH DMM

Sale Price \$538

### HAND-HELD 31/2 DIGIT DMMS

MODEL 73



MODEL 73
Anciag/digital display # Volts, ohms,
10A digge test #
Autorange # 0.7%
basic DC accuracy Reg. \$79 Sale \$68

MODEL 75

By # Autorange/ range hold # 0.5% basic DC accurac # 2000 - hour bot tery life # 3 year Reg. \$99

MODIL 77
Analog/digital display a Volts, phms,
10A, mA, dode rest

• Audible continulity a "Touch Hold"
Function a Autorange (renner hold) range/range hold = 0.3% basic DC accuracy = 2000+ hour battery Me 3 year warranty
 Multipurpose

Reg. \$139 Sale \$118

### ST INSTRUMENTS



Model 203 2 MHz Function Generator

 0.2 Hz to 2 MHz Function Generator
 Sine, Square. Triangle Waveforms
 External Sweep 1000.1 = TTL and 50
Ohm Outputs = Variable DC Offset Wt. 2.6 lbs. 10.2 x 6 x 2

Reg \$289

Sale \$258



Ultra-Portable Mini-Scope Model 1010

 10 MHz Full-Featured Oscilloscope AC or Battery operated with Internal bottery charger • 10 mV Sensitivity, 21 Time Base Ranges • Internal or External Trigger • Bright, clear Blue/White CRT • Wt. 2 lb; 10.2 x 6 x 2"

Sale \$338



Sale \$88

Model 515 600 MHz Frequency Counter B Digit 1/2" LED Display = Wide
Frequency Range: 5 Hz to 600 MHz
 10 mV RMS Sensitivity throughout rance • 2 ppm Time Base Accuracy • AC or DC Powered (AC Adaptor included) • Wt. 1.8 ibs. 10.2 x 6 x 2"

Reg. \$340 Sale \$308 Model 512, 200 MHz Handheld Counter Sale \$128 Reg. \$145

LIMITED TIME OFFER WHILE QUANTITIES LAST, PHONE TODAY TOLL-FREE! 1-800-323-5925 (in Illinois 1-312-297-4200)

VISA-MASTERCARD-DISCOVER CARDS WELCOMED, OPEN ACCOUNT ORDERS TO RATED COMPANIES. ILLINOIS RESIDENTS ADD 7% TAX

FREE 116 page Joseph Electronics discount instrument catalog with your order or on request!



While the K-band output is mentioned in passing on page 42, he does not elaborate on any of the details. The K-band output is derived from a different divider chain, because the Doppler shift on that band is different than it is

in the parts list will only work in

on the X-band for a target traveling at the same speed.

Although there are several Kband frequencies used, I used 24.5 GHz for my computation. That results in a Doppler shift of 73.1 Hz per MPH. That can be figured out by one of two methods. One is to multiply the ratio of 24.5 GHz to 10.525 GHz (2.328) by 31.4; the other is to use the formula for Doppler shift, D5:

DS (Hz/MPH) = 89.49/A where \( \lambda \) is the wavelength in Centimeters, which equals 30/frequency in GHz.

Another item of note from the "Ask-RE" column in that same issue. A reader asked about an IC that would convert from a RGB signal to a composite signal. The author of the column did not know of a chip for generating the sync. Refer to the article on Cable-TV descrambling on page 53, and you will find an IC to do just that. There is an article in a back issue of Ham Radio that provides complete construction instructions, I'm not sure which issue it was, but I think it came out four or five years ago.

And finally (I know, I know; my high school English teacher said never to start a sentence with and), who is the new advertiser on page 14? (Mr. Sestero refers to the NutriWheat Diet Program.—Editor) I'm sure that I speak for many of your faithful readers when I say that we don't need that kind of advertising in an electronics magazine. It reminds me of reading through the old Mechanix Illustrated magazines of 20 years ago. Please, let's not repeat that.

ROBERT T. SESTERO Baltimore, MD

We start sentences with "and" regularly—in spite of what our high school English teachers said. We also use prepositions to end sentences with. Times change.-Editor

### INACCURACIES

I am writing to correct some of the many inaccuracies in the article, "The Early Days of Radio," by Martin Clifford, which appeared In the July issue, Hugo Gernsback must be turning in his grave! It is perhaps possible that some of them were due to editing, but I suspect that most came directly from the author, who hadn't done his homework. (By the way, the picture of an early radio station on the first page of the article is most interesting, and It would be pleasant to know something more about it. On the right side of the picture is a device that appears to be a microphone, either for a re-Cording device or, perhaps, for radiotelephony. The instrument with a large dial at the center of the left side of the picture is also of interest.)

### CABLE TV **SPECIALS**



### CONVERTERS

JERROLD:	DRZ-3DIC105 66 Channel Wireless	*199.**
	JRX-3 DIC - 36 Channel Corded Remote	*149.**
	JSX-3 DIC-36 Channel Set Top	1129.**
	SB-3—'The Real Thing'	1119.16
MAGNAVOX	: 6400—60 Channel Wireless w/Parental	

Lockout for Jerrold systems..... \*199.\*\*

ZENITH: 

VIEW STAR: EVSC-2000-60 Channel Wirelesswith Parental Lockovt. . . . . . 99.\*\*

> EVSC-2000A-B -- Same as above with A-B Switch ..... \$109.\*\*

> View Star 1000 - 60 Channel Wireless.....

### MISCELLANEOUS

OAK:	N-12 Mini-Code	89.**
	N-12 Mini-Code Vari-Sync 5	109.**
	N-12 Mini-Code Vari-Sync Plus Auto On-Off *	165.**

JERROLD: 400 & 450 Handheld Transmitters..... 29. 4

MLD-1200 ..... 99.\*\* HAMLIN:

NEW ITEMS: Standard Components \_\_ 66 Channel Wirelesswith Parental Lockout \$ 99.00

> Scientific Atlanta ..... Call for Price

> K-4D Radar Detector - Dash Model ...... \*199.\*\*

ALL UNITS GUARANTEED. QUANTITY PRICES AVAILABLE.

### UNITED ELECTRONIC SUPPLY

P.O. BOX 1206 • ELGIN, ILLINOIS 60121 • 312-697-0600

10

RADIO-ELECTRONICS



Here's your chance to win a complete monitoring package from Regency Electronics and Lunar Antennas. 18 scanners in all will be awarded, including a grand prize of the set-up you see above: the Regency HX1500 handheld, the Z60 base station scanner, the R806 mobile unit, and a Lunar GDX-4 Broadband monitoring/ reference antenna.

### 55 Channels to go!

When you're on the go, and you need to stay tuned into the action, take along the Regency HX1500. It's got 55 channels, 4 independent scan banks, a top mounted auxilliary scan control, liquid crystal display, rugged diecast aluminum chassis, covers ten public service bands including aircraft, and, it's keyboard programmable.

### Compact Mobile

With today's smaller cars and limited installation space in mind, Regency has developed a new compact mobile scanner, the R806. It's the world's first microprocessor controlled crystal scanner. In addition, the R806 features 8 channels, programmable priority, dual scan speed, and bright LED channel indicators.

### **Base Station Plus!**

Besides covering all the standard public service bands, the Regency Z60 scanner receives FM broadcast. aircraft transmissions, and has a built-in digital quartz clock with an alarm. Other Z60 features include 60



Send in a photo (like this one of Mike Nikolich and his Regency monitoring station) and receive a free gift from Regency. Be sure to include your name, address and phone number.

channels, keyboard programming, priority control, digital display and permanent memory.

### Lunar Antenna

Also included in the grand prize is a broadband monitoring/reference antenna from Lunar Electronics. The GDX-4 covers 25 to 1300 MHz, and includes a 6 foot tower.



**ELECTRONICS INC.** 

7707 Records Street Indianapolis, IN 46226

### Grand Prize (1 awarded)

- 1—Regency Z60 Base station scanner
- 1-Regency HX1500 Handheld scanner
- 1—Regency R806 Mobile scanner
- 1—Lunar GDX-4 Antenna

- First Prize (5 awarded)
- 1-Regency Z60 Base station scanner
- 1—Regency R806 Mobile scanner

### Second Prize (5 awarded)

1—Regency HX1500 scanner

Contest rules: Just answer the questions on the coupon, (all answers are in the ad copy) full in your name and address and send the coupon to Regency Electronics, Inc., 7707 Records Street, Indianapolis, IN 46226. Winners will be selected from all correct entries. One entry per person. No purchase necessary, Void where prohibited by law. Contest ends June 30, 1987.

- 1. The Regency Z60 is
  - a digital alarm clock an FM radio
  - ☐ a scanner ☐ all of the above
- 2. The Regency R806 is the world's first. controlled crystal scanner.
- 3. The Regency HX1500 features
  - ☐ 55 channels Bank scanning
  - ☐ Liquid crystal display ☐ all of the above
- 4. The Lunar GDX-4 antenna covers \_\_\_\_ to \_\_\_\_ MHz.

Name: \_

Address: \_

\_\_\_\_\_ State: \_\_\_\_\_ Zîpcode: \_\_

\_\_\_\_\_ scanners. I currently own \_\_\_

CIRCLE 182 ON FREE INFORMATION CARD

Brands owned: \_\_

RADIO-ELECTRONICS

Perhaps the most glaring errors appear in Fig. 1 and Fig. 2, which show schematics for crystal receivers that cannot work. (I think that those schematics were copied from other articles I have seen during the past few years; they were also written by someone who apparently did not understand electricity.) In both of those figures, the crystal and the headset are wired in series with the antenna and ground, and there is no direct-current return path. As a result, no

current could or would flow in the headphones, hence no reception. There should also be a bypass capacitor across the phones, but that is of no importance in a receiver that can't work.

Figure 3, while also flawed, does correspond to early practice. The problem with it is that the headset is connected to the "hot" end of the tuning coil, and capacitance from headset to ground would affect tuning. That wouldn't be of much importance in a receiver

with such poor selectivity, however. Fig. 4 is OK, but Fig. 5 has the same problem as Fig. 3; in addition, there should be a bypass capacitor between the potentiometer arm and the detector, but its ommision was also typical of early receivers. Figs. 7 and 12 will work, although the use of a variable capacitor in series with the antenna will permit antenna circuit tuning and give much better selectivity.

A couple of other errors are less significant. The statement that "true solid-state receivers have been with us since 1918" would be more accurate if the date were 1906, when the Perikon detector was patented. The commercial use of crystal detectors in the following years was more limited by patent matters than by performance.

One more annoyingly incorrect statement is: "Early vacuum-tube rectifiers, such as the UX-201A and the UV-199 triodes, cost about \$15.00." That statement contains three errors. First of all, those tubes were triode amplifiers and detectors, not rectifiers. Second, those particular tubes were not particularly early. Third, they never cost \$15.00. The UV201, the predecessor to the UX201A, was announced in November, 1920, at a cost of \$6.50. It was considered an amplifier, with the corresponding detector being the UV200, at \$5.00. Although those were not the first tubes available to the public, they were the first sold by RCA, and correspond roughly to the beginning of broadcasting. The UV1999 is of interest as an early "dry battery tube;" it was announced in December, 1922, and it cost \$6.50. The UX201A was a realtively late tube, introduced at \$2.50 in August, 1925, to replace the UV201A, which had been introduced at the same time as the UV199, and at the same price. The UV201A and the UX201A, like the UV199, had thoriated tungsten filaments, which greatly reduced the required filament power.

There is really no excuse for such a poor article, because many excellent reference books are available these days. For early vacuum tubes, I would recommend Saga of the Vacuum Tube, by Gerald Tyne, and 70 Years of Radio Tubes and Valves, by John Stokes.

### Radio-Electronics. REPRINT BOOKSTORE

☐ 150 TV Descrambler	☐ 113 Hands-On Electronics #3 . \$4.50 ☐ 114 Hands-On Electronics #4 . \$4.50 ☐ 115 Hands-On Electronics #5 . \$4.50
106 Radio-Electronics back issues (1986) \$3.00 Write in issues desired	☐ 115A Hands-On Electronics #6
105 Radio-Electronics back issues (1985) \$3 50 Write in issues desired	☐ 1158 Hands-On Electronics (Mar/Abr '86) \$3.50 ☐ 116C Hands-On Electronics (May/Jun '86) \$3.50
104 Radio-Electronics back issues (1984), . \$4.50 (December 1984 issue is not available)  Write in issues desired	☐ 116D Hands-On Electronics (Jul/Aug '86)\$3,50 ☐ 116E Hands-On Electronics (Sep/Oct '86)\$3,50 ☐ 116K Hands-On Electronics (Nov '86]\$3,50
☐ 103 Radio-Electronics back issues (1983)\$5,00 (Jan., Feb., May are not available)	☐ 116L Hands-On Electronics (Dec '86)\$3.50 ☐ 153 Etch your own PC boards\$3.00
Write in issues desired  102 Radio-Electronics back issues (1982) . \$5.50 (January 1982 is not available) Write in issues desired	□ 154 How to Repair VCR's.     \$3.50       □ 155 IBM Typewriter to Computer.     \$3.00       □ 125 Radio-Electronics Annual 1985.     \$3.50       □ 126 Radio-Electronics Annual 1986.     \$2.50
(Jan., Feb., Mar., May, Jun., Oct., Dec. are not available)  Write in issues desired	☐ 156 How to Make PC Boards \$2.00 ☐ 157 All About Kits \$2.00 ☐ 158 Electro Importing Co. Catalog (1918) \$5.95
SP4 Special Projects #4 (Summer 1982) \$5.50 SP5 Special Projects #5 (Winter 1983) \$5.50 SP6 Special Projects #6 (Spring 1983) \$5.50 SP7 Special Projects #7 (Summer 1983) \$5.50 SP8 Special Projects #8 (Fall 1983) \$5.50 SP9 Special Projects #9 (Winter 1984) \$5.50 SP10 Special Projects #10 (Spring 1984) \$5.50 SP10 Special Projects #10 (Spring 1984) \$5.50 It1 Hands-On Electronics #1 \$4.50 It12 Hands-On Electronics #2 \$4.50	159 Low Frequency Receiving Techniques   Building and using VLF Antennas   \$6.00     160 New Ideas - 42 Circuits   \$3.50     161 Descrambling (Feb., 1984)   \$2.00     162 Build Your Own Satellite TV Receiver \$7.00     163 Receiving Satellite TV   \$7.00     164 Modern Electrics (April, 1908)   \$3.00     165 How to Repair CD Disc Players   \$5.00     166 Collected Works of Mohammed Ullyses Fips (62 pages, April Fools Collection)   \$10.00
To order any of the items indicated above, check off the ones you want. Complete the order form below, include your payment, check or money order (DO NOT SEND CASH), and mail to Hands-on-Electronics, Reprint Department, P.O. 80x 4079, Farmingdale, NY 11735, Please allow 4-6 weeks for delivery.	If you need a copy of an article that is in an issue we indicate is unavailable you can order if directly from us. We charge 50c per page. Indicate the issue (month & year), pages and afficie desired, include payment in full, plus shipping and handling charge. Make checks payable to Gernsback Publications. Inc.
ARTICLE	
PAGES MONTH	PASY
	YEAR ¢ each TOTAL PRICE
TOTAL PAGES 69 50  MAIL TO, Radio-Electronics Reprint Bookstore, P.O. Box 4079, Familingdale NY 1173	¢ each TOTAL PRICE
TOTAL PAGES 60-50  MAIL TO, Radio-Electronics Reprint Bookstore, P.O. Box 4079, Farmingdale NY 1173 SHIPPING CHARGES IN USA & CANADA SO 01 to \$5.00 \$1.00 \$30.01 to 4 \$5.01 to \$10.00 \$1.75 \$40.01 to \$	¢ each TOTAL PRICE
TOTAL PAGES 66 50  MAIL TO, Radio-Electronics Reprint Bookstore, P.O. Box 4079, Farmingdale NY 1173 SHIPPING CHARGES IN USA & CANADA \$0.01 to \$5.00 \$1.00 \$30.01 to 4 \$5.01 to \$10.00 \$1.75 \$40.01 to 5 \$10.01 to 20.00 \$2.75 \$50.01 and \$20.01 to 30.00 \$3.75 Total price of merchandise	\$ All payments must be in U.S. funds  0.00 \$4.75 OUTSIDE USA & CANADA Multiply Shipping by 2 for sea mail above \$1.70 Multiply Shipping by 4 for air mail
TOTAL PAGES 6# 50  MAIL TO, Radio-Electronics Reprint Bookstors, P.O. Box 4079, Farmingdale NY 1173 SHIPPING CHARGES IN USA & CANADA SO 01 to \$5.00 \$1.00 \$30.01 to 4 \$5.01 to \$10.00 \$1.75 \$40.01 to 5 \$10.01 to 20.00 \$2.75 \$50 01 and \$20 01 to 30.00 \$3.75	5 All payments must be in U.S. funds 0.00 \$4.75 0.00 \$5.75 above \$7.00 Multiply Shipping by 2 for sea mail Multiply Shipping by 4 for air mail

**RB126** 

# PERFORMANCE

THAT IS OUT OF THIS WORLD...



### ...AT A DOWN TO EARTH PRICE

At last! Truly affordable test equipment with no compromise in design, and features you would expect to find only on oscilloscopes costing hundreds of dollars more! JDR Instruments presents two, new, high-performance models backed by a two year warranty and technical support which is only a phone call away. Perfect for the technician or advanced hobbyist, both models feature Dual Trace capability and a variety of operating and triggering modes, including CH-B Subtract and X-Y operation.

MODEL 2000 has a 20 MHz bandwidth and 20 calibrated sweeps ranging from .2s to .2µs. A convenient built-in component tester provides additional diagnostic power.



MODEL 3500 features a 35 MHz bandwidth and exceptional 1mV/DIV sensitivity. Delayed sweep and variable holdoff allow stable viewing of complex waveforms.

CIRCLE 59 ON FREE INFORMATION CARD

ORDER TOLL FREE 800-538-5000 800-662-6279 (CA)



1224 South Bascom Avenue San Jose, California 95128 (408) 995-5430

COPYRIGHT 1985 JOR INSTRUMENTS EARTH PHOTO COURTESY OF NASA
HE FOR INSTRUMENTS LODGE IS A RECISTERED TRADEMARK OF JOR MICRODEVICES. JOR INSTRUMENTS IS A TRADEMARK OF JOR MICRODEVICES.

The circuits shown in Figs. 1 and 2 are correct, and they can and do work. Apparently Mr. Phillips doesn't know the difference between a DC ground and an RF

ground. The circuit is grounded for RF, and current will flow in those circuits even if a capacitor is inserted in series with the antennalead-in.

Hugo Gernsback need not turn in his grave, because those circuits, and others like them (surprisel) originally appeared in a book, How to Read Circuit Diagrams, published by Gernsback about 50 years ago.

It isn't necessary to put a bypass capacitor across the headphones. There is enough capacitance between the turns of the wire in the headphone to supply bypassing action for the carrier wave.

The headphones in Fig. 3 can be positioned before or after the crystal detector. The tuning is so extremely broad that the capacitance from headphones to ground is of little consequence.

I am well aware of the Perikon detector. However, it wasn't until about 1919 or 1920 that the iron pyrites crystal detector became a household item. As far as the price of tubes is concerned, one must be aware that a new component is always at its highest price. As tube competition increased, and the supply of tubes went up, those early tubes dropped in price even lower than the figures Mr. Phillips stated.

I do not mind his comments on the article. What I do resent is the statement that Hugo Gernsback must be turning in his grave. That is arrogant and presumptous, and implies that Mr. Phillips knew Gernsback. I doubt that he ever met the man. I used to have lunch with Hugo Gernsback from time to time, and was also a guest in his home. I was in France with him, and together we visited a noted technical publisher in Paris. I have no doubt that I was his friend; I have a photograph from him inscribed, "To my friend, Martin Clifford."

I was impressed with the books Mr. Phillips mentions in his letter. I would suggest that he take some time and read them.—Martin Clifford

continued on page 33



Which Way To YOUR Future?

Are you at a crossroads in your career? Have you really thought about it? Are you planning for your future, or perhaps refusing to face the subject? Which way will you go — down the same old road? Or are you ready for something else?

In electronics you can't stand still. If you are not moving ahead, then you're falling behind. At the crossroads of your career, various choices are available — and, yes, decisions have to be made.

Which road will you take — one that doesn't go where you want to be, or one that leads to hard work but also to the better life? Ah, decisions, decisions!


Career decisions are so important that you need all the *input* you can get before locking-in on one of them. Grantham College of Engineering offers you *one* source of input which may help you in making that decision. It's our free catalog.

Ask for our free catalog and you may be surprised to learn how it is easily possible to earn a B.S. degree in electronics without attending traditional classes. Since you are already in electronics (you are, aren't you?), you can complete your B.S. degree work with Grantham while studying at home or at any convenient place.

But don't expect to earn that degree without hard work. Any degree that's worth your effort can't be had without giving effort to the task. And of course it is what you learn in the process, as much as the degree itself, that makes you stand out above the crowd — that places you in an enviable position, prestige-wise and financially.

Grantham College of Engineering 10570 Humbolt Street Los Alamitos, California, 90720

This booklet for FREE Grantham Callege Booklet CLIP This free booklet COUPON explains the and mall in Grantham B.S. envelope or Degree Prograin. offered by Indepaste on postal pendent study to those who work card. in electronics.



Grantham offers this program, complete but without laboratory, to electronics technicians whose objectives are to upgrade their level of technical employment.

### Recognition and Quality Assurance

Grantham College of Engineering is accredited by the Accrediting Commission of the National Home Study Council, as a degree-granting institution.

All lessons and other study materials, as well as communications between the college and students, are in the English language. However, we have students in many foreign countries; about 80% of our students live in the United States of America.

Grantham College of Engineering R-12-86
10570 Humbolt Street, Los Alamitos, CA 90720
Please mail me your free catalog which explains your
B.S. Degree independent-study program.

Name
Age
Address
City
State
Zip

# RADIO-ELECTRONICS

# Only NRI Gives You System for Total

You get it all...training for America's fastest growing career opportunity...training to service all computers... training on a total computer system. And only NRI training gives you all the skills and confidence to become a complete computer service technician.

Today, you can't successfully repair a computer with confidence unless you know that the peripheral equipment is operating properly. Only NRI can give you the wellrounded training you need because only NRI gives you a complete computer system...computer, monitor, disk drive, printer, software, even test instruments like a digital multimeter and logic probe. It all adds up to training that builds the knowledge, competence and ability you need to succeed as a computer service specialist.

### Get inside the IBM PC compatible Sanyo

As an NRI

student, you'll get total hands-on training as you actually build your own Sanyo 550 Series computer from the keyboard up. As you assemble it, you'll perform demonstrations and experiments that will give you a total mastery of computer operations and servicing techniques. You'll do programming in BASIC language-even run and interpret essential diagnostic software. You'll prepare interfaces for peripherals such as printers and joysticks. Using utility programs, you'll check out the operation of the 8088 microprocessor. Step-by-step, NRI will guide you right into a high paying career in one of America's fastest growing fields.

### New! Course now includes high performance printer

Only NRI includes an advanced

dot matrix printer as part of your hands-on training. Working with it, you'll get practical experience in adding peripherals, perform experiments bringing to life operating principles, and then go on to learn critical maintenance and servicing techniques, including changing the print head.



# A Total Computer Systems Training

### Understanding you can get only through experience

You need no previous knowledge to succeed with NRI. You start with the basics, rapidly building on the fundamentals of electronics with bite-size lessons to master advanced concepts like digital

DISCOVERY LAB Electronics comes to life on your NRI Discovery Lab\*, You

tion, diagnosis, and repair of circuitry.

set up and modify prototype circuits, demonstrate action of components, gain valuable bench experience in construclogic, microprocessors, and computer memories.

You'll reinforce this new understanding with hands-on practical demonstrations and experiments that give you real world experience. You'll use the exclusive NRI Discovery Lab to

see what makes transistors tick... build and test working electronic circuits that duplicate key computer circuitry . . . and construct digital logic circuits that demonstrate computer performance.

### Do it at home in your spare time

NRI trains you in your own home at your convenience. You learn at your own pace, backed at all times by your own NRI instructor and the entire NRI staff of educators and engineers. They're always ready to answer questions, give you guidance, follow your progress, and help you over the rough spots to keep you moving toward your goal.

### 100 page free catalog tells more...send today

Send the postage-paid reply card today for NRI's 100 page catalog that gives all the facts about computer training plus career training in robotics, data communications,

TV/audio/video servicing, and many other fields. You'll see how NRI can give you the skills and confidence you need for advancement, a new career-even a service business of your own in the existing world of electronics. If the card is missing, write to NRI at the address below.



McGraw-Hill Continuing Education Center 3939 Wisconsin Avenue Washington, DC 20016

We'll give you tomorrow



# DIO-FI ECTRONICS

# ASK R-E

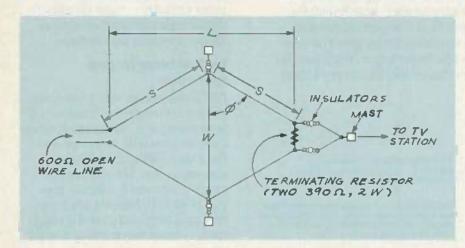


TABLE I - RHOMBIC DIMENSIONS

	Havelengths Per Leg	s	4	W	GAIN	8 eam Width	ø
VUE TV	6	87-0"	162'-0"	66'-0"	12	60	68°
Channels	4	58'-0"	104-0"	54'-0"	10	6°	62°
2-6	2	29'-0"	46'-0"	36'-0"	7	13°	52°
FM	3	30'-0	55'-9"	22'-6"	12	6°	70°
714	6	30-9"	58-0	23'-2"	12	6"	68°
Channels	4	20-6"	36-6	19'-0"	10	8°	62
7-13	2	10-3"	16.6"	12'-8"	7	/3°	52
UHF TV Channels 14-47	6	9'-7"	17-8"	7'-2"	12	6°	68°

### TV-RHOMBIC ANTENNAS

Your response to the request for a balun for a TV rhombic left me puzzled. Whoever heard of a rhombic for TV frequencies? I thought that rhombics are used to obtain directivity at low frequencies when you have enough real estate to establish an "antenna farm." What are the dimensions for a TV rhombic? How does its performance compare with

that of a Yagi?—O. K. H., New Strawn, KS.

When the desired TV stations are 75 to 150 miles or so away and all in nearly the same direction, a good rhombic can provide high gain while offering broader frequency response and a constant impedance over a broader range than a Yagi. Specifically, a rhombic provides high gain over a 2:1 fre-

#### WRITE TO:

ASK R-E Radio-Electronics 500-B Bi-County Blvd. Farmingdale, NY 11735

quency range; in other words, the design frequency ±50%. Although any antenna for receiving distant stations should be as high as practical, a rhombic two or three wavelengths above ground may outperform a high-gain Yagi on a much higher tower.

Rhombic antennas were widely used in remote areas in the early days of television; they're still not uncommon in many rural areas to-day. A rhombic with six wavelengths in each leg can provide 12 dB of gain in the forward direction and it can be small enough to fit on many residential lots. Some highband and UHF TV rhombics are small enough to be mounted on a rotator on a tower.

The diagram of a rhombic for TV frequencies is shown in Fig. 1. The dimensions of each leg for receiving signals at various frequencies are shown in Table 1. A rhombic's beam-width is usually much narrower than than that of a Yagi with equal gain, so you must be extremely careful to orient the antenna carefully to within a degree or two. Beam-width decreases and tilt angle increases with the number of wavelengths in each leg. For maximum gain, orientation must be accurate within ±3, ±4, and ±6.5 degrees for rhombics with six, four, and two wavelengths per leg, respectively.

The rhombic should be terminated by an 800-ohm non-inductive resistor. You can use two 390-ohm, 2-watt resistors in series.

### DARKROOM TIMER

I need help in designing a darkroom timer for my enlarger. I'd like a countdown timer that can be set from 0 to 120 seconds in 0.1-

second increments. Time will be displayed on a 4-digit LED readout. A relay will energize the enlarger and turn it off at the end of the timer period. I've been thinking of a 10-digit keypad or three columns of individual switches for setting 0.t-, 1.0-, and 10-second increments.—G. K., Tampa, FL.

The design of a "dream" darkroom timer such as you describe is a project that would probably require much troubleshooting and several trips back to the drawing board before satisfactory performance is achieved. Unfortunately, we cannot undertake the R&D work needed to provide you with a foolproof design.

You can find some designs that do part of what you want in back issues of electronics and photography magazines. Consult the Applied Science and Technology Index and the Readers Guide to Periodical Literature in your local library. And try to get a copy of Intersil's Timers, Counters, and Display Drivers Applications Handbook. Write to Intersil at 10710 N. Tantau Ave., Cupertino, CA 95014. That 30-page booklet is chock full of circuits for programmable interval timers, stopwatches, counters, and digital displays and drivers. If it is not available, try for a copy of Intersil's Hot Ideas in CMOS. Chapter 6 of that work contains data sheets, application notes, and circuits covering the firm's line of counters, timers, and display drivers.

### POWER DISTRIBUTION GRIDS

For a college research project, I'm doing a study on the losses in electrical power over long-distance power lines. I need maps showing the power distribution grids throughout the United States. Where can those maps be obtained?—D. D., Bloomington, IN.

Try the "Chief Transmissions Engineer" or the "Director of Power Distribution" of your local power company. If he can't help, contact your Congressman or Senator. The type of information you're looking for is probably available through a governmental agency such as the Department of Energy, the Energy Information Administration, or the Federal Energy Regulatory Commission.

# Exclusive, triple patented dynamic cap and coil analyzing . . . guaranteed to pinpoint your problem every time or your money back



with the all new LC75 "Z METER 2"
Capacitor Inductor Analyzer
Patented \$995

The "Z METER" is the only LC tester that enables you to test all capacitors and coils dynamically—plus, it's now faster, more accurate, and checks Equivalent Series Resistance (ESR) plus small wire high resistance coils.

Eliminate expensive part substitution and time-consuming shotgunning with patented tests that give you results you can trust every time. Test capacitor value, leakage, dielectric absorption, and ESR dynamically; with up to 600 volts applied for guaranteed 100% reliable results — it's exclusive — it's triple patented.

Save time and money with the only 100% reliable, in- or out-of-circuit inductor tester available. Dynamically test inductors for value, shorts, and opens, automatically under "dynamic" circuit conditions.

Reduce costly parts inventory with patented tests you can trust. No more need to stock a large inventory of caps, coils, flybacks, and IHVTs. The "Z METER" eliminates time-consuming and expensive parts substituting with 100% reliable LC analyzing.

Turn chaos into cash by quickly locating transmission line distance to opens and shorts to within feet, in any transmission line.

Test troublesome SCRs & TRIACs easily and automatically without investing in an expensive second tester. The patented "Z METER 2" even tests SCRs, TRIACs, and High-Voltage Diodes dynamically with up to 600 volts applied by adding the new SCR250 SCR and TRIAC Test Accessory for only \$148 or FREE OF CHARGE on Kick Off promotion.

To try the world's only Dynamic LC Tester for yourself, CALL TODAY, WATS FREE, 1-800-843-3338, for a FREE 15 day Self Demo.



Call Today Wats Free 1-800-843-3338

### SENCORE

3200 Sencore Drive Sioux Falls, SD 57107 605-339-0100 In SD Only

innovatively designed with your time in mind.

CIRCLE 196 ON FREE INFORMATION CARD

### Super Disk Diskettes

### Now...Diskettes you can swear by, not swear at.

LUcky for you, the disketta buyer, there are many diskette brands to choose from. Some brands are good, some not as good, and some you wouldn't think of trusting with even one byte of your valuable data. Sadly, some manufacturers have put their profit motive ahead of creating quality products. This has resulted in an abundance of low quality but rather expensive diskettes in the marketplace.

### A NEW COMPANY WAS NEEDED AND STARTED

Fortunately, other people in the diskette industry recognized that making ultra-high quality diskettes required the best and newest manufacturing equipment as well as the best people to operate this equipment. Since most manufacturers seemed satisfied to give you only the everyday quality now available, an assemblage of quality conscious Individuals decided to start a new company to give you a new and better diskette. They called this product the Super Disk diskette, and you're going to love them. Now you have a product you can swear by, not swear at.

### HOW THEY MADE THE BEST DISKETTES EVEN BETTER

The management of Super Disk diskettes then hired all the top brains in the diskette industry to make the Super Disk product. Then these top bananas (sometimes called floppy freaks) created a new standard of diskelte quality and reliability. To learn the "manufacturing secrets" of the top diskette makers, they've also hired the remaining "magnetic media moguis" from compelitors around the world. Then all these world class, top-dollar angineers, physicists, research scientists and production expens (if they've missed you, send In your resume to Super Disk) were given one directive...to pool all their manufacturing know-how and create a new,

### HOW SUPER DISK DISKETTES ARE MANUFACTURED

The Super Disk crew then assembled the newest, totally quality monitored, automated production line in the industry. Since the manufacturing equipment at Super Disk is new, it's easy for Super Disk to consistently make better diskettes. You can always be assured of ultra-tight tolerances and superb dependability when you use Suger Disk diskettes. If all this manufacturing mumbo-jumbo doesn't impress you, we're sure that at least one of these other benefits from using Super Disk diskettes will:

- 1. TOTAL SURFACE TESTING For maximum reliability, and to lessen the likelihood of disk errors, ell disk sittes must be totally surface tested. At Super Disk, each disksite is 100% surface tested. Super Disk is so picky in their testing, they even less the tracks that are in between the requiar tracks.
- 2. COMPLETE LINE OF PRODUCTS For a diskette to be useful to you and your computer. It must be comparable physically, Super Disk has an entire line of 5%-inch and 3%-inch diskelles for your computer.
- 3. SPECIALLY LUBRICATED OISK Super Diale uses a special oxide lubricant which is added to the base media in the production of their diskettes. This gives you a better disk drive head to madia contact and longer head and disk life.
- A, HIGH TEMPERATURE/LOW-MARRING JACKET A unique high temperature and low-marring viryl lacket allows use of their product where other diskettes won't work. This
- special jacket is more rigid than other diskettes and helps eliminate dust on the jacket.

  5. REINFORCED HUB RINGS Stendard on all 48 TPI Super Disk mini-disks, to strengthen the center hub hole. This increases the side of the disk to save you money and Increase overas disketta reliability.
- 5. DISK DURABILITY Super Disk diskettes will beat all industry standards for reliability since they will give you more than 75% of the original signal amplitude remaining even after an average (Weibut B-50) of 30 million passes. They are competible with all industry specifications as established by ANSI, ECMA, ISO, IBM and JIS.

  7. CUSTOMER ORIENTED PACKAGING: All Super Disk diskettes are packaged 10.
- diskettes to a carton and 10 cartons to a case. The economy bulk pack is Peckaged 100 or
- 600 disks to A case without envelopes or labels.

  8. LIFETIME WARRANTY If all eise fails, remember, all disks made by Super Disk Inc. have a filetime werranty. If any Super Drax diskette taits to meet factory specifications. Super Disk tinc, will replace them under the terms of the Super Disk warranty.
- 9. SUPERE VALUE With Super Dish's automated production line, high-quality, errorfree disks are yours without the Migh cost.

### Order toll free 800-USA-DISK

CIRCLE 188 ON FREE INFORMATION CARD

### SAVE MONEY... QUANTITY DISCOUNTS AVAILABLE

Super Disk diskettes are packed 10 diskettes to a carton and 10 cartons to a case. To save you even more, we also offer Super Disk bulk product where 100 or 500 diskettes are packaged in the same box without envelopes or labels. Since we save packaging costs, these savings are passed on to you. For best value, you should order in increments of 100 diskettes. Quantity discounts are also available. Order 200 or more disks at the same time and deduct 1%; 300 or more 2%: 400 or more 3%: 500 or more 4%: 1,000 or more 5%: 2,000 or more 8%; 3,000 or more 7% and 5,000 or more disks eams you an 8% discount off our quantity 100 price. Super strong and tear resistant 5%" diskette envelopes are available from us for only \$10.00 per pack of 100. Use order # CV-5 for a 100 pack of 5%" diskette envelopes.

### 39¢ per disk **Quantity One**

Almost all diskettes are immediately available from Super Disk. With our efficient warehouse facilities, your order is normally shipped in less than & day

BAVE ON SUPER DISK" DISKETTES Product Description	Part 4	Super Disk price per disc (8)
5%" SSSD Soft Sector w/Hub Ring Relail 10 pack	6431-HR	0.64
5%" Same as above, but bulk pack w/o envelope	6437-HR	0.39
5W" SSDD Soft Sector w/Hub Ring Retail 10 pack	6481-HR	0.68
5%" Same as above, but bulk Pack w/o envelope	6487-HR	0.43
5%" OSDD Soft Sector w/Hub Ring Retail 10 pack	6491-HR	0.74
5%" Same as above, but bulk pack w/o envelope	6497-HR	0.49
5¼" DSQD Soft Sector (96 TPI) Retail 10 pack	6501-HR	1.09
5%" Same as above, but bulk pack w/o envelope	6507-HR	0.79
5%" OSHD for IBM PC/AT - bulk pack	6667-HR	1.49
3½" SSHO (135 TPI) - Retail 10 pack	6311-HR	1.50
3%" SSHO (135 TPI) - bulk pack	6317-HR	1.14
31/2" DSHD (135 TPI) - Retail 10 pack	6321-HR	1.68
3½" DSHD (135 TPR - bulk pack	6327-HR	1.49

SSSD = Single Sided Single Density, SSDD = Single Sided Double Density, DSDD = Double Sided Double Density, DSQD = Double Sided Quad Density, SSHD = Single Sided High Density, DSHD = Double Sided High Density.

#### BUY YOUR DISKETTES FROM CE WITH CONFIDENCE

To get the lastest delivery of your diskettes, phone your order directly to our order desk and charge it to your credit card. Written purchase orders are accepted from approved government agencies and most well rated firms at a 10% surcharge for net 10 billing. For maximum savings, your order should be prepaid. All sales are subject to availability, acceptance and verification. All sales are final. All prices are in U.S. dollars. Prices, terms and specifications are subject to change without notice. Out of stock items may be placed on backorder or substituted for equivalent product unless we are instructed differently. A \$5.00 additional handling fee will be charged for all orders with a merchandise total under \$50.00. All shipments are F.O.B. CE warehouse in Ann Arbor. Michigan. No COD's. Non-Certified Checks require bank clearance. Michigan residents add 4% sales tax or supply your tax ID number and reason for tax exemption.

For ahlpping charges add \$8.00 per 100 diskettes and/or any fraction of 100 5%-inch or 3%-inch diskettes for U.P.S./R.P.S. ground shipping and handling in the continental U.S. UPS 2nd day air rates are three times continental U.S. rates. For Canada, Puerto Rico, Hawaii, Alaska, or APO/FPO delivery, shipping is three times the conlinental U.S. rate.

Mail orders to: Communications Electronics Inc., Box 1045, Ann Arbor, Michigan 48106-1045 U.S.A. If you have a Discover, Visa or Master Card. you may call and place a credit card order. Order toll-free in the U.S. Dial 800-USA-DISK. In Canada, order toll-free by calling 800-CA1-DISK. If you are outside the U.S. or in Michigan dial 313-973-8888. Telex anytime 671-0155 (6710155 CE UW). Order today.

Copyright © 1986 Communications Electronics Inc.

Ad #100186-HR



### WIND-GENERATED POWER FOR SALE

As an experimenter, I've long been interested in wind-generated electrical power. The idea of putting up a windmill and generating power for my own use and for selling to the power company is very attractive. However, the power company requires that I install a synchronous inverter between the wind generator and the power line. Can you supply the schematic of a synchronous inverter?—D. B., Astoria, OR.

A windmill generator produces direct current that must be inverted (converted) to alternating current before it can be used to power most household appliances, and certainly before it can be fed into the public-utility power lines. A synchronous inverter is a type of motor-generator set. The American National Standards Institute describes a synchronous inverter as "An inverter that combines both motor and generator action in one armature winding. It is excited by one magnetic field and changes direct-current power into alternating-current power."

Engineers from our tri-state regional power company and from an electric-power co-operative say that if you have enough power available to interest them—several hundred-thousand kilowatts—they would specify the inverter and you would have to have it built to their specifications.

### PHILCO AM/FM SERVICE DATA

I need the schematic and service data for a Philco model N-1740-124 AM/FM radio that was manufactured around 1963. Can you help?—M. W., New Haven, CT.

The receiver that you are interested in is covered in Sams Photofact Set No. 794, Folder No. 8.

Other readers who need schematics and service data on many makes and models of consumer electronics products that were manufactured between 1946 and the present may find that information in a Sams Photofact folder. You can call Sams toll-free at 800-428-SAMS and ask for the name and address of the Photofact distributor in your area. You may also be able to obtain information on availability of the data you need.

### Analyze defective waveforms faster, more accurately, and more confidently — every time or your money back



with the SC61 Waveform Analyzer Patented \$2,995

If you value your precious time, you will really want to check out what the exclusively patented SC61 Waveform Analyzer can do for you. 10 times faster, 10 times more accurate, with zero chance of error.

End frustrating fiddling with confusing controls. Exclusive ultra solid ECL balanced noise cancelling sync amplifiers, simplified controls, and bright blue dual trace CRT help you measure signals to 100 MHz easier than ever.

Accurately and confidently measure waveforms from a tiny 5 mV all the way to a whopping 3,000 V without hesitation with patented 3,000 VPP input protection — eliminates expensive "front end" repairs and costly equipment downtime.

Make only one circuit connection and push one button for each circuit parameter test: You can instantly read out DC volts, peak-to-peak volts and frequency 100% automatically with digital speed and accuracy. It's a real troubleshooting confidence builder.

Confidently analyze complex waveforms fast and easily. Exclusive Delta measurements let you intensify any waveform portion. Analyze glitches, interference signals, rise or fall times or voltage equivalents between levels; direct in frequency or microseconds.

Speed your digital logic circuit testing. Analyzing troublesome divide and multiply stages is quicker and error free—no time-consuming graticule counting or calculations. Simply connect one test lead to any test point, push a button, for test of your choice, for ERROR FREE results.

To see what the SC61 can do for your troubleshooting personal productivity and analyzing confidence, CALL TODAY, WATS FREE, 1-800-843-3338, for a FREE 15 day Self Demo.



Call Today Wats Free 1-800-843-3338

SENCORE

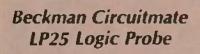
3200 Sencore Drive Sioux Falls, SD 57107 605-339-0100 In SD Only

innovatively designed with your time in mind.

CIRCLE 195 ON FREE INFORMATION CARD

# RADIO-ELECTRONICS

# **EQUIPMENT REPORTS**



The easy way to troubleshoot digital circuits

**CIRCLE 9 ON FREE INFORMATION CARD** 



### **Card Size Digital Multimeter**



fits any shirt pocket. Carry it with you at all times to test and measure AC/DC volts, ohms, and even do diode checks. Self-contained in a vinyl case, with probes attached, this compact 3% digit multimeter folds to approx. 4.5"H x 3"W x 0.5"D and weighs only 3 oz. Always ready for action, the high quality CHECKMAN MINI offers built-in autoranging, easy-to-read 0.4" high LCD, continuity/diode

To order, for shipment within the USA, send check or money order for \$29.95 (CT residents add 71/2% sales tax) plus \$1.50 for handling and shipping or call TDLL FREE: 1-800/221-5749. FULL ONE YEAR WARRANTY.





### SIBER HEGNER NORTH AMERICA INC.

5 Landmark Square, Stamford, CT 06901 Call TOLL FREE: 1-800/221-5749

In CT: 203/967-4441 Telex: 279653 SANDH UR

HOWEVER DIFFICULT IT IS TO DESIGN digital circuits, it's even more difficult to get them working properly. In a world where the delay of a few microseconds can mean the difference between a hit and a miss, pinpointing problems can be a problem in itself. There are lots of ways to debug circuits but all of them have one thing in commonyou need tools to do the job.

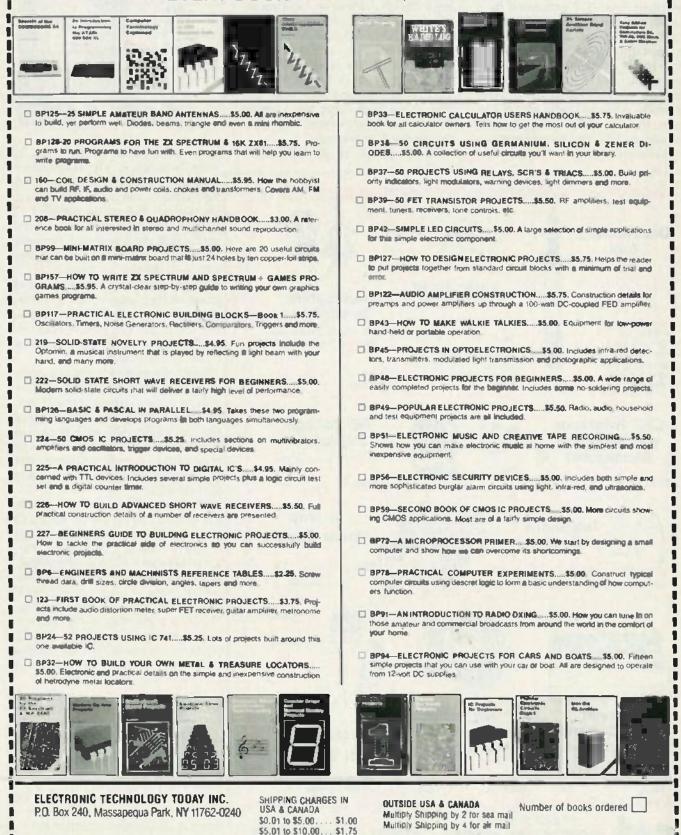
If you can't afford an oscilloscope and a logic analyzer, all is not lost: You can still do a good amount of troubleshooting with a logic probe. Once upon a time, logic probes only indicated logic highs and lows, and they did that by using a resistor and an LED. Today's commercially available probes are a lot more sophisticatedand a lot more useful.

The Circuitmate LP25 logic probe from Beckman Industrial (630 Puenta Street, Brea, CA 92621) is an inexpensive way to peek inside a digital circuit. It has every one of the features you'd like to see on a probe and, wonder of wonders, a reasonable price tag as well. At a suggested list of \$39.95, the LP25 will pay for itself the first time it saves you hours of debugging.

The LP25 is extremely easy to use and is compatible with any of the logic familes you might be using. A small switch on the probe lets you select either a TTL or CMOS detection threshold, which is necessary because the industry standards for those two families are different. TTL specifications are less than 0.8 volt for a low and greater than 2.3 volts for a high. CMOS normally switches at about 50% of the supply rail but the industry standard is 70% of VCC for a high and 30% of V<sub>CC</sub> for a low. The TTL setting on the probe also is good for use with DTL, RTL, and HTL.

### **Electronics Paperback Books**

### **EVERY BOOK IN THIS AD \$6 OR LESS!**



\$2.75

\$3.75

\$4.75

\$5.75

\$10.01 to 20.00.

\$20.01 to 30.00

\$30.01 to 40.00

\$40.01 to 50.00.

RE-1286

\$50.01 and above. \$7.00

Name

\_\_State \_\_

Total price of merchandise .

All payments must

be in U.S. lunds

Shipping (see chart).

Sales Tax (New York State Residents only)

Total Enclosed . . 5

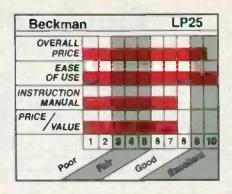
HADIO-ELECTHONICS

High and low logic levels are indicated with red and green LED's as well as high and low tones. Since the audio is generated by a small piezo element, the output level is rather low and you'll have to turn down your radio to hear it. The tones produced by the LP25 are about 2 kHz for a high and 1 kHz for a low, if you've never used a probe with an audio signal before, you'll wonder how you ever got along without one, it's really a tremendous convenience to be

able to test circuit points without having to look at the probe.

The LP25 can do more than show logic levels. If you're looking at clock pulses, the probe indicators will not only modulate, but they'll also give you some idea of the waveform. Different types of waveforms will produce both different LED combinations and sounds. The instruction sheet has a small chart to use in understanding what the probe is telling you.

The frequency range of the LP25



goes from DC to 25 MHz but its state indicators are responsive only up to 200 kHz. For any higher frequencies, circuit conditions are shown on the pulse catcher. A yellow LED near the back of the probe will flash whenever a logic transition occurs and the circuitry will see pulses as narrow as 30 nanoseconds. If you're looking at clock pulses faster than 200 kHz, the high and low LED's may or may not light, but the yellow LED will be flashing so rapidly it will appear to be on constantly.

Since the pulse-detector circuitry is triggered by both positiveand negative-going transitions, the LED will be flickering at twice the clock rate. Although Beckman lists 25 MHz as the upper limit of the probe, it didn't start to get flakey until the test frequency was past 40 MHz.

The pulse-detection circuitry in the probe can be made either to reset itself after each detection or to latch. That is done using the PULSE/MEMORY SWITCH on the probe. In normal use, you would put the switch in the PULSE position. But if you're looking out for an occasional line glitch or pulse, flip the switch to MEMORY and go out for a pastrami sandwich. If the pulse shows up, the probe will detect it and latch the LED on.

There's no way that a logic probe, even one like the LP25, can substitute for a more powerful instrument such as a scope. If you want to do heavy-duty circuit debugging, a scope is the way to go; but for quick and dirty troubleshooting, you'll have to do a lot of looking before you find something as simple and useful as Beckman's LP25. It's powerful, well made, and won't put a big hole in your wallet.

continued on page 28



362D 14th Avenue, Brooklyn, NY 11218

### HITACHI OSCILLOSCOPES



V-212

20 MHz Dual Channels

Convenient 0, 10, 90 and 100% amplitude markings, vertical mode triggering, 1mV/div. sensitivity & ±3% accuracy, TV sync separation circuit, X-Y mode, low drift.



V222

20MHz Dual Channels

Same as above with DC offset to measure signals having DC components, CH1 output and DC offset voltage monitor outlet available for external counter or DVM\*, alternate magnify function provides x1 and x10, sweep waveforms to be simultaneously displayed.

\*The purchase of a Model V222 oscilloscope entitles you to purchase a Revere Model RDMT10 3 1/2 digit, 10 amp, scale digital multi-meter for \$39,951 Regular price is \$49.95. Offer applies only to Hitachi Model V222.



"The ALLEN INDUSTRIAL ELECTRONICS GROUP highly recommends these fine Industrial Quality

Hitachi Oscilloscopes

Richard S. Vialton MSEE Sales Manager ALLEN INDUSTRIAL ELECTRONICS GROUP

## **@HITACHI**

SAVE UP TO \$850.00!

### V1100A

100MHz/Quad Channels, 8-trace, delayed sweep, CRT readout, digital measurement.

### V1070A

### V1050F

100MHz/Quad Channels, 8-trace, delayed sweep.

### V650F

60MHz/Triple Channels, delayed sweep.......\$1057, V-422

40MHz, Dual Channels. \$785.

### VC6041UG

40MHz, sampling, dual channels, 1mV dual trace, 6" CRT, 4k words per channel. GPIB option. ........\$5180.

### VC6041UX

40MHz, digital storage, 1mV dual trace, 6° CRT, 4k words per channel. .........\$4380.

### V509

50MHz, dual channels, mini portable, delayed sweep.

### \$1199.

### V134

\$1395.

10MHz, dual trace, bi-stable storage.....\$1395.

20MHz, dual channels, AC-DC, mini portable......\$815.

THE 928 PAGE

WM. B. ALLEN
ELECTRONICS CATALOG
A \$15.00 VALUE

FREE!

WITH ANY PURCHASE

### WM. B. ALLEN SUPPLY COMPANY, INC.

**ALLEN SQUARE** 

THE 300 BLOCK • NORTH RAMPART STREET
NEW ORLEANS • LOUISIANA 70112-3106
LOUISIANA TOLL FREE 800 462 9520 • NEW ORLEANS (504) 525 8222

CALL NATIONWIDE TOLL FREE

800 535 9593

24 HOURS A DAY!



CIRCLE 103 ON FREE INFORMATION CARD

A logic probe can't do it all by itself!

CIRCLE 10 ON FREE INFORMATION CARD

A LOGIC PROBE LIKE THE THE LP25 IS A very useful stand-alone circuit-debugging tool, but its utility can really be increased by using a logic pulser, such as the Circuitmate PR41 from Beckman Industrial Corporation (630 Puente Street, Brea, CA 92621). Both are perfect tools for people who don't want to spend a whole bunch of money on a set of basic instruments to help in designing and building digital electronic circuits. The PR41 lists

for just \$44.95.

Logic pulsers are invaluable for forcing digital IC's to change state. You can do the same thing with a clip lead and a resistor; but the hallmark of digital circuitry is controlled changes and, as we all know, you can't be very precise if you're debugging stuff with nothing more than a hunk of wire. Logic pulsers do their thing accurately-and safely. That's important since a heavy-handed approach usually produces nothing more than smoke.

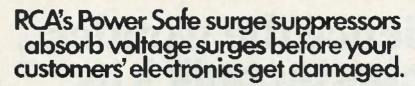
The PR41 draws its power from the circuit under test. The coiled cord coming out of the back of the pulser ends in two clip-leads. All you have to do is to connect them to power and ground on your board, and the pulser is operational. Putting the unit to use involves nothing more than touching the tip to the input of the IC.

The circuitry in the pulser can operate at two different rates. Which one you choose will depend on what you're trying to do. The small slide switch allows you to select between pulse rates of 400 Hz and .5 Hz. The higher rate is useful if you want to clock part of your circuit and watch the results farther down the line. If you just want to force a logic translation, you're better off at the slow rate, since it will give you enough time to remove the tip from the IC before the second pulse is generated. You can see the number of pulses produced by watching the LED at the tip of the pulser.





# SHOCK ABSORBER



Now you can help your customers protect their expensive electronic equipment from sudden shock with two new surge suppressors from RCA.

The Power Safe (SK406) protects TVs, computers, microwaves and more by absorbing transient voltage surges resulting from nearby lightning strikes, load switching and other causes before the surge hits the equipment. Handsomely designed and easy to install, this handy six-outlet strip simply plugs into any grounded wall outlet.

The Power Safe Plus (SKF406) protects every way the Power Safe does, plus it filters out electronic noise interference. The suppressor's high-frequency bi-directional filter senses, absorbs, and dissipates noise interference before it can reach the equipment.

Together, they have the potential to become powerful profit builders for you.

To learn more about this shock-absorbing team, see your RCA Distributor. Or contact RCA Distributor and Special Products Division, Deptford, NJ 08096-2088.

Distributor and Special Products Division

CIRCLE 183 ON FREE INFORMATION CARD

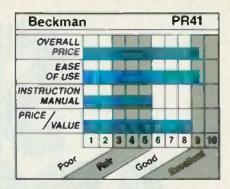
The pulses being injected into the circuit have a risetime of 2 µs, last 15 µs, and then take about 30 µs to decay. The PRM has pushpull output circuitry so it can source or sink up to 100 mA, which is more than enough to drive any IC input—whether it's already being driven by an IC output, or even tied to one end of the supply rail through a resistor. And since the pulses are so short, the chances of doing any damage to the IC being pulsed are low.

Being able to trigger in-circuit logic transitions is a great aid in circuit debugging but, unless you're looking at unclocked inputs, it still doesn't give you a true picture of circuit operations. The people at Beckman understood that when they designed the PR41. The unit can put out pulses in sync with an external clock. There are three pins on the pulser - ground, clock in, and clock out. The pin labeled ext sync is an input that accepts a clock signal and then forces the unit to output pulses at the clock-signal's rate. The clock

pulses are isolated and cleaned up by an internal Schmitt trigger and appear at the pin labeled sq.

There are two points to keep in mind if you want plan on using an external clock. If the clock you're feeding in has a frequency less than 400 Hz, the PR41 will put out pulses at the clock rate. If it sees a clock faster than 400 Hz, the output frequency isn't very easy to predict. The PR41 will lock to the input frequency and put out pulses at some indeterminate rate. The pulses will be synced to the incoming clock, but the maximum frequency will be 400 Hz. In other words, you'll be sure that every pulse the PR41 puts out coincides with an external clock pulse, but the output frequency won't be more than the pulser's maximum of 400 Hz.

The external clock input of the PR41 has an impedance of 1 megohm, so you can be confident that it will be invisible to just about any clock line you tap; there's very little chance of loading down your circuit. The pulser is extremely



easy to use and, since it's built around CMOS circultry, it can operate over a wide range of supply voltages. Even CMOS, however, has outside limits and you should be careful to stay within them or you'll damage the probe. The clock pulses produced by the PR41 swing very close to the supply voltage so you should make sure the input you're testing can safely handle that voltage. If it can't, you'll have to use a resistive voltage divider or some other arrangement to cut the pulses down to a safe level.



### **ELENCO PRODUCTS AT DISCOUNT PRICES!**



FREE DIGITAL METER WITH SCOPE **PURCHASE** 



20 MHz DUAL TRACE OSCILLOSCOPE

\$369 MO-1251

35 MHz DUAL TRACE OSCILLOSCOPE

\$545 MO-1252

Top quality scopes at a very reasonable price. Contains all the desirable features. Elenco's 2 year guarantee assures you of continuous service. Two 1x. 10x probes, diagrams and manual included. Write for specifications.



MULTI METER with CAPACITANCE and transistor tester

Model CM-1500

Reads Volts, Ohms, Current, Capacitors Transistors & Diodes



TRUE RMS 41/2 DIGIT MULTIMETER

Model M-7000

05% DC Accuracy .1 % Resistance with Freq. Counter & Deluxe Case



AUTO RANGING MANUAL RANGING 3 1/2 DIGIT METER 28 FUNCTIONS FULLY PROTECTED

M-1180 .7% ACY \$36.95 M-1182 .25% ACY M-1181 .1% ACY

### GF-8016 Function Generator with Freq. Counter

· Sine, Square, Triangle, Pulse, Ramp, .2 to 2 MHz Frequency .1 thru 10 MHz

GF 8015 without Freq. Meter \$169

### 10 MHz OSCILLOSCOPE

\$190

S-3000

10 MHz DC or AC Triggered Sweep Calibrated Vert & Hor Reads Volts & Freq



9430 1,100 pins \$15

BREADBORD

Shown 9434

9434 2,170 pins \$25 9436 2,860 plns \$35

### Triple Power Supply XP-660



0-20V @ 1A 0-20V @ 1A 5V @ 5A


Fully Regulated, Short Circuit Protected with 2 Limit Cont. 3 Separate Supplies.

### 50 MHz LOGIC PROBE



20 nec with memory

### LOGIC PULSER



2 us pulse @ 1A

### 3 Amp Power Supply XP-650



0-40V @ 1.5A 0-20V @ 3A

Fully regulated, short circut protected current

### DIGITAL LCR METER

Model LC-1800 Measures: Inductors Capacitors, Resistors

Inductors .1µH to 200 H Capacitor 1Pf to 200µf Resistor .01Q to 20M Q Ranges 6 Ind, 7 cap, 7 res

C&S SALES, 8744 W. North Ter. Niles, IL 60648 800-292-7711 (312) 459-9040



15 DAY MONEY **BACK GUARANTEE** 

ASK FOR CATALOG

2 Year Limited Guaranteel Add 5% for Postage (\$10 max.), IL Res., 7% Tax

CIRCLE 109 ON FREE INFORMATION CARD

### KENWOOD

...pacesetter in Amateur radio

# Hear it All!



### High performance receiver

THE high performance receiver is here from the leader in communications technology-the Kenwood R-5000. This all-band, all mode receiver has superior interference reduction circuits, and has been designed with the highest performance standards in mind. Listen to foreign music, news, and commentary. Tune in local police, fire, aircraft, weather, and other public service channels with the VC-20 VHF converter. All this excitement and more is yours with a Kenwood R-5000 receiver!

- Covers 100 kHz-30 MHz in 30 bands, with additional coverage from 108-174 MHz (with VC-20 converter installed).
- Superior dynamic range. Exclusive Kenwood DynaMix™ system ensures an honest 102 dB dynamic range. (14 MHz, 500 Hz bandwidth, 50 kHz spacing.)





- 100 memory channels. Store mode, frequency, antenna selection.
- Voice synthesizer option.
- Computer control option.
- Extremely stable, dual digital VFOs. Accurate to ±10 ppm over a wide temperature range.
- Kenwood's superb interference reduction. Optional litters further enhance selectivity. Dual noise blankers built-in.
- Direct keyboard frequency entry.

- Versatile programmable scanning, with center-stop tuning.
- · Choice of either high or low impedance antenna connections.
- Kenwood non-volatile operating system. Lithium battery backs up memories; all functions remain intact even after lithium cell expires.
- Power supply built-in. Optional DCK-2 allows DC operation.
- Selectable AGC, RF attenuator, record and headphone jacks, dual 24-hour clocks with timer, muting terminals, 120/220/240 VAC operation.

### Optional Accessories:


- VC-20 VHF converter for t08-174 MHz operation • YK-88A 1.6 kHz AM filter
- YK-88S 2.4 kHz SSB filter YK-88SN 1.8 kHz narrow SSB filter • YK-88C 500 Hz CW filter . YK-88CN 270 Hz narrow filter
- DCK-2 DC power cable HS-5, HS-6. HS-7 headphones • MB-430 mobile bracket
- SP-430 external speaker VS-1 voice synthesizer • IF-232C/IC-10 computer

More information on the R-5000 and R-2000 is available from Authorized Kenwood Dealers.

TRIO-KENWOOD COMMUNICATIONS 1111 West Walnut Street Compton, California 90220

- R-2000 150 kHz-30 MHz in 30 bands All modes • Digital VFOs tune in 50 Hz. 500 Hz, or 5 kHz steps • 10 memory channels
- Programmable scanning Qual 24-hour digital clocks, with timer • 3 built-in IF filters (CW filter optional) . All mode squeich, noise blanker, RF attenuator, AGC switch. Simeter • 100/120/ 220/240 VAC operation . Record, phone jacks
- Muting terminals VC-10 optional VH F converter (108-174 MHz)

Specifications and prices are subject to change without notice or obligation





# To 27 million Americans,


Simply because they can't read.

Functional illiteracy is a problem that now affects 1 out of 5 American adults.

You can change that by making a tax-deductible contribution to the Coalition for Literacy. Call us toll-free at 1-800-228-8813 and bill it directly to your credit card.

**Volunteer Against** Illiteracy. The only degree you need is a degree of caring.





### **LETTERS**

continued from page 14

### **BUILDING CRYSTAL SETS**

I enjoyed Martin Clifford's article, "The Early Days of Radio," in the July 1986 Radio-Electronics. I have been building crystal sets as far back as I can remember. I would like to bring up a few things you missed, and make a suggestion or two.

First, as I remember, and according to the tradition that my father handed down to me, you could almost always get a better signal with a galena crystal and a cat's whisker than with a germanium diode (1N34). Also, the galena crystal and cat's whisker were never handled. Any film or oil from your skin would impede operation.

Second, all of the between-components wiring was done with "litz" wire, which you never touched the pure copper ends of. I doubt that many experimenters knew about the skin effect, but litz wire was part of the tradition.

Third, you needed 2000-ohm headphones. I have gotten results with lower-impedance headphones, but high-impedance headphones are a necessity for any degree of performance.

Fourth, you cannot overstress the importance of a good earth ground. The old cold-water pipe trick may suffice, but an eight-foot copper rod with a litz wire is really superior.

Then there are the little things. The wooden base, ideally, is made out of well-dried hardwood that is coated with several layers of varnish. The coil(s) are wound out of a medium-gauge pure copper wire with varnish insulation. Personally, I'm fond of oatmeal boxes as coil

One thing that you made no mention of is the World War 1 crystal set. The heart of it was supposedly a razor blade and a piece of pencil lead. I have tried to duplicate that design with no luck but people tell me that it can be done. Perhaps you could offer some insight into that piece of lore.

Thanks again for the article. MATTHEW KLEINMANN R-E Binghamton, NY

### Capacitance, logic and more. For less.

Now, a fully-loaded DMM combines a capacitance meter, logic probe, and an hFE meter, all for the price of a DMM.

TTL Logic Probe: 20 MHz Hi/lo/off indications Detects 25nS pulse width Capacitance: 5 ranges (2nF to 20µF) hFE (NPN or PNP): I range (1000) DMM: DCV-5 ranges (.2V to lkV) ACV-5 ranges ( .2V to 750V ) DCA-4 ranges (200µA to I0A) ACA-3 ranges (20mA to 10A) Ohms -7 ranges (200 Ohms to 2000 Megohms) Continuity beeper Diode check Built-in bail Anti-skid pads

See one now at your local Beckman Industrial distributor.

DM25L...



Beckman Industrial'

Beckman Industrial Corporation A Subsidiary of Emerson Electric Company 630 Puente Street, Brea. CA 92621 (714) 671-4800


D Copyright 1985 Beckman Industrial Corporation

CIRCLE 98 ON FREE INFORMATION CARD









# CIE MAKES THE WORLD OF ELECTRONICS YOURS.

oday's world is the world of electronics.

To be part of it, you need the right kind of training, the kind you get from Cleveland

Institute of Electronics, the kind that can take you to a fast growing career in business, aerospace, medicine, science, government, communications, and more.

### Specialized training.

You learn best from a specialist, and that's CIE. We're the leader in teaching electronics through independent study, we teach only electronics and we've been doing it for over 50 years. You can put that experience to work for you just like more than 25,000 CIE students are currently doing all around the world.

### Practical training.

You learn best with practical training, so CIE's Auto-Programmed® lessons are designed to take you step-by-step, principle-by-principle. You also get valuable hands-on experience at every stage with sophisticated electronics tools CIE-designed for teaching. Our 4K RAM Microprocessor Training Laboratory, for example, trains you to work with a broad range of computers in a way that working with a single, stock computer simply can't.

### Personalized training.

You learn best with flexible training, so we let you choose from a broad range of courses. You start

with what you know, a little or a lot, and you go wherever you want, as far as you want. With CIE, you can even earn your Associate in Applied Science Degree in Electronics Engineering Technology. Of course, you set your own pace, and, if you ever have questions or problems, our instructors are only a toll-free phone call away.

### The first step is yours.

To find out more, mail in the coupon below. Or, if you prefer, call toll-free 1-800-321-2155 (in Ohio, 1-800-523-9109). We'll send a copy of CIE's school catalog and a complete package of enrollment information. For your convenience, we'll try to have a representative contact you to answer your questions.

YES! I want to get sta	arted. Send me my CI	te of Electronics Ohio 44114 Eschool catalog including m. I am most interested in
		on/high fidelity service
telecommunication	ons 🗀 medica	electronics
robotics/automati	ion Droader er	ast engineering
Print Name		
Address		Apt
City	State	Zip
Age Area Co	de/Phone No.	
	Bulletin on Educations	
□ Veteran	Active Duty	MAIL TODAY

**RE-50** 

# **NEW PRODUCTS**

DMM, the model 4800, measures DC/AC voltage, DC/AC current, resistance, frequency (Channel A, 10 Hz to 100 kHz; Channel B, 10 Hz to 1000 kHz), period, dBm, diode test, continuity test and temperature (with K-type thermocouple). Also included are comparator, data hold, peak hold, relative, and auto-ranging.

The large 5-digit LCD display indicates pushbutton-selected functions and low line voltage or overrange conditions. Both manual and auto ranging are provided. A relative measurement mode is available, which stores the applied input as a zero-reference point from which subsequent measurements will be displayed as deviations.

The comparative measurement mode permits input of high or low values as percentages, and a beeper sounds (and "GO" appears on the LCD) if the value being measured falls within the set limits. "Hi" or "Lo" will be displayed if the value is beyond the set limits. A



**CIRCLE 18 ON FREE INFORMATION CARD** 

relay contact is provided for the external comparator output. A "key lock" function prevents all switches except power-off from being actuated.


Accessories include: power cable, spare fuses, signal cable, alligator test leads, and comprehensive instruction manual. Optional accessories include various K-type thermocouples, bench "hold" probe, and 10-amp measurement probe.

The model 4800 is priced at \$600.00.—Triplett Corporation, One Triplett Drive, Blufton, OH

IN-CIRCUIT IC TESTER, the Chip Checker model TTL-1 is a full-mode in-circuit IC tester with the capability of detecting and displaying IC errors during actual operating conditions; it can do so automatically.

It is designed to test most 14, 16, 18, and 20-pin TTL IC's, including low-power Schottky TTL. That includes logic gates, flip-flops, buffers, and interface elements. Newer and older logic families may also be tested.

Two front-panel-mounted switches are available for selecting the V<sub>CC</sub> and GND pins on the IC under test. Lighted LED's indicate errors or differences between the IC under test and a reference IC:



**CIRCLE 20 ON FREE INFORMATION CARD** 

The model TTL-1 can be used to troubleshoot suspect IC's on a PC board, because the IC's do not have to be removed from the board to be tested. Good IC's can be verified without soldering or causing board damage. The TTL-1 In-Circuit IC tester can be adapted for low-volume Incoming inspection and screening of IC's, and it can also be used as an in-circuit logic monitor.

The model TTL-1 is priced at \$299.95.—Microcraft Corporation, P. O. Box 513, Thiensville, WI

MARINE PACK is a submersible housing designed for use with a Sony Handycam 8 mm camcorder

SERVICE MONITOR, the model COM-3, is designed to analyze and test transceivers in the 100-kHz to 1000-MHz range, in 1-kHz steps. It features a programmable microprocessor memory that



circle 19 ON FREE INFORMATION CARD stores and recalls on command up to 10 commonly used test setups.

An easy-to use keyboard offers programmable offset keys that simplify frequency entry for duplex or repeater radios, and incremental-step keys facilitate the testing of a receiver throughout its frequency range.

The model COM-3 is portable and has a built-in, rechargeable battery pack that makes it ideal for off-site testing; the COM-3 weighs less than 10 lbs. For additional portability, a durable Cordura travel case with zippered pockets and shoulder strap is available.

The model COM-3 is priced at \$1995.00.—Ramsey Electronics Inc., 2575 Baird Road, Penfield, NY 14526.

# World Series of Savings

INSTANT REBATES ON B&K-PRECISION SCOPES

Limited time offer-expires November 30, 1986

Call

lodel 590A

- 1 mV/div/sensitivity Full Bandwidth
- 2% Vertical and Horizontal Sweep Accuracy **Dual Independent Time Base**
- Calibrated Delayed Sweep
- 20 kV Accelerating Voltage
- V Mode Displays Four Signals Unrelated
- in Frequency

  And Much More!!!

\$1886 Price less \$100.00 Rebate

786 FINAL PRICE

RECISION Digital Storage/Analog Oscilloscope

Model 2520

- 20 MHz Real Time Bandwidth 20 MHz Storage Bandwidth
- 2 Megasample/Second Sampling Rate 1 K Memory Per Channel
- · Equivalent Time Sampling
- Pre-Trigger Capture And Much More!!!

\$90.00 Rebate

K PRECISION 80 MHz, Quad Input Oscilloscope

lodel

- 1 mV/drv sensitivity Full Bandwidth
- 2% Vertical and Horizontal Sweep Accuracy Dual Time Base/Calibrated Delayed Sweep
- 12 kV Accelerating Voltage
- V Mode Displays Four Signals Unrelated in Frequency
- And Much More!!!

\$1464 Price less \$80.00 Rebate

**SK PRECISION** 60 MHz, Triple Input Oscilloscope

Model 1564

- 1 mV/div sensitivity
- 3% Vertical and Horizontal Sweep Accuracy
- Dual Time Base/Calibrated Delayed Sweep
- 12 kV Accelerating Voltage
- V Mode Displays Three Signals Unrelated
- In Frequency

  And Much More!!!

\$60.00 Rebate

\*\* PRECISION 40 MHz, Dual Input Oscilloscope

**lodel** 

- 1 mV/div sensitivity
- 3% Vertical and Horizontal Sweep Accuracy Single Time Base
- 20 Calibrated Sweeps
- 6 kV Accelerating Voltage
- V Mode Displays Two Signals Unrelated in Frequency
- And Much Morel!!

\$847 Price less \$40 00 Rebate

FINAL PRICE

**PRECISION** 

25 MHz, Dual Input Oscilloscope

Model 1524

- 3% Vertical and Horizontal Sweep Accuracy
- 1 mV/div sensitivity Single Time Base
- 20 Calibrated Sweeps
- 8 kV Accelerating Voltage
- V Mode Displays Two Signals Unrelated in Frequency
- And Much Morelt!

\$767 Price less \$20.00 Rebate

FINAL PRICE

B&K-Precision is offering these instant factory rebates on selected B&K-Precision Oscilloscopes to you through Participating Distributors.

### ERE'S HOW IT WORKS!!!

Call 1-800-654-7256 for the name of your Participating **B&K-PRECISION Distributor** 

Select the B&K-PRECISION Oscilloscope that meets your needs from the Participating Distributor's stock.

The Participating Distributor will deduct the "INSTANT REBATE" for that model directly from the invoice price. You save instantly!

CIRCLE 77 ON FREE INFORMATION CARO

PLEASE NOTE: This offer is available only at Participating B&K-PRECISION Distributors. Only B&K-PRECISION Models 2520, 1590A, 1570A, 1564, 1541 and t524 are eligible for INSTANT REBATES. Sorry, no substitutions are allowed. INSTANT REBATES apply to purchases from October 1, 1986 through November 30, 1986 only.



6460 West Cortland Street . Chicago, Illinois 60635 . 312/889-9087

International Sales, 6460 W. Cortland \$1, Chicago, Minors 60635 Congdian Sales, Arias Electronics, Ontario

South and Central American Sales, Empire Exporters, Platterieur, NY 11803



CIRCLE 104 ON FREE INFORMATION CARD

Learn micro-processing with the new MICRO-PROFESSOR 1P



Students, engineers or techniciansupgrade your micro-processing skills with the new Micro-Professor 1P.

#### The MPF-1P features:

- extensive software support
- · more built-in memory
- imptoved keyboard
- larger display

Three tutorial guides help cover all capabilities. The ideal training tool! MPF-1P will deliver you into the growing world of micro-processing. Invest nowl

Plus-FREE GIFT

Check this bru for FREE Z-80 Microprocessor Programming and Interfacing crathook when you ordey within 7 days \$16.95 value. Unclude \$7.60 enters \$6.95 value. Unclude

Only \$199.95 5326 9th Ave. N.E. Scattle, WA 90105-3617

\$7.50 pintage & Scattle, WA 90105-3617 handling! For immediate action call TOLL FREE:

1-800-426-1044 Full money back guarantee.

CIRCLE 111 ON FREE INFORMATION CARD

inside it. The Marine Pack can be submerged to a depth of almost 140 feet. Made of plastic and glass, it is sealed with special buckles and a rubber ring clamp system. Handycam camcorder functions that can be controlled from outside the housing.

The Marine Pack features a piezoelectric underwater microphone for audio pickup, and a wide conversion lens. The unit weighs about 8 pounds, including ballast weight, and measures 11.80



CIRCLE 21 ON FREE INFORMATION CARD

 $\times$  10.25  $\times$  10.45 inches.

The Marine Pack is priced at \$995.95; with video light, \$1400.95. (The Handycam camcorder is sold separately.)—Sony Corporation of America, Sony Drive, Park Ridge, NJ 07656.

CELLULAR ANTENNA, the model CMR750, is designed to be mounted on a window inside a vehicle; no outside radial is needed. The design enables the antenna to operate with minimum signal loss or pattern distortion.



**CIRCLE 22 ON FREE INFORMATION CARD** 

Installing the cellular antenna inside the vehicle lowers the possibility of theft and vandalism, and the antenna is protected from damage resulting from automatic car washes and harsh weather conditions. Although the model CMR750 is factory pretuned for the U. S. cellular band, a trimmer is provided for further adjustment. It comes complete with 12' of RG58XM/U low-loss cable and all connectors.

The model CMR750 is priced at \$72.95.—Alliance Research Corporation, 20120 Plummer Street, P. O. Box 4029, Chatsworth, CA 91313.

DMM, the model DM-1000, has 31/2 digits and a rotary switch. Designed for the professional engineer and technician, as well as for hobbyists and students, its features include: pocket-size, overload protection, 10A DC current readings, 0.5" LCD, and 200-hour battery life. The model DM-1000 incorporates 6 funtions in 17 ranges, including DCV, ACV, DCA, OHM, diode test, and battery test.

Ranges include 200 mV, 2/20/200/1000 volts DC; 200/750 volts AC; 200 μA, 200mA, 10A DC;



**CIRCLE 23 ON FREE INFORMATION CARD** 

200/2K/200K/2M ohms; diode test (0-2K ohms); battery test: 2 volts DC.

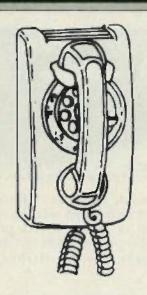
The model DM-1000 is priced at \$39.95.—A. W. Sperry Instruments, 245 Marcus Boulevard, Hauppage, NY 11788.

RADIO-EL

ECTHONICS

### **R-E Engineering Admart**

Rates: Ads are 2½" × 274". One insertion \$825. Six insertions \$800 each. Twelve insertions \$775 each. Closing date same as regular rate card. Send order with remittance to Engineering Admart, Radio Electronics Magazine, 500-B Bl-County Blvd., Farmingdale, NY 11735. Direct telephone inquiries to Arline Fishman, area code-516-293-3000. Only 100% Engineering ads are accepted for this Admart.



# AND RESERVE YOUR SPACE

- 6 × rate \$800.00 per each insertion.
- Reaches 239,312 readers.
- · Fast reader service cycle.
- Short lead time for the placement of ads.

Cali \$16-293-3000 to reserve space. Ask for Arline Fishman. Limited number of pages available. Mail materials to: Engineering Admart, RADIO-ELECTRONICS, 500-B Bi-County Blvd., Farmingdale, NY 11735.

### IBM-PC Schematic Design

A professional package enabling you to design, edit, print & plot electronic schematics. Supports "A" through "E" size sheets, over 2000 Unique Library Parts. Part Rotation, Unlimited Hierarchy, Grids, Auto Panning, 5 Zoom Levels, Rubberbanding, Powerful Macros, Hi-Res Color & Monchrome Graphics, Much More! \$495 Includes Everything.

Call or Write for Free Demo Disk.

OrCAD Systems Corporation 1049 S.W. Baseline St. Suite 500 Hillsboro, OR 97123

(503) 640-5007

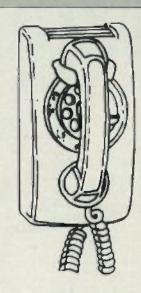


## LINEAR IC EQUIVALENTS & PIN CONNECTIONS

Linear IC Equivalents and Pin Connections



BP141—Shows equivalents & pin connections of a popular user-oriented selection of European, American and Japanese liner IC.'s 320 pages, 8 × 10 inches. \$12.50 Plus \$2.75 shipping. ELECTRONIC TECHNOLOGY TODAY INC., PO Box 240, Massapequa Park. New York 11762-0240.



### AND RESERVE

• 6 × rate \$800.00 per each insertion.

YOUR SPACE

- · Reaches 239,312 readers.
- · Fast reader service cycle
- Short lead time for the placement of ads.

Call 516-293-3000 to reserve space. Ask for Arline Fishman. Limited number of pages available. Mail materials to: Engineering Admart, RADIO-ELECTRONICS, 500-B Bi-County Blvd., Farmingdale, NY 11735.

THYRISTOR TESTER, the model 20, is an easy-to-use instrument capable of measuring the basic DC parameters of thyristors and diodes. Important triggering characteristics are obtained without guesswork, confusion, or compromise. Forward and reverse blocking voltage measurements are safely made with the peak maximum current limited to the programmed condition. Two-terminal devices, such as rectifiers and diodes, may be tested as well.

The model 20 can be connected to a variety of devices—other test equipment, handlers, printers, or



CIRCLE 24 ON FREE INFORMATION CARD

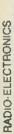
computer systems—through its IEEE-488 interface. The interface is activated easily by pressing the appropriate front-panel buttons. Bus commands emulate the front-panel controls and have similar mnemonics. The tester is a standalone unit; neither external power


supply nor curve tracer is needed.

The model 20 Thyristor Tester is priced at \$1995.00.—Markenrich, 14946-A Shoemaker Avenue, Santa Fe Springs, CA 90670.

VACATION/HOME SENTRY, the model GD 1702 is a device that monitors internal house conditions and relays that information over the telephone.

The easy-to-assemble unit automatically detects low temperatures, and can also be used to detect water, and other problems through the addition of various sensors. If any of the sensors de-





#### A defense against cancer can be cooked up in your kitchen.

There is evaluate that diet and cancer are related fullow these moduleations in some data dies to reduce chartees of prettig cancer

- I. Ear more high fiber fenals such as from and registables and whole grant certain
- 2. Include dark premand deep yellute fruits and regicta bles field in Vitamins A and C.
- Include calibage, brocess, brasses specials feelbrah and caulifurest.
   It is included in constraint.
- turn of rafe cured, specied, and numeroused tands
- Out shown our social far intake from animal sources an fats and oils.
- 6. Acutal obouty
- 7. the moderate in consumption of absultable beyonges.

  1. No still faces career alone

tect an abnormal condition, that fact is relayed to the homeowner via a beeping signal when he calls in.

The model GD-1702 easily plugs into a phone line, and operates on



CIRCLE 25 ON FREE INFORMATION CARD

two 9-volt batteries, which are tapped only when relaying information in response to a phone call. It is priced at \$29.95.—Heath Company, Benton Harbor, MI 49022.

DIP IC DISPENSERS, the MDD series, are designed for MOS and CMOS as well as standard devices. The dispensers offer flexibility and convenience. Each channel easily accepts any standard IC shipping tube, and can accommodate any



CIRCLE 26 ON FREE INFORMATION CARD

standard IC with 2 to 24 pins on 0.300, 0.400, or 0.600 centers. Adjustable guides position each IC individually for easy extraction, and simple gravity feed assures reliable deposit of each IC into extraction position after the previous IC is removed.

The MDD design ensures effective static dissipation (a grounding lug is included) as well as reliable performance. One-, five-, and tenchannel versions are available.

Dispensers are priced at \$22.88 (1); \$87.37 (5); and \$168.95 (10).—
Davie Tech Inc., 2-05 Banta Place,
Fair Lawn, NJ 07410. R-E



TWX (510) 223.0889

Phone (516) 883.3837



AN INTRODUCTION TO BASIC PROGRAMMING TECHNIQUES. This book is based on the author's own experience in learning BASIC and also in helping others, mostly beginners to programming, to understand the language. Included is a program library of programs that the author has actually written and run. Order your copy today. Send \$5.00 pluß \$2.65 for shipping in the U.S. to Electronic Technology Today Inc., P.O. Box 240, Massapequa Park, NY 11762-0240.



SIMPLY SNAP THE WAT-50 MINIATURE FM TRANSMITTER on top of a 9v battery and hear every sound in an entire house up to 1 mile away! Adjustable from 70-130 MHZ. Use with any FM radio. Complete kit \$29.95 + \$1.50 S + H. Free shipping on 2 or more! COD add \$4. Call or send vISA, MC, MO, DECO INDUSTRIES, Box 607, Bedford Hills, NY 10507, (914) 232-3878.

CIRCLE 127 ON FREE INFORMATION CARD



FREETDOL AND INSTRUMENT CATALOG packed with over 5,000 quality products for testing, repairing and assembling electronic equipment. A full selection of test instruments plus precision hand tools, tool cases, soldering equipment and much more. Products are shown in full color with detailed descriptions, pricing and a 100% satisfaction guarantee. CONTACT EAST, PO Box 786, No. Andover. MA 01845. Call (800)-225-5370 or In MA (617)-682-2000

CIRCLE 55 ON FREE INFORMATION CARD



OESCRAMBLE THE NEW VIOEO TAPE COPY PROTECTION SCHEME. When you rent or buy a recent movie release, stop the vertical jumping and jittering fit your TV picture with the LINE ZAPPER. This project detects and removes selected lines of video that have been modified and often Interfere with normal felevision operation. Get your kit today only \$49.95 plus \$2.00 for shipping and handling ELEPHANT ELECTRONICS, Box 41865-L, Phoenix, AZ 85080. (602) 581-1973. MasterCard and Visa accepted. CIRCLE 120 ON FREE INFORMATION CARD



SAFE-LEGAL-EFFECTIVE STUN GUN VIPER II. Instantly immobilizes an attacker up to 15 minutes. Penetrates through leather and thick clothing. Discharges 50,000v from a single 9v NiCad battery. Used by police around the country. 1 Year Guarantee. 1 Viper II \$39.95. With NiCard battery and charger \$49.95. Free belt clip with every VIPER II. Catalog Free. United Imports & Mfg. 6846 Pacific St. RE1, Omaha. NE 68106, (402) 554-0383. TLX: 5106016153. MC, VISA. C.O.D.

CIRCLE 199 ON FREE INFORMATION CARD



NEW JERROLD CS 68 CHANNEL CABLE TV CONVERTER with volume control & descrambler loop (Port). Programmable clock turns TV on/off & changes channel. Audio mute kills commercials. Programmable channel scaft. Instant channel recall, Automatic line tuning with manual override. Video & audio outputs. Friendly to all descramblers. Specify output. 1 year warranty. \$139, \$118 ea/case lot of 10. Free delivery. Dealers wanted. \$14-739-9328. CROSLEY ELECTRONICS, Box 840, Champlain, N.Y. 12919. CIRCLE 191 ON FREE INFORMATION CARD




60 dB SIGNAL ELIMINATOR—for removal of undesirable TV/FM/VHF signals. Can be tuned precisely to ANY signal within these ranges: "Model 26 - Ch's. 2-6 plus FM (54-108 Mhz) "Model 1422 - Ch's. 14(A) - 22(1) (120-174 Mhz) "Model 713 - Ch's. 7-13 (174-216 Mhz) Highly selective notch/adjustable strength. Singles \$30. Quantity discounts to 60%. STAR CIRCUITS - P.O. Box 8332 - Pembroke Pines, FL. 33084

CIRCLE 94 ON FREE INFORMATION CARD



MICROWAVE ANTENNAS \$69.95. Now including shipping and Lifetime warranty. We Repair aif types of Downconverters. Cable Converters and equipment available! Jerrold 400 wireless Convertor \$72.95 plus shipping. Coax cable, T.V. parts, accessories, connectors, T.V. amplifiers. Write for free catalog or call for prices. BLUE STAR IND., Dept. 105-RE12-85, 4712 Ave. N, Brooklyn, N.Y. 11234 (718) 338-8318 Ext. 105.

CIRCLE 85 ON FREE INFORMATION CARD



ZENITH SSAVI, SALE \$169. UHF gated pulse \$199. Original reconditioned equipment for UHF channels 27,48,51, etc. Quantity discounts. Satellite Systems; surplus N-12, SB-3, Hamiin 1200. Converters, amplifiers, accessories. Catalog containing coupon \$1. SSAVI modification/troubleshooting handbook \$6.50 ppd. AIS SATELLITE, INC., P.O. Box 1226-RE, Dublin, PA 18917. (215) 249-9411.

CIRCLE 81 ON FREE INFORMATION CARD



A CAREER START FOR THE 21ST CEN-TURY. Since 1905, National Technical Schools has helped people build successful careers. Enter the 21st Century through home study courses in Robotics, Computer Technology and Servicing, Microprocessors, Video Technology, Basic Electronics, Transportation Technology, Climate Control Technology or TV and Radio Servicing. For a FREE catalog, call 1-800-8-BETTER. Or write NTS/INOEPENDENT TRAINING GROUP, 456 West M. L. King Jr. Bivd. L.A., CA 90037.

CIRCLE 181 ON FREE INFORMATION CARD





THE MODEL WTT-201S ONLY THE SIZE OF A DIME, yet transmits both sides of a telephone conversation to any FM radio with crystal clarity. Telephone line powered - never needs a battery! Up to 1/4 mile range. Adjustable from 70-130 MHZ. Complete kit \$29.95 +\$1.50 S+H. Free Shipping on 2 or more! COO add \$4, Call or send VISA. MC, MO. DECO INDUSTRIES, Box 607, Bedlord Hiils, NY 10507. (914) 241-2827.

CIRCLE 127 ON FREE INFORMATION CARD



"SODDER" WITH THE NEW BUTANE POWERED PORTASOL. No matter how you spell it Portasol is the handlest soldering from around. Seven inches long. Variable power: 10 to 60 watts. 60 minutes use per refill. Only 29.95 + 2.00 P&H Replacement tips: 1.2, 2.4 (standard), 3.2, 4.8mm, 7.50 + .50. Butane: 3.50 + .50, VA add 4% tax. Quantity discounts/dealers invited. Visa/MC orders: (703) 323-8000. Mail Ck/Money-order to: PORTASOL, 4358 Harvester Farm Lane, Fairfax, VA 22032.

CIRCLE 190 ON FREE INFORMATION CARD



MOOULAR PROBE FITS ALL SCOPES Save up to fifty percent • Instant repair - no soldering . Satisfaction guaranteed . 250 MHz t0X Attenuation • Model M12X10 ... \$62 with readout ... \$68 Free accessories catalog. For Immediate service call: 800-368-5719 outside Calif. 800-643-8382 in Calif. TEST PROBES, INC., P.O. Box 2113, La Jolia, Cal-Hornia 92038.

CIRCLE 123 ON FREE INFORMATION CARD

### CALL NOW AND RESERVE YOUR SPACE

- 6 x rate \$745.00 per each insertion.
- Reaches 239,312 readers
- Fast reader service cycle.
- Short lead time for the placement of
- We typeset and layout the ad at no additional charge.

Call 516-293-3000 to reserve space. Ask for Arline Fishman. Limited number of pages available. Mail materials to: mini-ADS, RADIO-ELECTRONICS, 500-B Bi-County Blvd., Farmingdale, NY



CABLE TV CONVERTERS AND DE-SCRAMBLERS, Large selection of top quality merchandise. Low prices. Quantity discounts. We ship COD. Most orders are shipped within 24 hrs. Send \$2.00 for catalog. CABLETRONICS UNLIMITED, P.O. Box 266 Dept. R, S. Weymouth, MA 02190 (617) 843-5191

CIRCLE 186 ON FREE INFORMATION CARD



KEY TO THE FUTURE MICROLAB I by MASTERTECH. A Digital Electronics Course (with working laboratory). Forty lab experiments, comprehensive instructional manual, includes layout techniques, digital logic circuits, flip flops, counters, shift registers, data handling logic--Appendix includes, logic IC's, manufacturers specification sheets. Completely assembled, no other equipment or parts necessary. Price \$249.00—\$15.00 shipping/handling, MAS-TERTECH LABORATORIES INC., 302 Royal Trust Building, 612 View Street, Victoria, British Columbia, Canada, V8W 1J5, Telephone No. (604) 388-6631

CIRCLE 200 ON FREE INFORMATION CARD



TV STEREO ADAPTER KIT-For the price of a pre-recorded video tape, you and your family can enjoy dynamic stereo sound Easily connects between your TV/VCR and your stereo system. Also contains a quality Stereo Simulator for non-stereo programming. Available in kit form \$47.95 or assembled \$67.95. DEL-PHONE INDUSTRIES INC. Box 150, Elmont NY 11003. NY Residence add Sales Tax. (718) 468-7367.

CIRCLE 56 ON FREE INFORMATION CARD



103 PROJECTS FOR ELECTRONICS EX-PERIMENTERS. Soft cover; 308 pages of practical, proven plans for the electronics hobbyist...circuits, converters, ampliflers, synthesizers, optoelectronics, power supplies and more. Written and designed by Forrest M. Mims,III. 1249I \$11.50 plus \$2.65 postage in USA. ELECTRONIC TECH-NOLOGY TODAY INC., PO Box 240, Massapequa Park, NY 11762-0240.

## Computers on the WORKBENCH

The personal computer does some surprising things in the electronics lab these days. Find out what and how right here.

ROBERT GROSSBLATT, CIRCUITS EDITOR

THERE ARE AS MANY APPROACHES TO ELECTRONIC DESIGN AS there are designers. Each one has his own way of going from initial idea to final circuit. Of course, it takes a combination of both experience and creativity to produce working circuitry. But no matter how you arrive at a design, success often depends on the tools you use. Scopes, multimeters, function generators, capacitance meters-all those (and many more) are invaluable when you're working on a circuit. The problem is that the more tools you have, the less space you have on your workbench.

One solution to the space problem is to use a multi-purpose test instrument. If you browse through the ads, you'll find that many different test-instrument combinations are available. For example, many DMM's now come with built-in frequency counters; and they can measure capacitance and transistor gain, too. Some top-of-the-line scopes even have built-in multimeters. Now the trend to combine various pieces of equipment has been carried over to personal computers as well. More and more companies are producing hardware add-ons for computers so they can be used as bench instruments.

Before we talk about what sort of computer-based instruments are available, it's important to understand what advantages there are to using them. As a general rule, computer add-ons are much more expensive than traditional standalone instruments—but they have features that may simply be unavailable on traditional instruments.

For starters, since a computer is (or becomes) an integral part of the instrument, you get data storage and programmability for nothing. This means that the instrument can run



in an unattended mode, take periodic readings, and store them on a disk. You can find that feature on top-of-the-line stand-alone instruments, but you'll pay a top-of-the-line price for them as well.

There's another bonus to using a personal computer as the brains of a test instrument: flexibility. Everyone who has ever used a traditional test instrument has had the experience of not being able to perform some essential test. The desired test could be anything from measuring capacitance on a multimeter to doing distortion analysis with a VU meter. Upgrading a standard instrument, if possible at all, is a hardware hassle; but with a computer-based instrument it may be just a inaiter of upgrading the software.

Another point is accuracy. As with standard instruments, you can get computer-based instruments with as much accuracy as you want. The number of significant figures is a function of the add-on hardware, not the computer. In fact, the front end of a stand-alone instrument may be very similar to that of a computer-based instrument. The differences between the two come further downstream: LCD display circuits vs. bus-interface circuitry.

There's one BIG problem with computer-based instruments: Not all instruments work on all computers. Designing a computer peripheral is an expensive, timeconsuming business. When you open the box and plug it into your computer, you're using a product that represents many manhours of labor. As a result, the more sophisticated the instrument, the more computer-specific it's going to be.

The instruments we'll talk about here are no exception. If you are interested in a particular instrument, but own a non-supported computer, check with either the manufacturer, a local user's group, or both, for information on a device that is compatible with your hardware. Don't run out and spend your money on anything until you're certain that it will work on your machine.

#### The IBM DMM?

A multimeter is probably the most basic instrument that you can have on a bench. No matter what you're working on, the chances are that you'll use your multimeter often. The Virtual Instrument Corporation (73 Redding Road, Georgetown, CT 06829) has introduced a computer-based instrument for the IBM that not only works as a multimeter, but gives you a full-featured function generator and universal counter/timer as well. Its specs are shown in Table 1.

As with any other computer instrument, the Virtual Cat is a two-part system. The hardware, shown surrounding the IBM PC in Fig. 1, takes the input signal, processes it, and converts it into data that can be passed to the second half of the system—the software controlling the

#### TABLE 1-VIRTUAL CAT SPECIFICATIONS

#### 4½-digit autoranging multimeter

Volts (AC & DC) Amps (AC & DC) Resistance **Decibels** Accuracy Isolation

200 mV to 200 V in 4 ranges 2 mA to 2 A in 4 ranges 200 ohms to 20 Megohms in 6 ranges -30 to +48 dB

#### Counter, timer, frequency meter

Frequency Inputs: Channel A Channel B Period

Time interval Maximum count Resolution

 $\pm 0.05\%$ 600 V to ground 10 Hz to 100 MHz 10 Hz to 100 MHz

10 Hz to 10 MHz 0.5 us to 10 s 250 ns to 10 s 100 MHz 100 ns

#### Function generator

Waveforms Frequency range Resoltuion Accuracy Amplitude Sweep range

0.01 Hz to 10 MHz ±10% ± 4% 0.5 to 20 V

Sine, square, triangle

0.1 to 1000 sweeps/sec

Price

Basic unit

\$1995



FIG. 1-THE VIRTUAL CAT puts a rack of test instruments inside an IBM PC.



FIG. 2-SCREEN DISPLAY of the Virtual CAT: the hardware software combination provides a function generator, a universal counter, and a digital multimeter

computer. The hardware for the Virtual Cat consists of a card for the IBM and a box that's used to connect the probes. Since the unit plugs into an expansion slot, it gets its power from the computer. That reduces on-board parts, and results in production savings.

The noise circulating in a personal computer can be a problem for many boards, and it can be a major problem for the Virtual Cat. The reason is that there

are several high-gain amplifiers on the board that are perfectly capable of amplifying noise as well as legitimate signal. The problem is solved, or at least considerably reduced, by housing the card in a metal shield. As you can see from the details in Table 1, the system's specifications are as good as the better stand-alone units.

As shown in Fig. 2, the software puts a sexy display up on the graphics screen that resembles a rack-mounted three-instrument set. That's a clever way to display the data, because it cuts the learning curve way down. Either a mouse or the keyboard can be used to move the cursor to any of the switches and change the settings. Doing so seems a bit strange at first, but after a while it becomes second nature.

You can use the Virtual Cat as a standard-instrument set, but the real strength of the product is its ability to be programmed. It's possible to write BASIC programs that control the operation of any of the three modules in the instrument. A simple program will cause the Virtual Cat to take measurements and record the information on a disk. Not only that, but the files can be loaded into a spreadsheet or database manager for later analysis. Each of the individual measurements will be time- and date-stamped, so you can get an annotated listing of circuit hehavior.

If you plan on using the programmable feature of the Virtual Cat, there is a highlevel language package available that gives you much more control over the instrument than you have from BASIC. For most applications, however, the

BASIC package will probably be more than adequate. You can load and save instrument setups, and program it to work in an unattended mode. Virtual Instruments plans to add more instruments to the basic package; by the time you read this there should be a digital scope, an IEEE-488 interface module, and a relay switch.

#### Computer scope

If you're in the market for a scope and you own a computer, you should seriously consider a computer scope. They're more expensive than stand-alone units, but they give you lots of goodies for the money. RC Electronics (5386-D Hollister Ave., Santa Barbara, CA 93111) makes various devices that work in Apples and 1BM's, and Heathkit (Benton Harbor, MI 49022) makes two different models for the 1BM. All units from both companies are hardware/software combinations that use the graphics capability of the computer to display a scope screen on the monitor.




FIG. 3—RC'S IBM COMPUTERSCOPE provides 16 input channels; all interface circuitry fits on a standard IBM expansion card.

The hardware component of the RC Computerscope is a plug-in card and a front panel. The Apple scope is a twoboard set, but, as shown in Fig. 3, there is enough room on the larger IBM board to mount everything on a single card. The spec sheets reveal that there is a considerable difference in performance between the two versions of the scope. The IBM scope is much more powerful, has a larger bandwidth, more input channels, and so on. The Apple scope comes in two versions; the difference between them is in the A/D converter used. The APL-D2 uses an 8-bit tracking A/D converter with a worst-case conversion time that provides a bandwidth of 100 kHz. In practice, bandwidth depends on the shape and amplitude of the signal. Some signals will cause the APL-D2 to fall apart at frequencies less than 100 kHz, but others will be measurable up to 1 MHz.

The APL-HR14 is based on a 14-bit A/D converter designed as a combination of tracking and flash converters to provide it with 14-bit accuracy up to a worst-case frequency of 500 kHz. As with the APL-D2, the upper frequency limit depends on the characteristics of the signal being measured.

#### TABLE 2-RC COMPUTER SCOPE SPECIFICATIONS

Parameter	APL-D2	APLHR-14	IBM	Units
Number of channels	2	4	16	
Vertical sensitivity	0.3-9	1-10	0.200-10	volts
Vertical accuracy	1	0.1	0.1	%
Vertical impedance	44	1000	20	k ohm
Frequency response	100	50	250	kHz
Maximum vertical input	±9	±9	±10	volts
Timebase	3.3 x 10 <sup>-9</sup>	2 x 10-9	1.0 × 10-10	sec/
	3.5	-1	-99	datapoint
Sampling rate	3.5	0.5	1	MHz
Accuracy	0.1	0.1	0.1	%
Price	\$985	\$1195	\$2495	

#### TABLE 3—HEATH SCOPE SPECIFICATIONS

Number of channels	2
Vertical sensitivity	5 mV to 5 V/dliv
Vertical accuracy	5%
Vertical impedance	1 megohm
Frequency response	DC to 50 MHz
Maximum vertical Input	125 V
Time base	500 μs to 20 s/div
Sampling rate	100 kHz
Accuracy	5%
Price	Kit Assembled
SD-4802	\$399.95 \$575
SD-4850	\$499.95 \$750

#### TABLE 4-SYSTEM ONE SPECIFICATION

Frequ	uency	Gen	erator

10 Hz to 204,775 kHz
0.005%
30 dBm (600 ohms)
0.1 dB at 1 kHz
0.05 dB (20 Hz to 20 kHz)
0.01%

#### Analyzer Module

ilita Module	
Input range	0 to 140 V rms
Accuracy	0.1 dB at 1 kHz
Resolution	0.1%
Flatness	0.05 dB (20 Hz to 20 kHz)
Noise	-114 dBu

#### Distortion Module

Frequency Range
THD Range
Minimum Input
Accuracy
Resolution

#### Price

LE	
Basic	unit,
single	channel.
3 mod	lules

10 Hz to 100 + kHz 0 to 100% 10 mV 0.5 dB 0.1%

\$5475

The IS-16 and IS-16AT are RC's IBM scopes. The former is made to work in the XT and the latter is designed for the AT. Both are built around high-speed 12-bit converters with 1-MHz sampling rates. The Nyquist criterion indicates that you need a sampling rate that is at least twice the frequency of the measured signal in order to obtain meaningful results. RC claims only 250 kHz as the bandwidth. In practice the limit will vary for the same reason that it does with the Apple versions. Specifications for all versions are shown in Table 2.

All versions of the RC scopes offer digital storage, programmability, and a minimum of two-channel, triggered operation. The APL-HR14 has an optional four-channel upgrade, and the IBM versions can handle as many as sixteen channels. All scope controls are set by command keys on the keyboard, and switching from one mode to another is very simple.

The resolution of the displayed signals depends on the computer. The IBM screen presents a much better image than the Apple screen, but any part of the signal

can be examined in greater detail by expanding the scale. Sample screen and printer output is shown in Fig. 4,

Since the RC units are storage scopes, you can save their signals on disk, and load them for analysis at your leisure. Once you use a storage scope it's really hard to go back to a non-storage type.

You just know that computer instrumentation is where things are going if Heath is getting into it. They have two scopes, both of which are available either in kit or assembled form. Both scopes convert an IBM-PC compatible computer to a 50-MHz storage oscilloscope; one, the 4850, will also talk to an older standalone scope and convert it for use as the display of a 50-MHz storage scope. Consequently, the 4850 (shown as this story's lead photo) has a slew of front-panel controls that determine how it works when you use it as a smart front end for a regular scope.



FIG. 4—THE IBM VERSION of RC's Computerscope provides both screen and hard-copy output.

The 4850, and its less expensive counterpart, the 4802, are stand-alone boxes that output serial data to your computer on a standard RS-232 line. The specs for both units are shown in Table 3. The serial interface lets you forget about computergenerated noise, but it also puts an extra box on your workbench. The Heath scopes put their display on a standard IBM CGA (Color Graphics Adapter) card and are dual-trace triggered oscilloscopes. The current settings, as well as the keyboard command options, are always displayed on the screen, so it doesn't take long to get comfortable with changing parameters and operating the instrument.

Waveforms can be frozen, stored on disk, and then recalled for examination later. One nice feature of the Heath scopes is that you can display two stored waveforms on the screen and simultaneously view a live dual-trace representation of the input signal. Since the stored waveforms are shown using the currently-set time-base and vertical-sensitivity settings, a real comparison can be made with the live traces. You can use any print utilities, including the PrtSc (Print Screen) key, to get a hardcopy image of the displayed waveforms.

The scope's operating software is writ-

ten in BASIC, and a compiled version of the program is what actually drives the system. The disk also contains the uncompiled version of the program, so that if you're into programming, you can customize the operation of the scope to fit any application you have in mind. And since the scopes deliver data via the RS-232 port, you can talk to the instrument via modern and do remote signal measurements. Heath supplies the necessary software on the disk that comes with the scope.

Stand-alone storage scopes are coming down in price, but even the most expensive ones don't have all the features you get on a computer-based scope. Both Heath instruments are reasonably priced when you add up all the goodies you get.

#### Computerized audio testing

Computer-based test instruments aren't limited to standard bench meters. Several companies make high-quality products designed for special markets. Audio Precision (P. O. Box 2209, Beaverton, OR 97075) is a small company that produces a set of instruments specifically designed for audio analysis. Their IBM system consists of a short-slot plug-in board as well as a set of external rack-mount boxes. The measuring hardware is external because of noise in the IBM. A DB-25 on the rear of the plug-in eard allows the internal and external hardware to communicate. Specifications are shown in Table 4.

Although Audio Precision uses a DB-25 connector, communications between the two parts of the hardware are not done serially. As we mentioned earlier, when doing A/D conversion, the sampling rate must be at least twice the frequency of the signal being measured, depending on the accuracy you want. The lower limit is twice the measured frequency, but the upper limit is set by the designer, circuit costs, etc.

Audio Precision's System One was designed with no compromises in mind, and its performance specs are as good as, if not better than, many stand-alone instruments. The sampling rate is so high that it would require a rate of about 40 kilobaud on a standard RS-232 channel. As a result, the system uses a parallel interface. The rack (i. c., the external hardware) contains the notch and bandpass filters used for various kinds of analysis, as well as the generators for producing various test tones.

The System One is a computer-based instrument, so the rack and the device under test are controlled via software. To take a simple example: if after connecting the hardware you want to test to the rack, the rest of the test procedure is done from the computer's keyboard. Software is loaded and the instrument panel is selected from a menu that appears at the bottom of the screen. The output of the

frequency generator can be set on the left, and the measured data will be shown in the center. The present analyzer settings are also displayed in the center panel. You can change frequency, phase, bandwidth, and so on with a few keystrokes, and immediately see the results of those changes on the computer's screen.

The real advantage of the System One is the fact that it's being run on a computer. Not only can any of the test results be graphed, but the software lets you define the coordinates, scaling, signal source, and other parameters. And, like the computer-based scopes, test results and setups can be saved in disk files.

System One also allows unattended testing. In addition, a text editor can be called from the menu to let you write test procedures in an English-like language. Once you're familiar with the syntax, you ean link several tests together and have them run sequentially at specified times. Procedures can have conditional statements in them, so you can run unattended tests with as much nested conditional branching as you need. You can also specify limits in any test or procedure. And since a procedure can call in as many previously-saved test and limit files as you want, the System One is flexible enough to do even the most complicated sort of audio testing automatically.

The basic Audio Precision hardware does a wide range of audio testing, but its utility can be increased with optional extras. The extra hardware allows you to measure several kinds of IM distortion and wow and flutter; the addition of a switcher will let several devices be connected to the system at the same time.

#### Sceptre III

Even major semiconductor manufacturers are recognizing the power available on today's personal computers. Gould-AMI (3800 Homestead Road, Santa Clara, CA 95051) has a system available for the IBM that aids the design of gate arrays and other IC's. The Sceptre III is a graphics-oriented package that allows OEM's to design and debug gate arrays. When the design is complete, you send the disk to AMI where its data is used to build an actual IC.

#### Conclusions

The computer-based instruments we've discussed are only the tip of the iceberg. There are many others, and more are showing up every day. In general, they're more expensive than their stand-alone counterparts, but you get much for your money. And as for IC-design software, it's interesting to note that several semiconductor companies have software packages that run on VAX workstations. But few have awakened to the incredible power waiting inside the very same box used for blasting aliens with a joystick.

# Computer-AIDED **ELECTRONICS Design**

High-powered design tools now run on personal computers; those tools eliminate much of the drudge work of design, increase productivity, and are fun to use!

ROBERT GROSSBLATT, CIRCUITS EDITOR

WHEN PERSONAL COMPUTERS STARTED TO SHOW UP IN THE late 1970's, the two most important qualifications for buying one were a healthy amount of both cash and curiosity. Even a basic machine cost a great deal of money, and there wasn't much software available. As a matter of fact, you could do little more than enter simple programs via front-panel switches, and read data on front-panel LED's. Not the most exciting way to spend a rainy evening.

Fortunately, the capability of the personal computer has increased dramatically in the ten or so years since it first appeared. As things stand now, the gap between the mainframe and the PC is narrowing rapidly. New silicon superstars such as the 68020 and the 80386 can address gigabytes of memory, run as fast as 25 Mhz, and do real multi-tasking. What that means is that, within a few years, about the only thing you'll need a mainframe for is operating NORAD—and who wants to do that in the living room?

As PC hardware gets more and more sophisticated, so does

As PC hardware gets more and more sophisticated, so does the software that runs on it. For example, the primitive graphics programs of a few years back have matured into sophisticated CAD packages with features specifically designed for particular applications—architecture, mechanical engineering, and, of course, electronics.

The number-crunching power of the typical PC has been used to eliminate the brain damage and tedium usually associated with a whole range of design activities. And nowhere is that more evident than in electronics design. As things stand now, a modest investment in software will not only save you countless hours of bench-time and breadboarding, but will also allow you to do waveform analysis and troubleshootwill also allow you to do waveform analysis and troubleshooting without ever touching a component!

There are many types of computers and many types of software; but there are also, unfortunately, no standards. A disk containing software for one computer is unusable on




	TABLE (-	-PROGRAMS AN	D PRICES	
	Apple II	Macintosh	IBM-PC	HP-150
Microcap	\$475		\$475	\$475
Microcap II		\$895	\$895	\$895
Micrologic	\$450		\$450	\$450
DADISP (t)			\$795	
Modeler		(2)	_	

Notes: t. DADISP is available for a number of computers. Contact the manufacturer for details.

2. Contact the manufacturer for current licensing information.

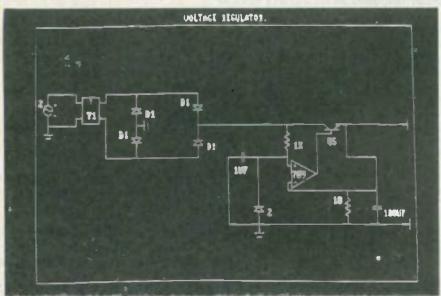


FIG. 1—THIS VOLTAGE REGULATOR was drawn by Microcap; the numbered nodes represent points where signal analysis can be done.

another. Some of the software we'll be describing is available for several different machines, but much of it runs on one and only one computer. Table I shows which of the programs that we'll discuss are presently available for which computers, but check with the manufacturers—new versions of hardware and software are announced from time to time.

### 1986-style design

In the past, the first thing you might do when you had an idea for a new circuit was to sit down with paper and pencil and start drawing circuits. Now you can use a computer for brainstorming: doing so gives you several advantages. For example, many general-purpose graphics programs will let you draw pictures on the screen. save them to disk, edit them, and print them. However, a few programs take things a step farther. Micrologic and Microcap from Spectrum Software (1021 S. Wolfe Road, Department F. Sunnyvale, CA 94087) work together to allow you to draw a circuit on the screen and then analyze it by looking at the waveform generated at any node in the circuit.

Although the look and the program flow of both Microcap and Micrologic are similar, Microcap deals with analog circuits, and Micrologic deals with digital circuits. If you're familiar with one program, you'll have no trouble using the other.

Software simulation of a circuit is an easy way to check a design without risking turning silicon into scrap. And, given the complexity of those programs, the learning curve is surprisingly short. Circuit data can be entered graphically or by generating a netlist that describes the components and how they're connected.

A separate part of the program lets you define the characteristics of each of the components you'll be using. Doing so allows you to specify things like transistor gain, op-amp slew rate, logic-element truth tables, and so nn. Then, after you've defined the operating characteristics of your components, you can lay out the circuit using the graphics editor. The last step is to analyze the circuit.

#### Example output

Figure 1 is a voltage regulator that was drawn with Microcap. The symbols used in that drawing come from a standard library that is supplied with the program.

Adding components to the drawing is a simple matter of moving the cursor to the desired position and then telling the program that you want to add a part. You'll be asked for the type of part, its orientation.

and other parameters. As soon as the software knows exactly what you want, it will draw the component on the screen.

If you're going to use a sub-section of a circuit more than once, you can save a great deal of time by building a circuit macro, analogous to a spreadsheet macro. The resistor network shown in Fig. 2, for example, could be converted to a macro and used in other drawings simply by loading it from disk.

Because a macro is a shorthand way of including a pre-drawn circuit in a new design, an additional step must be followed when the macro is defined. After the macro is complete, you must label the points in it that will connect to the circuit using it. (It's much easier to do than to describe.) In Fig. 2, we labeled four points (A, B, C, and D) and saved the drawing to disk. Then we could add it to another drawing just as we would add any component.

To insert a macro, move the cursor to the point in the circuit where you want the macro to appear, and then use the same keystrokes as in adding any other component. The result can be inserted as many times as you want. Macros not only simplify circuit creation, but they also make it easier to understand the drawing.

Figure 3 shows the drawing of a simple RLC circuit that is driven by a pulsed voltage source. By doing a transient analysis on the circuit. Microcap processes the drawing and comes up with a netlist similar to the one shown in Table 2. Microcap shows you the parameters used for the analysis and lets you change them, if desired. Then Microcap does the circuit




FIG. 2—THIS RESISTOR NETWORK is a "macro" circuit that can be inserted into another circuit as if it were a single component.




FIG. 3—THIS SIMPLE RLC NETWORK is driven by a pulsed voltage source; the pulse Parameters can be defined independently.

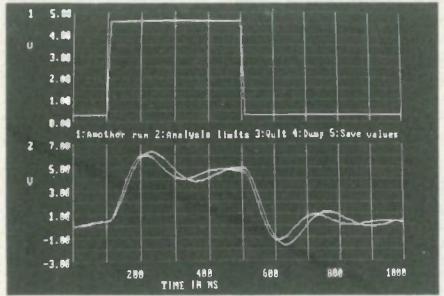


FIG. 4—THE UPPER WAVEFORM shows the output of the pulse source in Fig. 3; the lower waveform shows the waveform at the right edge of the coil (node 2).

math and graphically presents you with the results, as shown in Fig. 4. The top curve is the voltage waveform at node I (the output of the squarewave generator), and the bottom curve is the waveform generated at node 2.

In addition to transient analysis, Microcap can also do AC, DC, and Fourier analysis. Micrologic can do similar things with digital circuitry. Without going into detail, both the schematic (Fig. 5-a) and the timing diagrams (Fig. 5-b) are typical of what Micrologic can do for you.

#### Circuit-design spreadsheet

The real usefulness of Microcap and Micrologic is their ability to analyze the drawings they produce. There are more powerful graphics-only programs, but, as far as electronics is concerned, being able to simulate real-world circuit operation is much more important than generating pretty artwork.

Spreadsheets let you manipulate financial data and play "what if" games. Micrologic and Microcap let you examine the operation of a circuit without ever

touching a single piece of silicon. However, it takes much time and many keystrokes to analyze a circuit, change a few things, and then analyze it again. More than that, there's just no way to do a side by-side comparison of several versions of a circuit. However, within the past year or so, software has become available that gives you the flexibility of a spreadsheet for doing that type of circuit analysis.

For example. DADiSP (Data Acquisition and Digital Signal Processing) is a piece of software from DSP Systems (1 Kendall Square, Cambridge, MA 02139) that gives circuit designers the same power that Lotus 123 gives to accountants. It's a scientifically oriented spreadsheet whose cells display graphs rather than numbers. DADiSP has more than 150 different scientific functions built in, so entering the formula for a particular waveform is relatively painless.

Let's suppose that you've designed a circuit and have collected data by operating the circuit with a range of different input signals, time constants, and so on. Once you've entered your data in a file, it can be loaded into one of the spreadsheet cells and the program will display the data in graphic form. See Fig. 6. DADiSP will let you perform a number of different analyses, as well as manipulate any of the graphs displayed on the worksheet. Available functions range from simple signal arithmetic to complex calculations that use trig and calculus.

One strength of the program is its ability to refer to one window as a variable. For example, as shown in Fig. 7, you can see the result of a point-by-point multiplication of two signals (which are displayed in windows I and 2) by moving the cursor to a third window and entering the formula W2 · W1. Then you can integrate the output of the third window, and display it in a fourth. That sort of analysis and




FIG. 5—MICROLOGIC/the sister program of Microcap, can also do digital circuit analysis.

DECEMBER 1986

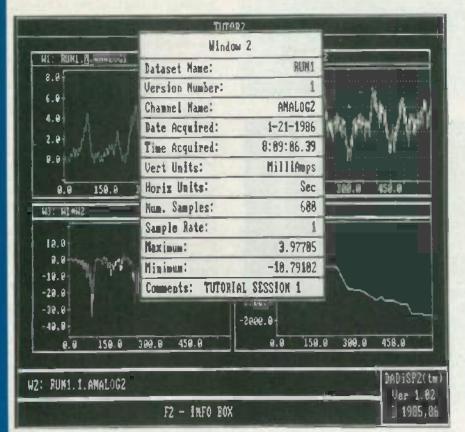


FIG. 6—A SPREADSHEET FOR ELECTRONICS DESIGNERS, DADISP converts a circuit's operating parameters into graphic form and displays it in one of 64 cells. The software allows you to perform a wide variety of analyses and to manipulate the graph displayed in any of the cells. Mathematical operations ranging from simple arithmetic to complex calculations can be performed on the data.

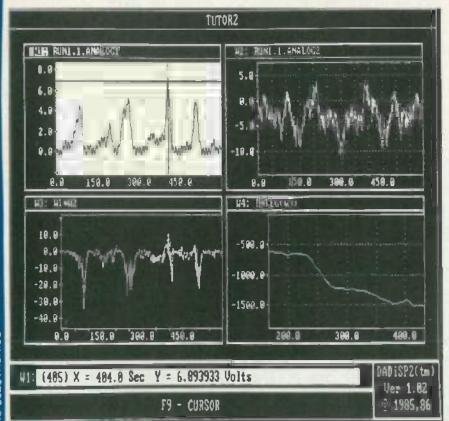


FIG. 7—THE DADISP SPREADSHEET lets you relate cells and derive results by combining those cells in various ways. Windows 1 and 2 show two independent signals; Window 3 shows their product; and Window 4 shows the integration of Window 3.

editing can be done with any of the program's built-in functions and arguments.

DADISP is a 64-cell spreadsheet; the graphs contained in each cell can be interrelated. That means that changing the data in one cell will change the data in any related cells. Playing "what if" using those capabilities can enable you to linetune a complex analog circuit without physically changing a single component in the actual circuit.

One of the program's neatest features is its ability to graph the measured points and then interpolate the plot. DADiSP lets you look solely at a plot of your data, or at a curve that represents the best fit. After the program fits a curve to your data, you can activate a cursor that moves along the the curve and shows you the interpolated coordinates. For example, if you've plotted voltage versus time, DADiSP will give you interpolated values of voltage as you sweep the cursor across the time scale.

That type of interpolation can be a real time-saver when you do some kinds of analog circuit design. Imagine, for example, designing an oscillator or a filter circuit and calculating the values for the RC components. Doing the math isn't difficult, but attaining a specific frequency using standard-value parts can be exasperating. A good deal of that type of brain damage can be eliminated with DADiSP by plotting a graph of the circuit's time-constant formula and then running the cursor along the result. As you move the cursor, the relevant RC values will show up at the bottom of the screen.

Other useful features include the ability to expand and compress the displays and automatically take care of scaling. Those features are important when you want to examine just a small part of a curve or look at an expanded time scale.

DADiSP isn't for everyone. It's an expensive piece of software, and it's only useful for some kinds of design and some kinds of designers. If you decide on component values by plugging things in and crossing your fingers, you won't get much use from the program. But for designers who do a lot of calculating and reading before ordering parts, DADiSP can be tremendously helpful.

DADISP is like any other sophisticated analytical tool: the more it's used, the more useful it becomes. If your circuit designs are heavily math intensive, the software may be well worth the investment in time and money you'll have to make. The program goes a long way toward helping you visualize the effects of varying circuit parameters and making sense out of real-world data.

#### Bose's Modeler

The number crunching and graphics capabilities of computers are slowly being put to use to solve problems in just about every area of electronic design. Paper-

work and guesswork are being replaced by software and keystrokes. One field that is just starting to benefit from the use of the computer is acoustic design. Setting up a successful sound system in a large room has traditionally been the result of a combination of physical measurements, past experience, speaker dynamics, and a great deal of personal bias.

Before any attempt can be made to decide on the installation for a particular room, an enormous amount of data must be collected. Room dimensions and construction details, architectural features, reflectivity, and speaker characteristics are only a few of the specifications that must be known before design work can begin. Even then the math is time-consuming and must be re-done if any of the data changes,

The Bose Corporation has recently introduced acoustic design software called Modeler that simplifies data entry and uses extensive graphics to display an acoustic model of the room. The designer uses the program's graphics front end to create a set of planes that define the room, and then he specifies the physical material of each of the planes.

Next the computer builds a three-dimensional model of the room, taking account of the degree of sound absorbency and reflectivity of all surfaces. The model is displayed on-screen; it can be rotated around any of the three axes and redrawn to show the view from any angle. Figure 8-a shows a three-dimensional view of a room. You can see how the model was defined by building a series of planes. The location of any point in the room can be found because the plane dimensions and elevations were entered into the program while the room was being drawn on the screen.

The locations of the speaker clusters are entered by putting the cursor at the desired point and indicating which way they point. Since we're dealing with a three-dimensional model, the speaker direction is specified by entering three fig-

ures to represent pitch, roll, and yaw. See Fig. 8-b. The speaker's characteristics are contained in data files, so all that the designer must do is to tell the program what kind of speakers will be used,

After the speaker data has been entered, the computer has everything it needs to calculate and display any of the standard acoustic parameters at any point in the room. Those parameters include both direct and reflected components, time delay, relative loudness, and so on. If a change is made in any of the architectural features or speaker characteristics, the program will recalculate the parameters as necessary.

Being able to spot-check the acoustic parameters at any point in a room is nice, but the sexiest feature of the Bose software is its ability to draw an acoustic map of the room. It does that by calculating the sound-pressure level at every point in the room; it then displays the results using varying shades of gray to represent different acoustic levels.

The resulting gray-scale map gives the designer a graphic representation of the sound level anywhere in the room. That lets him spot areas that need reinforcement or muting, all without installing any hardware.

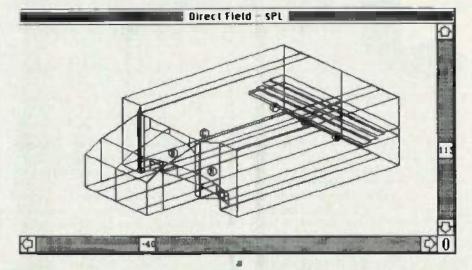
Modeler provides the acoustic designer with a diagnostic tool that is as powerful in its field as are the other software packages we discussed earlier in theirs. In this case the computer has given the designer capabilities that were unheard of as few as five years ago. The result is greater accuracy, lower design cost, and increased productivity.

#### Conclusions

The growth of sophisticated hardware and software for the personal computer has been unbelievably rapid since the days of the Altair and the Imsai (the mid-1970's). It's a bit of a mind-bender to realize that some of the things routinely done on personal computers today weren't possible even on mainframes ten years ago.

And there's no end in sight. Even those of us that only like to fool around on the weekend can use computerized tools on a PC to reduce the donkey work of electronics design.

The software we've discussed here is only the tip of the iceberg. Many more products are available and just about every area of electronics, from designing IC's to laying out printed-circuit boards, has benefited from the popularity of the personal computer. If you find yourself spending a great deal of time at the workbench, there's a good chance that your work can be made much casier by using a cumputer. And you don't need a mainframe to enjoy the benefits that sophisticated design circuitry can produce. Besides, you can't play Pacman on a mainframe.



-GREELEY 6.5

Riming Data							
Date 9/1/96 SertelNo 0	6	0° Roll	Reigh	Pilch	00	144	) <u>+</u>
Dimensions Feet	hear of	Deaker	100	em tion		Plan	
Speaker	Cluster	Height	Roll®	PHon	Yave	Power(W)	Time(mS)
BOSE STB02 1 M/k	A	0.0	0.0	22.0	0.0	0.0	0
BOSE STB02 1 MHz	9	9.0	0.0	22.0	0.0	0.0	0
BOSE 802   M/kz	C	16.0	0.0	28 0	0.0	400.0	0
BOSE 102 Hidde	D	9.0	0.0	50.0	0.0	25.0	87
BOSE 102 1MHz	E	9.0	0.0	500	0.0	25.0	57
BOSE 102 1kHz	F	9.0	0.0	50.0	0.0	25.0	87
							- 3
	-						
				1			

FIG. 8—BOSE'S MODELER lets you do acoustic design on the screen of your computer. The threedimensional model of a room shown in a is defined by building a series of planes. As shown in b, speaker direction is defined by pitch, roll, and yaw parameters.

# BUILDITHIS



You needn't be satisfied with a robot that looks and acts like all the rest. You can customize our robot to your heart's content—and share your designs with other readers!

STEVEN E. SARNS

THE BIG ONE FINALLY CAME THIS AUthor's way: a job providing both financial
reward and a fascinating challenge for his
company. Vesta Technology. The project:
To design a robot, including a control
computer, an arm, and additional subsystems for motion control, navigation,
and operator input/output. While designing the robot, we discovered much about
the personal robot industry. For one, it
appears to be dominated by expensive
robots with limited capabilities. We felt
that a new approach could make a home
robot more affordable and more exciting.

Designing a robot requires expertise in a number of areas, including mechanics, electronics, and computer hardware and software. In order to augment Vesta's limited abilities in the field of mechanical engineering, we enlisted Stock Drive Products to aid our development effort. That company is the major supplier of mechanical components to the industrial robotics market. See the Sources box for their address.

#### The cost of a robot

Stop for a moment and consider why personal robots are so expensive. One rea-

son is that a considerable markup takes place at each point in the distribution chain. A manufacturer's purchasing department must have a secure supply of parts, so it may be willing to pay higher prices to attain that security. The hobbyist, however, has the advantage of being able to buy from less-expensive sources of parts. He can, for example, take advantage of surplus outlets, thereby eliminating middlemen; the result is a substantial savings over manufacturers' prices.

As for the controller, we designed a complete low-cost single-board computer that is highly compatible with the IBM-PC. Our approach emphasizes the use of flexible electronics that allow you to customize your robot with available mechanical parts.

By providing the electronic-control system and minimizing mechanical costs, we believe that building a personal robot can be both entertaining and affordable. In the upcoming series of articles, we will show you how you can adapt our designs to your problems

The main components of our system are the single-board development system, a control/sensing board, and control software. Because the electronies systems are efficient and adaptable, you are free to interface them with whatever mechanical system meets your needs. The systems

software that we have developed (and are still developing) is quite sophisticated, but the applications programming is left to you

The bottom line is that we are not offering a kit for the type of ready-to-assemble robot that so many other companies offer; rather, we are suggesting that you can build the robot that you really want or need by integrating our control system with your mechanical design.

#### Overview

As we discuss the specifications of the R-E Robot, keep in mind that you can build your robot with 6ther components, and in other configurations.

Our robot is powered by two 12-volt lead-acid batteries; it has a top speed of five mites per hour. Although we used utility hatteries, we could have used auto or motorcycle batteries. Circuitry that indicates when power is low is included on-board, as is a 117-volt AC battery charger.

The robot's drive system consists of two independent 10.5-inch pneumatic tires that are connected to two toothed belt drives and to two ½0-horsepower DC torque motors. A caster mounted at the rear provides lateral stability and ease of movement.

The robot is equipped with sensors for measuring temperature, light, and sound.



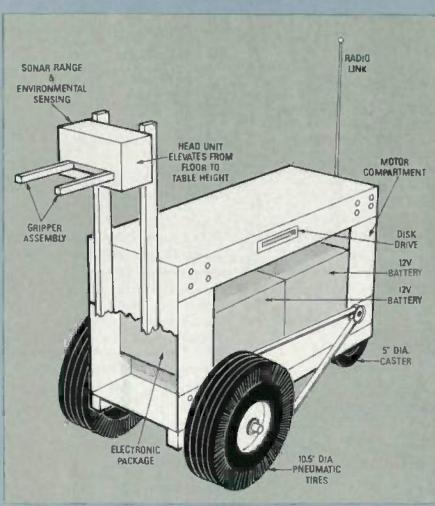


FIG. 1—R-E'S PERSONAL ROBOT has a unique mechanical configuration. This artist's conception shows the overall structure of our prototype. The robot can be modified to suit just about any application.

Microswitch collision detectors and sonar ranging, usable at distances as great as 20 feet, are also provided.

The robot lacks a traditional robot arm. Instead, it features a powerful gripper that rides a vertical track at the front of the unit. The arm, as shown in Fig. 1, somewhat resembles an industrial forklift. While some flexibility is sacrificed using that approach, some important advantages are gained. For one thing, the mechanical design is greatly simplified. That means that greater lifting capacity could be provided without greatly increasing cost. The gripper is capable of vertical travel from floor level to about table height.

In addition, the robot has options for an RF link, a speech synthesizer, and even a speech-recognition system.

#### The RPC

The hardware that makes it all possible is the RPC (Robotic Personal Computer). The heart of the RPC is a highly integrated Intel 80188 microprocessor: it signifi-

cantly reduces costs by including—in the IC package—many support devices that are external to the 8088 (used in a true-blue IBM-PC). The entire computer occupies a PC board that is less than eight inches on a side.

The interface between the RPC and the I/O unit is an adaptation of the IBM-PC bus. Signals from that bus are available at a 60-conductor IDC connector. That bus allows prototype circuits to be built without using special prototype cards.

#### Control boards

The RPC controls three custom boards. Board 1, shown in Fig. 2, contains most of the basic control circuits; with it and the RPC, the robot is capable of unsupervised operation. Board I controls the two torque (drive) motors. Each PWM (Puise-Width Modulation) drive-motor controller can deliver as much as 500 watts per wheel. A feedback encoder allows the RPC to keep track of speed and position. Torque load is also monitored.

Other Board-1 functions include grip-

per-motor control, and control of the sonar ranging system. Based on the Texas Instruments and Polaroid sonar systems, the ranging system can be used for collision avoidance, navigation, and security. Board I also contains several miscellaneous systems, including the battery charger, the DC-DC converter, and a beeper alarm. The environmental sensing systems (temperature, light, and sound detectors) are also on Board I. Last, the collision detector outputs are processed on that board.

The robot differs from many projects presented in Radio-Electronics in that it is an evolving project. Many of its circuits are still in the design or testing phase. As a result, some of the final details may differ from those presented here. The other two control boards fall into the still-being-designed category. As of now, Board 2 will contain the speech synthesis and recognition hardware, and that Board 3 will house the RF data link.

#### Software

Complementing the hardware is a flexible programming environment that allows the programmer to choose his favorite and most productive language. The RPC may be programmed in two different ways.

One approach involves use of either of the onboard languages: BASIC and PORTH. Each language is a combination operating system, development system, and high-level language. Each includes debugging support, inherent ROMability, and access to mass storage, and each supports interrupt programming, integrated procedures, and multitasking. An onboard EPROM programmer allows software to be written, tested, and burned into EPROM for dedicated use.

The other approach makes use of the RPC's IBM-PC compatibility. The RPC boots most operating systems designed for the PC, thereby allowing the programmer to choose his favorite language. Assembler, Fortran. Pascal. C. BASIC. Compiled BASIC, and many others are all available. Programs in those languages can also be burned into ROM, if the compiler used generates ROMable code. Program code can also remain stored in battery backed-up static RAM for poweron execution. In addition, programs and data can also be stored on floppy disks. The RPC can accommodate any mixture of as many as four 3.5- and 5.25-inch floppy-disk drives.

#### RCL

Although the robot's software is not yet as extensive as we would like, modules have been written to test each of the robot's capabilities. The next step is an extremely sophisticated Robotic Control

#### SOURCES

Can you imagine what a robot we could build with a staff of 250,000 (the entire readership of Radio-Electronics)? One key to the success of the R-E Robot is the collective development capability of that readership. In an elfort to encourage the exchange of programs, sources of parts, hardware enhancements, and any other items of general interest, Radio-Electronics, Stock Drive Products, and Vesta Technology are each offering special support.

Radio-Electronics will open a special section of its new remote bulletin board system (RE-BBS) to builders of the R-E robot. You can reach the bulletin board by calling 516-293-2283.

Stock Drive Products (55 S. Denton Ave., New Hyde Park, NY 11040 516-328-0200) has agreed to supply a kit of parts for the drive sub-system, including two 10-inch pulleys and two 2-inch pulleys, Part number 2Z6-RL11882 is available for \$32.00

To simplify the mechanical aspects of building a robot, Vesta will self, for a limited time, an aluminum chassis (resembiling the one in Fig. 1) at cost. approximately \$45. The fully-populated RPC will be available for \$294, including 16K of RAM and the FORTH operating system. The Board-1 PC board is available as a bare board for \$41, or fully assembled for \$289. All source code for testing the robot and implementing RCL is available on a 5.25-inch disk for \$2.00, Alf Vesta products are covered by a 15-day return policy. MasterCard or Visa accepted; no purchase orders or terms available. Please add \$8.00 for shipping and handling for the computer board. Vesta Technology, Inc., 7100 W. 44th Avenue, Suite 101. Wheatridge, CO 80033. 303-

Additional sources for various parts and sub-systems will be listed in future installments of this article.

Language (RCL). The inclusion of RCL on-board is possible only because of the power of the RPC.

The onboard RCL puts our robot a step ahead of almost all other home robots. Most robots are controlled with obscure software commands. A typical motion function could be programmed as follows:

OUT (1,1):REM Turn on drive motors
DELAY 1000:REM For one second
OUT (1.0):REM Then turn off motors
RCL allows the operator to program the
same function as:

10 FEET FORWARD

Choosing a language in which to implement RCL was not an easy task. Because RCL was to be interpreted, we had to implement it in a language that executes quickly. To ease development and to allow people to customize RCL for their own purposes, it had to be written in a high-level language. We also wanted to minimize the cost of the hardware required for developing the RCL interpreter.

TABLE 1— SPECIFICATIONS COMPARISON

	RB-5X Robot	HERO 2000	R-E Robot
Dimensions	13" diameter × 23" high	16.5" wide × 22.5" long × 32.4" high	19" long x 18" wid€ x 20" high
Weight	24 pounds with arm	78 pounds with arm	55 pounds with arm
Speed	.23 mph	1 mph	5 mph
Arm	4 axes and gripper	4 axes and gripper	1 axis and gripper
	12 oz payload	16 oz payload	10 pound payload
	1°/second	6"/second tactile feedback	8*/second
Language	Tiny BASIC	Interpreted BASIC with specialized robotic commands	Mutitasking FORTH with user alteraable Robot Control Language (RCL) overlay
Subsystems	Two RS-232 ports	Two RS-232 pons	Two RS-232 ports
	8 I/O lines	Cassette I/O	Disk drives (4)
	Sonar system	Sonar system	Sonar system
	8 perimeter bumper panels	Environmental sensing	Environmental sensing
	Speech synthesis	Speech synthesis	Speech synthesis
		Motor speed control Reat-time clock	Motor speed contro Real-time clock
		Keyboard LCD	Collection sensor
Sleep Mode	No	Up to 6 days	Months .
Battery	6 VDC 90 WH Sealed	12 VDC 288 WH Sealed	2 X 12 VDC 480 WH
Operator *	Terminal	Teach pendant	Terminal
Interface		Keyboard with special function keys and keypad LCD on robot	Direct or remote connection
Remote Control	None	RF link, 100' range built in to leach pendant	RF link attaches to user supplied RF transceivers
Microprocessor	8073, 4MHz	8088, 5MHz	80188. 8MHz
Mass Storage	2K ROM	Cassette tape, disk optional in future	Disk, optional
Memory	8K/16K RAM 2K ROM	24K/576K RAM 64K ROM	1 <b>6K/7</b> 68K 48K ROM
Bus	None	Proprietary 12 slot back plane, based on S-100	Modified IBM "PC" bus using flex cable and simple "ROBUS" expansion bus
Wheels	2" casters 4" solid wheels	3" casters 6" solid wheels	5" casters t0.5" pneumatic tires.
Cost (Basic unit)	\$2.500 assembled	\$2.500 kit	\$850 components

After considering BASIC, C, FORTH, and Pascal, we decided that FORTH met our requirements best. It runs much faster than interpreted BASIC, but it allows interactive program development, testing, and debugging. In addition, that language promotes the writing of modular, struc-

tured programs (as do Pascal and C), but it does not require a disk-based development system.

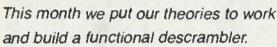
Another benefit is that PORTH is extensible, which means that the code we write becomes a part of PORTH. Because most continued on page 94

# TV SIGNAL DESCRAMBLING

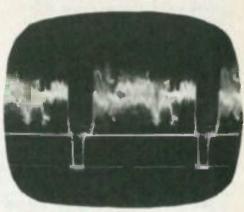












#### WILLIAM SHEETS and RUDOLF F. GRAF

Part 6 DURING THE PAST FEW months we've been looking at some of the principles behind television-signal encoding and decoding. Now it's time to put some of what we've learned to work. Beginning this month, we will look at three practical descrambler circuits that will decode sinewave-, gated-sync-pulse-, and outband-sync-encoded signals. Complete sehematies, parts lists, and PC patterns will be provided; in addition, a kit of parts will be available.

But before we begin, take heed of this warning:

The decoding circuits that will be presented are for educational or experimental purposes only. It may be illegal to use the circuits to decode encrypted signals before obtaining prior permission frum the programming supplier. It is up to the user to determine the conditions for legal use of these circuits and to obtain any permission required.

#### Sinewave scrambling

As discussed in the June 1986 issue of Radio-Electronics, in sinewave scrambling a 15,75-kHz sinewave is added to the video signal. If the sinewave is synchronized to the video signal, the sinewave's negative peaks occur during the video sync's positive peaks. The result is that the peak level of the sync is suppressed below that of the video. See Fig.

1. That suppression confuses the sync separator circuit in a television receiver and stops it from functioning properly. The picture that results is unwatchable: There is a dark vertical band and the video is color-distorted.

The audio may or may not be scrambled. Actually, it's not really scrambled; instead, it's stripped away from the main audio channel and placed on a hidden subcarrier. In sinewave scrambling, that subcarrier usually is located at 62.5 kHz.

#### Sinewave descrambling

Unscrambling a sinewave-encoded signal is relatively simple. It involves mixing the scrambled signal with a sinewave of

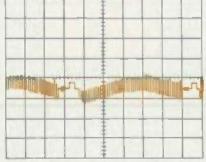


FIG. 1—A SINEWAVE-ENCODED VIDEO SIGNAL. The peak sync is suppressed below the level of the video, confusing the TV set's sync-separator circuitry.

the same amplitude and frequency as the scrambling sinewave, but shifted 180 degrees. The result is that the scrambling sinewave is canceled, leaving a standard video signal. A block diagram of an appropriate descrambler is shown in Fig. 2.

Leaving theory behind, let's look at a practical sinewave descrambler circuit. The bulk of the circuit is shown in Fig. 3. The input and output circuitry is shown in Fig. 4; that circuitry is mounted within a shielded "interface" box. We'll speak more about the box and why it is used when we look at how to install and align the decoder.

The first thing a sinewave descrambler must do is to extract the 15.75 kHz sinewave from the incoming signal. That can be done by filtering it directly from the video envelope after detection.

An IF and video-detector system is formed by QI. ICI, and their associated circuitry. The output of the TV set's tuner is picked off and fed to that stage via the input/output circuitry. Resistor RI is used to set the gain of the IF stage while CI is a DC-blocking capacitor. Resistor RI should be set so that the input to QI is on the order of I millivolt. That signal level is provided by most cable systems, but with the value shown for RI, the circuit can accommodate signal levels from 300 µV to 5 mV.

Transistor Q1 is configured as a singletuned bandpass amplifier with a gain of

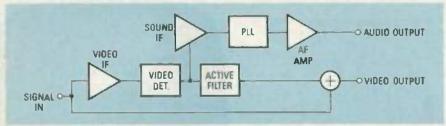


FIG. 2—THE STEPS REQUIRED TO DESCRAMBLE 8 sinewave-encoded signal are shown here. For more on the theory of sinewave scrambling and descrambling, see the June end August 1986 Issues of Radio-Electronics.

about 15-20 dB. It is biased so that the collector current is about 3 mA. A bandpass network and matching transformer is formed by the circuit of L1, C3, and C4. The output of that circuit, at the junction of C3 and C4, is fed to pin 7 of IC1, the video detector. That IC is tuned by the L2s C6 circuit to accept either a Channel 3 or a Channel 4 input.

A 200-mV composite-video signal ap-

pears at the output of IC1, pin 4, and is fed to a narrowband active filter formed by IC2-a, R9, R10, C8, and C9. That filter extracts the 15.75-kHz decoding sine-wave. The sinewave appears at the output of IC2-a, pin 1. That sinewave is shifted 180° by a sinewave-phasing network connected to the non-inverting input. pin 3, of IC2-a. That network consists of R12, R13, and C10. The passband of the filter

can be adjusted using R10. However, altering the setting of R10 will not alter the bandwidth of the filter, as that potentiometer also adjusts the Q of the filter. The nominal gain of the active filter is 20 dB. That gain can be altered by adjusting R14.

The output of the filter is coupled via C12 to a bias network consisting of R15 and R16. That network is used to set the DC level on D1, an MPN3404 PIN diode located within the interface box; see Fig. 4. That diode acts as a voltage-variable resistor. A positive-going voltage will cause the impedance of the diode to decrease; a negative-going voltage will cause the impedance of the diode to increase. An isolation network made up of L3 and R17 keeps the input RF isolated from the output sinewave. Capacitors C15 and CI4 pass the RF signal but block the output sinewave. Therefore, to the RF input. D1 appears to be effectively across the input (from tuner) and output (to TV

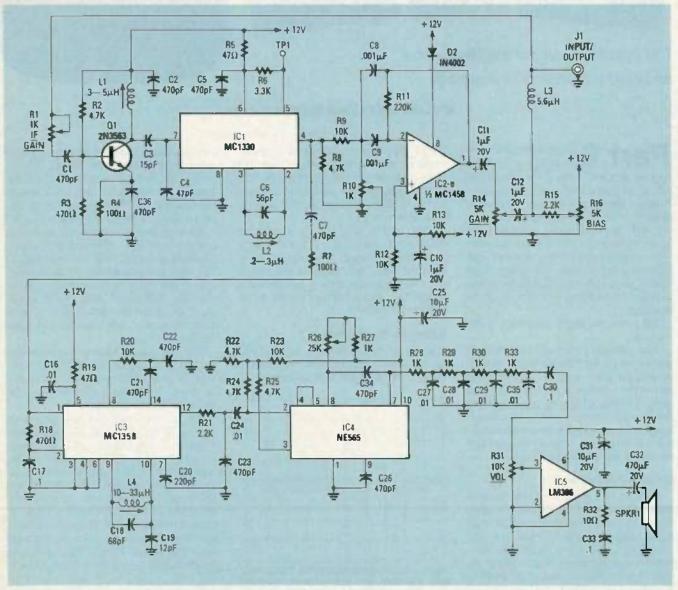


FIG. 3—A COMPLETE SINEWAVE DESCRAMBLER. Easy to build, and relatively easy to align, this circuit completely removes the 15.75-kHz scrambling sinewave.

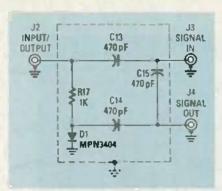


FIG. 4-THE INPUT/OUTPUT CIRCUITRY IS mounted in a separate, shielded enclosure. That allows for greater flexibility in installing the circuit in a TV-set.

network located between pins 9 and 10. The inductor, L2, should be tuned for maximum signal at pin 12. While 62.5 kHz is the most common audio subcarrier frequency, with the values shown virtually all other possible subcarrier frequencies can be tuned by adjusting L2.

The pin-12 output is filtered to extract the audio subcarrier and that signal is fed to the input (pin 2) of IC4, an NE565 PLL. The VCO control voltage appears at pin 7. Assuming that the PLL is in a locked condition, that voltage will correspond to the program audio. For more detailed information on PLL operation, see Part 4 of this series in the September 1986 issue of Radio-Electronics.

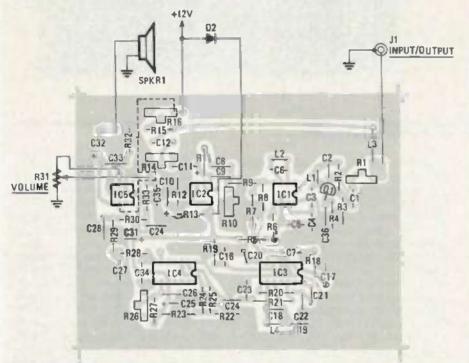


FIG. 5—USE THIS PARTS-PLACEMENT DIAGRAM when building the descrambler. The board may be etched using the pattern found in PC Service of ordered from the supplier fisted in the Parts List.

IF) terminals and acting as a lossy shunt. By biasing the diode correctly, the descrambling sinewave can be mixed with the scrambled video, cancelling the scrambling sinewave. The result is a descrambled video signal that is fed back to the TV IF stage via capacitor CI4.

#### Descrambling audio

In sinewave scrambling, the programmer also has the option of encrypting the audio. For systems where the audio is scrambled, IC3, IC4, IC5, and their associated circuitry are used to recover the audio. If it is not needed, that part of the circuit may be omitted.

Part of the video signal at the output of IC1 is picked off and fed to IC3, an MCl358 TV-sound IF amplifier via a high-pass filter made up of C7, R7, and R18. That versatile IC provides 4.5-MHz detection, amplification, and limiting. The detector stage is tuned by the LC

The pin-7 signal is then filtered and coupled to an audio amplifier built around IC5. The output of the amplifier is fed to an external 8-ohm speaker. Volume is controlled via R31. A stabilizing network for the LM386, consisting of R32 and C33, is included to prevent the possibility of undesired high-frequency oscillation.

#### Building a descrambler

Most of the circuitry is mounted on a single PC board. The foil pattern for that board is found in PC Service. The partsplacement diagram is shown in Fig. 5 and a photograph is shown in Fig. 6

Other than R31, the volume control, the only components not located on the board are those that make up the interface circuit of Fig. 4. Those parts should be mounted in a small shielded (metal) box. The circutt is simple and its placement within the box is not critical. Strictly speaking, the interface circuitry could have been located

#### PARTS LIST

All resistors ¼ watt, 10% unless noted R1, R10-1000 ohms, trimmer potentiom-R2, R8, R22, R24, R25-4700 ohms R3, R18—470 ohms R4, R7—100 ohms R5, R19, R33-47 ohms R6-3300 ohms Rg, R12, R13, R20, R23-10,000 ohms R11-220,000 ohms R14, R16-5000 ohms, trimmer potentiometer R15, R21-2200 ohms R17, R27, R28, R29, R30-1000 ohms R26-25,000 ohms, trimmer potentiome-R31-10,000 ohms, potentiometer, audio taper R32-10 ohms R33-1,000 ohms Capacitors C1, C2, C5, C7, C13-C15, C21-C23, C26; C36-470 pF, ceramic disc C3-15 pF, NPO or silver mica C4-47 pF, NPO or silver mica C6-56 pF, NPO or silver mica C8, C9-0.001 µF, Mylar C10-C12-1 µF, 20 volts, electrolytic C16, C24, C27-C29, C35-0.01 µF, ceramic disc C17, C30, C33-0.1 µF, Mylar C18-68 pF, NPO or silver mica C19-12 pF, NPO or silver mica. C20-220 pF, NPO or silver mica C25, C31-10 µF, 20 volts, electrolytic C32-470 µF, 20 volts, electrolytic C34-470 pF, NPO or silver mica Semiconductors IC1-MC1330 video detector IC2-LM1458 dual op-amp IC3-MC1358 TV sound IF amplifier IC4-NE565 PLL IC5-LM386 audio amplifier Q1-2N3563 NPN transistor D1-MPN3404 PIN diode D2-1N4002 rectifier diode Other components

L1-0.3-0.5 μH, see text L2-0.2-0.3 µH, see text

L3-5.6 µH choke

L4-10-33 µH (North Country Radio LX10-33 or equivalent), see text

J1-J3-phono jacks SPKR1-8-ohm speaker

Miscellaneous:PC board, metal box for interface circuit, cabinet (optional), wire, solder, shielded cable, etc.

The following are available from North Country Radio, P.O. Box 53, Wykagyl Station, New Rochelle, NY 10804: Complete sinewave decoder kit, including PC board (metal box for interface circult not included), item SW-1, \$52.95 plus \$2.50 shipping and handling; Pulse decoder kit, including PC board, item PD-1, \$49.95 plus \$2.50 shipping and handling; Outband decoder kit, in-Cluding PC board, item OB-1, \$34.95 plus \$2.50 shipping and handling. All three kits may be purchased for \$129.95 plus \$3.50 shipping and handling. The LX10-33 coil (L4 of the sinewave descrambler) is available for \$4.00. NY state residents please include sales tax.

on the main board; but separating it from the main board allows for much more flexibility.

With our scheme, you can mount the interface box within the TV cabinet, physically close to the tuner and IF sections, but leave the remainder of the circuit outside for easier adjustments. Input and output signals are routed between the box and the board using shielded cables. IC5 With other schemes, either the whole circuit is mounted within the TV cabinet, making access difficult, or long signal runs are required, inevitably causing signal degradation.

Coils L1 and L2 are hand-wound. Coil L1 consists of 10 turns of number 22 enameled wire wound on an 8-32 screw. Coil L2 consists of 6 to 7 turns of number 22 enameled wire wound on an 8-32 screw. Once those coils are wound, remove the screws and replace them with ferrite slugs. You can salvage those slugs from an old TV set (from a coil in the IF circuit) or the front end of an old FM radio. Coil L4 is a custom part. It is designated as LX10-33 and is available only from the source given in the Parts List.

#### Aligning the circuit

It may be illegal to use or even align the circuit with the signal from an over-the-air or cable pay-TV programmer without obtaining prior permission. Do not use the circuit in that manner without first obtaining such permission.

In the meantime, it is possible to align the circuit "off-the-air." Doing that can give you greater insight into the way that signal descrambling works. Let's see what equipment is needed to perform such off-the-air alignment before looking at the procedure itself.

The circuit should be powered using a well-regulated, filtered + 12-volt DC supply. Any excess ripple can interfere with circuit operation to the point where alignment is not possible.

You will also need an oscilloscope. It should have a bandwidth of at least 5 MHz and preferably 15 MHz, and a sensitivity of at least 100-mV/div. The scope should be equipped with a low-capacitance (less than 10 pF) probe.

You will need some way to simulate the 15.75-kHz scrambling sinewave. That can be done using an AF generator. Your VCR will suffice as a source of normal (descrambled) video. If one is available, a signal generator capable of outputting frequencies to about 70 MHz would be helpful, but it is not absolutely required and you can get away without one.

Connect JI to J2 using a short length of shielded cable. Then connect power and apply a video signal to the signal-input jack (J3). Nothing should run hot. If it does, measure the resistance between the power supply and ground rails. If it is less than 100 ohms, you likely have a short




FIG.6—THE COMPLETED SINEWAVE DESCRAMBLER BOARD contains everything except the volume control and the circultry shown in Fig. 4.

somewhere. Correct any problems before proceeding.

Next, connect the oscilloscope probe to pin 4 of IC1. Adjust the settings of L1 and L2 for a maximum video signal display on the scope. Then adjust R1 for a video signal of about 250-mV p-p.

Move the scope probe to pin 12 of IC3. Adjust L4 for maximum audio signal as displayed on the scope.

Disconnect the video source. Set the signal generator to output either a 61.25-MHz (Channel 3) or 67.25-MHz (Channel 4) signal. Modulate that signal (30% modulation) with a 15.75-kHz, I millivolt p-p signal from the AF generator, and apply it to 13. Connect the scope probe to pin 1 of IC2-a and adjust R10 for maximum sinewave display.

If you do not have a signal generator, place a 1-megohm resistor in series with the AF generator and set the generator to output a 15.75-kHz, i-volt p-p sinewave. Inject the signal at the junction of R9 and R10. Connect the oscilloscope probe to pin 1 of IC2-a and peak R10 for a maximum display.

Remove the sinewave signal. Replace the series 1-megohm resistor with a 0.01 µF capacitor and couple the signal generator's output to the junction of C24 and R24. Set the generator's output to a 61.5-kHz, 300-mV p-p signal. Connect the scope to pin 7 of IC4. Adjust R27 so that phase lock occurs. You'll know that you have phase lock when you obtain a rock-steady DC display on the scope. Once you have phase lock. try varying the output frequency of the AF generator. The voltage at pin 7 should track those changes over a range of a few kHz.

That completes the essential checkout procedures. If you have a signal generator, there is one final test you can perform. Once again, modulate a 61.25- or 67.25-MHz signal with a 15.75-kHz sinewave from an AF generator. Apply the resulting signal to J3.

Connect a TV receiver to 14, the signal output jack. Normally, applying just the video carrier to the set will cause a uniform white raster. However, the sinewave should cause a rippling effect. If the circuit is working properly, you should be able to eliminate that ripple by adjusting R16, R10, and R14. If you can, it proves that the circuitry is capable of suppressing the scrambling sinewave.

That completes alignment. If you obtain permission to use the circuit with an over-the-air or eable signal, you will likely need to tweak up performance when the circuit is installed. However, those adjustments should be minor.

Installing the circuit is relatively simple. However working inside a TV can be very dangerous unless you are sure what you are doing. We urge you to be cautious. Basically, the sinewave decoder interface box is installed between the TV's tuner and it's 1F section. Coaxial cable should be used, and you should provide a bypass switch to take the decoder out of the circuit. You may prefer to use a separate tuner as decoder's front end. Then the only connection required is to the TV's IF. Either way will work, but using a separate tuner may be more desirable.

Next time, we will look at gated-sync and outband-sync descrambling circuits that you can build yourself and experiment with.



### Closed-Caption Decoder

J. DANIEL GIFFORD

Last month we looked at the theory and the circuitry behind the closed-caption decoder. Now let's build one.

Part 2 WHEN WE FINISHED UP last time, we discussed the basics of how closed captioning works, and we presented the complete schematic diagrams of oar closed-caption decoder. Now you can warm up your soldering iron—we're ready to build the circuit.

#### Construction

Building the decoder is fairly easy because it has only a single IC, and because all components, except the switches and power jack JI, mount on the PC board.

The NCI telecaption module, the heart of the decoder, mounts in the bottom of the case, and the PC board mounts in the top. The close quarters in the case require that all components on the PC board be low-profile types with heights less than one inch. The only problem component is the 7805 regulator, which requires a relatively large heatsink. We solved the problem by installing a vertical-mount heatsink horizontally.

To begin construction, first inspect the PC board (whether you make your own or buy the kit) for plugged holes and broken or shorted traces. Fix any and all faults before proceeding.

Following the component-placement diagram in Fig. 7, install the three jumpers using 22-gauge bus wire. Keep the jumpers tight and flat against the surface of the board to prevent shorts. Next, insert 26 PC pins into the holes in the board where wires will connect: 15 along the right edge of the board (where the NCI module will connect), two for J1, two for S2, and seven for S1. Turn the board over

carefully and rest it on the pins while you solder them in place.

Next install the 59 fixed-value resistors. The holes for all the resistors are spaced so that the leads of each resistor can be bent right at the body. To ease troubleshooting, mount the resistors so that the color codes point the same way.

Install the capacitors, taking care to orient the polarized electrolytic and tantalum types correctly. Keep all the capacitors as close to the board as possible, bending their leads if necessary to match the hole spacing.

Install the diodes next, taking eare both to orient their correctly and not to mistake the different types. In particular, be certain that the 6.2-volt Zener is inserted in the D3 position, and that the 8.2-volt Zener goes in the D11 spot. Use care in bending the leads of the diodes, particularly the glass types.

Now install the transistors. To avoid mixing up the two types, first insert and solder the five PNP devices (Q3, Q5, Q10, Q13, and Q14). Then insert the nine NPN transistors in the remaining positions, and solder them in place. Keep the transistors close to the board—their eases should be no more than ¼ inch from its surface.

Press the four RCA jacks (J2, J4, J5, and J6) into the board and bend their tabs over to hold them in place. Check that they are all firmly and squarely seated, then solder them in place, using a fair amount of solder to obtain firm joints,

Insert the two trimmer resistors, R50 and R55, into the board and solder them in place. Be certain that they are well

mounted, so that repeated adjustments will not work them loose.

Press the RF modulator into the board and twist its lugs to hold it in place. Solder the lugs to the foil, using plenty of solder to make a secure joint. Not only do the lugs hold the relatively heavy modulator in place, but they are used as jumpers to extend the ground plane to two points near the center of the board. Poor mounting will cause problems. Insert the modulator's four leads into their holes, noting that they angle back from the edge of the board slightly. Pull the leads tight, then solder them.

Now install the 7805 regulator and its heatsink. The heatsink supplied with the kit has two pins extending from one end to facilitate vertical mounting. Since the heatsink will be mounted horizontally, remove the pins with a pair of pliers.

Insert the 7805 regulator into the board with its metal tab toward C1, and then bend it so that the hole in its tab lines up with the hole in the board. DO NOT solder its leads yet,

Pass the heatsink's mounting screw through the PC board and through several metal washers to hold the regulator slightly above the board. Apply a layer of heatsink compound to the back of the 7805 and attach the heatsink, tightening the screw firmly. Solder the regulator's leads now

The last step in building the PC board is to mount power-on indicator LED2. It must extend from the edge of the PC board to meet its mounting hole in the front panel. The easiest way to determine its mounting position is to temporarily fit the

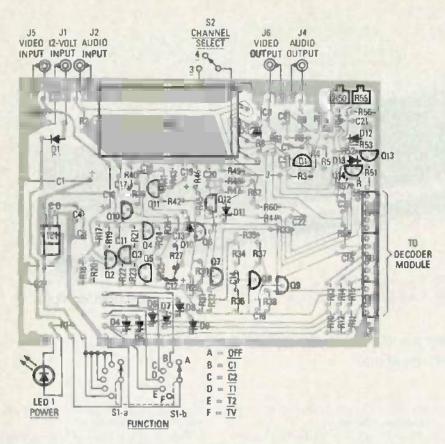


FIG. 7—MOST COMPONENTS EXCEPT THE SWITCHES AND J1 mount on the PC board. Use PC-board pins to connect the off-board components.




FIG. 8—THE PC BOARD MOUNTS IN THE BOTTOM of the case and the NCI decoder module mounts in the top. Make sure that the three jumper cables connecting the PC board and the module are oriented correctly.

PC-board and the front panel into the case. After the LED's leads are bent to fit, remove the board and solder the LED in place. Note that the lead next to the flat edge of the LED's case goes to the hole nearest the corner.

After all components have been mounted, inspect your work for incomplete joints and solder bridges, and correct any problems. Clean flux from the bottom of the board, and then spray it with an acrylic dielectric spray. Doing so will

help the decoder to remain trouble-free in changing humidity conditions.

#### Interconnections

The connectors that couple our board to the NCI module are an unusual type with 0.1" spacing between adjacent pins. They are insulation-displacement types, so you need only press a strand of ribbon cable into each contact. We use three connectors of different sizes: four-, five-, and six-contact points. Each interconnecting cable has a connector only at the end that attaches to the NCI module; the other end is soldered to the PC board.

Cut three pieces of ribbon cable about six or seven inches long, one each with four, five, and six conductors, and separate the conductors about one inch at each end. Insert the unstripped wires into the "bays" of the appropriate connector and, holding them in place, pull the cable down across the terminals, but don't apply too much pressure. With the cable seated, use a small flat-blade screwdriver to push each wire into the notch of its terminal.

Strip about 1/4-inch of insulation from the other end of each conductor of all three ribbon cables. Twist the strands together, and then solder the wires to the PC-board pins. Make sure that you solder those wires so that the connectors at the other end will be able to fit in the NCI module. Figure 8 shows how they should seat. The six-conductor cable should be split for an inch or so at the PC end between its second and third conductors in order to clear C15. Or you could push C15 so that it lies flat on the board. Don't break its ceramic coating or short any of the other connnecting pins. After all of the wires are soldered in place, inspect your work and correct any errors.

Attach JI and S2 to the rear panel, and insert the panel into the top half of the case. Install the PC board and secure it with four self-tapping screws. Make sure that the jacks line up with the holes in the panel.

Connect wires between J1's pins and the appropriate pins on the PC board. Then connect \$2 to the channel-select pins, using segments of ribbon cable or other 20- to 24-gauge hookup wire. Keep the wires short and neat, but leave a small amount of slack to allow removal of the board or the panel.

Remove the anti-rotation lug from rotary switch S2 and mount the switch to the front panel, tightening its nut finger-tight. Fit the knoh to the shaft and adjust the switch's position so that the knob's indicator lines up with the panel markings. Carefully remove the knob and tighten the nut. Then re-install the knob and make sure that the indicator still lines up.

Use bus wire to connect the five common terminals of \$1-a together. Clip the terminals off just above the wire, and re-

#### PARTS LIST

All resistors are Vi-watt, 5% unless otherwise noted.

R1, R22, R23, R52, R53, R56, R60-1000 **Ohms** 

R2-15,000 ohms

R3-270,000 ohms

R4-100,000 ohms

R5-22,000 ohms

R6-390 ohms

R7. R40-4700 ohms

R8, R58-180 ohms

R9, R20, R21-560 ohms

R10-R12, R17, R28-47,000 ohms

R13-R15, R34-470 ohms

R16, R61--75 ohms

R18-18.000 ohms R19, R24-680 ohms

R25, R47, R48, R57-220 ohms

R26-180,000 ohms R27-68,000 ohms

R29, R32, R38-2200 ohms

R30-1500 ohms

R31, R37, R44-3300 ohms R33, R43, R49-330 ohms

R35-2700 ohms

R36-3900 ohms

R39, R59-10,000 ohms

R41. R45-12,000 ohms

R42-1800 ohms

R46, R54, R62-6800 ohms

R50, R55-1000 ohms, PC-mount, trim-

mer potentiometer

R5t-100 ohms

Capacitors

C1-1000 µF 16 volts, electrolytic

C2, C4, C6, C15, C24-0.1 µF, ceramic

C3-1 µF. 35 voits, tantalum

C5, C13-1 µF, 16 volts, electrolytic

C7, C8, C19-10 µF, 16 voits, electrolytic

C9, C21-22 µF, 16 volts, electrolytic

C10-47 µF, 16 volts, electrolytic

C11-39 pF, ceramic disk

C12-2.2 µF, 16 valls, electrolytic C14-150 pF, ceramic disk

C16-100 pF, ceramic disk

C17-0.001 µF, ceramic disk

C18-220 pF, ceramic disk

C20, C22-100 µF, 16 voits, electrolytic C23-470 µF, 16 volts, electrolytic

Semiconductors

IC1-LM7805T, 5-voli regulator

D1-1N4001, rectifier

D2-not used

D3-1N4735 6.2-volt, 1-watt Zener diode D4-10, D12, D13-1N914 switching diode D11---1N4738 8.2-voit. 1-watt Zener diode

LED1—standard red

Q1, Q2, Q4, Q6-Q9, Q11, Q12-2N2222A NPN

Q3, Q5, Q10, Q13, Q14-2N3906 PNP Other components

J1--1/4-inch miniature phone jack J2-J6-RCA phono jack

\$1-2P6T miniature rotary switch

S2—SPST miniature slide switch

Miscellaneous: Aslec UM1285-8 video modulator, NCI Telecaption Decoder Module, PC board, 12-volt 500-ma wallmount transformer, case, panels, wire,

Note: A kit (no. K-6314) Including PC board, case, and all parts except RF modulator and power transformer is available for \$139 plus \$7.55 shipping and handling from Dick Smith Electronics, Inc., P. D. Box 8021, Redwood City, CA 94063. The modulator (no. K-6040) is available for \$9.95 and the power transformer (no. M-9526) is available for \$6.95. Allow shipping of \$1.50 plus 5% of order. California residents must add 6.5% sales tax. Orders outside the U.S. must include U.S. funds and add 20% of total for ship-




FIG. 9-THE NC1 MODULE, shown here with its Cover: remved, mounts to the bottom of the

rear panel. The module must be all the way back to provide room for the rotary switch in front. Secure the module in place using self-tapping screws and washers. Do not connect the module to the PC board yet.

#### Testing and adjustment

Turn the rotary switch to OFF and plug the wall transformer's output plug into the power jack. Then plug the transformer into an AC socket and turn SI to Ci. LEDI should light up. Turn the knob through the other positions; the LED should remain

Measure the voltage at the positive lead of Cl. It should be no less than 12.5 and preferably no more than 16 volts. (That voltage will drop when the heavy load of the module is added.) Measure the 5-volt supply at either the +5 volt pin of SI-b or at module connector pin 5C4. It should be within 0.25 volt of 5 volts. Finally, measure the voltage at the cathode of D3; it should be between 5.8 and 6.2 volts. If all voltages are correct, turn the decoder off and attach the connectors to the NCI module. Turn the power back on.

move the off terminal completely. The terminals must be removed in order for the switch to clear the edge of the PC board. To prevent possible wiring errors, remove the two terminals corresponding to the OFF and the TV positions of \$1-b. Solder a six- to seven-inch length of

seven-conductor ribbon cable to the pins near the front of the PC board. Connect the other end to the appropriate points of \$1. Insert the front panel into the top of the

Drill a row of 1/4-inch cooling holes along the bottom of the left half of the case. Those holes will let air get in to cool the heatsink: waste heat will pass by convection through the gaps around the rear-

Next mount the NCI module in the bottom half of the case. The module has four mounting lugs designed for attachment to a flat surface. To mount the module to the standoffs in the bottom of the case, bend the lugs so that they extend straight out from the module's shielding can; then make an additional horizontal bend about

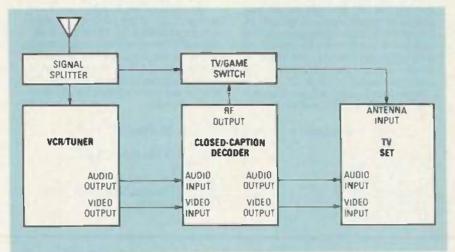


FIG. 10-SYSTEM WIRING DIAGRAM shows how the decoder should be connected to your video system. The signal splitter and TV GAME switch are optional.

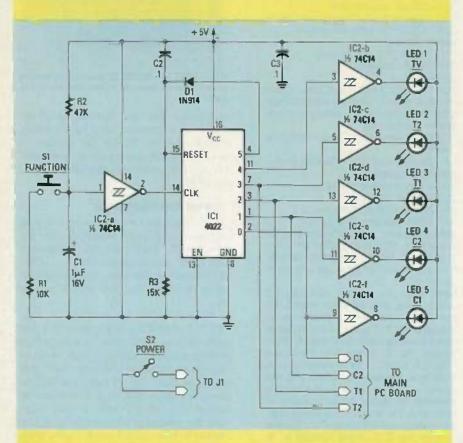
1/4 inch from the first bend. Press the module into place with the connectors on the opposite side of the cooling holes, and with the rear edge against the slot for the

Again measure the voltage at the positive end of capacitor C1. Ideally, it should be between 12 and 12.5 volts, but it may vary, depending on the wall trans-

#### **ELECTRONIC FUNCTION SELECTOR**

As promised last month, we'll describe an all-electronic function-selector circuit that can be used to replace the rotary function selector, \$1. The circuit is shown in Fig. 1.

clock input; that pulse advances the counter by one. The 0 output goes low and the 1 output (pin 1) goes high, so the C2 LED lights up, and caption channel C2 is selected. Successive presses of S1 cycle



The heart of the circuit is a 4022 8-stage ring counter. In a ring counter, one and only one output is high at any time. Each output of the 4022 drives an LED via an inverter. The first four outputs are also connected to the corresponding inputs on the main PC board. When power is first applied, C2 and R3 reset the counter, so the D output (pin 2) is high. Therefore, the decoder comes up tuned to the most popular closed-caption channel, C1.

When S1 is pressed, a pulse is applied (via Schmitt trigger IC2-a) to the counter's

the 4022 through each of its states; a fifth press returns the decoder to the C1 mode, because the output 5 (pin 4) is coupled to the RESET input via diode D1.

You can build this circuit on a piece of perfoard and attach it to the front panel with spacers and screws. Note that a separate SPST switch will then be required to switch the decoder's power on and off; in addition, power-on indicator LED1 (on the main board) can be omitted, since one of the function LED's will light up whenever the power is on.

R-E

#### PARTS LIST- ELECTRONIC FUNCTION SELECTOR

R1—10,000 ohms R2—47,000 ohms R3—15,000 ohms C1—1 µF, 16 volts C2, C3—0.1 µF IC1—4022 ring counter IC2—74C14 hex Schmitt Ingger D1—1N914 LED1-LED5—Standard S1—SPST normally open pushbutton S2—SPST toggle

former used. To accommodate transformers with various output voltages, it may be necessary to alter the values of several resistors. We'll discuss those modifications in a moment.

Before closing up the case, temporarily connect the decoder to your video system

as shown in Fig. 9. Note that a video switch is shown in that figure; it can be used to bypass the decoder when caption decoding is not needed. If captions will be desired most or all of the time, the switch, and the signal splitter, can be omitted and the decoder's TV mode can be used to

bypass decoding, if necessary.

Select a strong station on the VCR or tuner, set your TV and S2 on the decoder to Channel 3 or 4. Now turn everything on. Place S1 in the TV position.

If the picture and sound on the TV are good, then no adjustments to the modulator are necessary. But if either picture or sound is faulty, use a Mainch flat screwdriver to adjust the modulator's tuning coil (the one nearest the input leads) until the picture is good. Then adjust the other coil until the sound is clearest. You may have to adjust both coils several times to optimize both audio and video.

Set trimmer resistors R50 and R55 to the center of their travels, set S1 to c1, and tune in a captioned program. During the day, the best place to find one is on a PBS station. At night, try either a PBS or an ABC station. On satellite, tune in any of the ABC or PBS feed transponders.

If the captions appear with a dark background and bright, legible characters, no adjustments are necessary. But, if the boxes are too light, if the captions distort the picture, or if dark streaks appear in light scenes, adjust the BLACKNESS control (R50) until the boxes are as dark as they will get without streaks or distortion. If the characters are either too dim or smeared, adjust the CHARACTER control (R55) until they are clearly visible, but not smeared.

If proper adjustment cannot be obtained in the middle 1/3 of the trimmer's travel (or cannot be obtained at all), the problem is most likely the 12-volt supply. To compensate, one or two of the resistors in the blanking and Y level bias circuits will have to be changed. The resistors should be changed only if it is difficult to get clear captions and background.

If the background will not adjust properly, clip R47 from the board, leaving the lead stubs in place. Connect a IK trimmer resistor to the stubs and, with the background trimmer set to the center of its travel, adjust the new resistor to obtain a dark background without streaks or distortion. Turn the decoder off, measure the value of the pot, and replace it with the closest standard resistor. If you're careful, you can solder the new resistor to the leads of the old one without having to remove the board from the case.

If it is the characters that will not adjust properly, perform the same procedure, but substitute a 2K trimmer resistor for R56.

After everything is working correctly, disconnect the decoder, assemble the case, and reconnect it to your video system. Now you're ready to enjoy the new world of closed-caption programming.

To conclude, it's our sincere hope that all of the hearing-impaired persons who are aided by this project enjoy using it as much as the author enjoyed designing and developing it and we enjoyed publishing it. It was truly our pleasure.

R-E



## **DTMF Encoding and Decoding**

Thanks to new low-cost DTMF encoders and decoders, the world of DTMF signalling now is available for use in your next project.

#### DALE NASSAR

DTMF (DUAL-TONE MULTI-FREQUENCY) signalling was developed about two decades ago by Bell Labs as a faster (by a factor of about 10), more versatile, and more reliable telephone-dialing scheme than the old pulse or rotary-dialing technique. The DTMF method is often referred to as tone dialing or Touch-Tone (note that Touch-Tone is a trudemark of AT&T) and is used with push-button telephones and other equipment.

A standard DTMF signal consists of a pair of audio tones chosen from a group of eight standard frequencies. Those frequencies are divided into two groups: a low-tone group of four frequencies and a high-tone group of four frequencies. A valid DTMF signal consists of the algebraic sum of one tone from the low group and one tone from the high group. There are therefore 16 (4 low × 4 high)

possible DTMF signals that ean be encoded with the eight frequencies. The four standard low frequencies are 697, 770. 852, and 941 Hz, and are referred to as row frequencies R1, R2, R3, and R4, respectively. The four standard high frequencies are 1209, 1336, 1477, and 1633 Hz, and are referred to as column frequencies C1, C2, C3, and C4, respectively. Any combination of DTMF tone can be generated using a 4 × 4 keypad switch matrix as shown in Fig. 1. The DTMF frequencies and the keypad layout of Fig. Lare international standards. The frequencies produced by DTMF generators are allowed a ±1.5% deviation from the listed standards. Note that all of those tones are well within the telephone system's voice band.

The choice of the standard DTMF frequencies was by no means an arbitrary

one. The designers of the DTMF system used a great deal of care in selecting the particular frequencies. Other tones that may appear on the telephone line such as dial tones and power-line noise must not fall in the DTMF frequency band. Further, the standard frequencies must have no harmonic interaction, thus the highest standard frequency (1633 Hz) is lower than the third harmonic of the lowest standard frequency (697 Hz).

Conventional telephones that use DTMF signalling are usually equipped with a standard 3 × 4 keypad matrix for representing the digits 0-9, and two spare symbols. \* (star or asterisk), and # (pound or octothorpe), which can be used for various purposes. That 3 × 4 matrix represents all four row frequencies (RI-R4), and the three lowest column frequencies (CI-C3). Some special-purpose




FIG. 1—STANDARD DTMF KEYPAD layout. The DTMF row and column frequencies are as shown.

telephones use the fourth column (C4) to represent four additional symbols (shown as A, B, C, and D in Fig. 1) in order to encode all of the sixteen possible DTMF signals.

If you have a tone-dial phone you can listen to a DTMF signal by simply picking up the telephone handset and pressing one of the buttons. For example, pressing the 8 key generates a 852-Hz tone (R3) and a 1336-Hz tone (C2) simultaneously. Those signals are processed and decoded by a DTMF receiver at the telephone company's central office.

The central office contains the switching equipment that provides local-exchange telephone service for a given geographical area. That area is designated by the first three digits of the telephone number. After the connection is established between the called and the calling parties, the DTMF receiver (at the central office) is no longer active and the connected parties are free to use the keypadgenerated signals for station-to-station (end-to-end) signalling.

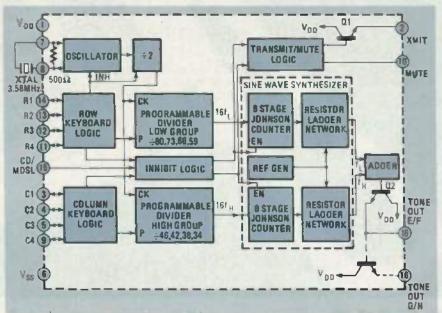
Until very recently, the DTMF encoders used by the telephone companies exclusively used large and bulky transistorized LC-tuned oscillator circuits to generate the tones. Many such LC circuits are still in use. Such rugged circuits were used by the telephone company because they were extremely dependable. They were designed to withstand the worst of operating conditions. For the hobbyist, limited parts availability makes building that type of circuit almost impractical. Fortunately it is also unnecessary, as DTMF generators are available in IC form.

Further, until just a few years ago the experimenter had to settle for a not-so-reliable IC decoding (receiving) system. The decoding circuitry had to be built up using a number of simple IC's. For instance, a separate 567 phase-locked-loop tone-detector IC was required for each

frequency used, for a total of eight. Additionally, each tone detector had to be tuned by critical external timing components. Because each DTMF signal received activated two detector outputs (one for each frequency received), a logic circuit had to be added to convert those outputs into a usable format. The net result was a complex circuit that was time-consuming to build and difficult to align. Also, performance was often unsatisfactory. True, performance could be improved with the addition of pre-filtering at the inputs of each tone detector. But the active-filter circuitry required for that

made an aircady complex circuit even more so.

Fortunately, those days are gone forever. With the new DTMF IC's available today, a complete and extremely reliable DTMF-encoding and -decoding system can be breadboarded in less than 10 minutes. Also, the built-in features of those decoding IC's usually include pre-filtering, complex processing, signal validation, etc., making possible a high degree of efficiency and reliability. In addition, no external tuning components are required, keeping the parts count minimal. DTMF IC's are manufactured by Nation-



FIG/2—INSIDE A DTMF ENCODER. The S2559E DTMF generator IC is shown here in block-diagram form.

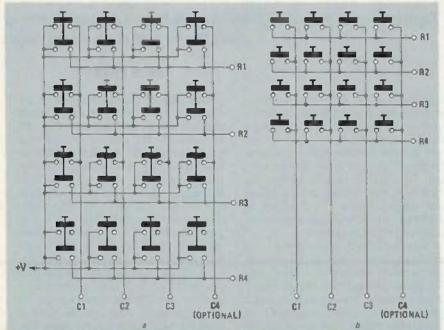


FIG. 3—TWO TYPES OF KEYPADS can be used with DTMF encoders. The one shown in a is a standard telephone tone-dialing keypad and uses DPST switches. The one shown in b is a calculator-type keypad and uses Simple SPST switches, but it can not be used with all chooder IC's.

Although the DTMF system was originally designed for telephone dialing, it is extremely useful as the basis for remote-control systems. In this article we'll describe some of the DTMF-encoding and decoding IC's that are commercially available, and how they can be used in remote-control applications. After reading this article, you should have no trouble choosing and successfully using the DTMF IC's that best fit your needs.

#### DTMF encoding

The heart of a DTMF encoder is a a DTMF tone-generator IC. Those IC's are extremely easy to use and are very low in cost. Some DTMF tone generators are available for less than \$2.00 in single quantities! They generate the desired DTMF signals by dividing a crystal-generated reference frequency. The oscillator is on-board the IC; the crystal is simply connected across two terminals of the IC. The most-common crystal frequency is 3.579545 MHz; that's the TV color-burst frequency, so those crystals are readily available and low in cost. However, as we will see shortly, other frequency references may be used for special purposes.

A block diagram of a typical tone-encoder IC is shown in Fig. 2. The IC illustrated there is a Gould AMI (3800 Homestead Rd., Santa Clara, CA 95051) S2559E. The desired DTMF signals are activated by a twelve-key (3 × 4) or sixteen-key (4 × 4) matrix keypad that is connected directly to the row- and column-input pins of the tone-generator IC. Two major types of keypads are used: One is the standard telephone pushbutton keypad. They are used with IC's that generate tones whenever the corresponding row and column pins are pulled high. As shown in Fig. 3-a, that keypad consists of a series of DPST momentary switches with a common line that simultaneously pulls the corresponding row and column outputs high when pressed. Note that some encoders are active low. For those, the keypad common line is connected to ground. Then, the appropriate row and common outputs are grounded when a key is pressed. The other, and simpler, keypad arrangement is shown in Fig. 3-b. Referred to as a calculator-type or X-Y keypad, it consists of SPST momentary switches and can be built easily. However, it can only be used with tone generators that use calculator-type scanning circuitry to detect switch closures. The S2559E contains such circuitry. Generally, the data sheet of a particular tone encoder will specify the type of keypad required.

A simple DTMF encoder is shown in Fig. 4. It mainly consists of a 16-key SPST keypad like the one shown in Fig. 3-b, and the S2559E tone-encoder IC. Power can be supplied by a small power

TADI	F .	LAIG b	FUNCTIONS

Pln	Function			
SIGNAL IN	DTMF input. Internally biased so that the input signal may be AC coupled signal in also permits DC coupling as long as the input voltage does not exceed the positive supply.			
12/16	DTMF-signal detection control. When 12 Tells at logic 1, the M-957 detects the 12 most commonly used DTMF signals (1 through #) When 12/Tells at logic a, the M-957 detects all 16 DTMF signals (1 through D).			
4. В	Binary DTMF signal-sensitivity control inputs. A and B select the sensitivity of the SIGNAL IN input to a maximum of -31 dBm.			
DO, DZ, D1, <b>D</b> 0°	Data outputs. When enabled by the oe input, the data outputs provide the code corresponding to the detected digit in the forma programmed by the HEX pin. The data outputs become valid after a tone pair has been detected and are cleared when a valid pause is timed.			
OE	Output enable. When or is at logic 1, the data outputs are in the CMOS push pull state and represent the contents of the output register. When or is driven to logic 0, the data outputs are forced to the high-impedance or "third" state.			
HEX	Binary output format control. When HEX is at logic 1, the output of the M-957 is full 4-bit binary. When HEX is at logic 0, the output is binary-coded 2-of-8.			
STROBE	Valid data indication, strose goes to logic 1 after a valid tone pails sensed and decoded at the data outputs, strose remains a logic 1 until a valid pause occurs or the CLEAR input is driven to logic 1, whichever is earlier.			
CLEAR	striose control. Driving clear to logic 1 forces the striose output to logic 0. When CLEAR is at logic 0, striose is forced to logic it only when a valid pause is detected. Tie to viva or vivo when no used.			
<b>රේ</b> ට්	Early signal presence output, so indicates that a possible signal has been detected and is being validated.			
XIN. XOUT	Crystal connections. When an auxiliary clock is used, xin should be tied to logic 1.			
osc/cux	Time base control. When oec/cux is at logic 1, the output of the M-957's Internal oscillator is selected as the time base. Whe osc/cux is at logic Ø and xin is at logic 1, the Auxcux input is selected as the time base.			
AUXCLK	Auxiliary clock input. When oscious is at logic 0 and xim is at logic 1, the Auxous input is selected as the M-957's time base. The auxiliary input must be 3.58 MHz divided by 8 for the M-957 to operate to specifications, if unused, Auxous should be left open.			
VNA, VND	Negative analog and digital power supply connections. Separate on the chip for greater system flexibility, VNA and VND should be a equal potentials			
VP	Positive power suppy connection.			

supply or by a conventional 9-volt battery. Because the S2559E is a CMOS device, power consumption is low. Typically, the circuit shown will draw 5 mA during encoding and 7  $\mu$ A when idle. Since the device is CMOS, be sure to observe all of the standard precautions when handling the IC.

#### Encoder output

The output of the encoder consists of two of the eight DTMF frequencies. Figure 5 shows an oscilloscope display of the row-3 signal (852 Hz) and Fig. 6 shows the column-2 signal (1336 Hz). The DTMF output is produced by adding the two signals together. The resulting signal,

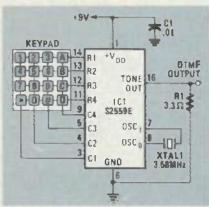


FIG. 4—A COMPLETE DTMF ENCODER requires just a keypad, an encoder IC, a crystal, and two additional components.

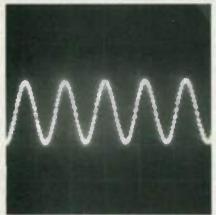


FIG. 5-A ROW 3, 852 Hz, DTMF signal.

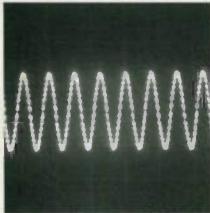


FIG. 6-A COLUMN 2, 1336 Hz DTMF signal.

which would be generated by pressing the "8" key, is shown in Fig. 7. Note that the output of the S2559E is not a pure sine-wave. Instead the output is a digitally synthesized approximation, as shown in Fig. 8.

The S2559E also is capable of generating single-frequency tones. To place the IC in the single-frequency mode, pin 15, the mode-select pin (MDSL), is either tied high or left floating; for DTMF operation, that pin is grounded. Once in the single-frequency mode, a single frequency is output by pressing two keys in the appropriate row or column. For instance, simul-

taneously pressing the 4 and 5 keys (in row 2) will result in a 770-Hz output. The single-frequency mode is used primarily for testing.

The \$2559E, as well as most other eneoder IC's, have mute and transmit pins (MUTE and XMIT). In the \$2559E, when no keys are pressed, the MUTE pin is low and the XMIT output is enabled and can

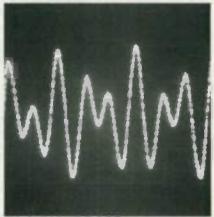


FIG. 7—WHEN THE DIGIT 8 is pressed on the keypad, the sincoder generates the signal shown here, it consists of the sum of the row 3 (Fig. 5) and the column-2 (Fig. 6) signals.

source current to an external load. When a key is pressed, the xMIT output goes into a high-impedance state and the MUTE output goes high. Those pins are used in telephone applications. For instance, the MUTE pin is used to mute the telephone receiver during dialing so that the user does not hear the DTMF signals at full volume. The enterprising experimenter will doubtless find many other uses for those handy outputs.

To make the output of the encoder circuit audible, a speaker or some other transducer must be driven by the output signal. The \$2559E output must be buffered to drive an 8-ohm speaker, but other high-impedance speakers can be driven by the IC directly. For example, the author has driven the earpiece from an old telephone headset by adding a 330-ohm resistor in series with the earpiece to prevent loading the encoder's output as well as to increase battery life.

We've been discussing the \$2559E thus far, but there are three other members of that IC family. They are the \$2559F, G, and H. Those four devices have replaced the earlier A, B, C, and D versions and feature extended operating voltage (2.5 to

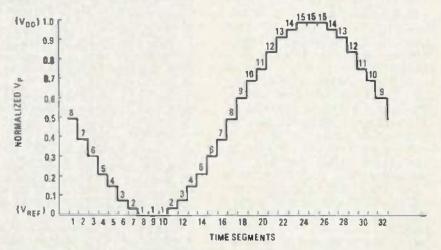


FIG. 8—THE DUTPUT OF THE \$2559E is not a pure sinewaye, instead it is a digitally synthesized waveform. The stairstep-shape of such a waveform is shown here.

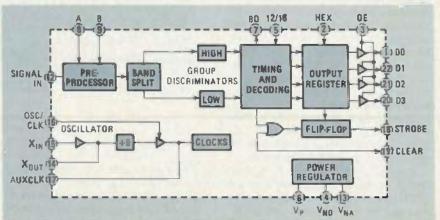


FIG. 9—INSIDE A DTMF DECODER. The M-957 DTMF decoder IC is shown here in block-diagram form.

Signal	Low- Frequency Component (Hz)	High- Frequency Component (Hz)	Hex Output Format 3210	2-Of-8 Output Format 3210
2	697	1336	0010	0001
3	697	1477	0011	0010
4	770	1209	0100	0100
5	770	1336	0101	Ø101
6 7	770	1477	0110	0110
7	852	1209	0111	1000
8	852	1336	1000	1001
9	852	1477	1001	1010
O	941	1336	1010	1101
,	941	1209	1011	1100
#	941	1477	1100	1110
A	697	1633	1101	0011
В	770	1633	1110	0111
C	852	1633	1111	1011
D	941	1633	9999	1111

Note: The M-957 detects signals A through D only when the 12/16 input is at logic 0.

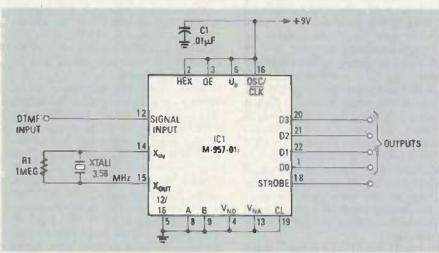


FIG. 10—USING THE M-957, building a DTMF decoder required just the IC, a crystal, and  $\alpha_i$  capacitor.

10 volts), improved tone fidelity, and an on-chip oscillator bias-resislor. In the S2995F, the MOST, function of pin 15 is replaced by a chip disable (CD) function that is active high. When that pin is tied high, the row and column inputs are placed in a high-impedance state, the tone output is tied to ground, the oscillator is inhibited, the MUTE pin is tied high, and the XMIT pin is enabled. Essentially, the effect is that the IC is electronically disconnected from the keypad. That allows one keypad to be shared by several different devices.

The \$2559G and H are identical to the \$2559E and F, respectively, except that the output transistor has been replaced by a Darlington pair. In some applications that eliminates the need for an external transistor amplifier stage in the telephone ricuit.

#### **DTMF** decoding

DTMF decoding is considerably more complex than DTMF encoding. The most involved function of the detector is to determine whether a received signal within the DTMF frequency band (697-1633 Hz) is a true DTMF signal or merely noise or speech. The detector must also be capable of detecting a DTMF signal that is combined with such noise. The DTMF detector should recognize any valid DTMF signal that is within ± 2% of the standard value. The detector's job is made somewhat easier by the fact that a DTMF signal must have a minimum duration of 40 ms, and that each DTMF signal must be separated from others by at least 35 ms.

Somewhat surprisingly, most of the circuitry required to decode DTMF signals is now available in IC form. Therefore, despite its greater complexity, an entire 16-digit de-

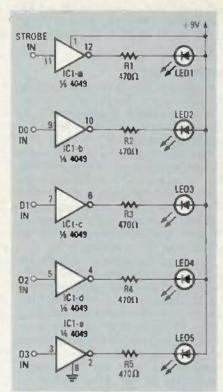


FIG. 11—USE THIS LED MONITOR CIRCUIT to verify that the encoder and decoder are operating correctly.

eoder can be built as easily and as simply as a 16-digit encoder.

DTMF decoders are often referred to by manufacturers as DTMF receivers. Those devices have only recently become commonly available at affordable prices. Some can be purchased for under \$15.00 in single-unit quantities. Just a few years ago, when the first IC encoders became available, those devices cost about \$100, and required external filters. The IC's on the market today are extremely sophisticated signal-processing devices with switched-capacitor filtering that use digital frequency-detection techniques. They can reliably detect DTMF signals with no need for pre-filtering.

The decoder that we'll use in our circuit is the M-957 from Teltone (P.O. Box 657, 10801-120th Ave. N.E., Kirkland, WA 98033). That CMOS device can be powered by a DC power supply or batteries. There are two versions of the M-957; the M-957-01, which can accept voltages of 5 to 12, and the M-957-02, which is designed for 5-volt operation only.

A block diagram of the M-957 is shown in Fig. 9. The function of each pin is outlined in Table 1. The pre-processing stages of the M-957 fitter out noise and split the received DTMF signal into its high and low-frequency-group components, and limit each component to provide automatic gain control. The individual tones are then detected. The decoded output of the M-957-01 is a 4-bit binary code appearing at the DØ-D3 output. The output code format can be selected via pin 2, HEX. When that pin is

high (logic 1), the output format is 4-bit hexadecimal; when the pin is low (logic 0), the output format is binary-coded 2-of-8.

#### Putting It together

It takes very little in the way of external circuitry to put the M-957 to work. Adding just a single capacitor and a crystal as shown in Fig. 10 yields a functional DTMF receiver/decoder.

Now that we have an encoder and a decoder, the next step is to verify that both work as intended. The easiest way to do that is to wire the output of the encoder (Fig. 4) to the input of the decoder. If you are using separate sources (batteries or DC power supplies) to power the circuits, be sure to tie their grounds together.

To monitor the output states of the encoder during testing you can build a simple monitor circuit like the one shown in Fig. 11. That circuit uses % of a 4049 hex inverter as a buffer to drive five indicating LED's. Those five LED's show the states of the four data outputs as well as state of the STROBE output. Table 2 shows the correspondence between the DTMF signal received and the state of the data outputs. The strobe output should be high, as indicated by a lighted LED, any time that a valid DTMF signal is received and decoded by the circuit.

Once you are sure that the decoder is operational it is time to think about adding to its usefulness and versatility. For one thing, the outputs could be further decoded to provide a 1-of-16 output. A circuit for doing that is shown in Fig. 12.

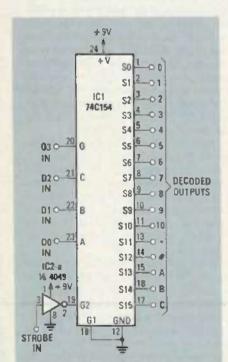


FIG. 12—THE FOUR-BIT OUTPUT of the M-957 to decoded using this circuit. With it, each DTMF code can be used to address one of the 16 outputs.

#### ORDERING INFORMATION

The following is available from High Technology Semiconductors. 2512 Chambers Road, Suite 204, Tustin, CA 92680, (714) 259-7733: Tellone M-957-N, \$11,35; Stantel \$TC-5089-N (which is pinfor-pin compatible with the AMI \$2559E), \$2.10; 3,58-MHz crystal, \$1.25 Also available is a kit of parts. TRK-957-N, which consists of the M-957, \$TC-5089, 3,58-MHz crystal, a 22-pin DIP socket, and a temegohim resistor for \$14.95. Please add \$2.30 shipping to all orders. MasterCard, Visa, and COD orders accepted.

Built around a 74C154 4-to-16 decoder/ multiplexer, it provides 16 separate output lines. Each of the 16 DTMF signals will enable only one of the circuit's normally high outputs. For instance, if a DTMF 9 is received, only the sooutput, pin 10 of IC1, will go low. That output will remain low as long as a valid DTMF 9 is being received by the circuit.

Another useful enhancement would be to add some type of latehed output. That means that once the appropriate DTMF signal is received, the output would remain either high or low until the next time the same DTMF signal is received. Such operation approximates the on/off action of a toggle or pushbutton switch.

A circuit for adding latched outputs is shown in Fig. 13. It is built around half of a 74C73 dual flip-flop that is configured to act as an edge-triggered binary divider (divide-by-2). When the circuit is used as shown, no external debounce circuitry is required. The input is shown as a DTMF D, but it could be any of the DTMF signals. Two complementary latched outputs are available. Use whichever output is appropriate for your application. Tie all of the IC's unused inputs (ICI-b) to ground to prevent oscillation and unnecessary current drain.

Switch S1 is used to clear both outputs to zero. That switch is not needed for all applications and can be eliminated if desired. Conversely, the circuit can be set up

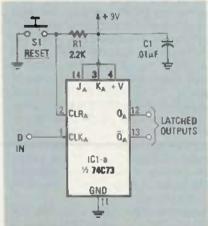


FIG. 13—LATCHED OUTPUTS can be provided using this circuit.

for remote reset. That is done by climinating the switch and the 2.2K resistor (R1) and tying one of the momentary outputs of the 74C154 to the CLR<sub>A</sub> pin of the 74C154 is connected to pin 2 of the 74C73, the latch will be reset anytime a DTMF C is received. If no reset function is desired, the CLR pin must be tied high.

Up to sixteen devices may be independently controlled by the outputs of the eircuit in Fig. 12. If the controlled device is digital and if it is voltage-compatible with the decoder output, direct connection to that device is possible. If heavy driving currents are required, that current can be supplied by transistor switches located at the decoder outputs. If the voltages are not directly compatible. matching can be done using optocouplers or power-driver IC's. Also solid-state relays may be used to interface the digital signals with high-voltage, high-current loads, such as 117-volt AC household appliances, or even industrial devices with larger power requirements.

#### Going farther

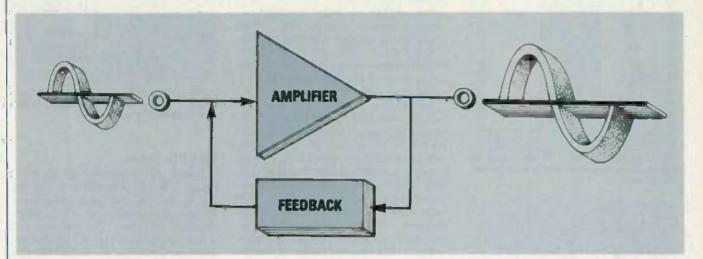
If a wireless data link is desired, any simple, single-channel radio or infrared communications link may be used. For example, a toy walkie-taikie set or a low-cost FM wireless-microphone/FM radio system may be used.

Many DTMF tone generators can be driven by logic-level signals. That allows direct control of DTMF signalling by a microprocessor or ROM eircuit. The \$2559E requires active high logic-levels at all of its row and column inputs. That means that an 8-bit signal or some type of external driving circuitry is required for digital control of the IC. Other DTMF devices are better suited to digital control. One such device is AMI's \$2579 DTMF tone generator with binary input. That device is designed so that a 4-bit digital signal can be used to encode all I6 DTMF signals.

The DTMF IC's will function with crystal frequencies other than those specified for DTMF operation. However, the frequencies that will be generated or decoded will differ from the standard DTMF ones. If a higher crystal frequency is used, all tones will be correspondingly higher in frequency; if a lower crystal frequency is used, all tones will be lower in frequency. That effect can be useful for applications such as when a private communications code is desired.

In this article we've presented some of the basics of DTMF communications. We've also presented some possible applications of that technology. For the enterprising experimenter there are countless more. Now that the cost of the required encoding and decoding IC's is so low, the only limit to their use is your own imagination.

### How to



### **Design OSCILLATOR Circuits**

Digital clock circuits using TTL IC's.

Part 6 CHIS TIME WE'LL DIS-We don't mean time-of-day clocks, but circuits that create pulse trains for synchronizing digital circuits. Digital clocks usually produce either a squarewave or a trapezoidal wave. In this article we'll discuss digital-clock circuits based on TTL

#### TTL basics

The TTL logic family was probably the first really successful family of integrated digital devices. Previous families (e.g., RTL and DTL) never really attained the widespread popularity enjoyed by TTL devices. One reason for TTL's popularity is that it uses standard input and output circuits, and standard logic levels.

A digital circuit is binary in nature: that is, it permits only two possible states. Those states, I and Ø, can be represented by the digits of the binary (base 2) number system. Those two states are often called

high and low (respectively).

Figure I shows the standard logic levels for TTL devices. The high condition is attained when the input or output voltage is greater than +2.4, but less than +5. The low condition is represented by any voltage between 0.0 and 0.8. Voltages above +5 (the grean zone) and below ground (the zap zone) must be avoided. In addition, an inappropriately connected

capacitor or inductor can also feed too much (or incorrectly polarized) voltage to TTL devices.

The members of any logic family work together because inputs and outputs can be interconnected with only a conductor-no impedance-matching or other devices are necessary. Figure 2-a shows a standard TTL output, and Fig. 2-b shows a standard TTL input. The TTL input acts

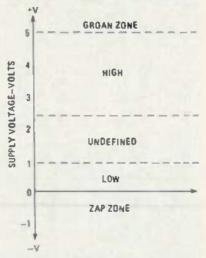


FIG. 1-VOLTAGE LEVELS OF A TTL IC determine logic state. Any voltage below 0.8 is a logical low; any voltage above 2.4 is a logical high-Signals in the grosn and zap zones may destroy a TTL device.

as a 1.6-mA current source, and the TTL output acts as a 16-mA current sink.

To interface TTL devices, all we must do is make sure that current-drive requirements are met. Those requirements are simple to calculate because of standardization. A single 1.6-mA input is said to have a "fan-in" of I, A single 16-mA output has a fan-out of 10. In other words. a standard TTL output can drive 10 standard (fan-in-of-1) devices.

There are several sub-families of TTL devices. For example, low-power TTL devices are signified by an "L" in the part number (e. g., 74L00). L-type devices have lower drive capacity than regular TTL. There is also high-speed TTL. which contains an "H" in the part number (e.g., 74H00). There is also low-power Schottky. That is probably the most commonly used type of TTL 1C; it contains 'LS" in the part number (e.g., 74LS00).

The LS type of TTL device has Schottky diodes at its inputs: those diodes are somewhat sensitive to static electricity. Therefore, it is recommended that you handle LS-series TTL devices almost as gingerly as you would handle CMOS devices. The various sub-families have differing drive capacities; consult a data book for details.

### **Using TTL**

Figure 3 shows a circuit that converts

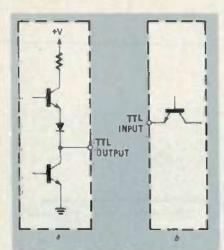


FIG. 2—STANDARD INPUT (a) and output (b) circuits make II seay to interconnect various TTL devices.




FIG. 3—A TRANSISTOH OSCILLATOR may be made TTL-compatible by following the output with a comparator.

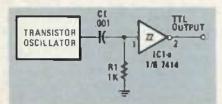


FIG. 4—A SCHMITT TRIGGER may also be used to make a translator oscillator TTL-compatible.

the output of a transistor-based Colpitts oscillator circuit to TTL levels. As we saw in Part 5, which appeared in the November issue, the feedback level in a Colpitts oscillator is set by the capacitive voltage divider composed of Cl and C2. The oscillator's frequency is set by XTALI, a piezoelectric crystal. Variable capacitor C3 allows fine control of frequency.

The output stage is an LM311 comparator. A comparator is basically a differential amplifier with too much gain. In any differential amplifier, the output voltage is a function of the difference between the two input voltages. When the input voltages are equal, the difference is zero, so the output voltage will be zero. But when those voltages differ by even a few millivolts, the output voltage will be nonzero. The gain of a typical comparator is 10,000 to 100,000, so the output will satu-

rate any time that the differential input voltage is non-zero.

In Fig. 3, the non-inverting input is grounded, so it sees a zero potential. Hence, whenever the signal applied to the inverting input (pin 3) exceeds zero volts, the output will go low.

The LM311 has what is called an "open-collector" output stage. That means that it requires a pull-up resistor (R4) in order to supply current. The 2.2K resistor shown can supply only about two mA of current at five volts, so the LM311's output is not truly TTL-compatible.

Another way to accomplish the same trick is to use a TTL IC called a Schmitt trigger. The operation of the Schmitt trigger follows this simple rule: The output will snap high when a positive-going input signal crosses a certain threshold (1.7 volts), and it will snap low when the input signal crosses a lower threshold (0.9 volts) in a negative-going direction. If the transistor oscillator shown in Fig. 3 is used to drive a Schmitt trigger, as shown in Fig. 4, the sinewave output of the oscillator will produce a train of square-waves at the output of the Schmitt trigger.

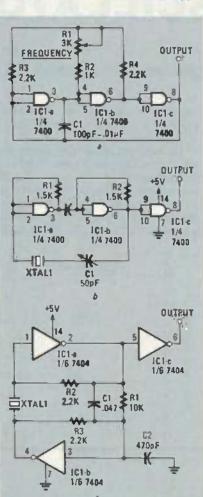


FIG. 5—AN RC OSCILLATOR (a) can be built with three gates and several discrete components. For better stability and accuracy a crystal oscillator may be used. Two popular configurations are shown in (b) and (c).

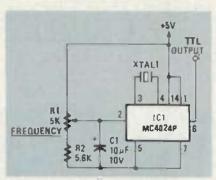


FIG. 6—A TTL-COMPATIBLE VCO requires just a crystal and a few discrete components to be a very stable oscillator.

#### Pure TTL clocks

Several TTL oscillators are shown in Figure 5. The circuits shown in Fig. 5-a and Fig. 5-b use NAND gates configured as inverters; the circuit in Fig. 5-c uses three standard inverters. The frequency at which the circuit in Fig. 5-a oscillates is determined by capacitor Cl and resistors R1 and R2. Potentiometer R1 allows you to vary the operating frequency over a small range. If only a single fixed frequency is needed for your application, replace R1 and R2 with a single fixed resistor.

One disadvantage of any RC oscillator is that its operating frequency is neither stable nor accurate. The effects of both problems can be reduced by using a piezoelectric crystal, as in Fig. 5-b and Fig. 5-c. Two of the NAND gates are used for the oscillator (ICI-a and ICI-b); the third functions as a buffer stage. Operating frequency is set by crystal XTALI, and may be varied with capacitor CI.

The circuit shown in Fig. 5-c is similar to the one shown in Fig. 5-b, and is based on TTL inverters. Again, one stage (ICI-c) is used as an output buffer, and the oscillating stages are self-biased.

### Special TTL oscillators

There are several all-in-one TTL oscillators on the market; Fig. 6 shows the diagram of a circuit based on the MC4024P dual voltage-controlled oscillator. Only one oscillator is used in that circuit. By the way, don't confuse the MC4024P with the 4000-series CMOS device called the 4024.

The center frequency of oscillation can be controlled in two ways: with a capacitor or with a crystal. For non-critical applications, a capacitor is used; it will have a value of approximately 300/f (Hz) picofarads. Potentiometer R1 gives you some control over the circuit's frequency.

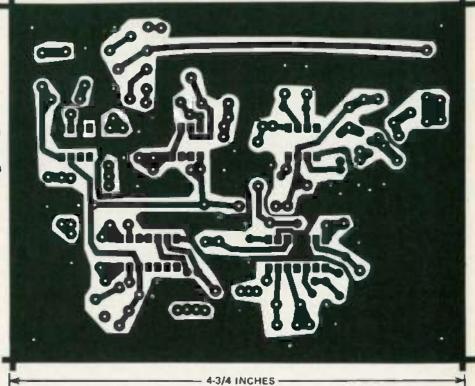
TTL clocks are easy to build and to operate, especially in applications where a great deal of frequency stability is unnecessary. In the next and final installment of this series we will examine clock circuits made from CMOS IC's.

# PC SERVICE

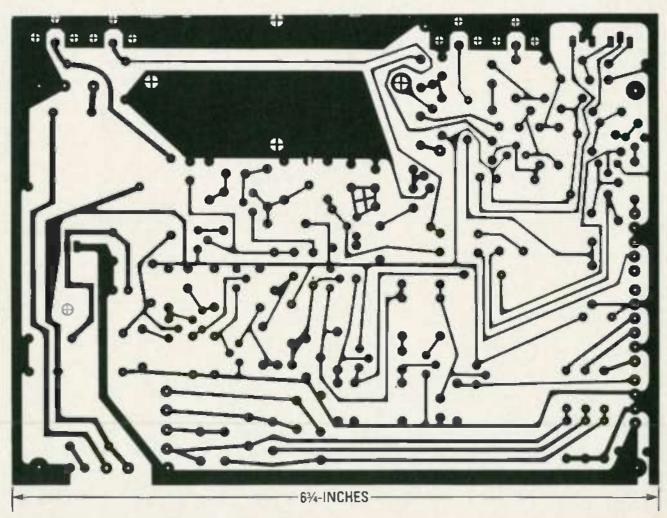
One of the most difficult tasks in building any construction project featured in Radio-Electronics is making the PC board using just the foil pattern provided with the article. Well, we're doing something about it.

We've moved all the foil patterns to this new section where they're printed by themselves, full sized, with nothing on the back side of the page. What that means for you is that the printed page can be used directly to produce PC boards!

Note: The patterns provided can be used directly only for direct positive photoresist methods.



BUILD THE SINEWAVE DESCRAMBLER using this PC pattern.



THE CLOSED CAPTION DECODER'S PC board is shown here.

# COMPUTER DIGEST

A NEW KIND OF MAGAZINE FOR ELECTRONICS PROFESSIONALS

# **ALL ABOUT INTERFACING**

Everything You Need To Know In the First Of A Two-Part Article



V-20 VS 8088

A New Battle Is Shaping Up

GERNSBACK

# CONTENTS

Vol. 3 No. 12

December 1986

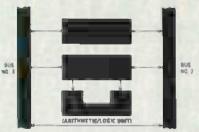
# 6 V-20 vs 8088

There's a new battle shaping up on the computer horizon. And when something new happens, we want to make sure you know about it. Marc Stern

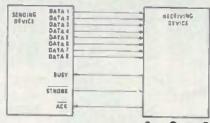
### 9 All About Interfacing

This article has been a long time in coming. No matter what you want to connect to your computer, or what you want to connect your Computer to, here, in the first of a 2-part article is all you need to know. **Jeff Holtzman** 

- 3 Editorial
- 4 Letters
- **4** Computer Products
- 5 Software Review



See Page 6



See Page 9

# ON THE COVER

If you're going to be doing ANY interfacing, you'd better start by reading the story beginning on Page 9 of this issue. Admittedly, it's a bit more involved than laying out photos and drawing the connecting lines! Most of the photos of assorted equipment around our office, were taken by Herb Friedman.

# **COMING NEXT MONTH**

Naturally, we try to pack all the information that we can into each issue. But in the January, 1987 Issue, we've really outdone ourselves. You won't want to miss the conclusion of our two-part article on interfacing, and we've got an important how-to on TVRO antenna pointing. We're finishing up with a fine piece on a five-volt RS-232. Don't miss it.



# **EDITORIAL**

# Let's standardize the "standards."

Henry Ford has to be the father of mass production, and he built this scheme on totally-interchangeable parts. The carburetor of one car could easily be switched with the carburetor of another car. And the need for standards extends well-into electronics. Every young electronics devotee knows the standard for the resistor color code. You can see them counting on their fingers, as they recite, "Bad boys...

But something began to go awry when it came to stadardizing capacitor color codes. There were decimals to be considered, and multipliers, and the result was utter confusion.

Today, in the computer field, we have the so-called "RS-232" standard. But the manufacturers do not cleave to the standard, using their own variations for their own convenience. The result is a non-standard standard, and when you say "We're using RS-232," you find people asking just which "RS-232?"

It goes even beyond that. We have assorted operating systems, beginning with MS-DOS and CP/M and a host of other proprietary systems produced by various manufacturers, that prevent a software package that works on one, from working with another The standard that seems to be emerging, is the IBM system, for almost every software manufacturer talks about "IBM

Even the simple blank disk cries for standardization. You now have a choice of "hard sectored disks," or "soft sectored disks."

Wouldn't it be nice to be able to buy a computer without having to trace down the standards to make sure that they were indeed standard? Or that your projected computer purchase would operate all the disks you now have? Sure it would.

Now I'm shopping for a videocassette recorder Top loading? Front loading? VHS? Beta? Programmable? Fast scan?-

Decisions! At day long, decisions!

Byron G. Wels Editor

Byron G. Wels

ComputerDige#1 in published monthly #8 an insert in Padio-Electronics magazine by Gernsback Publications. Inc., 500-B Bi-County Blvd., Farmingdale, N Y, 11735. Second-Class Postage Paid at New York, N.Y. and additional mailing offices. Copyright © 1986 Gernsback Publications, Inc. All rights reserved. Printed In U.S.A.

A stamped self-addressed envelope must accompany all submitted manuscripts and/or artwork or photographs if their return is desired should they be rejected. We disclaim any responsibility for the loss of damage of manuscripts and/or artwork of photographs while in our possession or otherwise.

# COMPUTER

M. Harvey Gernsback editor-in-chief, emeritus

Larry Steckler, EHF, CET: publisher & editor in chief

> Art Kleiman, editorial director Byron G. Wels, editor

Brian C. Fenton, managing editor Carl Laron,

associate editor Robert A. Young, assistant editor

Jeff Hoitzman technical editor

Teri Scaduto Wilson editorial assistant

Ruby M. Yee, production director Karen Tucker.

production advertising Robert A. W. Lowndes,

production associate Geoffrey S. Weil,

production assistant Andre Duzant,

technical illustrator Jacqueline P. Cheeseboro

circulation director Arline R. Fishman, advertising director

Computer Digest Gemsback Publications, Inc. Executive offices 500-B Bi-County Blvd.; Farmingdale, NY 11735 516-293-3000 President: Larry Steckler Vice President: Cathy Steckler

ADVERTISING SALES 516-293-3000

Larry Steckler Publisher

#### NATIONAL SALES

Joe Shere 1507 Bonnie Doone Terrace Gorona Del Mar, CA 92625 714-760-8967

# **LETTERS**

#### Too Long

I submitted an article to your magazine, and got paid for it. Thank you. That was several months ago, and it still hasn't appeared in print. What's the delay?—S.T., Orlando, FL.

Have a heartl First of all, things just take time. For example, this column will actually appear in the December Issue, but as I write these words, it's really August. The 17th, to be exact. And yes, if you look it up on a calander, it's a Sunday And right now, the magazine is all set through February. So maybe the next time we need a three-pager, and yours fits, you might get lucky.

#### Warranty

I'm confused about my computer warranty It runs for a full year, unless I open the case! Now (a) how can I add a board or do some construction if I don't open the case, and (b) how are they going to know whether or not I did?—J.T., Fresno, CA

You pays yer money and takes yer cherce. Open it up, and you automatically void the warranty. And yes, they will know, for the manufacturers usually put a dab of paint on a cover-mounting screw, or paste on a small paper patch. Break the paint or paper and you kiss your warranty goodbye. We usually suggest waiting until the warranty expires before experimenting.

### **Budding Editor?**

I'm fascinated with the publishing business and would (I think) like to get into it when I get older. What would you recommend?—A. L., Memphis, TN.

It's been extremely kind to me, and I'd suggest you start preparing the publishing business as well as yourself, by submitting articles on a freelance basis. This will help you learn to write, and will start getting your name around.

# Expensive?

I've been pricing furniture (desks/tables) for my computer equipment. Now why is that stuff so expensive?—S.K., Reno, NV.

It doesn't have to be. Your local lumber yard can sell you a sheet of 4 x 8 plywood, finished one side and ¾-inch thick at a very low price. For another couple of bucks they'll cut 30-inches off one end and run another cut 30-inches down the length of the remainder. That will give you two handsome table tops, ready-to-finish and enough wood to make legs with!

# **COMPUTER PRODUCTS**

For more details use the free information card inside the back cover

### VOICE-RECOGNITION SYSTEM, the

Voice Master, is a half-card expansion board with resident program that recognizes hundreds of words. It is designed for the IBM-PC, XT, AT and compatible



CIRCLE 27 ON FREE INFORMATION CARD

personal computers. Versions are currently available for Commodore, Apple II series, and Atari 8-bit microcomputers.

The Voice Master has a suggested retail price of \$129.95, which includes half-card circuit board, microphone headset, and

resident system software.—Covox, Inc., 675-D Conger St., Eugene, OR 97402.


# SYNCHRONOUS MODEM

The model 91 is designed to function point-to-point or in a multi-polled network. Multi-dropped operation 1s achieved by using a daisy-chained approach to system wiring, in which each model 91 regenerates each signal before passing it on in the link. That process of incorporating signal repeaters results in extremely-high data reliability, especially at long distances. At 19,200 baud, the model 91 will support link distances of one mile.

The opto-Isolation feature assures that devices connected to the model 91 are electrically isolated from each other, thereby eliminating problems associated with potential differences between grounds.

The model 91 provides full duplex synchronous serial data communica-

tion from 150 to 19,200 baud using frequency modulation. Transmission of a self-clocking FM signal on a balanced



CIRCLE 28 ON FREE INFORMATION CARD

opto-isolated current-loop allows transfer of clocking information as well as data. The model 91 can also be linked to establish a full-duplex bus network between host and a number of remote terminals. It is priced at \$250.00—Telebyte Technology, Inc., 270 Pulaski Road, Greenlawn, NY 11740.

# SOFTWARE REVIEW

# That's right! A print shop in your computer.

Judging by its use, The Print Shop is probably the best-selling program. The program is used by schools, supermarkets, shops, even used-car dealers (and you know they're fussy about advertising).

For all its popularity, The Print Shop isn't a word processor, a spread sheet, time-manager or CAD/CAM. It's a signmaker. Using pin-feed paper it makes 8½ × 11 inch signs, greeting cards from folded 8-1/2 × 11 inch paper, letterheads, and banners; which can be used as advertising flyers, bookplates, report covers, award certificates, even abstract printed designs.

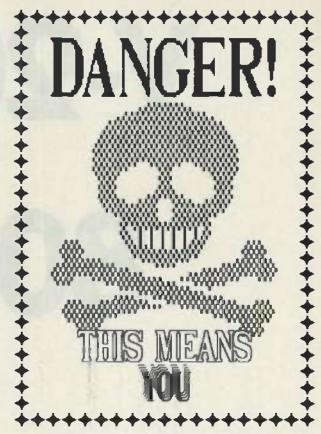
The program has an assortment of type styles in three formats (solid, outline and three-dimensional), borders, graphic characters and symbols, even abstract patterns. Each type style is its own size, each can be stretched to a proportional guant size. (The Commodore version has eight upper case fonts, nine border styles, and 60 graphics. The IBM version has twelve type styles in upper and lower case, sixteen borders, and 119 graphics.)

The user can integrate any type style with any border and any graphic, or any print function can be left out so the paper can be run through for a second or third printing, or run through to add conventional text from a word processor. When set to print greeting cards, all type, graphics and borders are reduced to the appropriate size and the printing is automatically rotated 180° so that everything comes out right side up when the paper is folded into a card.

Because the program was intended for children (if adults ever give them a chance to use it), it is menudriven by cursor movement: the user steps the cursor to the desired mode and then hits return. Each menu, except for graphics selection, shows the available and selected border and type styles. (The IBM version also shows the available and selected graphics.)

Special screens let the user select a small, medium or large graphic, built-in or custom graphic layouts, and line and page type-setting. The screen shows the possible graphic locations depending on the user's size selection (the graphics cannot overlap), and the allowable characters per line for each type and size type. If you select GIANT size and the characters won't fit the available space the screen shows what will fit, along with left, center or right positioning normal, reverse or 3-D type on a per line basis, and automatic top-to-bottom centering, if desired.

The program is goof-proof, and you can step back through each function one at a time and change only



what you want to change without losing all your work. For example, if after completing a sign you decide to change the border, say from stars to hearts, you step back through the composing, type selection, and graphics until you come to the border menu. You then change the border and step forward through graphics and type without affecting anything other than the border selection. You can even step back and change the position of a single line of type, or its outline, or even erase a line or characters (there is a built-in editor). What you can't do is mix type styles or graphics. The only variation on this rule is the IBM version, which permits the type to be upper or lower case on a per-line basis; that is, the line must be all upper case or all lower case.

The Print Shop has a graphics editor that lets you create your own graphics. In the Commodore version, the user-generated graphics can be saved to disk, but that's all that can be saved. In the IBM version the graphics and any sign, card, stationary or banner design can be saved to disk.

Each version supports a selection of printers, which is listed on the back of the box. If your printer isn't listed assume the program will not work.

The Print Shop is supplied on disk and requires at least one disk drive. It comes with a supply of heavyweight pinfeed paper and greeting card envelopes. Additional multi-Color supplies and disk volumes of additional graphics characters are available. The Print Shop is heavily discounted: It sells for \$19.95 to \$59.95 depending on the version and the dealer.—Broderbund Software, 17 Paul Drive, San Rafael, CA. 94903-2101.

# V-20 vs 8088

# Is there a direction change in the offing?

#### MARC STERN

■The way to stay afloat in the microcomputer world is IBM emulation, as it is accepted by big business, professionals, and home users

Many manufacturers, having first tried to go their own ways found that crowds weren't flocking to their doors for solutions. The crowds were still heading toward IBM. Those firms that were able to switch have survived, while those that haven't are no longer active in the microcomputer market.

The ultimate in emulation would be a microprocessor that not only emulates, but surpasses that used in the IBM Personal Computer series.

Such a microprocessor is the Nippon Electric Co.'s (NEC) V20/30 series. It not only emulates the 40 pin Intel 8086/8088 series, used in the IBM PC and close compatibles, but it betters that series by using less power (300 mW versus 1.7 W) and operates about 20 percent faster than the IBM version.

The only way you can differentiate between the two, is the NEC stamp on the microprocessor chip, and the "V" designation.

The V20/30 series has an added mode, 8080 emulation. This gives CP/M users an out because CP/M was written to work in a Z80/8080 environment. With an emulator the V-20 will function effectively as an 8080. So those CP/M programs which may have been threatened with obsolesence by the 8086/8088 series and PC/MS-DOS will gain a new life and users will be able to retain their investment in software.

#### A closer look

The V20 and V30 are equivalent to the 8088 and 8086, respectively. Like the 8088, the V20 is an 8/16 microprocessor. It has an 8-bit data bus, but a 16-bit internal architecture. The marketing departments of various microcomputer manufacturers like to call this type of microprocessor a 16-bit device, but, it really isn't.

The true 16-bit device is the 8086. It has a 16-bit architecture, and also a 16-bit data bus. It is faster than the 8088 in realtime number crunching. The V30 is the

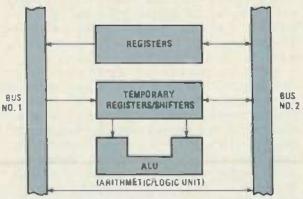


Fig. 1: A DUAL INTERNAL BUS helps increase the performance level of the V20/V30 series. The 8086/8088 family has a single internal bus and must suspend information processing as it moves source and destination data back and forth. The V20/V30 can move this data simultaneously.

functional equivalent to this device.

Both microprocessors are available in 5 and 8 MHz versions and they are CMOS devices. While both microprocessor series are functionally equivalent, the V20/30 series uses 600 percent less power to handle the same jobs. For a system that is struggling at the razor edge of its power supply the lower demands of the NEC device can make a difference.

Not only are the V20/30 chips power misers in their active mode, they offer a standby mode where their power consumption drops from 300 mW to 30 mW which means these devices can be used in standard desktop machines, and they can be used in briefcase or lap-top microcomputers.

The advantages seem to be with the V20/30, because the V20/30 series is much newer than the 8086/8088 family. Because it was designed recently, NEC has taken advantage of Very Large-Scale Integration and gate array technology, as well as advances in CMOS technology to produce this capable chip. The 8086/8088 series was designed in the mid-1970s and its age is beginning to show.

Another result of the age difference is the V20/30's dual internal bus (See Fig. 1), which compares with the single internal bus of the 8086/8088 family. This can effectively increase the speed specifications of the V20/V30 because destination and source data can move along the data bus at the same time in two directions.

Data are taken into the registers in preparation for processing and the data are sent to the temporary storage registers and shifters. At this point, the data goes to the arithmetic-logic unit (ALU) for processing and then to either bus, depending on whether the information is source or destination. Data can pass from the registers back to the second bus.

Moving in parallel, the microprocessor is freed of of wait states generated by having to free alternate cycles on the data bus for 16- bit source data and then destination data. Picture a single freeway lane trying to accommodate traffic in both directions during rush hour. This applies to the execution time of the 80886/8088 family. (We're talking about a difference of microseconds and the user won't notice the difference in speedup unless the application crunches a lot of numbers and must constantly fetch and latch the numeric data.)

Another change in the architecture of the V20/V30 is the substitution of hardware address calculations for the software (microcode) and hardware address calculation of the 8086/8088 series. The V20/30 series includes a hardware section which performs address calculations from 2.6 to 6 times faster than the 8086/8088. Where it takes the 8086/8088 from five to 12. clock cycles to perform address calculations, the V20/ V30 performs them in two. Address calculation, then, is also transparent to applications, which means that a developer only has to be concerned with a standard set of addresses for a particular device, rather than having to worry about both hardware and software. addressing.

Another performance enhancement that is unique to

the V20/V30 is its prefetch pointer. (See Fig. 2)

Working with the instruction pointer, the prefetch pointer speeds things by moving to the next instruction and points to it as the microprocessor works through a program. A movable pointer, the prefetch jumps to the next instruction no matter how far it is from the instruction pointer. This enhances performance because the next instruction is always available for the micro.

The V20/V30 begins with performance advantages that the 8086/8088 series doesn't have. These advantages wouldn't make much difference if the V20/ V30 wasn't compatible with the 8086/8088 family, which it is.

When it was developed, this series was modeled on and implemented the instruction set of the 80186/80188, a more powerful and later version of the 8086/8088 family. The differences were in the level of integration of such functions as the timer and interrupt controller, which are on-chip functions on the 80186/80188 series. The instruction set is enhanced with new instructions which add power and flexibility, but without sacrificing compatibility. There's no loss of compatibility as the complete instruction set of the 8086/8088 series is supported, as well as the additional code.

#### Speed improvement

While the specifications indicate a potential speed increase, it doesn't work out that way in practice. The V20/V30 series gives a user about a 20 percent increase in performance. Independent testing has confirmed this. The increase in speed is noticeable in processorintensive applications where the microprocessor must constantly issue fetch commands for new instructions. The same testing has confirmed that input-output intensive applications, such as word-processing or telecommunications won't benefit that much from the new microprocessor because the system is constantly waiting for keyboard or communications port input.

You might be wondering why the speed differential exists. The microprocessor is busy doing other thingsadding, subtracting, looping—while it is handling specific data addressing and calculation. Because it is. its resources are being spread through the system and they can't all be brought to bear for the ultimate speed increase.

Clock speed also seems to enter the picture. Running

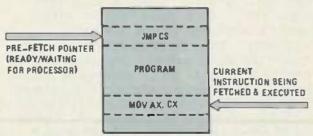
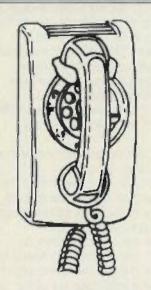


FIG. 2: THE PREFETCH POINTER speeds up processing in the V20/V30 series by moving directly to the next instruction to be executed by the microcprocessor. This speeds things up because the micro always has the next instruction ready for its instruction pointer, which doesn't have to move around as much.

# **R-E Computer Admart**

Rates: Ads are 2½" × 2½". One insertion \$825. Six insertions \$800 each. Twelve insertions \$775, each. Closing date same as regular rate card. Send order with remittance to Computer Admart, Radio Electronics Magazine, 500-B Bi-County Blvd., Farmingdale, NY 11735. Direct telephone inquiries to Arline Fishman, area code-516-293-3000. Only 100% Computer ads are accepted for this Admart.



# AND RESERVE YOUR SPACE

- 6 × rate \$800 00 per each insertion.
- Reaches 239,312 readers.
- Fast reader service cycle.
- Short lead time for the placement of ads.

Call 516-293-3000 to reserve space. Ask for Arline Fishman. Limited number of pages available. Mail materials to:
Computer Admart, RADIO-ELECTRONICS, 500-B Bi-County Blvd., Farmingdale, NY 11735.

I	ICs PROMPT DELIVERY!!!					
	OUTSE	DE CHLAHOMA NO 5	ALES TAX			
ORBYN WOTHERBOARD KUTS: Zerwin 1988. H PÇIST, Compleq Portuble & Puny hy Verba	1Mbit 4464 41256 41256 4128 4164 27512 27C256 27256 27128 27C64 2764	DYNAMIC RAM 1000fut 100 ns 64K4 150 ns 256Kril 150 ns 256Kril 150 ns 256Kril 150 ns 128fur 150 ns 64Kril 150 ns 64Kril 150 ns EPROM 64Kril 250 ns 32Kril 250 ns 35Kril 250 ns	\$40.00 4.20 4.65 3.40 2.75 4.99 1.35	24 tuny 8545.00 VIO 6487 512.00		
543 545	43256L	-12 32K±8 120 ns	\$27.00 3.10	ě		
OPE	461 DAYS	7 mg m SHEW	A FED-EX ON S	At		
SAT O MOLA PED-60 PLOID To GO A St. F-Sa	DPENGL DAYS 7 200 9 M SERVIA FED-EX ON SAY SCHOOL OF THE SERVICE STATE OF THE SERVICE STATE SERVICE STATE SERVICE STATE SERVICE SERVICE STATE SERVICE STATE SERVICE SE					

CIRCLE 61 ON FREE INFORMATION CARD

# COMPUTER MUSIC PROJECTS



BP173—Computer Music Projects shows how to use your home computer toproduce electronic music. Many circuits. Mostly jargon free. Send \$6.95 plus \$1.75 shipping to ELECTRONIC TECHNOLDGY TODAY INC., PO Box 240, Massapequa Park, New York 11762-0240.

# GETTING THE MOST FROM YOUR PRINTER



BP181—It is probable that 80% of dot-matrix printer users only ever use 20% of the features offered by their printers. This book will help you unlock the special features and capabilities that you probably don't even know exist. To order your copy send \$6.95 plus \$1.50 for shipping in the U.S. to Electronic Technology Today Inc., P.O. Box 240, Massapequa Park, NY 11762-0240.

# A Z-80 WORKSHOP MANUAL

BP112—Starting with a review of computer principles, this book describes typical machine-code instructions followed by a detailed description of the Z-80 instruction set. Assembly language program-



ming is also discussed with examples. Z-80 hex machine-code and assembler instructions are given in tabular form, along with in-our connections for the Z-80 and te associated devices....Order your copy from Electronic Technology Today Inc., PO 80x 240, Massapequa Park, NY 11762. Price is \$6.95 plus \$1.00 for shipping.

a standard IBM Personal Computer or close compatible at its standard 4.7 MHz imposes timing and performance constraints on its 8088 processor. Reports circulated in the IBM user community for years of hyper-speed functionality brought about simply by changing the clock Chip from 4.7 MHz to 8 MHz, at which the 8088 is easily capable of operating.

Although the V20 is a capable performer, when you run standard IBM applications or languages that are meant to operate at 4.7 MHz, you're imposing the same fetters on microprocessor performance that you have on the IBM's 8088 and performance of the system will be degraded, even though you are using the V20/V30. The 20 percent speed increase seems reasonable in light of this input.

Some users have complained about the speed shortfall and have questioned the capability of the V20/V30. But, those users have come to expect too much. It's one of the oldest marketing ploys in the

microcomputer world, the specifications game, where the specifications are fantastic, but the performance doesn't match

The solution, if you're considering the V20/V30, is knowledge. If you realize that the speeds won't be superfast, but will be modestly improved, then you'll get what you expect from the \$25 to \$30 V20/V30 chip.

Even a 20 percent performance increase is welcomed in some applications.

Finally, temperature and power usage are also important considerations and this is an area where the V20/V30 shines. It generates a lot less heat and uses manifestly less power than the 8088 and because it does it proves a blessing for a system overtaxed by the number of add-in cards and devices that may be on the motherboard because there's less heat and power consumption for the system box to contend with.

# ALL ABOUT INTERFACING PART I

All you need to know about microcomputer interfacing

#### Jeff Holtzman

Connecting peripheral devices such as printers, modems, and plotters to personal computers can be confusing. Many books dealing with the subject concentrate on connecting specific computers to specific peripherals.

We cannot guarantee that by absorbing the information presented here you will able to connect any computer to any peripheral device. Designers and manufacturers in the microcomputer world do their best to avoid any efforts at following standards.

What you will learn are the basic principles of both parallel and senes interfaces, with hints on how to get two pieces of equipment talking to each other. As Count Basie used to say, let's try it "just one more

### Serial versus parallel

Most microcomputers move data to and from peripheral devices in eight-bit bytes. There are two methods of moving a byte from one location to another. We can send all eight bits at once, or we can send one bit at a time. The one-bit-at-a-time approach is called serial data transmission, and the all-at-once approach is called parallel data transmission. Neither is better; each has advantages and disadvantages that must be weighed for each application.

If we send one bit at a time, we can get by with as few as two lines (signal and ground) if we only need one way communication, or three lines, if we need communications to and from a peripheral device. We'll talk about that later. But now, consider that for parallel transmission, we're going to need eight separate signal lines, plus a ground, and another one or two for synchronizing things so data won't be lost

One advantage of parallel transmission is, since all bits are sent at once, transmission may occur at a higher speed than serial transmission. Also, the parallel circuitry is simpler and less expensive than serial circuitry. But the connecting cables are more expensive than serial cables, and there is less standardization of parallel connectors than senal connectors.

In another example, disk drives have (special) parallel interfaces that let them to take advantage of the speed advantage of the parallel approach. Some laboratory equipment and some low cost personal computers communicate with disk drives over (special) serial interfaces, but that is the exception.

Plotters and graphics printers usually operate with

parallel interfaces. The time to send—serially—the large amounts of data they require would be excessive.

### Parallel transmission

The minimum parallel interface consists of ten signal lines and a ground. Frequently each active (nonground) line of a parallel interface is twisted together with-or run close by-a ground line. That provides immunity to electrical interference, and is one reason parallel cables often have so many leads.

Of the active lines, eight are for data, one is a strong line, which indicates to the receiving device that it should take the data present on the data lines, one is a Busy signal, which goes high to indicate that the receiving device is busy, and not to transmit any more data until it goes low, and the final signal is called ACK. which is (usually) a short, negative-going pulse from the receiving device that indicates the data has been accepted properly A simple parallel interface might be wired as shown in Fig. 1. Note that the twisted-pair grounds are not shown. Note also that the Busy and ACK lines come from the peripheral device, and that the STROBE line goes to it.

The normal sequence for sending a byte of data over such an interface is as follows. Refer to the timing diagram in Fig. 2. The character in that figure is the letter "U," which has an ASCII value of 55.

The computer monitors the Busy line, waiting for the peripheral device to OK sending data. After the Busy lines goes low, the computer places its data on the eight data lines and pulses the STROBE line. That informs the peripheral device to grab the data. After it has taken the data, it pulses the ACK line, and turns the Busy

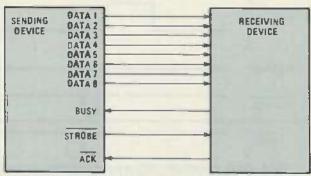


FIG. 1-EACH ACTIVE SIGNAL may have a ground, implemented as a twisted pair, as a shield, or as a nearby wire in a multi-conductor ribbon cable.

line on, if necessary, while processing that byte of data. When it finishes doing that, the Busy line goes low, and the process may be repeated. If you are interested in how fast a parallel device can accept data, try connecting an oscilloscope to the STROBE line of your computer.

The highest bit, bit 8, is low. ASCII encoded data requires seven bits, so the eighth bit may be ignored or used for other purposes. Some word processing programs use the eighth bit to mark end of words, and in data communications, the eighth bit is often used to indicate the parity of a character.

Parity indicates how many of the tower seven bits of a character are "on" (high). Our "LI" has four "on" bits, and four is an even number. If our transmitting device were set up for even parity, bit eight of the "U" would be low, since the character already has four bits. If our transmitter were set up for odd parity, bit eight of the "U" would be high, in order to make a total of 5 "on" bits. A transmitted "V" (ASCII 56, decimal 96) would cause the opposite parity values.

Panty is used for error checking. When a device using panty checking receives a character with incorrect parity, it signals the driving software that an error has

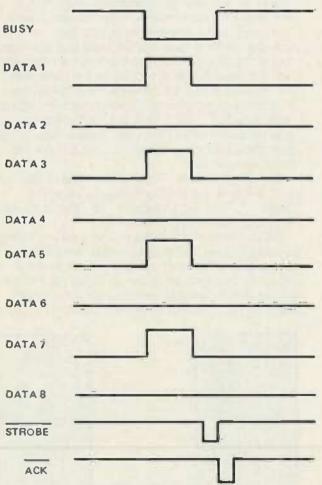


FIG. 2—DATA TRANSMISSION in a parallel interface begins with the Busy line going low. Data bits may be sent, followed by a smoose signal. Receipt of the character is acknowledged by sending the ACK line low. The character "U" is shown here.

occurred, which might then cause a request for the data to be re-transmitted. The most common circuitry allows parity to be set for odd, even, mark, space, or no parity. We have discussed the first two; mark and space simply force bit 8 high or low, respectively; and no parity simply ignores bit 8. Unless you have a specific reason not to do so, choose the latter when setting up your equipment. Otherwise only seven bits of each byte will carry useful data.

The transmission process outlined could be applied to any parallel interface: one linking a computer and a printer, a computer and a laboratory instrument, a computer and another computer, etc. However, a typical parallel printer interface will have a number of additional signal lines, as shown in Fig. 3.

The paper end signal indicates when the printer is out of paper. The select line is generally high when the printer is "on-line"—that is, ready to receive data, and low when the ON-LINE switch has been pressed by the operator. The indicates signal is a reset line that will force the printer into some well-defined (by each particular printer manufacturer!) state. Finally, the fault line goes high when the printer is off-line, when it is out of paper or ribbon, or if some sort of transmission error has occurred.

It is important to understand that not every printer will have all of those signals, and some printers may have additional signals (such as a low-current +5-volt source for powering peripheral devices such as a serial to parallel interface). It is also important to understand that little—if any—microcomputer software makes much use of any of the warning signals shown in Fig. 3. Usually, a printer suffering from a paper-out condition will cause the computer to lock up because the printer sends both the Busy and Paper End signals low, but software usually pays attention only to the Busy line. So your word-processing program might know that the printer is "busy" but not the reason for it.

A serial interface transmits bits of data one after the other. But not at random. When data is transmitted over a line conforming to the RS-232 standard, there are no timing restrictions on when individual bytes of data may be sent. However, each bit of a particular byte must be transmitted with strict attention to timing. Baud Rate refers to the speed at which transmission occurs, but not in a glib way.

#### Baud rate

www.americanradiohistory.comm

First, let's define Baud Rate as the number of bits that may be transmitted per second. A Baud Rate of 300 means that 300 bits may be transmitted per second. That doesn't mean that 300 bits will necessarily be transmitted every second, though that's possible.

The term baud rate refers to the spacing between each bit of a single character, not the speed at which complete characters are transmitted. The way to find the time between each bit is take the inverse of the Baud Rate:

# TC (sec) = 1 / Baud Rate

To find the time it takes to transmit a complete character, multiply TC by the number of bits per character

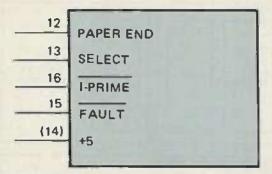


FIG. 3—ADDITIONAL SIGNALS in a parallel interface. These signals are frequently unused by software.

In a 300 baud system, the amount of time from the start of one bit to the start of the next is 1/300, or 3.33 msec. To determine the amount of time a character takes, multiply the number of bits per character by 3.33. How many bits does a character have? In the microcomputer world of the 1980s, the correct answer is usually eight. There are exceptions

An 8-bit character is going to be 10 or 11 bits longly Every character has a start bit, and one or more stop bits. Most equipment operates with one stop bit; older equipment used two stop bits to give slow machines a little bit (no pun intended) of "recovery" time.

Transmission of a character begins with a start bit. The data bits follow (usually eight, but not always), and then one or two stop bits. Figure 4 shows the transmission of the "U" character with 1 start bit, 1 stop bit and 8 data bits. Note the time "t" between each bit; that is the value 1/Baud rate

If our 8-bit character has one start and one stop bit, that is a total of 10 bits. So the time to transmit one character at 300 baud is 10 \* 3.33 = 33.3 msec.

How many characters can be transmitted in one second, if it takes 33.3 msec to transmit one character? Using a little algebra, we see that

1char Xchars -----0.0333sec 1.0sec

So X = 1\*1/.0333 = 30 chars/sec. We could have arrived at the same answer without the algebra—but doing it the hard way taught us something. Divide the baud rate by the number of bits per character in our case, and in most you're likely to encounter, just divide

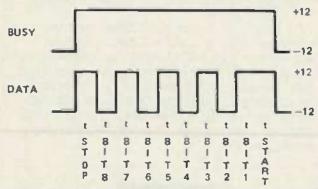


FIG. 4—SERIAL TRANSMISSION of data also begins with the Busy line going low. A "U" is being transmitted here. Note the time "t" between each bit.

the baud rate by ten.

## 300 / 10 = 30 chars/sec.

What is the character/second rate of a 110-baud transmission?

If you came up with 11, you jumped the gun. You can't really answer the question without knowing the number of bits per character. We picked 110 baud because the old Teletype machines used that as their baud rate. And they used two stop bits—so the TTY has 11 bits/char, and 110/11 = 10 chars/sec.

Here's another trick question: If characters are coming over a transmission line at 300 band, does that mean that 30 characters come through every second? It doesn't, and that brings us to our next topic.

#### Transmission rate

Transmission rate may be defined as the number of characters flowing over a communications line per unit of time. The most important thing to realize is that there is no relationship between baud rate and transmission rate! You might have one computer dumping data at 300 Baud and another at 9600 Baud, and the latter might have a lower transmission rate than the former How could that happen?

The 300 baud machine might be dumping 30 characters every second, the 9600 baud machine might only send a character once every 30 minutes. Remember a transmission rate of 300 Baud guarantees only that there will be a delay of 3.33 msec between each bit of a character.

That example illustrates the point. Higher baud rates aren't necessarily better. You could attach circuitry (such as a "printer buffer") to a 110-baud Teletype. machine that would enable your computer to dump characters at 9600 baud. The TTY will be unable to print at the rate of 960 characters/second, so as soon as the buffer memory inside your interface filled up, your effective transmission rate would fall from the baud rate to near the actual printing speed of the TTY.

Adding a high-speed interface to a slow piece of equipment may still be an advantage. If the buffer memory could hold a fairly large number of characters, your computer might dump an entire document at high speed and go on to do something else while the buffer outputs data at a rate the printer can handle.

If you attach a buffer memory to your printer (or MODEM, for that matter), make sure you get a buffer with enough memory to make it cost effective. If you mostly print double-spaced documents under about 25 pages, a 64K buffer should suffice. But with documents much longer than that, or with graphics dumps, you'll run up against the same problem. Once the buffer's memory is filled, transmission rate will

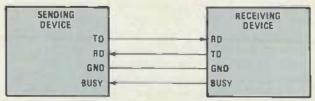


FIG. 5-RS-232 INTERFACES are commonly wired with only the signals shown here.

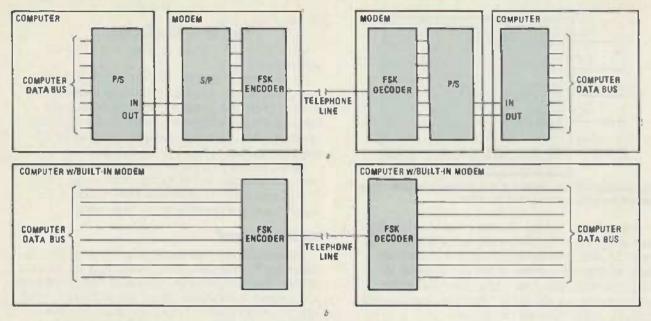


FIG. 6—TWO COMPUTERS connected via external MODEM's over the telephone lines are shown at a, and at b the computers are linked by internal MODEMs.

decrease drastically.

A practical RS-232 interface would appear as in Fig. 5. There are two data lines, a ground, and, like the parallel interface shown in Fig. 1, a Busy line. There is no strobe line, as the start bit informs the receiving device that more is on the way. Neither is there an ACK. The BUSY line may perform the same function as in a parallel interface, as shown in fig. 4, but there are other ways of indicating a busy condition.

#### Controlling transmission rate

Often we are unable to allow a computer to spew forth data at a transmission rate equal (or close to) the maximum value allowed by the baud rate—30 chars/ sec, in the 300-baud system discussed here. The hardware on the receiving end must have a way of telling the transmitter "Hey-wait! I can't accept any more data right now."

There are two ways of doing that: With hardware and with software. With software we require two communication lines: One allowing data to flow from the transmitter to the receiver, and another allowing data to flow from the receiver to the transmitter.

What happens is that the transmitter sends data as fast as it can, while monitoring the line from the receiver for a special "wait" character that tells the transmitter not to send any more data. After receiving the "wait" character, the transmitter stops until it receives a "continue" character from the receiver. There are several such "protocols" in common use; you may have heard of ETX/ACK or X-OFF/X-ON. The first member of each pair simply represents the "wait" character, and the other, the "continue" character.

With hardware, a busy condition can be shown simply by the polarity of a signal line (high or low); the opposite polarity represents the "continue" condition. For example, low represents "Busy," high represents "continue."

Note that neither the hardware nor the software method is better than the other; each was developed to solve different problems. The software protocols for use with MODEMs and remotely operated printers where single-line-communication links are a part of the system. A seismographic sensing unit might be located in a remote location, would be linked to a printer in a geological survey office by MODEM. A signal in addition to the transmit data and receive data lines that would distinguish between "wait" and "continue" conditions is hard to implement, modern printers let you choose between software and hardware solutions, or both.

Historically, MODEMs were serial-in serial-out devices, as shown in Fig. 6a. There we see two computers connected through MODEMs via telephone lines. Each computer has a device labeled "P/S Converter," and each MODEM has a device labeled "S/ P Converter." That is the same device, and is called a UART (Universal Asynchronous Receiver Transmitter). Another device inside the MODEM (called an FSK, for Frequency Shift Keying encoder) converts the parallel binary data into audio tones that can be transmitted over telephone lines.

It is becoming common for MODEMs to be built right in the computer: some MODEMs are built on plug-in cards. Such MODEMs give cost advantages, as shown in Fig. 6b: external packaging can be eliminated, as can the power supply, two UARTs, and associated circuitry. But a stand-alone MODEM can be used with any computer, printer or other device with appropriate interfaces, whereas plug-in cards are limited to one specific machine.

> To be continued in next month's issue

# **ANNUAL INDEX**

# Radio-Electronics Volume 57

# and

# COMPUTER DIGEST Volume 3

Abbreviations: (AR)Antique Radio; (ARE) Ask Radio-Electronics; (C)Construction; (CD)ComputerDigest; (COMC)Communications Corner; (COMPC)Computer Corner; (D)Department; (DB)Drawing Board; (DN)Designers Notebook; (E)Editorial; (ER)Equipment Report; (LTR)Letter; (NI)New Ideas; (R)Robotics; (SC)Service Clinic; (SQ)Service Questions; (SDSS)State Of Solid State; (STV)Satellite TV

A	
Admiral	
(SQ)	Jan 109
Aircraft Radio on the FM Band (ARE)	Jul 8
Alarm	
Burgler, Phony (C)(Pongenburger)	Sep 44
Florid (NI)(Cook)	Apr 100 Apr 106
Temperature, IC (SOSS)	Apr 106
All About	
Frequency Counters (Martin)	Apr 69 May 71
Grantational Waves? (Hodowanec)	Apr 53
Transator Switches (Cabili)	Feb 83
Amateur Packet Switching (COMMC)	Jul 89
Amplifier (see listing under STEREO; a	ISO see RADIO)
Analog (Belay Lines (Merston)	Oct 67
Antenna (see fisting under FIADIO)	
Antique Radios (DYFitch) Jan 9	7, Feb 106, Mar 86.
Apri	12, May 85, Jun 80, 16, Aug 76, Sep 88, 94, Nov 76, Dec 84
Jul I	6. Aug 76. Sep 88.
Oct	94. Nov 75. Dec 84
Automatic Tuners	Jun 80
Back to the Present	Apr 92 Jan 97
Battery-Powered Cabinets	Oct 82
Contributions by Harris and SWL's	May 85
Early Radio History Letters From our Readers	Feb 108, Mar 86
Letters From our Readers	Dec 84
Hestoring AU-UU Hactors	Nov 76
Speakers and Headphones	Sep 84
Test Equipment Trimming AM Auto Darke	Aug 77 Sep 12
Manual Street Services Lines and Company	OWP IN
funition "Event" and AVC	Jul 86
Trimming AM Auto Racio Tuning "Eyes" and AVC Aut R-F (D)	Jul 86 22. Feb 12. Mar 8.
Ask R-€ (D) Jan	22, Feb 12, Mar 8. ADF 6,Mey 6,Jun 6,
Ask R-€ (D) Jan	22, Feb 12, Mar 8. ADF 6,Mey 6,Jun 6,
Ask R-E (D) Jan	n 22, Feb 12, Mar 8. Apr 6.May 6.Jun 6. Jul 8.Aug 6.Sep 12, 14, Nov 23, Dec 20
Axk R-E (D) Jan Antral Radio on the FM Band	n 22, Feb 12, Mar 8. Apr 6.May 6.Jun 6. Jul 6.Aug 6.Sep 12, 14, Nov 23, Dec 20 Jul 8
Ask R-E (0) Jer  Aircraft Radio on the FM Band Audio Distortion Meter	n 22, Feb 12, Mar 8. Apr 6.May 6.Jun 6. Jul 8.Aug 8.Sep 12, 14, Nov 23, Dec 20 Jul 8 Jul 10
Ask R-E (D) Jan Oct Aircraft Radio on the FM Band Audio Distortion Meter Balun for TV Phombic	1 22, Feb 12, Mar 8. Apr 6.May 6.Jun 6. Jul 8,Aug 8.Sep 12, 14, Nov 23, Dec 20 Jul 8 Jul 10 Aug 8. Oct 16
Ask R-E (0)  Aircraft Radio on the FM Band Audio Dissortion Meter Balten for TV Phombic Batten, Dual Auto	n 22, Feb 12, Mar 8. Apr 6.May 8.Jun 6. Jul 8.Aug 8.Sep 12, 14, Nov 23, Dec 20 Jul 8 Jul 10 Aug 8. Oct 16 Nov 24
Ask R-E (0)  Aircraft Radio on the FM Band Audio Distortion Meter Ballan for TV Phorable Betteny Duat Auto Building a Joystick Composite Video from RGB input	n 22, Feb 12, Mar 8, Apr 6,May 8,Jun 8, Jul 8,Aug 8,Sep 12, 14, Nov 23, Dec 20 Jul 8, Jul 10 Aug 8, Oct 10 Nov 24 Feb 12 Aug 8
Ask R-E (0)  Ask R-E (0)  Oct  Ascraft Radio on the FM Band Audio Dissortion Meter Balten for TV Phomble Batten, Dual Auto Building a Joystick Composite Video from RGB input Electric Locks	1 22, Feb 12, Mar 8, Apr 6, May 8, Jun 6, Jul 8, Aug 8, Sep 12, 14, 90v 23, Dec 20 Jul 10 Aug 8, Oct 16 Nov 26 Feb 12 Aug 8 Mar 10
Ask R-E (0)  Aircraft Radio on the FM Band Audio Dissortion Meter Batteny Dual Auto Building a Joyetick Composite Video from RGB input Electric Locks Fluorescent Lights	n 22, Feb 12, Mar 8, Apr 6, May 6, Jun 6, Jul 4, Aug 8, Sep 12, 14, Nov 23, Dec 20 Jul 8 Jul 10 Aug 8, Oct 16 Nov 24 Feb 12 Aug 8 Mar 10 Sep 12
Ask R-E (D)  Aircraft Radio on the FM Band Audio Distortion Meter Balum for TV Phomble Batten, Duai Auto Building a Joyatick Composete Video from RGB input Electric Locks Fluorescent Lights FM Notch Filter	1 22, Feb 12, Mar 8, Apr 6, May 6, Jun 6, Jul 6, Aug 8, Sep 12, 14, Hov 23, Dec 20 Jul 8 Jul 10 Aug 8, Oct 16 Nov 24 Feb 12 Aug 8 Mar 10 Sep 12 Apr 14
Ask R-E (0)  Ask R-E (0)  Ask R-E (0)  Ask R-E (0)  Audio Distortion Meter Balten for TV Phomble Batteny Duat Auto Building a Joystick Composite Video from RGB input Electho Locks Fluorescent Lights FM Notch Filter Frequency and Period	1 22, Feb 12, Mar 8, Apr 6, May 6, Jun 6, Jul 6, Aug 8, Sep 12, 14, Hov 23, Dec 20 Jul 8 Jul 10 Aug 8, Oct 16 Nov 26 Feb 12 Aug 8 Mar 10 Sep 12 Apr 14 Feb 12 Mar 8
Ask R-E (0)  Audio Distortion Meter Balter for TV Phombic Battery, Dual Auto Building a Joystick Composite Video from RGB input Electro Locks Fluorescent Lights FM Notch Filter Frequency and Period Magnetic Phono Preemp Measuring Scauling Intractance	1 22, Feb 12, Mar 8, Apr 6, May 8, Jun 6, Jul 6, Aug 8, Sep 12, 14, Nov 23, Dec 20 Jul 8 Jul 1D Aug 8, Oct 16 Nov 26 Feb 12 Aug 8 Mar 10 Sep 12 Apr 14 Feb 12 Mar 8 Apr 5 Apr 5 Apr 5 Apr 5 Apr 6 Apr 6 Apr 6 Apr 6 Apr 6
Ask R-E (0)  Ask R-E (0)  Audio Dissertion Meter Balun for TV Phomble Batteny, Duai Auto Building a Joystick Compose Video from RGB input Electric Locits Fluorescent Lights FM Notch Filter Frequency and Period Magnetic Phono Preemp Measuring Speaker Impedance Meade Turking Canadian	1 22, Feb 12, Mar 8, Apr 6, May 8, Jun 8, Jul 8, Aug 8, Sep 12, 14, Nov 23, Dec 20 Jul 8 Jul 10 Aug 8, Oct 16 Feb 12 Aug 8 Mar 10 Sep 12 Apr 14 Feb 12 Mar 6 Apr 15 Apr 16
Ask R-E (0)  Ask R-E (0)  Audio Dissertion Meter Balun for TV Phomble Batteny, Duai Auto Building a Joystick Compose Video from RGB input Electric Locits Fluorescent Lights FM Notch Filter Frequency and Period Magnetic Phono Preemp Measuring Speaker Impedance Meade Turking Canadian	1 22, Feb 12, Mar 8, Apr 6, May 8, Jun 8, Jul 8, Aug 8, Sep 12, 14, Nov 23, Dec 20 Jul 8 Jul 10 Aug 8, Oct 16 Nov 24 Feb 12 Aug 8 Mar 10 Sep 12 Apr 14 Feb 12 Mar 8 Apr 6 Apr 12 Apr 15 Apr 16 Apr 12 Apr 16 Apr 12 Apr 16 Apr 17 Apr 18 Apr 18 Apr 15 Apr 12 Apr 18 Apr 15 Apr 18
Ask R-E (D)  Ask R-E (D)  Aircraft Radio on the FM Band Audio Dissortion Meter Balan for TV Phormbic Battery Dual Auto Building a Joystick Composite Video from RGB input Electric Locks Fluorescent Lights FM Notch Filter Frequency and Perford Magnetic Phono Preemp Measuring Speaker Impedance Needs Turing Capacitor P-G Board Ground Plane Parts For Crystal Radio	1 22, Feb 12, Mar 8, Apr 6, May 8, Jun 8, Jul 8, Aug 8, Sep 12, 14, Nov 23, Dec 20 Jul 8 Jul 10 Aug 8, Oct 16 Nov 24 Feb 12 Aug 8 Mar 10 Sep 12 Apr 14 Feb 12 Mar 8 Apr 6 Apr 12 Apr 15 Apr 16 Apr 12 Apr 16 Apr 12 Apr 16 Apr 17 Apr 18 Apr 18 Apr 15 Apr 12 Apr 18 Apr 15 Apr 18
Ask R-E (0)  Ask R-E (0)  Autorati Radio on the FM Band Audio Distortion Meter Bellum for TV Phombic Bettery, Dual Auto Building a Joystick Composite Video from RGB input Electric Locks Fluorescent Lights FM Notch Fitter Frequency and Period Magnetic Phono Preemp Measuring Speaker Impedance Needs Tuning Capacitor P-G Board Ground Plane Parts For Crystill Radio Pest Repositor on	1 22, Feb 12, Mar 8, Apr 6, May 8, Jun 8, Jul 8, Aug 8, Sep 12, 14, Nov 20, Dec 20 Jul 8 Jul 10 Aug 8, Oct 16 Nov 26 Feb 12 Aug 8 Mar 10 Sep 12 Apr 16 Feb 12 Mar 8 Apr 15 Apr 12 Apr 16 Apr 12 May 8
Ask R-E (0)  Ask R-E (0)  Autorati Radio on the FM Band Audio Distortion Meter Ballun for TV Phombic Betteny Dual Auto Building a Joyatick Composite Video from RGB input Electric Locks Fluorescent Lights FM Notch Filter Frequency and Period Magnetic Phono Preemp Measuring Speaker Impedance Needs Turning Capocitor P-G Board Ground Plane Parts For Crystal Radio Post Repeller Questions Power Line Interference Priver Line Interference Priver Line Interference	1 22, Feb 12, Mar 8, Apr 6, May 8, Jun 8, Jul 48, Aug 8, Sep 12, 14, 160v 23, Dec 20 Jul 8 Jul 10 Aug 8, Oct 16 Nov 24 Feb 12 Aug 8 Mar 10 Sep 12 Apr 14 Feb 12 Mar 8 Apr 15 Apr 16 Apr 12 Apr 6 Apr 12 May 6 Jul 8 Mar 8
Ask R-E (0)  Ask R-E (0)  Autorati Radio on the FM Band Audio Distortion Meter Ballun for TV Phombic Betteny Dual Auto Building a Joyatick Composite Video from RGB input Electric Locks Fluorescent Lights FM Notch Filter Frequency and Period Magnetic Phono Preemp Measuring Speaker Impedance Needs Turning Capocitor P-G Board Ground Plane Parts For Crystal Radio Post Repeller Questions Power Line Interference Puter Speaker Enrolloure	1 22, Feb 12, Mar 8, Apr 6, May 8, Jun 8, Jul 8, Aug 8, Sep 12, 14, Nov 23, Dec 20 Jul 8 Jul 10 Aug 8, Oct 16 Nov 24 Feb 12 Aug 8 Mar 10 Sep 12 Aug 8 Apr 14 Feb 12 Mar 8 Apr 5 Apr 12 Apr 16 Apr 12 Apr 18 Apr 15 Apr 12 Apr 18 Apr 15 Apr 12 Apr 18 Apr 15 Apr 12 Apr 16 Apr 12 Apr 18 Apr 15 Apr 18 Apr 15 Apr 18 Apr 15 Apr 18 Apr 15 Apr 18 A
Ask R-E (D)  Ask R-E (D)  Autorati Fladio on the FM Band Audio Dissortion Meter Ballan for TV Phornable Betteny Duat Auto Building a Joystick Composite Video from RGB input Electric Locita Fluorescent Lights FM Notch Filter Frequency and Period Magnetic Phono Preamp Measuring Speatier Impedence Needs Tuning Capacitor P-G Board Ground Plane Parts For Chystal Radio Pest Repeller Questions Power Line Interference Ri-J Speacer Encipture Reception Resistor Decade Box	1 22, Feb 12, Mar 8, Apr 6, May 8, Jun 8, Jul 48, Aug 8, Sep 12, 14, 160v 23, Dec 20 Jul 8 Jul 10 Aug 8, Oct 16 Nov 24 Feb 12 Aug 8 Mar 10 Sep 12 Apr 14 Feb 12 Mar 8 Apr 15 Apr 16 Apr 12 Apr 6 Apr 12 May 6 Jul 8 Mar 8
Ask R-E (D)  Ask R-E (D)  Arcraft Radio on the FM Band Audio Distortion Meter Balum for TV Phomble Battery, Dual Auto Building a Joyetick Composite Video from RGB input Electric Locks Fluorescent Lights FM Notich Filter Frequency and Period Magnetic Phono Preemp Measuring Spesion Impedance Needs Tuning Capacitor P-G Board Ground Plane P-RS For Crystal Radio Pest Repositer Cuestions Post Repositer Cuestions Risporting Shortwave Reception Resistor Decade Box Simple	1 22, Feb 12, Mar 8, Apr 6, May 8, Jun 8, Jul 8, Aug 8, Sep 12, 14, Nov 23, Dec 20 Jul 8 Jul 10 Aug 8, Oct 16 Nov 26 Feb 12 Aug 8 Mar 10 Sep 12 Apr 18 Feb 12 Mar 8 Apr 16 Apr 12 Apr 16 Apr 12 Apr 18 Apr 16 Apr 12 Apr 18 Jul 8 Jul 26 Jul 8 Jul 8 Jul 26 Jul 8 Jul 22 Jul 8 Jul 8 Jul 26 Jul 22 Jul 8 Jul 26 Jul 8 Jul 26 Jul 8 Jul 26 Jul 22 Jul 24 J
Ask R-E (D)  Ask R-E (D)  Arcraft Radio on the FM Band Audio Distortion Meter Balum for TV Phomble Battery, Dual Auto Building a Joyetick Composite Video from RGB input Electric Locks Fluorescent Lights FM Notich Filter Frequency and Period Magnetic Phono Preemp Measuring Spesion Impedance Needs Tuning Capacitor P-G Board Ground Plane P-RS For Crystal Radio Pest Repositer Cuestions Post Repositer Cuestions Risporting Shortwave Reception Resistor Decade Box Simple	1 22, Feb 12, Mar 8, Apr 6, May 8, Jun 6, Jul 8, Aug 8, Sep 12, 14, Nov 23, Dec 20 Jul 8 Jul 10 Aug 8, Oct 16 Nov 26 Nov 26 Mar 10 Sep 12 Aug 8 Mar 10 Sep 12 Apr 14 Feb 12 Mar 8 Apr 6 Apr 12 Apr 86 Apr 12 Mar 6 Jul 8 Jan 26 Jan 22 May 9, LTR Sep 22
Ask R-E (D)  Ask R-E (D)  Autorati Radio on the FM Band Audio Dissortion Meter Ballan for TV Phormbic Bettery Dual Auto Building a Joystick Composite Video from RGB input Electric Locks Fluorescent Lights FM Notch Filter Frequency and Perford Magnetic Phono Preemp Measuring Speatier Impedance Needs Turing Capacition P-G Board Ground Plane Parts For Crystal Radio Pest Repeller Questiones Power Line Interference R-J Speacer Enclobure Beoporting Shorwave Reception Resistor Decade Box Simple Power Supply RF Filiald Meter Stringence	1 22, Feb 12, Mar 8, Apr 6, May 8, Jun 6, Jul 8, Aug 8, Sep 12, 14, Nov 23, Dec 20 Jul 8 Jul 10 Aug 8, Oct 16 Nov 24 Feb 12 Aug 8 Mar 10 Sep 12 Apr 14 Feb 12 Mar 8 Apr 6 Apr 12 Apr 8 Apr 12 Apr 14 Apr 6 Jul 18 Jan 26 Jun 22 May 9, LTR Sep 22 Apr 14 Apr 18 Apr 12 Apr 18 Jan 26 Jun 22 May 9, LTR Sep 22 Apr 14 Apr 14 Aug 8
Ask R-E (D)  Ask R-E (D)  Autorati Radio on the FM Band Audio Dissortion Meter Ballan for TV Phormbic Bettery Dual Auto Building a Joystick Composite Video from RGB input Electric Locks Fluorescent Lights FM Notch Filter Frequency and Perford Magnetic Phono Preemp Measuring Speatier Impedance Needs Turing Capacition P-G Board Ground Plane Parts For Crystal Radio Pest Repeller Questiones Power Line Interference R-J Speacer Enclobure Beoporting Shorwave Reception Resistor Decade Box Simple Power Supply RF Filiald Meter Stringence	1 22, Feb 12, Mar 8, Apr 6, May 8, Jun 6, Jul 8, Aug 8, Sep 12, 14, Nov 23, Dec 20 Jul 8 Jul 10 Aug 8, Oct 16 Nov 24 Feb 12 Aug 8 Mar 10 Sep 12 Apr 14 Feb 12 Mar 8 Apr 6 Apr 12 Apr 8 Apr 12 Apr 14 Apr 6 Jul 18 Jan 26 Jun 22 May 9, LTR Sep 22 Apr 14 Apr 18 Apr 12 Apr 18 Jan 26 Jun 22 May 9, LTR Sep 22 Apr 14 Apr 14 Aug 8
Ask R-E (D)  Ask R-E (D)  Autorati Radio on the FM Band Audio Dissortion Meter Ballan for TV Phormbic Bettery Dual Auto Building a Joystick Composite Video from RGB input Electric Locks Fluorescent Lights FM Notch Filter Frequency and Perford Magnetic Phono Preemp Measuring Speatier Impedance Needs Turing Capacition P-G Board Ground Plane Parts For Crystal Radio Pest Repeller Questiones Power Line Interference R-J Speacer Enclobure Beoporting Shorwave Reception Resistor Decade Box Simple Power Supply RF Filiald Meter Stringence	1 22, Feb 12, Mar 8, Apr 6, May 9, Jun 8, Jul 18, Aug 8, Sep 12, 14, Nov 23, Dec 20 Jul 8 Jul 10 Aug 8, Oct 16 Nov 24 Feb 12 Aug 8 Mar 10 Sep 12 Apr 14 Feb 12 Mar 8 Apr 6 Apr 12 Apr 8 Jul 8 Mar 8 Jan 26 Jan 22 Apr 14 Aug 8 Apr 6 Apr 12 Apr 18 Apr 18 Jan 26 Jan 22 Apr 14 Aug 8 Apr 6 Oct 16
Ask R-E (D)  Ask R-E (D)  Autorati Radio on the FM Band Audio Dissortion Meter Ballan for TV Phormbic Bettery Dual Auto Building a Joystick Composite Video from RGB input Electric Locks Fluorescent Lights FM Notch Filter Frequency and Perford Magnetic Phono Preemp Measuring Speatier Impedance Needs Turing Capacition P-G Board Ground Plane Parts For Crystal Radio Pest Repeller Questiones Power Line Interference R-J Speacer Enclobure Beoporting Shorwave Reception Resistor Decade Box Simple Power Supply RF Filiald Meter Stringence	1 22, Feb 12, Mar 8, Apr 6, May 9, Jun 8, Jul 18, Aug 8, Sep 12, 14, Nov 23, Dec 20 Jul 8 Jul 10 Aug 8, Oct 16 Nov 24 Feb 12 Aug 8 Mar 10 Sep 12 Apr 14 Feb 12 Mar 8 Apr 6 Apr 12 Apr 8 Jul 8 Mar 8 Jan 26 Jan 22 Apr 14 Aug 8 Apr 6 Apr 12 Apr 18 Apr 18 Jan 26 Jan 22 Apr 14 Aug 8 Apr 6 Oct 16
Ask R-E (D)  Ask R-E (D)  Autorati Radio on the FM Band Audio Dissortion Meter Ballan for TV Phormbic Bettery Dual Auto Building a Joystick Composite Video from RGB input Electric Locks Fluorescent Lights FM Notch Filter Frequency and Perford Magnetic Phono Preemp Measuring Speatier Impedance Needs Turing Capacition P-G Board Ground Plane Parts For Crystal Radio Pest Repeller Questiones Power Line Interference R-J Speacer Enclobure Beoporting Shorwave Reception Resistor Decade Box Simple Power Supply RF Filiald Meter Stringence	1 22, Feb 12, Mar 8, Apr 6, May 9, Jun 8, Jul 10, Aug 8, Sep 12, 14, Nov 23, Dec 20 Jul 8 Jul 10 Aug 8, Oct 16 Nov 26 Feb 12 Aug 8 Mar 10 Sep 12 Apr 16 Feb 12 Apr 16 Feb 12 Apr 16 Apr 17 Apr 18 Jan 26 Jul 8 Apr 16 Apr 17 Apr 18 Apr 1
Ask R-E (D)  Ask R-E (D)  Audio Dissortion Meter Ballan for TV Phormbic Battery Dual Auto Building a Joystick Composite Video from RGB input Electric Locks Fluorescent Lights FM Notch Filter Frequency and Perford Magnetic Phono Preemp Measuring Speatier Impedance Needs Turing Capacitior P-G Board Ground Plane Parts For Crystal Radio Pest Repeller Questiores Power Line Interference R-J Speaker Enclosure Beoporting Shorwave Reception Resistor Decade Box Simple Power Supply RF Field Meter Stretoecope Speakerphone Intermation Time Delay, Electronic Tue Notth, Where Is? Weing Extension Speakers World Time Correction	1 22, Feb 12, Mar 8, Apr 6, May 8, Jun 6, Jul 8, Aug 8, Sep 12, 14, Nov 23, Dec 20 Jul 8 Jul 10 Aug 8, Oct 16 Nov 24 Feb 12 Aug 8 Mar 10 Sep 12 Apr 14 Feb 12 Mar 8 Apr 6 Apr 12 Apr 18 Apr 16 Jan 26 Jan 26 Oct 16 Oct 16 Oct 16 Jan 26 Jun 26 Jun 27 Apr 16 Apr 16 Apr 16 Apr 17 Apr 18
Ask R-E (D)  Ask R-E (D)  Autorati Pladio on the FM Band Audio Dissortion Meter Ballan for TV Phormbic Bettery Dual Auto Building a Joystick Composite Video from RGB input Electric Locks Fluorescent Lights FM Notch Filter Frequency and Perford Magnetic Phono Preemp Measuring Speatier Impedance Needs Turing Capacition P-G Board Ground Plane Parts For Crystal Radio Pest Repeller Questione Power Line Interference Bi-J Speacer Enclobure Beoporting Shorwave Reception Resistor Decade Box Simple Power Supply BF Filiald Meter Stringence	1 22, Feb 12, Mar 8, Apr 6, May 9, Jun 8, Jul 10, Aug 8, Sep 12, 14, Nov 23, Dec 20 Jul 8 Jul 10 Aug 8, Oct 16 Nov 26 Feb 12 Aug 8 Mar 10 Sep 12 Apr 16 Feb 12 Apr 16 Feb 12 Apr 16 Apr 17 Apr 18 Jan 26 Jul 8 Apr 16 Apr 17 Apr 18 Apr 1

utomotive Battery, Dual (ARE) Simple Circuit Foils Car Thiuves (NI)(Goem) Aug 83 Jun 80

BAK	
BAK IC Tester TTL (ER)	Aug 22
8 + Too Low (SQ)	Feb 111
Back to the Present (AR)	Apr 92
Balun for TV Rhombic (ARE)	Aug 8, Oct 16
Bank-Simiching (DB)	Aug 73
Battery	
Charger, Universal (C)(Whight) Powered Antique Radios (AR)	Jul 67 Jan 97
Bearcar (see UNIDEN)	
Reckman	
Logic Probe, Circuitmate LP25 (ER) Logic Pulser, Circuitmate PR41 (ER)	Dec 24 Dec 28
Bendix	
88T (SQ)	Aug 76
Black Box Descrambling (STV)	Jun 75
brainstorm to Breadboard, from (Sweeney)	Sep 61
Breaker Tripping (SQ)	Aug 76
Buyer's Guide to Personal Robots	
(SPECSECT)(Robillard)	Mar 41
•	
C	
C. Ku. and DBS (STV)	Jan 92
C-Band OBS7 (STV)	Feb 103
Cable Tester (999 sisting under TEST EQUIF	PMENT)
Carnera (see tisting under VIDEO)	
Can't Tune The Lower Channels (SQ)	Oct #5
Capacitance Tester (eee Issling under TEST	EQUIPMENT)
Capri	C 70
Scenner (SQ)	Sep 79
Car (see AUTOMOTIVE)	
CD Players [see isting under STEREO)	According to
Charger, Universal Battery (C)(Wright)	Jul 67
Chap Ampa (SOSS)	Aug 79
Click and Pop Filter (see listing under STER	
Closed Captioning (COMMC) Decoser (C)(Gifford)	Oct 92 Yoy 41, Dec 61
CMOS Switzhing Circuit, A Simple (DN)	Jan 106
Color Coll Peplacement (SC)	Sep 79
Communications (see RADIO)	
Communications Corner (see lieting under F	RADIO
Compact Date Players (see listing under STI	
Composite Video from RGB Input (ARE)	Aug 8
Computer	
Aided Electronics Design (Grossbiart) Memory	Dec 49
Expansion (DB) Management (DB)	Apr 102 Jul 84
Management (08) On The Workpench (Grossbiert)	Dec 45
Printer, 150, Diconix (ER)	Oct 32
Software Dossn't Smoke (DB)	Jan 102
Program Corrections and Lab Set-up (C	
Construction Amplifier Westman	Mar 59
Amplifier, Walternan Battery Charger, Universal (Wright)	Jul 67
Burgler Alarm, Phony (Ringenberger) Capacitance Leakage Yester (McClettan)	Sep 44
Capacitance Leakage rester (McCletter)	Sep 22
Click and Pop Filter for your Stereo (Gorin)	May 46. Jun 55
Canting the Venture Season of Mariability	Mary AD

Home Security System (LaMartina) Humidity Monitor (Worley) Joystick (ARE)	Jan 49 Feb 61
Jovstick (ARE)	Feb 12
Laser, Helium-Neon (Grossblatt and larmini)	Feb 12 Jun 42
Music Syrthemzer, Mirii \$90 Salative-TV Recover (Markford)	Feb 75 Jan 45
1.2-GHz Frequency Counter (Hufft)	Jul 47
Later, Helium-Neon (Groseblatt and lannins) Music Synthesizer, Mini \$90 Salestie-TW Receiver (Meddox) 12-GHz Frequency Counter (Hufft) Power Supply Versatie Bench Top (Swain and Ublasti)	Jun 51
(Slavens) Aug 39, LTF Remote Controlled Power Switch (Cooper)	Sep 14
Robot	
R-E (Same)	Dec 54 Mar 47
Your Own (Robillard) Satellite TV Descrambler (Terrio and Perodi)	Oct 50
Stereo Feigh Power FET Ampither (Simpson and Clarke) Jun 63, Jul 56, LTF TV Decoder (Solicitionski) Stun Gun (Girosabiati and bandini) Sep 41, LTR Telephone Line Tester (Friedman) Apr 50, LTR Telephone Line Tester (Friedman) Apr 50, LTR Tuo Nitty Projects (Colf)(Fiction)	Aug 67.
TV Consequence (Consequence)	Nov 10
Stun Gun (Grossbiett and lannini) Seg 41, LTR	Nov 10
Telephone Une Tester (Friedman) Apr 50, LTR	Jun 10
Two Nifty Projects (Contribution)	Apr 80
11040	
Carnera Link: Wireless (Sheets & Graf) Feb 51, LTF	R May 14
Titler (Plack) Jan 57	Mar 62 Mar 59
Continuity Tester 1999 beting under TEST EQUIP	
Contributions by Hams and SWL's (AR) Cross-Country Networking (COMC)	May 85 Mar 92
Crystal	Mar 32
Crystel	Oct 54
Curing Electromagnesis Interference	Feb 46
(Violette) Jan 53, Feb 71	. Apr 66
Customer Psychology (SC)	Sep 78
D	
DC DC	
On CRT Heater (SO) To Microwave (SPECSECT)(Bernard)	Jul 63
	Sep 45
Dead-Set Servicing (SC)	Jul 82
Decade of Change. At The Microprocessor /Grossblatt)	Apr 61
Decoder	
Closed Caption (C)(Gifford) Nov 41 DTFM Encoding and (Nassar)	Dec 65
DTFM Encoding and (Nesser) Tolerert (C)(Gifford) Apr 45, May 67, LTI	R Jun 12
Delay Lines, Analog (Merston)	Oct 67
Descrambling Black Box (STV)	Aug 75
Sateline TV (C)(Terno and Perodi)	Jun 75 Oct 50
Satoline TV (C)(Terno limb Perodi) TV Signal (Sheets and Graff) Jun 47, Jul 44, Sep 54, Nov 46	Aug 51
Design Oscillator Circuits (Carr) Oct 72, Nev 63.	Dec 71
Designer's Notebook (D)	
(Grossblatt) Jen 105, May 88, Jun 71, Audio Oscillator, An More Single-Gata Designs	Apr 98
Audio Oscillator, An	Aug 83
More Single-Gata Designs Precision Rectifiers	Mar 90
Processor Recordings	Jun 7 May 88
Schmitt Triggers Simple CMOS Switching Circuit, A	JEC 195
Voltage Doublers	Apr 9

Designing With Digital (C's One Shots and Clocks (Carr)

Printer, Portable, 150 (ER)

Oct 31

Crystal Radio, Old Time (O'Brian) EPROM Programmer (Sawkw)

Digital IC's, Designing With		Hi-FI (see STEREO)		Products (D) Jan 111, Fo	ob 24, Mar 30,
	Jan 71	High Fidelity (see STEREO)		Apr 40, M	ay 38, Jun 28,
	Nov 23	High Power FET Stereo Amp (C)(Simpson		Jul 30, At Oct 42, N World of Communications (SPECSECT)	lov 31, Dec 38
the same of the same of the same of	Feb 96	and Clarke) Jun 63, Jul 56,	Aug 97, I Nov 10	World of Communications (SPECSECT)(	Kabbi Sep 49
Drawing Board (D)(Grossblatt) Jan 102, Feb t12, I Apr 102, Jul 84, A		Home Security System, Build This (C)(LaMarbna		Nady Systems	
Sep 92.		Hot Resistors and Shorted Capacitors (SC)	Apr 88	Wreless Speaker System (ER)	Aug 27
	Aug 73	How To	туп оо	Nifty Projects. Two (C)(Oolf)(Fiction)	Apr 60
Memory Expansion	Apr 102	Design Oscillator Circuits (Carr) Jul 65, Aug 54,	Sep 58.	0	
Management, More On	Jul 84	Oct 72, Nov 63	Dec 71		
	Sep 92	Make Kirken Photographs (loving) May 43, LTH Sep 14, LTI	Ort 22	OK Industries	but no
	Dec 86 Jan 102	Horizontal Sweep, No (\$0)	Sec 79	Function Generator, 205 (ER)	Jul 26
Z80 Demo Program Feb 112.	Mar 88	Humidity Monitor (C)(Worley)	Feb 61	1-GHz Frequency Counter (C)(Huffl)	Jul 47
	Dec 65	Huntron	100 01	Op Amps, New (SOSS)	May 88
Dual-Condition Sensing (SOSS)	Oct 89	Tracker 2000 (gR)	Apr 26	Oscillator (SC) Oscillator Circuits, How to	Jul 83
OVM (see MULTIMETER listing under TEST EQUIP)	MENT)				up 54, Sep 58,
E .				Oct 72. N	lov 63. Dec 71
E				Overload Protection (SOSS)	Mar 94
Early		IC	F	P	
Days of Radio, The (Clifford) Jul 80, 1 Radio History (AR) Feb 106, 1		Everywhere, I See (SC) Making Measuryments with (Trietley)	Feb 110 May 63		
Editorial (D) Feb 4, Mar 4,		Making Measurements with (Trietley) Packaging, A Revolution in (Byers) May 59, LTF Temperature Seneces and More (SOSS)	Oct 25	P-C Board Ground Plane (ARE)	Apr 8
	Oct 4,	Tomperature Seneors and More (SOSS) Toster (see listing under TEST EQUIPMENT)	Jan 99	Parts for Crystal Radio (ARE)	Apr 12
Radio-Electronics is on the move! (Fenion)	Feb 4		Jul 80	Pest Repeller Questions (ARE)	May 6
Scrambling: Another View (Giner) Where is the "Robotics Revolution"? (Fenton)	Jul 12 Mar 4	inexpensive Robotics Arms (R) Inside the Telephone (Graf and Graf) Oct 56	. Nov 51	Put Robot (R)	Jun 74
	Mar 10		. NOV 31	Phono (see ksting under STEREO)	
Electromagnitific interference, Curing		Interference, Curing Electromagnetic (LaViolette) Jan 53	. Feb 71	Phony Burglar Alarm (C)(Ranganbergar)	Sep 44
(Violetia) Jen 53, Feb 71,	Apr 66	It's Kate-Bar the Doorl (STV)	Mar 81	Photographs, How to Make Kirken	0.170.0
EPROM Programmer (C)(Sewiuw) Oct 61, 1	Nov 55			(10vine) May 43, LTR Sep 2	
Equipment Reports(D) Jan 32, Feb 28,	Mar 22			Pocket Television Receivers (Blechman) Jr.	11 39, AUG 47
Apr 25, May 22, J	Jun 20.	The same of the sa		Postion Sensing (R)	Sep 74
Jul 22, Aug 22, Oct 27, Nov 26, I	Dec 24	Joystick Building a (ARE)	Feb 12	Power	
Antenna, VHF, JV-2X, Mirago-KLM	Jun 24	1/		Line TV Interference (ARE) Supply (also see TEST EQUIPMENT)	Jul 9
Cable Tester 6500, Inplett	May 22	K		Supply Sandle (ARE)	May 9
Compact Disc Cleaner, Phot-On-Off, Metville Technologies (Fiction) Apr 34, LTR	Del 22			Switch, Remote-Convolled (C)(Cooper)	Aug 43
Frequency Counter, WD-757, VIZ	Jun 20	(lovine) How to Make (lovine) May 43, LTR Sep 22, LTI	Om 22	Printed Circuit (see P-C)	
Function Generator, 205, OK Industries	Jul 26	(104616) may 43, E111 369 22, E11	001 22	Printer (see lieting under COMPUTER)	
IC Tester, TTL, B&K	Aug 22			Private Amateur Communications (COMMC)	Nov 80
	Feb 28	-		Programmer, EPROM (C)(Sawlaw) C	Oct 61. Nov 55
	Dec 24	Lasera (SPECSECT)	Jun 39	Programs (see Issing under COMPUTERS)	
Pulset, Circuitmate PR41, Beckman Multimeter	Dec 28	Helium-Neon (C)(Grossbiati and lannini)	Jun 42	Projection Television (see heling under TELE	VISION)
DMM, 3430, Soar	Sep 24	Looking at (Bernard) Jun 39, LTI		Prototyping Kit, Surface Mount, SMT- Vector	(ER) Sep 32
	Jan 36 Oct 32	Lattera(D) Jan 12, Feb 15 Apr 22, May 12		D.	
	Sep 32	Jul 14, Aug 12	Sec 14.	H	
Control of the contro		And the latest the same transfer of			
Hemote Control, mogrammacie, Control		Oct 22, Nov 1	o, Dec 8	Out the Country	
Center, G-E	Mar 22	Locks, Electric (ARE)	Mar 10	Rabbit Systems VCR Serval Distribution System (FR)	Nov 26
Center, G-E Scanner Receiver			Mar 10	VCR Signal Distribution System (ER)	Nov 26
Center, G-E Scener Receiver 800XLT, Uniden-Bearcat MX-7000, Regundy May 26, LTR	Mar 28 Sep 14	Locks, Electric (ARE)	Mar 10 NT)	VCR Signal Distribution System (ER) Reder Signal Distribution (Hodowanec)	Jul 52
Center, G.E. Scanner Receiver BOOXLT, Uniden-Bearcat MX-7000, Regumby Storeo Symthesizer, Teledapter TE-600 Rhoades	Mar 28 Sep 14 Feb 40	Locks, Electric (ARE) Logic Analyzer (see listing under YEST EQUIPME Logic Probe (see listing under TEST EQUIPMENT Logic Pulser (see listing under TEST EQUIPMENT	Mar 10 NT)	VCR Signal Distribution System (ER) Radar Signal Detector (Holitowanec) Speed-Gun Controller (CHStevens) Aug 3	Jul 52
Center, G.E. Scenner Receiver BOOXLT, Uniden-Bearcat MX-7000, Reguincy Storeo Symbosizer, Teledapter TE-600 Rhoades Felsohore Testian Radio Shark	Mar 28 Sep 14 Feb 40 Jul 23	Locks, Electric (ARE) Logic Analyzer (see listing under TEST EQUIPME Logic Probe (see listing under TEST EQUIPMENT	Mar 10 NT) ) ) R Oct 22	VCR Signal Distribution System (ER) Radar Signal Detector (Hodowenec) Speed-Gun Controller (CHStevens) Aug 3 Radio (also see ANYIQUE RADIO)	Jul 52 10, LTR Sep 14
Center, G.E. Scenner Receiver BOOKLT, Uniden-Beercat 600-7000, Reguncy Stereo Synthesizer Teledapter TE-600 Rhoades Television, Projection Kif. GR-4500, Heathful	Mar 28 Sep 14 Feb 40 Jul 23 Oct 27 Apr 26	Locks, Electric (ARE) Logic Analyzer (see listing under TEST EQUIPME Logic Probe (see listing under TEST EQUIPMENT Logic Pulser (see listing under TEST EQUIPMENT	Mar 10 NT) )	VCR Signal Distribution System (ER) Radar Signal Detector (Hodowenec) Speed-Gun Controller (CHStevens) Aug 3 Radio (also see ANYIOUE RADIO) Arcraft Radio on the FM Band (ARIS)	Jul 52 10, LTR Sep 14 Jul 10
Center, G.E.  Scanner Receiver  BOOKLT, Uniden-Bear cat  MDC-7000, Regisnicy  Storeo Symbiosizer, Telepispter TE-600 Rhoades Telephone Tester, Radio Shack Telepison, Projection KE, GR-4500, Heathlot Tracker, 2000, Harrison VCR, Distribution System, Babbit Systems	Mar 28 Sep 14 Feb 40 Jul 23 Oct 27 Apr 26 Nov 26	Locks, Electric (ARE) Logic Analyzer (see isbing under TEST EQUIPME Logic Probe (see isbing under TEST EQUIPMENT Logic Pulser (see isbing under TEST EQUIPMENT Looking at Lesers (Bernard) Jun 39, LTI	Mar 10 NT) ) ) R Oct 22	VCR Signal Distribution System (ER) Radar Signal Distribution System (ER) Speed-Gun Controller (CHStevens) Aug 3 Radio (also see ANYIOUE RADIO) Arrost Radio on the FM Band (ARC) Antenna, VNF JV-2X, Mirage-KLM (ER) Communications (SPECSECT)	Jul 52 10, LTR Sep 14 Jul 10 May 24
Center, G.E.  Sciencer Receiver  BOOXLT, Uniden-Bearcat  Mb7-7000, Regumby  Storeo Symthestret. Teleplapter TE-600 Rhoades Telephone Tester, Radio Shack Television, Projection KR, GR-4500, Heathlot Tracker, 2000, Humbon  VCR Distribution System, Rabbit Systems Video Board, Chauffer, STB Systems	Mar 28 Sep 14 Feb 40 Jul 23 Oct 27 Apr 26 Nov 26 Jan 22	Locks, Electric (ARE) Logic Analyzer (see listing under TEST EQUIPME Logic Probe (see listing under TEST EQUIPMENT Logic Pulser (see listing under TEST EQUIPMENT Looking at Listers (Bernard) Low Voltage (SQ)	Mar 10 NT) ) ) R Oct 22	VCR Signal Distribution System (ER) Radar Signal Detector (Hodowanec) Speed-Gun Controller (CHStevens) Aug 3 Radio (also see AN/TUDE RADIO) Aurcraft Radio on the PM Band (ARC) Antenna, VrvF JV-2X, Mirage-KLM (ER) Communications (BPECSINCT) From DC to Microseive (Bernard)	Jul 52 10, LTR Sep 14 Jul 10 May 24 Sep 45 Sep 45
Center, G.E.  Scatmer Receiver  BOOXLT, Uniden-Bearcat  MB/7000, Regumer, Storeo Symbiastrat, Teledapter TE-600 Rhoades Teleyiston, Projection Ktt, GR-4500, Heathlut Tracker, 2000, Huntron VCR Distribution System, Rabbit Systems Video Board, Chauffer, STB Systems	Mar 28 Sep 14 Feb 40 Jul 23 Oct 27 Apr 26 Nov 26	Locks, Electric (ARE) Logic Analyzer (see isbing under TEST EQUIPME Logic Probe (see isbing under TEST EQUIPMENT Logic Pulser (see isbing under TEST EQUIPMENT Looking at Lesers (Bernard) Jun 39, LTI	Mar 10 NT) ) ) R Oct 22	VCR Signal Distribution System (ER) Radar Signal Detector (Hodowtinec) Speed-Gun Controller (CHStevens) Aug 3 Radio (also see ANYIOUE RADIO) Antenna Vire JV2X, Mitrope-KUsi (ER) Communications (SPECSECT) From DC to Microsene (Bernard) Now World Of (Kobb)	Jul 52 10, LTR Sep 14 Jul 10 May 24
Center, G.E.  Sciencer Receiver  BOOXLT, Uniden-Bearcat  Mb7-7000, Regumby  Storeo Symthestret. Teleplapter TE-600 Rhoades Telephone Tester, Radio Shack Television, Projection KR, GR-4500, Heathlot Tracker, 2000, Humbon  VCR Distribution System, Rabbit Systems Video Board, Chauffer, STB Systems	Mar 28 Sep 14 Feb 40 Jul 23 Oct 27 Apr 26 Nov 26 Jan 22	Locks, Electric (ARE) Logic Analyzer (see listing under TEST EQUIPME Logic Probe (see listing under TEST EQUIPMENT Logic Pulser (see listing under TEST EQUIPMENT Looking at Listers (Bernard) Low Voltage (SQ)  M Magnanov	Mar 10 NT) ) ) R Oct 22	VCR Signal Distribution System (ER) Radar Signal Detector (Hostowanec) Speed-Gun Controller (CHStevens) Aug 3 Radio (elso see AlyTiOUE RADIO) Arcraft Radap on the FM Band (ARE) Antenna, Vriff JM-2X, Marage-KLM (ER) Communications (SPECSIECT) From DC to Microseive (Bernard) Now World OI (Robb) Communications Corner (D)(Friedman) Feb 96, Mr.	Jul 52 Jul 10 May 24 Sep 45 Sep 45 Sep 49 Tr 92, Apr 105,
Center, G.E. Scatmer Receiver BOOXLT, Uniden-Bearcat MDC-7000, Regumery Storeo Symbiosizet, Telephone Tester, Radio Shack Tester, Radio	Mar 28 Sep 14 Feb 40 Jul 23 Oct 27 Apr 26 Nov 26 Jen 22 Aug 27	Locks, Electric (ARE) Logic Analyzer (see listing under TEST EQUIPME Logic Probe (see listing under TEST EQUIPMENT Logic Pulser (see listing under TEST EQUIPMENT Logic Pulser (see listing under TEST EQUIPMENT Looking at Listers (Bernard) Jun 39, LTI Low Voltage (SQ)  M  Magnanov E34018 (SQ)	Mar 10 NT) ) ) R Oct 22	VCR Signal Distribution System (ER) Radar Signal Detector (Modowanec) Speed-Gun Controller (CMStevens) Aug 3 Radio (also see ANYIOUE RADIO) Autraft Radio on the FM Band (ARE) Antenna, Vrif JW-2X, Mirage-KLM (ER) Communications (ERPECSEC) From DC to Microwine (Bernard) Now World Of (Kobb) Communications Cornier (D)(Friedman) Feb 98, Mirage-KLM May 90, JM May 90,	Jul 52 10, LTR Sep 14  Jul 10  May 24 Sep 45 Sep 45 Sep 45 Sep 49 17 92, Apr 105, (u) 89, Aug 81,
Center, G.E. Sciencer Receiver BOOXLT, Uniden-Bearcat Mbr-7000, Reguncy Nerro Symthestate, Teleplapter TE-600 Rhoades Telephone Tester, Radio Shack Television, Projection KR, GR-4500, Heathlot Tracker, 2000, Humbon VCR Distribution System, Rabbit Systems Video Board, Chaulfer, STB Systems Wireless Spoaker System, WTS-1, Nady	Mar 28 Sep 14 Feb 40 Jul 23 Oct 27 Apr 26 Nov 26 Jan 22	Locks, Electric (ARE) Logic Analyzer (see listing under TEST EQUIPME Logic Probe (see listing under TEST EQUIPMENT Logic Pulser (see listing under TEST EQUIPMENT Looking at Listers (Bernard) Low Voltage (SQ)  M Magnanov	Mar 10 NT) ) ) ) R Oct 22 Sep 79	VCR Signal Distribution System (ER) Radar Signal Derector (Hodowanec) Speed-Gun Controller (CHStevens) Aug 3 Radio (also see Aly (10 UE RADIO) Aurcant Radio on the FM Band (ARC) Antenna, Vr-F JV-2X, Mirage-KLM (ER) Communications (IPRECISIOT) From DC to Microselve (Bernard) Now World Of (Kobb) Communications Corner (D)(Friedman)  Feb 98, Mi May 90, J Aug 84, C	Jul 52 Jul 10 Jul 10 May 24 Sep 45 Sep 45 Sep 45 Sep 49 11 92, Apr 105, Jul 89, Aug 81, Joet 92, Nov 80
Center, G.E  Scanner Receiver  BOXLT. Uniden-Bear cat  MDC-7000, Reginney  Storeo Synthesizer, Telepiapter TE-600 Rhoades Telephone Tester, Radio Shack Telephone Tester, Radio Shack Telephone Tester, Radio Shack Tracker, 2000, Huntron  VCR Distribution System, Rabbit Systems Video Board, Chauffer, STB Systems Wireless Spoaker System, WTS-1, Nady  4007, Versatile, the (Marston)  FET, High Power Stereo Amp (C)(Simpson)	Mar 28 Sep 14 Feb 40 Jul 23 Oct 27 Apr 26 Nov 26 Jan 22 Aug 27	Locks, Electric (ARE) Logic Analyzer (see listing under TEST EQUIPME Logic Probe (see listing under TEST EQUIPMEN Logic Pulser (see listing under TEST EQUIPMEN Locking at Lesens (Bernard) Low Voltage (SQ)  Magnanov E34018 (SQ) Magnetic Phono Preamp (ARE) Measurements with ICs, Making (Trietley)	Mar 10 NT) ) ) ) 1) R Oct 22 Sep 79 Oct 85 Mar 6 May 63	VCR Signal Distribution System (ER) Radar Signal Detector (Hodowenec) Speed-Gun Controller (CHStevens) Aug 3 Radio (also asse ANY IOUE RADIO) Aurcraft Radio on the FM Band (ARC) Antenna, VTH JW-2X, Mirage-KLM (ER) Communications (EPECULECT) From DC to Microweve (Bernard) Now World Of (Kobb) Communications Corner (D)(Friedman)  Amateur Packet Switching Broadband Amplifiers	Jul 52 Jul 10 Jul 10 May 24 Sep 45 Sep 45 Sep 49 11 92, Apr 105, Jul 89 Apr 105
Center, G.E. Scatmer Receiver BOOXLT, Uniden-Bear cat MX-7000, Regumery Storeo Symthesizer, Telephane Te-600 Rhoades Telephane Tester, Radio Shack Telephane, Tester, Radio Shack Telephane, Tester, Radio Shack Tester, Systems Video Board, Chaufter, 518 Systems Wireless Solaker System, WTS-1, Nady  4007, Versattle, the (Marston) FET, High Power Stereo Amp (C)(Simpson and Clarke) Jun 63, Jul 56, A	Mar 28 Sep 14 Feb 40 Jul 23 Oct 27 Apr 26 Nov 26 Jan 22 Aug 27	Locks, Electric (ARE) Logic Analyzer (see labing under TEST EQUIPME Logic Probe (see labing under TEST EQUIPMENT Logic Pulser (see labing under TEST EQUIPMENT Logic Pulser (see labing under TEST EQUIPMENT Looking at Lasers (Bernard)  Jun 39, LTI Low Voltage (SQ)  Magnavor E34016 (SQ) Magnetic Phono Preamp (ARE) Measurements with ICs, Making (Triotley) Measurements with ICs, Making (Triotley)	Mar 10 NT) ) ) 1) R Oct 22 Sep 79 Oct 85 Mar 8	VCR Signal Distribution System (ER) Radar Signal Detector (Hoditivetine) Speed-Gun Controller (CHStevens) Aug 3 Radio (also see AlyTiQUE RADIO) Aucraft Radio on the FM Band (ARE) Antenna, VHF JV-2X, Mirage-KLM (ER) Communications (SPECSISCT) From DC to Microtivere (Bernard) Now World Of (Robb) Communications Corner (D)(Friedman) Aug 84, C Amateur Packet Switching Browdoand Ampliflers Closed Captioning	Jul 52 10, LTR Sep 14  Jul 10 May 24 Sep 45 Sep 45 Sep 49 11 92, Apr 105, Iul 89, Aug 81, Jul 89 Apr 105 Oct 92
Center, G.E.  Sciencer Receiver  BOOXLT, Uniden-Bearcat  Mb7-7000, Reguncy  Nerro Symthestret. Teleplapter TE-600 Rhoades Telephone Tester, Radio Shack Television, Projection KR, GR-4500, Heathlot Tracker, 2000, Huntron  VCR Distribution System, Rabbit Systems Video Board, Chaulfer, STB Systems Wireless Spoaker System, WTS-1, Nady  4007, Versatife, the (Marston)  FET, High Power Stereo Amp (CXSimpson and Clarke)  Jun 63, Jul 56, A  LTR	Mar 28 Sep 14 Feb 40 Jul 23 Oct 27 Apr 26 Nov 26 Jan 22 Aug 27	Locks, Electric (ARE) Logic Analyzer (see listing under TEST EQUIPME Logic Probe (see listing under TEST EQUIPMENT Logic Poker (see listing under TEST EQUIPMENT Logic Poker (see listing under TEST EQUIPMENT Looking at Listers (Bernard) July 39, LTI Low Voltage (SQ)  Magnanov E34018 (SQ) Magnatic Phono Preamp (ARE) Measurements with ICs, Making (Trietley) Measuring Speaker Impedance (ARE) Medical Electronice	Mar 10 NT) ) ) R Oct 22 Sep 79 Oct 85 Mar 6 May 63 Apr 6	VCR Signal Distribution System (ER) Radar Signal Detector (Hodowenec) Speed-Gun Controller (CHStevens) Aug 3 Radio (also asse ANY IOUE RADIO) Aurcraft Radio on the FM Band (ARC) Antenna, VTH JW-2X, Mirage-KLM (ER) Communications (EPECULECT) From DC to Microweve (Bernard) Now World Of (Kobb) Communications Corner (D)(Friedman)  Amateur Packet Switching Broadband Amplifiers	Jul 52 10, LTR Sep 14  Jul 10 May 24 Sep 45 Sep 45 Sep 49 11 92, Apr 105, (u) 83, Aug 81, (oct 92, Nov 80 Jul 89 Apr 105 Oct 92 Sep 84 May 92
Center, G.E Scanner Receiver BOOKLT, Uniden-Bear cat MDC-7000, Reguncy May 26, LTR Storeo Synthesizer, Telepiapter TE-600 Rhoades Telephone Tester, Radio Shack Television, Projection KR, GR-4500, Heathlot Tracker, 2000, Humbon VCR Distribution System, Rabbit Systems Video Board, Chauffer, STB Systems Video Board, Chauffer, STB Systems Wireless Spokker System, WTS-1, Nady  4007, Versatile, the (Marston) FET, High Power Stereo Amp (C)(Simpson and Clarke) Jun 63, Jul 56, A LTR Fiber Optic Communications (COMC)	Mar 28 Sep 14 Feb 40 Jul 23 Oct 27 Apr 26 Nov 26 Jen 22 Aug 27	Locks, Electric (ARE) Logic Analyzer (see listing under TEST EQUIPME Logic Probe (see listing under TEST EQUIPMENT Logic Pulser (see listing under TEST EQUIPMENT Logic Pulser (see listing under TEST EQUIPMENT Low Voltage (SQ)  Magnanos E34016 (SQ) Magnanos with ICs, Making (Trietley) Measurements with ICs, Making (Trietley) Medical Electronics Healing with Electronics (Fish)	Mar 10 NT) ) ) ) 1) R Oct 22 Sep 79 Oct 85 Mar 6 May 63	VCR Signal Distribution System (ER) Radar Signal Detector (Notitivernec) Speed-Gun Controller (CMStevens) Aug 3 Radio (also see ANYIOUE RADIO) Ancraft Radio on the FM Band (ARE) Antenna, VT+F JV-2X, Mirage-KLM (ER) Communications (ERPECSEC) From DC to Microserve (Elemand) Now World Of (Robb) Communications Corner (D)(Friedman) Feb 98, Mi May 90, J Amateur Packet Switching Broadband Amplifiors Closed Captioning Communications Wars Drose-Country Networking Diversity Reception. The Return of	Jul 52 10, LTR Sep 14  Jul 10 May 24 Sep 45 Sep 45 Sep 45 Sep 49 17 92, Apr 105, (u) 89, Aug 81, (u) 89, Aug 8
Center, G.E Scanner Receiver BOXLT. Uniden-Bear cat MDC-7000, Regundry Storeo Synthesizer, Telepiapter TE-600 Rhoades Telephone Tester, Radio Shack Television, Projection Kr. GR-4500, Heathlof Tracker, 2000, Huntron VCR Distribution System, Rabbit Systems Video Board. Chauffer, STB Systems Wireless Spoaker System, WTS-1, Nady  4007, Versatile, the (Marston) FET, High Power Stereo Amp (C)(Simpson and Clarke) Jun 63, Jul 56, A LTR Fiber Optic Communications (COMC) Flasher, Sequential (NI)	Mar 28 Sep 14 Feb 40 Jul 23 Oct 27 Apr 26 Nov 26 Jan 22 Aug 27 Sep 63 sug 57, Nov 10 May 90 Dec 32	Locks, Electric (ARE) Logic Analyzer (see isting under TEST EQUIPME Logic Probe (see isting under TEST EQUIPMENT Logic Probe (see isting under TEST EQUIPMENT Logic Prober (see isting under TEST EQUIPMENT Looking at Lasers (Bernard)  Jun 39, LTI Low Voltage (SQ)  Magnavov E34016 (SQ) Magnetic Phono Preamp (ARE) Measurements with ICB, Making (Trietley) Measuring Speaker Impedance (ARE) Medical Electronics Healing with Electronics Healing with Electronics Hotylic Technologues	Mar 10 NT) ) ) R Oct 22 Sep 79 Oct 85 Mar 6 May 63 Apr 6	VCR Signal Distribution System (ER) Radar Signal Detector (Hodowenec) Speed-Gun Controller (CHStevens) Aug 3 Radio (also see AN/TIOUE RADIO) Aurcraft Radio on the FM Band (ARC) Antenna, VT-F JV-2X, Mirage-KLM (ER) Communications (EPECETECT) From DC to Microweve (Bernard) Now World Of (Kobb) Communications Corner (D)(Friedman)  Amateur Packet Switching Broadband Amplifiers Closed Captioning Communications Wars Cross-Country Networking Diversity Reception, The Return of Fiber Optic	Jul 52 Jul 10 Jul 10 May 24 Sep 45 Sep 45 Sep 49 17 92, Apr 105, (u) 89, Aug 81, (oct 92, Now 80 Jul 89 Apr 105 Oct 92 Sep 84 Mar 92 Feb 96 May 90
Center, G.E Scanner Racelver BOOXLT, Uniden-Beer cat MDC-7000. Regumery Storeo Synthesizer Telephapter TE-600 Rhoades Yelephone Tester. Radio Shack Telephane Tester. Radio Shack Telephane. Post of the Systems Video Board. Chaufter, STB Systems Wireless Spoaker System, WTS-1, Nady  4007, Versatile. the (Marston) FET, High Power Stereo Amp (CySimpson and Clarke) Jun 63, Jul 56, A LTR Fiber Optic Communications (COMC) Flasher, Sequential (NI) Freetwood (SQ)	Mar 28 Sep 14 Feb 40 Jul 23 Oct 27 Apr 26 Nov 26 Jen 22 Aug 27 Sep 63	Locks, Electric (ARE) Logic Analyzer (see listing under TEST EQUIPME Logic Probe (see listing under TEST EQUIPMENT Logic Pulser (see listing under TEST EQUIPMENT Logic Pulser (see listing under TEST EQUIPMENT Low Voltage (SQ)  Magnanos E34016 (SQ) Magnanos with ICs, Making (Trietley) Measurements with ICs, Making (Trietley) Medical Electronics Healing with Electronics (Fish)	Mar 10 NT) ) ) ) R Oct 22 Sep 79 Oct 85 Mar 6 May 63 Apr 6	VCR Signal Distribution System (ER) Radar Signal Detector (htddowerec) Speed-Gun Controller (CMStevens) Aug 3 Radio (also see AlyTiOUE RADIO) Aircraft Radio on the FM Band (ARC) Antenna, V14F JV-2X, Mirage-KLM (ER) Communications (SPECSECT) From DC to Microwere (Bernard) Now World Of (Kob) Communications Corner (D)(Friedman) Feb 96, Mi May 90, J Amateur Packet Switching Broadband Amplifices Closed Captioning Communications Varis Dross-Country Networking Diversity Reception. The Pertum of Fiber Optic Private Amateur Communications Spiles and Cures	Jul 52 10, LTR Sep 14  Jul 10 May 24 Sep 45 Sep 45 Sep 49 11 92, Apr 105, Iul 89, Aug 81, Jul 89 Apr 105 Oct 92 Sep 84 Mar 92 Feb 96 May 90 Nov 80
Center, G.E Scanner Racelver BOOKLT, Uniden-Bear cat MDC-7000, Regumery Storeo Symbiosizet Teledapter TE-600 Rhoades Telephone Tester, Radio Shack Tester, Systems Video Board. Chaufter, 518 Systems Wireless Solaker System, WTS-1, Nady  4007, Versattle, the (Marston) FET, high Power Stereo Amp (C)(Simpson and Clarke) Jun 63, Jul 56, A LTR Fiber Optic Communications (COMC) Flasher, Sequential (NI) Fleetwood (SiG) Flood Allarm (NI)(Cook)	Mar 28 Sep 14 Feb 40 Jul 23 Oct 27 Apr 26 Nov 26 Jan 22 Aug 27 Sep 63 Jul 57, Nov 10 May 90 Dec 32 Aug 75	Locks, Electric (ARE) Logic Analyzer (see listing under TEST EQUIPME Logic Probe (see listing under TEST EQUIPMENT Logic Poker (see listing under TEST EQUIPMENT Logic Poker (see listing under TEST EQUIPMENT Lockling at Listers (Bernard)  Jun 39, LTI Low Voltage (SQ)  Magnanov E34018 (SQ) Magnatic Phono Preamp (ARE) Measurements with ICS, Making (Trietley) Measuring Speaker Impedance (ARE) Medical Electronics Heating with Electronics Heating with Electronics Compact Disc Cleaner,	Mar 10 NT) ) ) ) R Oct 22 Sep 79 Oct 85 Mar 6 May 63 Apr 6	VCR Signal Distribution System (ER) Radar Signal Derector (Hodowerec) Speed-Gun Controller (CHStevens) Aug 3 Radio (elso see Aly (100 E RADIO) Aurcan Radio on the FM Band (ARC) Antenna, Vriff JV-2X, Mirage-KLM (ER) Communications (BPECSINCT) From DC to Microselve (Bernard) Now World Of (Kobb) Communications Corner (D)(Friedman) Feb 98, May 90, J Amateur Packet Swriching Broadband Amplifiors Closed Captioning Communications Varia Cross-Country Networking Diversity Reception, The Return of Filter Optic Private Amateur Communications Spikes and Cures Crystal, Old Tree (C)(O'Brisin)	Jul 52 Jul 10 Jul 10 May 24 Sep 45 Sep 45 Sep 49 17 92, Apr 105, (u) 83, Aug 81, (o) 105 Oct 92 Sep 84 May 20 Feb 96 May 90
Center, G.E Scanner Racelver BOXLT. Uniden-Bear cat MX-7000, Regumery Storoo Synthesizer Teledapter TE-600 Rhoades Telephone Tester. Radio Shack Television, Projection Kr. GR-4500, Heathlot Tracker, 2000, Hunton VCR Distribution System. Rabbit Systems Video Board. Chaufler, STB Systems Wireless Spoaker System, WTS-1, Nady  4007, Versatile, the (Marston) FET, High Power Stereo Amp (CX/Simpson and Clarke) Jun 63, Jul 56, A LTR Fiber Optic Communications (COMC) Flasher, Sequential (NI) Flasher, Sequential (NI) Flasher, Sequential (NI) Fluorescent Lights (ARE) Flybacts	Mar 28 Sep 14 Feb 40 Jul 23 Oct 27 Apr 26 Nov 26 Jan 22 Aug 27 Sep 63 Jul 57, Nov 10 May 90 Dec 32 Aug 75 Apr 100	Locks, Electric (ARE) Logic Analyzer (see listing under TEST EQUIPME Logic Probe (see listing under TEST EQUIPMENT Logic Probe (see listing under TEST EQUIPMENT Logic Prober (see listing under TEST EQUIPMENT Logic Prober (Bernard)  Magnavov E34018 (SQ) Magnavov	Mar 10 NT) )) 1) R Oct 22 Sep 79 Oct 85 Mar 6 May 63 Apr 6 Apr 78	VCR Signal Distribution System (ER) Radar Signal Detector (Hodiovernec) Speed-Gun Controller (CMStevens) Aug 3 Radio (also see AlyTiOUE RADIO) Ancraft Radio on the FM Band (ARE) Antenna, V-F JW-2X, Mirage-KLM (ER) Communications (ERECSEC) From DC to Microwieve (Bernard) Now World Of (Kobb) Communications Corner (D)(Friedman) Feb 98, Mr May 90, J Aug 84, C Amateur Packet Switching Broadband Amplifiers Closed Captioning Communications Wars Cross-Country Networking Diversity Reception, The Petum of Fiber Optic Preside Amateur Communications Spikes and Cures Crystal, Old Time (C)(O'Brish) Early	Jul 52 Jul 10 May 24 Sep 45 Sep 45 Sep 45 Sep 49 Jul 10 May 24 May 24 May 24 May 25 May 80 Apr 105 Oct 92 Sep 84 Mar 92 Feb 96 May 90 Nov 80 Aug 81 Oct 54
Center, G.E Scanner Racelver BOOKLT, Uniden-Bear cat MDC-7000, Regumery Storeo Symthesizet, Teledapter TE-600 Rhoades Telephone Tester, Radio Shack Tester, 2000, Humbron VCR Distribution System, Babbit Systems Video Board, Chaufter, 518 Systems Wireless Soloaker System, WTS-1, Nady  4007, Versattle, the (Marston) FET, High Power Stereo Amp (C)(Simpson and Clarke) Jun 63, Jul 56, A LTR Fiber Optic Communications (COMC) Flanter, Sequential (NI) Fleetwood (SiO) Flood Alarm (NI)(Cook) Fluorescent Lights (ARIE) Flybacti Hot (SiO)	Mar 28 Sep 14 Feb 40 Jul 23 Oct 27 Apr 26 Nov 26 Jan 22 Aug 27 Sep 63 Jul 57, Nov 10 May 90 Dec 32 Aug 75 Apr 100 Sep 12	Locks, Electric (ARE) Logic Analyzer (see listing under TEST EQUIPME Logic Probe (see listing under TEST EQUIPMENT Logic Poles (see listing under TEST EQUIPMENT Logic Poles (see listing under TEST EQUIPMENT Locking at Listers (Bernard)  Magnanov E34018 (SQ)  Magnanov E34018 (SQ)  Magnatic Phono Pearrip (ARE) Measurements with ICs, Making (Trietley) Measuring Speaker Impedance (ARE) Medical Electronics Healting with Electronics (Fish)  Moville Technologies Compact Disc Cleaner, Phot-On-Off (ERI (Fiction) Apr 34, LT Memory (see listing under COMPUTER)  Microprocessor, The, A Decade of Change A (Groenblett)	Mar 10 NT) ) ) ) R Oct 22 Sep 79 Oct 85 Mar 6 May 63 Apr 6	VCR Signal Distribution System (ER) Redar Signal Detector (Notitivernec) Speed-Gun Controller (CMStevens) Aug 3 Radio (also see ANYLOUE RADIO) Ancraft Radio on the FM Band (ARE) Antenna, VT+F JV-2X, Mirage-KLM (ER) Communications (ERPECSEC) From DC to Microserve (Elemand) Now World Of (Kobb) Communications Corner (D)(Friedman) Feb 98, Mi May 90, J Amateur Packet Switching Broadband Amplifiors Closed Captioning Communications Varia Diversity Reception. The Return of Fiber Optic Pretail Amateur Communications Spikes and Cures Crystal, Old Terre (C)(O'Bran) Early Days OL The (Citilord) History (ARE)	Jul 52 10, LTR Sep 14  Jul 10 May 24 Sep 45 Sep 45 Sep 49 11 92, Apr 105, Iul 89, Aug 81, Jul 89 Apr 105 Oct 92 Sep 84 Mar 92 Feb 96 May 90 Nov 80
Center, G.E Scanner Receiver BOOKLT, Uniden-Bear cat MDC-7000, Reguncy May 26, LTR Storeo Synthesizer, Telepiapter TE-600 Rhoades Telephone Tester, Radio Shack Television, Projection KR, GR-4500, Heathlot Tracker, 2000, Humbon VCR Distribution System, Rabbit Systems Video Board, Chauffer, STB Systems Video Board, Chauffer, STB Systems Vireless Spoaker System, WTS-1, Nady  4007, Versatile, the (Marston) FET, High Power Stereo Amp (C)(Simpson and Clarke) Jun 63, Jul 56, A LTR Fiber Optic Communications (COMC) Plantier, Sequential [NI] Fleetwood (SQ) Floorescent Lights (ARIE) Flyback Hot (SQ) Shorted (SQ)	Mar 28 Sep 14 Feb 40 Jul 23 Oct 27 Apr 26 Nov 26 Jan 22 Aug 27 Sep 63 Jug 57, Nov 10 May 90 Dec 32 Aug 75 Apr 100 Sep 12	Locks, Electric (ARE) Logic Analyzer (see listing under TEST EQUIPMENT Logic Probe (see listing under TEST EQUIPMENT Logic Prober (see listing under TEST EQUIPMENT Looking at Listers (Bernard)  Magnition  Magn	Mar 10 NT) ) ) ) ) ) ) ) ) ) ) ) ) ) ) ) ) ) )	VCR Signal Distribution System (ER) Radar Signal Detector (Hodowenec) Speed-Gun Controller (CMStevens) Aug 3 Radio (also see ANYTOUE RADIO) Ancraft Radio on the FM Band (ARC) Antenna, V-F-JW-2X, Mirage-KLM (ER) Communications (SPECSIEC) From DC to Microwene (Bernard) Now World Of (Kobb) Communications Corner (D)(Friedman) Feb 96, Mi May 90, J Aug 84, C Amateur Packet Switching Broadoand Amplifices Closed Captioning Communications Varis Drose-Country Networking Diversity Reception. The Pertum of Fiber Optic Private Amateur Communications Spikes and Cures Crystal, Old Time (C)(O'Brian) Early Days OL The (Ciliford) History (ARIE) FM	Jul 52 Jul 10 May 24 Sep 45 Sep 45 Sep 45 Sep 49 Jul 10 Apr 105 Oct 92 Sep 84 Mar 92 Feb 96 May 90 Nov 80 Aug 81 Oct 54 Jul 51 Nov 50 eb 106 Mar 86
Center, G.E Scanner Receiver BOXLT. Uniden-Bear cat MDC7000, Regundry Storeo Synthesizer, Telediapter TE-600 Rhoades Telephone Tester, Radio Shack Television, Projection KR, GR-4500, Heathlot Tracker, 2000, Huntron VCR Distribution System, Rabbit Systems Video Board, Chauffer, STB Systems Wireless Spoaker System, WTS-1, Nady  4007, Versatife, the (Marston) FET, high Power Stereo Amp (C)(Simpson and Clarke) Jun 63, Jul 56, A LTR Fiber Optic Communications (COMC) Flanter, Sequential (NI) Fleetwood (SO) Flood Alarm (NI)(Cook) Fluorescent Lights (ARIE) Flyback Hot (SO) Shortad (SO) FM (see listing under RADIO)	Mar 28 Sep 14 Feb 40 Jul 23 Oct 27 Apr 26 Nov 26 Jan 22 Aug 27 Sep 63 Jul 57, Nov 10 May 90 Dec 32 Aug 78 Apr 100 Sep 12	Locks, Electric (ARE) Logic Analyzer (see listing under TEST EQUIPME Logic Probe (see listing under TEST EQUIPMENT Logic Probe (see listing under TEST EQUIPMENT Logic Pulser (see listing under TEST EQUIPMENT Looking at Listers (Bernard)  Magnavov E34016 (SQ) Magnetic Phono Preamp (ARE) Measurements with ICIs, Making (Trietley) Measurements electronics (Fish) Molviet Technologies Compact Disc Cleanes, Phot-On-Off (ER) (Fiction) Apr 34, LTI Memory (see listing under COMPUTER) Microgroussag, The, A Decade of Change A (Groenblatt) Microsewe (see listing under TEST EQUIPMENT) Mini Massc Synthesizer (G)	Mar 10 NT) )) 1) R Oct 22 Sep 79 Oct 85 Mar 6 May 63 Apr 6 Apr 78	VCR Signal Distribution System (ER) Redar Signal Detector (Noticetenec) Speed-Gun Controller (CMStevens) Aug 3 Redio (elso see AlyTiQUE RADIO) Ancraft Radio on the FM Band (ARE) Antenna, VT+F JV-2X, Minage-KLM (ER) Communications (ElleCSECT) From DC to Microseive (Bernard) Now World Of (Robb) Communications Corner (D)(Friedman) Feb 98, Minay 60, J Aug 84, C Amateur Packet Switching Broadband Amplifiers Closed Captioning Communications Wars Crosed Captioning Diversity Recopion. The Return of Fiber Optic Private Amateur Communications Spikes and Cures Crystal, Old Time (C)(O'Brian) Early Days OL The (Cillord) History (ARE)	Jul 52 Jul 10 Jul 10 May 24 Sep 45 Sep 45 Sep 49 In 92, Apr 105, (u) 83, Aug 81 Oct 92 Sep 84 Mar 92 Feb 96 May 90 Nov 80 Aug 81 Oct 54 Jul 61, Nov 50
Center, G.E Scanner Racelver BOXLT. Uniden-Bear cat MDX-7000, Regumer) Storeo Synthesizer Teledapter TE-600 Rhoades Telephone Tester. Radio Shack Television, Projection Kr. GR-4500, Heathlot Tracker, 2000, Hunton VCR Distribution System. Rabbit Systems Video Board. Chaufler, STB Systems Wireless Spoaker System, WTS-1, Nady  4007, Versatile, the (Marston) FET, High Power Stereo Amp (CX/Simpson and Clarke) Jun 63, Jul 56, A LTR Fiber Optic Communications (COMC) Flesher, Sequential (NI) Flesher, Sequential (NI) Fluorescent Lights (ARE) Flybacts Hot (SO) Shoraid (SO) FM (see listing under RADIO) Foreign Radio (SQ)	Mar 28 Sep 14 Feb 40 Jul 23 Oct 27 Apr 26 Nov 26 Jan 22 Aug 27 Sep 83 Jul 57, Nov 10 May 90 Dec 32 Aug 78 Apr 100 Sep 12 Aug 78 Jul 83 Sep 79	Locks, Electric (ARE) Logic Analyzer (see listing under TEST EQUIPME Logic Probe (see listing under TEST EQUIPMENT Logic Probe (see listing under TEST EQUIPMENT Logic Pulser (see listing under TEST EQUIPMENT Looking at Listers (Bernard)  Man 39, LTI Low Voltage (SQ)  Magnetic Phono Preamp (ARE) Measurements with IC3, Making (Triotley) Measurements with IC3, Making Medical Electronics Heating with Electronics (Fish) Morvite Technologies Compact Disc Cleanier, Phot-On-Off (ERI (Fiction) Memory (see listing under COMPUTER) Microprocessor, The, A Discade of Change A (Groenblett)	Mar 10 NT) )) 1) 12 Oct 22 Sep 79 Oct 85 Mar 6 May 63 Apr 6 Apr 78	VCR Signal Distribution System (ER) Radar Signal Detector (Hodowenec) Speed-Gun Controller (CHStevens) Aug 3 Radio (also see ANTICUE RADIO) Ancraft Radio on the FM Band (ARC) Antenna, VT-F JV-2X, Mirage-KLM (ER) Communications (SPECSIECT) From DC to Microweve (Bernard) Now World Of (Kobb) Communications Corner (D)(Friedman)  Amateur Packet Switching Broadband Amplifiers Closed Captioning Communications Wars Crose-Country Networking Diversity Reception, The Return of Fiber Optic Private Amateur Communications Spikes and Cures Crystal, Old Time (C)(O'Brain) Early Days Ot, The (Ciritord) History (ARE) Reporting Soorwave Reception (ARE) Scanner	Jul 52 Jul 10 May 24 Sep 45 Sep 45 Sep 49 If 92, Apr 105, (u) 89, Aug 81, (oct 92, Nov 80 Jul 89 Apr 105 Oct 92 Sep 84 Mar 92 Feb 96 May 90 Nov 80 Aug 81 Oct 54 Jul 61, Nov 50 eb 106, Mar 86 Jun 28
Center, G.E Scanner Racelver BOOKLT, Uniden-Beer cat MDC7000. Regumery Storeo Synthesizer. Telephapter TE-600 Rhoades Telephone Tester. Radio Shack Telephone System. Rabbit Systems Video Board. Chauffer, 5TB Systems Wireless Spoaker System, WTS-1, Nady  4007, Versatile, the (Marston) FET, High Power Stereo Amp (C)(Simpson and Clarke)  Fiber Optic Communications (COMC) Flasher, Sequential (NI) Fibertwood (SQ) Flood Alarm (NI)(Cook) Fluorescent Lights (ARIE) Flyback Hot (SQ) Shorad (SQ) FM (see listing under RADHO) Foreign Radio (SQ) French Connection (SQ)	Mar 28 Sep 14 Feb 40 Jul 23 Oct 27 Apr 26 Nov 26 Jan 22 Aug 27 Sep 63 Sep 63 Sep 63 Sep 78 Aug 75 Aug 75 Aug 75 Aug 75 Jul 83 Sep 78 Jul 83	Locks, Electric (ARE) Logic Analyzer (see listing under TEST EQUIPME Logic Probe (see listing under TEST EQUIPMENT Logic Poles (see listing under TEST EQUIPMENT Logic Poles (see listing under TEST EQUIPMENT Looking at Listers (Bernard)  Magnanov E34018 (SQ)  Magnatic Phono Plearing (ARE) Measurements with IC9, Making (Trietley) Measurements with IC9, Making (Trietley) Medical Electronics Healting with Electronics (Fish) Moville Technologies Compact Disc Cleanes, Phot-On-Off (ERI (Fiction) Memory (see listing under COMPUTER) Microprocessor, The, A Decade of Change A (Groenblett) Mini Matter, Synthesizer (G) Nirage-RUM Anterna, VHF, JV-2X (ER)	Mar 10 NT) ) ) ) R Oct 22 Sep 79 Oct 85 Mar 6 May 63 Apr 6 Apr 78 R Oct 23 Apr 61 Feb 78 Jun 24	VCR Signal Distribution System (ER) Radar Signal Detector (Hodiovernec) Speed-Gun Controller (CMStevens) Aug 3 Radio (also see ANYIOUE RADIO) Ancraft Radio on the FM Band (ARE) Antenna, VT-F UV-2X, Mirage-KLM (ER) Communications (ERPECSEC) From DC to Microwine (Bernard) New World Of (Robb) Communications Corner (D)(Friedman) Feb 98, Mi May 90, U Aug 84, C Amateur Packet Switching Browdound Amplifiers Closed Captioning Communications Vars Crose-Country Networking Diversity Reception, The Return of Filter Ortic Pretail Amateur Communications Spites and Cures Crystal, Old Terres (C)(O'Bran) Early Days CI. The (Citilord) History (ARE) Reporting Shortwave Reception (ARE) Scanner Booster (SQ)	Jul 52  Jul 10  May 24  Sep 45  Sep 45  Sep 49  If 92, Apr 105, (u) 83, Aug 81, Oct 92  Sep 84  Apr 105  Oct 92  Sep 84  Mar 92  Feb 96  May 90  Nov 80  Aug 81  Oct 54  Jul 51, Nov 50  eb 106, Mar 85  Apr 14
Center, G.E Scanner Receiver BOOKLT, Uniden-Bearcat MDC-7000, Reguncy May 26, LTR Storeo Synthesizer, Teleolopter TE-600 Rhoades Teleophone Tester, Radio Shack Teleophone Tester, Radio Shack Teleophone Tester, Radio Shack Teleophone Tester, Rabiot Systems Video Board, Chauffer, STB Systems Video Board, Chauffer, STB Systems Video Board, Chauffer, STB Systems Wireless Spokker System, WTS-1, Nady  4007, Versatile, the (Marston) FET, High Power Stereo Amp (C)(Simpson and Clarke) Jun 63, Jul 56, A LTR Fiber Optic Communications (COMC) Flasher, Sequential [NI] Fleetwood (SQ) Flood Alarm (NI)(Cook) Fluorescent Lights (ARE) Flyback Hot (SQ) Shorted (SQ) Foreign Radio (SQ) Frequency and Parlod (ARE)	Mar 28 Sep 14 Feb 40 Jul 23 Oct 27 Apr 26 Nov 26 Jan 22 Aug 27 Sep 63 Sep 63 Sep 63 May 90 Dec 32 Aug 78 Apr 100 Sep 12 Aug 78 Jul 83 Feb 12	Locks, Electric (ARE) Logic Analyzer (see listing under TEST EQUIPME Logic Probe (see listing under TEST EQUIPMENT Logic Probe (see listing under TEST EQUIPMENT Logic Pulser (see listing under TEST EQUIPMENT Looking at Listers (Bernard)  Magnavor E34016 (SQ)  Magnavor E34016 (SQ)  Magnavor Massuring Speaker Impedance (ARE) Medical Electronics (Fish) Molville Technologies Compact Disc Cleaner Photo-Polit (ERI) (Fiction) Memory (see listing under COMPUTER) Microgrossisse, The A Decade of Change A (Groenblatt) Microwine (see listing under TEST EQUIPMENT) Mini Massc Synthesizer (G) Mirage-KUM Antenna, YHE, JM-2X (ERI) Misscrivergamus (SQ)	Mar 10 NT) )) 1) 12 Oct 22 Sep 79 Oct 85 Mar 6 May 63 Apr 6 Apr 78	VCR Signal Distribution System (ER) Redar Signal Detector (Notitivernec) Speed-Gun Controller (CMStevens) Aug 3 Radio (also see ANYTOUE RADIO) Ancraft Radio on the FM Band (ARE) Antenna, VT+F JV-2X, Mirage-KLM (ER) Communications (ERPECSEC) From DC to Microserve (Elemand) Now World Of (Kobb) Communications Corner (D)(Friedman) Feb 98, Mi May 90, J Aug 84, C Amateur Packet Switching Broadband Amplifiors Closed Captioning Communications Varia Lings-Country Networking Diversity Reception. The Return of Fiber Optic Pretail Amateur Communications Spikes and Cures Crystal, Old Time (C)(O'Bran) Early Days Ct. The (Ciritord) History (ARE) Reporting Shortwave Reception (ARE) Scanner Booster (SQ) Risselver BOOKLT, Uniden-Bracat (ER)	Jul 52 Jul 10 May 24 Sep 45 Sep 45 Sep 45 Sep 49 If 92, Apr 105, (u) 89, Aug 81, (o) Ct 92 Sep 84 Mar 92 Feb 96 May 90 Aug 81 Oct 54 Jul 61, Nov 50 eb 106, Mar 86 Apr 94 Jun 28
Center, G.E Scanner Receiver BOXLT. Uniden-Bear cat MDC7000, Regundry Storeo Symbiostrer. Telediapter TE-600 Rhoades Telephone Tester. Radio Shack Telephone Tester. Radio Shack Telephone Tester. Radio Shack Telephone Tester. Radio Shack Tracker, 2000, Harnton VCR Distribution System. Rabbit Systems Video Board. Chauffer, STB Systems Wireless Spoaker System, WTS-1, Nady  4007, Versatife. the (Marston) FET, High Power Stereo Amp (C)(Simpson and Clarke)  Fiber Optic Communications (COMC) Flasher, Sequential [NI] Fleetwood (SQ) Flood Alarm (NI)(Cook) Fluorescent Lights (ARE) Flyback Hot (SQ) Shorad (SQ) Fm (see listing under RADIO) Foreign Radio (SQ) Frequency and Partod (ARE) Frequency and Partod (ARE) Frequency Counter (see listing under TEST EQUIP)	Mar 28 Sep 14 Feb 40 Jul 23 Oct 27 Apr 26 Nov 26 Jan 22 Aug 27 Sep 63 Sep 63 Sep 12 Aug 78 Aug 78 Jul 83 Sep 78 Jul 83 Feb 12 MENT)	Locks, Electric (ARE) Logic Analyzer (see listing under TEST EQUIPME Logic Probe (see listing under TEST EQUIPMENT Logic Poles (see listing under TEST EQUIPMENT Logic Poles (see listing under TEST EQUIPMENT Looking at Listers (Bernard)  Magnanov E34018 (SQ)  Magnatic Phono Plearing (ARE) Measurements with IC9, Making (Trietley) Measurements with IC9, Making (Trietley) Medical Electronics Healting with Electronics (Fish) Moville Technologies Compact Disc Cleanes, Phot-On-Off (ERI (Fiction) Memory (see listing under COMPUTER) Microprocessor, The, A Decade of Change A (Groenblett) Mini Matter, Synthesizer (G) Nirage-RUM Anterna, VHF, JV-2X (ER)	Mar 10 NT) ) ) ) R Oct 22 Sep 79 Oct 85 Mar 6 May 63 Apr 6 Apr 78 R Oct 23 Apr 61 Feb 78 Jun 24	VCR Signal Distribution System (ER) Radar Signal Detector (Hodowerec) Speed-Gun Controller (CMStevens) Aug 3 Radio (also see AlyTiOUE RADIO) Ancraft Radio on the FM Band (ARC) Antenna, V1-F JV-2X, Mirage-KLM (ER) Communications (ERECSIEC) From DC to Microwere (Bernard) Now World Of (Kobb) Communications Corner (D)(Friedman) Feb 96, Mi May 90, J Aug 84, C Amateur Packet Switching Broadoand Amplifiers Closed Captioning Communications Vars Crose-Country Networking Diversity Reception. The Petum of Fiber Optic Private Amateur Communications Spikes and Cures Crystal, Old Time (C)(O'Brian) Early Days Ot, The (Cellord) Hastory (ARE) Reporting Shorhsive Reception (ARE) Scanner Booster (SQ) Bincelore BOOXLT, Uniden-Bharcat (ER) Mill 7000, Regency (ER) May 2	Jul 52 Jul 10 May 24 Sep 14 Sep 14 Sep 15 Sep 45 Sep 45 Sep 49 If 92, Apr 105, Jul 89 Apr 105 Oct 92 Sep 84 Mar 92 Feb 96 May 90 Nov 80 Aug 81 Oct 54 Jul 61, Nov 50 eb 106, Mar 86 Apr 144 Jan 28 Sep 79 Mar 26 SE, LTR Sep 14
Center, G.E Scanner Receiver BOOKLT, Uniden-Bearcat MDC-7000, Reguncy May 26, LTR Storeo Synthesizer, Teleolopter TE-600 Rhoades Teleophone Tester, Radio Shack Teleophone Tester, Radio Shack Teleophone Tester, Radio Shack Teleophone Tester, Rabiot Systems Video Board, Chauffer, STB Systems Video Board, Chauffer, STB Systems Video Board, Chauffer, STB Systems Wireless Spokker System, WTS-1, Nady  4007, Versatile, the (Marston) FET, High Power Stereo Amp (C)(Simpson and Clarke) Jun 63, Jul 56, A LTR Fiber Optic Communications (COMC) Flasher, Sequential [NI] Fleetwood (SQ) Flood Alarm (NI)(Cook) Fluorescent Lights (ARE) Flyback Hot (SQ) Shorted (SQ) Foreign Radio (SQ) Frequency and Parlod (ARE)	Mar 28 Sep 14 Feb 40 Jul 23 Oct 27 Apr 26 Nov 26 Jan 22 Aug 27 Sep 63 Sep 63 Sep 12 Aug 78 Aug 78 Jul 83 Sep 78 Jul 83 Feb 12 MENT)	Locks, Electric (ARE) Logic Analyzer (see listing under TEST EQUIPME Logic Probe (see listing under TEST EQUIPMENT Logic Probe (see listing under TEST EQUIPMENT Logic Prober (see listing under TEST EQUIPMENT Looking at Listers (Bernard)  Magnavov E34016 (SQ) Magnetic Probe Preamp (ARE) Measurements with IC's, Making (Trietley) Measurements with IC's, Making (Trietley) Medical Electronics Healting with Electronics (Fish) Molviel Technologues Compact Disc Cleaner, Phot-On-On (ERI (Piction) Memory (see listing under COMPUTER) Microprocessor, The, A Decade of Charge A (Grossburt) Microserve (see listing under TEST EQUIPMENT) Mint Manc Synthesizer (G) Mirage-KLM Anterna, VHF, JV-2X (ER) Microprocessor, VHF, JV-2X (ER) Microproces Electrophoric	Mar 10 NT) )) R Oct 22 Sep 79 Oct 85 Mar 6 May 63 Apr 6 Apr 78 R Oct 23 Apr 61 Feb 78 Jun 24 Sep 79 Jul 83	VCR Signal Distribution System (ER) Redar Signal Detector (Notibulernec) Speed-Gun Controller (CMStevens) Aug 3 Radio (also see AlyTiQUE RADIO) Ancart Radio on the FM Band (ARE) Antenna, VT+F JV-2X, Minage-KLM (ER) Communications (BPECSECT) From DC to Microseive (Bernard) Now World Of (Robb) Communications Corner (D)(Friedman) Feb 98, Minage-KLM (ER) Amateur Packet Switching Brondound Amplifiers Closed Captioning Communications Wars Crosed-Country Networking Diversity Recoption. The Return of Fiber Optic Private Amateur Communications Spikes and Cures Crystal, Old Time (C)(O'Brian) Early Days OL The (Cillord) History (ARE) Reporting Shortwave Reception (ARE) Scanner Booster (SQ) Resolves BOOXLT, Uniden-Briancat (ER) MX-7000, Regency (ER) Telephone Tester (ER)	Jul 52 Jul 10 May 24 Sep 45 Sep 45 Sep 45 Sep 49 Jul 10 Jul 10 May 24 Sep 45 Sep 45 Sep 49 Jul 89 Apr 105, Jul 89 Apr 105 Oct 92, Now 80 Jul 89 Apr 105 Oct 92 Sep 84 Mar 92 Feb 96 May 90 Aug 81 Apr 105 Oct 54 Jul 61, Now 50 eb 106, Mar 86 Apr 14 Jen 28 Sep 79 Mar 26 LTR Sep 14 Jul 23
Center, G.E Scanner Receiver BOXLT. Uniden-Bear cat MDC7000, Regundry Storeo Symbiostrer. Telediapter TE-600 Rhoades Telephone Tester. Radio Shack Telephone Tester. Radio Shack Telephone Tester. Radio Shack Telephone Tester. Radio Shack Tracker, 2000, Harnton VCR Distribution System. Rabbit Systems Video Board. Chauffer, STB Systems Wireless Spoaker System, WTS-1, Nady  4007, Versatife. the (Marston) FET, High Power Stereo Amp (C)(Simpson and Clarke)  Fiber Optic Communications (COMC) Flasher, Sequential [NI] Fleetwood (SQ) Flood Alarm (NI)(Cook) Fluorescent Lights (ARE) Flyback Hot (SQ) Shorad (SQ) Fm (see listing under RADIO) Foreign Radio (SQ) Frequency and Partod (ARE) Frequency and Partod (ARE) Frequency Counter (see listing under TEST EQUIP)	Mar 28 Sep 14 Feb 40 Jul 23 Oct 27 Apr 26 Nov 26 Jan 22 Aug 27 Sep 63 Sep 63 Sep 12 Aug 78 Aug 78 Jul 83 Sep 78 Jul 83 Feb 12 MENT)	Locks, Electric (ARE) Logic Analyzer (see listing under TEST EQUIPME Logic Probe (see listing under TEST EQUIPMENT Logic Probe (see listing under TEST EQUIPMENT Logic Pulser (see listing under TEST EQUIPMENT Looking at Listers (Bernard)  Man 39, LTI Low Voltage (SQ)  Magnetic Phono Preamp (ARE) Measurements, with IC3, Making (Trietley) Measurements, with IC3, Making (Trietley) Measurements, with IC3, Making (Trietley) Measurements, with IC3, Making Medical Electronics Healting with Electronics (Fish) Morvite Technologies Compact Disc Cleaner, Phot-On-Off (ERI (Fiction) Memory (see listing under COMPUTER) Microprocessor, The, A Discade of Change A (Groenblett) Microprocessor, The, A Discade of	Mar 10 NT) )) R Oct 22 Sep 79 Oct 85 Mar 6 May 63 Apr 6 Apr 78 R Oct 23 Apr 61 Feb 78 Jun 24 Sep 79 Jul 83	VCR Signal Distribution System (ER) Radar Signal Detector (Noticetance) Speed-Gun Controller (CMStevens) Aug 3 Radio (also see ANYTOUE RADIO) Ancraft Radio on the FM Band (ARE) Antenna, VT-F UV-2X, Mirage-KLM (ER) Communications (ERPECSEC) From DC to Microseive (Bernard) Now World Of (Robb) Communications Corner (D)(Friedman) Feb 98, Mi May 90, J Aug 84, C Amateur Packet Switching Broadband Amplifiors Closed Captioning Communications Varia Crose-Country Networking Diversity Reception, The Return of Filter Ortic Pretio Amateur Communications Spikes and Cures Crystal, Clid Terre (C)(O'Brain) Early Days CI. The (Citiond) History (ARE) Reporting Shortwove Reception (ARE) Scanner Booster (SQ) Reselves BOXLT, Uniden-Bharcat (ER) MM-7000, Regency (ER) Teterphone Tester (ER) Tremming AM Auto (ARE)	Jul 52  10, LTR Sep 14  Juf 10  May 24  Sep 45  Sep 45  Sep 45  Sep 49  11 92, Apr 105, [ul 83, Aug 81, Oct 92, Nov 80  Apr 105  Oct 92  Sep 84  May 90  Nov 80  Aug 81  Oct 54  Jul 61, Nov 50  eb 106, Mar 86  Sep 79  Mar 26  Sep 14  Jul 23  Sep 14  Jul 23  Sep 14  Sep 12
Center, G.E  Scanner Receiver  BODKLT, Uniden-Bearcat  MDC-7000, Reguency  Storeo Synthesizer, Teleosopter TE-600 Rhoades Telephone Tester, Radio Shack Television, Projection KR, GR-4500, Heathlot Tracker, 2000, Hurston VCR Distribution System, Rabbit Systems Video Board, Chauffer, STB Systems Video Board, Chauffer, STB Systems Wireless Spoaker System, WTS-1, Nady  4007, Versatile, the (Marston) FET, High Power Stereo Amp (C)(Simpson and Clarke)  Jun 63, Jul 56, A LTR  Fiber Optic Communications (COMC) Planter, Sequential (NI) Fleetwood (SQ) Flood Alarm (NI)(Cook) Fluorescent Lights (ARE) Flybact Hot (SQ) Shorted (SQ) French Correction (SQ) Frequency and Partod (ARE) Frequency Counter (see listing under TEST EQUIP) Function Generator (see listing under TEST EQUIP) Function Generator (see listing under TEST EQUIP)	Mar 28 Sep 14 Feb 40 Jul 23 Oct 27 Apr 26 Nov 26 Jan 22 Aug 27 Sep 63 Sep 63 Sep 12 Aug 78 Aug 78 Jul 83 Sep 78 Jul 83 Feb 12 MENT)	Locks, Electric (ARE) Logic Analyzer (see listing under TEST EQUIPME Logic Probe (see listing under TEST EQUIPMENT Logic Probe (see listing under TEST EQUIPMENT Logic Prober (see listing under TEST EQUIPMENT Looking at Listers (Bernard)  Magnavor E34016 (SQ)  Multimater (see listing under TEST EQUIPMENT)	Mar 10 NT) )) R Oct 22 Sep 79 Oct 85 Mar 6 Mar 63 Apr 6 Apr 78 R Oct 23 Apr 61 Feb 76 Jun 24 Sep 79 Jul 83	VCR Signal Distribution System (ER) Radar Signal Detector (Hodiowenec) Speed-Gun Controller (CMStevens) Aug 3 Radio (also see AlyTiOUE RADIO) Ancraft Radio on the FM Band (ARE) Antenna, VT-F JV-2X, Mirage-KLM (ER) Communications (ERECSEE) Communications (ERECSEE) Communications Corner (D)(Friedman) Feb 96, Mirage (D)(Friedman) Feb 96, Mirage (D)(Friedman) Anasteur Packet Switching Broadoand Amplifiers Closed Captioning Communications Vars Cross-Country Networking Diversity Reception, The Petum of Fiber Optic Privatio Amatour Communications Spikes and Cures Crystal, Old Time (C)(O'Brian) Early Days Ot, The (Citiond) History (ARE) Reporting Shortwave Reception (ARE) Scanner Booster (SQ) Baselves BOOXLT, Uniden-Bharcat (ER) MM-7000, Regency (ER) Telephone Tester (ER) Telephone Tester (ER) Radio-Electronics to on the Move (E)(Fenton	Jul 52  10, LTR Sep 14  Juf 10  May 24  Sep 45  Sep 45  Sep 45  Sep 49  11 92, Apr 105, [ul 83, Aug 81, Oct 92, Nov 80  Apr 105  Oct 92  Sep 84  May 90  Nov 80  Aug 81  Oct 54  Jul 61, Nov 50  eb 106, Mar 86  Sep 79  Mar 26  Sep 14  Jul 23  Sep 14  Jul 23  Sep 14  Sep 12
Center, G.E Scanner Racelver BOOXLT, Uniden-Bearcat MD-7000, Regumery New York Storeo Synthesizer Televiapter TE-600 Rhoades Television, Projection Kr. GR-4500, Heathlot Tracker, 2000, Huminon VCR Distribution System, Rabbit Systems Video Board, Chauffer, STB Systems Wireless Spoaker System, WTS-1, Nady  4007, Versatife, the (Marston) FET, High Power Stereo Amp (C)(Simpson and Clarke)  Jun 63, Jul 56, A LTR Fiber Optic Communications (COMC) Planter, Sequential (NI) Fleetwood (SQ) Flood Alarm (NI)(Cook) Fluorescent Lights (ARE) Flybacti Hot (SQ) Shorted (SQ) French Commention (SQ) Freigh Radio (SQ) Frequency and Pariod (ARE) Frequency and Pariod (ARE) Frequency Countrie (see listing under TEST EQUIP) Function Generator (see listing under TEST EQUIP) G General Electric	Mar 28 Sep 14 Feb 40 Jul 23 Oct 27 Apr 26 Nov 26 Jen 22 Aug 27 Sep 63 Jul 57, Nov 10 May 90 Dec 32 Aug 75 Apr 100 Sep 12 Aug 78 Jul 83 Feb 12 MENT)	Locks, Electric (ARE) Logic Analyzer (see listing under TEST EQUIPME Logic Probe (see listing under TEST EQUIPMENT Logic Probe (see listing under TEST EQUIPMENT Logic Pulser (see listing under TEST EQUIPMENT Looking at Listers (Bernard)  Magnavov E34018 (SQ)  Massuring Speaker Impedance (ARE)  Medical Electronics (Fish)  Moviete Technologies Compact Disc Cleanas, Phot-On-On (ER) (Fiction)  Apr 34, LTI Memory (see listing under COMPUTER)  Microprocessos, The, A Decade of Charge A (Groenblett)  Micromive (nee listing under TEST EQUIPMENT)  Minicronic (Test (SQ)  Mustranier (see listing under TEST EQUIPMENT)  Austranier (see listing under TEST EQUIPMENT)	Mar 10 NT) )) R Oct 22 Sep 79 Oct 85 Mar 63 Apr 6 Apr 61 Feb 78 Jun 24 Sep 79 Jul 83 Feb 75	VCR Signal Distribution System (ER) Radar Signal Detector (Noticetance) Speed-Gun Controller (CMStevens) Aug 3 Radio (also see ANYTOUE RADIO) Ancraft Radio on the FM Band (ARE) Antenna, VT-F UV-2X, Mirage-KLM (ER) Communications (ERPECSEC) From DC to Microseive (Bernard) Now World Of (Robb) Communications Corner (D)(Friedman) Feb 98, Mi May 90, J Aug 84, C Amateur Packet Switching Broadband Amplifiors Closed Captioning Communications Varia Crose-Country Networking Diversity Reception, The Return of Filter Ortic Pretio Amateur Communications Spikes and Cures Crystal, Clid Terre (C)(O'Brain) Early Days CI. The (Citiond) History (ARE) Reporting Shortwove Reception (ARE) Scanner Booster (SQ) Reselves BOXLT, Uniden-Bharcat (ER) MM-7000, Regency (ER) Teterphone Tester (ER) Tremming AM Auto (ARE)	Jul 52 Jul 10 May 24 Sep 45 Sep 45 Sep 45 Sep 49 Jul 10 May 24 Sep 45 Sep 49 Jul 10 Jul 10 Jul 10 Jul 10 Jul 10 Apr 105 Oct 92 Sep 84 Mar 92 Feb 96 May 90 Nov 80 Aug 81 Oct 54 Jul 51 Nov 50 eb 106 Mar 86 Apr 14 Jun 25 Sep 79 Mar 26 LTR Sep 14 Jul 23 Sep 12 Jul 23 Sep 12
Center, G.E Scanner Receiver BOXLT. Uniden-Bear cat MDC7000, Regulary Storeo Synthesizer, Telepiapter TE-600 Rhoades Telephone Tester, Radio Shack Telephone Tester, Radio Shack Telephone Tester, Radio Shack Telephone Tester, Radio Shack Tracker, 2000, Humbon VCR Distribution Systems Video Board, Chauffer, STB Systems Video Board, Chauffer, STB Systems Video Board, Chauffer, STB Systems Wireless Spoaker System, WTS-1, Nady  FET, High Power Stereo Amp (C)(Simpson and Clarke)  Fiber Optic Communications (COMC) Flasher, Sequential [NI] Fleetwood (SO) Flood Alarm (NI)(Cook) Fluorescent Lights (ARE) Flyback Hot (SO) Shored (SO) Frequency and Particol (ARE) Frequency and Particol (ARE) Frequency Countair (see listing under TEST EQUIP) Function Generator (see listing under TEST EQUIP) G General Electric M-722 (SO)	Mar 28 Sep 14 Feb 40 Jul 23 Oct 27 Apr 26 Nov 26 Jan 22 Aug 27 Sep 63 Sep 63 Sep 12 Aug 78 Aug 78 Jul 83 Sep 78 Jul 83 Feb 12 MENT)	Locks, Electric (ARE) Logic Analyzer (see listing under TEST EQUIPME Logic Probe (see listing under TEST EQUIPMENT Logic Probe (see listing under TEST EQUIPMENT Logic Pulser (see listing under TEST EQUIPMENT Looking at Listers (Bernard)  Magnavov E34018 (SQ)  Massuring Speaker Impedance (ARE)  Medical Electronics (Fish)  Moviete Technologies Compact Disc Cleanas, Phot-On-On (ER) (Fiction)  Apr 34, LTI Memory (see listing under COMPUTER)  Microprocessos, The, A Decade of Charge A (Groenblett)  Micromive (nee listing under TEST EQUIPMENT)  Minicronic (Test (SQ)  Mustranier (see listing under TEST EQUIPMENT)  Austranier (see listing under TEST EQUIPMENT)	Mar 10 NT) )) R Oct 22 Sep 79 Oct 85 Mar 63 Apr 6 Apr 61 Feb 78 Jun 24 Sep 79 Jul 83 Feb 75	VCR Signal Distribution System (ER) Radar Signal Detector (Hodiowenec) Speed-Gun Controller (CMStevens) Aug 3 Radio (also see AlyTiOUE RADIO) Ancraft Radio on the FM Band (ARE) Antenna, VT-F JV-2X, Mirage-KLM (ER) Communications (ERECSEE) Communications (ERECSEE) Communications (ERECSEE) (D)(Friedman) From DC to Microweve (Bernard) Now World Of (Kobb) Communications Corner (D)(Friedman) Feb 96, Mic Mary 90, JA Aug 84, C Anasteur Packet Switching Broxidoand Amplifiers Closed Captioning Communications Vars Cross-Country Networking Diversity Reception, The Petum of Fiber Optic Privatio Amatour Communications Spikes and Cures Crystal, Old Time (C)(O'Brian) Early Days Ot The (Citiond) History (ARE) Reporting Shortwave Reception (ARE) Scanner Booster (SQ) Receive BOOKLT, Uniden-Brancat (ER) Mix-7000, Regency (ER) Telephone Tester (ER) Telephone Tester (ER) Raido-Electronics is on the Move (E)(Fenton Raid On HBQ, The (Sheets and Graf) RCA CTC-71 (SQ)	Jul 52 Jul 10 May 24 Sep 14 Sep 14 Sep 15 Sep 45 Sep 45 Sep 45 Sep 49 Jul 19 Jul 19 Apr 105 Oct 92 Apr 105 Oct 92 Sep 84 Mar 92 Feb 96 May 90 Nov 80 Aug 81 Oct 54 Jul 51 Nov 50 eb 106 Mar 86 Sep 79 Mar 26 Sep 79 Mar 26 Sep 14 Jul 23 Sep 12 Jul 23 Sep 12 Jeb 4 Oct 47 Sep 78
Center, G.E Scanner Raceiver BOXLT, Uniden-Bearcat MDX-7000, Regumery Storeo Synthesizer Teledapter TE-600 Rhoades Telephone Tester, Radio Shack Television, Projection KR, GR-4500, Heathlot Tracker, 2000, Hunton VCR Distribution System, Rabbit Systems Video Board, Chaufler, STB Systems Wireless Spoaker System, WTS-1, Nady  4007, Versatile, the (Marston) FET, High Power Stereo Amp (CXSimpson and Clarke)  Jun 63, Jul 56, A LTR Fiber Optic Communications (COMC) Flesher, Sequential (NI) Frequency End (SQ) Frood Alarm (NI)(Cook) Fluorescent Lights (ARE) Flybacts Hot (SQ) Shorted (SQ) French Cornection (SQ) French Cornection (SQ) Frequency and Partial (ARE) Frequency Counter (see listing under TEST EQUIP) G General Electric M-722 (SQ) Renote Control, Programmable,	Mar 28 Sep 14 Feb 40 Jul 23 Oct 27 Apr 26 Nov 26 Jen 22 Aug 27 Sep 63 Jul 57, Nov 10 May 90 Dec 32 Aug 75 Apr 100 Sep 12 Aug 78 Jul 83 Feb 12 MENT)	Locks, Electric (ARE) Logic Analyzer (see listing under TEST EQUIPME Logic Probe (see listing under TEST EQUIPMENT Logic Probe (see listing under TEST EQUIPMENT Logic Pulser (see listing under TEST EQUIPMENT Looking at Listers (Bernard)  Magnavov E34018 (SQ)  Magnetic Phono Pretrip (ARE) Measuring Speaker Impedance (ARE) Medical Electronics Healting sink Electronics Healting sink Electronics Compact Disc Cleanae, Phot-On-Off (ER) (Fiction) Microserve (see listing under COMPUTER) Microprocesser, The, A Decade of Change A (Grossbear) Microserverpance (SQ) Microserverpance (SQ) Microserverpance (SQ) Multimater (see listing under TEST EQUIPMENT) Music Synthesizer, Mini (C) Mystery Computer Revealed (R)	Mar 10 NT) )) R Oct 22 Sep 79 Oct 85 Mar 6 May 63 Apr 6 Apr 61 Feb 78 Jun 24 Sep 79 Jul 83 Feb 75 Apr 81	VCR Signal Distribution System (ER) Redar Signal Detector (Notibulenec) Speed-Gun Controller (CMStevens) Aug 3 Radio (also see AlyTiQUE RADIO) Ancart Radio on the FM Band (ARE) Antenna, VT-F JV-2X, Minage-KLM (ER) Communications (BPECSECT) From DC to Microseive (Bernard) Now World Of (Robb) Communications Corner (D)(Friedman) Feb 98, Minage-KLM (ER) Amateur Packet Switching Broadband Amplifiers Closed Captioning Communications Wars Crosed-Country Networking Diversity Recoption. The Return of Fiber Optic Private Amateur Communications Spikes and Cures Crystal, Old Time (C)(O'Brian) Early Days OL The (Cittled) History (ARE) Reporting Shortwave Reception (ARE) Scanner Booster (SQ) Receive BOOXLT, Uniden-Briancat (ER) MN-7000, Regency (ER) Telephone Tester (ER) Privating AM Auto (ARE) Redo-Electronica til on the Move (E)(Fenton Red On HBC, The (Sheets and Graf) RCA CTC-71 (SQ) CTC-76 (SQ)	Jul 52 Jul 10 May 24 Sep 45 Sep 45 Sep 45 Sep 45 Sep 49 If 92, Apr 105, (u) 89, Aug 81, (u) 89 Apr 105 Oct 92 Sep 84 Mar 92 Feb 96 May 90 Aug 81 Oct 54 Jul 61. Nov 50 eb 106. Mar 86 Apr 94 Jun 28 Sep 79 Mar 26 Sep 12 Feb 4 Oct 47 Sep 14 Sep 12 Sep 12 Feb 4 Oct 47
Center, G.E Scanner Raceiver BOXLT, Uniden-Bearcat MDX-7000, Regumory Storeo Synthesizer Teledapter TE-600 Rhoades Telephone Tester, Radio Shack Television, Projection KR, GR-4500, Heathlot Tracker, 2000, Hunton VCR Distribution System, Rabbit Systems Video Board, Chaufer, STB Systems Wireless Spoaker System, WTS-1, Nady  4007, Versatile, the (Marston) FET, High Power Stereo Amp (CXSimpson and Clarke)  Jun 63, Jul 56, A LTR Fiber Optic Communications (COMC) Flesher, Sequential (NI) Frequency End (RRE) Flybacts Hot (SO) Shorted (SO) Frequency and Partial (ARE) Frequency and Partial (ARE) Frequency Counter (see listing under TEST EQUIP)  G General Electric M-722 (SO) Renote Control, Programmable,	Mar 28 Sep 14 Feb 40 Jul 23 Oct 27 Apr 26 Nov 26 Jan 22 Aug 27 Sep 63 Aug 57, Nov 10 May 90 Dec 32 Aug 78 Aug 78 Jul 83 Feb 12 MENT) MENT) Aug 78 Mar 22	Locks, Electric (ARE) Logic Analyzer (see listing under TEST EQUIPME Logic Probe (see listing under TEST EQUIPMENT Logic Probe (see listing under TEST EQUIPMENT Logic Probe (see listing under TEST EQUIPMENT Look Voltage (SQ)  Magnavov E34016 (SQ) Magnetic Probe Preamp (ARE) Measurements with ICB, Making (Trietley) Measurements with ICB, Making (Trietley) Medical Electronics Healting with Electronics (Fish) Molviel Technologues Compact Disc Cleaner, Phot-On-On (ERI (Piction) Memory (see listing under COMPUTER) Microprocessor, The, A Decade of Charge A (Grossburg) Microserve (see listing under TEST EQUIPMENT) Microserve (see listing under TEST EQUIPMENT) Microserve (see listing under TEST EQUIPMENT) Microserve(serve) Morse Electrophoric 7800 (SQ) Multimiter (see listing under TEST EQUIPMENT) Muss: Synthesizer, Mini (C) Mystery Computer Revealed (R)  Needs Tuning Capacitor (ARE)	Mar 10 NT) )) R Oct 22 Sep 79 Oct 85 Mar 63 Apr 6 Apr 61 Feb 78 Jun 24 Sep 79 Jul 83 Feb 75	VCR Signal Distribution System (ER) Redar Signal Detector (Notitivernec) Speed-Gun Controller (CMStevens) Aug 3 Radio (also see ANYTOUE RADIO) Ancraft Radio on the FM Band (ARE) Antenna, VT+F JV-2X, Mirage-KLM (ER) Communications (EMECSEC) From DC to Microserve (Elemand) Now World Of (Kobb) Communications Corner (D)(Friedman) Feb 98, Mirage-KLM (ER) Amateur Packet Switching Broadband Amplifiors Closed Captioning Communications Varia Driversity Reception, The Return of Fiber Optic Pretio Amateur Communications Spikes and Cures Crystal, Old Time (C)(O'Bran) Early Days Ot The (Cirtiond) History (ARE) Reporting Shortwave Reception (ARE) Scanner Booster (SQ) Rincelver BOOSTER (ARE) Redio-Electronic lis on the Move (E)(Fenton Reid Qin History (SQ) CTC-76 (SQ) CTC-76 (SQ) CTC-76 (SQ)	Jul 52  Jul 10  May 24  Sep 45  Sep 45  Sep 49  If 92, Apr 105, [9] 83, Aug 81, Oct 92  Sep 84  Apr 105  Oct 92  Sep 84  Mar 92  Feb 96  May 90  Nov 80  Aug 81  Aug 81  Jul 51, Nov 50  eb 106, Mar 85  Jul 83  Sep 14  Jun 28  Sep 17  Sep 78  Mar 85  Jul 83
Center, G.E Scanner Receiver BOOKLT, Uniden-Bearcat MDC-7000, Regulary Storeo Synthesizer, Teleosopter TE-600 Rhoades Teleophone Tester, Radio Shack Teleophone Tester, Radio Shack Teleophone Tester, Radio Shack Teleophone Tester, Radio Shack Teleophone Tester, Rabiot Systems Video Board, Chauffer, STB Systems Video Board, Chauffer, STB Systems Video Board, Chauffer, STB Systems Wireless Spoaker System, WTS-1, Nady  4007, Versatile, the (Marston) FET, High Power Stereo Amp (C)(Simpson and Ctarke) Jun 63, Jul 56, A LTR Fiber Optic Communications (COMC) Flasher, Sequential (NI) Fleetwood (SQ) Flood Alarm (NI)(Cook) Fluorescent Lights (ARE) Flybact Hot (SQ) Shorted (SQ) French Commission (SQ) Frequency and Parlod (ARE) Frequency and Parlod (ARE) Frequency Counter (see listing under TEST EQUIP) G General Electric M-722 (SQ) Renote Control, Fregnammable, Control Central (ER)	Mar 28 Sep 14 Feb 40 Jul 23 Oct 27 Apr 26 Nov 26 Jan 22 Aug 27 Sep 63 Aug 57, Nov 10 May 90 Dec 32 Aug 78 Aug 78 Jul 83 Feb 12 MENT) MENT) MENT) Aug 78 Mar 22	Locks, Electric (ARE) Logic Analyzer (see listing under TEST EQUIPME Logic Probe (see listing under TEST EQUIPMENT Logic Probe (see listing under TEST EQUIPMENT Logic Pulser (see listing under TEST EQUIPMENT Looking at Listers (Bernard)  Magnavor E34016 (SQ)  Massuring Speaker Impedance (ARE) Medical Electronics Heating with Electronics (Fish)  Molville Technologies Compact Disc Cleaner Chenge with Effection Apr 34, LT  Memory (see listing under COMPUTER)  Microvines (see listing under TEST EQUIPMENT) Minh Masse Synthesizer (G) Mincenvergance (SQ)  Morse Electrophonic T800 (SQ)  Multimister (see listing under TEST EQUIPMENT)  Multimister (see listing under TEST EQUIPMENT)  Musc Synthesizer, Minh (C)  Mystery Computer Revealed (R)  Needs Tuning Capacitor (ARE)  New	Mar 10 NT) )) R Oct 22 Sep 79 Oct 85 Mar 6 Mar 63 Apr 6 Apr 78 R Oct 23 Apr 61 Feb 78 Jun 24 Sep 79 Jul 83 Feb 75 Apr 81	VCR Signal Distribution System (ER) Radar Signal Detector (Hodiowenec) Speed-Gun Controller (CMStevens) Aug 3 Radio (also see AlyTiOUE RADIO) Ancart Radio on the FM Band (ARE) Antenna, VT-F JV-2X, Mirage-KLM (ER) Communications (BPECSEC) From DC to Microwine (Bernard) Now World Of (Robb) Communications Corner (D)(Friedman) Feb 98, Mirage-KLM (ER) Amateur Packet Switching Broxdband Amplifiers Closed Captioning Communications Varsi Crose-Country Networking Diversity Reception, The Return of Filber Optic Preside Amateur Communications Spilies and Cures Crystal, Old Time (C)(O'Brain) Early Oays Ot, The (Ciliford) History (ARE) Reporting Shortwave Reception (ARE) Scanner Booster (SQ) Receives BOOXLT, Uniden-Bharcat (ER) MN-7000, Regency (ER) Telephone Tester (ER) Threming AM Auss (ARE) Radio-Electronica is on the Move (E)(Fenton Raid On HBO, The (Sheets and Graf) RCA CTC-71 (SQ) CTC-107 (SQ) Reader (nout (SC))	Jul 52 Jul 10 May 24 Sep 45 Sep 45 Sep 45 Sep 49 Jul 10 May 24 Sep 45 Sep 49 Jul 10 Apr 105 Oct 92 Sep 84 Mar 92 Feb 96 May 90 Nov 80 Aug 81 Oct 54 Jul 51 Mar 26 Sep 79 Mar 26 Sep 14 Jul 23 Sep 12 Jul 23 Sep 12 Jul 23 Sep 12 Jul 23 Oct 47 Sep 78 Mar 85 Jul 83 Oct 85
Center, G.E Scanner Receiver BOOKLT, Uniden-Bearcat MDC-7000, Regulary Storeo Synthesizer, Teleosopter TE-600 Rhoades Teleophone Tester, Radio Shack Teleophone Tester, Radio Shack Teleophone Tester, Radio Shack Teleophone Tester, Radio Shack Teleophone Tester, Rabiot Systems Video Board, Chauffer, STB Systems Video Board, Chauffer, STB Systems Video Board, Chauffer, STB Systems Wireless Spoaker System, WTS-1, Nady  4007, Versatile, the (Marston) FET, High Power Stereo Amp (C)(Simpson and Ctarke) Jun 63, Jul 56, A LTR Fiber Optic Communications (COMC) Flasher, Sequential (NI) Fleetwood (SQ) Flood Alarm (NI)(Cook) Fluorescent Lights (ARE) Flybact Hot (SQ) Shorted (SQ) French Commission (SQ) Frequency and Parlod (ARE) Frequency and Parlod (ARE) Frequency Counter (see listing under TEST EQUIP) G General Electric M-722 (SQ) Renote Control, Fregnammable, Control Central (ER)	Mar 28 Sep 14 Feb 40 Jul 23 Oct 27 Apr 26 Nov 26 Jan 22 Aug 27 Sep 63 Aug 57, Nov 10 May 90 Dec 32 Aug 78 Aug 78 Jul 83 Feb 12 MENT) MENT) MENT) Aug 78 Mar 22	Locks, Electric (ARE) Logic Analyzer (see listing under TEST EQUIPMENT Logic Probe (see listing under TEST EQUIPMENT Logic Prober (see listing under TEST EQUIPMENT Logic Prober (see listing under TEST EQUIPMENT Looking at Listers (Bernard)  Magnator E34016 (SQ)  Machiel Technologies Compact Disc Cleaner Phot-On-Off (EM) (Fiction)  Memory (see listing under COMPUTER)  Micronery (see listing under TEST EQUIPMENT) Music Synthesizer, Mini (C)  Mystery Computer Revealed (R)  No  Nicods Tuning Capacitor (ARE)  New Ideas (D)  Feb 46, Mar 32, Jun 32  May 32, Jun 32	Mar 10 NT) ) ) R Oct 22 Sep 79 Oct 85 Mar 6 Mar 63 Apr 6 Apr 78 R Oct 23 Apr 61 Feb 76 Jun 24 Sep 79 Jul 83 Feb 75 Apr 81	VCR Signal Distribution System (ER) Radar Signal Detector (Hodowerec) Speed-Gun Controller (CMStevens) Aug 3 Radio (also see ANYTOUE RADIO) Ancraft Radio on the FM Band (ARE) Antenna, VT-F JV-2X, Mirage-KLM (ER) Communications (EMECSEC) From DC to Microwere (Bernard) Now World Of (Kob) Communications (EMECSEC) Communications Corner (D)(Friedman) Feb 96, Mirage (D)(Friedman) Angle And Amateur Packet Switching Broadoand Amplifiers Closed Captioning Communications Varis Crose-Country Networking Diversity Reception. The Petum of Fiber Optic Privatio Amateur Communications Spikes and Cures Crystal, Old Time (C)(O'Brian) Early Oays Ot The (Callond) Hastory (ARE) Reporting Shorheive Reception (ARE) Scanner Booster (SQ) Receiver BOOKLT, Uniden-Bharcat (ER) Mir 7000, Repency (ER) Telephone Tester (ER) Telephone Tester (ER) Telephone Tester (ER) Telephone Tester (ER) Raid-Electronics is on the Move (E)(Fenton Raid On HBQ, The (Sheets and Graf) RCA CTC-71 (SQ) CTC-75 (SQ) CTC-75 (SQ) Reader (pput (SG) Rectifiers, Procision (DN)	Jul 52 Jul 52 Jul 10 May 24 Sep 45 Sep 45 Sep 45 Sep 49 Jul 10 Jul 10 May 24 Sep 45 Sep 45 Sep 49 Jul 10 Jul 10 Jul 10 Jul 10 Jul 10 Jul 10 Aug 81 Oct 92 Sep 84 Mar 92 Feb 96 May 90 Nov 80 Aug 81 Oct 54 Jul 51 Nov 50 eb 106 Mar 86 Sep 79 Mar 26 Sep 14 Jul 23 Sep 12 Sep 12 Feb 4 Oct 47 Sep 78 Mar 85 Jul 83 Oct 85 Jun 71
Center, G.E Scanner Receiver BOOKLT, Uniden-Bearcat MDC-7000, Registry Storeo Synthesizer, Telephone Tester, Radio Shack Tracker, 2000, Hurston VCR Distribution System, Rabbit Systems Video Board, Chauffer, STB Systems Video Board, Chauffer, STB Systems Video Board, Chauffer, STB Systems Vireless Spoaker System, WTS-1, Nady  FET, High Power Stereo Amp (C)(Simpson and Clarke) Jun 63, Jul 56, A LTR Fiber Optic Communications (COMC) Plantier, Sequential [NI] Fleetwood (SQ) Flood Alarm (NI)(Cook) Fluorescent Lights (ARE) Flyback Hot (SQ) Shorted (SQ) Fin (see listing under RADIO) Foreign Radio (SQ) Frequency and Parted (ARE) Frequency and Parted (ARE) Frequency Counter (see Issing under TEST EQUIP) Function Generator (see Issing under TEST EQUIP) G General Electric M-722 (SQ) Renote Control, Programmable, Control Central (ER) Gravitabonal Weres? (Hodowanoc)  Apr 53, LYR	Mar 28 Sep 14 Feb 40 Jul 23 Oct 27 Apr 26 Nov 26 Jan 22 Aug 27 Sep 63 Aug 57, Nov 10 May 90 Dec 32 Aug 78 Aug 78 Jul 83 Feb 12 MENT) MENT) MENT) Aug 78 Mar 22	Locks, Electric (ARE) Logic Ansayzer (see listing under TEST EQUIPME Logic Probe (see listing under TEST EQUIPMENT Logic Probe (see listing under TEST EQUIPMENT Logic Pulser (see listing under TEST EQUIPMENT Looking at Listers (Bernard)  Magnavov E34018 (SQ) Magnetic Phono Preamp (ARE) Measurements with ICs, Making (Trietley) Molivale Technologies Compact Disc Cleanse, Phot-On-Off (ER) (Filction) Apr 34, LTi Memory (see listing under COMPUTER) Microprocessor, The, A Decade of Change A (Groenblutt) Micromove (see listing under TEST EQUIPMENT) Mini Music Synthesizer (G) Mirror Electrophoric 7800 (SQ) Multimater (see listing under TEST EQUIPMENT) Music Synthesizer, Mini (C) Mystery Computer Revealed (R)  Needs Turing Capacitor (ARE) New Ideas (D)  Feb 46, Mar 32, May 32, Jun 32 May 32, Jun 32	Mar 10 NT) ) ) R Oct 22 Sep 79 Oct 85 Mar 63 Apr 63 Apr 61 Feb 78 Jun 24 Sep 79 Jul 83 Feb 75 Apr 81 Apr 12 Apr 120, Aug 29 , One 32	VCR Signal Distribution System (ER) Redar Signal Detector (Notibulerac) Speed-Gun Controller (CMStevens) Aug 3 Radio (also see AlyTiQUE RADIO) Ancart Radio on the FM Band (ARE) Antenna, VT+F JV-2X, Minage-KLM (ER) Communications (BPECSECT) From DC to Microseive (Bernard) Now World Of (Robb) Communications Corner (D)(Friedman) Feb 98, Minage-KLM (ER) Amateur Packet Switching Broadband Amplifiers Closed Captioning Communications Wars Crose-Country Networking Diversity Recoption. The Return of Fiber Optic Pretain Amateur Communications Spikes and Cures Crystal, Old Time (C)(O'Brian) Early Days OL The (Cittled) History (ARE) Reporting Shortwave Reception (ARE) Scanner Booster (SQ) Receives BOOXLT, Uniden-Briancat (ER) MN-7000, Regency (ER) Telephone Tester (ER) Theyming AM Auto (ARE) Radio-Electronica til on the Move (E)(Fenton Reid On HBC, The (Sheets and Graf) RCA CTC-71 (SQ) CTC-76 (SQ) CTC-107 (SQ) Redder (pout (SC)) Redder (pout (SC)) Redder (pout (SC)) Redd Hot Damper Tube (SQ)	Jul 52 Jul 10 May 24 Sep 45 Sep 45 Sep 45 Sep 49 Jul 10 May 24 Sep 45 Sep 49 Jul 10 Apr 105 Oct 92 Sep 84 Mar 92 Feb 96 May 90 Nov 80 Aug 81 Oct 54 Jul 51 Mar 26 Sep 79 Mar 26 Sep 14 Jul 23 Sep 12 Jul 23 Sep 12 Jul 23 Sep 12 Jul 23 Oct 47 Sep 78 Mar 85 Jul 83 Oct 85
Center, G.E Scanner Raceiver BOXLT. Uniden-Bear cat MDC7000, Reguncy Storeo Synthesizer, Telediapter TE-600 Rhoades Telephone Tester, Radio Shack Telephone Tester, Radio Shack Telephone Tester, Radio Shack Tracker, 2000, Huntron VCR Distribution Systems Video Board, Chauffer, STB Systems Video Board, Chauffer, STB Systems Wireless Spoaker System, WTS-1, Nady  ###################################	Mar 28 Sep 14 Feb 40 Jul 23 Oct 27 Apr 26 Nov 26 Jan 22 Aug 27 Sep 63 Aug 57, Nov 10 May 90 Dec 32 Aug 78 Aug 78 Jul 83 Feb 12 MENT) MENT) MENT) Aug 78 Mar 22	Locks, Electric (ARE) Logic Analyzer (see listing under TEST EQUIPME Logic Probe (see listing under TEST EQUIPMENT Logic Probe (see listing under TEST EQUIPMENT Logic Probe (see listing under TEST EQUIPMENT Logic Pulser (see listing under TEST EQUIPMENT Low Voltage (SQ)  Magnavov E34016 (SQ) Magnetic Phono Preamp (ARE) Measurements with IC3, Making (Triotley) Massurery Speaker Impedance (ARE) Medical Electronics Healing with Electronics (Fish) Molviel Technologues Compact Disc Cleaner, Phot-On-Off (ERI (Fiction) Memory (see listing under COMPUTER) Microprocessor, The, A Decade of Charge A (Grossburt) Micronerve (see listing under TEST EQUIPMENT) Micronerve (see listing under COMPUTER) Microprocessor, The, A Decade of Charge A (Grossburt) Micronerve (see listing under TEST EQUIPMENT) Micronerve (see listing under TEST EQUIPMENT) Morse Electrophoric 7800 (SQ) Murbrater (see listing under TEST EQUIPMENT) Muss: Symthesizer, Mini (C) Mystery Computer Revealed (R)  Needs Turing Capacitor (ARE) New Ideas (D) Feb 46, Mar 32, May 32, Jun 32 Nov 34 Cabfe Tester, Simple (Doering)	Mar 10 NT) )) 1) 1) 1) 1) 1) 1) 1) 2 Oct 22 Sep 79 Oct 85 Mar 63 Apr 63 Apr 63 Apr 61 Feb 78 Jun 24 Sep 79 Jul 83 Feb 75 Apr 81	VCR Signal Distribution System (ER) Radar Signal Detector (Hodowerec) Speed-Gun Controller (CMStevens) Aug 3 Radio (also see ANYTOUE RADIO) Ancraft Radio on the FM Band (ARE) Antenna, VT-F JV-2X, Mirage-KLM (ER) Communications (EMECSEC) From DC to Microwere (Bernard) Now World Of (Kob) Communications (EMECSEC) Communications Corner (D)(Friedman) Feb 96, Mirage (D)(Friedman) Angle And Amateur Packet Switching Broadoand Amplifiers Closed Captioning Communications Varis Crose-Country Networking Diversity Reception. The Petum of Fiber Optic Privatio Amateur Communications Spikes and Cures Crystal, Old Time (C)(O'Brian) Early Oays Ot The (Callond) Hastory (ARE) Reporting Shorheive Reception (ARE) Scanner Booster (SQ) Receiver BOOKLT, Uniden-Bharcat (ER) Mir 7000, Repency (ER) Telephone Tester (ER) Telephone Tester (ER) Telephone Tester (ER) Telephone Tester (ER) Raid-Electronics is on the Move (E)(Fenton Raid On HBQ, The (Sheets and Graf) RCA CTC-71 (SQ) CTC-75 (SQ) CTC-75 (SQ) Reader (pput (SG) Rectifiers, Procision (DN)	Jul 52 Jul 10 May 24 Sep 14 Sep 14 Sep 15 Sep 45 Sep 45 Sep 45 Sep 45 Sep 49 Jul 10 May 24 Sep 45 Sep 45 Sep 45 Sep 49 Jul 81 Aug 81 Oct 92 Aug 81 Oct 84 Jul 81 Jul 81 Sep 79 Mar 26 Sep 79 Mar 26 Sep 14 Jul 23 Sep 12 Sep 14 Jul 23 Sep 12 Jul 23 Sep 12 Jul 23 Sep 12 Jul 83 Oct 85 Jun 71 Jun 108
Center, G.E Scanner Receiver BOOKLT, Uniden-Bearcat MDC-7000, Registry Storeo Synthesizer, Telephone Tester, Radio Shack Tracker, 2000, Hurston VCR Distribution System, Rabbit Systems Video Board, Chauffer, STB Systems Video Board, Chauffer, STB Systems Video Board, Chauffer, STB Systems Vireless Spoaker System, WTS-1, Nady  FET, High Power Stereo Amp (C)(Simpson and Clarke) Jun 63, Jul 56, A LTR Fiber Optic Communications (COMC) Plantier, Sequential [NI] Fleetwood (SQ) Flood Alarm (NI)(Cook) Fluorescent Lights (ARE) Flyback Hot (SQ) Shorted (SQ) Fin (see listing under RADIO) Foreign Radio (SQ) Frequency and Parted (ARE) Frequency and Parted (ARE) Frequency Counter (see Issing under TEST EQUIP) Function Generator (see Issing under TEST EQUIP) G General Electric M-722 (SQ) Renote Control, Programmable, Control Central (ER) Gravitabonal Weres? (Hodowanoc)  Apr 53, LYR	Mar 28 Sep 14 Feb 40 Jul 23 Oct 27 Apr 26 Nov 26 Jan 22 Aug 27  Sep 63  Jul 23 Aug 57 Nov 10 May 90 Dec 32 Aug 78 Apr 100 Sep 12  Aug 78 Jul 83 Feb 12 MENT) MENT) MENT)  Aug 78 Mar 22 Aug 12	Locks, Electric (ARE) Logic Analyzer (see listing under TEST EQUIPMENT Logic Probe (see listing under TEST EQUIPMENT Logic Probe (see listing under TEST EQUIPMENT Logic Probe (see listing under TEST EQUIPMENT Looking at Listers (Bernard)  Magnavox E34018 (SQ)  Magnetic Probe Pretrip (ARE) Medical Electronics Healting with LOs, Making (Trietley) Measuring Speaker Impedance (ARE) Medical Electronics Healting with Electronics (Fish) Morvier Technologies Compact Disc Cleanes Compact Disc Cleanes Compact Disc Cleanes Compact Disc Cleanes Compact Off (ER) (Fiction) Morvier Technologies Compact Off (ER) (Fiction) Microprocessor, The, A Decade of Change A (Grounblatt) Mi	Mar 10 NT) ) ) R Oct 22 Sep 79 Oct 85 Mar 63 Apr 63 Apr 61 Feb 78 Jun 24 Sep 79 Jul 83 Feb 75 Apr 81 Apr 12 Apr 120, Aug 29 , One 32	VCR Signal Distribution System (ER) Redar Signal Detector (Notibulerac) Speed-Gun Controller (CMStevens) Aug 3 Radio (also see AlyTiQUE RADIO) Ancart Radio on the FM Band (ARE) Antenna, VT+F JV-2X, Minage-KLM (ER) Communications (BiPECSIECT) From DC to Microseive (Biernard) Now World Of (Robb) Communications Corner (D)(Friedman) Feb 98, Minage-KLM (ER) Amateur Packet Switching Brondound Amplifiers Closed Captioning Communications Wars Crosed Captioning Communications Wars Crosed Country Networking Diversity Reception. The Return of Fiber Optic Pretail Amateur Communications Spiles and Cures Crystal, Old Time (C)(O'Brian) Early Days OL The (Cittlerd) History (ARE) Reporting Shortwave Reception (ARE) Scanner Booster (SQ) Reselves BOXLT, Uniden-Braccat (ER) MM-7000, Regency (ER) Telephone Tester (ER) Reforming All Auto (ARE) Redo-Electronics to on the Move (E)(Fenton Raid On HBQ: The (Sheets and Graf) RCA CTC-71 (SQ) CTC-76 (SQ) CTC-107 (SQ) Reactifers, Procision (DN) Red Het Damper Tube (SQ) Regency Scanner Receiver, MX-7000 (ER) May 2 Remote Control	Jul 52 Jul 10 May 24 Sep 45 Sep 45 Sep 45 Sep 45 Sep 49 Jul 10 Jul 10 May 24 Sep 45 Sep 45 Sep 49 Jul 20 Jul 20 Jul 20 Jul 20 Aug 81 Aug 21 Aug 20 Aug 81 Au
Center, G.E Scanner Raceiver BOXLT, Uniden-Bearcat MDX-7000, Regumery May 26, LTR Storeo Synthesizer Teledapter TE-600 Rhoades Telephone Tester, Radio Shack Television, Projection KR, GR-4500, Heathlot Tracker, 2000, Hunton VCR Distribution System, Rabbit Systems Video Board, Chauffer, STB Systems Video Board, Chauffer, STB Systems Wireless Spoaker System, WTS-1, Nady  FET, High Power Stereo Amp (CX(Simpson and Clarke) Jun 63, Jul 56, A LTR Fiber Optic Communications (COMC) Flesher, Sequential (NI) Frequency (SQ) Frood Alarm (NI)(Cook) Fluorescent Lights (ARE) Flyback Hot (SQ) Shoraid (SQ) Frequency and Pariod (ARE) Frequency Gounter (see listing under TEST EQUIP) G General Electric M-722 (SQ) Renote Control, Programmable, Control Central (ER) Gravitational Wileres? (Hodowanoc) Apr 53, LYR HBO, The Raid On (Sneets and Graf) Heating with Electronics (Fish) Heat Proofing Your Projects (Davis)	Mar 28 Sep 14 Feb 40 Jul 23 Oct 27 Apr 26 Nov 26 Jan 22 Aug 27  Sep 63 Sep 63 Sep 63 Sep 79 Jul 83 Feb 12 MENT) MENT) MENT) Aug 76 Mar 22 Aug 12	Locks, Electric (ARE) Logic Ansayzer (see listing under TEST EQUIPMENT Logic Probe (see listing under TEST EQUIPMENT Logic Prober (see listing under TEST EQUIPMENT Logic Prober (see listing under TEST EQUIPMENT Looking at Listers (Bernard)  Magnavor E34016 (SQ)  Magnetic Phono Preamp (ARE) Measurements with ICB, Making (Triotley) Measurements becomes (Fish) Mohville Technologies Compact Disc Cleaner, Phot-On-Off (ERI (Fiction) Memory (see listing under COMPUTER) Micronaries (nee listing under TEST EQUIPMENT) Micronaries (see listing under TEST EQUIPMENT) Music Synthesizes, Mini (C) Mystery Computer Revealed (R)  Novi Meas (D)  Feb 46, Mar 32, May 32, Jun 33 Novi 36 Cable Tester, Simple (Doering) Crystal Timebase, An Inexpensive (Roher) Flood Alarm, Easy in Build (Cook) Robot Robot	Mar 10 NT) )) R Oct 22 Sep 79 Oct 85 Mar 6 May 63 Apr 6 Apr 78 Apr 61 Feb 75 Apr 81 Apr 100, Aug 29 Jul 83 Apr 12 Apr 100, Aug 29 Jul 24 Sep 79	VCR Signal Distribution System (ER) Radar Signal Detector (Hodiowenec) Speed-Gun Controller (CMStevens) Aug 3 Radio (also see AlyTiOUE RADIO) Ancart Radio on the FM Band (ARE) Antenna, VT-F JV-2X, Mirage-KLM (ER) Communications (BPECSEC) From DC to Microwine (Bernard) Now World Of (Kobb) Communications Corner (D)(Friedman) Feb 98, Mirage-KLM (ER) Amateur Packet Switching Broxdband Amplifiers Closed Captioning Communications Varsi Crose-Country Networking Diversity Reception, The Return of Filber Optic Private Amateur Communications Spikes and Cares Crystal, Old Time (C)(C/Brain) Early Oays Ot, The (Ciliford) History (ARE) Reporting Shortwave Reception (ARE) Scanner Booster (SQ) Receives BOOXLT, Uniden-Bharcat (ER) MN-7000, Regency (ER) Telephone Tester (ER) Telephone Tester (ER) Telephone Tester (ER) Radio-Electronica is on the Move (E)(Fenton Raid On HBO, The (Sheets and Graf) RCA CTC-71 (SQ) CTC-107 (SQ) Receiver Receiver Receiver MX-7000 (ER) May 2 Remote Control Power Switch (C)(C)Coper)	Jul 52 Jul 10 May 24 Sep 14 Sep 14 Sep 14 Sep 15 Sep 45 Sep 45 Sep 45 Sep 49 If 92, Apr 105, Jul 89 Apr 105 Oct 92 Sep 84 Mar 92 Feb 96 May 90 Nov 80 Aug 81 Oct 54 Jul 51, Nov 50 eb 106, Mar 86 Sep 79 Mar 26 Sep 14 Jul 23 Sep 12 If Feb 4 Oct 47 Sep 78 Mar 85 Jul 83 Oct 85 Jun 71 Jan 108 6, LYR Sep 14 Aug 43
Center, G.E Scanner Racelver BOXLT. Uniden-Bear cat MDC7000, Registry Storeo Synthesizer, Teledapter TE-600 Rhoades Telephone Tester, Radio Shack Tracker, 2000, Hunton VCR Distribution System, Rabbit Systems Video Board, Chauffer, STB Systems Video Board, Chauffer, STB Systems Wireless Spoaker System, WTS-1, Nady  FET, High Power Stereo Amp (C)(Simpson and Clarke) Jun 63, Jul 56, A LTR Fiber Optic Communications (COMC) Plantier, Sequential (NI) Fleetwood (SQ) Flood Alarm (NI)(Cook) Fluorescent Lights (ARE) Flyback Hot (SQ) Shorted (SQ) Frequency and Parted (ARE) Frequency and Parted (ARE) Frequency and Parted (ARE) Frequency Counter (see listing under TEST EQUIP) G General Electric M-722 (SQ) Renote Control, Programmable, Control Central (ER) Gravitational Waves? (Hodowanoc) Apr 53, LTR HBO, The Raid On (Sheets and Grafi) Healing with Electronics (Fish) Heal Proofing Your Projects (Davis) Heath	Mar 28 Sep 14 Feb 40 Jul 23 Oct 27 Apr 26 Nov 26 Jan 22 Aug 27  Sep 63 Sep 63 Sep 63 Sep 78 Jul 83 Feb 12 MENT) MENT) MENT)  Aug 78 Mar 22 Aug 12  Oct 47 Apr 78 Jun 63	Locks, Electric (ARE) Logic Analyzer (see listing under TEST EQUIPMENT Logic Probe (see listing under TEST EQUIPMENT Logic Probe (see listing under TEST EQUIPMENT Logic Pulser (see listing under TEST EQUIPMENT Look Voltage (SQ)  Magnavov E34016 (SQ) Magnetic Prono Preamp (ARE) Measuremants with ICB, Making (Trietley) Measuremants with ICB, Making (Trietley) Medical Electronics Healting with Electronics (Fish) Molviel Technologues Compact Disc Cleaner, Phot-On-On (ERI) (Piction) Memory (see listing under COMPUTER) Microprocessor, The, A Decade of Change A (Groenblatt) Micromive (see listing under TEST EQUIPMENT) Music Synthesizer, Mini (C) Mystery Computer Revealed (R)  N Needs Tuning Capacitor (ARE) New Ideas (D) Feb 46, Mar 32, May 32, Jun 32 Cable Tester, Simple (Doering) Crystal Timebase, An Inexpensive (Roher) Flood Alarm, Easy to Build (Coolt) Fues (Filis)	Mar 10 NT) ) ) R Oct 22 Sep 79 Oct 85 Mar 63 Apr 63 Apr 64 Apr 78 Apr 61 Feb 78 Jun 24 Sep 79 Jul 83 Feb 75 Apr 81 Apr 12 Apr 100, Aug 29 , Oce 22 Apr 28	VCR Signal Distribution System (ER) Radar Signal Detector (hiodiovernec) Speed-Gun Controller (CMStevens) Aug 3 Radio (also see AlyTiOUE RADIO) Ancraft Radio on the FM Band (ARE) Antenna, V-rf. JV-2X, Mirage-KLM (ER) Communications (BPECSIEC) From DC to Microweve (Bernard) Now World Of (Kobs) Communications Corner (D)(Friedman) Feb 96, Mirage (D)(Friedman) Feb 96, Mirage (D)(Friedman) Anasteur Packet Switching Broadboard Amplifiers Closed Captioning Communications Vars Crose-Country Networking Diversity Reception, The Petum of Fiber Optic Privatio Amasteur Communications Spikes and Cures Crystal, Old Time (C)(O'Brian) Early Days Ot, The (Cittord) History (ARE) Reporting Shortwive Reception (ARE) Scanner Booster (SQ) Receiver Booster (SQ) Receiver Booster (SQ) Receiver Radio-Electronics to on the Move (E)(Fentor Raid On HBQ, The (Sheets and Graf) RCA CTC-71 (SQ) CTC-107 (SQ) Receiver, MC-7000 (ER) May 2: Regency Scanner Receiver, MX-7000 (ER) May 2: Remote Control Power Switch (C)(Cooper) Programmulbia, Control Control Control (C)(Cooper)	Jul 52 Jul 10 May 24 Sep 14 Sep 14 Sep 14 Sep 15 Sep 45 Sep 45 Sep 45 Sep 49 If 92, Apr 105, Jul 89 Apr 105 Oct 92 Sep 84 Mar 92 Feb 96 May 90 Nov 80 Aug 81 Oct 54 Jul 51, Nov 50 eb 106, Mar 86 Sep 79 Mar 26 Sep 14 Jul 23 Sep 12 If Feb 4 Oct 47 Sep 78 Mar 85 Jul 83 Oct 85 Jun 71 Jan 108 6, LYR Sep 14 Aug 43
Center, G.E  Scanner Receiver  BOXLT. Uniden-Bear cat  MDY-7000, Regumery  Storeo Synthesizer, Teledopter TE-600 Rhoades Telephone Tester, Radio Shack Television, Projection KR, GR-4500, Heathlot Tracker, 2000, Hunton  VCR Distribution System, Rabbit Systems  Video Board, Chauffer, STB Systems  Video Board, Chauffer, STB Systems  Wireless Spoaker System, WTS-1, Nady  4007, Versatile, the (Marston)  FET, High Power Stereo Amp (C)(Simpson and Clarke)  Jun 63, Jul 56, A  LTR  Fiber Optic Communications (COMC)  Flanter, Sequential (NI)  Fleetwood (SQ)  Flood Alarm (NI)(Cook)  Fluorescent Lights (ARE)  Flyback  Hot (SQ)  Frequency and Period (ARE)  Frequency and Period (ARE)  Frequency Counter (see listing under TEST EQUIP)  G  General Electric  M-722 (SQ)  Renote Central (ER)  Gravitational Wilers? (Hodowanec)  Apr 53, LTR  HBO, The Raid On Sheets and Graft  Heating with Electronics (Fish)	Mar 28 Sep 14 Feb 40 Jul 23 Oct 27 Apr 26 Nov 26 Jen 27 Nov 10 May 90 Dec 32 Aug 75 Apr 100 Sep 12 Aug 78 Jul 83 Sep 79 Jul 83 Feb 12 MENTI MENTI Aug 76 Mar 22 Aug 12 Oct 47 Apr 78 Jun 63 May 83	Locks, Electric (ARE) Logic Analyzer (see listing under TEST EQUIPMENT Logic Probe (see listing under TEST EQUIPMENT Logic Probe (see listing under TEST EQUIPMENT Logic Pulser (see listing under TEST EQUIPMENT Looking at Listers (Bernard)  Magnavov E34018 (SQ)  Magnetic Phono Preamp (ARE) Measurements with IC's, Making (Trietley) Medical Electronice Healing with Electronics (Fish) Molville Technologies Compact Disc Cleanse, Phot-On-Off (ER) (Fiction) Apr 34, LTI Memory (see listing under COMPUTER) Microprocessed, The, A Decade of Change A (Groenblath) Microprocesse	Mar 10 NT) ) ) ) R Oct 22 Sep 79 Oct 85 Mar 6 May 63 Apr 6 Apr 6 Apr 61 Feb 78 Jun 24 Sep 79 Jul 83 Feb 75 Apr 81 Apr 12 Apr 100, Aug 29 , One 32 Apr 100 Mar 32 Apr 100 Mar 32 Apr 100 Mar 38 Dec 32	VCR Signal Distribution System (ER) Redar Signal Detector (Notibulenec) Speed-Gun Controller (CMStevens) Aug 3 Radio (also see AlyTiQUE RADIO) Ancart Radio on the FM Band (ARE) Antenna, VT-F JV-2X, Minage-KLM (ER) Communications (BPECSIECT) From DC to Microseive (Bernard) Now World Of (Robb) Communications Corner (D)(Friedman) Feb 98, Minage-KLM (ER) Amateur Packet Switching Broadband Amplifiers Closed Captioning Communications Wars Crose-Country Networking Diversity Recoption. The Return of Fiber Optic Private Amateur Communications Spikes and Cures Crystal, Old Time (C)(O'Brian) Early Days OL The (Cittled) History (ARE) Reporting Shortwave Reception (ARE) Scanner Booster (SQ) Receive BOOXLT, Uniden-Briancat (ER) MN-7000, Regency (ER) Telephone Tester (ER) Rivering, AM Auto (ARE) Radio-Electronica til on the Move (E)(Fenton Reid On HBC, The (Sheets and Graf) RCA CTC-71 (SQ) CTC-76 (SQ) CTC-107 (SQ) Reader (nout (SC) Regency Scanner Receiver, MX-7000 (ER) May 2: Remote Control Power Switch (C)(Cooper) Programmable, Control Control G-E (ER) Repaining (see SERVICING)	Jul 52 Jul 52 Jul 10 May 24 Sep 45 Sep 45 Sep 45 Sep 49 Jul 10 Jul 10 May 24 Sep 45 Sep 45 Sep 49 Jul 20 Jul 20 Jul 20 Jul 20 Aug 81 Oct 92 Sep 84 Mar 92 Feb 96 May 90 Aug 81 Oct 54 Jul 21 Sep 14 Jul 23 Sep 12 Sep 14 Jul 23 Sep 12 Jul 23 Sep 14 Jul 23 Sep 12 Jul 23 Sep 14 Jul 23 Sep 14 Jul 23 Sep 14 Jul 23 Sep 14 Jul 23 Sep 15 Jul 81 Oct 85 Jul 81 Oct 85 Jul 81 Jul 81 Oct 85 Jul 81 Mar 26  6. LYR Sep 14 Aug 41 Mar 22
Center, G.E  Scarner Raceiver  BOXLT, Uniden-Bearcat  MDX-7000, Regumery  Nay 26, LTR  Storos Synthesizer Teledapter TE-600 Rhoades Telephone Tester, Radio Shack Television, Projection KR, GR-4500, Heathlot Tracker, 2000, Hunton VCR Distribution System, Rabbit Systems Video Board, Chauffer, STB Systems Video Board, Chauffer, STB Systems Wireless Spoaker System, WTS-1, Nady  FET, High Power Stereo Amp (CXSimpson and Clarke)  Jun 63, Jul 56, A LTR  Fiber Optic Communications (COMC) Flesher, Sequential (NI) Frequency and Pariod (ARE) Frequency Counter (NI) Frequency Co	Mar 28 Sep 14 Feb 40 Jul 23 Oct 27 Aug 27 Aug 27  Sep 63 Aug 57 Nov 10 May 90 Dec 32 Aug 78 Aug 78 Aug 78 Jul 83 Feb 12 MENT) MENT) MENT)  Aug 78 Mar 22 Aug 78 Jul 83 Feb 12  Oct 47 Apr 78 Jun 63  May 83 Oct 27	Locks, Electric (ARE) Logic Analyzer (see listing under TEST EQUIPMENT Logic Probe (see listing under TEST EQUIPMENT Logic Probe (see listing under TEST EQUIPMENT Logic Pulser (see listing under TEST EQUIPMENT Look Voltage (SQ)  Magnavov E34016 (SQ) Magnetic Prono Preamp (ARE) Measurements with ICB, Making (Trietley) Measurery Speaker Impedance (ARE) Medical Electronics Healting with Electronics (Fish) Molviel Technologues Compact Disc Cleaner, Phot-On-On (ERI (Piction) Memory (see listing under COMPUTER) Microprossisit, The, A Decade of Charge A (Grossblaff) Microsave (see listing under TEST EQUIPMENT) Michall Manc Synthesizer (G) Marse Electrophoric 7800 (SQ) Mustery (see listing under TEST EQUIPMENT) Music Synthesizer, Mini (C) Mystery Computer Revealed (R)  N Needs Tuning Capacitor (ARE) New Ideas (D) Feb 46, Mar 32, May 32, Jun 32 Cable Tester, Simple (Doering) Crystal Timebase, An Inexpensive (Roher) Flood Alarm, Easy to Boild (Coolt) Robot Eyes (Ellis) Light Seeking (Tavavos) Sequerisel Crisit Fools Car Thieves (Goors)	Mar 10 NT) )) 1) 1) 2 Oct 22 Sep 79 Oct 85 Mar 6 Apr 63 Apr 6 Apr 61 Feb 78 Jun 24 Sep 79 Jul 83 Feb 75 Apr 81 Apr 12 Apr 100, Aug 29 Feb 46 Apr 100 Mar 32 May 32 May 32 May 32 May 32	VCR Signal Distribution System (ER) Redar Signal Detector (Notitivernec) Speed-Gun Controller (CMStevens) Aug 3 Radio (also see ANYTOUE RADIO) Ancraft Radio on the FM Band (ARE) Antenna, VT+F JV-2X, Minage-KLM (ER) Communications (EMECSEE) From DC to Microsense (EMECSEE) Now World Of (Kobb) Communications Corner (D)(Friedman) Feb 98, Minage-KLM (ER) Amateur Packet Switching Broadband Amplifiors Closed Captioning Communications Variations Closed Captioning Communications Wars Lingel-Country Networking Diversity Reception. The Return of Fiber Optic Private Amateur Communications Spikes and Cures Crystal, Old Time (C)(O'Bran) Early Days OL The (Cittlerd) History (ARE) Reporting Shortwave Reception (ARE) Scanner Booster (SQ) Reselves BOXLT, Uniden-Bracat (ER) MM-7000, Regency (ER) Telephone Tester (ER) Telephone Tester (ER) Redio-Electronics is on the Move (E)(Fenten Red On HBC, The (Sheets and Graf) RCA CTC-71 (SQ) CTC-107 (SQ) Reader (pout (SG) Reselver Scanner Receiver, MX-7000 (ER) May 2: Remote Control Power Switch (C)(Cooper) Programmables, Control Control, G-E (ER) Replacing Tensistory (SC)	Jul 52 Jul 10 May 24 Sep 45 Sep 45 Sep 45 Sep 49 In 92, Apr 105, Get 92 Sep 84 May 26 May 90 Aug 81 Aug 81 Jul 89 Apr 105 Oct 92 Sep 84 Mar 92 Feb 96 May 90 Aug 81 Jul 81 Jul 81 Jul 83 Sep 12 Feb 46 Oct 47 Sep 14 Oct 85 Jul 81 Jul 83 Oct 85 Jul 87 Jul 83 Oct 85 Jul 71 Jan 109
Center, G.E  Scanner Receiver  BOXLT. Uniden-Bear cat  MDY-7000, Regumery  Storeo Synthesizer, Teledopter TE-600 Rhoades Telephone Tester, Radio Shack Television, Projection KR, GR-4500, Heathlot Tracker, 2000, Hunton  VCR Distribution System, Rabbit Systems  Video Board, Chauffer, STB Systems  Video Board, Chauffer, STB Systems  Wireless Spoaker System, WTS-1, Nady  4007, Versatile, the (Marston)  FET, High Power Stereo Amp (C)(Simpson and Clarke)  Jun 63, Jul 56, A  LTR  Fiber Optic Communications (COMC)  Flanter, Sequential (NI)  Fleetwood (SQ)  Flood Alarm (NI)(Cook)  Fluorescent Lights (ARE)  Flyback  Hot (SQ)  Frequency and Period (ARE)  Frequency and Period (ARE)  Frequency Counter (see listing under TEST EQUIP)  G  General Electric  M-722 (SQ)  Renote Central (ER)  Gravitational Wilers? (Hodowanec)  Apr 53, LTR  HBO, The Raid On Sheets and Graft  Heating with Electronics (Fish)	Mar 28 Sep 14 Feb 40 Jul 23 Oct 27 Apr 26 Nov 26 Jen 27 Nov 10 May 90 Dec 32 Aug 75 Apr 100 Sep 12 Aug 78 Jul 83 Feb 12 MENTI MENTI Aug 78 Mar 22 Aug 12 Oct 47 Apr 78 Jun 63 May 83	Locks, Electric (ARE) Logic Analyzer (see listing under TEST EQUIPMENT Logic Probe (see listing under TEST EQUIPMENT Logic Probe (see listing under TEST EQUIPMENT Logic Pulser (see listing under TEST EQUIPMENT Looking at Listers (Bernard)  Magnavov E34018 (SQ)  Magnetic Phono Preamp (ARE) Measurements with IC's, Making (Trietley) Medical Electronice Healing with Electronics (Fish) Molville Technologies Compact Disc Cleanse, Phot-On-Off (ER) (Fiction) Apr 34, LTI Memory (see listing under COMPUTER) Microprocessed, The, A Decade of Change A (Groenblath) Microprocesse	Mar 10 NT) ) ) ) R Oct 22 Sep 79 Oct 85 Mar 6 May 63 Apr 6 Apr 6 Apr 61 Feb 78 Jun 24 Sep 79 Jul 83 Feb 75 Apr 81 Apr 12 Apr 100, Aug 29 , One 32 Apr 100 Mar 32 Apr 100 Mar 32 Apr 100 Mar 38 Dec 32	VCR Signal Distribution System (ER) Redar Signal Detector (Notibulenec) Speed-Gun Controller (CMStevens) Aug 3 Radio (also see AlyTiQUE RADIO) Ancart Radio on the FM Band (ARE) Antenna, VT-F JV-2X, Minage-KLM (ER) Communications (BPECSIECT) From DC to Microseive (Bernard) Now World Of (Robb) Communications Corner (D)(Friedman) Feb 98, Minage-KLM (ER) Amateur Packet Switching Broadband Amplifiers Closed Captioning Communications Wars Crose-Country Networking Diversity Recoption. The Return of Fiber Optic Private Amateur Communications Spikes and Cures Crystal, Old Time (C)(O'Brian) Early Days OL The (Cittled) History (ARE) Reporting Shortwave Reception (ARE) Scanner Booster (SQ) Receive BOOXLT, Uniden-Briancat (ER) MN-7000, Regency (ER) Telephone Tester (ER) Rivering, AM Auto (ARE) Radio-Electronica til on the Move (E)(Fenton Reid On HBC, The (Sheets and Graf) RCA CTC-71 (SQ) CTC-76 (SQ) CTC-107 (SQ) Reader (nout (SC) Regency Scanner Receiver, MX-7000 (ER) May 2: Remote Control Power Switch (C)(Cooper) Programmable, Control Control G-E (ER) Repaining (see SERVICING)	Jul 52 Jul 52 Jul 10 May 24 Sep 45 Sep 45 Sep 45 Sep 49 Jul 10 Jul 10 May 24 Sep 45 Sep 45 Sep 49 Jul 20 Jul 20 Jul 20 Jul 20 Aug 81 Oct 92 Sep 84 Mar 92 Feb 96 May 90 Aug 81 Oct 54 Jul 21 Sep 14 Jul 23 Sep 12 Sep 14 Jul 23 Sep 12 Jul 23 Sep 14 Jul 23 Sep 12 Jul 23 Sep 14 Jul 23 Sep 14 Jul 23 Sep 14 Jul 23 Sep 14 Jul 23 Sep 15 Jul 81 Oct 85 Jul 81 Oct 85 Jul 81 Jul 81 Oct 85 Jul 81 Mar 26  6. LYR Sep 14 Aug 41 Mar 22

-		ell .			
Resistor Burnt, Simple Curb for (SQ)	Mar 85	Simple Circuit Fails Cit Thieves (Got/s)	May 32	Aultimeter Digital, 3430, Soar (ERI)	Sep 24
Decade Box (900 listing under T	EST EQUIPMENT)		lay 9, LTR Sep 22	DVM-638. Scope (ER) Power Supply Versable Bench Top (C)	Jan 36
Revolution in IC Packaging: A (Byti Phoades	975) 1849 59. LTA Oct 24	Single	Apr 14	(Semin and Ubaudi)	Jun 51
Stereo Synthesizer, TE-600 Tele	dapter (ER) Feb 40	Chip Sync/Sweep Circuit (SOSS)	Jun 72	Resistor Decade Box (ARE) Scope For TV, What Kind (SQ)	Jan 22 Apr 90
Robot (see ROBOTICS)		Gate Designs, More (DN) Slow Guns (SO)	Mar 90 Aug 76	Telephone	
Robotics (D)(Robillard)	Jan 84, Feb 94, Apr 81 May 83, Jun 74, Jul 80.	Soar	May 10	Tester (ER) API 5	0. LTR Jun 10 Jul 23
	Aug 71, Sep 74, Oct 82.	Digital Multimeter, 3430 (ER)	Sep 24	Tracker, 2000, Huntron (ER)	Apr 26
Brains	Nov 74, Dec 81 Feb 84	Software (see listing under COMPUTER)		Time Delay, Electronic (AR) Titler, Video (CXFlack)	Oct 18 an 57, Mar 62
Heath's New Hero	May 63 Jul 50	Sony ICX-2501 (SC)	Apr 90	Toshbe	all or, mar oz
More On Vision Systems	Dec #1	Misconvergence (SQ) Static Convergence (SQ)	Sep 79 Apr 90	C998 (SQ)	Oct 85
Mystery Computer Revealed Pol	Apr 81 Jun 74	Walkman Amolition (C)	Apr 90 Mar 59	Tractor-Radio Problems (SQ)	Aug 76
Position Sensing	Sep 74	Speaker (see listing under STERED)		Transistor Switches, All About (Cebit) Triplett	Feb 83
Rovers Revisited Simple Solid-State Vision	Oct 82 Nov 74	Spakerphone (see TELEPHONE) Spikes and Cures (COMMC)	Aug 61	Cable Tesser 6500 (ER)	May 22
Yactile Sensing Votes Recognition, and	Aug 71 Jan 84	State of Solid State (D)(Scott) Jan 99.		Troubleshooting (see SERVICING)	
(SPECSECT) (Robiliard)	Mar 4)	May 69	Jun 72, Aug 78.	True North, Where is? (ARE) Tuning 'Eyes' and AVC (AR)	Oct 14 Jul 86
Personal (Robillard) Your Own, Build (Robillard)	Mar 41 Mar 47	Chop-Amps	Oct 89 Aug 79	TV (see TELEVISION listing under VIDEO, a	
Revolution, Where is (E)(Fenior)		Dual-Condition Sensing IC Temperature Sensors and More	Oct 89 Jan 99	500 SATELLITE TV)	
Robot Eyes (NI)(Ellis)	Mar 32	New On Arnos	May 68	Two Nifty Projects (C)(Oolf)(Fiction)	Apr 50
Eyes (NI)(Ellis) Light Seeking (NI)(Tevents) Personal, Buyer's Guide To (R	Nov 38 lobiliard3 Mar 41	Overvoltage Protection Single-Chip Sync Sweep Circuit	Mar 94 Jun 72	U	
Pet (RI)	Jun 74	Temperature Alarm IC	Apr 106	Uniden-Bearcat	
R-E (C)(Sarns) Your Own, Build (Robillard)	Dec 64 Mar 47	STB Systems Video Board, Chauffer (ER)	Jan 22	Scanner Receiver, 800XLT (ER)	Mar 28
Rovers Revisited (R)	Oct #2	Stereo		Universal Battery Charger (C)(Wright)	Jul 67
		Amplifier High Power FET (C)(Simpson		V	
S		and Clarke) Jun 6	3, Jul 56, Aug 57,		
3		Walkmari (C)	LTR Mov 10 Mar 59	VCR (see listing under VIDEO)	
Sanyo	A THE PARTY OF THE	Audio Distortion Filter (ARE) Click and Pop Filter for your (C)(Gorin	Jul 10 May 45, Jun 55	Prototyping fot, SMY (ER)	Sep 32
91C63 (SQ)	Sep 79	Compact Disc	,, -u, out as	Vertical Bar in Picture (SQ)	Jan 109
Satellite TV (D)(Cooper)	Jen 92, Feb 103, Mar 81, Apr 82, May 80, Jun 78,	Cleaner, Phot-Ori-Off, Melville Technologies (ER) A	pr 34, LTR Oct 24	Versatile Bench Top Power Supply (C)(Swain and I	District Jose 51
	Apr 82, May 80, Jun 75, Jul 78, Aug 69, Sep 72, Oct 86, Nov 70, Dec 79		7, Feb 79, Mar 73 Aug 63	4007. The (Marston)	Sep 63
Black-Box Descrambing	Jun 75	Distortion Filter, Audio (ARE)	Jul 10	Verncel Deflection, No (SQ)	Aug 76
Brealing VideoCypher Budget DBS System	Dec 79 Nov 70	Phono Preamp, Magnetic (ARE) Speaker	Mar 6	Video (elso see SATELLITE TV) Camera Link, Wireless (C)(Shoots	
C, Ku, and DBS C-Band DBS?	Jan 92 Feb 103	Enclosure, R-J (ARE)	Mar 8		51, LTR Mar 14
it's Kale—Bar the Door	Mar 81	Headphones and (AR) Measuring Impedance (ARE) System Wireless, WTS-1, Nedy (EF	Sep 88 Apr 6	News(D)(Lachenbruch) Jan 6, 8	Apr 12, Apr 16.
Kato Test, The Ku Change, the	Apr 82 Oct 86	System, Wireless, WTS-1, Nedy (EF Wiring Extension (ARE)	() Aug 27 Jan 26		0, Jun 4.Jul 4, Sec 8.Oct 12
Microweve Test Equipment	Sep 72	Stroboscope, Simple (ARE)	Aug B	Result Control Consumer to Consumer	Sep 8.Oct 12. Nov 6,Dec 5
Scrambling And TVRO Systems	Aug 69	Synthesizer, Teledapter TE-600, Rhou TV Decoder (C)(Sokolowski)	Mar \$1	Flamote Control, Programmable, Control Center, G-E (ER)	Mar 22
Update Woes	May 80 Jul 78	Stroboscope (see leting under STEREO	1	Teletox Decoder (C)(Gifford) Apr 45, May 6	57, LTR Jun 12
Black Box Descrambing (STV)	Jun 75	Stun Qun, Build This (C)(Grossblet) and termini) Se	op 41, LTR Nov 10	Television	
Breaking VideoCypher (STV) Budget DBS System (STV)	Nov 70 Nov 70	Surface Mount Technology, Prototyping I		Bakin for Rhombic (ARE) Descrambling Signals (Sheets	Aug 8, Oct 16
C. Ku, and D6S (STV) C-Band D6S?	Jan 92 Feb 103	Vector (ER)	Sep 32	and Graff) Jun 47	lul 44, Aug 51. Nov 46, Dec 57
Descrambler (C)(Terrio and Per It's Kare-Bar the Doort (STV)	rod) Oct 50	Switches, Transistor, All About (Cebik)	Feb 63	Pocket Receivers (Blackman)	Jul 39, Aug 47
Kate Test the (STV)	Mar 81 Apr 82	Switching, Bank (DB) Sylvania	Aug 73	Projection Kit. GR-4500, Heathful (ER)	Jul 8 Oct 27
Ku Change, the (STV)	Oct 86	CC4152W (9Q)	Aug 76	Repairing Old (SC)	Jan 108
Microwave Test Equipment (ST Raid on HBO. The (Sheets and	(Graf) Oct 47	Synthesizer (see MUSIC, area see STER also see TELEVISION)	REO.	Stereo Decoder (C)(Soluciowski) Idan	61, LTR Jul 20
Receiver, Build This \$99 (C)(M Scrambling	eddox) Jan 45	#30 300 TEEC TO 101017		Synthesizer Teledapter TE-800, Rhoades (ER)	Feb 40
And TVRO Systems (STV)	Aug 69 Jul 12	T		Sync Sweep Circuit, Single Chip (SOS)	3) Jun 72
Another View (E) Update (STV)	Jul 12 May 80	V	A 794	Titler (C)(Flack) TV (see TELEVISION under VIDEO)	Jan <b>57</b> , Mar 62
14002 (\$1 Y)	Jul 78	Tactile Sensing (R) Teknika	Aug 71	VCR	(F) Nov 26
Scanner (see lieting under RADIC Schools Thomas (DBC)		324 <b>6 (SQ)</b>	Feb 111	Distribution System. Rabbit Systems (E Repairing (SQ)	(H) NOV 25 Aug 75
Schmitt Thiggers (OH) Scope (elso see Hating under T	May 88 TEST EQUIPMENT)	Tektrorsa Logic Analyzeer, 18-Channel, 318 (ER	) Feb 28	Voice Recognition, Robots and (R)	Jan 84
Multimeter, DVM-638(ER)	Jan 36	Talephone		Voltage Compensors, Worlding with (Marston)	Jun 58
Scrambling Another View (E)	Jul 12	Answering System (f/f)(You'versur) Inside the (Graf and Graf)	Jun 32 Oct 56: Nov 61	Doublers (DN)	Apr 98
Update (STV)	May 80	Line Tester (C)(Friedman) A	pr 50, LTR Jun 10	Problems (SO) Regulators (SC)	Jul 83 Mar 84
Woes (STV) Screwdriver Serviceman (SC)	Jul 78 Oct 65	Speakerphone Information (ARE) Tester (ER)	Apr 6 Jul 23		THE RESERVE
Seary	00103	Totales (see listing under VIDEO)		W	
564-4173 564-417700400 (SQ)	Jan 109 Mar 85	Television (see listing under VIDEO, also		Watkman Ampiriler (C)	Mar 59
Security System, Build This Hon		Temperature		What Ided of Scope for TV7 (SQ)	Feb 111
Sensors, IC Temperature and mo		Alarm IC (SOSS)	Apr 106	What's News(D) Jan 4	Feb 8, Ster 6,
Service Clinic (D)(Darr)	Jan 106, Feb 110, Mar 84,	Sensors and more. IC (SQSS) Test Equipment	Jan 99	Apr 4 Jul 4	Mey 4, Jun 4, Aug 4, Sep 4,
	Apr 88, Jul 82, Aug 76 Sep 78, Oct 65, Dec 88	Antique (AR)	Aug 77	Oct 6 Wreses Video Carnera Link (Sheets &	Nov 4, Déc 4
Customer Psychology Dead-Set Servicing	Sept 78 Jul 62	Cable Tester Simple (NI)(Deering)	Aug 29		51, LTR Mar 14
Hot Resistors and Shorted Cap	pacifors Apr 88	6500, Triplett (ER) Capacitance Leakage Tester	May 22	Working with Voltage Comparators (MArato	
I See IC's Everywhere Repairing Old TV's	Feb 110 Jan 108	(C)(McClettan) M	4y 51, LTR Sep 22	World Time Conversion (ARE)	Jun 8
Replacing Transistors Screwdriver Serviceman	Aug 75 Oct 85	Continuity Tester, Latching (C)(Knight) Frequency Counter	Nov 49	Y	
Signal Tracing	Dec 88	All About (Martin) 1.2-GHz (C)(Hufft)	Apr 89. May 71 Jul 47	Yoke, What & (SQ)	Mar 85
Voltage Regulators Service Questions (D)(Derr) Ja	Mar 84 no 100 Feb 115 Mar 85	WD-757, VLZ (EPI)	Jun 20		
Service Constitute (Different) 4	Apr 90, Jul 83, Aug 76,	Fuction Generator 205, OK Machine (ER)	Just 26	Z	
Candelan	Sep 78, Oct 85, Dec 89	IC Tester, TTL, B&K (ER)	Aug 22	280 Demo Program (DB)	Feb 112
Servicing B I.C. Turntables (L)	Apr 90	Analyzer, 16-Channel, 318.		Zener Diodes, Sorting (ARE)	Nov 23
Compact Disc Players (Lenk) Repairing Old TVII (SC)	Jan 57, Feb 79, Mar 73 Jan 108	Tektronix (ER) Probe. Circuitmate LP25. Beckman	(ER) Feb 28 Dec 24	Zenith 20Y1C50 (SQ)	Sep 79
Troubleshooting the Tough One	rs (Salerno) Mar 78	Pulser Circuitmate PR41, Beckman	(ER) Dec 28	25DC58 (SQ)	Jan 109
Shrunken Video (SQ)	Jan 109	Microweve (STV)	Sep 72	Zero Crossing (ARE)	Jun 8

DECEMBER 1986

# RADIO-ELECTRONICS

# COMPUTER DIGEST Volume 3

January 1986 — December 1986

Abbreviations: (C)Construction; (D)Department; (E) Editorial; (L)Letter; (ER)Equipment Review; (SR)Software Review

A				S	
All About Intertaining (Holtzman)	Oec 9	Graphics Bioleedback Monitor Program (Peters Grales:-32 (C)(Dshiby) Fe	son) Oet 6 b 9, Mar 13, Apr 12	Schmitt Trigger Design (O'Connor) Single Transistor Switching Circuit	Nov 8
Printers (Friedman)	Mar 8	Cumer or (Olivernes))	0 5, mai to, Apr tz	Dosign (Holtzman)	Aug 15
В		н		So You're Going to Buy & Monitor (Friedman) Software	Feb 4
Bost Friend\$84.95 (SR)	Apr 5	Hard Diek Drives (Stern)	Jun 5	Program	
General Purpose Interface (Stern)	Jun 12	How to Back Up a Protected Disk	Oct 5	Computerized Power Supply Component Selection (Cunkelman) 555 Design (Hortzman) Graphic Bioteedback Monttor (Peterson)	May 15 Jan 8
C		O P. C.		Graphic Bioleedback Monitor (Peterson) Single Transletor Switching Circuit Design (Holtzman)	Oct 6 Aug 15
CB Scanner, Computer (C)(Maloney)	Sep 7	# I Give a Man a Flah(E)	Jun 3	TVRO Antenna Pointer (Smith)	Oct 10
Changing Face of Computing (E)	Oct 3	Interface Bus. General Purpose (Stern)	Jun 12	Review Jan 4. Mar	7. Apr 5.
C'mon, You Guyst (E)	Jul 3	Interleging, All About (Hottzman)	Dec 9	May 5, Jun No	5, Sep 8,
Computer				Best Friend\$\$4.95 Crosstalk is There a Universal Software?	Apr 5
Aided Design of Loudspeaker		ALL DESIGNATION OF THE PARTY OF		Crosstalk is There a Universal Software? How to Back Up a Protected Disk	Jun 8
Endosures (Raleigh & Raleigh) Care (Friedman)	Jan 10, Feb 7 Apr 6			Little Black Book	Oct 5 Mar 7
CB Scanner (C)(Maloney)	Sep 7	LAN Local Area Networking (Stone)	Jun 6	Media Master Plus	Nov 5
Power Supply Component Selection	(Cunkelman) May 15		lan 3, Feb 3, Mar 4.	Mini-Jini	Sep 6
Products (D)	Jen 3, Feb 3, Mar 4,		pr 4, Mey 8, Jun 4, lul 4, Aug 4, Sep 4,	pts Write Velepatch	Jul 5
	Apr 4. May 4. Jun 4 Jul B. Aug 4. Sep B.		Oct 4, Nov 4, Dec 4	Typewrite \$49.00	Aug 1a Jan 4
	Jul 8, Aug 4, Sep 5, Oct 4, Nov 4, Oct 4	Lime Black Book (SR)Mar 7		Word Finder — An Electronic Thesaurus	May 5
Construction		Local Area Networking LAN (Stone)	Jun 6	Soup Up Your PC (Byers)	Sep 11
Computer CB Scanner (Maioney)	Sep 7	Loudspeaker Enclosures, Computer-Air	ded Design	Speech Synthesizer (Jirminez & Valle)	Aug 10
Grafex-32 (Dehiby) F Modern. No Frits (Kreuter)	eb 9, Mar 13, Apr 12 Nov 9	Raleigh & Raleigh)	Jan 10, Feb 7	Synthesizer Speech (Jimmez & Valle)	Aug 10
Remote Power Controller for your	1444			Systems (E)	Nov 3
Commodore-64 (Sowden)	May 11	M		The state of the s	
Crosstalk, is There is Universal Softwe	re? (SR) Jun 5				
n		Media Master Plus (SR)	Nov B		
U		Mini-Jini (SR)	Oct 6	Tapo Backup (Stern)	Nov 6
Man h .		Modems More On (Friedman)	Jul 7	Telepatch (SR)	Aug 14
Diac Drives Hard (Stern)	Jan 5	No Frills (C)(Kreuter)	Nov 9	Told Ya Sol (E)(Wale)	Sep 3
Optical (Stern)	Sep 18	Monitor, So You're Going to Buy &		Touchecreen Technology (Stem)	Jul 15
		(Friedman)	Feb a	TVPO Antenna Pointer Program (Smith)	Oct 10
		_		Typewrife \$49.50 (SR)	Jen a
		U		18	
Editorial (D)(Wels)	Mar 3, Apr 3, May 3,			U	
	Jun 3, Jul 3, Aug 3, Sep 3, Oct 3, Nov 3,	Okidata Upgrade (Kanter)	Oct 12	the count Caba and to The 1000	
	Oec 3	Optical Disks (Stern)	Sep 15	Universal Software?, is There (SR)	Jun 5
Changing Face of Computing Cimon, You Guyst	Oct 3	D		Using a Ti-99 Keyboard on a Sinclair ZX-81 (Grossblatt)	May 7
If Give a Man a Flah	Jul 3 Jun 3			6 can be interested in	,
RM5241	Aug 3	Packet Radio (Stern)	Apr 10	V	
Systems	Nov 3	pts: Write (SR)			
Told ye so! Who Are You Fooling?	Sep 3 May 3	Printers	Jul 5	V-20 vs 8088 (Stern)	Duc 6
Wonderful Idea #1275	Apr 3		Mand		
You ve Got To Sacrifice	Mar 3	All About (Fnedman) Olodina Upgrade (Kanter)	Mar 8 Oct 12	W	
_		Retroliting (Friedman)	Aug 8		
r		Program (see SOFTWARE)		When Lightning Strikes (Friedman)	Jun 10
		Protocol Converter (Hu)	Jul 11	Who are you Fooling (E)	May 3
555 Design Program (Holtzman)	Jun 8			Wonderful idea #1275 (E)	Apr 3
Frequency Counter for your C-64 (Ne	ni) Mar 12	R		Word Finder An Electronic Thesaurus (SR)	May 5
_		A STATE OF THE STA		V	
G		Remote Power Controller for your			
CDM Connect Description	/Ctown to 45	Commodore-64 (C)(Sowden)	May 11	14-4-6-4-6	
GPIB, General Purpose Interface Bus	(Stem) Jun 12	Retrofitting Printers (Friedman)	Aug 6	You've Got To Secretice (E)	Mar 3

# SATELLITE TV



BOB COOPER, JR., SATELLITE-TV FDITOR

# Hacking Videocipher

PARDON ME IF I'M REPEATING OLD news, but most of the major satellite signals are being broadcast in scrambled form. That scrambling has caused significant problems in the TVRO industry. For example, sales are off by more than half, and everyone from OEM to dealer is hurting. Some people are hurting badly enough that they are attempting to do something about scrambling—they're trying to beat it.

Black-box solutions abound already, and there is an active underground (and middleground) in which descrambling devices and information are being distributed. However, until quite recently, most claims about successful descrambling were fanciful flights of creative copywriting. But no more.

# Oak and M/A-Com

Two unrelated scrambling systems are being used in the U.S. and Canada this year. One is the product of Oak Industries; they call their system the ORION (Oak Restricted Information and Operation Network). Two versions of their decoders are available; one is for cable-systems operators and one is for the home market. The home-style decoder for that system is called the ORIONP; the P stands for Personal.

In the U.5., we have the M/A-Com Videocipher system, which has been widely adopted by cable programmers such as HBO, CNN, and more than a dozen others. (Even The Disney Channel is scrambling now.) There are also two versions of Videocipher; the VC-2, which is for the cable people, and the VC-2000, which is for home use.



FIG. 1

Descrambling both Oak's and M/A-Com's video signals was child's play. In fact, at least one home-style receiver manufactured by Arunta Engineering (3111 E. Thomas Rd., Phoenix, AZ 85016) decodes that type of video straight out of the box. It may be coincidental, but Arunta's receiver was designed and marketed before Videocipher took off. But the fact is that it does produce perfect pictures from both types of signals.

The audio has been a greater

#### Interested in TVRO?

For nearly two years Bob Cooper has provided a no-charge kit of printed materials that describes the challenges of and opportunities in selling TVRO systems today. With the present intense interest in scrambling systems, Coop's CSD has made available a new no-charge service.

The SCRAMBLE FAX hotline is a 24hour-per-day telephone service that provides accurate, detailed, and hard-tofind facts concerning the changeover to scrambling in the satellite communications industry. Information describing satellife receivers tested for scrambling compatibility, sources for authorized descramblers, wholesale rates of scrambling equipment and services—all are provided on the SCRAMBLE FAX hottine. There is no charge for that service, other than your long-distance telephone expenses. Simply dial (305) 771-0575 for a concise and timely three-minute capsule report that covers the latest in scrambling news.

challenge. The first breakthrough comes from the Canadian firm Westar Technologies (2 Bloor Street West, Suite 100, Toronto, Ontario, Canada M4W 3E2). Westar has introduced an IC, shown in Fig. 1, that contains complete descrambling circuitry for the Oak system—both video and audio on a 40-pin carrier.

In mid August that IC costs about \$250, and the ORION P decoders are selling for approximately the same price. So, for \$500 or so, you can have access to everything scrambled by the Oak system.

Needless to say, there are several legal problems here, because neither U.S. nor Canadian authorities condone descrambling signals that are intended only for authorized use.

The next breakthrough is imminent, if it has not been attained by the time this column reaches print. It involves the Videocipher system, which until now has been invincible to hacking attempts.

The Oak system converts audio to digital form and then hides it in the video signal. The M/A-Com system uses a similar technology, but it also encrypts the audio according to a Governmental security standard called DES (Digital Encryption Sandard). To recover the Videocipher audio, one must first extract the digital data and then decrypt it according to a key.

The M/A-Com system might have been invincible were it not for design "features" of the Videocipher system. What really compromises the system is that a master decoding key is transmitted along with the encoded audio.

Therefore the key to unlock scrambling the system is actually there in the data stream. The key itself is also encrypted, but it is nonetheless present.

Finding a way to decode that key is a considerable challenge, and it has attracted some of the most talented engineers, software hackers, and cryptanalysts in the world. Like Mount Everest, it is there; and, for the same reason that some climb the mountain, others are slowly revealing the se-

crets of Videocipher. There has been significant progress to date; much more will have been accomplished by the time you read this report.

For example, it was determined at an early stage that integrated circuit U7 in the Videocipher unit holds some of the decrypting keys. Getting inside that IC to recover the data hidden there was a trick, since removing it from the circuit killed it. To get inside, researchers used a microscopic drill

to enter the IC and reach a special location where the silicon chip is bonded to the carrier. A small drop of mercury was then placed in the microscopic hole to allow an electrical connection to that point. Signals within the IC could then be analyzed. All of that was accomplished while the chip was fired up and operating! Needless to say, several of the IC's were destroyed during that process.

Data was extracted and delivered to software analysts who were assigned the task of descrambling the programming secrets. Once the program is deciphered, the next trick is to write a new program that gets around M/A-Com's

program.

The upshot of this is that we expect to see Videocipher clones soon. And since the hackers also expect that some of their clones will ultimately end up at M/A-Com, a clever "auto-cloning" technique is being studied; it will allow the clone IC's to "refresh" their decoding keys by continually analyzing the data stream fed via satellite that we now know is present.

# SCRAMBLE-FAX SCRAMBLE-FAX

from Bob Cooper

IF satellite scrambling is important to you, here is a single source of timely, confidential information of great value; SCRAMBLE-FAX. Bob Cooper is routinely gathering all of the important scrambling information (who, what, when, where and how) and compiling it in printed form in an important newsletter called SCRAMBLE-FAX tm. Sources for pirate decoders, reports on attempts to 'beat the system', full lists of who is scrambling, how and when. Each issue of SCRAMBLE-FAX is timely and new; but, each issue is a detailed encyclopedia of scrambling information and totally complete.

REPORTS on M/A-Com efforts to shut down pirate units, exporting of bootleg descramblers outside of the USA, complete listings of all (37+) channels now scrambling and those planning to scramble. The activities of DESug, the DES Users Group, and their progress on "breaking" the Videocipher 'code', modifying receivers to accept Videocipher and much-much more.

WEBTAR Communications/Nestcom, this Toronto area alleged manufacturer of "priete discosting" for "HBO/Shorisme and other Videocother type acromited senices reportedly has been seld to a new group of inventors; all Careadian. The firm has been offering their pretiping the decoder unit by \$500 (US) for several views, clienting it decodes all Videocother to careable video plus audit in HBMS-Affection to the USO (US) plus audit in HBMS-Affection to \$675) typerady meet with failure and the fam is digital to explain that it would be inappropriate for them to distriby their actual street actives. Accepting 50,004AMB(E-EAX Septems, you by 504 incquors Shore, Oakville, Ontario, and 416/542-2877-88 their non-800 telco).



EACH issue of SCRAMBLE-FAX is sent to you via AIR-mail the very day your order is entered. Simply call 305/771-0505 to order your copy (have vISA or Mastercharge card handy) or write for your copy enclosing payment for \$10 (US funds) to the address shown below. PLUS — each issue is 'supported' by a SCRAMBLE-FAX 'Hottine' telephone updating service.

**DIAL 305/771-0575** anytime for a complete update on the status of scrambling. 'Hotline' recorded reports are provided by Bob Cooper as an 'instant update' to SCRAMBLE-FAX and carry fast-breaking news items of interest to the scrambling scene. But have your notebook and pen handy; each 'Hotline' report contains many telephone numbers and addresses you will want to retain!

# SCRAMBLE-FAX by Bob Cooper

305/771-0505 or for free 'Hotline' service, 305/771-0575. To order by mail, send check/money order or enclose VISA/Mastercharge number and expiration date: CSD Magazine, P.O. Box 100858, Ft. Lauderdale, Fl. 33310

### Legalities

It is not illegal to take Videocipher apart to learn how it works. However, distributing hardware that does so, or even information describing how to do so may be illegal.

Many of those working on cracking Videocipher have no commercial interest in selling or in profiting in any way from cracking Videocipher; when the task is accomplished they will simply back out and leave any possible commercial exploitation and distribution to others. Rest assured that such exploitation will take place.

Needless to say, the people at Oak and M/A-Com are unhappy about any unauthorized descrambling. So lawsuits are probable. Even those who provide detailed decoder/hacking information in print run the risk of being sued. As in many other facets of American life, the lawyers will make lots of bucks while the public struggles to understand the how's and why's of what is happening, and tries to figure out how to react to the underground distribution of information and hardware.

# ROBOTICS

# Experimental robot vision

LAST TIME WE PRESENTED THE COnstruction details of a simple photocell-based vision sensor. To conclude the presentation, this time we'll show you how to connect it to a microcomputer, and then we'll discuss a few software algorithms that demonstrate how to use it.

The sensor consists of nine photocells. For a computer to be able to read the analog resistance of each photocell, that resistance must be converted into the digital language the computer understands. So we must use an ADC (Analog-to-Digital Converter). When a photocell is connected between the positive supply voltage and a resistor that is grounded

on the opposite end, the pair acts as a variable voltage divider. The divider is variable because the resistance of the photocell changes depending on the amount of light that reaches its active surface. When you connect the output of the divider circuit to the input of an ADC, a digital representation of the voltage dropped by the photocell may be read.

It would be inconvenient and expensive to connect a single ADC to each of the nine sensors in our vision unit. Fortunately, however, National Semiconductor has an IC (the ADC0816) that includes not only an ADC, but also a 16-channel analog multiplexer that allows us to monitor all nine photocells (and

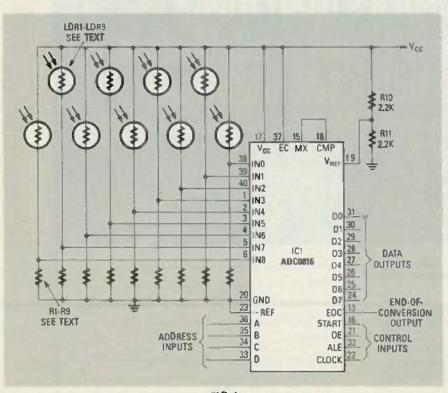


FIG. 1



MARK J. ROBILLARD, ROBOTICS EDITOR

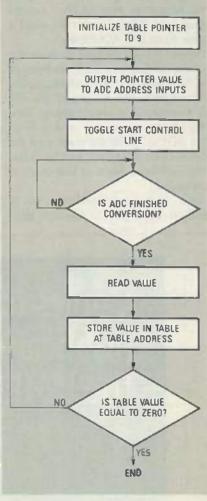


FIG. 2

seven other analog inputs, if desired) without multiplying costs nine times.

Figure 1 shows the circuit details of the sensor interface. In addition to the sixteen analog inputs, the ADC0816 has four address inputs that allow you to select which of the sixteen inputs you want to read. Further, the circuit has several control lines that are used to select various operations. We'll

discuss each of the control lines below.

If your computer has a built-in eight-bit parallel interface, you can probably use the circuit directly as shown. Otherwise, you'll have to add some external circuitry. One way of connecting the ADC0816 to an 8-bit computer system is as follows.

The computer's data bus (or eight-bit I/O bus) is connected directly to the IC's 3-state data outputs (pins 24–31). You could AND the computer's READ signal with a decoded port address and apply that signal to the OUTPUT ENABLE input (pin 21) in order to read a value from the ADC0816.

Selecting a channel is done by setting up the four address lines of the ADC0816 and then strobing the address into the ALE input (pin 32) via another decoded output ANDed with the computer's WRITE line. The ADC's address lines can be connected directly to the low-order address lines of the control computer.

Last, the START input (pin 16) is used to start the conversion pro-

### AN ENDING, A BEGINNING

This marks the 19th and final installment of Mr. Robillard's Robotics column. We'll miss Mark (who will contribute an occasional feature article), but we're happy to announce a new series of articles that includes complete details for building, operating, and experimenting with a personal robot. The new series begins in this Issue and will continue for many months, as we continue keeping you up to date on the latest developments in the fascinating field of personal robotics.

Cess. You could drive that input with another decoded output port AND-ed with the computer's WRITE line.

Because the ADC works much slower than your computer, you cannot simply select a channel, send a "start" command, and then read the data. The ADC must sample the input and then convert it to digital form. The ADC0816 can take as long as 116 µs to complete the conversion. To alert the computer when the conversion is done, the IC has a special END-OF-CONVERSION output (pin 13) that goes

high when a digital representation of the analog input may be read. You can monitor pin 13 by AND-ing a decoded 1/O port address with your computer's READ line. Alternatively, you may want to connect pin 13 to an interrupt input; doing so would allow your computer to do other things while the ADC is working.

Figure 2 outlines the basic algorithm for scanning the nine-element sensor. First we select analog channel one. Then the START signal is activated. Then the computer goes into a loop and monitors the END-OF-CONVERSION output. When that signal goes high, the output buffer is read, and its value is stored in a nine-byte table for analysis later. The program loops to select the next channel (i.e., the next sensor element) and executes the same sequence of operations. When all sensors have been read, the algorithm is finished.

After reading in the data, it must be analyzed. It would simplify analysis if each sensor returned a value of 1 for light areas and a value of 0 for dark areas. Then the table

# Copies of articles from this publication are now available from the UMI Article Clearinghouse.

For more information about the Clearinghouse, please fill out and mail back the coupon below.

# UMIArticle Clearinghouse

Yes! I would like to know more about UMI Article
Clearinghouse. I am interested in electronic ordering
through the following system(s):

- ☐ DIALOG/Dialorder
  ☐ OnTyme
- ☐ ITT Dialcom ☐ OCLC ILL Subsystem
- Other (please specify).
- ☐ I am interested in sending my order by mail.
- ☐ Please send me your current catalog and user instructions for the system(s) I checked above.

Vame			
for a la			

Title\_\_\_\_\_

Institution/Company\_\_\_\_\_\_\_
Department\_\_\_\_\_\_

Address\_\_\_\_\_\_\_State\_\_\_\_Zip\_\_\_\_\_

Mail to: University Microfilms International 300 North Zeeb Road, Box 91 Ann Arbor, MI 48106

However, things don't work quite so simply in the real world. In fact, the circuit shown here is so sensitive that, instead of getting two distinct values that represent light and dark, you'll be getting readings with 256 distinct values. Areas of your target that appear to be the same will actually register tremendous differences.

In order to eliminate most of that "clutter," an auto-sensitization adjustment must be made. What we must do is to trick the circuit into being less sensitive. One way of doing so is with a threshold adjustment. Looking back at the circuit in Fig. 1, notice the resistive voltage divider connected to pin 19 (VREF) of the ADC. All converted values are compared to the value at that pin. By varying the reference, you can adjust the sensitivity of the circuit.

You could use a DAC (Digital-to-Analog Converter) to perform the auto-focus. Connect the digital inputs of the DAC to a separate output port, and the analog output of the DAC to the reference input of the ADC. Then, by placing a black and white cross (or some other shape) under the sensor, have the computer read the ADC. If the sensors under the black areas don't read similarly, have the computer change the reference voltage via the DAC converter. Adjust the reference until the output reads the way you want it to.

Also, you could calibrate the sensor manually using a potentiometer and some sort of program that outputs the values to the screen. The value of the automatic circuit, though, is that the computer can calibrate itself at any time.

I have found the sensor to be great at picking out brightly colored symbols on a dark block. In addition, the sensor reads well at a distance of one inch above the target object. As discussed last time, use a flash from an old camera to illuminate the area evenly. And be sure that the duration of the flash is at least 200 µs to compensate for the conversion time.





SECURITY SYST

Detuxe Wireless For Home, Apartment, Offices, Mobile Homes

# **FEATURES**

You can help us

raise the colorectal

cancer cure rate.

When detected early the ure rate for colorectal

cancer is very high. That's thy we urge regular

checkups for men and women 50 and over.

Warning signs are in change in howel habits

Your doctor cart perform

the dispul and procto exam nd you take care of the

Checking Guidelines for reers and warmen over 50 wathout symptoms -sligital course annually -facial blood test arewalls -proctuceann every 3 or 5 years after 2 hepating rees 1 year apairs

No one faces

cancer alone

AMERICAN CINICER SOCIETY

stool blood sest at home

blood in the stool

Mare Medule/Receiver is capable of letting what land of sorm as triggered fratusion, fire, manifemence, medical emergency — etc., and where the atarm is originated — 5 zones designated by the

This system can only be activated or deactivated by

enlaring a 3 to 10 digit Secret Code selected by the

\*\*In case oil entergeticy, the built-in airon speaker and the Remote Horn-can lite trappered resambly by pressing the "EMERIGENCY" key.

\*Adjustable Edit Delay litting allows the user to leave his/her home before the system is activated.

\*Adjustable Entry Delay time with flashing "RIST/DLY" LED to remind the user to deactivate the system when further orders the Projected premise Built in Window Reminder LED reminds the user if

any or all windows are lift open Once triggered, the system will emit an ear distrong sound flat live minutes before it resets itself to

continue providing protection,

-5 sets of Wireless Magnetic Sensors/Transmitters

are included to detect any door or window opening -When the ballery in the Main Module IS low, the "BATTERY LOW" indicating light will light up to remind the user of low battery condition.
The Main Module is DC powered with AC adaptor pro-

vided and backed up by so: 1½ Volt Size "AA" cets.
• The Magnetic Sensor/Transmitter its powered by a 9 **Wall** batters

. System is expandable with the lollowing options Remate Wireless Stree Speaker to be turned on or ult remotely by the Main Module wireless Panis Switch capable of activaling the alarm instantly at the push of a bufton.

Wheeless Remote Turn-off allows the user to turn
off the system from outside of the protected premise.
Additional Magnetic SensorfTransmitters.



\$149.95

\$5.00 shipping and handling




\$39.95



\*14.95 For Each Plus \$2.00 shipping a

# STUN GUN

-The uternate non-lettur defense weapon Çan immobilize your attacker in seconds -839-95. Mass 596 Sales Tax.





1-800-522-2636 For Orders Only 617-843-1900 For Information



Cameo Enterprises, Inc. P.O. Box 63, Accord, MA 02018 CIRCLE 89 ON FREE INFORMATION CARD



# RADIO-ELECTRONICS

# ANTIQUE RADIOS

# Reader letters, filament checker

DURING THE PAST TWO YEARS I HAVE made many references to reader correspondence. It is gratifying to know that so many are interested in the history of radio, which is probably the most important scientific discovery of all time. At least it's the most fascinating, especially to readers of this column.

Writing this column has taught me a lot. Much of my knowledge comes out of the research I must do to get the column out, but more comes from information contained in readers' letters. I have heard from some very knowledgeable readers who have first-hand information on radio history. In fact, many have personal recollections of the developing days of radio. First broadcasts, homemade equipment, and early receivers are still fresh in the minds of many readers of this column.

While many letters share information, many others contain questions. Many of the latter cause me to do considerable research. Often readers ask about sets of which only a few were manufactured, and which have long been forgotten. Sometimes it's hard to believe that a reader actually has one. Of course, I'd like to shows photos of all those forgotten radios, but there simply isn't room to do so.

#### Letters

Now let's get to the letters. Maybe we can all learn something from the problems experienced by these readers. Or perhaps readers can help each other.

Daniel Nevels (11836 Alamo, Baton Rouge, LA 70818) needs the glass dial cover for a Zenith Model 65556 radio. Dan mentioned that he could get the set repaired for \$300.00, and that it is similar to the Zenith pictured in the June 1985 column. Dan, if you're referring to the Zenith console with the veneer problem, that's not the only thing wrong with it. There is also the matter of a burnt-out power transformer. You can have the whole thing for \$300.00. Actually, if you didn't live so far from me, you could get the whole set for \$30.00. If anyone in Dan's area can help, drop him a line.

Many antique-radio restorers find their sets complete except for one small but hard-to-locate part. Usually it's an accessory like an escutcheon, a knob, a cabinet, or a piece of curved glass. Often, if you have patience, you can fabricate a missing part from commonly available materials. For example, you can turn (or carve) a piece of dowel rod to simulate a knob. Other materials that come in handy include veneer, masonite, and stiff, clear plastic such as toys are packaged in. The plastic can be used to replace missing glass. Sometimes it's even worthwhile to buy an item just for the packaging.

Cliff Priddle, (P. O. Box 725, North Bend, OR 97459) is interested in crystal sets. He would like to obtain old parts. Cliff, my old tube sets keep me so busy I haven't had time to get into crystal sets. However, one company advises me that they can supply crystal-radio parts and information. Send an SASE to MIDCO (P.O. Box 2288, Hollywood, FL 33022). (Also check the Classified Advertisements in the back of the maga-

zine.—Editor)



RICHARD D. FITCH, CONTRIBUTING EDITOR

Here's an interesting letter for antique collectors who haven't located a suitable set yet, or for those who would like to add to their collection. Victor Jackman (230 April Court, North Huntington, PA 15642) has a fine collectable to sell. It was made by International Radio Inc., of Ann Arbor, MI and has serial No. 2914. I have some information on International Radio, but their sets are listed by model number. If anyone wants more information about this collectable, drop Vic a line.

Another interesting collectable is an Ultradyne Model L-2. It's a TRF with tubes, circuit, and cabinet. For more info contact Herb Henry (331 Elliot Road, Ft. Walton Beach, Ft. 32542.)

I have searched my files but am unable to help Eugene K. Warner (522 Weiman Street, Ridgecrest, CA 93555.) He has a small radio with no tubes. Also, no tube diagram or manufacturer's name or model number. It appears to use both a line-cord resistor and a ballast tube. The only clues are on the dial, which contains the image of a four-engine prop transport airplane and the name Clipper. The radio may be from the thirties.

I wish I could share the set of color photos sent in by Allle C. Lingo of Pierks, Arkansas. They show a classic southwestern tester and some equally classic radios.


While discussing photos, I have to mention the photo of a World War 1 military receiver sent in by Charles W. Dold of New Smyrna Beach, FL. Mr. Dold responded to my promise to discuss WW 1 equipment in a future issue. However, my visits to military mu-

#### BUILD YOUR OWN ANTIQUE-RADIO TUBE-FILAMENT CHECKER

This month, I am going to show you how to build a simple but useful piece of test equipment. That Is a tube-filament tester I've always found such It device very valuable in troubleshooting old radios.

While the much-altered filament tester shown in Fig. 1 is about 40 years old, I didn't invent it. Commercial versions were available for years before I built mine. Besides testing tube filaments you can also use it to test light buibs, home and auto tuses, etc.

Even if you already own an emissiontype tube tester, there is an advantage to having a simple filament checker: it's



much easier to use because you don't have to set nine switches, three dials, and several pushbuttons, not to mention tube warm-up time. Besides, many late-model tube testers don't have sockets for the antique tubes we are interested in.

As shown in Fig. 2, the filament checker has sockets that are pre-wired to accept the most popular types of tubes, and a pair of test leads that allow you to check any tube with non-standard filament connections or a non-standard base. The box has special clamps to hold that type of tube in place while you connect the test leads.

The circuit works like this. The battery, lamp and the tube under test are all connected in series through the on/off switch. When you close the switch, the lamp will light if the filament is good. Otherwise its bad

The box shown in the photo measures 9" × 12" × 4". The two plastic boxes affixed to the sides of the checker can serve as "in" and "out" boxes when you're testing a batch of tubes. Place testedgood tubes in the out box, and simply discard any bad tubes.

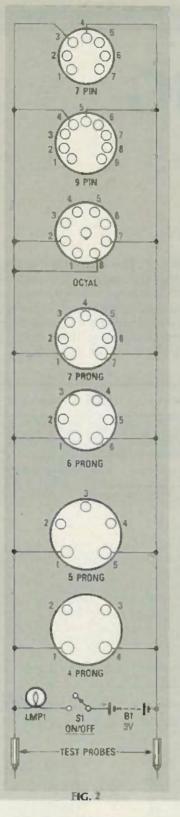
You can use any low-voltage low-current lightbulb for LMP1, such as a number 48 or 49, or even a number 14, which is rated at 2.47 volts at 300 mA. The toggle switch isn't really necessary. I just like to have a switch on all electrical equipment to make sure that it is off when I'm not using it.

R-E

seums failed to give me enough material for a complete column. But if I can obtain enough information, I will include it in a column.

#### Haves and needs

A. B. Nacy (1421 Retallack Street, Regina, Canada S4T 2J3) has an an-



tique Arvin for sale. James Lindsay (85 Circuit Avenue, Weymouth, MA 02188) needs a complete speaker for a RCA Victor Model 87 T. And David Fentem (704 Emerald Forrest Circle, Lawrence, GA 30245) needs all major parts for an old Silvertone console. R-E

# Our guaranteed savings plan.



Fluke 70 Series Analog/Digital multimeters are like money in the bank. Buy one, and you're guaranteed to save both time and money.

Money, because you get longer battery life and longer warranty coverage — 3 years vs. 1 year or less on others.

And time, because 70 Series meters are easier to operate and have more automatic measurement features.

So before buying any meter, look beyond the sticker price. And take a closer look at the new low-priced \$79 Fluke 73, the \$99 Fluke 75, and the deluxe \$139 Fluke 77. In the long run, they'll cost less, and give higher performance, too.

And that, you can bank on.

For a free brochure, and your nearest distributor, call toll-free 1-800-227-3800, ext. 229.

# FROM THE WORLD LEADER IN DIGITAL MULTIMETERS.



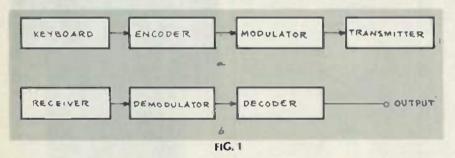
0 1985 Pulse CIRCLE 121 ON FREE INFORMATION CARD

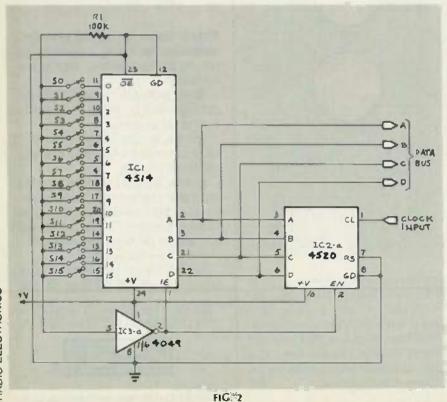
# DRAWING BOARD

# A remote-control system

IF YOU'RE A REGULAR READER OF THIS column, there's one thing you should realize by now—I'm a firm believer in a systematic approach to design. A sure road to brain damage is trying to design something without analyzing the prob-

lem first. The subject we're going to start discussing this month—remote control—is one that requires a systematic approach. There's just no way of doing a sucessful design without planning the whole system out on paper beforehand.







ROBERT GROSSBLATT, CIRCUITS EDITOR

A remote-control system is more complex than many of the other circuits we've looked at in this column. The degree of complexity is, of course, directly related to how much you want the circuit to do for you. But even if you only want your remote controller to switch your TV on and off from your armchair, the first step is to list the overall specifications of your control system. Our system's specifications are as follows:

- The transmitter will be battery powered.
- 2. The transmission medium will be infrared light.
- The circuit will be able to control at least 10 devices.
- 4. Standard parts will be used wherever possible.
- The receiver will be as noiseimmune as possible.

If you think about those specifications for a moment, you'll see that the remote-control system is really a combination of two different circuits, each of which has several subsections. The two main sections are the transmitter, shown in Fig. 1-a, and the receiver, shown in Fig. 1-b. Each of the main sections is a complete circuit in itself, and each must be designed separately before the whole thing can be assembled. But before we can even start thinking about putting the electronics together, we must get an overview of the system's operation.

Keyboard and encoder circuits are nothing new. We've designed them several times in past columns. Basically, we're looking for something that will translate a keypress into a unique binary code and place that code on a data bus.

After the code has been generated, we must modulate it before we send it on to the transmitter. The modulator (and the corresponding demodulator in the receiver) are both new circuits in this

The modulator must take the data from the keyboard and convert it to whatever is needed by our transmission circuitry. There are many schemes for accomplishing that. For example, the data can be encoded as FSK (Frequency-Shift Keying), AM (Amplitude Modulation), or DTMF (Dual Tone Multi-Frequency). We all know the latter from its use in Touch-Tone dialing.

After the data has been converted by the modulator, it is passed on to the transmitter. For a transmission medium we could use anything from a pair of twisted wires to ultrasonic sound, but we'll use infrared light. When we begin that part of the design, you'll see that it's very easy to change from one transmission medium to another. I'm using infrared because ultrasonic waves make my teeth hurt.

At the receiving end, the signal is detected, conditioned, and then passed on to the demodulator where it is converted back to its original binary form. Then the decoder turns on the selected output.

Now that we have an overall idea of how the circuit works, let's get started by looking at the transmitter's keyboard encoder.

# From keypress to code

Figure 2 shows the schematic of the keyboard encoder we'll use for our remote-control system. The 4514 is a 4- to 16-line decoder with normally low outputs. When a 4-bit binary word is presented at its A-D inputs, the corresponding decoded 6-15 output goes high. Pin I is an active-high input enable (IE), and pin 23 is an active-low output enable (OE) control. In normal operation, pin 1 must be high and pin 23 must be low. The 4520 is a dual synchronous 4-bit binary counter. We've used it so often that you should be able to recite its pinout in your sleep.

The operation of the keyboard circuit is straightforward. One of the 4520's counters is fed with a clock that causes the counter to cycle through its full 4-bit count (0 to 15) repetitively. The binary inputs of the 4514 are tied to the 4520's outputs, thereby causing its 16 outputs to go high one at a time in turn. Because of (pin 23) is tied to ground, the 4514's outputs are always enabled. The INPUT ENABLE (pin 1), however, is connected to the common terminal of switches S1-S16 through an inverter. As long as no key is pressed, resistor R1 holds that point low, so the output of the inverter is high, so the 4514 continues to cycle through its various states.

When a key is pressed, however, the outputs continue to cycle until the output corresponding to that key goes high. When that happens, the inverter's input goes high, so its output goes low. That disables the 4514 and the 4520. Therefore, the binary output of the 4520 is frozen on the data bus.

There is one special feature of the circuit that's not immediately apparent. You'll notice that nothing is done to debounce the switches. If you trace through the operation of the circuit carefully, you'll see that it's not necessarythe circuit is inherently bouncefree. If we happen to produce a bounce when the switch is closed, all that happens is that the inputs stay enabled and the 4514 continues to cycle through another full count. But by using the output of the inverter to strobe data into the following stage (which is what we'll do next time), we can ignore the additional pulses.

To see how the circuit works, breadboard it and feed it a clock of some sort-a 555 circuit will do just fine for test purposes. If you slow the clock down to a few Hertz, you'll be able to watch the circuit operate. Slowing the clock and watching the outputs will do more to help you understand how the circuit works than ten pages of written explanations.

The next thing we must do is take the 4-bit binary code from the keyboard and encode it for transmission. But that Is a subject for next time. In case you're interested we'll be using the \$2579 DTMF Generator from American Microsystems Inc.



CIRCLE 185 ON FREE INFORMATION CARD



No costly school. No commuting to class. The Original Home-Study course prepares you for the "FCC Commercial Radiotelephone License". This valuable license is your "ticket" to thousands of exciting jobs in Communications, Radio-TV, Microwave. Computers. Radar. Avonics and moret You don't need a college degree to qualify, but you do need an FCC License.

No Need to Quit Your Job or Go To School This proven course is easy, fast and low cost! GUARANTEED PASS - You get your FCC License of money refunded. Send for

FCC License of money refunded. Send for FREE facts now. MAIL COUPON TODAY!	DE
COMMAND PRODUCTIONS FCC LICENSE TRAINING, Dept 90 P.O. Box 2223, San Francisco, CA 94126 Please rush FREE details immediately!	CEMBER

Please rush FREE details immediately!

ADDRESS\_\_\_

STATE 187

# SERVICE CLINIC

# Oughta be ain't is!

THE FIRST THING THING TO DO WITH any set that looks totally dead is to start measuring DC voltages. When you find one that looks incorrect, try to find a logical reason for it: look at nearby components that may be bad (open or shorted) and at other sections of the circuit that could affect the one with problems.

An incorrect or missing DC voltage is often the best clue we have to a bad stage. Always check DC signals first: No volts, no work! However, you can't use DC levels as your only source of troubleshooting information; some parts can stop an audio or video signal cold without having much effect on the DC voltages. If you find no odd-looking DC levels, you'll have to try another technique—signal tracing, for example.

If you've got decent service literature, most likely it has scope photos illustrating the shape and amplitude of signals at various points in the circuit. Try feeding a test signal (that approximates what you see in the literature) into the input of the circuit, and see if the output looks anything at all like what it should.

For example, take a look at the horizontal output stage in Fig. 1. You might try feeding a 10-volt p-p sinewave into D1. Then look at the collector of Q1. If you don't see something that resembles the 170-volt p-p signal shown in the schematic, Q1 may be bad. On the other hand, if the test signal gets through, that part of the circuit probably works correctly, so you can go on and test other stages.

By following that process in a



JACK DARR, SERVICE EDITOR

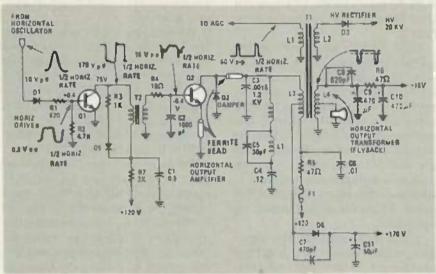


FIG. 1

logical manner, you'll eliminate possible sources of trouble one by one and eventually arrive at the real source of trouble.

Of course there are special things to look out for: coupling capacitors, for example. If one develops an open, it can stop the signal dead in its tracks, but the DC voltages will often be affected little, if at all. And that's when we've got to resort to signal tracing.

Always be careful with little things like coupling capacitors that look good. Don't assume that those capacitors never go bad. I used to have a bad habit of doing just that. That is, until the day I found one that had developed an open!

So never get into the bad habit of assuming any part is good without thoroughly checking it; always test everything. I used to make assumptions until one day I had a lot of trouble figuring out what was

wrong with several different sets. So always keep that most valuable asset of a service technician: the completely open mind! In other words, suspect everything in a circuit until you find out who the real culprit is! And don't be too sure then!

Here's an example of how making assumptions can lead you astray. I had a set that was completely dead: no video, no audio, not even any noise. There was one big solder joint on a terminal right in the middle of the chassis. It had a large blob of solder on it, and it looked like a perfectly good joint. I thrashed around in that circuit until I finally got a hold of myself, started signal-tracing, and, behold, the signal came right up to that "perfect" solder joint where it stopped!

I melted the joint, and the moment my iron touched it, it went up in a little puff of smoke! It wasn't solder at all, but a big blob of what is called "liquid solder." Obviously there wasn't much continuity in that joint. Hardened acetate Cement doesn't conduct electricity very well. So I soldered that joint in the usual way, and the set began working right away.

The moral is that, if you never take anything for granted, you'll have fewer servicing headaches. Never assume that a solder joint is good. Check the dad-burned thing with an ohmmeter just to make sure. You'll find many pitfalls of that sort; don't let 'em throw you. When tracing a signal that suddenly stops, check everything in the immediate vicinity and you'll often find something that will surprise you.

# Shop bookkeeping

One thing we seldom talk about is how to keep track of the amount of work that has been done for each customer, and which parts went into his set. One way to keep track of things is by keeping the parts we've pulled out for replacement in a separate pile for each customer. That way, when the job is over, we can just go through the pile and charge the customer accordingly. That makes bookkeeping (one of our favorite tasks!) much easier. And if you're your own bookkeeper, as most of us are, it's well worth spending a little time getting and staying organized; you could lose a lot of money if you're not careful.

Another thing that can help, when making out the bill, is to write down each part you Installed, and its function (for example, 0.01 µF, "2nd IF screen-bypass capacitor"). Keep a copy of the bill, and the next time the customer comes in, you'll quickly be able to see what you've already done to that set. And you'll want to know the date of installation for parts that are covered by warranty—yours or the manufacturer's.

And be sure to write clearly! If you can't read your own writing, get someone else to do it for you! That way, if you get a callback on a job, you'll have some idea of where to begin troubleshooting. If you can pull the original bill, you'll be able to tell just which parts you installed, and, more importantly, which you didn't.

That's about all for now. I got a card from an old friend, Bill Eslick, 2607 E. 12th Street, Wichita, KS 67214. He wants to buy old issues of Radio-Electronics, Radio-Craft, etc. Drop Bill a line if you have any back issues for sale.

# SERVICE QUESTIONS

**BLOOMIN' PROBLEMS** 

I've got a problem in my own set! It's blooming with visible retrace lines, and the contrast control won't darken the screen. The brightness increases until the HV shuts off. I've checked all voltages, and they seem normal. The PC board is so delicate that I don't want to do a lot of desoldering without a good idea of where to begin. I hope you can help.—R. D. W., Bergen, NJ.

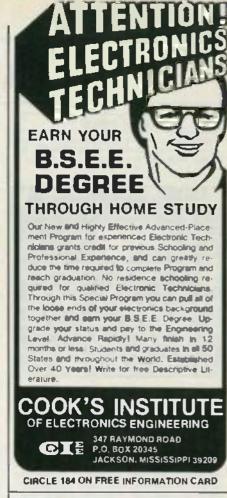
So do!! I think you'll find a leaky transistor somewhere. Check all DC voltages carefully and see if one is a good bit off. If so, that will change the bias on the CRT, and make it draw more current until the set shuts off. Start by measuring the CRT grid and cathode voltages very carefully, and then trace the circuit back until you come to the stage that controls it. There you will find the the trouble.

#### **RED-HOT 6KD6 TUBE**

I've got a Philco CT7340AWA. It uses a 6KD6 horizontal output tube. The problem is that the 6KD6 plate gets red hot and there is no HV. The sound also gets distorted. Any ideas?—M. R., Flushing, NY.

Several, and all boil down to one thing; you have lost the grid drive on the 6KD6 tube. That drive normally generates a high negative voltage to bias the tube. If you lose grid drive, the tube will draw a very high current, perhaps as much as 400–500 mA. That's normal. The fact that the tube will take that much current shows that it is still good, but don't allow high current to flow through the tube for too long, or it might be damaged.

Normal bias on the 6KD6 should be at least -60 volts. Check your schematic for the exact value, because sometimes it's even more. You may also want to check the horizontal oscillator. R-E





DECEMBER 1986

# ADIO-FI ECTRONICS

# MARKET CENTER

### FOR SALE

TUBES new, unused. Send self-addressed, stamped envelope for list. FALA ELECTRONICS, Box 1376-2. Milwaukee, WI 53201.



WHOLESALE car-radio computer telephone audio video acessories antenna catalog (718) 897-0509 D&WR, 68-12 110th St., Flushing, NY 11375.

WDRLDS best channel 3 notch filter, \$19.95. (Dealer inquiries invited). CROSLEY (A), Box 840. Champlain, NY 12919.

SPECTACULAR strobe light chasers, stroboscopic devices, Helium-Neon Laser Components, scientific items, morel Free catalog. ALLEGRO ELECTRONIC SYSTEMS, #3R Mine Mountain, Comwall Bridge, CT 06754.

ELECTRONICS. \$1.50 brings flyer, grab bag. LYNN JOHNSON. 2221 The Alameda #176, Santa Clara. CA 95050.

CABLE- TV converters and equipment. Plans and parts, Build or buy, Free information, C&D ELECTRONICS, PO Box 1402, Dept. RE, Hope, AR 71801.

HiGH gain descremblers, CRT automatic dimmer. SCR Tester, plus other unusual electronic devices. Send \$3.00 for info. RB ELECTRONICS ENGINEERING, PO Box 643, Kalamazoo, MI 49005.

CLONE kits, moderns, hard drive kits, disk drives, diskettes and printers, memory, and IC's, Distributor pricing to end users and dealers. For catalog call 1-806-833-2600. In Ohio call (513) 531-8866. Free shipping

CATALOG: cable converters, and descramblers, N12 mini-code \$98.00, SB3 \$99.00, Special: Combination Jerrold 400 and SB3 \$165. Pulse descrambler kit (assembles in half hour) \$79.00, built \$120.00. Satellite descrambler kit (assembles in one hour) \$120.00, built \$190.00. Send \$1.00. MJ INDUSTRY, Box 531, Bronx, NY 10461.

FIBER optics experimenter's kilt: transmitter, receiver, 3m. lightguide cable, data sheets, application notes. Send \$12.00. MASE, R.D. #1 Box 1033, Orwigsburg, PA 17961.

MICROCONTROLLER tell me your application and I'll supply proper input/output electronics. Calt or write for details. WERNER SPECIALTY ELECTRONICS. 4388 Crystal Peak Dr., Las Vegas. NV 89115 (702) 644-5938

Z8 based control and acquisition systems. From \$299. H.H.S. MICROCONTROLLERS, 5876 Old State, Edinboro, PA 16412. (814) 734-4338.

USED technical books: Electronics, physics, mechanics, mathematics, \$.37 stamp; SOFTWAYE, 1515 Sashabaw, Ortonville, MI 48462.

AUTOMATIC headlamp dimmer for car, truck etc. \$10.00 for parts list, schematic, full instructions. Add \$3.00 for photos of completed unit and PCB with parts mounted. Under \$25 to build. FRANGLO, 8197 Lasombra Way, Sacramento, CA 95823.

RESTRICTED technical information: Electronic surveillance, schematics, locksmithing, covert sciences, hacking, etc. Huge selection. Free brochure. MENTOR-Z., 135-53 No. Blvd., Flushing, NY 1354.

WARNING (cable equip. buyers): Let the Dak's rot! Don't buy used equipment when you can buy new for less. N-1200 \$75,00, vari sync add \$10.00. 10-\$58.00, case of 20 \$48.00 channel 2 or 3. SB-3000 with auto switch \$75.00, 10 or more \$65,00, case of 20 \$55,00, Vari sync plans and parts list \$10.00. Remotes, converters, video accessories. 90 day guarantee. Free catalog. Call or write today. MC, Visa, C,O.D. (402) 331-4957. M. D. ELECTRONICS, 5076 So. 108th #115, Omaha, NE 68137.

CABLE television converter, descrambler, and microwave television antenna equipment accessories video catalog. Free. CABLE DISTRIBUTORS UNLIMITED, 116 Main Road, Washington, AR 71862.

ELECTRONIC projects, components, PCB supplies, test instruments. Oscilloscopes \$219.00, multimeters \$7.95, power supplies \$59.95. Resistors 1 cent. 2 year guarantee. Call or send SASE for tree catalog T.O.R.C.C.C., 1131 Tower, Schaumburg, IL 60195 (312) 490-1374.

# 7.

#### Quality Microwave TV Antennas

Multi-Channel 1.9 to 2.7 GHz 40d8 Gain True Parabolic 20 Inch Dish Complete System \$99.95 (plus shipping) Dealerships, Oby. Pricang, Replacement Parts

Philips-Tech Electronics
P.O. Bex 9533 e Scottadele, A2 35252
LIFETIME (602) 947-7700 (3300 Credit oil phone orders?)
MARRANTY (MasterCard = Visa = COD's

TELEPHONE extension in your car, Morse Code for the untalented. TV descramblers. Legal police radar blocker. Detective electronics. Home video production equipment 50 page catalog \$3.00. DBE, POB @, Walkilu, MI 96815

CB Tune-up manual Volume II. Specific adjustments, modifications for peaking all popular CB's Covers over 1300 radios, 519.95, Visa, MasterCard to: THOMAS PUBLISHING, 127-R Westwood, Pans, IL 61944.

CABLE-TV converters and descramblers. Low prices, quality merchandise, we ship C.O.D. Send \$2.00 for catalog. CABLETRONICS UNLIMITED, PO Box 256, South Weymouth, MA 02190 (617)

SELL blank video cassettes Super High Grade Olympia VHS T.120 Fully guaranteed Only \$3.49 your cost. Add \$5.00 shipping and handling for any quantity. STRANDBERG. 1001 S. Elm Street. Greensboro, NC 27406. Telephone (919) 274-3775. Check, M.O., VISA or MasterCard account number & expiration date.



# ELECTRONIC ASSEMBLY BUSINESS

Start home spare time, investment knowledge or experience unnecessary BIG DEMAND assembing electronic devices. Sales handled by professionals. Unusual business opportunity.

FREE: Complete illustrated literature BARTA. RE-O Bux 248 Walnut Creek. Calif. 94597

LOTTO Buster. Analyzes all 6 digit lotto games. \$22.50. IBM and compatibles LOTTO BUSTER. 912 North Hampton, Bay City, MI 48708.

IS it true ...leeps for \$44 through the government? Call for facts! 1-312-742-1142, ext. 4673

LINEAR parts, tubes, translators —MRF454 \$16.00. MRF455 \$12.00. MRF477 \$11.00. MRF492 \$18.00. Catalog. RFPC, Box 700, San Marcos. CA 92069 (619) 744-0728.

TV lunable notch filters, free brochure, D.K., VIDEO, Box 634628, Margate, FL 33063 (305) 752-9202,

TEST equipment, reconditioned, For sale, \$1,25 for catalog WALTER'S, 2697 Nickel, San Pablo, CA 94806 (415) 724-0587.

LASERS, components and accessories. Free calalog, M.J. NEAL COMPANY, 6672 Mallard Ct., Orient, OH 43146.

FREE AC adapter (limited offer) with Assoriment #103 -Toko colls 144LY-120K, 520HN-3000023, BKAN-K5552AXX(2); PCB transistors 2N3904(2), BFQ85 (Sub); IC's 7812, 74123, MC1330A1P; Diodes 1N914, 1N5231B. Only \$25.00. Colls (only) \$8.00/set. Free Shipping. MC/Visa/COD. Toll tree 1-800-821-5226 Ext. 426 (orders). JIM RHODES, INC., 1025 Ransome Lane, Kingsport, TN 37660

TUBES, name brands, new, 80% off list, KIRBY, 298 West Carmel Drive, Carmel, IN 46032.

INDIVIDUAL Photofaci-folders #1 to #1400, \$3.00 postpaid LOEB, 414 Chestnut Lane, East Meadow, NY 11554.

WHDLESALE catalog of unusual money making electronic items. Dealers wanted. Rush \$1. CROSLEY (A), Box 840, Champlain, NY 12919.

# **CB MODIFICATIONS**

increase chantens, range, privacyt We specialize in frequency expanders, speech processors, FM converters, PLL & slider tricks, how-to books plans, kits, Expert mail-in repairs & conversions, 16-page catalog \$2. Our 11th year!

16-page catalog \$2. Our 11th year! CBC INTERNATIONAL, P.O. BOX 31500NE PHOENIX, A2 85046

PDWER supplies, powered/unpowered breadboards digital trainers. Kit or assembled, Lowest prices. High quality. Free catalog TERA ELEC-TRONICS, Box 2482-RD, Evergreen. CO 80439 (303) 674-6844.

SCIENTIFIC Atlanta non-addressable converters 8500 series (original units), remote control...\$250.00-\$275.00. Tacom and Zenith descramblers available, guaranteed, N.A.S., (213) 631.3552

CB'ERS Monitor your CB's modulation through headphones, "Audio Trakker"...\$19.95, details \$1.00. LEK-TRONIX, Box 5261, Long Beach, CA 90805, (213) 631-3552.

TUBES: "pidest," "latest." Parts, components, schematics. SASE for list. STEINMETZ, 7519 Maplewood Ave., R.E., Hammond, IN 46324.

TI-WA software/hardware bargains. Hard-to-find items. Huge selection. Fast service. Free catalog, DYNA, Box 690, Hicksville, NY 11801

VIDEO scrambling techniques. The original "secret manual" covers sinewave, gatedpulse, and SSAVI systems. S6 pages of solid, useful, legible information. Only \$14.95. ELEPHANT ELECTRONICS, INC., Box 41865-J. Phoenix, AZ 85080. (802) 581-1079.

WIREWRAP labels. Identify IC's, pins. Easter, errorless wrapping. All DIPs 8-40 pins. Inexpensive. 363 lables \$6.00. PAUL'S LABELS, 7320 Embassy, Miramer. FL 33023.

# **BUY BONDS**



# SCIENTIFIC ATLANTA UNITS

# LOWEST PRICES ANYWHERE!



# CABLE-TV



# WE'LL MATCH OR BEAT ANYONE'S ADVERTISED RETAIL OR WHOLESALE PRICES!

ITEM	SINGLE UNIT PRICE	DEALER 10-UNIT PRICE
RCA 36 CHANNEL CONVERTER (CH. 3 OUTPUT ONLY)	29.95	18.00 ea.
PIONEER WIRELESS CONVERTER (OUR BEST BUY)	88.95	72.00 ea.
LCC-58 WIRELESS CONVERTER	92.95	76.00 ea.
JERROLD 450 WIRELESS CONVERTER (CH 3 OUTPUT ONLY)	105.95	90.00 ea.
SB ADD-ON UNIT	109.95	58.00 ea.
BRAND NEW - UNIT FOR SCIENTIFIC ATLANTA	Call for	specifics
MINICODE (N-12)	109.95	58.00 ea.
MINICODE (N-12) VARISYNC	119.95	62 00 ea
MINICOOE VARISYNC W/AUTO ON-OFF	179.95	115 00 ea
M-35 B (CH. 3 OUTPUT ONLY)	139.95	70 00 ea.
M-35 B W/AUTO ON-OFF (CALL FOR AVAILABILITY)	199.95	125 00 ea
MLD-1200-3 (CALL IF CH. 2 OUTPUT)	109.95	58 00 ea.
INTERFERENCE FILTERS — CH. 3	24 95	14 00 ea
JERROLD 400 OR 450 REMOTE CONTROLLER	29 95	18.00 ea
ZENITH SSAVI CABLE READY (DEALER PRICE BASED ON 5 UNITS)	225.00	185.00 ea
SPECIFY CHANNEL 2 or 3 OUTPUT Other products avail	lable - P	lease Call

Quantity	Item	Output Channel	Price Each	TOTAL PRICE
			SUBTOTAL	
from Shippin	Penal Code #593-D 1 19 any Cable descrame esiding in the state of	nbling unit	Shipping Add \$3 00 per unit	
	ect to change without		COD & Credit Cards — Add 5%	
PLEASE PRINT			TOTAL	
Name				
Address		Oin	у	

#### 

#### FOR OUR RECORDS

**DECLARATION OF AUTHORIZED USE** — I, the undersigned, do hereby declare under penalty of perjury that all products purchased, now and in the future, will only be used on cable TV systems with proper authorization from local officials or cable company officials in accordance with all applicable tederal and state laws.

Dated Signed

# Pacific Cable Company, Inc.

73251/2 RESEDA BLVD., DEPT. R-12 • RESEDA, CA 91335 (818) 716-5914 • No Collect Calls • (818) 716-5140

IMPORTANT: WHEN CALLING FOR INFORMATION
Please have the make and model # of the equipment used in your area. Thank You

BOX IIII-E . PLACENTIA. CA 92670 (714) 623.7731 Join Thousands of Readers Nationwide Every Heeth

ONE YEAR U.S. SUBSCRIPTIONS \$10.00 - 3rd Class + \$15.00 - 1st Class \$35.00 . Lifetime - hed Ciess 🏬



BUGGED7 Wiretapped? Find out fast. Counter-measures equipment catalog \$1.00. CAPRI ELEC-TRONICS, Roule 1R, Canon, GA 30520

\$\$WIN with thoroughbred/harness, Greyhound handicapping software...\$29.95, enhanced..\$49.95. Professional football handicapping system.\$39.95. For most computers. Free information. SOFTWARE EXCHANGE, Box 5382RE, W. Bloomfield, MI 48033, (800) 527-9467.

CABLE TV equipment. Scientific Atlanta, Zenith, Jerrold, Oak, send \$2.00 for catalog. K.D. VIDEO. P.O. Box 29538 Mips , MN 55429

TUBES† 59 cents Year guarantee., Free catalog. Tube tester \$8.95 CORNELL, 4215 University, San Diego, CA 92105.

# SATELLITE TV VIEWERS Get the most complete weekly listings Send \$1 for sample copy.

# cellice TV

P.O. Box 308E Fortuna, California 95540 800,338,9997 (U.S.) + 800-336-8767 (Calif.) 707-725-2476 (all others)

BRAND new Oak descramblers, \$35,00 each; Varisync Oak \$45,00 each; SB-3 \$89,00; Tri-mode \$125,00; Bi-state \$125,00; call us, we ship UPS COD, PONDEROSA COMPANY, (303) 634-6666

TV SCR Tester. Hand-held will also test triacs, di-odes, transistors, ECG 89 HO transistors in opera-tional mode. Defines AKG. Will save time, \$49.95. Send check or money order BFE, P.O. Box 3942. Albany, GA 31706-3942.

# LIFETIME WARRANTY Complete System 599 95 (Shipping Incl.) Dealer Rates, Replacement Components & Expert Repairs Available

K & S ELECTRONICS Call now for same P.O. BOX 34522 PHOENIX, AZ 85067 day shipping [602] 230-0640

\$2 gradit on phone orders!

### PRINTED-CIRCUIT BOARDS

VISA/MC/COD

PRINTED circuit boards and artwork. Design Cad/ Cam plated through holes. Competitive pricing. Sm Artwork supported. EXPRESS CIRCUITS, 314 Cothren Street, P.O.Box 58, Wilkesboro, NC 28697. (919) 667-2100.

LOW quotes, high quality, quick service. Single, double sided, multilayered boards. Prototypes through production quantilies. Design/layout capabilities Board assembly/turnkey facilities Call or write for quotes and info.—T.O.R.C.C.C., 1131 Tower, Schaumburg, IL 60195, (312) 490-1374.

#### **INVENTORS**

INVENTORS! Can you patent and profit from your idea? Call AMERICAN INVENTORS CORPORA-TION for free information. Over a decade of service. (800) 338-5656. In Massachusetts or Canada call (413) 568-3753.

## **BUSINESS OPPORTUNITIES**

MECHANICALLY inclined individuals desiring ownership of small electronics manufacturing business—without investment. Write: BUSINESSES, 92-R, Brighton 11th, Brooklyn, NY 11235.

YOUR own radio station! AM, FM, TV, Cable. Li-censed/unicensed. BROADCAS7ING, Box 130-F12, Paradise, CA 95969.

\$10.00-\$360.00 weekly! Become circular mailer. No quotas. Sincerely interested, rush stamped envelope: NATIONAL MAILING, Box 19759-RA12, San Diego, CA 92119.

DEALERS wanted! DMM's, solderless bread-boards, soldering tools. Individuals welcome, CEN-TURY INTERNATIONAL COMPANY, Box 29762. Oalias, TX 75229.

# **EDUCATION & INSTRUCTION**

COMPUTER repair career training in 5 months by accredited Florida electronics school. Lifetime placement Financial assistance if qualified. Call SYSTEMS TECHNOLOGY INSTITUTE. (305)

LEARN to be a television studio technician! After only 14 months earn your degree and a great career in video. Financial aid and national placement assistance. Dalias (214) 263-2613 or Long Beach (213) 595-1660. VIDEO TECHNICAL INSTITUTE.

FCC commercial general radiotelephone license correspondence course 60 individual lessons for \$89.50. Payment plan. Results gu iranteed Details free. AMERICAN TECHNICAL INSTITUTE. Box 201, Cedar Mountain, NC 28718.

MASTERCARD AND VISA are now accepted for payment of your advertising. Simply complete the form on the first page of the Market Center and we will bill.

# THE NEW 65/9028 VT ANSI VIDEO TERMINAL BOARD!

\* FROM LINGER ENTERPRISES \*

A second generation, low cost, high performance, mini sized. single board for making your own RS232 Video Terminal. Use as a computer console or with a MODEM for hook up to any of the lelephone-line computer services.

#### FEATURES:

REOUEST

LIMITED

OUR 90 DAY

THE TERMS OF

- . Uses the new SMC 9028 Video Controller Chip Coupled with a 6502A CPU.
- · RS-232 at 16 Baud Rales from \$0 to 19.200
- · On board Orinlar port!
- \* 24 X 80 format (50/60 Hz).
- . For 15,750 Hz (Horiz.) monitors.
- . 3 Terminal Modes: H-19, ADM3A. and ANSI X 3,64-1979
- Wide and thin-line graphics.
- . While Characters on black back-
- ground or raversed. Character Attributes: De-Inten. Inverse or Underline.
- . Low Power: SVDC @ .7A. ± 12VDC @ 20MA.
- Mini size: 6.5 X S Inches.
- Composite or split video.
- 5 X 8 Dot Matrix Characters (U/L case).
- Answer back capability.
- Battery backed up status memory.
- For ASCII parallel keyboard.

MICRO SIZE!



(Full Kit)

SOURCE DISKETTE: PC/XT FORMAT 5% IN. \$15

ADD \$40 FOR A&T

# Digital Research Computers

(OF TEXAS)

P.O. BOX 381450 - DUNCANVILLE TX 75138 - (214) 225-2309

Call or write for a tree catalog on Z-80 or 6809 Single Board Computers, SS-50 Boards, and Other S-100 products.

TERMS: Add \$3.00 postage, we pay balance, Orders under \$15 add 75c handling. No C.O.D. We accept Vise and MasterCard. Teas Res. add 5-1/8% Titl. Foreign orders (except Canada) add 20% P.S.M. Orders over \$50 add 55c for Insurance.

# HIGH VOLTAGE TRIPLERS/MULTIPLIERS

REPLACEMENT FOR

ECG®/GE®/SK® 500A/GE527 & SK\$304 .... 8.75 523/GE528 & SK3506 . . . . . 8.85 8.70 7.95 100 MIN. 529/CE529 & SK\$307..... 9.99 5 MIN.

# OUTPUT TRANSISTORS

165/SK3115 & GE3B	2.25 1.	95 1.	75
238/GE37 & SK3710	2.25 1.		75
283/5K3467		<b>3</b> 5 1.	80
2SD1341P	2.25 1.		75
2SC1172B	2.25 S MIN. 1.	95 50 MIN. 1.	55 100 MIN.

# AUDIO DOWED IN

	10 50 100 )		10 50 100	Mr.	10 50 100
152/5K3893	10 50 100 min min min .30.25.21	196/5×3054	.48 .44 .39	291/5K3440	min min min .49.44.39
155/5K3274	.30.25.21	197/SK3083	.59.54.49	292/5K3441	.49.45.40

# RECTIFIER DIODES

506 DAMPER/HI-VOLT- PAST RECOVERY 29C 24	5 \$\$
125 1000V/25A 7¢ 60	¢ 5¢ c 13¢ c 19¢

# ADDITIONAL SAVINGS 10 min 50 min 100 min | TYPE 10 min 50 min 100 min

102 A	.35	.32	.29	171	.49	.44	.38
125A	.18	.16	.14	184	.38	.53	.28
125AP	15	.11	.09	185	.38	.33	.28
128	.38	.55	.29	198	.60	.54	.49
129	.38	.33	.29	199	.18	.15	.49
130	59	.55	49	234	.19	.16	.15
159	.16	.13	.11	575	.44	.42	.39
162	2.25	1.95	1.49	712	.75	.69	.60
163A	235	1.99	1.55				

FOR A COMPLETE LIST CALL OR WRITE—C O.D. Orders Welcome (Min. Order \$25)

DIGITRON ELECTRONICS

110 HILLSIDE AVENUE, SPRINGFIELD, NEW JERSEY D7081

TOIL Free 1-800-526-4928 In NJ 201-578-9016 Telex 138441
PRICES SUBJECTTO CHANGE WITHOUT NOTICE OFFER COOD WHILE SUPPLY LASTS. ECG is a Trade Mark of Philips ECG, Digitron Ele not associated with Philips ECG

CIRCLE 57 ON FREE INFORMATION CARD

#### WANTED

INVENTORS! AIM wants-ideas, Inventions, new Products, improvements on existing products. We present ideas to manufacturers. Confidentiality guaranteed. Call foll free 1 (800) 225-5800 for information.

INVENTIONS, ideas, new products wanted Industry presentation/national exposition. Call free 1 (800) 528-6050. Canada. I (800) 528-6060. X831.

#### DO IT YOURSELF TV REPAIR

NEW...repair any TV...easy. Retired serviceman reveals secrets. Write, RESEARCH, Rt3, Box 601BR, Colville, WA 99114.



SPEAKER & ELECTRONICS CATALOG

1001 BARGAINS IN SPEAKERS toll free 1-800-346-2433 for ordering only. 1901 MCGEE STREET KANSAS CITY, MO 64106

### CABLE-TV DESCRAMBLERS

ALL brands available. "We won't be undersold."
Dealer inquiries welcome. We ship C.O.O.s. For catalog send \$3.00 to CONSUMER VIDEO CORP.,
P.O. Box 913. Clitton Park. NY 12065. (518)
783-5636 M-F 9AM-5PM E.S.T.

#### **EPROM PROGRAMMING**

HOBBYISTS; Pretested EPROMS sold with your programming installed, Program listing provided. Fast service. Write or call: ROMULUS MICRO-CONTROL, Box 8669, Rockville, MD 20856. (301)

# SPEAKER REPAIR

SPEAKER reconing-radio, hi-fi, musical instrument, All work guaranteed, SSI, 725 Archer Ave., Ft. Wayne, IN 46808. (219) 42-MUSIC.

## LASERS

HE-NE complete \$129.95, modulated systems available LES ELECTRONICS, PO Box 800276. Oallas, TX 75380.

# SATELLITE TV

CABLE TV secrets- the outlaw publication the cable companies tried to ban, HBO, Movie Channel. Showtime, descramblers, converters, etc. Suppliers list included \$8.95. CABLE FACTS, Box 711-R, Pataskala, OH 43062.

CABLE TV Source Book- a complete listing of suppliers for hard-to-find converters, descramblers. technical information, schematics and much much more. Full refund if not satisfied. Send \$4.95 to CABLE, Box 12505-R, Columbus, DH 43212.

PATENTED optical process satellite sound system. For information send \$3.00 to: BEDINI ELECTRONICS, PO Box 769. San Fernando, CA 91341.

SATELLITE systems \$349.00, catalog \$2.00, Also: KU band, exports, STARLINK, INC., 2603-16R Artie, Huntsville, AL 35805.

BUILD your own satellite system and savel Instruc-tions, schematics, parts! Catalog \$1.00 (refunda-ble): XANDI, Box 25647, Dept 21H, Tempe, AZ 85282.

TUNE subcarriers on FM receiver Including multi-plex stereo. Plans \$8.65, components \$14.60, board \$9.50. I.F. IN-NDVATIVE, Box 745, Madras.

59 degree brand name LNA'sI LNB'sI Ku-Band LNB'sI Discount pricing! Send stamped envelope: LNA, 201 E. Southern, Suite 100H, Tempe, AZ 85282

QUALITY products—low prices—no gimmicks— send for free brochure and 800 number to S.S.E., POB 3833, Ocala, FL 32678.

OAK Orion "turn-on" modifications: "Chip-lift" or "remote keypad " details \$1.00, NAS-SAT, Box 5261, Long Beach, CA 90805, (213) 631-3552.

#### Pay TV and Satellite Descrambling All New 6th Edition!

Now 100 pages of working schematics and theory for all major cable and satellite sys-tems, including Orion, Video Cypher, Fantasy and Extasy New sections on how illegal de-scramblers are detected. Scientific Atlanta, scramblers are detected. Scientific Atlanta, Tri-Mode, Pitotless. Pico, Star-Lok IV and B-Mac bypasses. Latest Info on Orion pirate chips and the breaking of Video Cypher The most complete source of descrambling info available \$14.95. MOS handbook \$10.. Satel-life systems under \$600.00. \$11.95. New withter product catalog \$2.00. winter product catalog \$2.00

Shojiki Electronics Corp., 13278 Niagara St., Niagara Falls, NY 14303, COD's 716-284-2163

ATTENTION satellite dealers. See everything with your video cypher 2000E demonstrator on all the transponders (secret modification voids manufac-turers warranty). Send \$24.00 for VC lut. Send \$10.00 for full set of schematics of the Ma/com-model 2000E receiver TV SHOP, 127 E. Mission. Faltbrook. CA 92028. [619) 723-1302.

DESCRAMBLER unscramble videocipher II satelthe TV signals with Decipher-Two (video only). Simple low cost circuit using only three timer ICs. P.C. board, instructions \$35.00. P.P. VALLEY MICROWAVE ELECTRONICS, Bear Priver, Nova Scotia. Canada BOS-1BO. (902) 467-3577.

#### Quality Microwave TV Antennas

Multi-Channel 1 9 to 2.7 GHz 40 dB Gem True Parabolic 20 arch Dish U.L. Listed Power Tuner Comp. System. \$89,95 (Shipp not incl.) DREAM CHASER SYSTEMS

P.O. Box 8014 + Blaine, WA. 98230 604-590-3367 (53 Credit-phone orders) VARRANTIES MesterCerti Visa COD's Ory. Pricing

## **PLANS AND KITS**

CATALOG: Hobby/broadcasting/1750 meters/Ham/ CB; transmitters, amplifiers, antennas, scramblers, bugging devices, more! PANAXIS. Box 130-F12. Paradise, CA 95969

CRYSTAL radio sets, plans, parts, kits, catalog \$1.00. MIDCO, 660 North Dixie Highway, Hollywood, FL 33020.

BUILD this five digit panel meter and square wave generator including an ohms, capacitance and fre-quency meter. Detailed instructions \$2.50. BAG-NALL ELECTRONICS, 179 May, Fairfield, CT 06430

CABLE TV converters: Jerrold Products include "New Jerrold Tri-Mode," SB-3, Hamlin, Oak VN-12, M-35-B, Zenith, Magnavox, Scientific Atlanta, and more. (Quantity discounts) 60 day warranty. Service converters sold here. For fast service C.O.D. orders accepted. Send SASE (60 cents postage) or call for Info (312) 637-4408. Midwest Electronics, Inc., HIG-GINS ELECTRONICS, 5143-R W. Diversey. Chicago, IL 60039. MC Visa orders accepted. No Illinois orders accepted.

JERROLD gated pulse theory. Twelve information packed pages covering DI & DIC converter operation. Includes introduction to trimode system. \$6.95 plus \$1.50 postage and handling. ELEPHANT ELECTRONICS, INC., Box 41865-J. Phoenix, AZ 85080. (602) 581-1973.

TELEPHONE bug, FM room bug schematics with detailed construction procedures using Radio Shack's numbered parts. Both. \$6.00. Receivers available. SHEFFIELD ELECTRONICS, 7223 Stony Island, Chicago, IL 60649.

STRANGE stuff, Plans, kits, new items, Build satellite dish \$69.00. Descramblers, bugs, adult toys, informational photo package \$3.00 refundable. Di-RIJO CORPORATION, Box 212, Lowell, NC 28098.

DESCRAMBLE the latest video cassette copy protection scheme. Our simple Line Zapper circuit takes the jitter out of your picture. Complete plans and theory only \$9.95 plus \$1.50 Postage and handling. ELEPHANT ELECTRONICS, INC., Box 41865-J. Phoenix. AZ 85080. (602) 581-1973.

HI-Fi speaker systems, kits and speaker components from the world's finest manufacturers. For beginners and audiophiles, Free literature, A&S SPEAKERS, Box 7462R. Deriver. CO 80207. (303) 399-8609.

VOICE disguisers! Telephone bugs! FM bugs! Other kits! Catalog \$1 00 (Refundable): XANDI, Box 25647, Dept. 60F, Tempe, AZ 85282.

EXPERIMENT with fiber optical Send your voice over a beam of light via an optical fiber Complete krt (\$39.95) Includes microphone, speaker, fiber, PCB's and all parts. Easily assembled. Complete plans package only \$5.95 Send to: FIBER SCIENCES, Box 5355, Chatsworth, CA 91313-5355. CA realdents add 6.5%.

ROBOTICS catalog (or hobbyists, 20% off sale \$2,00 (refundable), ALPHA ROBOTICS INC., Box 21091, St. Paul, MN 55121.

SURROUND sound decoder plans. Extracts hidden surround Sound track from any stereo audio-visual source Effects produced create remarkable spa-ciousness like being in a theater. SSD features a built-in amplifier, volume and tone controls and line level out. Easy to build. For complete plans send \$8.95 to SYNECTICS, 524 San Anselmo Avenue. Suite 201, San Anselmo, CA 94960.

JERROLD Irl mode add-on circuit, Complete kill includes PC board, parts, schematic and instruc-tions for interface in SB or DIC type units \$15.00. ARUS ELECTRONICS, PO Box 662, Chappaqua, NY 10514.

BODMING bassi Incredible hi's! Build your own graphic equalizer Studio quality! Plans \$5.00. BRUCE EDWARDS, 10326 Lawson Rd., Jacksonville, FL 32216

BRAIN waves control robot inexpensively with com-puter. System plans \$19.95. ROSE, 990 Seacoast .B., CA 92032.

DESIGN your own custom circuits on your Commodore Wise. Just enter specifications and the com-puter does the rest. Send for free information. WEASELGRAPHICS PROGRAM, Dept."RE11. 606 Thomasville, Pocahontas, AR 72455

KITS! Stereo scratch filter, frequency counter, radar detector and more. Semi-assembled and tested Write for free literature. SERENA INDUSTRIES. 1180-A Aster Ave , Sunnyvale, CA 94086

ZENITH cable anti-flash kits. Dealers only, 100% guaranteed. Works where others fail. UES, Box 1206 Eigin, IL 60121. (312) 697-0600.

PROGRAMMABLE chase tight circuit. Useful as auto brake light system P.C.B., plans \$6.50 PPD. LG.M. LABS, PO Box 62, Eola, IL 60519.

FREE microprocessing, memory chips, etc. Free electronics magazine subscriptions, free education in computers. For information write MICROSAT CORPORATION, 2401 N.E. Cornell Bidg., 133 Hillsboro. OR 97124.

DESCRAMBLING, new secret manual. Build your own descramblers for cable and subscription TV. Instructions, schematics for SSAVI, gated sync. instructions, screenalitis for saving gales sylic, sineways \$8.95. Satellite descrambling manual. Thorough explanation of digital audio encoding. \$10.95. (HBO. Cinemax. Showlime, etc.) For immediate delivery add \$1.00. CABLETRONICS, Box 30502R, Bethesda, MD 20814.

COMPUTER plans kits 6802 micro kit \$35.00, Z80 micro \$40.00, EPROM programmer \$30.00, plans \$5.00. Build it yourself and savel MICRO MOD. 1419W. Colt. Chandler. AZ 85224.

SURVEILLANCE transmitters. Dozen proven sche-matics, parts lists \$10.00. SEAL, PO Box 15253, Plantation, FL 33318.

DECEMBER 1986

#### PLANS—All Parts Available in Stock LCS BURNING CUTTIG CO2 LASER RUB3 RUBY LASER RAY PISTOL 20 00 **BTC5 1.5 WILLION VOLT TESLA COIL** Ō PTG1 PLASMA TORNADO GENERATOR 10.00 GRA1-GRAVITY GENERATOR **MAGNETIC CANNON PROJECTOR** KITS—includes Plans and Parts LHC2K SIMULATED RED/GRN/YEL LIGHT LASER 34,50 . BTC3K 250,000 VOLT TESLA COIL 159.50 . 10G1K ION RAY GUN. 109.50 • PSP3K PHASOR SHOCK WAVE PISTOL 49 50 . STG1K-STUN/PARALYZING GUN . . 39 50 INFIK INFINITY TRANSMITTER 134,50 METIK 2-3 MILE RANGE PM VOICE XMTR PC BOARD 49.50 ASSEMBLED AND TESTED PRODUCTS LGU30 RED 1MW PORTABLE HENE . TCL30 SOLID STATE TESLA COIL 35KV 84.50 SECU IPGS POCKET PAIN FIELD GENERATOR 64.50 IBGS BLASTER DEFENSE WEAPON ... 89.50 ITM10—100KV SHOCK AND STUN GUN 99.50 PPF10 PHASOR PAIN FIELD PORTABLE 249.50 R SNP20 SECURITY PHONE LISTENER . . . 99.50 . CATALDG CONTAINING DESCRIPTIONS OF ABOVE PLUS HUNDREDS MORE AVAILABLE FOR \$1,00 OR INCLUDED FREE WITH ALL ABOVE OR-DERS

PLEASE INCLUDE \$3 00 PH ON ALL KITS AND PRODUCTS, PLANS ARE POSTAGE PAID, SEND

CHECK, MD. VISA, MC TO



FEST 7 BEC CIRCLE 187 ON FREE INFORMATION CARD

HIGH & BBD

415-261-4506

10AM-6PM CLOSED SUN& MON

### R-E ROBOT

continued from page 56

need is a way to transport our commands from the control terminal to the robot. That is done using an RF link. The link interfaces to the terminal vla the termi-

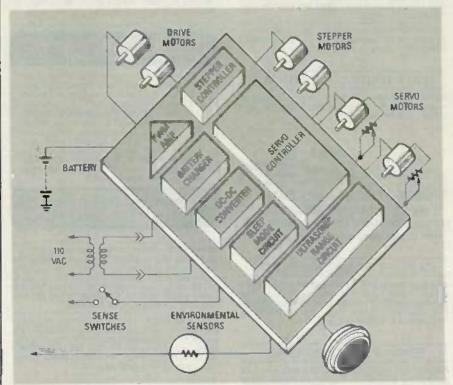


FIG. 2-MOST OF THE BASIC CONTROL CIRCUITS are located on a single custom board, designated Board 1. That board is shown here in block-diagram form.

of FORTH is written in FORTH, the internal routines are available to the programmer, and we can use parts of the FORTH interpreter in the RCL interpreter. The end result is an interactive RCL that can be modified by the user, and that can be used without a disk drive. We will be looking at RCL in depth in a future installment.

#### Operator interface

Most applications of robots are limited not by the ability of the hardware to perform a given task, but by the amount of time it takes to "teach" the robot. RCL significantly improves programming productivity.

Several methods of operator interface were considered. One was the "teach pendant" approach wherein motion sequences are learned and stored for recall and execution at a later time. However, after both utility and expense were considered, all other methods of interface were abandoned in favor of using a serial terminal. The reason is that almost everyone who considers building a robot has a terminal or a personal computer that can emulate a terminal. And if a more sophisticated method of control is desired, the required modifications are easy to perform. However, modifications of that sort are left to the ingenuity of the reader.

It is important to be able to operate the robot from a remote location. What we nal's serial port.

Table 1 shows how our robot stacks up against several of the leaders in the personal-robot market: the RB-5X from RB Robots (14618 W. Sixth St., Golden, CO 80401) and the Heath (Benton Harbor, MI 49022) //ERO 2000. When you compare the capabilities of those robots to ours, we think you'll find that our inexpensive. build-it-yourself robot more than holds its own against the competition.

That concludes our overview of the R-E robot. In the coming months we will analyze each of the robot's subsystems in detail and show you how you can adapt our design to your applications.

As part of the design process, a special section of RE-BBS, Radio-Electronics' new computer bulletin-board service, will be dedicated for use by robot builders. We invite readers who devise interesting applications, programs, and experiments, or who discover sources of parts, or who have questions, answers, or any other information of general interest to share that information with others by posting it on the bulletin board. In addition, the author and the editors will be posting circuit modifications, design updates, and supplier information there for your convenience. By sharing information in that way, we hope to develop the kind of per-

sonal robot that has long been promised

but never produced.

### Sound-Generator IC



**Analog Outputs** 

#### Adds Sound Effects to Your Computer

This chip is a great way to "dress-up" your programs! Only your imagination will limit the type of sound effects and music you can produce! The three analog audio outputs are independently programmable. Two general-purpose 8-bit I/O ports and single 5 VDC supply operation make it easy to interface with most microprocessors. 40-pin DIP. With interlacing and programming data

#### Touch-Tone Decoder IC



DTMF Receiver In A Single IC

#### For Many Remote Control Applications

High performance, easy to usel Features single analog input and 8 built-in switched-capacitor filters. Selectable hexadecimal or binary coded 2 of 8 output. Clocked by low-cost 3.58 MHz crystal (see below). 18-pin, 5 VDC, single supply. With detailed data and circuitry examples. #276-1303 

### Voice Synthesizer Team



Adds Voice Function to Your Computer (1) Text-to-Speech IC. Translates ASCII data to direct Synthesizer, #276-1786 . . . . 18.95 (2) Speech Synthesizer, MOS/LSI. Easy inwith most computers.

# 8-Bit A/D Converter IC

Complete Data Acquisition System in One IC



High-speed data transfar with minimum support components. Features single 5 VDC supply operation, internal sys-tem clock, single analog input and an on-chip sample-and-hold circuit, 8-pin DIP with data. #276-1796

#### DC Fan and Trans





(3) 3" Brushless OC Fan. Low-noise. No hum or AC field problems #273-243 14.95 (4) UL-Recognized Heavy-Duty Transformers.

Volts	Amps	Cal No	Each
12.6 CT	30	273-1511	0,99
25.2 CT	20	273-1512	7,49
18.0 CT	20	273-1515	6,99

### IC Chime, Siren and Buzzer



For Alerters, Alarms, Timers and Fun! (5) Electronic Chime. Delivers 80 dB dong" at 12 VDC. #273-071 dong" at 12 VDC. #273-0/1

(6) Tri-Sound Siren, 3 distinctive sounds. Delivers 80 dB at 3 VDC. #273-072

5.95 6.95 8.95 (7) Two-Tone Plezo Buzzer, 100 dB minimum, 8 to 16 VDC, #273-070 B,95

# LEDs Light Up the Season!



(8) Super-Bright Red LED. #276-086. 99c (9) Blinking Red LED. #276-038. 1.19 (10) Blinking Green LED. #276-030. 1.19 (11) Flashing Lamps. Yellow, red, green, ideal for model trains. #272-1097. Pkg. of 3/99c Pkg.0f 3/99¢ (12) Xenon Strobe Tube, #272.1145

# 'Pro-Look" Finishing Touches



13) (14) 11/10" Dia. Knobs For 1/0" shafts Pkg. of 2/1.49 Pkg. of 2/99¢ Dis. Knobs. #274-433 15) Our Finest Two-Tone Enclosures.

Small. 119/16 × 81/6 × 61/6. #270-272 Large. 31/16 × 81/6 × 61/6. #270-274

# Mini Relays and Switches



(16) Micro-Mini SPDT. Rated 1 amp at 125 VAC. (17) Submini SPST PC-Mount Toggle. Rated 0.3 amp at 125 VAC. #275-645 (18) DPDT Knite Switch, Raled 0.5 amp at 250 VAC. #275-1537 99c

# Insulated-Clip Jumpers



Secure Connections for Easy Testing 19) Set of 10 Test Cables, 14" long (20) 20" Mini-Clip Leads. Pair/2.99 (21) 6-ft. Colled Leads. Probes at one and, banana plugs at other. #278-750 ...

# 10-piece Electronic Tool Kit

**14**95 Complete

Set-Up



Includes 30-wati Ut. listed soldering iron and stand, solder, solder aid, needle-nose pliers, diagonal cutter, three screwdrivers and heat sink, #64-2801

#### scientific Calculator



Never Needs Batteries!

EC-4018. Solar-power loiding-style. Extra-large keys and LCD display. 8 useful functions. 10-digit mantissa, 2-digit exponent. a65-982

Solar Energy Project Set

# Handy Folding Multitester ideal for Home/Auto/Shop

SALE!

27% Off



Perfect for Science Projects. **9**95

# Solderless Breadboard



llers, Relaye. Resistors, Switches, Tools, Transformers, Transistors, Wire. Zeners and more!

Big 21/4 x 61/2" size, mounted on a 7 x 6" "stay-pull" steel base with rubber leet. Provides a total of 840 plug-in tie points. Includes three binding posts for ex-ternal connections. #278-169

Discover the future promise of solar technology today! Comes complete with solar cell prewired to a DC motor, color wheels, propeller and bookes with interesting projects. #277.1201

You get durability and famous Micronta® quality and save \$8.07. Features 25 switch-selected ranges. Meter movement is shunted when ranges, Meter movement is shutted when closed. Four and surge absorber protected. Four detented hinge positions for easy-view positioning. Measures AC/DC vottage, DC current and resistance. 7/4 x 49/16 x 11/4° when open, With probes, manual. Batteries extra. #22-211

# Over 1000 items in stock: Binding posts. Books, Breadboards, Buzzers, Capacitors, Chokes, Clips, Connectors, Fuses, Herdware, iCs, Jacks, Knobs, Lamps, Multitesters, PC Boards, Plugs, Recti-

Prices apply at participating Radio Shack stores and dealers

# CHECK US OUT

Dick Smith Electronics for Service, Value **Innovation** 

# Open up the world of Closed Captions!

Many TV programs carry specially encoded signals to provide captions that allow hearingimpaired people to follow dialogue & narrationi Educators find captions improve reading skills

The DSE Supertext TC is at low-cost of ternotive to the more expensive NCI Telecaphon II. Utiling the same decoding technology (under Boense from NCI), the supertext TC others super performance (displaying crisp units) earling to black back ground body and easy operation. Cost it compleatly are minimized by eliminating the funer a remote control isofures of the expensive NCI version. The Supertext TC connects to the adultidy fidelia outputs of research model five of VCBs at component TV tuners (an III modulator for direct ordening connection is optional) to provide two separate cophoning charmets as were at two flut screene text tentoes. (A fifth "Channet" bypasses all copitions a test to display the regulator IV image without disconnecting the deceder.) All channets is power are controlled by a single front-pamet ishabit. The text channets include program listings of upcoming cophoned broadcasts. consoned bipodcosti



PLAYMASTER

200W Mosfet Stereo Amp Kit

**Enjoy your Home** 

Electronics in

**Total Comfort** 


GREAT VALUE!

TELETEXT Decoder Kit

Teletext Infro-Red Remote Control Cork Mark

● 100W PMS/channel into 8 ohms ● Hum: -100dB below rull output ● Fred, response 6 M2-20R8z (-3d8) 2 8Hz - 65KHz (-1d8) ● Unconditional stability into any load ● Distantion 1.04% (http) 0.00% 20Hz-20R8z ● Senullwift; MM 2my (9dd8 in) MC 200uv (75d8) Line 300mv (9dd8) CD 2v (9dd8)

# Get the Audio Quality You Deserve!



# Receiver

ate in an average size room. Transmitter III Cor K.3428

Build this matchbox-lized IR transmitter and its matching receiver(capable at switching a 10 amp 1000) and You can control lights & appliances (even some heaters & ar conditioners) at distances applied to the conditioners at distances are to conditioners at distances are to 6 40°, time-of-slight is required, and electrical noise, strong light or BF signats may offset the sensitive high gain from and of the teletiever. But even under adverse conditions, the system will appear to the in a vividae size receiver.

Cot K-3428 \$32.00 Cot K-3429 \$7.95

# WITH CASE Includes screened front & rear panels, all parts & hardware, & instructions Tronsmitter WITH CASE Includes all parts à instructions

CIRCLE 95 ON FREE INFORMATION CARD

# **DSE's RDF rates** outstanding technical reviews!

STERTEXT TO

Inst. 21 TELETEXT DECODER

This at its fairly simple and eary to build. At components except the decoder module a front ponet switch mount an or single PCE. Any hobbits with basic bench looks of multimeter, and good toldering technique can build the adepter. Once it is build and a few basic tests are mode, the adopter can be hooked uit. The remaining adjustments (for cophor display contrast can be modered the test assembled. No special fools are required. The latt comes with a handsome came brown case, punches a screened front and real panels, all ports, instructions: —even solder! Includes: "Sorry, Discit repost coupons (if you'll'straits to operate when assembled, return it with coupon a fixed service fee, and we'll go it lury a running!

rice fee, and we'll ger II up & running

TELECAPTION ADAPTER & LINE-21 TELETEXT DECOGER

\*After Epending considerable time playing with the RDF. I have a lot of confidence in RL = 1. If you are considerable in RDF is personal to the considerable in RDF is cereably worth teaking at When you consider that similar commercial rigims may cost as much as \$500-500, it seems to be a good value at \$100."

Bruce Williams WASIVC, QST Aug 88

● 12V Operation ● 80-500 MHz range ● Internal asymment reference ● 170° collibration ● 3toble digital executity ● Adjustable internal monitor speaker ● Self-aligning Commutating Mers

#### 2 Meter Operation?

Use four whip aniennas (D-4205, \$15.50

Cal K-6344

# Return with us now to those thrilling days of yesteryear

CIGYS OIL YESTETYECT

OSE has an as clusive selection of genuil
antique radio lift for builders & collecto
Assmebled by Dand Whitloy, Australia
leading whage radio enthusins, the
lifts leahur authentic antique componer
and original circuitly. Tuthing colls are regind-wound & the attention to distail
ampressive Due to the restricted supply
genuine componers, production of me
lift is harried, so don't delta's - order no

Cal E-1001 199 Unidyne 1 tube Neutron 1 Cold variameter tening Remarks As Band Cold K-1000 199 4 cold from 560 Aris to 19 ship Varameter Super Crystal Cold K-1002 579



Finder Kit

See 73 for Radio Amaleurs, July

RDF at a Base Station?

Use (2VØ 1.2A power supply (M-95; \$13.95 each).

# -E Reader's Special

# >/XT compatible 0-key Keyboard

& NOT SURPLUS - H'S FCC APPROVED BUT Was are bimited so hurry! Offer yadd for ser 20 through December 31, 1986

was 189" now 169%

compatible Case \$39%



More IBM-compatible options:

512K RAM Card X-1014 \$37.95
 Winchester Hard Disk
 Controller Card X-1015 \$174.95

Look at the savinas this system offers!



### Check out our new low prices on computer gear!

	Description	Cat No.	Was	
	XT compalible Molherboard	X-1001	\$149 \$	129
	Non-Intringing BIOS			12915
9	Multi-Function Cord Servet & paratiol inter- laces, clock/calender			189±
	Color Graphics	X-4007	\$189.95	<b>169*</b> 5

X-1016 \$129.95 \$8945 Multi-WO Cord Seriel parallel clock

• Floppy Duk Controller X-1009 \$44,95 13495

# COMPTERFACTS" from SAMS" Publishing

upple II/II plus	Cal 9-7515	\$49,05
Apple ((e	Cal 8-7516	19,95
Upple lic	Col 8-7517	34 95
SM PC/XT SM PC 5150	Cat 8-8601	39.95
BM PC 5150	Col 8-8602	39 95

# Get Better GRAPHICS for your PC Compatible

Compatible

Pits versafile card slot into an expansion slot to provide high quality fest and fut spectrum color graphics for likit PC, PC/ST, and compassions, You can switch between monochrome & enhanced color displays eithout removing the PC's covertools at Inese supero features: 256K video RAM & Ugitt per interior & PSM loadable characteristics generator & Putt 16 color support for 648 x 350 graphics.

Enhanced Graphics : 259:5 Adaptor Card

vboard

key • \$79.95 X-1122 15 9 00

> 12" Monitor Monochrame
>
> Apple compatible
> Cat X-1130
>
> BM compatible IBM companhis
> Cat X-1132

130 Watt Switching Regulated EM COMPATIBLE

**Power Supply** 

ystick 1]905

wer Command

onitor Stand swivel, surge sh-button per-139\*

Cat X-1128

vitch Boxes 232 A/B X-3586 \$24.95 robot A/B X-3585 \$29.95

strails 1

# OSCILLOSCOPES

5MHz Single-Trace
Retrace blanking for clearer display 10mW/division horizontal single control with the play 10mW/division horizontal single control with player of or adequate with the control with the player of the control with the control wit

755 MHz Dual-Trace fast sweep time & estra bright-ness for computer applications, delayed higgering every ad-dressed at any point. 1529 COLO-1241

dressed of any point.

50 MHz Dual-Trace

5millar to model above but with
preater bandwidth, 15sty occelerating voltage, scale dumination. 1899 Cot © (243

15 MHz Dual-Trace Portable 1499 Cat @ 1244

# MULTIMETERS

3.5 DIGIT LCD: Super more use renger for mesouring vorse organ, emped current, capacitance, conductance, temper representative tool, cooks seek in continuous

AUTO-RANGING LCD:17 respect

MM/TRANS-CAP CHECKER: DCv 6282 5.10 90.290 -000 110000 rs., ACV 5.10 50.290 1000 rs., ACV 5.10 50.290 1000 rs., ACV 5.10 50.290 1000 rs., ACV 5.10 rs., ACV

# 5995

159°5

Cal 9-1515

#### RF & AF SIGNAL GENERATORS

RF Iriginal generator: 100kHz - 150MHz into over topping ranges. Cat G-1312 19995 AF signal generator 20Hz - 200 kHz - Cal Q-1310

# ATTENTION BULK **BUYERS!**

Schools, Colleges, Manufacturers-Call 415-368-8844 for special quantity pricing!

> DEALER INQUIRIES **WELCOME!**

# 995 U 95 K-6314

ld a Satellite Receiver

By 10 build with comprehensive the chart features bandpass the matter selectivity & stability 11 mad an of maluded features 18V AC power

Visit our Retail Centers!

# 500 66 CIC Protective Foam

This wonderful onth-static floors will protect those MOS chipp it comes in huge 12" it 12" sheets that can early be cut into smaller sections for storing your IC's in parts drawers or use or whole sheet on your workbench to make chipp more goossible. Excellent valual.

computations

\$6:50 10 & UP 5695 Car H-5072

See your



# Rechargeable Solder Iron

This quality cordins load has a built in solder point lamp 8 projective cap if recharges in 12-15 hours in its stand (AC adapter included). If a great Christmes giff

ONLY 521 %



Get cordiess convenience with forward & reverse, removable handle (which also stores the 4 easy-to-change bits) includes charged & mounting stop. Recharges in 12 Hrs. 1/50 gear ratio; 150 max, s.B.M.

Rechargeable Screwdriver

**EVERYTHING FOR THE ELECTRONICS ENTHUSIAST** 

# on graphic display! Companie display On graphic display The facts of a very mixture of a 2½ 2½ 2½ CCD sand cacus of a survival control of a survival c CASIO 1x 7000 G CAL CO-3055

MAIL ORDERS 14-Day Money-Back Guarantee

the she UPS Ground union principly requested that \$10 of page supply \$1.50 min (for or USA and JDs 15.4 min). There during the posterior \$1.50 hardwide for Contained as seens after

# Order Toll Free 1-800-332-5373

Call Monday - Friday 10a.m. - 6p.m. Pacific Time In California call 415-368-1066

CIRCLE 95 ON FREE INFORMATION CARD

# Did you get your FREE CATALOG?

The new 1986/7 DICK SMITH ELECTRONICS catalog is 148 colorful pages packed with rhousands of lantastic products excredible values and an exclusive 15 page data section. We ship our catalogs first class mail so you'll get youth with no delay?


\*\*Joint ET for position in homiling as DEE # 0 this 22th sections Cut EA \$4064

Alpena	
Address	

98

SEND FOR \*DISCOUNT PRICES **★QUALITY PARTS** \* FAST SHIPPING! CS COR FREE 1986 CATALOG. **2K 10 TURN** 48 PAGES! MURTITURN POT SPECTROL AMOD 534.7161 SPECIAL PURCHASE \$5.00 FACH

**EDGE** CONNECTORS ALL ARE 1.56" SPACING



22/44 EDGE COMMECTOR \$2.00.00 PC tress 16 for \$18.00 22/44 EDGE CONNECTOR ar hig liye \$3.56 each SE/SEE DOE CONNECTOR \$2.56 on PC Myle

36/72 Stor COMMECTOR PC, Style \$3.00 sach 43/44 EDGE CONNECTOR 34,58 each

# TRANSISTORS

29/798	4 tor \$1 0
2N2222A	3 for \$1.00
PN2222A	4 for \$1.00
29/2904	\$ for 11.0
2N2905	5 for \$1.00
MJ2955	11.50
2H3055	11.00
PMD 10K40	\$1.00
THP 121	750
TIP 175	754

# TRANSFORMERS



\$4 with \$ 750 ma	13.60
0.5 mit # 600 ma	\$1.75
12 VCT @ 200 ma	\$2.00
12 V.C.T. @ 400 mg.	\$3.00
12 VET ( 1 amp	54 00
TR VCT # 2 pmp	24 61
12 MGT. III A area	67.00
18 yellig (j. 856 ma)	\$2.00
24 V.C.T. o. 200 PH	\$2.50
24 VCT & 1 mmp	14.05
St VCT o 2 amp	36.79
In YEY is I amp	\$1.50
to VCT to 4 pmp	\$11.00

#### WALL TRANSFORMERS



4 VDC © 70 ma 8 VAC © 500 ms. 8 VDC © 250 ms 8 VDC © 250 ms 12.6 VAC © 255 ms 18 VAC © 16 VM and 8.8 VAC © 258 ms 60UCT VOLTAGE © 5 62.00 63.50 54.54 \$3,50 



enotic project box with cover and rews. 24s" X 19s" X 19s"

# FUSES O

3AG (AGC) SIZE 1.14, 2.24, 3, 4, 5, 6 AMP 1. 10, 2. 24, 3, 4, 5, 6 AMP GMA SIZE 1. 2, 3, 4, 5 AMP 5 of any ONE emperage 75¢

105 ANGELES CA

VAN NUYS, CA STORE

6228 Sepulveda Blvd. 818 997-1606

213 380 8000

# COMMODORE PRINTER/PLOTTER

himel intertace shows easy connection to Commodore 64 computers. Up to 80 characters per lime (upper and lower ca

SPECIALS

1 AMP 50 VOLT DIODES

SOLDER TAIL I.C.

SPECIAL PRICE.

District Manustra

PN3569 TO 92 N P N

GE QUANTIFIE MAILABLE

48 KEY ASSEMBLY

FOR COMPUTER OR

NEW T.I KEYBOARDS, Originally

used on computers, these key-boards contain 48 S.P.S.T.mech-anical switches. Terminates to 15 Bill connector. Frame 4" s.S.

\$3 60 tach

BPECIAL.

CAT # KP-48 10 tor \$10.00

HOBBYIST

TRANSISTOR

SOCKETS 10 for \$7.50 100 for \$72.00 1000 for \$200.00

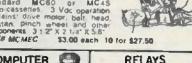
100 for \$4.50 1000 for \$30.00

T # COM 1520 \$49.95 each EXTRA pen sets \$1.50 per set.



### MICRO-CASSETTE MECHANISM

Micro-cassette lape transport to standard MC60 or MC45 micro-cassettes 3 Vdc operation Contains' drive motor, belt head, capstan, Pinch wheel and other components 3 t 2" X 2 tra" X 5 B" CATE MCMEC \$3,00 each 10



#### COMPUTER GRADE CAPACITORS

2.000 mfd 200 Vdc 134" r S' high 82 85 6,400 mrd, 60 Vdc 138" r 3 34" high 82.50 8,700 mrd 54 Vdc 8,700 mtd 50 Vale 1 3/81's 4 1/2" high \$3.00 31,000 mtd, 15 Vale 1 3/4" s 4" high \$2.50 50,000 mtd, 40 Vde 31's 53/s" high \$4.50 60.000 mrd 40 Vde \$3.50 3" , 5" high 31±3 hgh 33.00 66,000 mid. 15 Vdc 31±3 hgh 33.00 66,000 mid. 30 Vdc 31±5 LAPhigh 33.50

# SE.DO SPECIALS

5,500 mrd. 30 Vdc 1 3/8" x 3 1/2" high 5,900 mrd. 30 Vdc 1 3/8" x 2 1/4" high \$1.00 \$1.00 13-8" x 7 1-4" Pagit \$1.00 8,300 mHd \$0 Vde 7" x 9 12" Pagit \$1.00 1a,000 mHd 10 Vdc 13-8" x 8 28" Pagit \$1.00 48,000 mHd 10 Vdc 2 1/2" x 9 14" Pagit \$1.00 100,000 mHd 10 Vdc 2 1/2" x 6" Pagit \$1.00 188,000 mHd 4" Vdc 2 1/2" x 6" Pagit \$1.00 188,000 mHd 4" Vdc 2 1/2" x 9 1/2" Pagit \$1.00 2 1/2" ± 4 1/2" high

# TI SWITCHING POWER SUPPLY

Compact, was requiesed swetching power supply designed to power Texas instruments computer. SUEF AND A AND A STATE OF THE AN



# 13.8 VDC REGULATED POWER SUPPLY



These are solid state, fully regulated 13.6 vide power supplies. Both feature 100% solid state construction tuse protection and L.E.D. power indicator U.L. Issted. \$20.00 each

2 amp constant, il amp surge

3 AMP Constant 5 Amp zurge

#### OHMS 15 WATTS EXTRA SPECIAL

VALUE 

S.P.S.T. TOOOLE SWITCH

\$27.50 apch

PATED 18 peop 6 155 Vac 6 155 Vac 6 155 Vac 6 150 Vac 150 Vac

# RELAYS 10 AMP SOLID STATE

AGI/EN

CONTROL 3 - 32 vdc LOAO 140 vac 10 amp SIZE: 241 + 41 + 147

\$9.50 EACH 10 FOR \$90.00 ULTRA-MINIATURE

5 VOC RELAY Fulltau # FBR211NED005M20 High tensitivity 120 others High sensitivity
COIL 120 chins
CONTACTS 1 amp
Mounts in 14 pm DIP socket
\$1.25 each 10 fer \$10

10 for \$10.00 MINIATURE 6 VDC RELAY

Aromat #RSD 6V Super Small 8.PD;† reley GOld cothers

Tamp @ 30 vdc. Highly sensitive TTL direct drive possible: 120 olyn

008. Operate from = 3 - 6 vdc. COIL 120 otens SL50 each 1<sup>3</sup>/<sub>16</sub> ± <sup>1</sup>/<sub>10</sub> ± <sup>3</sup>/<sub>10</sub> to fer \$13.50

13 VOC RELAY CONTRICTS: S PN C 10 amp @ 120 vac Brengare cos to

Open contact . COIL 13 vdc 650 cruns.

SPECIAL PRICE \$1.00 such

# 4PDT RELAY

4F L. 14 pm ICH sayes remeasts USED but fully sested . \$1.70 each Specify coil voltage des-Either 24 vdc or 120 vec

LARGE QUANTITIES AWAR ABLE SOCKETS FOR KHRELIN 754 each

#### RECHARGEABLE **NI-CAD BATTERIES**



AAA SIZE 1 25V 500mAH \$1.85 AA SIZE 1 25V 500mAH \$1.85 AA sizh solder rab \$2.00 AA sitte tolder rate \$2.00 C SIZE 1.2V 1200mAH \$3.50 SUB-C SIZE nolder rate \$3,50 D SIZE 1.2Y 1200mAH \$3.50

# UNIVERSAL CHARGER



\$11.00 are cher

QUANTITIES LIMITED MINIMUM ORDER \$10.00 USA 53 DO SHIPPING FOREIGN ORDERS INCLUDING SUFFICIENT CALIFRES ADD 6 19%

# PHOTO-FLASH

CAPACITORS 170 m/ 330v 214 ea. GATe PPC-170 400 ml 330

CAT4 PPC-400 1.00 ms

800 ml 330v CAT# PPC-800 1.35 en.

# 31/2" SPEAKER



12.50 pack 10 for \$20.00

### SPRING LEVER TERMINALS

sturdy 2% a 3% bakeire

Great for speaker enclosures or

75¢ EACH 10 for \$6.00

# COUPLING TRANSFORMER

WALL

TRANSFORMER

1.95

11.5 Ydc

Amp.

INPUT 120 Vac

CAT # DCTX-11818

\$5.50 each

TELEPHONE

SIZE 3 34" X

2 7/8" X 2 5/0

Stancor # TTPC # or Tried # TY-304 P 800 office pt to 800 office c I P.C. board mount 34 ± 56 ± 34 GAT = 707E \$1 , 21

SOLID STATE

Star a SAIR DOL

6 vdc 17L companible 11.00 each 10 for 11.00

Fe 9 49

\$1.75 such

/4

Fe +4

10 for \$14 mg

BUZZER

POLARITY SWITCH

CAT - ROPE

Designed to control an external coaxial relay on satellite TV system IDEAL FOR

HE EXPERIMENTOR AS PARTS. HEAVY

chassis box containing a 5 Vdc relay.

CA 358 op amp and other parts

# XENON FLASH TUBE



3/4" long X 1/8" dia. Flash tube designed for use in compact camera flash units CATE FLT-2 2 for \$1.00

> S.P.D.T. (on-off-on)

#### MINIATURE TOGGLE SWITCHES ALL ARE RATEO 5 AMPS S.PD.T. (on-on)

Solder lug terminals \$1.00 each 10 fer \$0.00

S.P.D.T. (on-on) PC style non-threaded bushing 756 each 10 for \$7.00 Ti

S PD T (on-off-on) PC style non-threaded bushing

100 for \$60.00 S.RO.T. (on-on) PC lugs invested

bushing \$1.00 each 10 fer \$5.00 100 for \$50.00

\$1.00 mch | \$1.00 mch | 10 for \$9.00 100 for \$80.00 D.PD.T. (on-on) Solder lug

\$7 00 tach 10 for \$19 do 100 for \$150 00

#### STANDARD JUMBO DIFFUSED T 1-3/4

RED 10 for \$1.50 100 for \$13,00 GREEN 10 for \$2.00 100 for \$1200 YELLOW 10 for \$2.00 100 for \$17.00

**FLASHER LED** 

5 volt operation red jumbo T 1% MZE \$1.00 each NEW GREEN FLASHER CAT # LED-4G \$100

BI-POLAR Jumbo T 1% size 2 for \$1.70 LED HOLDERS

# Two piece holder for jumbo LED 10 fer 656 100 for 55 00

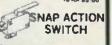
CLEAR CLIPLITE LED HOLDER

Make LED 6 fancy indicator Clear 4 for \$1.00

#### D.P.S.T. LIGHTED **ROCKER SWITCH**

115 vac lighted rocker anap mounts at 1% note Orange lent 16 amp contact \$8,50

MINI-PUSH BUTTON S PS T momentally prormally open in Dushing 354 each 10 for \$3.00



Cherry elect. #E-29 N-O, or N-C. 0.14 contacts. Suitable for alarmit and other low energy circuits. 116" lever.

454 EACH 10 FOR \$4.20

# 220 Vac COOLING FAN

Multin 33.

220 Vac # 18' square

CAT# CF-220 58.50 e. QUANTITIES AVAILABLE

RLL ELECTROPICS CORP.
THE AMOST IS CALLED MAIL ORDERS TO, PO BOX 20406 Los Angeles CA 90006

> TWX - 5101010163 ALL ELECTRONIC EASYLINK MAX - A2987748



TOLL FREE DADEAS ONLY 1 800 828-5432 ORDER ONLY IN CALIFORNIA: 1 800-258 66861 ALASKA, HAWAII, OR INFORMATION (213) 380 8000 NOCOD!

CIRCLE 107 ON FREE INFORMATION CARD

# CALL OR WRITE FOR A FREE CATALOG - OVER 60 HOT & WELL-QUALIFIED ITEMS FOR YOUR SELECTION!

# MULTIPURPOSE MELODY GENERATOR

SPECIFICATIONS:

Output Impedance: e-EU Power Supply: DC LISSV 100mA

If can also be used as a doorbett, musical took and electronic atarws. Best kit for X'must

CIC-48 IE TA 50A note Bet

- Silent night
   Rudolph, she red-nosed
- \*O come. All ve farinful
- TA 50B CIC-482E
- London Bridge is talling
- · Are you Steeping
- . Santa Claus is coming to
- Joy to the morid

  I wish you a nevry X'mas

  Hark, the hereid Angels
- Row your 800s Happy Birthday
   Home sweet home
   Melody on purple

# CORDLESS SOLDERING IRON RECHARGEABLE

No 620



622.00

# TALKING CLOCK

VALUE GOLDEN & BLACK ARE AVAILABLE!





- Rand dell trethis frepris Bettellik distriar ten hebra mineral.

  Sephit AM & PME

  Degling Wings display medits of himful, asom sime & date

  Allom in and Pemisch with trivity retrained specia pairm.

  Sinessee retrimider verse stemm <sub>off</sub> Nimity seconds after it minut occurs.
- plann Valuma tima spirat al vipica distillat Language avertable: English: Mandarin

\$17.76 NOT # MET

# 100W DYNAMIC CLASS "A" MAIN POWER AMPLIFIER

TA-1000A





miss powerful dynamic bias class "A" probablineases this unit unique in the class. Crystal clear 100W R.M.S. POWER output well seriefy the mose pixty let. Pillipsis This is single channel amplities. If you need a storage crystal of 200W DYRAMIC POWER!

Over 3000 KTS ARE SQLD IN THE STATE!

KR.

# **60W VERSATILE STEREO** POWER BOOSTER



## 80W + 80W DC LOW TIM PRE-MAIN AMPLIFIER TA-800

Re Metal Cabinet/X'Former (Optional)

# 150MC Universal Digital Frequency Counter SM-100




Frequency Range: 10nz - 150Alhz;
Eveni Courte: 0 th destitute course. IB Digit|
Inous sensitivity: IDIz range 70nz - 10Mhz-50mVrms,
Nihiz range 11Mnz - 150Mhz-50mVrms,
Response times 2 accessed.
Hold Sunction: House the last retail segment.
Passes Supply: DCDV Better on DCDV 750MA Adaptor
Dimension: 1914 - 18 1745 - 27 hz;
Assembled with tested.

# NF-CR BI-FET IC PRE-AMPLIFIER WITH 3 WAY

TONE TA-2800 CONTROL!



# STEREO SIMULATOR



SPECIAL SOFFERI



You can quan a stende TV from soder! This simulater is a special design all using the most advanceable monoploised. BLSL it produced a departure making service affects is must fix BLSL in equation so are aff LOV rocket FET is TRANSISTOR. to application of present of the recognition of the strength o

# COLOR LIGHT CONTROLLER

TY-238



As a result of the assenced technology, this unit can approximately various colorful light bulbs, the visual effect of which to most suitable in places his eithy, disting effectioning almost coloring for advertisement. Total output paper is 3000H (1000HCh.) which means that it can control 30 pieces of 100H as 600 pieces of 100H as 600 pieces of 50H asset to the coloring for the OST VERGOS

TA...2400A ELECTRONIC ECHO AND REVERBERATION AMPLIRER

REMIX records yourself


This unit combines the most advanced B.B.D. Jacht with high quality Japan made compo gilosong seATURES

tollowing 8 & ATUNES. It can pervise and resolveration effects it has 3 social effect contents which include reverboration content, delay account of the content and depth cented. Special effect can be made in yellow record topics for a might model. All kinds of infraid assemble effect can be obtained by public ties of the content. R has LED display 88 show reflection and

Age, with tested

# HIGH QUALITY MULTIPURPOSE PRE-AMPLIFIER

TA-2500 VALUE



nected to all lands of power emplifier! Assembled with tested

# 120W MOSFET POWER AMPLIFIER



This emplifier consists of funde super low TRA differential stages, and frite-th ISSA8028K 134 match pair "MOSAET" is utilised complete unique componer who engagement responses and is ensemble response to superior till the other parent translates. Therefore this emplifier has fittight-fidelety and superior analysis preventing the entitle Audio Spectrum in its evidable for restrictions. classic and modern music. Heavy Duty Heat Sink with 29 radial fire is included.

	\$45.50	A.L. wholle toroto	MI		830 00 Metal Cabinat/IC Former	(Optional)	623 96/3
	*********						
Model No	Description	C-1//Apparentpropt	Limit Pyson	Model No	Description	KarAmembies	Unit Prope
TA-001	1 th Man, Amphinis	15/19	83.90	TRI-355 A, B	JISA REGULATED OC POWER SUPPLY	E4	\$10.68
TA-006	Wit May Ampirox	Ka	34.92	TR-503	0-SOV SA POWER SUPPLY WITH SHORT CIRCUIT I	REAN	
TA-007	17W Steres Parent Booster	8.1	\$8.00		& OVERLOAD PROTECTOR	10+1	\$12,30
TA-008	AC/OC SHOULDER AMPLIFIER	Ass	548 00	TR-100	B 15V 2A REGULATED DC POWER SUPPLY	An	149.50
TA=10	STEREO PRE AMPLIFIER WITH MAGNETIC MIC AMP	Est	\$6.00			KH	159.50
TA-50 A. II	MULTIPURPOSE MELODY GENERATOR	Kat	\$10.78	TY 1A ME 4	BATTERY FLUOPESCENT CIGHT	IGH.	83 99
TA-120	PURE CLASS "A" MAIN POWER AMPLIFIER	E/1	525.00	Ty_7	ELECTRONIC TOUCH SWITCH	45/0	\$5.50
TA-202	20W AC/DC STEREO AMPLIFIER	Ass	160 00	TY-11A	MULTI FUNCTIONAL CONTACT MELAY	Kel	\$3.99
TA-300	30W Multi Purpose Single Channel Ame	10-1	\$11.07	TV-12A	DIGITAL CLOCK WITH TWO TIMES	K4	\$13.05
TA., 307	60W Steren Power Booster	- Git	150 00	Tv13	COLOR LED VU METER	Kat	\$17.50
		Au	\$60.00	TY-14	ELECTRONIC SHOCK	Kit	\$3.00
TA-323A	High Quality 30W+30W Stereo Amplifier	6511	\$24.60	7 V 18	HIGH PRECISION BOUND CONTROL SWITCH	Kei	B7 68
TA-322	60% IC Sterag Pre Amphilier & Power Amphilies	16/1	\$79.50	TY20	SUPER SENSITIVE AUDIO LEVEL INDICATOR	Kat	319 50
TA-400	40W TRANSISTORIZED MONO AMPLIFIER	Est.	\$13.84	TY- 738	COLOR LIGHT CONTROLLER	"ICut	165 00
TA-472	120W MOSFET POWER AMPLIFIER	If a	\$55.00			Am	175.00
TA-800	160W DC LOW TIM PRE AMPLIFIER & POWER AMP	60	549.05	TY-25	SPEAKER PROTECTOR	Kel	\$9.50
TA-802	160W PURE DC ST POWER AMP WISPK PROTECTOR		539.95	TY-36	FM WIRELESS WICHOPHONE	1Ear	\$7.68
TA 820A	120W OCL DC PRE MAIN & STERED AMPLIFIER	Ket	143 00	Tv-36	ACIDE QUARTE DIGITAL CLOCK	- Kit	\$16.92
TA-1000A	1000 DYNAMIC CLASS "A" MAIN POWER AMP INON		\$45.50	TY-36	SOUND OR FOUCH CONTROL SWITCH	Est.	\$10.00
TA-1500	200W NEW CLASS "A" DC STERE O PRE MAIN AMP	164	167.00	TY-41 MC II	INFRARED REMOTE CONTROL UNIT	Kri	\$25.00
TA-2400A	ELECTRONIC ECHO AND REVERBERATION AMP	Am	199 85	11001 000	INFINALED METOTE OFFICE ONLY	Am	830 00
TA 2500	HIGH QUALITY MULTI-PURPOSE PRE AMPLIFIER	Au	682.00	TY-42	BAR/DOT LEVEL METER	IC4	521 00
TA-2200	DC FET SUPER CLASS "A" PRE AMPLIFIER	Kil	62 CO	TY-45	SASUDOT AUDIO LEVEL DISPLAY	Ke	534 95
TA-2800	NE-CR BLEET PRE AMP INITH JWAY TONE CONTROL		\$36.BD	TY-07	SUPERIOR ELECTRONIC ROULETTE	Kit	\$18.92
TA-3000	STEREO SUMULATOR	An An	830.00	VAMATE MOD	WE DIGITAL MAIN TIMET ON	# SET	\$33.80
100	1. EUR O 2010 FM LOW	Ket	\$75.00	74	2% DIGITAL MULTIMETER LCD THERMOMETER CLOCK VANS & OUT DOOR SENSON	# SET	\$20.00
SM 43	3 1/2 MULTI FUNCTIONAL LEO DP M	E.	179.33	172	LCD THERMOMETER CLOCK WIT & C' WEASURING	# SET	\$18.00
	A 110 -AC 11 LANGT I CAMP FED & N. W.			8504	TALKING CLOCK MYNAH (GOLDEN DR BLACK)	P SET	\$25.00
SM 4J	4 1/2 M PRECISION D.P.M	Ass	\$15.00	NO 620	COMOLESS SOLDERING IMON MECHANGEABLE	PART	
74 ch	a (M initial scision main	EH	\$38.00	MO 820	POWDER 29 201 DE HIND IMON MECHANICE WALE	0.251	235 90
		Att	\$43.00				
SM-100	150MC UNIVERSAL DIGITAL FREQUENCY COUNTER		194 00	Att - Assembled	form, if is fully checked and sected.		
TY-41	2 1/2 DIGITAL FAMIL METER	Kit	\$26.00				

TERMS; Minimum order: \$10,00, Charge card order \$20,00, No C.O.O.! Check & Money order, Phone order accept. CA, residents must include 6.5% sales tax. Prices are subject to change without notice. All merchandise subject to prior sale. Shipping & handling: Inside L.A. 5% of total order (Min. \$1.50), Outside L.A. 10% of total order (Min. \$5.00). Shipped by UPS ground. HOURS: Mon-Fri 9:30 to 5:00, Sat 9:30 to 1:00 [PACIFIC TIME]

NATION-WIDE DISTRIBUTORS WANTED FOR OUR PRODUCTS, QUANTITY DISCOUNTS AVAILABLE!

99

# STATIC RAMS 2101 6101 2102L-4 2112 2114L-2 2114L-2 2114L-2 2114L-15 TMM2018-150 TMM2018-150 TMM2018-150 TMM5118-3 HM6118-3 HM6118-1 HM6118-P-4 HM615LP-3 HM6118-P-15 HM628-4-P-15 HM628-4-P-15 256±4 256±4 1024±1 256±4 (450ns)(CMO5) (450ns)(CMO5) (450ns)(LP) (450ns) 1.95 .99 2.99 1.00 1.49 1.95 1.49 1.85 1.95 2.95 2.95 2.95 3.95 4.49 1024x4 1024x4 1024x4 1024x4 4096x1 2048x8 2048x8 2048x8 2048x8 2048x8 2048x8 8192x8 8192x8 (450ms) (450ms)(LP) (450ra)(LP) (200na)(LP) (150ra)(LP) (450ra) (150ra) (150ra) (100ra) (200ra)(CMOS) (150ra)(CMOS) (150ra)(CMOS)(LP) (150ra)(CMOS)(LP) (150ra)(CMOS)(LP) (150ra)(CMOS)(LP) (150ra)(CMOS)(LP)

# OVNAMIC DAME

	UTRAM	IU KAMO	
4116-250	16384=1	(250mi)	.49
4116.200	16384×1	(200ns)	.89
4116-150	16384+1	(150ns)	.99
4118-120	16384×1	(120ms)	1.49
MK4332	32768×1	(200ns)	0.95
4164-200	6553611	(200ms)(5v)	1.19
4164 150	65536.1	(150ms)(5v)	1.29
e164-120	65\$36k1	(120na)(5vl	1.95
MCM6665	65536,1	(200ne)(5v)	1 95
TM\$4164	65536×1	(150ns)(5v)	1.95
4164 REFRESH	65536×1	(150mm)(SV)(REFRESH)	2.95
TMS4418	16384=4	(150mal(5v)	4.95
	131072×1	(150ma)(5v)	5.95
TMS4464:15	65536x4	(150ne)(5v)	6.95
	262144x1	(200rs)(5v)	2.95
	262144×1	(150ns)(5v)	2 95
The Single & Vot	& Supply	BLEBESH-Plu 1 mater	nah

# NEC V20 UPD70108 \$1195

REPLACES 8088 TO SPEED UP IBM PC 10-40%

- HIGH-SPEED ADDRESS CALCULATION IN HARDWARE
- · PIN COMPATIBLE WITH 8088
- . SUPERSET OF 80B8 INSTRUCTION SET

. LOW POWER CMOS

BMHZ V20 UPD70108-8 \$13.95 8MHz V30 UP070118-8 \$19.95 \*\*\*\*\*

# UM-5 [450ns] [450ns] [450ns] [450ns] [5V] [450ns] [5V] [450ns] [5V] [450ns] [5V] [450ns] [5V] [200ns] [5V] [21V PGM] [200ns] [5V] [21V PGM] [200ns] [5V] [21V PGM] [200ns] [5V] [200ns] [5V 1024x8 2048x8 2048x8 4096x8 4096x8 4096x8 4096x8 5192x8 5192x8 8192x8 8192x8 8192x8 2706 2716 2716-1 7918-1 7918-2532 2732 2732A 2732A-2 2732A-2 2764 2764-250 2764-200 16384 g\$ 32768 g\$ 32768 x8 27128 270256 BV-Se

**EPROMS** 

# SPECTAONICS EPROM ERASERS



Medel	Tenur	Chip	(self 'Gree')	Limit
PE-14	NO	9	8,000	883.00
PE-14T	YES	-	8,000	17179.00
PE-24T	YES	12	9.600	9975.00

2 95 2 95





-		
80	00	
8035 8039 8080 8085 8087-2 8087 8088 8088-2 8195 8155-2 8756	1 49 1 95 2 95 2 49 169 95 129 00 6 95 9 95 2 49 3 95 7 95 14 95	
80286 80287	129.95 199.95	
12/12/20	-	
0000		

8200		
#20J	24.95	
8205	3.29	
8212	1.49	
B216	7.41	
8224	2.25	
8237	4 95	
8237-5	5.49	
8250	9.95	
6251	1.69	
8251A	1.69	
8253	1.49	
8253-5	1.95	
8255	1.69	
B255-5	1.89	
B259	1.95	
B259-6	2.29	
8272	4.95	
8279	2.49	
8279.5	2.95	
8282	3.95	
8784	2.95	
8284	3.95	
8284	4.95	

C-4 -0 -0 -0 -0 -0 -0 -0 -0 -0 -0 -0 -0 -0	A 100 h
4.0 MHz	
ZBOA-CPU	1.79
ZBOA-CTC	1.69
ZBDA-DART	5.95
ZBDA DMA	5.95
Z#0A.PIO	1.03
Z80A-SIO/0	5.95
Z80A:\$IO/1	5.95
280A-\$IO/2	9 95
B O MHZ	

Z-80

THOM: 310, T	B 3.3
8.0 MH	2
ZBOB-CPU	3.75
ZBOB-CTC	4.25
2988-PIG	4.25
Z808 DART	14.95
Z808 \$10/0	12.95
2808-810/2	12.95
28679 25LDG	19.99

6500	
4900	
1 (1 MM2)	

1.0 MH2			
5802	2.69		
65-C02+CN	IOS: 12:95		
8507	9.95		
6520	1.95		
6522	4.95		
6526	26 95		
6532	6 95		
6545	6.95		
6551	5.95		
6561	19.95		
6581	34.95		

2.0	MHZ
650ZA	2 9
8570A	2.95
682ZA	5.91
6532A	11.99
6545A	7.9
8551A	8.11
3.0	MMY

65028

8800				
1.0 A	AHZ			
5800	1.95			
5802	4.95			
5803	9 9!			
6088	5.95			
5809E	8.95			
5810	1.99			
5820	2.95			
k821	9.91			

6 95

5820	2.95
6021	1.95
5840	6.35
5843	19.95
5844	12.99
5845	4.55
5847	11.95
5850	1,90
5883	22 95
2.0	MHZ
58B00	4.95
	4 44

2.0	MHZ
68B00	4.95
68B0Z	5.95
68B09E	6 95
68B09	6.95
68821	3.95
68845	6 95
68B50	2 99
68B54	7 95

	н	
CLOCK		
CIRCUIT	я	
OTHER!	F	4
4M5363	1	35
TO DESCRIPTION	1	U.S.

CIRCUI	Ī	8	
MM5363		1	35
MMS369-EST		1	94
MMS8167	1	2	98
MM58174	1	1	95
MSM5832		2	35

# CRT

COMINOL	44.6
6845	4 95
68845	8 95
6847	11 95
HD46505SP	6 95
MC1372	2 95
8275	26 95
7220	19 95
CRT5027	12 9
CR75037	9.95
TMS9918A	19 95

DISK CONTROLLERS			
1771	4.95		
1793	9.35		
1795	12.95		
2791	19.95		

1771	3.95
1793	9.35
1795	12.95
1797	12.95
2791	19.95
2793	19.95
2797	29.85
6843	19 95
8272	4.95
UPD765	4.95
MB8876	12.95
Mg8877	13.95
1691	5.95
2143	8.95

DIT DAY	
BIT RAT	Ľ
BENERATO	IBS
OFMERNI	ZHU
MC14411	99
BR1941	4 9
4702	93
COM8116	89
MM5307	4.9

UART	8
AT5-1013	3.9
AY3-1015	4.9
TR1502	3.9
2651	4.9
IM6402	6.9
IM6403	9.9
INS8250	6.5

COUND C	MADO
SOUND	
76477 76489	5.95 6.91
521-263 AY3-8910	39.91
AY3-8912	12 95
	39.07

# **CRYSTALS**

п	32,768 KHz	
П	1.0 MHz	
П	1 8432	
П	2.0	
П	2 097152	
П	2.4576	
П	3.2768	
п	3.679545	
П	4.0	
	4 03 2	
П	50	
П	5 0688	
П	6.0	
п	8.144	
1	6 5536	
ч	8.0	
1	10.0	
- 1	AS TRACES	

П	10.0
П	10,738635
П	12.0
П	14.31418
п	15.0
	16.0
ш	17 430
ш	18.0
ш	18 432
	20.0
П	22.1184
П	24.0
	32.0

CRYS	TAL
OSCILLA	LTORS
1 OMHs	5.9
1.8432	5 9
2.0	5.9
2.4576	8.9
2.5	4.9
4.0	4.5
5 0688	4 9
6.0	4.9
8.144	4.9
8.0	4.9
10,8	4.5
12.0	4.9
12,480	4.9
15.0	4.9
16.0	4.9

8.810	-0.
MIS	Ib.
TMS99531	9.95
TM\$99532	19.95
ULN2003	.73
3242	7.95
3341 MC3470	1.95
MC3480	8 95
MC3487	2 95
11090	19 95
2513-001	P 6.95
B. NOTE 21 21 29 29 40	11 66

	74L	SOO
741500	.16	74LS165
74LS01	.18	74LS166
74LS02 74LS03	.17	74LS169 74LS173
741 504	-10	74LS174 74LS175 74LS181
74LS05 74LS08	-9.88	74L8175
74LS08	.18 .18 .22 .22 .26 .27 .22 .22 .23 .25 .17 .18 .26 .26 .27 .27 .28 .26 .27 .27 .27 .28 .28 .28 .28 .28 .28 .28 .28 .28 .28	74LS181 74LS192
74L\$09 74L\$10	-16	7418192
741.511 741.512 741.513 741.514 741.515 741.520 741.522 741.527 741.520 741.530 741.530 741.532 741.533 741.533	.22	74LS193 74LS194 74LS195
74L512	-27	74L\$195
741513	.26	7-12739 7-12796 7-1279
74L\$15	26	7418221
74LS20	.17	74LS240
741521	-22	74L8241
741527	.23	7415242
74L828	.26	74LS244
74L530	117	74LS245
741832	-18	7415251
74L827	.26	74LS254
74L538	26	74LS257
74LS38 74LS42 74LS47 74LS48 74LS61	39	74L\$258
741547	.79	7415259
741.551	-12	741.8268
741573	-29	74LS273
74L574	24	74L\$278
746575	29	74LS280
74L583	41	741.5290
741591 741573 741574 741575 741583 741583 741585	.17 .28 .24 .25 .29 .49 .49 .22 .39	74LS293
74L\$86	22	74LS299
74L590 74L592	49	7418322
74LS93 74LS95	49 39	7415364
74LS95		7418369
74LS107 74LS107 74LS109 74LS112 74LS122 74LS123 74LS124	34 36 .29	74LS367
7415112	.29	7415368
7415122	.45	74LS374
74LS123	49	7418375
74LB124 74LB125	2.75	74L8377
74LS126	2.75 .39 .39 .39 .49	744.5390
74L5132	39	74LS393
74LS126 74LS132 74LS133 74LS136 74LS138 74LS139	49	74LS941
7418136	39 39 39 39 99 39 39 39	7415624
74LB139	.39	741 5645
74LS145 74LS147 74LS148 74LS151 74LS153	99	74L5669
74LS147	.92	74L5670
7418148	39	741.5482
74L5153	.39	74LS684
74L\$154	1.69	74L5688
74LS153 74LS154 74LS155 74LS156 74LS156 74LS161 74LS161 74LS162 74LS162	.23	7418260 7418273 7418273 7418273 7418283 7418293 7418293 7418393 7418384 7418384 7418384 7418384 7418377 7418377 7418377 7418377 7418377 7418377 7418377 7418377 7418377 7418377 7418377 7418377 7418377 7418377 7418377 7418845 741885 7
7415157	49	811595
74L\$158	19	211597
74L\$180	.29	#1L598
7415161	39	25LS2521
7415162	35 39 .29 39 49	Z4L52049
74L\$184	49	261.832

44.9	1 23
32.0	1.95
CRYS	TAL
OSCILLI	ATORS
1.0MHz	5 95
1.8432	5 95
2.0	E 65

1.8432	5 95
2.0	5 95
2.4576	8,91
2.5	4.95
4.0	4.55
5 0688	4.91
6.0	4.95
8.144	4.95
8.0	4.95
10,8	4.91
12.0	4.95
12,480	4.95
15.0	4.91
16.0	4.91
18 432	4.91
20 0	4.95
26.0	4.95

MISC	
IMS99531	9.95
TM\$99532	19.95
ULN2003	7.95
3341 MC3470	1.95
MC3480 MC3487	8 95
11090	19 95
2513-001 JP	
AY5-3600 PR	G 11.95

3.70 3.70 3.70

74LS00		
74L500	.16	74LS165
74LS01	.18	74LS166
74LS02	.17	7415169
74LS03	-18	74LS173
74LS04	-10	74L5174
741505	-18	74L8175
74LS08	-18	7415191
74L\$09	-18	74L\$192
74LS10	.16	7415193
741.511	.22	7415154
74L\$12	.22	7415195
74LS13	.26	7415196
74L514	39	7418187
74L\$15	26	7418221
74LS20	.17	74LS240
74LS21	.22	7418241
74LS22	22	74LS242
74L527	.23	7415243
74L828	26	741.5244
74L530	.17	74LS245

1 OMHHS	3.33
1 8432	5 95
2 0	5 95
2.4576	8.95
2.5	4 95
4.0	4.95
5 0688	4.95
6.0	4.95
8.144 8.0	4.95
1.0	4 95
10,8	4.95
12.0	4.95
12,480	4 95
15.0	4.95
16.0	4.95
18 432	4.95
200	4.95
26.0	495

PM's
9.95
19.95
.73
7.95
4.55
1.95
8 95
2 95
19 95
P 6.95

# HIGH SPEED CMOS

A new ramily or high speed CMOS logic feetures the speed of low power Schottis, (fine hysical ga-propagation datay), combined with the advantages of

CMOS: very low power consumption sweamity, and improved dulput drive	enthinator utilities
74HC00	

		logic levels and a	arty voteral
for mov. all CA	<b>HOS deeigne</b>		
74HC00	.59	74HC148	1.19
74HC02	59	74HC181	89
74 HC04	.59	74HC154	2.49
74 HC08	59	74HC197	49
74HC10	.59	74HC158	.95
74HC14	.79	74HC153	1.15
74HC20	.59	74HC175	99
74HC27	59	74HC240	1 89
74HC30	-59	74HC244	1.89
74HC32	49	74HC245	1.99
74HC51	59	74HC257	.86
74HC74	.76	74HC255	1.39
74HC85	1 35	74×C273	1,89
74HC86	69	74HC299	4 99
74HC93	1.19	74HC368	99
74HC107	.79	74HC373	2.29
74HC109	.79	74HC374	2.29
74HC118	.79	74HC390	1,39
74HC125	1,19	74HC393	1 39
74HC132	1.19	74HC4017	1 99
74HC133	69	74HC4020	1.39
74HC138	99	74HC4049	.89
74HC139	99	74 HC4050	.89

## **74HCIOO**

74110100			
74HCTI Des	ect. deop in	replacements for I	LS TTL
		7468 in the same	
74HCT00	69	74MCT166	3 05
74HCT02	-69	74HCT:74	1.09
74HCT04	69	74HCT193	1.29
74HCT08	69	74HCT194	1.19
74HCT10	69	74HCT240	2.19
74HCT11	.69	74HCT241	2.19
74HCT27	69	74HCT244	2.19
74HCT30	59	74HC7245	2.19
74HCT32	.79	74HCT257	.98
74HCT74	.86	74HCT259	1.59
74HCT75	95	74HCT273	2.09
74HCT13B	1.19	74HCT367	1.09
74HCT139	1,16	74HCT373	2.49
74HCT154	2,96	74HCT374	2.49
74HCT157	.99	74HCT393	1.00
74HCT158	.29	74HCT4017	2.19
74HCT181	1.29	74HCT4040	1.59
74HCT184	1,39	74HCT4060	1.49

/4FI	JU
74874	.79
74786	.99

74F 00	69	74874 .79	747251 1.69
74F02	99	74F86 .99	74F253 1 69
74F04	.79	74F136 1.69	74F257 1.00
74508	.69	74F139 1.89	74F2BD 1.79
74F10	69	74F157 1.69	745283 3.65
74F32	69	74F240 3.29	78F373 4 29
74584	59	745244 3.20	745374 4.29

VISIT OUR RETAIL STORE LOCATED AT 1256 SOUTH BASCOM AVENUE IN SAN JOSE

# **Microdevices**

1224 S. Bascom Avenue, San Jose, CA 95128 Toll Free 800-538-5000 • (408) 995-5430 

HOURS: M-W-F, 9-6 PLEASE USE YOUR CUSTOMER NUMBER WHEN ORDERING

TU-TH. 9-9

**SAT. 9-5** 

1.9

THE JOR MICRODEVICES LOGO IS A REGISTERED TRADEMARK OF JOR MICRODEVICES, JOR INSTRUMENTS AND JOR MICRODEVICES ARE TRADEMARKS OF JOR MICRODEVICES.

IBM IS A TRADEMARK OF INTERNATIONAL BUSINESS MACHINES. APPLE IS A TRADEMARK OF APPLE COMPUTER.

100

# HARD DISK SYSTEM

	_					1	
	CM	10\$			7400/	9000	
4001	.19	14413	4.95	7400	.19	74147	2.49
4011	.19	14433	14.95	7402	.19	74148	1.20
4012	.25	4503	.48	7404	.19	74150	1 35
4013	.35	4511	-35	7406	.29	74181	55
4019	.20	4516	.79	7407	.20	74153	.8-5
4018	.28	4516	.65	7408	.24	74154	1,40
4017	.49	4522	.79	7410	.18	74155	.75
4018	.65	4526	.79	7411	25	74167	1.66
4020	.58	4527	1.95	7414	.49	74159	1.66
4021	.51	4528	.79	7416	25	74161	.60
4024	.49	4528	2 95	7417	25	74163	.89
4025	.20	4532	1.96	7420	.19	74164	85
4027	.65	4538	.95	7423	-20	74105	.85
4026	4.9	4541 4553	1.29	7432	.15	74166	1.00
4040	.63	4565	720	7436	29	74177	.75
4041	.75		12.95	7442	42	74178	1.18
4042	4.9	74C00	29	7445	- 69	74181	2.24
4041	.85	74C14	5.0	7447	32	74182	.79
4044	69	74C74	55	7470	35	74184	2.00
4045	1.98	74063	1.88	7473	34	74191	1.18
4046	.02	74C85	1.49	74.74	33	74192	.79
4047	.00	74095	99	7475	45	74194	25
4049	28	74C190	9.75	7476	35	74196	.73
4050	.28	74C151	2.28	7483	50	74197	.75
4051	.69	740181	95	7486	59	74199	1.35
4052	.69	74C161	.00	7466	-36	74221	1.36
4053	-69	74C164	1.30	7489	2.16	74246	1.35
4056	2.19	74C192	1.49	7490	39	74247	1.25
4060	.09	74C183	1.49	7492	.60	74248	1.00
4066	.20	74C221	2.49	7493	-36	74249	1.95
4069	.15	74C240	1.68	7495	55	74251	.75
4076	.59	740244	1.89	7497	2.75	74265	1.35
4077	.29	740374	1.99	74100	2.29	74273	1.95
4081	-22		10.95	74121	-29	74278	3.11
4085	.79	740911	8.95	74123	.49	74367	65
4066	.89		12.95	74125	45	74368	65
4093	2.49	740922	4.40	74161	9.72	9348	3.95
14411	9.95	74C923 74C926	4.95 7.80	74143 74144	2.95	9602	1 50
14412	5.96	90C97	25	74145	40	96502	1.95
19412	0.00	ev. 37	30	74145	.00	70302	1.95

4	•••			
		743	tnn	
			700	
	74500	.29	743163	1.20
	74502	-25	748168	3.95
	74503	.29	74\$174	.79
ш	74 804	.20	748175	.75
ш	74505	.20	745188	1.95
	74508	-36	745199	1.95
	74810	.20	748195	1.49
н	74518	.49	748196	2.49
	74\$30	-20	748157	2 55
	74832	35	745226	3.59
	74537	.69	745240	1.49
	74838	.09	748241	1.49
	74874	49	748244	1.49
	74885	35	748257	79
	74586	35	745253	.79
	748112	50	748258	95
	748124	2.75	748280	1.95
	745138	.79	746217	1.69
	745140	84	745300	1 65
	748181	-79	743299	2.96
	745153	.79	748373	1.85
	748167	.79	746274	1.69
	74\$168	1.29	748471	4.95
17	748161	1,29	748571	2.95

/43 10	-20	748195	1.49
74518	.49		2.49
74\$30	.20	748157	2 55
74832	35	745226	3.59
74537	.69	745240	1.49
74138	.09	748241	1.49
74574	49	748244	1.49
74585	35	748257	79
74586	35	745253	.79
748112	50	748268	95
748124	2.75	748280	1.95
745138	.79	748287	1 69
745140	84	748300	1.65
	.79	745299	
745151			2.96
745153	.79	748373	1 45
748167	.79	746274	1.69
748168	.96	748471	4.95
748161	1.29	743571	2.95
			_
-	100	-	-
DATA	auu	INTERF	AUL
A D C O E O		8126	1.29
KINDARA	4 2 4 0	HT26	9 206

ADC0809 4 49 0795 ADC0814 1495 8796 ADC0817 9 95 8797 ADC0807 449 098131 PAC0806 449 098131 PAC0806 195 DPESON DAC0806 271 058835 DAC1020 829 058837 MC140918 2 95 058837

	REE	ULA	IBE Tors	
		-220 (		
	7808T 7812T	49	7905T 7908T 7913T	.68 .59
١		/89 O-3 C/	791 ST	.58
ı	7805K 1.	50	7905K 7912K	1.49
١		0.93 C		
١			79105 79112	1.49
ı	OTHER			
1	LM323K	Adl SA	TO-3	3.95
١	78H05K 78H12K	BV 5A	TO-3	7.95
J	78P05K			
	IC SOC	HETE		
			1 33	100-
		iT T	-11	.10
	16 PIN 1	T	.12	.10
	20 PIN S	T	.15	.13
		it it	.15	.12
		kT .	.20	.15
		T T	1.95	.22
	ST.	SOLDI	RTAIL	1.49
		MAY MAY	.51	52
	16 PIN 1	WW	.69	.68
		NW NW	1.09	90
	22 PIN 1	N/W	1.28	1.20
	24 PIN 9	WW	1.49	1 35
	40 PIN 1	WW	1.99	1 30
		A WIRE		CALL
	24 PIN 2	MF	5 95	CALL
	40 PIN 2		9.95	CALL
	15 (21 RO (2)	F. TEXT		CE.
	12.4 44.72 31	440.00	OUT PURP	12.49

LINEAR						
L066	.99	LM733	.96			
1071	.00	LM741	.29			
L072	1.09	LN1747	.69			
L074	1.95	LN1748	59			
L081	.89	MC1330	1.53			
L082	.99	MC1350	1.19			
L084	1.49	MC1372	6.96			
M301	34	LM1414	1.89			
M309K	1.25	LM1458	49			
M311	.99	LM14EB	.48			
M311H	-89	LM1489	.48			
M317K	3.49	LM1496	8.6			
M317T M318	.96	LM1912	8.76			
M31B	1.49	LM1889	1.95			
M319	1.29	ULN2003	.79			
M320 se	67900	KR2208	3.95			
M322	1.95	XR2211 XR2240				
M323K M324	4.79	MP02907				
M331	3.95	LM2917				
M334	1.18	CA3046	1.96			
M335	1.79	CA3081	.99			
M338	1.75	CA3062	.99			
M337K	3.95	CA3066	.80			
A4338W	6.35	CA3089	1,96			
M339	59	CA3130E	33			
M339 M340 to	<b>97800</b>	CA3148	1.20			
MISOT	4.60	CA3160	1.18			
£353	89	MC3470	1.95			
F 356	39	MC3480	8.95			
F357	all all.	MC3487	2.95			
M358	59	LM3900	48			
M380	.89	LM3909	.98			
M3E3	1 95	LM3911	2.25			
M386	.89	LM3914	2.39			
M393	.45	MC4024	3.49			
M394H	5.96	MC4044	3.99			
1,494	4.20	MC4136	1.28			
L497	3.25	RC4556	.44			
E555	.29	LM13600	1.49			
E556	.49	75107	1.48			
E558	1.20	79110	1.95			
E564	1.95	75150	1.95			
M565 M566	1.49	75154	1.95			
M567	.79	79188	1 75			
(E570	2 95	75189 75451	39			
E590	2,50	75452	.39			
1E592	36	76483	.39			
M710	.75	75477	1.29			
M723	.49	75492	.79			
		TO-3, T. TO-				
* 1 - 1 - A	-MID, N					

EDGECAR	D COMM	FCTORS

100	LVN	NO OOM	ura.	OILO
100 P	IN ST	5 100	.125	3.95
100 p	IN WY	Y 8-100	.125	4.35
52 P	IN 87		.100	1.95
50 P	IN ST	APPLE	.100	2.95
44 P	IN ST	STO	.156	1 95
44 P	IN W	Y STD	.156	4.95

# 36 PIN CENTRONICS

001	MALE	
IDCEN36	RIBBON CABLE	6.95
CEN36	SOLDER CUP	4.95
	FEMALE	
(DCEN36/F	RIBBON CABLE	7.95
CEN36PC	RT ANGLE PC MOUNT	4.95

INTER	SIL
CL7106	9 95
CL7107	12 95
CL7660	Z 95
CLB03B	4 95
CM7207A	5 95
commence de la constante	20 000

ICM7208		15 5	8	(21 NO INSERTIO		
		(CC1)				
10	40	TITE .	717	FUTERIT		
69	2.49			10716		

0000000000000

# DIODES/OPTO/TRANSISTORS

1N751	.25	4N26	.69
1N759	.25	4N27	48
1N4148	25/1 00	4N28	.69
1N4004	10/1.00	41933	.94
1N5402	25	4N37	1.18
KEPQ4	.55	MCT-2	59
KBU\$A	.95	MCT-6	1.29
MDA990 2	35	THL-111	33
M2222	.25	2N3906	.10
PN2222	.10	2N4401	.25
2N2905	.50	2N4402	-25
2N2907	-25	2N 4403	25
2N3055	.76	2N6045	1.25
2N3904	i10	T(P21	49


	DIP C	DNN	ECT	DAS						
		1		-	-00	HITAG	TS			
DESCRIPTION	DRDERWY	8	14	10	18	20	22	24	28	40
NIGH HELIABILITY TOOLED ET IC SOCKETS	AUGATEEST	.62	76	.89	1.09	1.29	1 36	1.49	1.69	2.49
WAY IC SOCKETS	AUGATHEWW	1.30	1.80	2.10	2.40	2.50	2.90	3.15	3.70	5 40
COMPONENT CARRIES (DIP HEADERS)	КСик	49	.55	,00	.99	.99	.19	.99	1.09	1 49
RIBOON CABLE DIP PLUGS (IDC)	IDPxx		.99	.96		F= 1		1-75		2.96


ORDERING	INSTAUC	TIONS	SE E	D-SUBMINIA	TURE	BELOW
			_			

DESCRIPTION		ORDER BY			CONT	FACTE		
		ONDENBY	9 18		19	25	37	60
	MALE	DBaxP	.02	90	1.26	1.20	1.80	3,48
SOLDER CUP	FEMALE	0-BaxS	.96	1.15	1.50	1.60	2.38	8,32
RIGHT ANGLE PC SOLDER	MALE	DBxxPR	1.20	1.49		1.96	2.65	
	PEMALE	DBux\$R	1.28	1.66		2.00	2.79	
**********	MALE	DBaxPWW	1.69	2.68	-	3.89	540	
WIRE WRAP	FEMALE	DEXAPMRI	2.76	427	- 1-	5.54	9.96	444
IOC	MALE	(Olian)	2.70	2.96		3.96	9.70	
RIBBON CABLE	FEMALE	(Disass	2.92	3.20		4.33	9,76	-44
	METAL	REDODHIK	T.25	1.25	1.30	1.30	11.1	
H000\$	GREY	НОООка	.05	-86		65	.75	96

MARKED "IT OF THE "DROER BY PART HUMBER USTED EXAMPLE A 15 PIN RIGHT ANGLE MALE PC SOLDER WOULD BE DB15PA

**MOUNTING HARDWARE \$1.00** 



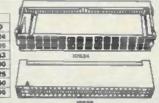


				CONTACTS				
DESCRIPTION	ORDER WY	10	20	26	34	40	50	
SOLDER HEADER	1DHest	.82	1.28	1.68	2 20	2.58	3.24	
RIGHT ANGLE SOLDER HEADER	IDHex\$H	.05	1.36	1.76	231	2.72	(3.3)	
WW HEADER	(DHnaW	1.66	2.96	3.84	4.50	8.28	16.63	
RIGHT ANGLE WAT HEADED	IOHastWR	2.05	3.20	4.23	4.45	4.69	7.30	
RIBBON HEADER SOCKET	(DSax	.79	.99	T.39	1.59	1.99	2.2	
BIE BON HEADES	10Mins	Tav	\$.50	9.29	7.00	7.50	8.86	
RIBBON EDGE CARD	I IDEax	1.75	2.25	2.00	2.79	3.80	3.90	

SHOETING

BLOCKS

GOLD CONTACTS SPACED AT.1" CENTERS



Caddadadaaaaaaaaaaaa

# LED DISPLAYS

FND:357(369)	COM CATHODE	362"	1.26
FND 500(503)	COM CATHODE	.5"	1,49
FND.507(510)	COM ANODE	.55**	1.49
MAN-72	COM ANODE	.3"	.99
MAN:74	COM CATHODE	.3"	99
MAN-8940	COM CATHODE	-8"	1.99
TIL-313	COM CATHODE	.3"	.45
HP5082 7760	COM CATHODE	43"	1.29
Vtt.311	447 NEX W/LOGIC	.270-	9.95
MPS082.7340	4#7 HEX W/LOGIC	.290"	7.95

DIFFUSED	LEDS	1-99	100.UP
JUMBO RED	T1%	.10	.09
JUMBO GREEN	T134	114	.12
JUMBO YELLOW	T1%	.14	.12
MOUNTING HOW	T1%	.10	.09
MINI RED	T1	.10	09

**SWITCHES** 

DIP SWITCHES

RIBBON CABLE

10"

2.50

4.00

8.40

7.50

3.20

7 POSITION 8 POSITION 10 POSITION

SHRIGLE COLOR COLOR CODED

48

80

.78

1.07 9,35

1.20

1.50 13.25

SPDT MINITOGGLE ON ON DPDT MINITOGGLE ON ON DPDT MINITOGGLE ON CFF.ON SPBT MUNIP PUSHBUTTON N C. SPST TOGGLE ON OFF. ON CFF. ON OFF. DCD OUTPUT TO POSITION 4 PM DIP

.29

45

44

.61

.72

4 POSITION 5 POSITION 6 POSITION

CONTACTS

10

16

20

28 28

34

40

# INC CONNECTORS

ORDE
10Hz
IDHE
(Ditte
10Ha
IDSA
1096x
1000

HARD TO FIND

SNAPABLE" HEADERS

CAN GE SNAPPED APART TO MARE ANY SIZE HEAGER. ALL WITH 1" CENTERS

STRAIGHT LEAD RIGHT ANGLE STRAIGHT LEAD RIGHT ANGLE

I feel compelled to commend you and your people for the pleasant, polite, willingness to help and professional attitude you have displayed. In these times it is indeed refreshing to deal with a company whome staff consists of people of this caliber. By friends and asweetates will most certainly be doing business with you again.

# Dear Mr. Rose:

Sincerely, Nicholas Chabra

# 5/\$1.00 CALL FOR VOLUME QUOTES © COPYRIGHT 1986 JDR MICRODEVICES

101

95 1.28

TO"

2.79

8.40

5.50

8.05

7.15

T1.00

# BARGAIN HUMTERS CORNER

# ENHANCED GRAPHISS ADAPTOR

- COMPATIBLE W. A. COLOR GRAPHICS AD MONOCHROME A AS COLOR GRAPHICS AD MONOCHROME A AS COLOR GRAPHICS AD MONOCHROME AS COLORES WITH 25 COLOR COLORES WITH 25 COLORES WORKS WITH ST. WORKD OR EACH TYPE RIGH MO TIPRS

  \*\*LIGHT PEN TO THE COLOR COL

MOW DNLY \$259.95

BOTH FOR

# **EGA NIONLLOR**

FULL ONE YEAR WHA

- MESOLUTION

  440 x 200 540 ms

  31mm DOT 2541

  16 COLORS OF TOTAL

  TEXT \$WITCH GRAD

SPECIALS END 12/31/86

# PABE WIRE WRAP WIRE PRECUT ASSORTMENT

IN ASSORTED COLORS \$27.50 100es: 5.5", 6.0", 6.5", 7.8" 250es: 2.5", 4.5", 5.0" 500es: 3.0", 3.5", 4.0"

## SPOOLS

100 feet 64 30 250 feet \$7.25 500 feet 913-25 1000 feet \$21.95

Please specify color Blue, Black, Yellow or Red

# **EMI FILTER**

- MANUFACTURED BY CORCOM

# LOW COST FITS LC-HP BELOW 6 AMP 120/240 VOLT

# **6 FOOT LINE COROS**

LC-2 Z CONDUCTOR LC-3 3 CONDUCTOR LC-NP 3 CONDUCTOR W STD FEMALE SOCRET 39 1.49

# MUFFIN FANS

3.15"	sa	ROTADN	14.95
3.63"	50	ETRI	14.95
3,187	\$a	MASUSHITA	16 95

\$34.95

.69

59

1.09

.99

100 PCS same value .02 1000 PCS same value .015

9 RESISTOR 7 RESISTOR

**8 RESISTOR** 

15 RESISTOR

13 RESISTOR

# **WIRE WRAP PROTOTYPE CAROS** FR-4 EPOXY GLASS LAMINATE WITH GOLD-PLATED EDGE-CARD FINGERS



IBM

BOTH CARDS HAVE SILK SCREENED LEGENDS AND INCLUDES MOUNTING BRACKET

IBM PR1 WITH -5V AND GROUND PLANE .... 827,95 IBM PR2 AS ABOVE WITH DECODING LAYOUT \$28.95

## S-100

	3 100
100.1	BARE - NO FOIL PADS
100-2	HORIZONTAL BUS 923.80
100-3	VERTICAL BUS
100-4	SINGLE FOIL PAGS PER HOLE \$22.70

## APPI F

P500 1	BARE - NO FOIL PADS	6
P500.3	HORIZONTAL BUS	Š
P500 4	SINGLE FOIL PADS PER MOLE 421 80	)
7060 45	FOR APPLE II AUX SLOT \$30.00	)

# SOCKET-WRAP I.O.™

SUPS OVER WIRE WRAP PINS
 IDENTIFIES PIN NUMBERS ON WRAP

	OF BOARD WRITE ON PLA	STIC SUCH	ASIC
PINS	PARTH	PCR OF	PRICE
	IDWRAP 08	10	1.95
14	IDWRAP 14	19	1.95
16	IDWRAP 16	10	1.95
18	IDWRAP 18		1.96
20	IDWRAP 20		1.95
22	IDWRAP 22		1.95
24	IDWRAP 24	5	1.95
740	I PHARM A R 24		4.64

28 IDWRAP 29 \$ 1.95
40 IDWRAP 40 \$ 1.95
PLEASE ORDER BY NUMBER OF
PACKAGES PCK OF)

CAPACITORS

TANTALUM

OISC 680 .00 1µ/ 05 0022 05 .006 01 05 .02 .006 05 .006 .1 05 .01 05 .1

MONOLITHIC 50V .14 .14 50V .15 .47/

ELECTROLYTIC

50V 50V 50V 50V 50V 50V 12V 50V 05 .06 .06 .07 .07 .07 .10

AXIAL

50V 35V

25V 50V 15V 16V 16V

.14 .16 .14 .20 .25 .30 .50 50V

15V 35 16V .70 16V .80 15V 1.35 35V 40

22

1µ4 2.2 4.7 10 47

100 220 470

2200 4700

25V 35V 50V 50V 38V 16V 35V 25V

50V .15 50V .15 35V .15 16V .18 35V 20 25V .30 16V 70 25V 1.45

CI-da-In G. 6.19 30 234 510 510 Um

ID WAAP 24

2 AMP

FRAME STYLE

TRANSFORMERS

5.95 7.95 10.95 7.95 12.4V AC CT 25 ZV AC CT 25 PIN O-SUB

GENOER CHANGERS \$7.95

1/4 WATT RESISTORS

5% CARSON FILM ALL STANDARD VALUES FROM 1 DHM TD 10 MEG. OHM
0 PCS some value 025 1000 PCS some value .02

RESISTOR NETWORKS

**OATARASE EPROM ERASER** 

ERASES 2 IN 10 MINUTES COMPACT-NO DRAWER THIN METAL SHUTTER

PREVENTS UV LIGHT

# SWITCHING POWER SUPPLIES

## PS-IBM \$69.95

. FOR IBM PC-XT COMPATIBLE . 135 WATTS

\$4.95

- 15V 15A -12V 4.2A PS IRM
- ONE VEAR WARRANTY

## P8-16M-150 \$79.95

- · FOR IBM PC-XT COMPATIBLE
- 12V @ 8.2A -5V @ 18A -12V @ 5A -5V @ 8A ONE YEAR WARRANTY

## PS-130 \$99.95

- 130 WATTS
- SWITCH ON REAR
- 90 DAY WARRANTY

## \$49.95 USE TO POWER APPLE TYPE

- SYSTEMS, 78.8 WATTS +8V @ 7A, +1ZV @ 3A -5V @ 5A, +1ZV @ 5A
- · APPLE POWER CONNECTOR

## PS-SPL200

- 15V @ 25A, 112V @ 3.6A -8V @ 1A, 12V @ 1A UL APPROVED

. ALUMINUM ENCLOSURE





# SPECIALS ON BYPASS CAPACITORS

01	M	CERA	MIC	DISC	۰
.01	11	MONO	LIT	HIC	
.1	M	CERAI	VIIC	DISC	

10 PIN 8 PIN

16 PIN 16 PIN

100/\$10.00 100/s12.50 .1 M MONOLITHIC

# BOOKS BY STEVE CIARCIA

BIULD YOUR OWN ZBO COMPUTER	115.96
CIRCUIT CELLAR VOL 1	917.95
CIRCUIT CELLAR VOL 2	918.95
CIRCUIT CELLAR VOL 3	918.95
CIRCUIT CELLAR VOL 4	918.95
CIRCUIT CELLAR VOL 8	919.96

FROM ELCOMP \$14.95
OVER 800 PACE® OF DATA SMEETS
ON THE MOST COMMONLY USED
ICS. INCLUDES TIL CMOB, 74L500,
MEMORY, CPUS. MPU SUPPORT,
AND MUCH MORE!

MICROCOMPUTER

HARDWARE HANDBOOK

# WISH SOLDERLESS BREADBOARDS

SIP DIP

DIP

PART	DIMENSIONS	DISTRIBUTION STHIP(S)	TIÉ POINTS	TERMINAL STR(P(S)	THE	BINDING POSTS	PRICE
WBU-D	.38 x 8.50"	1	100	***		110	2.96
WWU-T	1.38 ± 6.50"	***		1	630	ATT	6.95
WBU-204-3	3.94 ± 6.46"	1	100	2	1260	2	17.99
WBU-204	5.13 x 5.48"	4	400	2	1280	3	24.95
WBU-206	8.88 ± 9.06"	8	500	3	1890	4	29.96
WBU-208	8.25 x 8.45"	7	700	4	2520	4	39.96





NEW EDITION! 1986 IC MASTER THE INDUSTRY STANDARD \$129.95

# Visit our retail store located at 1256 S. Bascom Ave. In San Jose, (408) 947-8881

# *licrodevices*

110 Knowles Drive, Los Gatos, CA 95030

May Toll Free 800-538-5000 • (408) 866-6200 FAX (408) 378-8927 • Telex 171-110

PLEASE USE YOUR CUSTOMER NUMBER WHEN ORDERING TERASS Minimum order \$10,00. For shipping and handling lectude \$2,50 for UPS Ground and \$3,50 far UPS Are Orders over 1 to and toreign orders may require additional shipping charged - phoses contact our sales department by the amount. CA. Netderline must include againstate sales last, All merchandles its varianted ten 90 days unless offerniese sated. Proces are inclined by the properties of order to suppossible typ throp/aphical errors. We reserve the right to limit quantities and to substitute mentactures, All merchandles subject to print without notice.

© COPYRIGHT 1986 JOR MICRODEVICES

THE JOA MICRODEVICES LOGO IS A REGISTERED TRADEMARK OF JOR MICRODEVICES. JOR INSTRUMENTS AND JOA MICRODEVICES ARE TRADEMARIS OF JOR MICRODEVICES IBM IS A TRADEMARK OF INTERNATIONAL BUSINESS MACHINES APPLE IS A TRADEMARK OF APPLE COMPUTER.

DISK DRIVES FOR APPLE COMPUTERS

AP-150 \$99.95



- 1/2 MT, DIRECT DRIVE 100% APPLE COMPATIBLE SIX MONTH WARRANTY
- BAL-500 = \$129.95



- TEAC MECHANISM DIRECT DRIVE - 100% APPLE COMPATIRE - FULL ONE YEAR WARRANTY

**AP-135** \$129.95



- FULL HT SHUGART MECHANISM DIRECT REPLACEMENT FOR APPLE DISK II
- SIX MONTH WARRANTY

DOUBLE



- 3.5" ADD ON DISK DRIVE 100% MACINTOSH COMPATABLE DOUBLE SIDED BOOK BYTE STORAGE

AD-3C \$139.95



- 100's APPLE HC COMPATIBLE READY TO PLUC IN W SHIELDED CABLE & MOLDED 15 PIN CONNECTOR FAST, RELIABLE SLIMUNE DIRECT
- SIX MONTH WARRANTY

DISK DRIVE ACCESSORIES FDD CONTROLLER CARD 649 95

IIIC ADAPTOR CABLE 819.5
ADAPTS STANDARD APPLE DRIVES
FOR USE WITH APPLE INC 819.95

KB-1000

\$79.95

CASE WITH KEYBOARD FOR APPLE TYPE MOTHERBOARD USER DEFINEO FUNCTION KEYS
NUMERIC KEYPAD WITH
CURSOR CONTROL
CAPS LOCK - AUTO-REP



KEYBDARD-AP

\$49.95

REPLACEMENT FOR APPLE II LOCK KEY, AUTO-REPEAT ONE KEY ENTRY OF BASIC OR CP/M COMMANDS



## EXTENDER CARDS

FUITHOTH GWUDG					
IBM-PC	\$45.00				
IBM-AT	\$68.00				
APPLE II	\$45.00				
APPLE IIe	\$45.00				
MULTIBUS	\$86.00				

# APPLE COMPATIBLE INTERFACE CARDS

EPROM PROGRAMMER \$59.95



- DUPLICATE OR NUMB ANY STANDARD 2723 SERIES EPROM
- STANDARD 2/23 SERIES FROM
  EASY TO USE MERUL DRIVEN
  SOFTWARE IS INCLUDED
  MENU SECTION FOR 2716
  2732. 2732A. 2764 AND 27128
  MIGH SPEID WRITE ALGORITHM
  LED INDICATORS FOR ACTIVITY
  NO EXTERNAL POWER SUPPLY
  NEEDED
- YEAR WARRANTY

**16K RAMCARD** 



- FULL TWO YEAR WARRANT
- USE IN PLACE OF APPLE RADE PC CARD W/INSTRUCTIONS SAIGS

IC TEST CARD

\$99.95



- QUICKLY TESTS MANY COMMON
- ICI DISPLAYS PASS OR FAIL ONE YEAR WARRANTY TESTB: 4000 SERIES CIMOS. 7400, 74LS, 74L, 74H & 76S

300B MODEM \$49.95

FOR APPLE OR IBM INCLUDES ASCII PRO-EZ SOFTWARE



- FCC APPROVED BELL SYSTEMS 103 COMPATIBLE INCLUDES AC ADAPTOR AUTO DIAL
- DIRECT CONNECT
- CABLE FOR APPLE IIC 614.95

JDYSTICK CR-401 \$7.95

FOR ATARI 400, 800, 2600 VIC 20 B4 AND APPLE II+

DISKFILE

HOLDS 70 8%" DISKETTES



POWER STRIP



# 3-WAY SWITCH BOXES

- CONNECTS I PRINTERS TO ONE COMPUTER OR VICE VERSA ALL LINES SWITCHES NIGH QUALITY ROTARY SWITCH MOUNTED ON PCB
- GOLD CONTACTS STURDY METAL ENGLOSURE



SWITCH-3P CENTRONICS PARALLEL \$99.95 \$99.95 SWITCH-35 RSZ32 SERIAL

# **QUL PRINTER BUFFERS**

- FRIES COMPLITER FOR OTHER TASKS WHILE PRINTING LONG DOCUMENTS STANDALONE DESIGN, WORKS WITH A COMPUTER OR PRINTER
- ALL MODELS FEATURE PRINT PAUSE MEMORY CHECK, GRAPHICS CAPABILITY

SP120P PARALLEL \$139.95

HAR UPGRADABLE TO 256K LED INDICATOR SHOWS VOLUME OF DATA IN BUFFER

# SP120S R3232 SERIAL \$159.95

BAK UPGRADABLE TO 256K 6 SELECTBALE BAUD RATES, FROM 6008-19,2068

SP110P PARALLEL \$249.95

- BAK UPGRADABLE TO \$12K SPOOLS OUTPUT OF UP TO I COMPUTERS LED BARGRAPH DISPLAYS AMOUNT OF DATA IN BUFFER
- RESET FUNCTION CLEARS
  DATA IN BUFFER
  REPEAT FUNCTION CAN
  PRODUCE MULTIPLE
  COPIES OF A DOCUMENT



SP120

SP110

# NASHUA DISKETTES DEALS 5%" SOFT SECTOR DS/DD WITH HUB RINGS

69Cea 59Cea \$990 BOX OF LB

NASHUA DISKETTES WERE JUDGED TO HAVE THE HIGHEST POLISH AND RECORDED AMPLITUDE OF ANY DISKETTES TESTED ACCORDING TO "COMPARING FLOPPY DISKS", BYTE 9 84

# DISKETTES MASHIIA 516"

	MAGITUM 374	
N MD2D	DS/OD SOFT	19.90
N-MO2F NIMO2H	DS HD FOR AT	#34 95 #49 95
	MACHIIA 9"	

MASHUA O N.FD1 N.FD2D SS DO SOFT 0\$/00 50FT

MASHUA 3.5" 36" \$5/DD FOR MAC 032.95

VERBATIM 51/4" V MD1D SS/DD SOFT 623.95 V MD2D DS DD SOFT 829.85 V MD110D SS DD 10 SECTOR HARD 623.95

- STAND-ALONE OR RS-232 SERIAL OPERATION
- MENU SELECTABLE EPROM TYPES
  NO CONFIGURATION JUMPERS
- PROGRAMS ALL SV 27XXX EPROMS FROM 2716 TO 27512
- READ, COPY OR VERIFY EPROM
- UPLOAD/DOWNLOAD INTEL MEX FILES PROGRAMMER DRIVER USER MODIFIABLE

KIT INCLUDES PCB AND ALL COMPONENTS EXCEPT CASE AND POWER SUPPLY

# 51/4" FLOPPY DISK ORIVES

TEAC FD-888 % HT DE-DD FOR BMI 8109, 95
TEAC FD-88F % HT DE-DLAD FOR BMI 8124.95
TEAC FD-86F % HT DE-DLAD FOR BMI AT) 8184.95
TANDON THISO-2 DS-DD FOR BMI 9130, 91300, 91300, 91300, 91300, 91300, 91300, 91300, 91300, 91300, 9130 MP1-862 DS/DD FOR MA QUME QT-142 Y HT DS/DD FOR MA

# B" FLOPPY DISK DRIVES

FD 100-8 35/00 dA/801 50LIM FD 200-8 DE/DD (SA/851# 50LIM)

# DISK DRIVE ACCESSORIES

TEAC SPECIFICATION MANUAL TEAC MAINTENANCE MANUAL MAT MOUNTING HARDWARE MOUNTING HALLS FOR 16M AT "Y" POWER CABLE FOR 5'-" FOD 5'4" FDD POWER CONNECTORS 62.95 64.96 62.95 61.15





TEAC ED AS

TANDON TM 100.2

# DISK DRIVE ENCLOSURES

CAB-APPLE TY \$74.95

CAB-1FHS

CAB-2245 CABINET W. POWED S

CAB-25VB IS-ZATE VERTICAL \$209.95 DUAL SLIMLINE 8" GASMET W/POWER SUPPLY

CAB-ZFHB DUAL FULL HT 8" CABINET W/ FOWER SUPPLY



# TEST EQUIPMENT FROM JOR INSTRUMENTS

DIGITAL MULTIMETER PEN DPM-1000

AUTO RANGING, POLARITY AND DECIMAL!

LARGE 3.5 DIGIT

DATA HOLD SWITCH FREEZES READING FAST, AUDIBLE CON-LOW BATTERY

OVERLOAD PROTECTION 20MHz DUAL TRACE DSCILLDSCOPE

\$389.00

**MODEL 2000** 

35MHz DUAL TRACE DSCILLDSCOPE MDDEL 3500 \$549.00 FOR MORE INFORMATION ON THE OSCILLOSCOPES, CALL US FOR FREE PRODUCT BRIEFS.

**CALL FOR VOLUME QUOTES** © COPYRIGHT 1986 JDR MICRODEVICES

N 3 555

DECEMBER 1986

# EAGATE ST-225 20 MB HA


INCLUDES HARD DISK CONT-ROLLER, CABLES AND IN-STRUCTIONS ALL DRIVES ARE PRE-TESTED AND COME WITH A ONE YEAR WARRANTY.

# XT COMPATIBLE

- 4.77 MHz 5088 CPU, OPTIONAL 5087 CO PROCESSOR 6 8 XPAMNION \$1078 OK RAM INSTALLED, EXPANDABLE TO 4400 ON BOARD MEMORY ALL ICS SOCKETED. HIGHEST QUALITY OF BOARD ACCEPTS 2764 OR 27128 ROMS

PRO-BIOS

\$19.95



# IBM COMPATIBLE INTERFACE CARDS

MULTI I/O FLOPPY CARD

\$89.95

PERFECT FOR THE 640K MOTHERBOARD

- \* 2 DRIVE FLOPPY DISK CONTROLLER 1 RSZJZ SERIAL PORT, OFTIONAL 2nd SERIAL PORT

- SERIAL PORT
  PARALLEL PRINTER PORT
  GAME PORT
  CLDCR.VCALLENDAR
  SOFTWARE CLOCK UTILITIES,
  RAMDISH, SPOOLER
  OPTIONAL SERIAL PORT \$15.95

# MULTIFUNCTION CARD

\$84.95



# COLOR BRAPHICS ADAPTOR

\$69.95



- FULLY COMPATIBLE WITH IBM COLOR CARD

  - 4 IBM COLON LAND
    4 VIDEO INTERFACES: RGB.
    COMPOSITE COLOR, HI RES
    COMPOSITE MONOCHROME.
    CONNECTOR FOR PF MODULATOR
    COLOR GRAPHICS MODE: 320 ± 200
    MONO GRAPHICS MODE: 440 ± 200
    LEGNT PEN INTERFACE

# MONOCHROME GRAPHICS CARD

\$89.95

FULLY COMPATIBLE WIIBM MONOCHROME ADAPTOR & HERCULES GRAPHICS



- LOTUS COMPATIBLE TEXT MODE: 80 x 25
- QRAPHICS MODE 728 x 348 PARALLEL PRINTER INTERFACE OPTIONAL SERIAL PORT 218 26

# MONOCHROME ADAPTOR

\$49.95

ANOTHER FANTASTIC VALUE FROM JDRI
+ 18M COMPATIBLE TIL QUITPUT - 720 x 350 PIXEL DIPLAY
PLEASE NOTE THIS CARG WILL NOT BUN LOTUS GRAPHICS AND DOES NOT INCLUDE A
PARALLEL PORT

# FLOPPY DISK DRIVE ADAPTOR

\$34.95



- \*INTERFACES UP TO 4 STANDARD FDD= TO IBM PC OR COMPATIBLES INCLUGES CABLE FOR TWO INTERNAL DRIVES STANDARD DB37 FOR EXTERNAL DRIVES
- DRIVES
   RUNS QUAD DE NSITY DRIVES
  WHEN USED WITH JFORMAT

# 1200 BAUD MODEMS

MAYES COMPATIBLE, AUTO-DIAL AUTO-ANSWER AUTO RE-DIAL ON BUSY. POWER-UP SELF TEST, FULL ONE YEAR WARRANTY

MODEL 1200B\* TO INCH GARD

\$169.95

# MODEL 1200H\* - INTERNAL DESIGN - EXTERNAL DESIGN - WITH POWER SUPPLY - WITH POWER SUPPLY - LED STATUS INDICATORS

169.95 \$149.95 \$169.95 FOR IBM, INCLUDES PC TALK HI COMMUNICATIONS SOFTWARE

# SAKATA COMPOSITE COLOR

- TOP RATEO FOR APPL
- COMPOSITE
- RESOLUTION 280H 3 INTERNAL AUDIO AMP DNE YEAR WARRANTY

\$169.95



# CENTER SYSTEMS MONOCHROME MONOCHROME MODEL KLM-1217 - IBM COMPATRIE TR, IMPLIT 127 NON GUARE SCHEEN - P39 GREEN PHOSPHORUS - VERY HIGH RESOLUTION ZS MHL BANDYNOTH 1100 LINES RECHTER! AMMER YERJOR SIBLIS

AMBER YERSION SING US

\$99.95

# BUILD YOUR OWN 256X **XT COMPATIBLE SYSTEM**

LUXOR HI-RES HOB MONITOR

MODEL 190-9528 ARCARE INFORCE
DIGITAL RGB IBM COMPATIBL
16" SCREEN
16 TRUE COLORS
25 BBW BANOWIDTH
RESOLUTION > 840 - 262

STORE DOT FITCH CABLE FOR 18M PC INCLUDED

\$299.95

CRT MONITORS FOR ALL

\$129.95 **XT MOTHERBOARD** PRO-BIOS \$19.95 256K RAM \$28.55 130 WATT POWER SUPPLY \$89.95 FLIP-TOP CASE \$39.95 DKM-2000 KEYBOARD \$59.95 \$78.95 1/2 NEIBHT QUME DRIVE FLOPPY DISK CONTROLLER \$34.95 MONOCHROME ADAPTOR \$49.95 MONOCHROME MONITOR \$99.95

> \$811.10 TOTAL:





· SHIELDED CABLE \$9.95

# IBM STYLE COMPUTER CASE

AN ATTRACTIVE STEEL CASE WITH A HINGED LID FITS THE POPULAR PC/XT COMPATIBLE MOTHERBOARDS

- SWITCH CUT-OUT ON SIDE FOR PC/XT ETYLE POWER SUPPLY CUT-OUT FOR B EXPANSION SLOYS ALL NARDWARE INCLUDED

\$39.95



## IBM COMPATIBLE KEYBOARDS \$79.95 DKM-2000 \$59,95 IBM-5151

- STOP STYLE REYDOAND
   FULLY IBM COMPATIBLE
  LED STATUS INDICATORS FOR CAPS &
  NUMBER LOCK
   83 KEY SAME LAYOUT AS
  (BM PC/XT KEYBOARD
- LIBERT HITTINI
- REPLACEMENT FOR KEYTRONICS KB-8181\*\*
   SEPARATE CURSON & NUMERIC
- KEYPAD CAPS LOCK & NUMBER LOCK INDICATORS IMPROVED KEYBOARD LAYOUT

# POWER SUPPLY



# **NOW ONLY \$69.95**

FOR IBM PC XT COMPATIBLE 135 WATTS -5V @ 15A, -1ZV @ 4.2A -5V @ 5A -12V @ .5A

150 WATT MODEL \$79.95

# DISK DRIVES **TANDON TM50-2** \$79.95

- . 1/2 HT DS/DD
- · IBM COMPATIBLE EXTREMELY QUIET!

TEAC FD-558 TEAC FD-55F \$109.95 \$124.95 D\$/DUAD D\$/ND TEAC FO-558 **QUME QT-142** MOUNTING HARDWARE AT/RAILS

\$154.85 \$78.85 \$2.85 \$4.85

1224 S. Bascom Avenue. San Jose, CA 95128

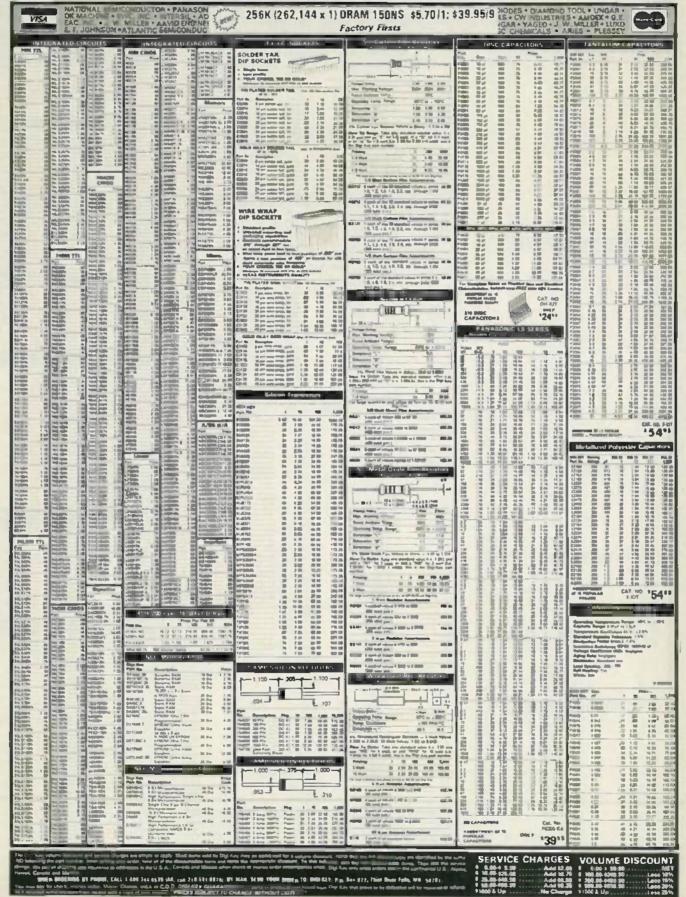
ICTOCLEVICES Toll Free 800-538-5000 • (408) 995-5430 • FAX (408) 275-8415 • Telex 171-110

RADIO-ELECTRONICS

www.americanradiohistory.comm



# 1-800-344-4539



CIRCLE 82 ON FREE INFORMATION CARD

DECEMBER 1986



# Mail-Order Electronics 415-592-8097

7400	COMMODORE CHIPS	SATELLITE TV
Part No.         1-9         19+         Part No.         1-9         10+           7400         29         19         7405         65         35           7402         29         19         7405         46         35	For VIC-20, C-64 and C-128 Personal Computers Personal Formation Price   Personal Computers Price   Pe	DESCRAMBLER CHIP The MM5321 is a TV camera eync generator delighted is mapply the basic sync functions for either color or mono
7404 35 25 7489 205 195 7405 39 29 7480 49 39	6507 8-Bit CPU 4.95 6551ACIA 3.29 65819ID 14.95 6507 8-Bit CPU 4.95 6551ACIA 3.29 825100PLA 13.95 6508 6701 Coop Cale 2.95 670	chrome 525 kna/60kg interlaced and camera video records applications. COLOR BURIST CATE & EVIC
7407	6510CPU 9.95 6567VIC-R 14.95 8721PLA 14.95 6525TPI 7.95 6569VIV 14.95 NOTE 828100 - U17 (C-04)	MM5321\$11.95
7410. 35 29 74125. 55 A6 7414. 40 39 74126. 78 A6 7416. 45 35 74143. 405 3.95	NEC V20 & V30 CHIPS	DIGITAL KER"
7417. #8 35 74150 1.36 1.25 7420 35 25 74154 1.35 1.25 7430 35 25 74156 1.50 1.49	Replace the 8086 or 8088 in Your IBM-PC and	DT1050 — Applications Teaching side, applicances ofocks, automotive, less communications, lenguage frontife tiers, etc. The OT 1060 as standard (#3/744 ii Eri kg encode
7432 39 29 74173 en 75 7436 39 29 74174 66 56 7442 86 45 74178 86 56	Part No. Increase its Speed by up to 40%! Price UPD70108D-5 (SMHz) V20 Chip (Replaces the 8088)	with 137 separate and useful words, 2 kines, and 6 galleres allenge durations. The words and tones have been assigned
74.45 79 69 74.176 00 89 74.46 89 79 74.181 195 185 74.47 90 79 74.181 208 195	UPD70108D-8 (8MHz) Y20 Chip (Replaces the 8088-2)	discrete addresses, meking it possible to output single word- or words concatenated into phrases or even sentences. The "voice" output of the DT 1050 is a """ intelligible male volce.
7449 205 195 74193 79 88 7472 75 65 74198 185 179	MICROPROCESSOR COMPONENTS	The DT1050 numbers of a Spenish Processor Chip. Link54 (6- (40-pin) and two (7) Spenish NOSEs spM6616455R1 am MM5216455R2 (24-pin) along with a Massar Word Bill and r
7473. 45 36 74221. 80 89 7474. 45 35 74273. 2.06 1.05 7475. 49 30 74365. 69 59	### Section Court   Section Co	recommended ephaseally they not an the application place Part No. Description Prior
7476 45 35 74367 80 80 74LS	CDP1802CE 495 6848 295 8243 225 2651-3 595 6850 1.49 8250A 549	DT1050 Number \$24.95
74LS00 29 19 74LS165 75 85 74LS02 29 19 74LS166 29 80	250-CTC 170 8000174 596 82514 120	DT1057*Expands the DT1050 veceturiny from 13: words to over 250 words. Includes two (2) ROMs and apact DT1057. \$11.95
74LS06 35 27 74LS173 59 49 74LS06 35 27 74LS174 40 30 74LS06 1,00 99 74LS175 49 30	26540 179 8031 296 6254-2 495 2654 135 80C3+8H 1485 6254-8 160	DT1057\$11.95
74LS07 . 1 08 98 74LS189 459 4.48 74LS08 . 28 16 74LS191 80 49 74LS10 29 19 74LS193 79 80	280A-PD 1.49 8080A 2.49 8272	Part No. Price Fart No. Price PE00000 12.95 721164 (TTLs
74LS14 49 30 74LS221 49 49 74LS27 36 8 74LS240 79 49 74LS243 79 69	2008 295 6085 6.96 8741 10.95 2808-CTC 349 6085-2 8.96 8748 7.96 2808-CTC 349 6087/8849 125.00 8749 9.96	FE02030. 12.95 7211MPL (Micro)7.46 7108EV/98. 49.95 7216G/P. 24.97
74LS12 30 30 74LS244 70 60 70 74LS42 60 70	0000/0000/00000 SER 0000 5.00 8755 1495 0000 5.00 8000 5.00 8000 5.00 8000 5.00 8000 5.00 8000 5.00 8000 5	7107CPL 1195 7107CPL 1195 7107CPL 498 7207APO 896 7207APO 896 7224PL 1290
74LS73 39 20 74LS273 88 30 74LS274 35 25 74LS279 40 30	6520	74 IC HI-SPE O CHOS
74LS75 29 29 74LS322 4.05 3.05 74LS75 56 45 74LS305 49 30 74LS65 59 49 74LS306 49 30	8652 8.49 6156 2.49 ADC0616 14.95 6651 3.29 8002 9.95 ADC0617 6.86 6600 1.75	784C02 28 744C21 9
74L586 25 25 74L5367 40 39 74L580 40 30 74L580 40 30 74L5368 40 30 74L5368 40 30 74L5368 40 30	6610. 125 8212 149 CAC1008 649 5621 129 8224 225 AY-3-1015D 496	74HC04. 29 74HC246. 37 74HC08. 39 74HC244. 37
74LS125 59 48 74LS374 76 69 74LS125 49 39 74LS393 89 79 74LS138 48 39 74LS590 505 888	6840 3.95 8228 2.49 AY-5-1013A 3.96 Part No. Function DYRAMIC REMS Price	74HC10 29 74HC253 8 74HC20 29 74HC253 8 74HC30 29 74HC259 8
74LS130	4118-15 16:384 x 1 (150ns)	74HC74 29 74HC373 39 74HC74 30 74HC373 37 74HC76 39 74HC374 31
74LS18746 35 74LS640 .100 69 74LS15845 36 74LS645 .100 99 74LS16350 49 74LS670 .100 99	4164-150 65.536 x 1 (150na) 1.18 4164-200 65.536 x 1 (200na) 95 71/45418-12 16.364 8.4 (120na) 4.25	74HC86 28 74HC86 21 74HC86 30 74HC86 111 74HC86 30 74HC86 31
74L5164 50 49 74L5666205 195	8118 16,364 x 1 (120ms). 89 41236-150 262,144 x 1 (150ms). 256 50484-15 65,536 x 4 (150ms) (4464) (41464). 4,95	74HC125 88 74HC1010 8 74HC125 89 74HC1046 8
74S04	2016-12 2046 x 8 (12016)	74HC138
74508 35 745196 249 74510 20 746308 1.40 74532 35 746244 1.40	2102 1024 x 1 (350ns)	74HC185. 1.19 74HC4514. 1.11 74HC183. 85 74HC4538
74874 45 748283 .79 74585 179 745287 149 74586 35 745288 149	2114N-L 1024±4 (480mi)LP 109 2114N-2 1024±4 (200mi) 106 2114N-2 1024±4 (200mi) 1.68	74C-CMOS
74S124. 295 74S373 1,48 74S174. 79 74S374 1,49 74S175. 79 74S374 1,49	21C14 1024 x 4 (200ns) (CMC6). 49 2149 1024 x 4 (45ns) 495 5101 255 x 4 (45ns) CMC6. 1,95	74C00. 29 74C174. 77 74C02 29 74C175. 77 74C04. 29 74C221. 1.46
74ALS	6116P-3 2048 x 8 (150ns) CMOS 189 6116LP-3 2048 x 8 (150ns) LP: CMOS 195	74C08 36 74C240 1.2 74C10 35 74C244 1.2 74C14 49 74C373 1.4
74ALS00	6264P-12 8192 x 8 (120ns) LP CMOS	74032 25 740374 L6 74074 59 740912 70 74086 139 740915 13
74ALS08 30 74ALS240 1.40 74ALS244 1.40	8264LP-15 8162 ± 8 (1501a) LP CA/OS . 3.75 851a 1024 x 4 (3501a) CA/OS (LPP0444C). 4.49 43250-18L 32,765 x 8 (1501a) Low Power. 24,95	74C85
74ALS30 30 74ALS373 169 74ALS32 30 74ALS374 180	1702A 256 x 8 (1,m)	74C184 2.96 74C923 3.9 74C173 1.88 74C925 5.9
74AL874 40 74ALS573 1.89	TARCONO A006 H B (AECoo) DEV 5.06	LINEAR
74F00. 38 74F138. 80 74F04. 36 74F157. 96	71/52716 2049±8 (450rm) 3 voltágai 9.96 2716 2048±8 (450rm) 3 voltágai 9.96 3.76	TL074CN 80 TL007ACN 2.6 TL084CN 99 NE540H (C540H) 2.8
74F08. 30 74F193 3.95 74F10. 30 74F240 1.30 74F32. 30 74F244. 1.30 74F74. 40 74F283. 80	2718-1 2048 x 8 (350ma) 2844, 4.95 27C16 2048 x B (450ma) 28V (CMOS) 6.49 2732 4096 x 8 (450ma) 3.95	TL084CN 38 NES4CH (CS4CH) 28 LAX307N 48 NES55V 2 2 LAX306K 7.25 XH_386 7 LAX511N 45 LAX558N 3 LAX517T 79 NES58N 3 LAX518T 39 LAX506N 39 LAX506N 39 LAX506N 39
74F74. 60 74F283. 90 74F86. 50 74F373. 1.30 74F138. 80 74F374. 1.30	2732A-20 4086±8 [200m±]21V. 4.25 2732A-25 4086±6 (250m±)21V. 3.98 2732A-45 4086±8 (450m±)21V. 3.75	LMS17T 79 NE558N 8 UAC18N 98 UA000N 9 LMS19N 90 UA007 8
CD-CMOS	27C32 4096 a 8 (450ns) 28V (28628) . 6.49 2764-20 8192 s 8 (200ns) 21V. 4.25 2764-25 8192 s 8 (250ns) 21V. 3.78	UNS19N 99 UNS57V 8 UNS200-6 136 NES9N 8 UNS207-5 59 UN741CN 2 UNS23K 3.96 UN74TCN 8
CD4001. 19 TCD40E1 25 CD4011 19 CD4082 25 CD4013 29 CD4093 35	2764-25 8192 x 6 (250m) 1289: 4.25 2764-45 8192 x 6 (450m) 21V: 3.49 2704 g 192 x 6 (450m) 21V (500m) 8.40	EM02414 39 MC1377P 49 EM038K 495 EM338K 39 EM1388P 88 EM338K 39 EM14989 3
CD4011 19 CD4082 25 CD4013 29 CD4083 35 CD4016 29 CD4094 99 CD4017 95 CD40168 2.49 CD4018 8 CD40168 2.49	27128-25 16.384 x 8 (250m) 128/2*V. 4.28 27128-25 16.384 x 8 (250m) 128/2*V. 4.98	UM340F5 129 UM1489N A UM340F12 139 UM1489N A
CD4020 90 CD4510 80 CD4024 40 CD4511 80	27 128-25 10,384 t B (250m) 128V 48 10 27 128-25 10,384 t B (250m) 128V 48 10 27 128-25 10,384 t B (250m) 128V 58 10 28	LAKS40T-12 40 LM1872N 29 LAKS40T-12 40 LM1872N 28
CD-6030 30 CD-6518 75 CD-4040 80 CD-6520 79	68764 6192 x 8 (350ns) 25V	LP347N2 1.78 00×20035
CD4017.   25   CD40163   2.46	748367 296 x 4 PROM C. 1.29 745471 296 x 8 PROM T.S. 4.66 826123 32 x 6 PROM T.S. 2.49	UP351N 30 XR2211 29 UP353N 48 XR2243 18 UP353N 5 XR2243 18
CD4051 28 CD4553 79 CD4052 39 CD4053 495 CD4059 39 CD4553 495 CD4059 39 CD4555 79 CD4050 65 CD4565 246 CD4566	LINE PROPILE (TIN) SECRETS WHEN WHAP SECRETS (00LD) LEVEL 03	UNDS6N 79 UND900N 40 UND96N 40 UND96
CD4080. 66 CD4566 2.49 CD4086 28 CD4572 (8AC14672) 38 CD4088 86		LMS46N4
CD4096 28 CD4572 8AC148729 38 CD4098 28 CD4581 38 CD4581 38 CD4570 27 CD4584 38 CD4071 25 CD4586 89 CD4072 25 MC14411 8.95 CD4076 85 MC14441 8.95 CD4076 85 MC14441 8.95	26 pin LP. 27 24 21 25 pin WW. 139 129 1.19	LM388N-3 90 NE9534 8
CD4076	40 ISO LP 20 20 20 40 pin W/W 1.00 1.00 1.50 — SOLBERTAN STANDARD (BOLD & THI) AND HEADEN PLUS SOCKETS ALSO AVAILABLE —	LM383N 39 75477 1.2 LM399H 2.95 76477 5.9

PARTIAL LISTING • OVER 4000 COMPONENTS AND ACCESSORIES IN STOCK! • CALL FOR QUANTITY DISCOUNTS

# Worldwide • Since 1974

**QUALITY COMPONENTS • COMPETITIVE PRICING** · PROMPT DELIVERY



# COMMODORE COMPATIBLE **ACCESSORIES**



Now Compatible With C-128! **RS232 Adapter** 

for VIC-20, C-64 and C-128

on USSASCIA allows commotion of standard metal RS232 rinkers, receivers, all. to year VIC-20, C-84 (excluding the 3646 Portubols), still C-128. A 4-pote switch allows the invarion of the 4 centred limits. Complete behavior and provision behavior technologic. Purg still behavior for invarious standard RS232 signal levels Uses 6 stignate (Busquill, Rocceve, Clear to Sand, Request to trad, Data Transing Ready, Data Set Ready).

E232CM. . . . . . . . . . . . . \$39.95 Voice Synthesizer VIC-20 & C-64
Plup-In — Talking in fillinules!
IE520CM. \$99.95

External Power Supply CPS-10 (For C44). . . . . . . . . . . \$39.95 Parallel Printer Interface 2K Bullec Expendable to 10Kl WW350 (perVic-20.044 & C-128). . . . . \$54.95

TRS-80° COMPATIBLE ACCESSORIES

# E-X-P-A-N-D TRS-80 MEMORY

	TRS-4	во мо	DEL		11			
TRS-16K3	200ne	(Model	Dh				\$5.	95
IRS-16K4	250me	(Model	ŋ				\$5.	46
TRS-6	10 CC	HOR.	AND	C	OLC	¥	11 5	
TRS-64x-2								
		odels it						

RRS-CoCo-Incl. 2-50464's (41464's)....\$10.95 TRS-80 MODEL 4, 4P, AND 4D IRS-646.2. Expands Madet 4 from 16K-64k or Hadel 4P and 4D from 64K-128K

FRS-64K-2PAL \$14.95 Expands Model 4 from 64K to 128K TRS-80 Model 100 \* NEC \* Olivetti M1008K......\$19.95 en. or 3 for \$54.95 PRS-80 Modet 100 BK Expension

VECBKR......\$19.95 on, or 3 for \$54.95 VEC Model PG-8201A BK Expension OM108K......\$19,95 es. or 3 for \$54,95 Divett Madet M10 8K Expansion

TANDY 200 

# **UV-EPROM ERASER**



Ermons all (EPROMS. Ermons up to 6 phips within 21 minutes (T obje in 15 minutes). Maintain's constant exposure distance of 1° Spacial conductive team litter phinutes million build-sun fill special conductive team litter phinutes million build-sun fill supposure Compacts. 9 (10%). 43 10°W II. 2007. Compacte with holding tray for 6 crisps.

DE-4 UV-EPROM Eraser. . . \$69.95 UVS-11EL Replacement Bulb. . . \$19.95

## DATA BOOKS

30003	National Linear Data Book (82)\$14.95
30009	Indurell Date Book (85)
30013	Zhog Date Besh (85):
30032	Hallored Linear Repairment (84) \$ 6.95
	botal Memory Handbook (86) \$17.95

# (UFFIN/SPRITE-STYLE FANS



# **NEW PRODUCTS!**



# 'X 14" RGB Color Monitor for IBM PC, XT and Compatible Computers

- Input Bignati (Video) PGB TT, Lavel and Internsity Bignati Byrot: Separate TT. Lavel and Internsity Bignati Byrot: Separate TT. Lavel positive or requisive) - Science From Tt. Lavel (Video Banchecto: 18MHz - Resolution - 600 tr. 200 - Connectors: 108 Ppin Brick) - Power Consumption: 70 Water Suze 14.0Ph | 1.55 V at 1.3-5 V bleept. 27 Bign. + TTP-14.5) ty compatition with the BBM ICB and the gibbs. CC Cards (right)

TTX-1410. . . . . . . .

DISK DRIVE SALE! Double-sided 48TPI IBM PC/XT Competible!. . . . \$69.95 Double-aided 96TPI QUAD Drivet......\$59.95 TM100-4

ZUCKERBO 4RD 

**Expansion Memory Half-Card for** IBM-PC, XT, Portable, Tandy 1200 and Compatible Computers

Expend your computer to as full capacity of 648K. If will accept other 64K memory chips (4164) or 256K memory chips (41258).

EM-100 Expansion Memory Half. \$59.95 EM-D Specific Software. . . \$39.95

# ZUCKERBOARD



Multifunction Board with Clock Calendar for the Tandy 1000 he Zacherbeerd Multifunction Green above you to expand the mempty on your fandy 1000 is much as 6000. The Multifunction Board comes complete with DMA Committee, 85232 port, clock/calender and RAM Dish Printer Spooler. The Zucherboard Multifunction Board fit made the MULTIFUNCTION of the Standard 2 year werranty.

MTAN-256K Includes 256K RAM and Manual......\$179.95 

Expansion Memory Half-Card and Clock/Calendar for the Tandy 1000 - DMA Controller Chip on board!

TAN-EM 256K Includes 256K RAM and Manual......\$ TAN-EM512K Includes 512K RAM and Manual.........\$129.95

Options for TAN-EM256K/512K

Includes Plug-in Clock Option Chip (only)......\$39.95 TAN-D includes RAM Disk Spooler Software (only).......\$39.95



3.5" Micro Floppy Disk Drive for Tandy 100 & 200, NEC8201A, IBM PC, XT, AT and Compatible Computers

Now your IBM PC or compatible can read and write the same disks as your portable!

Part No. Description

Includes 3.5° Disk Drive, Cable, AC Adapter, Blank Diskette and Documentation. . . . \$179.95 FD-103

Software for the FD-103 Disk Drive (software needed for open Tundy 100 TSDOS Disk Operating System Software. \$44.95
Tandy 200 TSDOS Disk Operating System Software. \$44.95
NEC POSSOILA Disk Operating System Software. \$44.95
SIM PC. XT, 47 and Compatible
LAPDOS Disk Operating System Software. \$74.95 T\$1 T\$2

IBMª COMPATIBLE **ACCESSORIES** 

83-KEY KEYBOARD



Highly dennical layout as original IBM PC Keyboard - Highly describle date with pnim rest - Complete with cable and data - JUST PLUG IM KB83. . . . . \$29.95

Build an IBM PC/XT\* Compatible! IBM-64K(2) SHK RAM CRIED (18).....\$ 19.90 KR-R3 Francis Cont. . . . \$ 39.95 IBM-FCC Monochrome Card. . . . \$ 69.95 Person Supply. . . . . \$ 69.95 IBM-MCC IBM-PS FD55B IBM\_MON IBM-MB \$129.95 Regular List \$609.50


IBM®-Special (red 9 horse about - . \$549.95

# Additional Add-Ons Available!

IBM-KB	83-Kay Keybourd\$ 69.95
IBM-ENH	Entered Replaced \$ 89.95
IBM-ICB	Integrated Code Board \$ 99.95
IBM-EGA	Erebat Greepforce 250K RAM \$259.95
IBM-20MBK	20MB Hard Disk Drive \$449.95

6M ft 6 regratered fredemark of this Computers

# NEW! Universal NEW! **Printer Buffer**





The UBARTER Universal Private Burley IS 8 he speed date buffer that accepts date to 8 high year, and then outputs give date to your private You serve wheathe coverpain lifes. The UNIVERFE can be connected to practically any semiputer or grister. Them are four possible combinations. 13 Series to Bartist, 42 Series to Persille, 23 Persille, 19 Persille, 43 Persille, 19 Tersille, 19 Tersille, 19 Tersille, 19 Tersille, 10 Tersille, 19 Tersille, 10 Tersille, 19 Tersille, 10 Tersill

UB64K. . . . . . . . . \$199.95 UB256K. . . . . . . . \$239.95



Compatiblel DISK DRIVES

FD55B Teat S's 108 Ye-Helphil . . . . . \$109.95 TM100-2 Tenson Sta DS Full Height. . . . \$119.95

JMR 54" DISK DRIVE ENCLOSURES

DDE-2HH. \$69.95 Houses 2 Half-Height \$10\* Plooply Drives — Vertical HDDE-1FH. ..... \$194,95 Houses 1 Hard Drik Drive

\$20 Minimum Order - U.S. Funds Only Shipping: Add 5% plus \$1.50 Insurance California Residents: Add 6%, 61/2% or 7% Sales Tax

Send stamped, self-addressed envelope to receive a Quarterly Sales Flyer - FREEI







Spec. Sheets - 50¢ each Prices Subject to Change

Send \$1.00 Postage for a FREE 1987 JAMECO CATALOG

1355 SHOREWAY ROAD, BELMONT, CA 94002 • PHONE ORDERS WELCOME 415-592-8097 Telex: 176043

# SCRAMBLER PARTS!

We stock the exact parts, PC board and AC adaptor for Radio Electronics February 1984 article on building your own Cable TV Descrambler.

\$29.95 *\**701 PARTS PACKAGE

Includes all the original resistors, capacitors, diodes, transistors, integrated circuits, coils, IF transformers (toko BKAN-K5552AXX).

\$12.95 **#702** PC BOARD

Original etched & drilled silk-screened PC board used in the article.

\$12.95 AC ADAPTOR **#704** 

Original (14 volts DC @ 285ma) ac adaptor used in the article.

S-P-E-C-I-A-L-S


NOW \$39 BOTH #701 & #702

Now\$49 ALL THREE #701, #702 & #704 .....

> Add \$2.50 shipping and handling - \$4.50 for Canadian orders We also offer quantity Discounts on 5 or more units

Reprint of Radio Electronics article (February 1984) on Building Your Own CABLE TV DESCRAMBLER with any purchase of above.

**60-CHANNEL** 



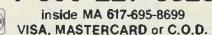
SC-60R CONVERTER

Thousands of these converters sold nationally for \$119.95 We offer you this same type of converter for only \$69.95 All converters are NEW, with Full manufacturer's WARRANTY. FEATURES:

- ☐ Full 60 Channel Capability
- ☐ Cordiess Infrared remote control
- ☐ Ultra-Stable Synthesized funing
- ☐ Microprocessor controlled PLL
- ☐ Works on all TV models, channel 3 output
- Standard/HRC Switch for compatibility with all Cable Systems
- Will work with all types of external descramblers

Add \$3.50 Shipping and Handling \$4.50 on Canadian Orders


ORDER **TOLL FREE** 1-800-227-8529





# JeW **ELECTRONICS,INC.**

P.O. BOX 800R • MANSFIELD, MA 02048



# Save \$30 on the RAMSEY 20MHz **Dual Trace Dscilloscope**

Unsurpassed quality at an unbeatable price, the Ramsey oscilloscope com-pares to others costing hundreds more. Features Include a component test-

capacitor, digital circuit and diode testing. • TV video sync filter • wide bandwidth 5 high sensitivity • internal graticule • front panel trace rotator • Z axis • high sensitivity x-y mode • regulated power supply • built-in calibrator • cock solid triggering

MINI KITS—EASY TO ASSEMBLE, FUN TO USE **BEGINNERS & PROS WILL HAVE A GREAT** TIME WITH THESE KITS

Color Organ

See music come alivel 3 different

sights flicker with music One light each for, high, mid-range and lows Each indi-

vidually adjust-able and drives up to 300 W runs on

Complete kit. ML-1 \$8,95

Whisper Light Kill

An inferesting sit, small mise picks up sounds and converts them to light. The touder the sound, the brighter the light, includes mike, Controls up to 300 W, runs on 110 MC.

Complete sit, Wij-1 88.85

**Mad Blaster Kit** 

Produces LOUD per shettening and attention getting siren like sound. Can hupply up to 15 wetts of obnoxious eudio Runs on 6-15 VOC

110MAC.

Was \$399.95 NOW ONLY \$36995 high quantly hook on probes included



# **NEW RAMSEY** 1200 VDM MULTITESTER

Check transistors, diodes and LEDs with this professional quality meter.
Orher teatures include, decibel scale •
20K volt metering system • 3% mirrored scale • polarity wintch • 20 measuring ranges • safety probes • high impact plastic case

\$2495 lest leads and battery included

**FM** 

MINI

MIKE

A super high performance FM wire-less, which bill? Transmits a stable-signal up to 300 winds with excep-bonal audio quality by means of its bout an electric mile. 6th includes case, mile, on-off-switch, entends, bettery and super-instructions. This is the snest unit available.

FM Western Miles Kn
Tanservis up to 300° to
any FM broadcast radio, uses any type of
miles Pluns on 3 to 94. Type FM-2
has added sensitive may preemp

FM-1 Kil \$3.86 FM-2 Kit \$4.95

Provides the basic parts and PC 208rd required to provide a source of precision. Imming and pulse peneration. Uses 555 limes IC and includes a range of parts for most

FM-3 Wired and Tested



# NEW

# RAMSEY D-4100 COMPACT DIGITAL MULTITESTER

Compact sized reliability and accuracy. This LCO digital multilester easily fits in your pocket, you can take it anywhere. It features full overload protection • 3% digit LCD readout • recessed litiput jacks • salety probes • diode check function • 2000 hours battery lite.

Where tendents Ital
Converts any 10 to video member. Super-seases tunable over ch 4.9 Runs on 5. 150 accepts all video higher deel unit on the market Complete six VD 1. EF RR.

Led Blinky KR A great attention get-ler which afternisely Reahes 2 jumbos LEDs. Use for reime bedgets. buttons, warning panel lights, anything? Runs on 3 to 15 volts. Complete kit, BL-1 32.86

\$2495

test leads and battery included

EF IN

The Decoder

A complete tone decoder on a single PC
board Features 4005900 Hz edjustable

range via 20 turn pot, voltage regu-lation 367 IC Uterful for four-tione burst detection FSK etc. Can also be used as a stable tone sncoder Purs on 5 to 12 volta. Complete bit, TD-1 \$6,86

Bren KB
Produces upward and downward
waii characteristic of a police
sinen-SW peak audio output runs
on 3-15 votrs, uses 3-45 ohm
speaker
Complete kil, S&4-3 \$2.66

Super Sleuth
A super sensitive empli-fer which will pich up a pin drop at 15 feeti Great for monitoring babys

NEW 35 MHz DUAL TRACE OSCILLOSCOPE



A neavy duty and accurate scope for service A neary duty and accurace scope for service as well as production use Features include • wide frequency bandwidth • Optimal sensitivity • extremely bright display • delayed triggering sweep • hold off • ALT trigger • single sweep • TV sync • 5X magnification • XY or XYZ operation • HF/LF noise reduction

3500 Duel Trace Oscilloscope

\$49995 includes 2 high quality probes

## ALL DISCIELOSCOPES INCLUDE 2 PROBES.

## 15 MHz DUAL TRACE PORTABLE OSCILLOSCOPE



ideal for field/bench applications, this scope can display up to 15 MHz signate, interactions as cope can display up to 15 MHz signate, internal battery pack allows up to 2 hours operation on a single charge. Features include \* built-in battery charger \* 5X horizontal magnification \* high brightness CRT \* from panel trice forator \* internal rechargeable hartery page. banery pack

2500 Poriable Oscilloscope

\$44995 includes 2 high quality probes



## MINI-100 FREDUENCY COUNTER

\$11995 BATTERY CHARGES NICAD BATTERIES



## CT-70 7 DIGIT 525 MHz COUNTER

Lett quality at a breakthrough price. Features e 3 frequency ranges such with pre amp e dual selectable gate times e gate activity indicator e 50mV @ 150 MHz typical sensitivity. It wide fre-tueincy range e 1 ppm accuracy.

\$13995

CT-50 8 OIGIT 600 MHz COUNTER

room or as general pur-pose ampirier Fult 2W rms output, runs on 5 to 15 volts uses 8-45 ohm speaker. Speaker Complete art. BN-9 85.96

CPO-1 Rung on 3-12 Vdc 1 wall out. 1 KHZ good for CPO. Alarm, Audio Decitator. Complete kii \$2.85

\$18995



# CT-90 9 DIGIT 600 MHz COUNTER

is for less than \$300 Featu The most versalile for less than \$300. Eastures a selectable getal imme • © digits • gate indicato • disptay hold • 25m/ © 150 lifts typical sen-strenty • 10 lifet simebase for www calibration • 8 poin accuracy

\$16995

CT-125 9 DIGIT 1.2 GHz COUNTER

\$18995

AC adapter

10.95

## **OM-700 DIGITAL MULTIMETER**

Professional quality at a hobbyrst price. Fee-ures strokude 26 different ranges and 5 func-ports 4 3 diget, to inch £ED display 4 disto-natic decimal placement 4 automatic polarity

\$11995 wired includes



# PS-2 AUDIO MULTIPLIER

PS-2 is heady for righ resolution audio lution measurements, multiPries UP in Lis-topy # gn911 for PL joine measurements. # spies By 18 or 100 + 8-01 Hz resolution &

**569**95

PS-2 ld ..



# PR-2 COUNTER PREAMP

The PS-2 is ideal for measuring weak lightles from 18 to 1,000 kHz; • Rat 25 db gain • BNC connectors • great for shifting RF • ideal

\$**49**95



# PS-10B 1.5 GHz PRESCALER

PS 10-B Prescaler .... \$8995

TERMS . submiaction purranteed . examine for 10 days. If not pleased return in

DECEMBER

1986

109

# 30 Watt 2 mtr PWR AMP

\$6.95

mple Class C power amp features 8 times power gain, 1 w for 8 out, 2 W in for 15 out, 4 W in for 30 dbt. Max output 35 V( incredible ratue, complete with all piers, less case of 35 W incre and T-R relay

Pa-1, 30 W pwr amp kit

TR-T. RF sensed T-R relay bit

UT.5 KI

\$2295

695

# Power Supply Kil

Complete triple regulated power supelly provides vacuable 6 to 18 vots at 200 ma and 45 61 1 Arm Excellent load regulation, good hitsenf9 and small size. Less irensformers. requires 6 37 (a 1 A and 5 4 VCT. Complete krit, PS-3LT

**ACCESSORIES FOR RAMSEY COUNTERS** Telescopic whip antenna—BNC plug ... \$ 8 95 High impedance probe, light loading . . . 16 95 Low pass probe, audio use 16.95
Direct probe, general purpose use 13.95
Tift ball, for CT-70, 90, 125 3.95

# VIŠA



PHONE ORDERS CALL 716-586-3950 TELEX 466735 RAMSEY CI

prignal form for retund  $\bullet$  and 0% for shipping and insurance to a maximum of \$10.00  $\bullet$  reverses and 15% for mediane was  $\bullet$  COO and \$2.50 (COO to USA only)  $\bullet$  reduce under \$15.00 and \$1.50  $\bullet$  it residents and 2% sales tax  $\bullet$  90 day parts neutranty 0% all 5%  $\bullet$  1 year, parts  $\delta$  labor was reactly 0% all 5%  $\bullet$  1 year, parts  $\delta$  labor was reactly 0% all 5%  $\bullet$  1 year.

RAMSEY ELECTRONICS, INC. 2575 Baird Rd. Penfield, N.Y. 14526

# What's New at **AMERICAN DESIGN COMPONENTS?**

"The Source" of the electro-mechanical components for the hobbyist.

• warehouse 60,000 items at American Design Components - expensive, often hard-to-find components for sale at a fraction of their original cost!

You'll find every part you need - either brand new. or removed from equipment (RFE) in excellent condition. But quantities are limited. Order from this ad, or visit our retail showroom and find exactly what you need from the thousands of items on display.

Open Mon. - Sat., 9-5

# THERE'S NO RISK.

With our full 90-day warranty. any purchase can be returned for any reason for full credit or refund.

ADAM COMPUTER KITI (Lass printer & w/o cabinet)



Build it yourself from subassembles. No wiring necessary (just plugs together). Hook-up diagram included. Includes, Key. nerd. 1 cassette digital data drive. 2 geme controllers, power supply, all memory boards, and one cassatte. Is capable of running CP/M. has built in word Processor. \$99.00 (complete) Item #7410

1/4 HT., 31/4", 10MB HARD DISK DRIVE



ST225 Competible Fits standard MMI PMM212

#921T \$179.00 New

**12 VDC** 

22 CEM

12 VDC.

1.4 Watts

Hern #921R

SPRINT\* FAN

Polarity protected Can be

Mfr - Rotron - DAYNA

**POWER SUPPLY** 

mounted for cooling or exhaust. Dim.: 3141 sq. x 1341 deep

HI POWER COMPUTER

\$12.95 Nev

MPI 52S (18M\* Compatible) 5¼ \* FULL HEIGHT DISK DRIVE



height drive, 48 T.P.L. 80 tracks \$79.95 Item #7928

250 CFM

SPACE

SAVER

FAN

2 for \$150.00

special software. 115 CFM MUFFIN® FAN

disk control

Item #8824

31/4" DISK

DRIVE

TC-500 divette

Capacity

Single-sided.



Unformatted-280/500K bytes\* Formetted 164K bytes

80 track/140 TPt, based on 16 sectors. Will work with 8Pty 53.

Total cap 500K bytes with

SPECIALI

115 VAC/60 Hr., 21W., 28A. 3100 RPM; 5 blade model, alu minum housing. Can be mounted for blowing or exhaust Dim.: 411 a "sq × 1% "deep

hem #5345

IBM FORMAT COMPATIBLE **DUAL 3¼" DISK DRIVE EXPANSION MODULE** 



Stacked mounting, replaces old-feshioned SN \* dalk drives. Contains 2 Tabor TC-500 3% \* dalk drives. Td. cap 500K bytes unformatted Plugs right into your co

Item #8827 \$169.00
"Til capec IBM unigrmated Wi special sortwers, Each unit supplied with two 3 % " flexible diskettes.

514 " OISK DRIVE 1/2 HT: 96 T.P.I.



Tandon TMS5-4 DS/Quad \$5.95 RFE |tem # 1904 \$89.50

Fig. 2

Shatt 134.7 x "i " dia.

# Rem #8201 \$22.50 New OIGITAL VOLTMETER

115VAC/60Hz., 24W For both you

Ing in electronic equipment, com-

puter chassis, etc. 7-dis cast slum blades slum housing Sealed

bearings, thermally protected. Dim : 6 % "W x 5", "H x 1 % "deep

ime in limited space (depth)

Mfr - EBM #W2E142



- 12V @ .5A Innut: 115/230V Dimensions: 9% "L x 4%" deep Mfr — Power Systems PS1554

AOAM CASSETTES

Consests of Smart Basic, Buck

Item #7786 - Bakers Dozen

Hectro mechanical

devices sent with every order

Regers, and blenk cassettes tall can be easily presect).

13 for \$19.95 New

(Assorted)

\$19.95

3% digits. .3" high. Bipolar Movable decimal point, Accuracy: .05%. Nominal range 2 VDC Case size: 21/6 "W x 3/4" H x 31/4" L Mir-Non-Linear Systems #PM349 Item #9219

STEPPING MOTORS for ROBOTICS citive a residence

norements from 6,000 steps

5

5272 1.8 1.8 150

B226 1.8 1.8

17

72

Stall Shaft 9%. Item Siep Volts Torque

2 Ø MO61 FF-6201B

No. Angle DC oz/in Type Mtr. & Pert No. PM N.A. Phillips 1 \$9.95 ca 2/\$14.95 A82310-M2 PM Superior Electric 2 \$34.50 em. 4 Ø M091 FD-6009 2/\$59.50 PM Superior Electric 2 \$19.95 e

# **ADAM PRINTER**




Complete, less top cover Place Procur food Takes standard paper 8 % \* x 1 (Customer returns, tested - operations \$69.50 Item #8839

# ADAM ACCESSORIES

Data Drive #6641 \$9.95 #6642 \$14.95 D.D. Power Supply #8643 \$19.95 ASCII Keyboard e7788 \$19.95 Anti. Cattetten

**48-KEY KEYBOARD** 



on Your Times/Sincles Z-81/1000 with this brand new "big com puter" keyboard from Texas in struments. Simple to install -complete instructions and sche matic included. \$5.95 New hem #6712

TIMERS—RELAYS—VOLTAGE REGULATORS—POWER SUPPLIES **GEL-CELL BATTERIES** (Rechargeable)

For use with model cars. trains, boats. planes, etc.-

5431 1

PUMPS - COMPRESSORS - BLOWERS - MOTORS - POTENTIOMETERS - COUNTERS

6V @ 9.5 AH

Dim. 5% "H x 41," W x 2% "deep Mfr - Elpower #695 Hem #7039 \$14.95 New



Dim.: 21W x 21H x 15,1D Mfr - Globe GC610 Rem #9304 \$3.95 New

# Rechargeable NICAD BATTERY BACKUPS

2/837.50

450 me Contains 10 AA cells, Recharge

rate: 45 ms 16 -16 hours. Case with tab output connections. Dim: 214."H x 1 K \*W x 214."L Mfr - GE 123233 or \$5.95 New Item #5443

13 2V @ 1.65 AH ontains 11 C cells 1 For model boats, toys, etc. Mrr GE #4180358800101 Item #5444 \$15.95 New

# COMMODORE SPECIALS!



\$5.95 New Grey keys with black letters Connecting cable included Dim.: 15% "L Item #9394 "L x 5 "H

PLUG-IN POWER

Indut: 115 VAC. 50/60 Hz Output: 9 5V @ 1A. Dim : 21, "W si 31, "H si 21 deep Commodore #251539-01/02

\$5.95 New Item #9393

AMERICAN DESIGN COMPONENTS, 62 JOSEPH STREET, MOONACHIE, N.J. 07074

Mo.	Marry7	Description	Price	Total

Shipping & handling, we ship UPS unless sherrer or there's specified. Add \$3 pics 10% fotall. Selecting the Policy of Canadian's \$3 pics P.O. cost. Charge only. Sales Tax (N.J. residents only please add 5% of total ORDER TOTAL

☐ My check or mone ☐ Charge my credit ☐ Vise ☐ Maste Card No.		ORI RE-
Exp Dete		
Signature	7	
Telephone: Area Code	Number	
Name		
Address		
City		
Sana		95m

All inquiries and free catalog requests call 201-939-2710.

For all phone orders, call TOLL-FREE 800-524-0809. In New Jersey, 201-939-2710.

# TENMA

# TEMMAN Combination Function Generator and Frequency Counter

■ Six digit display ■ Output range: 2Hz-2MHz: seven ranges ■ Counter range: .1Hz-10MHz ■ 5-15V TTL and CMOS output · Wave forms: sine, triangle, square, pulse and ramp. For detailed specifications call for a complete Tenma catalog

#72-380



# TENMAR 120MHz Frequency Counter

■ Eight digit LED display ■ Measurement range ,1Hz-120MHz ■ High input sensitivity of 20mV RMS. For detailed specifications call for a Complete Tenma catalog.






# TENMAR 30A Power Supply

■ Output voltage. 1-t5VDC ■ Lighted cross needle mater. Displays voltage, current and power simultaneously ■ Output current: 30A, 24A continuous . Fan cooled

#72-035





# THE NAME YOU CAN TRUST IN ELECTRONIC TEST EQUIPMENT

# Combination DMM/ Capacitance Meter

- · Measures voltage, AC and DC current up to 10A
- Resistance up to 20Mohm
- Capacitance up to 20µF
- Built-in transistor lester • Test leads and carrying case included . For detailed specifications call for a

complete Tenma Catalog #72-045





# TENNA Digital **LCR Meter**

- Measures inductance. capacitance and resistance . L = 1µH-200H. = .1pF+200µF, FI = .010hm-20Mohm
- Carrying case included. For detailed specifications call for a complete Tenma catalog.

#72-370






# TENMAR Clamp-On/DMM

 Measures AC current via clamp . High quality builtin DMM measures DC volts, AC volts, resistance, AC current . Peak hold · Oata hold · Audible continuity buzzer . Test leads and carrying case

included For detailed

specifications call for a complete Tenma catalog. #72-395






# TENMA\* 20MHz Dual Trace Oscilloscope

■ Two high quality 10:1 probes included. For detailed specifications call for a complete Tenma catalog



#72-320

SPECIAL!





under \$10
#20 memme charge card order.
#070mm shapped UPS C.O.D.
#Most orders shapped within 24 hours
#Sales office open 8:30 am to 7:00 pm Salurders
10:00 am to 3 am EST
#660 pripald orders add \$2.75 for shapping and #Should shipping and handling charges exceed \$2.75, the balance due will be sent C.D.D.



# 723444 4½" Digit Multimeter

■ True RMS AC voltage and current functions ■ Built-In frequency counter, 20KHz and 200KHz range ■ Date hold feature ■ Measures AC and DC voltage/current, resistance and frequency . Carrying case included



# Be Sure To Call For Your FREE Catalog! Over 6,000 Items!

We also have ... a full line of test equipment, computer accessories, telephone accessories, speakers, television parts, flybacks, yokes, switches, fuses, lamps, capacitors, resistors, cartridges, styli, wire, CATV equipment, the largest selection of original Japanese semiconductors in the country and more



858 E. CONGRESS PARK DR. • CENTERVILLE. OH 45459 (513) 434-0031

MCM ELECTRONICS

A PREMIER Company

SOURCE NO. RE-27

CALL TOLL FREE 1-800-543-4330 In Ohio 1-800-762-4315 • In Alaska and Hawaii 1-800-858-1849

CIRCLE 87 ON FREE INFORMATION CARD



# **DYNAMIC RAMS**

4164-150NS	\$ .99
41256-150NS	2.95
INTEGRATED	CIRCUITS

65C02	\$8.95	MC10231P	\$	.39
ADC0816CCN	6.95	LF347		95
FQ1797B-02	7.95	LM350K	*	00.5
WD2143M-02	4.95	MSM5832		1.95
PAL20L10NC	2.95			

# **EPROMS**

2716-450NS	\$2.95
2732A-450NS	2.25
2764-450NS	3.00
2764-250NS	3.75
27256-300NS	6.75

# DRIVES

Teac 55B	\$ 85,00
Fujitsu M2551A	79 00
MIT 4853 Quad/QS 96 TP1	69.95
Seagate 20MB 1/2 Ht.	299.00
Quantum 40MB Full Ht.	795.00
Hard Disk Controller (Omti 5510)	109.00

# PC/AT COMPATIBLE SYSTEM BOARD \$749.00

1 Megabyte Installed

# PC/XT COMPATIBLE SYSTEM BOARD \$129.00

Turbo/640KB w/o Bios & Ram

PC/XT SYSTEM KIT \$795.00

Turbo/640KB

# HARD DISK DRIVE \$895.00

PC AT Compatible 70MB-25msec Access

400/446-4949

TOLL FREE 800/621-0854 ext. 245

PRICES SUBJECT TO CHANGE \$25 MIN. DROER



101

CIRCLE 97 ON FREE INFORMATION CARD

# ADVERTISING INDEX

RADIO-ELECTRONICS does not assume any responsibility for errors that may appear

190

183

78

182

97

192

187

185

92

123 102

197

199 103

Radio Shack ......95

Silicon Valley Surplus......94 

Steven Mail Order Electronics ....... 87

Tektronia ..... CV2 

in the index below.							
Free In	formation Number P	age					
_	**2001**	CV3					
81	A.I.S. Satelline						
108		. 83					
76	AP Products Brand of 3M						
107	All Electronics	. 98					
_	Amazing Devices.	94					
_	American Design Components	. 110					
77	B&K Precision	39					
98	Beckman Industrial	33					
85	Blue Star Industries	.43					
109	C & S Sales	.31					
60	CIE	34					
186	Cabletronies.	44					
180	Caig Laboratories	. 28					
89	Cameo Enterprises	. 83					
-	Command Productions	. 87					
79.188	Communications Electronics	3.22					
55	Contact East	. 43					
184	Cook's Institute	. 89					
-	Coop's Satellite Digest	. 80					
125	Copper Electronics	. 28					
191	Crosley	. 43					
127	Deco Industries4	3.44					
56	Del-Phone Industries	. 44					
95	Dick Smith Electronics 9	6.97					
82	Digi-Key						
-	Digital Research Computers	. 92					
57	Digitron	. 92					
194	ESI	. 26					
-	Electronic Technology Today 4	3,44					
120	Elephant Electronics	. 43					
111	Etronix	. 40					
100	Firestik II	. 89					
-	Fischertechnik,	. 30					
121	Fluke Manufacturing	. 85					
_	Fordham Radio	CV4					
_	Granthan College of Engineering	. 15					
62	Hameg	.42					
65	J&W	108					
59	JDR Instruments	. 13					
113,176	JDR Microdevices	.101					
177.178	JDR Microdevices	.103					
179	JDR Microdevices	104					
114	Jameco	.107					
104	Jan Crystals	. 40					
	Joseph Electronics	9					
87	MCM Electronics						
93	Mark V. Electronics	. 99					
200	Mastertech Laboratories	. 44					
61	Microprocessors Unitd.	CD8					
-	NR1	. 16					
181	NTS	. 44					
110	Omnitron	. 14					
-	OrCad Systems	.41					
-	Pacific Cable	-91					
101	fr fr i	-					

Gernsback Publications, Inc. 500-B Bi-County Blvd. Farmingdale, NY 11735 (516) 293-3000 President: Larry Steckler Vice President: Cathy Steckler

For Advertising ONLY 516-293-3000 Larry Steckler publisher Arline Lishman advertising director Shelli Weinman advertising associate Lisa Strassman credit manager Christina Estrada advertising assistant

# SALES OFFICES

EAST/SOUTHEAST Stanley Levitan Eastern Sales Manager Radio-Electronics 259-23 57th Avenue Little Neck, NY 11362 718-428-6037, \$16-293-3000

MIDWEST/Texas/Arkansas/Okla. Ralph Bergen Midwest Sales Manager Radio-Electronics 540 Frontage Road—Surte 339 Northfield, IL 60093 312-446-1444

PACIFIC COAST/ Mountain States Marvin Green Pacific Sales Manager Radio-Electronics 15335 Morrison St.—Suite 227 Sherman Oaks, CA 91403 818-986-2001



An electronics revolution is in the making, but you don't have to wait until 2001 to find out how it will change your life in the 21st century. Radia-Electronics will forecast the coming changes and haw they will affect you in the May 1987 issue!

Created by a special editorial task force—two years in preparation—this unique issue, 2001 takes you into the research laboratories of Westinghouse, Texas Instruments, Ford and Bell Labs where the future is being invented today!

You'll get an advance look at what's coming in artificial intelligence... new cars and highways (cleaner, quieter and more efficient)...futuristic energy sources like magneto-hydrodynamic and particle-beam generators... personal communications systems that will give you instant access to anyone anywhere... super computers and teaching breakthroughs that will multiply your capacity to learn!

Artiliur Clarke introduces 2001, Isaac Asimov explores the marvels of rabotics. But it is not science fiction. Rather it is

emerging technology with a solid foundation in current research and development.

And its impact will be enormaus. It will change the way you wark...the way you think...the way you live!

2001 is the kind of special publishing event that can only happen once in any magazine's lifetime and it will happen to Radio-Electronics in May, 1987.

With extra features and extra pages, 2001 will bear a premlum cover cost, but you can reserve your copy now at less than the regular cover cost by mailing any one of the subscription orders in this issue.

2001 is coming in May. Moke sure now that you don't miss it!

Radio-Electronics

# **BP Video Processor gives** you precision picture control.



You'll get 5 units in one! The BP Video Processor functions as a Stabilizer to end video guard distortion.. as an Enhancer to provide peak sharpness...as an RF Converter to feed signals from video cameras, computer or VCR in your TV...as a Video Fader for professional fade-in and fade out effects...and as a Dual Output Distribution Amplifier to send TV signals to other sets.

Model V-1880

# Preserve your memories on videotape



The video-cine converts your slides and nome movies to VCR tape with any video camera. This easy to use model features precision optics and rear projection. Macro lens attachment available for cameras without close-up capability.

Model V-1701

Macro Lans Attachment Increase the life of your VCR head and tape with BP VHS or Beta Tape Rewinders.



Don't risk worn-down heads and tape damage by rewinding on your VCR, BP Tape Rewinders feature counter, soft button action, controlled speed and automatic shutoff

Model V-7779

Model V-7780

BETA

A small investment...buys Get the most out of your video and stereo equipment

Add Stereo to your Video



The mini speaker with maxi sound. 3 " long throw wooler; 1 " soft dome tweeter; 2" extended midrange speaker. Max power 50 watts.

FM Antenna fine-tunes your fm/stereo reception.



antenna Mounts instantly indoors, comes complete with coaxial cable and transformer.

Model FM-9700

Get true-to-life color . . . and reduce noise . . . with Audio Video Color Processor.



This versatile color processor corrects off color tape, eliminates single color dominance and restores sharpness in detail. Plus, it stabilizes copy guarded tapes and filters audio noise

Model V-1895

Model HF-9

Send for FREE catalog of hundreds of items. Money orders, checks eccepted. C.O.D.'s require 25% deposit.



260 Motor Parkway, Hauppauge, NY 11788







**Toll Free** 800-645-9518 In NY State 800-832-1446

# Service & Shipping Charge Schedule

	ORC														A	
\$25-1	100									÷				. :	84	5
\$101	-8250	1 .													54	٥
\$251	400			١,											88	0
\$501	-750													ŝ	10	5
\$751	-1.00	Ġ.												s	12	.5
\$1,0	01-15	oc	) .											\$	16	5
	01-20													٠	20	-